
# Mississippi Department of Revenue



**Annual Report Fiscal Year 2023** 

## Taxes and Fees Administered by the Department of Revenue

Sales Tax §27-65-13 Alcoholic Beverages Excise Tax §27-71-7 Use Tax §27-67-5 Alcoholic Beverages Permit Fees §27-7-5 Amusement or Admissions Tax §27-65-22 Alcoholic Beverages Mark-up \$27-7-11 Contractor's Tax §21-65-21 Native Wine §67-5-13 Casual Auto Sales §27-65-201 City Utility Tax §21-33-201 Beer and Light Wine \$27-71-307 Beer Permits §27-71-303 Motor Vehicle Rental Tax §27-65-231 Occupancy Tax, various Tourism and Economic Development Taxes (78 Levies) Tobacco, Cigarettes §27-69-13(a) Waste Tire Disposal Fee §17-17-423(1) Other Tobacco Products §27-69-13(b) Non-Settling Tobacco Manufacturers §27-70-5 Income Tax §27-7-5 Gaming §75-76-183 License Fee (Gaming Manufacturer, Seller or Distributor) §75-76-79 S Corporations §27-8-7 Franchise §27-13-5, §27-13-7 License Fee Based on Number of Games §75-76-191 Withholding §27-7-305 Gross Revenue Fee §75-76-177 Estimate Payments §27-7-319 Municipal/County Fee §75-76-195 Withholding Gaming Winnings §27-7-901, §27-7-903 City/County Gross Revenue Tax (14 local levies) Estate Tax §27-9-5 Medical Cannabis Taxes §27-72-1 Gasoline §27-55-11 Aviation Fuel §27-55-11 Un-dyed Diesel §27-55-519, §27-55-521 Dyed Diesel §27-55-519 Gas Severance §27-25-703 Aircraft Fuel §27-55-519 Oil Severance §27-25-503 Compressed Gas/Motor Fuel §27-59-11 Timber Severance \$27-25-1 Compressed Natural Gas /Motor Fuel §27-59-11 Lubricating Oil §27-57-11 Environmental Protection Fee §49-17-407(2) Propane Education §75-57-119 E- 911 §19-5-357 Compressed Gas §27-59-307 Prepaid Wireless Charge §19-5-343 Compressed Gas §27-59-49 Fantasy Contest Act Fee §97-33-317 Locomotive Fuel \$27-59-307, \$27-59-321 Amusement Rides §45-49-3 Sea Wall §65-33-47 Hazardous Waste §17-17-53 Compressed Gas \$27-59-11(3), \$27-59-11(4) Installment Loan (Finance Privilege) §27-21-3 International Fuel Tax Agreement (IFTA) §27-61-20 Non hazardous Waste §17-17-219 Municipal Gas Utility §77-11-201 Railroad Regulatory §77-9-493 Titles Motor Vehicles and Manufactured Homes §63-21-3 International Registration Plan (IRP) §27-19-143 Road and Bridge Privilege Tax \$27-19-1 Statewide Privilege Tax Telephones §27-15-153 Private carrier of passengers \$27-19-5 \$27-19-5 Church or School Bus §27-19-9 Statewide Privilege Tax Railroad §27-15-157 Statewide Privilege Tax Pipeline \$27-15-165 Trailer Tags §27-19-17 Statewide Privilege Tax Electrical Company \$27-15-155 Dealer Tags §27-19-309(7) Utility Regulatory Tax §77-3-87 Registration \$27-19-43(3)(a) and (b) Homestead Exemption §27-33-1 Industrial Exemptions §27-31-101

Insurance Premium §27-15-103

State Fire Academy Tax §45-11-5(1)

Fireman and Police Tax §21-29-229

County and Municipal Volunteer Fire Department Tax §45-11-5(3)

Nuclear in lieu Tax §27-35-309

Legislative Tag Credit §27-51-101

Rail Car in Lieu §27-35-515

TVA in lieu §27-37-303

## Mississippi Department of Revenue

## Table Of Contents

I U	Die Oj Con	cerres	
Letter from the Commissioner	3	Petroleum Taxes	
		Collections and Transfers	107
Agency Overview		Distributions to Municipalities	108 - 109
Employee Honors	4 - 7	Distributions to Counties	110 - 111
Mission & Goals	8	Quantities and Collections by Fuel Type	112 - 115
Organization	9 - 12	International Fuel Tax Agreement	115
Receipts and Transfers Summary		Road and Bridge Privilege Taxes	
General Fund Receipts	13	Privilege Transfers and Distributions	116
General Fund Transfers	14 - 16	Organizations Receiving Payments	116 - 117
Selected Special Fund Transfers	17	Registrations by Vehicle Type	118
		Special Plates	118 - 119
Sales Tax		Motor Vehicle Registrations by County	119
Sales Tax Transfers and Distributions	18	Vehicle Fees & Tax Receipts	120
Special Tax Transfers to Counties and Cities	19	Additional Privilege Tax	121
Transfers to Municipalities	20 - 21	Titles	121
City Utility Tax Diversions	22		
Motor Vehicle Rental Tax Diversions	22	Property Taxes	
Classification of Sales by Industry Groups	23 - 29	Homestead Exemption Applications	123
Sales and Tax by Industry and City	30 - 71	Homestead Exemption Reimbursements	124
Sales and Tax by Industry and County	72 - 83	Exempt Assessed Values Homestead Exemption	125
	72 03	Homestead Exemption Tax Loss	126 - 127
Use Tax		TVA Diversions to Counties & Municipalities	128
Use Tax Transfers and Distributions	85	TVA Diversions to School Districts	129
Diversions to Municipalities & Counties	86 - 87	Rail Car In Lieu Distributions by County	130
	00 - 07	Grand Gulf Nuclear In Lieu Distributions	131
Income Tax			
Income and Corporate Transfers and Distributions	89	Ad Valorem Assessments	132
Who Pays Income Tax	90	Public Utilities Assessments by Class	133
Individual Income Voluntary Check Offs and Offset Payments	91	Assessment of Personal Property by Category	134 - 135
Individual Income Reported County	92	Assessment of Real Property by Category	136 - 137
Corporate Income and Franchise Tax Reported by Industry	93	Ad Valorem Assessments, All Counties	138 - 139
Corporate Income Tax Credits	93	Public Service and Transportation Assessments	140 - 145
Corporate Income and Franchise Tax Reported by County	94 - 95	Total All Counties	146 - 147
Gaming and Severance Taxes		Contact Information	148
Gaming Transfers and Distributions	96		
Severance Taxes Transfers and Distributions	97	Cover Photo:	
Severance Tax Transfers to Counties	98	Mississippi Sunsets, Ross Barnett Reservoir	
Alcoholic Beverages			
Collections and Transfers	100		
Breakdown of Cost on Average Purchase	101		
Product Sales and Collections by County	102 - 103		
ABC Case Sales by Calendar Year	102 103		
Permit Fee Distributions	104		
Collections and Volume Sales Since 1967	105		
Wet Dry Listing	106		



Mississippi Sunsets: Bay St. Louis, MS



To the Governor, Legislature, and the People of Mississippi:

On behalf of the Mississippi Department of Revenue, I am pleased to present this annual report for Fiscal Year 2023 (July 1, 2022 - June 30, 2023). This report provides a general overview of collections, transfers, and statistical data for the taxes administered by the Agency.

During Fiscal Year 2023, the Department of Revenue staff remained focused on our mission which includes collecting tax revenue to support state and local government, as well as titling and registration of motor vehicles, monitoring ad valorem assessments throughout the state, enforcement of Mississippi's Prohibition and Local Option Law, operating as the wholesale distributor of alcoholic beverages, and licensing and regulating medical cannabis dispensaries. I want to share my deep appreciation for the employees of the Department of Revenue, our colleagues throughout state and local government, and the taxpayers that we serve.

The Department of Revenue collected a record \$10.8 billion in Fiscal Year 2023, up from \$10.4 billion collected during Fiscal Year 2022, and \$9.5 billion collected in Fiscal Year 2021. The Department of Revenue accounted for 96.5% of the total collections for the State General Fund in Fiscal Year 2023. The many accomplishments highlighted in this Annual Report are a testament to the Department of Revenue's hard-working team members.

We hope this Annual Report provides you with helpful information and that you will see how the Department of Revenue performs our statutory responsibilities for the citizens and taxpayers of the State of Mississippi. Thank you for the support you continue to provide.

Sincerely,

Chris Graham

Commissioner of Revenue

Uni Amha



**DEPARTMENT OF** 

# **REVENUE**

STATE OF MISSISSIPPI

2023
Service Awards
Recognition

Chris Graham

Commissioner of Revenue

## Employee Service Awards 2023

We are pleased to present service awards to recognize our Employees of the Month and Employee of the Year. Also, with equal celebration we recognized employees for reaching years of service milestones.

Employee of the Year



**Guy Hartness** 

Guy Hartness was selected as DOR's Employee of the Year at the 2023 Service Awards Banquet. Guy is a graduate of Oak Grove High School and the University of Southern Mississippi. Prior to beginning his role with DOR, Guy served in a management capacity in the public sector for many years. Guy began his career with DOR as a Revenue Officer in the Gulf Coast Office in November 2014, and transferred to the Hattiesburg District Office in March 2022.

His positive attitude towards his work is certainly an inspiration to the new employees he has been assigned to train. These new employees have the privilege of training with one of the most successful Revenue Officers in our state. He is patient, understanding, effective, and most of all very knowledgeable in all aspects of becoming a successful Revenue Officer. Once their training period is completed, Guy is always available to these new agents for additional assistance and guidance. He takes many opportunities to add in a great portion of encouragement and positive feedback, as this is important to new employees taking on a new career with DOR.

Guy has only one goal in mind during a given workday, making the Office of Tax Enforcement the best team it can be. He will go beyond the call of duty to help make this goal a reality. With enthusiasm and a very positive outlook, he has accepted requests for training for several new employees. Along with working his assigned territory and the task of training new employees, he has requested/volunteered to work unassigned territories to help keep the Hattiesburg team at or above a successful level.

When asking Guy what his favorite part of his career has been, he stated that he is especially fond of the special projects that he had been assigned or had taken initiative to accomplish. He went on to say that special projects shift him into a research direction which is different from his daily tasks. Guy also shared that he has enjoyed training, as it has been a learning experience for him. Guy credits his mentors, Shon Scarbrough and Tina Warden, for recognizing his potential and allowing him to take on new challenges.

Tina Warden, Enforcement Manager of the Hattiesburg District Office, said the DOR is fortunate to have employees such as Guy. He sets the bar very high, and is a true example of dedication and professional service to taxpayers of this great state.

Congratulations Guy, and thank you for your valuable contributions to the agency!

## Employees of the Month

Ciera Hill, Revenue Specialist Supervisor October 2022 Paul Thompson, Program Specialist April 2023

Guy Hartness, Revenue Officer November 2022 Danah Dixon, Revenue Specialist May 2023

Jessica Martino, Auditor December 2022 Shantel Daniels, Auditor June 2023

Adrena Brumfield, Revenue Specialist January 2023 Ashley Greenwell, Training Specialist July 2023

Erica Greenwood, Senior Contract Analyst February 2023 Lori Ryan, Quality Control Specialist August 2023

David S. Smith, Appraisal & Assmt Representative March 2023 Michael Watson, Revenue Specialist September 2023

# DOR Employees Honored for Years of Service

# 35 Years of Service

James Meadows, Appraisal & Assmt Representative Team Lead

# 25 Years of Service

Glynis Johnson, Revenue Specialist

Cynthia Joiner, Revenue Specialist

Misty Lancaster, Revenue Specialist Team Lead

Nicole Riley, Audit Team Lead

Clara Sanders, Auditor

Gregory Watkins, Revenue Specialist Supervisor

Erica Willis, Accountant

Mickey Yates, Information Technology Manager

Katresa Young, Revenue Specialist

# DOR Employees Honored for Years of Service 20 Years of Service

Jason Counts, Office Supervisor

Cheryl Easley, Auditor

Tony Ingram, Office Manager

Jerrod Pitts, Accountant

Kesha Smith, Audit Supervisor

Susan Thorn, Appraisal & Assmt Representative

Jason Culberson, Revenue Officer

Felicia Grey, Revenue Officer

Amy Pilcher, Revenue Officer

Yolanda Roberts, Revenue Specialist

David S. Smith, Appraisal & Assmt Representative

Elisa Wells, Director

# 15 Years of Service

Wendy Bradley, Revenue Specialist

Randal Eubanks, Revenue Specialist

Nakia Harris, Revenue Specialist

Tracey Jansky, Revenue Officer

Donna Rabun, Revenue Officer

Rosa Wactor, Revenue Specialist Team Lead

Lauren Windmiller, Audit Supervisor

Toriona Young, Revenue Specialist

Tracie Dowdle, Audit Team Lead

Phillip Griffin, Auditor

Ronald Holland, Audit Team Lead

Sandrel Nichols, Legal Assistant

Laura Smith, Program Specialist Team Leader

Jennifer Williams, Revenue Specialist

Nacoya Wright, Revenue Specialist Supervisor

## **Department of Revenue**

#### Mission, Vision, Philosophy, and Goals

The Department of Revenue is guided by our vision, philosophy and goals. Our objective is to ensure that revenue is available to fund government programs. The Department's statutory responsibilities include the following requirements:

Administer the Revenue Laws

Administer the State's Motor Vehicle Registration and Title Laws

Ensure Equalization of Property Values

Administer Local Option Alcoholic Beverage Laws

Licensing and Regulating Medical Cannabis Dispensaries

The Mission of the Department of Revenue (DOR) is to foster compliance with Mississippi tax laws.

The Mississippi Department of Revenue works to have each employee committed to accomplishing the Mission with integrity; to instill public confidence in government; to continuously improve our performance; and to provide a positive and professional workplace for our taxpayers (customers) and each other.

The Department of Revenue is accountable to all in the collection of revenue according to the provisions of Mississippi law. We will not assess or collect any tax or fee that is not lawfully due. We strive to work with our taxpayers (customers) to achieve the highest level of voluntary compliance.

The Department of Revenue has four basic goals that connect our Mission to our Vision.

- Improve voluntary compliance with all Mississippi tax laws, rules and regulations.
- Make the DOR the most innovative and efficient agency in the state.
- Hire and sustain a skilled, professional, and motivated work force.
- Provide the highest level of quality service to the citizens of Mississippi.

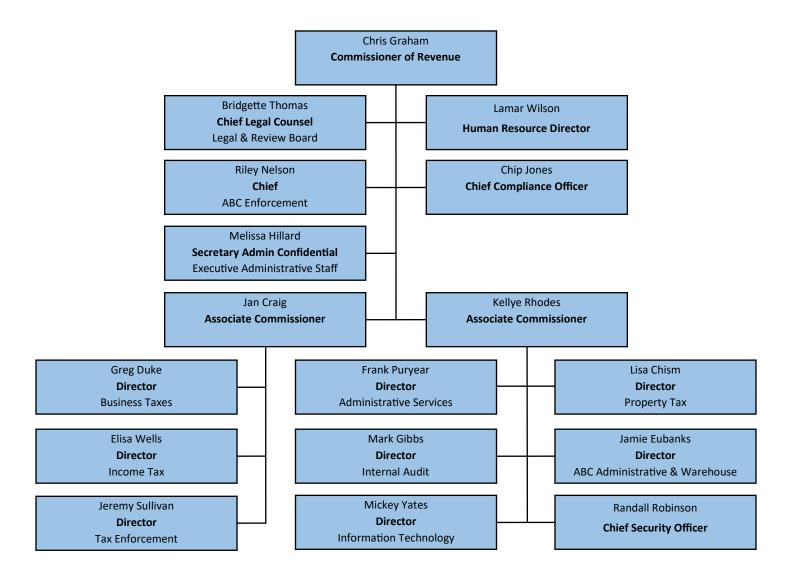
<sup>&</sup>quot;There is hereby created a Department of Revenue the head of which shall be the Commissioner of Revenue" MCA § 27-3-1

## **Agency Organization**

The Commissioner of Revenue is the Executive Director of the Department. He is appointed by the Governor and confirmed by the Senate to serve a term of six years. Those assisting the Commissioner include the Associate Commissioner of Income, Business Tax, and Tax Enforcement, Associate Commissioner of Taxpayer Services, ABC, Chief Legal Counsel, Chief of ABC Enforcement, Chief Compliance Officer, and the Human Resources Director.

The DOR accomplishes its mission through various programs focused on implementing tax laws, processing tax revenue, and providing services to state government and the general public. The agency is an interconnected organization dedicated to continuous improvement.

The following organization chart identifies the functional areas that complete the work of the agency:



### **Executive Staff Description of Duties**

**Jan Craig, CPA**, serves as the Associate Commissioner for Tax Administration, Audit, and Enforcement. She is responsible for the direction of the Office of Income Tax, the Office of Business Taxes and the Office of Tax Enforcement.

**Office of Income Tax** administers Individual Income Tax, Withholding Tax, Corporate Income and Franchise Tax, Insurance Premium Tax, Severance Taxes, Gaming Tax, Finance Privilege Tax and Regulatory Taxes. This area is responsible for managing taxpayer accounts, performing error resolution, providing technical assistance to customers and developing forms and filing guidelines.

Income Tax Auditors examine returns for both individuals and corporations. Travel Auditors examine corporate income and franchise records for taxpayers located out of state.

Office of Business Tax administers Sales and Use Taxes, Beer and Tobacco, Special City and County Levies, Petroleum Taxes, and similar taxes. This area is responsible for managing taxpayer accounts, performing error resolution, providing technical assistance to customers and developing forms and filing guidelines. This area is also responsible for overseeing the multiple district offices throughout the state that provide in-person customer service to our citizens.

Business Tax Auditors are located throughout the state and perform most of their work in state but also examine business records for taxpayers whose records are located out of state.

**Office of Tax Enforcement** is responsible for the collection of delinquent tax debt through communication with taxpayers and the administration of liens, levies, and garnishments. This area also has the Criminal Investigation function which prepares criminal cases for prosecution of individuals who willfully defraud the state.

**Kellye Gray Rhodes** serves as the Associate Commissioner for Taxpayer Services and ABC. She is responsible for the direction of the Office of Property Tax, Motor Vehicle Bureau, Customer Service Bureau, and Office of Alcoholic Beverage Control.

**Property Tax** ensures fair and uniform property values for Mississippians. The Property Tax Division is responsible for measuring county assessor performance for compliance and providing technical training. They administer the reimbursement to the counties for Homestead Reimbursement.

**Motor Vehicle Bureau** provides services used by nearly every citizen of the State. They are responsible for maintaining motor vehicle registration information, administering the motor vehicle network, and issuing titles. This bureau also administers license tags for all vehicles and licensed dealers.

**Customer Service** is responsible for providing customer assistance through the agency's Taxpayer Access Point (TAP), responding to phones calls, and written correspondence. Duties include answering general questions, assisting with registration and licensing of new businesses, and assisting with online services.

**Alcoholic Beverage Control (ABC)** is responsible for ensuring an orderly system for the convenient distribution of alcoholic beverages through the state-controlled system. ABC includes; warehouse shipping and receiving, accounts receivable and payable, inventory management, liquor order processing, and customer service.

#### **Executive Staff Description of Duties**

**Riley Nelson** serves as Chief of ABC Enforcement and is responsible for the direction of ABC Permit and ABC Enforcement.

ABC Permit serves to receive, review, and process all applications for the approximately 31 different ABC Permit Types currently available and applications submitted for managers of ABC licensed businesses. The permit department also processes annual renewals for the approximately 2,400 licensed ABC businesses. ABC Permits is also responsible for the processing and issuance of over 200 Medical Cannabis Dispensary licenses as well as all dispensary permit updates and renewals.

ABC Enforcement serves to enforce the Local Option Alcoholic Beverage Control Laws/Regulations and Beer/Light Wine Laws and provisions of the Mississippi Medical Cannabis Act. Enforcement includes a wide range of duties to ensure fair and equitable enforcement of laws and regulations on businesses that manufacture, import, distribute or sell alcoholic beverages and beer light/wine and the retail sale of medical cannabis products at licensed medical cannabis dispensaries servicing approximately 32,000 certified patients across Mississippi. These duties include conducting criminal investigations, executing search warrants, making arrests, and testifying in criminal and civil court. These criminal investigations require Agents to maintain confidential informants and to work in an undercover capacity to investigate activities of illicit manufacture, possession, transportation, and sale of alcoholic beverages and beer/light wine as well as violations of the Mississippi Medical Cannabis Act. Enforcement Agents also routinely assist local, state, and federal law enforcement agencies. Additionally, the ABC Enforcement Bureau works cooperatively and in partnership with the MS Department of Health in the administration of the Mississippi Medical Cannabis Program.

Mark Gibbs, CPA, serves as the Internal Auditor. As such, Mark performs internal audit functions including financial and operational audits of DOR offices. He performs investigations and reviews as needed to evaluate and provide reasonable assurances that DOR systems are functioning as expected and enable the agency's objectives and goals to be achieved.

Chip Jones serves as Chief Compliance Officer for the Alcoholic Beverage Control (ABC). He is responsible for ensuring that key ABC vendors operate within the parameters of their respective contract(s) and comply with all applicable state laws and regulations. He also monitors key performance of said vendors and reviews performance improvement targets to ensure that work performed by the vendors meets agency standards. Additionally, Chip advises the Commissioner and Executive Staff regarding ABC operations to ensure the ABC Division and the contracted Operator collectively provide efficient distribution of alcoholic beverages.

**Frank Puryear** serves as Director of Administrative Services. As director, Frank manages the office which provides support to the agency through return and payment processing, financial reporting and related support services for the agency.

**Accounting** manages the agency budget, provides efficient and accurate distribution of tax funds, and provides financial reporting of tax collections and disbursements.

**Purchasing** is responsible for procuring goods and services required by the DOR and coordinates building facility maintenance and security.

**Print Shop** is responsible for records management, mail services, and printing agency forms and publications.

**Processing** is responsible for opening, batching, scanning, imaging and processing tax returns and payments. They ensure a daily tax deposit of the funds received that day.

#### **Executive Staff Description of Duties**

**Randall Robinson** serves as Chief Security Officer. He is responsible for direction of the agency's security program and planning, and for implementing efficient and innovative information security systems, policies, and procedures. He coordinates response to internal and external threats, manages compliance with federal and state regulations, and works to implement best practices in agency security procedures and disaster recovery preparedness. He advises the Commissioner and Executive Staff regarding security, integrity, and privacy, maintaining the public's trust and confidence in the agency.

**Bridgette Thomas, Esq.**, serves as the Chief Legal Counsel for the Department. The Legal Division, Review Board, and Office of Tax Policy and Economic Development are under her direction.

**Legal Division** provides legal guidance, support and representation to the Department and the Commissioner. They represent the agency in administrative hearings and court proceedings. The Bankruptcy Section of the Legal Division is responsible for the administration of bankruptcy cases, claims, and payments for the Mississippi Department of Revenue.

**Review Board** provides the first level of administration review for taxpayer appeals on matters administered by the DOR. Its purpose is to resolve disputed tax matters in an informal and consistent manner by conducting hearings with taxpayers.

**Tax Policy and Economic Development** develops administrative tax policy and rules for the DOR. The section is responsible for monitoring response of letter rulings and declaratory opinions. This unit is also responsible for oversight of tax incentive programs.

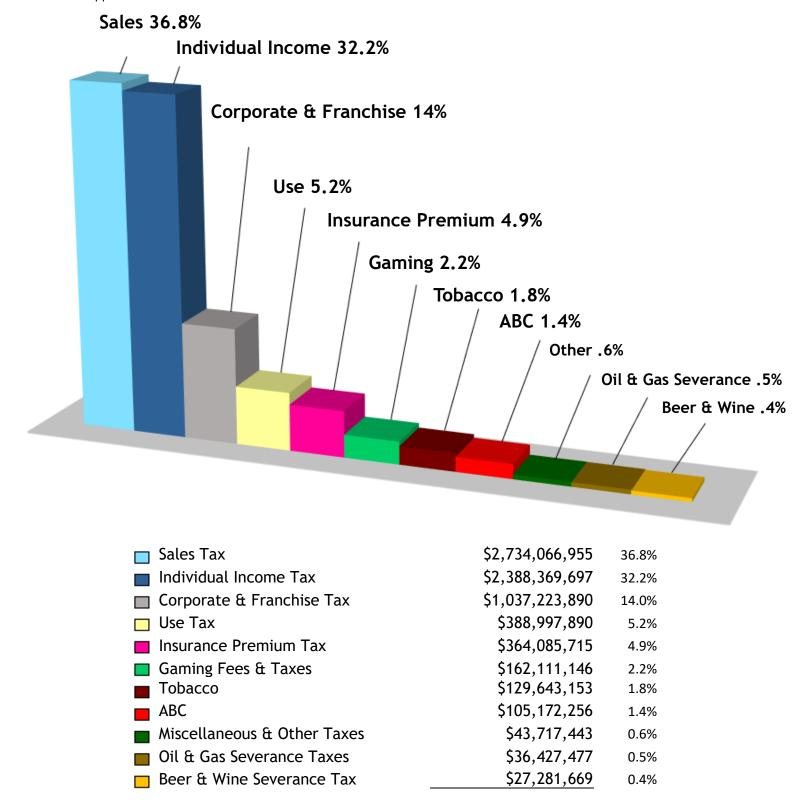
**Lamar Wilson** serves as Director of the Office of Human Resources. As director, Lamar and his staff manage the entire employee life-cycle including: recruiting, onboarding, the provision of benefits, training and development, and career-long engagement.

The Office of Human Resources also provides strategic planning in the areas of staffing, succession planning and compensation. Human Resources at the DOR serves in a consultant role with management and leads the creation and communication of agency policy as it relates to our team of employees.

Mickey Yates serves as Director of Information Technology. As director, Mickey manages the Office of Information and Technology which serves and supports the technology foundation for the agency's functional units. Agency technology allows for timely, efficient and secure transfer of information to employees, taxpayers and other agencies. The Office provides application development and maintains various systems allowing DOR to meet the legislative mandates. They also provide technical services to the agency's end users, manage the agency network, and are responsible for oversight of DOR's technology infrastructure.

#### **General Fund Receipts**

Tax Revenues collected by the DOR provide support for state operations by funding programs and services that benefit all citizens of Mississippi. DOR collected 96.5% of the State's General Fund for Fiscal Year 2023.



#### Total General Fund Receipts Fiscal Year 2023 \$7,417,097,290

<sup>&</sup>quot;All funds collected by the Commissioner of Revenue and by the Department of Revenue under the provisions of any law are designated as public funds of the State of Mississippi. All such funds shall be deposited in the State Treasury on the same day in which the funds are collected..." MCA § 27-3-57

## Total Transfers and Distributions of Agency Collections for Fiscal Year 2023

Тах Туре	Total Transfers	Transfers to General Fund	Transfers to Special Funds	Amounts to Spec	cial Funds
Sales Tax	\$4,055,775,689	\$2,734,066,955	\$1,321,708,734	\$19,999,992 \$560,232,799 \$9,898,179 \$18,894,125 \$42,000,000 \$404,550,270 \$167,584 \$222,864,054 \$338,213 \$4,846,851 \$859,363 \$9,939,712 \$1,282,769 \$8,651,567 \$14,183,257 \$0 \$3,000,000 \$1,321,708,734	Educational Facilities Revolving Loan Fund Municipalities Motor Vehicle Rental Sales Tax Four-Lane Construction School Ad Valorem Education Enhancement Fund MS Fair Commission MV Ad Valorem Reduction MS Dept. of Agriculture Telecommunications Airport Parking Capitol Complex Improvement Fund Incentive Fund, Economic Redevelopment Incentive Fund -Tourism MS Dev. Authority Tourism Advertising Fund Job Training Grant, MDA State Aid Road Total Special Funds
Use Tax	\$848,868,765	\$388,997,890	\$459,870,876 _	\$73,796,750 \$4,000,000 \$90,021,322 \$42,578,972 \$124,736,916 \$124,736,916 \$459,870,876	MV Ad Valorem Reduction School Ad Valorem Education Enhancement Local Bridge Replacement & Rehabilitation Fund Modernization Use Tax County Fund Modernization Use Tax City Fund Total Special Funds
Individual Income	\$2,856,220,729	\$2,388,369,697	\$467,851,032 	\$18,196,604 \$10,099,637 \$12,457,352 \$224,998 \$562,782 \$426,309,659 \$467,851,032	Advantage Job Incentive Production Company Rebate MMEIA Rebate Fund SMART Business Incentive Withheld Tax Collection Fee Refund Account Total Special Funds
Corporate & Franchise	\$1,087,933,975	\$1,037,223,890	\$50,710,084	\$64,097 \$50,645,987 \$50,710,084	Incentive Fund, Economic Redevelopment Refund Account Total Special Funds
Insurance Premium	\$384,723,306	\$364,085,715	\$20,637,591 —	\$10,143,815 \$10,143,815 \$349,961 \$20,637,591	Municipalities Counties City of Jackson Total Special Funds
Gaming Taxes	\$303,393,829	\$162,111,146	\$141,282,683 _	\$36,000,000 \$61,356,745 \$38,990,126 \$4,935,812 \$141,282,683	Highway Bond Sinking Fund Gaming Licenses and Taxes (Municipalities) Gaming Licenses and Taxes (Counties) Gaming State Highway Fund Total Special Funds
Tobacco Tax	\$129,643,153	\$129,643,153	\$0	\$0	
Beer & Light Wine	\$27,281,669	\$27,281,669	\$0	\$0	
Alcoholic Beverages	\$123,959,448	\$105,172,256	\$18,787,192 	\$10,906,357 \$3,456,819 \$304,205 \$3,216,567 \$893,702 \$9,543 \$18,787,192	Department of Mental Health Municipalities Counties ABC Warehouse Bond Sinking Fund ABC Warehouse Improvements Fund ABC Sales & Service Outside State Agencies Total Special Funds
Oil Severance	\$44,529,720	\$31,759,213	\$12,770,507	\$12,770,507	Counties
Gas Severance	\$7,080,353	\$4,668,264	\$2,412,088	\$2,412,088	Counties
Sub Totals this page	\$9,869,410,633	\$7,373,379,847	\$2,496,030,787		

## Total Transfers and Distributions of Agency Collections for Fiscal Year 2023

Tax Type	Total Transfers	Transfers to General Fund	Transfers to Special Funds	Amounts to Spec	ial Funds
	Total Transfers	General Fana	Special Fullus	Amounts to spec	ilat i dilas
Medical Cannabis Excise Tax & Dispensary License Fees	\$8,012,198	\$8,012,198	\$0	\$0	
Finance Privilege	\$14,622,004	\$14,622,004	\$0	\$0	
i mance riivilege	\$14,022,004	\$14,022,004	υ¢	JU.	
Privilege	\$177,612,620	\$8,388,944	\$169,223,676	\$73,977,863 \$19,262,375 \$1,682,606 \$304,998 \$43,945,527 \$13,928 \$12,045,917 \$1,205,922 \$750,339 \$235,662 \$1,438,629 \$0 \$10,220,658 \$4,139,252 \$169,223,676	Dept. of Transportation Four-Lane Highway Project Highway Department Hybrid/Electric State Aid Roads Hybrid/Electric Counties Road Protection - Coast Counties Trauma Care Fund MS Burn Care Fund New Capitol R & R DOR Special Tag Fees Mailing Fees Apportioned Tags Distinctive License Tag Fee License Tag Acquisition Fund Total Special Funds
Nuclear In Lieu	\$20,000,000	\$1,200,000	\$18,800,000 —	\$11,270,407 \$7,529,593 \$18,800,000	Counties Municipalities Total Special Funds
Petroleum	\$459,848,081	\$1,525,476*	\$458,322,605	\$314,351,219 \$56,849,822 \$3,050,000 \$46,484,608 \$3,608,760 \$6,502,919 \$10,014,381 \$0 \$131,374 \$1,633,122 \$1,170,895 \$5,750,000 \$4,764 \$156,466 \$8,614,277	Dept. of Transportation State Aid Road Fund Dept. of Marine Resources Counties Road Protection Counties Sea Wall Coast Counties Department of Environmental Quality MDOT Miss. Groundwater Protection Trust Fd. Propane Education Fund Municipalities Aeronautics Commission Dept. of Wildlife Conservation DOR Collection Fee Railroad Revitalization Fund IFTA Total Special Funds
TVA In Lieu	\$20,557,199	\$1,679,177*	\$18,878,022 —	\$9,793,260 \$4,345,062 \$4,739,700 \$18,878,022	Counties Municipalities School Districts Total Special Funds
Statewide Privilege	\$610,289	\$610,289*	\$0	\$0	
Timber Severance	\$4,193,642	\$6,757*	\$4,186,886 —	\$3,345,472 \$841,413 \$4,186,886	Timber Resources Counties Total Special Funds
Interest on Deposit	\$0	\$0*	\$0	\$0	
Miscellaneous General Fund Fees	\$0	\$0*	\$0	\$0	
Public Utility Regulatory Fund	\$7,486,122	\$7,486,122*	\$0	\$0	
Municipal Gas Utility Regulation	\$25,421	\$25,421*	\$0	\$0	
Railroad Regulation	\$0	\$0*	\$0	\$0	Railroad Regulation
Fantasy Sports	\$161,055	\$161,055*	\$0	\$0	
Sub Totals this page	\$713,128,632	\$43,717,443	\$669,411,189		

#### Total Transfers and Distributions of Agency Collections for Fiscal Year 2023

Тах Туре	Total Transfers	Transfers to General Fund	Transfers to Special Funds	Amounts to Spec	cial Funds
Casual Auto Sales	\$7,391,564		\$7,391,564	\$7,391,564	MV Ad Valorem Tax Reduction
Titles	\$9,790,559		\$9,790,559	\$9,790,559	DOR Collection Fee
ATV and Motorcycle Sales	\$1,271,856		\$1,271,856	\$1,271,856	Trauma Care Fund
Prepaid Wireless	\$8,456,867		\$8,456,867	\$8,287,720 \$169,147	CMRS Board DOR Collection Fee
				\$8,456,867	Total Special Funds
E911 Minimum Standards	\$1,572,056		\$1,572,056	\$1,572,056	E911 Minimum Standards Service Charge
Railcar In Lieu	\$9,278,009		\$9,278,009	\$8,992,247 \$285,763	Counties DOR Collection Fee
				\$9,278,009	Total Special Funds
City Utility Tax	\$405,393		\$405,393	\$385,124 \$20,268	Gross City Utility Tax DOR Collection Fee
			_	\$405,393	Total Special Funds
Special Levy	\$150,578,151		\$150,578,151	\$145,240,692 \$725,768	Cities / Counties / Local Government Project Occupancy
			_	\$447,361 \$4,164,331 \$150,578,151	Mississippi Telecommunication Facility DOR Collection Fee Total Special Funds
Non-Hazardous Waste Tax	\$4,436,110		\$4,436,110	\$4,436,110	Environmental Protection Trust
Hazardous Waste Tax	\$33,180		\$33,180	\$23,226 \$9,954	MS Department of Environmental Quality Counties
			<del>-</del>	\$33,180	Total Special Funds
Waste Tire	\$3,887,189		\$3,887,189	\$3,736,623 \$150,566	Environmental Protection Trust DOR Collection Fee
				\$3,887,189	Total Special Funds
Other Collections and Transfers					
	\$25,554,732 \$43		\$29,217,062	\$25,554,732 \$43	Collection Fees
	\$3,400 \$3,154,129			\$3,400 \$3,154,129	Amusement Ride Fees Warrant Fees
	\$504,758		_	\$504,758 \$29,217,062	Sales and Services, outside Total Other Transfers
Sub Totals this page	\$226,317,997	\$0	\$226,317,997		
Sub Totals, page 14	\$9,869,410,633	\$7,373,379,847	\$2,496,030,787		
Sub Totals, page 15	\$713,128,632	\$43,717,443	\$669,411,189		
Total Transfers	\$10,808,857,263	\$7,417,097,290	\$3,391,759,973		

#### Notes

- 1. Amounts denoted with an asterisk (\*) are included as "miscellaneous" taxes on schedules A and B (not reported in this publication).
- 2. Finance Privilege Tax is also known as the Installment Loan Tax.

<sup>&</sup>quot;...The Commissioner of Revenue shall determine amounts due all municipalities, counties and such special funds as provided by law and shall certify to the State Treasurer at the end of each month the amount due each municipality, county or special fund..." MCA § 27-3-57

### **Selected Special Fund Transfers for Fiscal Year 2023**

#### Transfers Made for Local Government Support

Transfers Made	e for Local Government Support			
		FY2023	FY2022	
	Municipalities			
	ABC Permits	\$3,456,819	\$3,248,087	
	City Special Levies	\$108,977,646	\$102,215,906	
	City Utility Tax	\$385,124	\$352,839	
	Gaming Taxes and Permits	\$61,356,745	\$62,137,346	
	Hazardous Waste Tax	\$131	\$80	
	In Lieu Property Taxes	\$11,874,655	\$11,762,967	
	Insurance Premium (fire protection)	\$10,143,815	\$9,673,400	
	Sales Tax	\$560,232,799	\$537,774,353	
	Use Tax (road, bridge, water, sewer)	\$124,736,916	\$89,240,079	
	Total Transfers	\$881,164,649	\$816,405,057	
	Counties			
	ABC Permits	\$304,205	\$293,062	
	County Special Levies	\$36,988,814	\$36,343,242	
	Gaming Taxes and Permits	\$38,990,126	\$43,342,444	
	Gas Severance	\$2,412,088	\$1,610,865	
	Hazardous Waste Tax	\$9,823	\$18,691	
	In Lieu Property Taxes	\$30,055,914	\$29,223,934	
	Insurance Premium (fire protection)	\$10,143,815	\$9,673,400	
	License Tags (big trucks)	\$43,945,527	\$38,385,575	
	MV Rental Sales Tax	\$9,898,179	\$9,507,625	
	Oil Severance	\$12,770,507	\$11,394,542	
	Timber Severance	\$841,413	\$792,142	
	Use Tax (road, bridge, water, sewer)	\$124,736,916	\$89,240,079	
	Total Transfers	\$311,097,326	\$269,825,602	
Transfers Made	e to Support Transportation			
		FY2023	FY2022	Source
	Counties (designated road use)	\$56,806,368	\$56,129,346	Motor Fuel Taxes, Tag Fees
	Dept. of Transportation	\$390,011,688	\$388,591,545	Motor Fuel Tax, Tag Fees
	Four Lane Highway Project	\$38,156,500	\$35,092,960	Tag Fees, Sales Tax
	Municipalities ( designated road use)	\$1,633,122	\$1,602,824	Motor Fuel Taxes
	Road Construction Bond Sinking Fund	\$36,000,000	\$36,000,000	Gaming
	State Aid Road	\$102,733,792	\$102,146,346	Motor Fuel, Sales Tax, Tag Fees, Use Tax
	State Highway Fund	\$4,935,812	\$4,981,058	Gaming
	Total Transfers	\$630,277,281	\$624,544,080	
Transfers Made	e to Support Education			
		FY2023	FY2022	Source
	Department of Education (Support Teachers)	\$48,672	\$49,128	Specialty Plate
	Education Enhancement	\$494,571,593	\$463,345,324	Sales Tax, Use Tax
	Educational Trust	\$19,897	\$20,001	Individual Income Tax
	Public School Building Fund	\$19,999,992	\$19,999,992	Sales Tax
	School Ad Valorem Reduction Fund	\$46,000,000	\$46,000,000	Sales Tax, Use Tax
	TVA in Lieu Schools Allocation	\$4,739,700	\$4,471,121	Property Tax
	Total Transfers	\$565,379,854	\$533,885,566	
Transfers Made	e to Ad Valorem Reduction Fund (Vehicle Tag Cred	lit)		
Transfers made	e to Ad valorem Reduction Faile (veinele Fag cree	,		
		FY2023	FY2022	Source
	Tax Transfers to Fund	\$304,052,368	\$302,392,220	Sales, Use, Casual
				Auto Sales Taxes
	Reimbursement Payments to Counties	\$364,447,958	\$268,944,077	
	Tag Credit Percentage	8.75%	6.50%	
Mississippi Depar	rtment of Revenue Annual Report Fiscal Year 2023			17

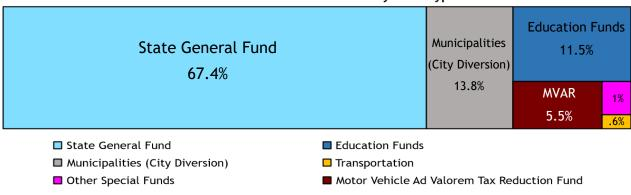
#### Sales Tax Supports the General Fund, Education, Municipalities, and Special Funds

All sales of tangible personal property in the State of Mississippi are subject to the regular retail trade rate of sales tax (7%) unless law exempts the item or provides a reduced rate of tax for an item. The tax is based on gross proceeds of sales or gross income, depending on the type of business. Additionally, many services are subject to sales tax. Installation labor is taxable when connected to the sale of tangible personal property.

Each month, the DOR distributes and transfers the sales tax collected during the prior month to various Treasury Funds. The State General Fund receives the largest portion; however, Sales Tax is also an important revenue source for Municipal Governments and for Education in our state. Money transferred to the Motor Vehicle Ad Valorem Reduction Fund is used to reimburse the counties for the credit on motor vehicle license plates annually provided to each vehicle owner.

Sales Tax Transfers	FY 2023	FY 2022	Change
General Fund	\$2,734,066,955	\$2,553,653,230	7.06%
Municipalities	\$560,232,799	\$537,774,353	4.18%
Education Enhancement Fund	\$404,550,270	\$378,115,322	6.99%
MV Ad Valorem Reduction	\$222,864,054	\$220,030,692	1.29%
School Ad Valorem	\$42,000,000	\$42,000,000	0.00%
Educational Facilities Revolving Loan Fund	\$19,999,992	\$0	0.00%
Public School Building	\$0	\$19,999,992	0.00%
State Aid Road	\$3,000,000	\$3,000,000	0.00%
Motor Vehicle Rental Sales Tax	\$9,898,179	\$9,507,625	4.11%
Four-Lane Construction	\$18,894,125	\$16,419,290	15.07%
MS Fair Commission	\$167,584	\$252,543	-33.64%
MS Dept. of Agriculture	\$338,213	\$308,778	9.53%
Airport Parking	\$859,363	\$672,886	27.71%
Capitol Complex Improvement Fund	\$9,939,712	\$10,212,987	-2.68%
Telecommunications	\$4,846,851	\$4,989,454	-2.86%
Incentive Fund, Economic Development	\$1,282,769	\$1,079,839	18.79%
Incentive Fund, MDA	\$0	\$0	0.00%
Incentive Fund -Tourism	\$8,651,567	\$9,719,757	-10.99%
MS Development Authority Tourism Advertising Fund	\$14,183,257	\$12,960,561	9.43%
Job Training Grant, MDA	\$0	\$0	0.00%
Total Sales Tax Transfers	\$4,055,775,689	\$3,820,697,311	6.15%

#### Percent of Sales Tax Transferred by Fund Type



<sup>&</sup>quot;There is hereby levied and assessed, and shall be collected, privilege taxes for the privilege of engaging or continuing in business or doing business within this state to be determined by the application of rates against gross proceeds of sales or gross income or values..." MCA § 27-65-13

#### **Transfer to Cities and Counties from Special Tax Collections**

Most Special Taxes are imposed on the gross receipts of hotels, motels, restaurants and/or bars within certain cities or counties; however, the cities of Jackson and Tupelo impose a tax on retail sales and services subject to the general rate of state sales tax with certain exceptions. Revenues are dedicated to certain purposes as authorized by the enacting legislation and the tax rates vary by location. All special taxes are in addition to the regular Sales Tax. More information about these taxes can be found by visiting our website.

ŭ				,			
City or County	FY 2023	FY 2022	Change	City or County	FY 2023	FY 2022	Change
Aberdeen Special Tax	\$91,096	\$85,955	5.98%	Mize Special Tax	\$6,479	\$4,833	34.06%
Adams County Convention	\$1,467,936	\$1,431,580	2.54%	Montgomery County Coliseum & Tourism	\$164,856	\$169,428	-2.70%
Baldwyn Special Tax	\$211,672	\$180,114	17.52%	Moss Point Special Tax	\$495,492	\$403,069	22.93%
Batesville Tourism & Economic Dev.	\$1,790,435	\$1,607,971	11.35%	MS Gulf Coast Convention & Visitors Bur.	\$6,610,208	\$6,805,010	-2.86%
Bay Springs Special Tax	\$3,597	\$2,656	35.42%	Natchez Special Tax (Occupancy)	\$336,341	\$365,068	-7.87%
Booneville Special Tax	\$539,546	\$509,382	5.92%	New Albany Special Tax	\$1,111,989	\$1,074,653	3.47%
Brandon Special Tax	\$1,679,062	\$1,499,291	11.99%	Newton Special Tax (Occupancy)	\$11,913	\$12,514	-4.81%
Brookhaven Special Tax	\$245,820	\$181,306	35.58%	N. Carrollton Tourism, Parks & Economic Dev. Tax	\$14,465	\$15,443	-6.33%
Byhalia Tourism, Parks & Recreation	\$12,100	\$4,919	145.98%	Oakland Special Tax	\$6,334		
Byram Special Tax	\$86,340	\$96,122	-10.18%	Ocean Springs Hotel Tax	\$85,851	\$89,673	-4.26%
Canton Tourist & Convention	\$850,361	\$784,733	8.36%	Ocean Springs Restaurant Tax	\$2,125,892	\$2,009,379	5.80%
Carrollton Special Tax	\$5,763	\$4,235	36.08%	Olive Branch Special Tax	\$155,461		
Carthage Special Tax	\$452,307	\$430,071	5.17%	Oxford Stadium Tax	\$4,549,264	\$4,106,112	10.79%
Charleston Special Tax	\$71,242	\$68,016	4.74%	Oxford Tourism	\$728,828	\$514,084	41.77%
Cleveland Special Tax	\$1,322,183	\$1,210,874	9.19%	Pascagoula Special Tax	\$1,485,241	\$1,344,832	10.44%
Clinton Special Tax	\$1,230,666	\$377,021	226.42%	Pearl Special Tax	\$3,211,378	\$2,904,844	10.55%
Coahoma County Special Tax	\$442,183	\$430,680	2.67%	Petal Special Tax	\$1,087,737	\$577,724	88.28%
Columbia Special Tax	\$1,099,542	\$1,029,987	6.75%	Philadelphia Tourism	\$113,361	\$122,257	-7.28%
Columbus Tourism	\$2,752,114	\$2,496,302	10.25%	Picayune Special Tax	\$649,807	\$651,737	-0.30%
Como Special Tax	\$96,912	\$87,923	10.22%	Pontotoc Special Tax	\$586,929	\$564,899	3.90%
Como Special Tax (Occupancy)	\$251	\$251	0.04%	Raleigh Special City	\$16,564		
Corinth Tourism	\$1,673,941	\$1,540,466	8.66%	Rankin County Special Tax	\$1,509,954	\$1,317,110	14.64%
Desoto County Special Tax	\$14,064,983	\$13,113,339	7.26%	Richland Special Tax	\$667,930	\$585,570	14.06%
Florence Special Tax	\$410,648	\$431,979	-4.94%	Ridgeland Special Tax	\$2,335,272	\$2,122,836	10.01%
Flowood Special Tax	\$3,930,840	\$3,620,553	8.57%	Ripley Special Tax	\$440,196	\$420,570	4.67%
Flowood Conference Center Tax	\$921,538	\$776,462	18.68%	Sardis Special Tax	\$91,705	\$33,546	173.37%
Fulton Special Tax	\$86,159	\$79,338	8.60%	Senatobia Special Tax	\$674,291	\$655,264	2.90%
Greenwood Tourism Commission	\$588,833	\$554,453	6.20%	Southaven Special Tax	\$3,159,533	\$2,917,562	8.29%
Grenada Tourism	\$1,238,907	\$1,160,389	6.77%	Starkville Sp. Tx. Restaurant Parks & Recreation	\$1,431,578	\$1,324,372	8.09%
Harrison County Coliseum-Convention Ctr	\$6,083,343	\$6,683,691	-8.98%	Starkville Sp. Tx Hotel Parks & Recreation	\$229,620	\$180,890	26.94%
Hattiesburg Special Tax	\$11,463,836	\$11,180,650	2.53%	Starkville Tourism and Convention Tax	\$2,880,107	\$2,674,657	7.68%
Hernando Tourism	\$44,786	\$46,328	-3.33%	Starkville-Oktibbeha Tourism	\$441,975	\$326,124	35.52%
Holly Springs Tourism	\$368,810	\$366,192	0.71%	Stone County Special Tax	\$617,000	\$571,033	8.05%
Horn Lake Special Tax (Occupancy)	\$377,263	\$387,539	-2.65%	Tishomingo County Promotion Tax	\$18,595	\$21,336	-12.85%
Houston Special Tax	\$274,631	\$266,591	3.02%	Tunica County Special Tax	\$1,607,870	\$1,419,678	13.26%
Indianola Tourism Commission	\$523,738	\$515,459	1.61%	Tupelo Convention & Tourism Promotion Tax	\$6,233,228	\$5,525,585	12.81%
Jackson (city) Convention Center	\$4,419,521	\$4,810,542	-8.13%	Tupelo Water Facilities	\$4,291,171	\$4,409,977	-2.69%
Jackson (city) Infrastructure	\$16,404,745	\$16,123,638	1.74%	Vaiden Special Tax	\$3,245	\$8,872	-63.43%
Jackson (city) Tourism	\$3,534,833	\$3,797,274	-6.91%	Vicksburg Special Tax	\$2,786,429	\$2,747,815	1.41%
Kosciusko Tourist Promotion	\$33,960	\$38,681	-12.21%	Warren County Tourism	\$1,472,760	\$1,457,592	1.04%
Lauderdale County Tourism	\$898,638	\$824,960	8.93%	Washington County Board of Sup.	\$86,999	\$264,152	-67.06%
Laurel Special Tax	\$2,591,224	\$2,252,357	15.05%	Washington County Tourist Promotion	\$893,346	\$800,937	11.54%
Lexington Special Tax	\$85,267	\$59,032	44.44%	Waynesboro Special Tax	\$258,008	\$243,259	6.06%
Louisville Special Tax	\$49,574	\$49,183	0.79%	West Point Special Tax	\$353,128	\$332,800	6.11%
Lowndes County Special Tax	\$30,928	\$62,539	-50.55%	West Point-Clay County Special Tax	\$353,126	\$332,798	6.11%
Magee Special Tax	\$362,592	\$361,213	0.38%	Winona Special Tax	\$224,570	\$201,300	11.56%
McComb Special Tax	\$403,570	\$389,994	3.48%	Yazoo County Special Tax	\$666,091	\$637,381	4.50%
Meridian Special Tax	\$3,366,109	\$3,278,342	2.68%				
				Total Special Tax Transfers	\$145,966,459	\$138,559,148	5.35%
				I and the second			

#### Diversions To Cities from Sales Tax Collections FY 2023 Compared with FY 2022

Professor   Prof		io citics	ii oiii saic		Com	2023	Comparca	WICIII I 2	UZZ
Montemen	City	FY2023	FY2022	Change		City	FY2023	FY2022	Change
Actornation   \$330,477	Abbeville	\$55,379	\$62,595	-11.53%		Duncan	\$6,872	\$7,288	-5.70%
Montre   M	Aberdeen	\$861,707	\$871,048	-1.07%		Durant	\$421,557	\$412,164	2.28%
Montre   M	Ackerman			1.27%		East Mississippi CC			41.26%
Aligeme         553,358         553,758         2,528         Eden         7784         7970         1,590           Amery         \$2,466,762         \$2,156,672         4,318         Ellowille         \$1,627,775         \$1,209,602         4,201           Amery         \$2,466,762         \$1,256,607         4,318         Ellowille         \$1,627,775         \$1,209,801         11,700           Arctina         \$30,403         \$15,041         \$13,040         11,428         Ellowine         \$350,803         \$15,141         \$10,711         11,700           Actina         \$15,041         \$153,514         \$153,514         \$152,514         \$150,600         \$15,000									
Ameganor 9, 20, 20, 20, 20, 20, 20, 20, 20, 20, 20									
Among	-								
Ampatila									
Artesia (	Amory	\$2,446,742	\$2,345,692	4.31%		Ellisville	\$1,423,175	\$1,289,894	10.33%
Artenia	Anguilla	\$24,270	\$18,217	33.23%		Enterprise	\$81,863	\$73,290	11.70%
Artenia	Arcola	\$12,923	\$13,241	-2.40%		Ethel	\$29,743	\$28,332	4.98%
Baladary   S59,000   S314,01   -1,128   Falsen   S204   S1,007   -1,274   S1,007   S14,007   S									
Batheynn						· ·			
Besteriell		. ,							
Beterolite   53,497,384   55,346,384   2,87%   Flyorte   5193,475   5197,485   2,87%   589   500   5	•								
Bey St. Louis	Bassfield	\$163,377	\$161,575	1.12%		Farmington	\$63,679	\$64,284	-0.94%
Bey St. (Louis   \$1,244,031   \$1,880,069   19,276   Florence   \$1,038,369   \$9,445   Beauregard   \$46,685   \$44,490   3.006   Forest   \$1,799,126   \$2,513,489   10,985   Beauremant   \$10,002   \$3,513,489   \$1,985,383   \$1,495,	Batesville	\$5,497,284	\$5,346,584	2.82%		Fayette	\$193,475	\$157,485	22.85%
Bey St. (Louis   \$1,244,031   \$1,880,069   19,276   Florence   \$1,038,369   \$9,445   Beauregard   \$46,685   \$44,490   3.006   Forest   \$1,799,126   \$2,513,489   10,985   Beauremant   \$10,002   \$3,513,489   \$1,985,383   \$1,495,	Bay Springs	\$787,134	\$791,627	-0.57%		Flora	\$504.094	\$463,771	8.69%
Beaumornt   \$100,940   \$107,877   1-746   Flowcood   \$14,895,780   \$14,154,444   \$2.49   Belmont   \$424,052   \$394,711   7-456   French Camp   \$57,052   \$13,138   \$10,918   Belmont   \$424,052   \$394,711   7-456   French Camp   \$47,022   \$54,539   3.69%   Benotit   \$13,7376   \$32,638   319.05   Franch Port   \$31,124   \$2.49   \$2.695   \$13,925   \$1.69%   \$1.005   \$1.9776   \$122,230   \$3.19.05   Franch Port   \$31,124   \$2.495   \$1.975   \$1.9	, , ,								
Belmont	•								
Belmont									
Bebont	Beauregard		\$4,540			Forest	\$2,789,526	\$2,513,489	10.98%
Benotit   \$17,376   \$22,288   33,90%   Fulton   \$2,013,900   \$5,827,965   6,399   Bentonina   \$18,701   \$512,520   3-12.84   Gautier   \$2,760,004   \$2,801,184   -1.499   Bentonina   \$13,087   \$53,087   \$1,146   Gautier   \$2,760,004   \$2,801,184   -1.499   Bentonina   \$151,000   \$151,171,747   \$0.160   Glem   \$94,895   \$572,773   \$0.753   Billoci   \$14,560,025   \$121,177,347   \$0.160   Glem   \$54,895   \$572,773   \$0.753   Billoci   \$154,560,025   \$121,177,347   \$0.160   Glem   \$54,895   \$572,773   \$0.755   Billoci   \$154,560,025   \$121,177,347   \$0.160   Glem   \$54,895   \$572,773   \$0.755   Billoci   \$177,919   \$516,515   \$3.88   Glucstradt   \$3,000,007   \$2,400,440   \$2.755   \$0.751   \$0.880   \$4.255	Belmont	\$424,052	\$394,711	7.43%		French Camp	\$47,023	\$45,350	3.69%
Bentonina   \$118,701   \$122,520   3.12%   Cattman   \$590   \$907   1.81%     Big Creck   \$1,882   \$2,848   33,97%   Georgetown   \$46,730   \$54,913   7.87%     Big Creck   \$1,882   \$5,848   33,97%   Georgetown   \$46,730   \$54,731   7.87%     Bius Mountain   \$153,741   \$149,499   2.84%   Glendora   \$2,922   \$23,948   2.66	Belzoni	\$430,635	\$420,125	2.50%		Friars Point	\$31,324	\$27,829	12.56%
Bentonina   \$118,701   \$122,520   3.12%   Cattman   \$590   \$907   1.81%     Big Creck   \$1,882   \$2,848   33,97%   Georgetown   \$46,730   \$54,913   7.87%     Big Creck   \$1,882   \$5,848   33,97%   Georgetown   \$46,730   \$54,731   7.87%     Bius Mountain   \$153,741   \$149,499   2.84%   Glendora   \$2,922   \$23,948   2.66	Benoit	\$17,376	\$26,288	-33.90%		Fulton	\$2,013,930	\$1,892,965	6.39%
Beatlah         \$3,887         \$5,002         \$1,486         Gautier         \$2,780,004         \$2,801,166         \$4,499           Bilod         \$14,580,625         \$12,117,247         20.164         Glem         \$94,895         \$27,278         30,786           Bilod         \$15,51,41         \$144,699         \$2,844         Glem         \$94,895         \$27,278         30,786           Blue Springs         \$50,903         \$42,431         19-47K         Gloster         \$183,375         \$202,444         -94.86           Boonwelle         \$2,351,611         \$2,256,441         4,224         Godden         \$90,000         \$50,003         \$50,003         \$60,000         \$50,003									
Billories									
Bilos									
Blue Springs   \$59,694   \$54,491   91,47%   Glendora   \$2,222   \$3,984   \$26,66%   \$181.50   \$191.50   \$191.50   \$20,000,027   \$2,400,566   \$2,000	Big Creek	\$1,882	\$2,848	-33.92%		Georgetown	\$46,730	\$43,319	
Blue Springs   \$50,693   \$24,241   19.47%   Gloster   \$183,375   \$202,484   9.44%   Bonneville   \$1,2151,613   \$3,256,441   4.22%   Golden   \$92,340   \$59,257   77.11%   \$180,000   \$19,257   \$24,000,460   \$0.23%   \$20,000   \$19,250   \$24,000,460   \$0.23%   \$20,000   \$19,250   \$24,000,460   \$0.23%   \$20,000   \$25,255   \$72,11%   \$20,000   \$25,255   \$72,11%   \$20,000   \$25,255   \$72,11%   \$20,000   \$20,	Biloxi	\$14,560,625	\$12,117,247	20.16%		Glen	\$94,895	\$72,578	30.75%
Blue Springs   \$50,693   \$24,241   19.47%   Gloster   \$183,375   \$202,484   9.44%   Bonneville   \$1,2151,613   \$3,256,441   4.22%   Golden   \$92,340   \$59,257   77.11%   \$180,000   \$19,257   \$24,000,460   \$0.23%   \$20,000   \$19,250   \$24,000,460   \$0.23%   \$20,000   \$19,250   \$24,000,460   \$0.23%   \$20,000   \$25,255   \$72,11%   \$20,000   \$25,255   \$72,11%   \$20,000   \$25,255   \$72,11%   \$20,000   \$20,	Blue Mountain	\$153,741	\$149,499	2.84%		Glendora	\$2,922	\$3,984	-26.66%
Bottom						Gloster			-9 44%
Boonewille									
Boyle   \$285,242   \$243,329   8,246   Goodman   \$40,766   \$40,674   0.238   Branchon   \$57,556,712   \$56,880,645   9,396   Strachon   \$512,502   \$511,385   9,818   Greenwold   \$5,493,445   \$5,240,464   3,796   Brooksville   \$513,668   \$512,222   9,286   Gulfport   \$28,978,375   \$228,673,566   1.066   Bruce   \$594,948   \$566,777   -3,448   Gulmison   \$5,705   \$52,698,375   \$228,673,566   1.066   Bruce   \$594,948   \$566,777   -3,448   Gulmison   \$5,705   \$52,673,566   1.066   Bruce   \$5191,139   \$133,696   4.059   Hattley   \$272,003   \$522,467   \$524,697   21,898   Byrain   \$5,406,856   \$5,437,949   4.059   Hattlesburg   \$272,003   \$522,467   \$342,699   21,898   Byrain   \$5,406,856   \$5,447,949   -0.628   Hattlesburg   \$270,003   \$522,469   \$2,189   Byrain   \$5,406,856   \$5,447,949   -0.628   Hattlesburg   \$270,003   \$522,576   \$3,998   Caledonia   \$272,662   \$202,410   5.008   Hernando   \$5,655,788   \$5,295,107   6.818   Carrotton   \$5,659,48   \$566,998   -1.106   Hickory   \$2276,188   \$2272,552   1.338   Hernando   \$5,655,788   \$5,295,107   6.818   Carrotton   \$5,659,49   \$566,998   -1.106   Hickory   \$2276,188   \$5222,575   \$21,338   Hernando   \$5,655,788   \$5,295,107   6.818   Carrotton   \$50,944   \$50,003   -1.268   Hickory   Fate   \$590,151   \$592,578   3.708   Carrotton   \$56,594   \$566,998   -1.106   Hickory   Fate   \$590,151   \$592,578   3.708   Carrotton   \$38,859   \$344,008   -1.748   Homuske   \$7,468,233   \$7,353,332   1.958   Carrotton   \$338,559   \$344,008   -1.748   Homuske   \$7,468,233   \$7,353,332   1.958   Carrotton   \$5,565,748   \$5,248,421   1.148   Houston   \$13,076,55   \$27,178   2.088   Holiandale   \$2,167,511   \$2,081,466   4.138   Carbona   \$5,707,725   \$5,707,725   \$2,098   Million   \$1,007,65   \$31,007,6		. ,							
Brandton \$7,526,712 \$5,880,648 9,39% Greenvolle \$6,772,092 \$6,616,503 1.44% Broothaven \$12,502 \$11,385 9,41% Creenwood \$5,43,344 \$5,240,842 3,79% Broothaven \$6,610,430 \$6,536,880 0.79% Greenwood \$5,43,344 \$5,240,842 3,79% Broothaven \$5,640,430 \$5,536,880 0.79% Greenwood \$5,43,763 \$22,67,556 1.0,66% Bruce \$547,498 \$566,977 -3,44% Gumtion \$9,705 \$5,688 0.20% Broothaven \$160,767 \$160,767 \$167,480 4.01% Gumtion \$9,705 \$5,688 0.20% Burnwille \$191,139 \$183,698 4.05% Hatley \$55,047 \$41,699 27.89% Burnwille \$191,139 \$183,698 4.05% Hatley \$55,047 \$41,699 27.89% Byhalia \$1,066,329 \$596,274 \$0.02% Hatley \$52,047 \$41,699 27.89% Byhalia \$1,066,329 \$596,274 \$0.02% Hatley \$52,047 \$41,699 27.89% Byhalia \$1,066,329 \$502,747 \$0.05% Hatley \$52,047 \$41,699 27.89% Byhalia \$1,066,329 \$502,747 \$0.05% Hatley \$52,047 \$41,699 27.89% Byhalia \$1,066,329 \$502,747 \$0.05% Hatley \$52,047 \$41,699 27.89% Byhalia \$1,066,329 \$502,749 \$0.05% Hatley \$52,047 \$50,069 27.89% Byhalia \$1,066,329 \$10,000 \$1,000									
Bracklom \$12,802 \$11,385 9.81%   Greemwood \$5,4,39,344 \$5,240,842 3,79%   Brookhaven \$6,610,430 \$6,588,680 0.79%   Greemada \$5,725,361 \$5,725,361 \$5,312,803 3,778, Brooksville \$133,668 \$122,322 9,28%   Gulfport \$28,978,375 \$28,673,566 1.06%   Brurew \$547,498 \$167,490 \$4.01%   Gunttom \$527,7603 \$225,456 3.39%   Burnwille \$191,139 \$183,698 4.05%   Hattleburg \$22,709,385 \$227,146 \$3,29%   21,89%   Byrain \$3,406,656 \$3,427,996 -0.62%   Hattleburg \$22,709,385 \$227,118,499 \$2,18%   Byrain \$3,406,656 \$3,427,996 -0.62%   Hattleburg \$2,709,385 \$227,709,385 \$227,709 \$1,08%   Carbotton \$3,760,366 \$3,759,685 \$7,709,700 \$3,700,700 \$4,000 \$4,000 \$4,	Boyle	\$285,242	\$263,529	8.24%		Goodman	\$40,766	\$40,674	0.23%
Brookswelle	Brandon	\$7,526,712	\$6,880,645	9.39%		Greenville	\$6,712,052	\$6,616,503	1.44%
Fronchaver	Braxton	\$12,502	\$11,385	9.81%		Greenwood	\$5,439,344	\$5,240,842	3.79%
Brokeville	Brookhaven					Grenada			
Bruce   \$547,498   \$566,977   3.4-4%   Cuntnom   \$8,705   \$8,688   0.20%   Burnstille   \$160,767   \$167,480   4.01%   Cuntown   \$227,603   \$225,456   5.39%   Burnstille   \$191,139   \$181,608   4.05%   Hattiesburg   \$27,700,585   \$27,118,499   2.18%   Byhalia   \$1,068,329   \$942,916   10.95%   Hattiesburg   \$27,700,585   \$27,118,499   2.18%   Byhalia   \$1,068,329   \$942,916   0.62%   Hattiesburg   \$27,700,585   \$27,118,499   2.18%   Byhalia   \$1,068,329   \$346,556   \$3,477,996   0.62%   Hattiesburg   \$27,700,585   \$57,118,499   2.18%   Byhalia   \$276,682   \$202,410   \$5.00%   Heidelberg   \$24,0866   \$158,536   29.82%   Calboun (tty   \$276,188   \$277,552   \$1.33%   Hermando   \$5,555,728   \$5.795,107   \$0.24%   \$0.24%   \$1.36%   \$1.									
Bude						· ·			
Burnwille									
Shalia	Bude	\$160,767	\$167,480	-4.01%		Guntown	\$237,603	\$225,456	5.39%
Syram	Burnsville	\$191,139	\$183,698	4.05%		Hatley	\$52,047	\$42,699	21.89%
Calebonia         \$212,662         \$202,410         \$5.06%         Heidelberg         \$240,866         \$185,536         \$2,82%           Calhoun City         \$276,188         \$272,552         1.33%         Hemando         \$5,655,728         \$5,295,107         6.81%           Carroltton         \$55,594         \$66,498         -1.36%         Hickory         \$226,730         \$174,087         30.24%           Carry         \$1,983,205         \$1,989,398         -0.31%         Hids Jr. Cotlege         \$10,902         \$6,688         75.70%           Cary         \$10,064         \$10,663         >5.62%         Holtandale         \$178,674         \$178,315         0.20%           Centreville         \$220,257         \$214,714         2.58%         Holtsdandle         \$1,764,105         \$1,393,512         10,27%           Charleston         \$338,559         \$364,908         -1.74%         Horntale         \$7,468,283         \$7,923,512         10,27%           Charleston         \$338,559         \$364,908         -1.74%         Horntale         \$7,468,283         \$7,923,582         1,95%           Charleston         \$5,244,1853         \$2,893,226         1,54%         Indiandal         \$21,675,511         \$2,681,182         \$2,611,182	Byhalia	\$1,068,329	\$962,916	10.95%		Hattiesburg	\$27,709,585	\$27,118,499	2.18%
Calebonia         \$212,662         \$202,410         \$5.06%         Heidelberg         \$240,866         \$185,536         \$2,82%           Calhoun City         \$276,188         \$272,552         1.33%         Hemando         \$5,655,728         \$5,295,107         6.81%           Carroltton         \$55,594         \$66,498         -1.36%         Hickory         \$226,730         \$174,087         30.24%           Carry         \$1,983,205         \$1,989,398         -0.31%         Hids Jr. Cotlege         \$10,902         \$6,688         75.70%           Cary         \$10,064         \$10,663         >5.62%         Holtandale         \$178,674         \$178,315         0.20%           Centreville         \$220,257         \$214,714         2.58%         Holtsdandle         \$1,764,105         \$1,393,512         10,27%           Charleston         \$338,559         \$364,908         -1.74%         Horntale         \$7,468,283         \$7,923,512         10,27%           Charleston         \$338,559         \$364,908         -1.74%         Horntale         \$7,468,283         \$7,923,582         1,95%           Charleston         \$5,244,1853         \$2,893,226         1,54%         Indiandal         \$21,675,511         \$2,681,182         \$2,611,182	Byram	\$3,406,656	\$3,427,996	-0.62%		Hazlehurst	\$1,700,155	\$1,635,081	3.98%
Calhoun City         \$227,88         \$272,552         1,33%         Hernando         \$5,655,728         \$5,295,107         6.81%           Cartotton         \$3,926,346         \$3,559,865         10,30%         Hickory         \$226,730         \$17,4087         30,24%           Carthage         \$1,983,205         \$1,989,389         -0.31%         Hickory Flat         \$89,151         \$92,758         3-70%           Carty         \$10,064         \$10,663         -5,62%         Hollade         \$178,674         \$178,315         0.20%           Centreville         \$220,257         \$214,714         2,58%         Holly Springs         \$1,764,105         \$1,599,512         10,71%           Charleston         \$338,559         \$364,908         -1.74%         Horn Lake         \$7,468,283         \$7,233,82         1.95%           Clarkadale         \$2,941,853         \$2,807,362         1.54%         Houston         \$1,317,635         \$1,291,779         2.00%           Clarkadale         \$3,41,853         \$2,807,362         1.54%         Indianola         \$2,167,511         \$2,081,466         4.13%           Clarkadale         \$24,438,434         4.61%         Increase         \$67,781         \$5,385         \$5,225         Clitton         <	•								
Carnolton         \$3,96,346         \$3,559,685         10.30%         Hickory         \$226,730         \$174,087         30.24%           Carrolton         \$65,594         \$566,498         -1.36%         Hickory Flat         \$89,151         \$92,578         3-7.0%           Cary         \$10,064         \$10,663         -5.62%         Hollandale         \$178,674         \$178,315         0.20%           Centreville         \$220,275         \$214,714         2.58%         Hollandale         \$176,6105         \$1,993,512         10.71%           Charleston         \$358,559         \$364,908         -1.74%         Horn Lake         \$7,468,283         \$7,252,382         1.97%           Chunky         \$6,817         \$6,675         2.13%         Houton         \$1,317,635         \$1,291,779         2.00%           Clarkdale         \$2,441,853         \$2,997,362         1.54%         Indianola         \$2,167,511         \$2,081,466         4.13%           Cleveland         \$4,248         \$4,284         4.61%         Isoa         \$20,118         \$21,983,20         1.24%           Coahoma         \$4,268         \$4,766         -10.46%         Itta Bena         \$137,977         \$141,49         2.26%           Coffeeville <td></td> <td></td> <td></td> <td></td> <td></td> <td>-</td> <td></td> <td></td> <td></td>						-			
Carriblon         \$65,594         \$66,498         -1.36%         Hickory Flat         \$89,151         \$92,788         -3.70%           Carthage         \$1,983,205         \$1,989,389         -0.31%         Hinds yft. College         \$10,502         \$6.68         \$7.51%           Cary         \$10,064         \$10,663         -5.62%         Hollandale         \$178,674         \$178,315         0.20%           Centreville         \$220,257         \$214,714         Lentreville         \$7,641,605         \$1,593,512         10.71%           Charleston         \$338,559         \$364,908         -1.74%         Houston         \$1,317,635         \$1,291,779         2.00%           Clarkadale         \$2,941,833         \$2,897,362         1.54%         Indianola         \$2,167,511         \$2,081,466         4.13%           Clitoto         \$5,587,476         \$4,284,321         1.14%         Inverness         \$67,183         \$63,830         \$62,22%           Clitoto         \$5,587,476         \$4,61%         Isla         Isla         \$1,90,660         \$1160,716         \$2,62%           Coffeeville         \$108,721         \$115,740         \$6.06%         Jackson         \$31,207,941         \$339,549         \$2.24%           Coldwater	•								
Carthage         \$1,983,205         \$1,989,389         -0.31%         Hinds Jr. College         \$10,502         \$6,668         \$75,51%           Cary         \$10,064         \$10,663         \$10,663         \$10,663         \$10,663         \$178,674         \$178,315         \$0.20%           Centreville         \$220,275         \$214,714         2.58%         Holly Springs         \$1,764,105         \$1,93,512         10.71%           Charleston         \$388,559         \$364,908         1.74%         Horn Lake         \$7,468,283         \$7,257,382         1.97%           Clarksdale         \$2,941,853         \$2,997,362         1.54%         Indianola         \$21,176,511         \$2,081,466         4.13%           Cleveland         \$4,333,046         \$4,284,321         1.14%         Inverness         \$67,183         \$63,850         \$5.22,786           Clithton         \$5,587,476         \$5,341,084         4.61%         Isla         \$9,20118         \$22,968         4.61%         Isla         \$20,118         \$22,968         4.61%         Isla         \$1,174,075         \$14,944         4.21%         Isla         \$1,174,075         \$14,948         4.21%         Isla         \$1,217,977         \$141,932         4.2.4%         \$1,24%         \$1,24% </td <td></td> <td></td> <td></td> <td></td> <td></td> <td>The state of the s</td> <td></td> <td></td> <td></td>						The state of the s			
Carry         \$10,064         \$10,663         -5,62%         Hollandale         \$178,674         \$178,315         0.20%           Centreville         \$220,257         \$214,714         2.58%         Holly Springs         \$1,764,105         \$178,315         0.20%           Charleston         \$338,559         \$364,908         -1.74%         Houston         \$1,317,635         \$1,291,779         2.00%           Clarkdale         \$2,941,853         \$2,893,362         1.54%         Indianola         \$2,167,511         \$2,091,409         2.00%           Clarkdale         \$4,333,046         \$4,284,321         1.14%         Inverness         \$67,183         \$63,850         \$5.22%           Clinton         \$5,587,766         \$5,341,084         4.61%         Isola         \$21,777,773         \$214,944         2.74%           Coahoma CC         \$705         \$546         \$29,10%         Isola         \$1,190,660         \$1,160,216         \$2,62%           Colfwater         \$138,714         \$267,459         \$25,69%         Jonestown         \$32,079,41         \$319,559,439         \$2,34%           Collins         \$1,742,373         \$11,784,743         \$2,09%         Jonestown         \$32,207,945         \$2,38%           Collins </td <td>Carrollton</td> <td>\$65,594</td> <td>\$66,498</td> <td>-1.36%</td> <td></td> <td>Hickory Flat</td> <td>\$89,151</td> <td>\$92,578</td> <td>-3.70%</td>	Carrollton	\$65,594	\$66,498	-1.36%		Hickory Flat	\$89,151	\$92,578	-3.70%
Carry         \$10,064         \$10,663         -5,62%         Hollandale         \$178,674         \$178,315         0.20%           Centreville         \$220,257         \$214,714         2.58%         Holly Springs         \$1,764,105         \$178,315         0.20%           Charleston         \$338,559         \$364,908         -1.74%         Houston         \$1,317,635         \$1,291,779         2.00%           Clarkdale         \$2,941,853         \$2,893,362         1.54%         Indianola         \$2,167,511         \$2,091,409         2.00%           Clarkdale         \$4,333,046         \$4,284,321         1.14%         Inverness         \$67,183         \$63,850         \$5.22%           Clinton         \$5,587,766         \$5,341,084         4.61%         Isola         \$21,777,773         \$214,944         2.74%           Coahoma CC         \$705         \$546         \$29,10%         Isola         \$1,190,660         \$1,160,216         \$2,62%           Colfwater         \$138,714         \$267,459         \$25,69%         Jonestown         \$32,079,41         \$319,559,439         \$2,34%           Collins         \$1,742,373         \$11,784,743         \$2,09%         Jonestown         \$32,207,945         \$2,38%           Collins </td <td>Carthage</td> <td>\$1,983,205</td> <td>\$1,989,389</td> <td>-0.31%</td> <td></td> <td>Hinds Jr. College</td> <td>\$10,502</td> <td>\$6,668</td> <td>57.51%</td>	Carthage	\$1,983,205	\$1,989,389	-0.31%		Hinds Jr. College	\$10,502	\$6,668	57.51%
Centreville		\$10,064	\$10,663	-5.62%			\$178,674	\$178.315	0.20%
Charleston         \$358,559         \$364,908         -1.74%         Horn Lake         \$7,468,283         \$7,325,382         1.95%           Chunky         \$6,817         \$6,675         2.13%         Houston         \$1,317,635         \$1,291,779         2.00%           Clarksdale         \$2,941,853         \$2,897,362         1.54%         Indianolal         \$2,167,511         \$2,081,466         4.13%           Cleveland         \$4,333,046         \$4,284,321         1.14%         Inverness         \$67,183         \$63,850         \$2,22%           Clinton         \$5,587,476         \$53,41,084         4.61%         Isola         \$20,118         \$22,968         -12.41%           Coahoma         \$4,268         \$4,766         29,10%         Itake         \$1,190,660         \$1,160,216         \$2,29%           Coldwater         \$108,717         \$267,499         \$25,69%         Jackson         \$31,207,941         \$31,953,489         -6.52%           Collumbia         \$1,742,373         \$11,724,05         2.27%         Jumpertown         \$26,891         \$27,808         -3.30%           Collumbia         \$10,760,374         \$10,457,314         2.90%         Kosciusko         \$2,441,128         \$2,491,344         4.01%	•								
Chunky         56,817         \$6,675         2.13%         Houston         \$1,317,635         \$1,291,779         2.00%           Clarkdale         \$2,941,853         \$2,897,362         1.54%         Indianola         \$2,167,511         \$2,081,466         4.13%           Cleveland         \$4,333,046         \$4,284,321         1.14%         Inverness         \$67,183         \$63,850         \$2,228           Clinton         \$5,587,476         \$5,341,084         4.61%         Isola         \$20,118         \$22,068         -12,41%           Coahoma         \$4,268         \$4,766         -10.46%         Ital         Isola         \$137,977         \$141,934         -2.79%           Codhoma         \$1,867,71         \$115,740         -6.66%         Jackson         \$31,207,941         \$31,955,439         -2.43%           Coldwater         \$336,174         \$267,459         25.69%         Jonestown         \$32,617         \$34,800         -6.52%           Columbia         \$3,770,828         \$3,681,532         24.3%         Kilmichael         \$68,138         \$70,732         -3.7%           Comm         \$295,778         \$218,083         35.63%         Koscuth         \$51,895         \$52,250         -6.68%           <									
Clarksdale         \$2,941,853         \$2,897,362         1.54%         Indianola         \$2,167,511         \$2,081,466         4.13%           Cleveland         \$4,333,046         \$4,284,321         1.14%         Inverness         \$567,183         \$63,850         \$5.22%           Clinton         \$5,587,476         \$51,4084         4.61%         Isola         \$20,118         \$22,968         \$12,41%           Coahoma         \$4,268         \$4,766         -10.46%         Itta Bena         \$137,977         \$141,934         -2.79%           Coahoma CC         \$705         \$546         29.10%         luka         \$1,190,660         \$1,160,216         2.26%           Coffeeville         \$108,721         \$115,740         -6.06%         Jackson         \$31,207,941         \$31,955,439         -2.3%           Collware         \$336,174         \$267,459         25.69%         Jonestown         \$32,617         \$34,890         -6.52%           Collins         \$1,742,373         \$17,729,405         -2.79%         Jumpertown         \$26,891         \$27,808         -3.30%           Columbus         \$10,60,374         \$10,457,341         2.90%         Kosciukho         \$2,6891         \$27,808         -3.367           Cori									
Cleveland         \$4,333,046         \$4,284,321         1.14%         Inverness         \$67,183         \$63,850         5.22%           Clinton         \$55,587,476         \$53,341,084         4.61%         Isola         \$20,118         \$22,968         -12.41%           Coahoma         \$4,268         \$4,766         -10.46%         Itta Bena         \$137,977         \$141,934         -2.79%           Coahoma CC         \$705         \$546         29.10%         Iuka         \$1,190,660         \$1,160,216         2.62%           Coffeeville         \$108,721         \$115,740         -6.06%         Jackson         \$31,207,941         \$31,955,439         -2.34%           Coldwater         \$336,174         \$267,459         25.69%         Jonestown         \$32,617         \$34,890         -6.52%           Collmbia         \$3,770,828         \$3,681,532         2.43%         Killmichael         \$68,138         \$70,732         -3.36%           Columbia         \$10,760,374         \$10,457,341         2.90%         Kosciusko         \$2,643,128         \$2,491,384         6.09%           Corinth         \$7,403,458         \$7,116,883         4.03%         Lake         \$310,265         \$312,060         -0.58%           Courl	Chunky	\$6,817	\$6,675	2.13%		Houston	\$1,317,635	\$1,291,779	2.00%
Clinton   S5,587,476   S5,341,084   4.61%   Isola   S20,118   S22,968   -12.41%   Coahoma   S4,268   S4,766   -10.46%   Itta Bena   S137,977   S141,934   -2.79%   Coahoma CC   S705   S546   29.10%   Itula   S1,190,660   S1,160,161   2.62%   Coffeeville   S108,721   S115,740   -6.06%   Jackson   S31,207,941   S31,955,439   -2.34%   Coldwater   S336,174   S267,459   25.69%   Jonestown   S32,617   S34,890   -6.52%   Collimbia   S3,770,828   S3,681,532   2.43%   Kilmichael   S68,138   S70,732   -3.67%   Columbia   S3,770,828   S3,681,532   2.43%   Kilmichael   S68,138   S70,732   -3.67%   Columbia   S10,760,374   S10,457,341   2.90%   Kosciusko   S2,643,128   S2,491,384   6.09%   Corinth   S7,403,458   S7,116,883   4.03%   Lake   S310,265   S312,060   -0.68%   Corinth   S7,403,458   S7,116,883   4.03%   Lake   S310,265   S312,060   -0.58%   Corinth   S7,403,458   S7,116,883   4.03%   Lawbert   S36,352   S23,634   S3,81%   Crawford   S18,471   S16,874   9.47%   Laurel   S11,187,513   S10,513,272   6.41%   Crenshaw   S54,979   S66,586   -17.43%   Learned   S16,500   S15,200   S15,301   -0.66%   Crowder   S32,507   S23,907   35.97%   Leland   S580,716   S566,719   2.57%   Cruger   S4,721   S4,227   11.67%   Lena   S22,122   S24,065   S60,78   Crystal Springs   S871,680   S828,636   S1,993   -13.86%   Louin   S60,313   S36,455   S61,78   Decatur   S191,874   S16,436   19.60%   Louin   S56,931   S36,455   S61,78   Decatur   S191,874   S16,436   19.60%   Louin   S56,931   S36,455   S61,78   Decatur   S191,874   S16,436   19.60%   Louisville   S2,218,485   S2,19,386   3.80%   Diamondhead   S964,884   S805,484   19.79%   Lucedale   S3,041,063   S2,901,338   4.82%   Doddsville   S4,825   S5,197   7.16%   Lula   S7,338   S7,422   -1.14%   Doddsville   S4,825   S5,197   7.16%   Lumberton   S22,85,766   S20,821   8.98%   Doddsville   S4,825   S5,197   7.16%   Lumberton   S22,85,766   S20,821   8.98%   Doddsville   S4,825   S5,197   7.16%   Lumberton   S22,85,766   S20,821   8.98%   Doddsville   S4,825   S5,197   7.16%   Lumb	Clarksdale	\$2,941,853	\$2,897,362	1.54%		Indianola	\$2,167,511	\$2,081,466	4.13%
Coahoma         \$4,268         \$4,766         -10.46%         Itta Bena         \$137,977         \$141,934         -2.79%           Coahoma CC         \$705         \$546         29.10%         luka         \$1,190,660         \$1,160,216         2.62%           Coffeeville         \$108,721         \$115,740         6-6.66%         Jackson         \$31,207,941         \$31,955,439         -2.34%           Coldwater         \$336,174         \$267,459         25.69%         Jonestown         \$32,617         \$34,890         -6.52%           Collins         \$1,742,373         \$1,792,405         -2.79%         Jonestown         \$26,891         \$27,808         -3.30%           Columbia         \$3,770,828         \$31,681,532         2.43%         Kilmichael         \$68,138         \$70,732         -3.67%           Columbia         \$10,60,374         \$10,457,341         2.90%         Kosciusko         \$2,643,128         \$2,491,384         6.09%           Como         \$295,778         \$218,083         35.63%         Kossuth         \$51,895         \$52,250         -0.68%           Corinth         \$7,403,458         \$7,116,883         4.03%         Lake         \$310,265         \$312,00         -0.58%           Corinth	Cleveland	\$4,333,046	\$4,284,321	1.14%		Inverness	\$67,183	\$63,850	5.22%
Coahoma         \$4,268         \$4,766         -10.46%         Itta Bena         \$137,977         \$141,934         -2.79%           Coahoma CC         \$705         \$546         29.10%         luka         \$1,190,660         \$1,160,216         2.62%           Coffeeville         \$108,721         \$115,740         6-6.06%         Jackson         \$31,207,941         \$31,955,439         -2.34%           Coldwater         \$336,174         \$267,459         25.69%         Jonestown         \$32,617         \$34,890         -6.52%           Collins         \$1,742,373         \$1,792,405         -2.79%         Jonestown         \$26,681         \$27,808         -3.30%           Columbia         \$3,770,828         \$31,681,532         2.43%         Kilmichael         \$68,138         \$70,732         -3.67%           Columbia         \$10,60,374         \$10,457,341         2.90%         Rosciusko         \$2,643,128         \$2491,384         6.09%           Como         \$295,778         \$218,083         35.63%         Kossuth         \$51,895         \$52,250         -0.68%           Corinth         \$7,403,458         \$7,116,883         4.03%         Lake         \$310,265         \$312,000         -0.58%           Corinth	Clinton	\$5,587,476	\$5,341,084	4.61%		Isola	\$20,118	\$22,968	-12.41%
Coahoma CC         \$705         \$546         29.10%         luka         \$1,190,660         \$1,160,216         2.62%           Coffeeville         \$108,721         \$115,740         -6.06%         Jackson         \$31,207,941         \$31,955,439         -2.23%           Coldwater         \$336,174         \$267,459         25.69%         Jonestown         \$32,617         \$34,890         -6.52%           Collins         \$1,742,373         \$1,792,405         -2.79%         Jumpertown         \$26,6891         \$27,808         -3.30%           Columbia         \$37,70,828         \$3,681,532         2.43%         Kilmichael         \$68,138         \$70,732         -3.67%           Columbus         \$10,760,374         \$10,457,341         2.90%         Kosciusko         \$2,643,128         \$2,491,384         6.09%           Como         \$295,778         \$218,083         35.63%         Kosciusko         \$2,643,128         \$2,491,384         6.09%           Corinth         \$7,403,458         \$7,116,883         4.03%         Lake         \$310,265         \$312,000         -0.58%           Courtland         \$10,955         \$12,224         -10.38%         Lambert         \$36,352         \$23,634         \$3.81%           Craw									
Coffeeville         \$108,721         \$115,740         -6.06%         Jackson         \$31,207,941         \$31,955,439         -2.34%           Coldwater         \$336,174         \$267,459         25.69%         Jonestown         \$32,617         \$34,890         -6.52%           Coltins         \$1,742,373         \$1,792,405         -2.79%         Jumpertown         \$26,891         \$27,808         -3.30%           Columbus         \$10,760,374         \$10,457,341         2.90%         Kilmichael         \$68,138         \$70,732         -3.67%           Como         \$295,778         \$218,083         \$35,63%         Kossuth         \$51,895         \$52,250         -0.68%           Cornth         \$7,403,458         \$7,116,883         4.03%         Lake         \$310,265         \$312,060         -5.88%           Courtland         \$10,955         \$12,224         -10.38%         Lambert         \$36,352         \$23,634         \$3.81%           Crawford         \$18,471         \$16,874         9.47%         Laurel         \$11,187,513         \$10,513,272         6.41%           Crenshaw         \$54,979         \$66,586         -17.43%         Leakesville         \$485,818         \$468,225         3.76%           Croystal Sp									
Coldwater         \$336,174         \$267,459         25.69%         Jonestown         \$32,617         \$34,890         -6.52%           Collins         \$1,742,373         \$1,792,405         -2.79%         Jumpertown         \$26,891         \$27,808         -3.30%           Columbia         \$33,770,828         \$3,881,532         2.43%         Kilmichael         \$68,138         \$70,732         -3.67%           Columbus         \$10,760,374         \$10,487,341         2.90%         Kosciusko         \$2,643,128         \$2,491,384         6.09%           Como         \$295,778         \$218,083         35.63%         Kossuth         \$51,895         \$52,250         -0.68%           Corinth         \$7,403,458         \$7,116,883         4.03%         Lake         \$310,265         \$312,060         -0.58%           Courland         \$10,955         \$12,224         -10.38%         Lambert         \$36,352         \$23,500         -0.68%           Coruland         \$10,955         \$12,224         -10.38%         Lambert         \$36,352         \$231,500         -0.58%           Coruland         \$10,955         \$12,224         -10.38%         Lambert         \$36,352         \$231,200         -0.64%           Crawford									
Collins         \$1,742,373         \$1,792,405         -2.79%         Jumpertown         \$26,891         \$27,808         -3.30%           Columbia         \$3,770,828         \$3,881,532         2.43%         Kilmichael         \$68,138         \$70,732         -3.67%           Columbus         \$10,760,374         \$10,457,341         2.90%         Kosciusko         \$2,643,128         \$2,491,384         6.09%           Como         \$295,778         \$218,083         35.63%         Kossuth         \$51,895         \$52,250         -0.68%           Corinth         \$7,403,458         \$7,116,883         4.03%         Lake         \$310,265         \$312,060         -0.58%           Courtland         \$10,955         \$12,224         -10.38%         Lambert         \$36,352         \$23,634         \$3.81%           Crawford         \$18,471         \$16,874         9.47%         Laurel         \$11,187,513         \$10,513,272         6.41%           Crenshaw         \$54,979         \$66,586         -17.43%         Leanel         \$11,187,513         \$10,513,272         6.41%           Crosby         \$8,880         \$8,060         10.18%         Learned         \$15,200         \$15,301         -0.66%           Croystal Springs <td></td> <td></td> <td></td> <td></td> <td></td> <td></td> <td></td> <td></td> <td></td>									
Columbia         \$3,770,828         \$3,681,532         2.43%         Kilmichael         \$68,138         \$70,732         -3.67%           Columbus         \$10,760,374         \$10,457,341         2.90%         Kosciusko         \$2,643,128         \$2,491,384         6.09%           Como         \$295,778         \$218,083         35.63%         Kossuth         \$51,895         \$52,250         -0.68%           Corinth         \$7,403,458         \$7,116,883         4.03%         Lake         \$310,265         \$312,060         -0.58%           Courtland         \$10,995         \$12,224         -10.38%         Lambert         \$36,352         \$23,634         \$3.81%           Crawford         \$18,471         \$16,874         9.47%         Laurel         \$11,187,513         \$10,513,272         6.41%           Creshaw         \$54,979         \$66,586         -17,43%         Leakesville         \$485,818         \$468,225         3.76%           Crosby         \$8,880         \$8,060         \$10.18%         Learned         \$15,200         \$15,301         -0.6%           Crouger         \$4,721         \$4,227         11.67%         Lean         \$22,122         \$24,065         -8.07%           Crystal Springs         \$87									
Columbus         \$10,760,374         \$10,457,341         2.90%         Kosciusko         \$2,643,128         \$2,491,384         6.09%           Como         \$295,778         \$218,083         35.63%         Kossuth         \$51,895         \$52,250         -0.68%           Corinth         \$7,403,458         \$7,116,883         4.03%         Lake         \$310,265         \$312,060         -0.58%           Courtland         \$10,955         \$12,224         -10.38%         Lambert         \$36,352         \$23,634         \$3.81%           Crawford         \$18,471         \$16,874         9.47%         Laurel         \$11,187,513         \$10,513,272         6.41%           Crenshaw         \$54,979         \$66,586         -17.43%         Leakesville         \$485,818         \$468,225         3.76%           Crosby         \$8,880         \$8,060         10.18%         Learned         \$15,200         \$15,301         -0.66%           Crowder         \$32,507         \$23,907         35.97%         Leland         \$580,716         \$566,191         2.57%           Crystal Springs         \$871,680         \$82,8636         5.19%         Lexington         \$404,738         \$387,112         4.55%           Diberville <th< td=""><td>Collins</td><td>\$1,742,373</td><td>\$1,792,405</td><td>-2.79%</td><td></td><td>Jumpertown</td><td>\$26,891</td><td>\$27,808</td><td>-3.30%</td></th<>	Collins	\$1,742,373	\$1,792,405	-2.79%		Jumpertown	\$26,891	\$27,808	-3.30%
Como         \$295,778         \$210,083         35.63%         Kossuth         \$51,895         \$52,250         -0.68%           Corinth         \$7,403,458         \$7,116,883         4.03%         Lake         \$310,265         \$312,060         -0.58%           Courtland         \$10,955         \$12,224         -10.38%         Lambert         \$36,352         \$23,634         53.81%           Crawford         \$18,471         \$16,874         9.47%         Laurel         \$11,187,513         \$10,513,272         6.41%           Crenshaw         \$54,979         \$66,586         -17.43%         Leakesville         \$485,818         \$468,225         3.76%           Crosby         \$8,880         \$8,060         10.18%         Learned         \$15,200         \$15,301         -0.66%           Crowder         \$32,507         \$23,907         35.97%         Leland         \$580,716         \$566,191         2.57%           Cruger         \$4,721         \$4,227         11.67%         Lena         \$22,122         \$24,065         \$8.07%           Crystal Springs         \$871,680         \$828,636         5.19%         Lexington         \$404,738         \$387,112         4.55%           Dilberville         \$10,276,915	Columbia	\$3,770,828	\$3,681,532	2.43%		Kilmichael	\$68,138	\$70,732	-3.67%
Como         \$295,778         \$210,083         35.63%         Kossuth         \$51,895         \$52,250         -0.68%           Corinth         \$7,403,458         \$7,116,883         4.03%         Lake         \$310,265         \$312,060         -0.58%           Courtland         \$10,955         \$12,224         -10.38%         Lambert         \$36,352         \$23,634         53.81%           Crawford         \$18,471         \$16,874         9.47%         Laurel         \$11,187,513         \$10,513,272         6.41%           Crenshaw         \$54,979         \$66,586         -17.43%         Leakesville         \$485,818         \$468,225         3.76%           Crosby         \$8,880         \$8,060         10.18%         Learned         \$15,200         \$15,301         -0.66%           Crowder         \$32,507         \$23,907         35.97%         Leland         \$580,716         \$566,191         2.57%           Cruger         \$4,721         \$4,227         11.67%         Lena         \$22,122         \$24,065         \$8.07%           Crystal Springs         \$871,680         \$828,636         5.19%         Lexington         \$404,738         \$387,112         4.55%           Dilberville         \$10,276,915	Columbus	\$10,760,374	\$10,457,341	2.90%		Kosciusko	\$2,643,128	\$2,491,384	6.09%
Corinth         \$7,403,458         \$7,116,883         4.03%         Lake         \$311,265         \$312,060         -0.58%           Courtland         \$10,955         \$12,224         -10.38%         Lambert         \$36,352         \$23,634         53.81%           Crawford         \$18,471         \$16,874         9.47%         Laurel         \$11,187,513         \$10,513,272         6.41%           Creshaw         \$54,979         \$66,586         -17.43%         Leakesville         \$485,818         \$468,225         3.76%           Crosby         \$8,880         \$8,060         10.18%         Learned         \$15,200         \$15,301         -0.66%           Crowder         \$32,507         \$23,907         35.97%         Leland         \$580,716         \$566,191         2.57%           Cruger         \$4,721         \$4,227         11.67%         Lena         \$22,122         \$24,065         8.07%           D'Iberville         \$10,276,915         \$9,484,047         8.36%         Liberty         \$348,363         \$310,959         12.03%           D'Lo         \$8,608         \$9,993         -13.86%         Long Beach         \$1,939,147         \$1,899,231         2.10%           Decatur         \$191,874									
Courtland         \$10,955         \$12,224         -10.38%         Lambert         \$36,352         \$23,634         \$3.81%           Crawford         \$18,471         \$16,874         9.47%         Laurel         \$11,187,513         \$10,513,272         6.41%           Creshaw         \$54,979         \$66,586         -17.43%         Leakesville         \$485,818         \$468,225         3.76%           Crosby         \$8,880         \$8,060         10.18%         Learned         \$15,200         \$15,301         -0.66%           Crowder         \$32,507         \$23,907         35.97%         Leland         \$580,716         \$566,191         2.57%           Cruger         \$4,721         \$4,227         11.67%         Lena         \$22,122         \$24,065         -8.07%           Crystal Springs         \$871,680         \$828,636         5.19%         Lexington         \$404,738         \$387,112         4.55%           D'Ibe ville         \$10,276,915         \$9,484,047         8.36%         Liberty         \$348,363         \$310,959         12.03%           D'Lo         \$8,608         \$9,993         -13.86%         Louis         Louis         \$1,939,147         \$1,899,231         2.10%           Decatur									
Crawford         \$18,471         \$16,874         9.47%         Laurel         \$11,187,513         \$10,513,272         6.41%           Crenshaw         \$54,979         \$66,586         -17.43%         Leakesville         \$485,818         \$468,225         3.76%           Crosby         \$8,880         \$8,060         10.18%         Learned         \$15,200         \$15,301         -0.66%           Crowder         \$32,507         \$23,907         35.97%         Leland         \$580,716         \$566,191         2.57%           Cruger         \$4,721         \$4,227         11.67%         Lena         \$22,122         \$24,065         -8.07%           Crystal Springs         \$871,680         \$828,636         5.19%         Lexington         \$404,738         \$387,112         4.55%           D'lberville         \$10,276,915         \$9,484,047         8.36%         Liberty         \$348,363         \$310,959         12.03%           D'Lo         \$8,608         \$9,993         -13.86%         Louis         \$1,939,147         \$1,899,231         2.10%           Decatur         \$191,874         \$160,436         19.60%         Louis         \$56,931         \$36,455         \$6.17%           Dekalb         \$206,727									
Crenshaw         \$54,979         \$66,586         -17.43%         Leakesville         \$485,818         \$468,225         3.76%           Crosby         \$8,880         \$8,060         10.18%         Learned         \$15,200         \$15,301         -0.66%           Crowder         \$32,507         \$23,907         35.97%         Leland         \$580,716         \$566,191         2.57%           Cruger         \$4,721         \$4,227         11.67%         Lena         \$22,122         \$24,065         -8.07%           Crystal Springs         \$871,680         \$828,636         5.19%         Lexington         \$404,738         \$387,112         4.55%           D'Iberville         \$10,276,915         \$9,484,047         8.36%         Liberty         \$348,363         \$310,959         12.03%           D'Lo         \$8,608         \$9,993         -13.86%         Liberty         \$348,363         \$310,959         12.03%           Decatur         \$19,874         \$160,436         19.60%         Louin         \$56,931         \$36,455         56.17%           DeKalb         \$206,727         \$191,496         7.95%         Louis         \$22,18,485         \$2,139,486         3.2,80%           Diamondhead         \$964,884									
Crosby         \$8,880         \$8,060         10.18%         Learned         \$15,200         \$15,301         -0.66%           Crowder         \$32,507         \$23,907         35.97%         Leland         \$580,716         \$566,191         2.57%           Cruger         \$4,721         \$4,227         11.67%         Lena         \$22,122         \$24,065         -8.07%           Crystal Springs         \$871,680         \$828,636         5.19%         Lexington         \$404,738         \$387,112         4.55%           D'Iberville         \$10,276,915         \$9,484,047         8.36%         Liberty         \$348,363         \$310,959         12.03%           D'Lo         \$8,608         \$9,993         -13.86%         Long Beach         \$1,939,147         \$1,899,231         2.10%           Decatur         \$191,874         \$160,436         19.60%         Louin         \$56,931         \$36,455         56.17%           DeKalb         \$206,727         \$191,496         7.95%         Louise         \$24,829         \$18,696         32.80%           Diamondhead         \$964,884         \$805,484         19.79%         Lucedale         \$3,041,063         \$2,901,338         4.82%           Doddsville         \$4,825	Crawford	\$18,471	\$16,874	9.47%		Laurel	\$11,187,513	\$10,513,272	6.41%
Crowder         \$32,507         \$23,907         35.97%         Leland         \$580,716         \$566,191         2.57%           Cruger         \$4,721         \$4,227         \$11.67%         Lena         \$22,122         \$24,065         -8.07%           Crystal Springs         \$871,680         \$828,636         5.19%         Lexington         \$404,738         \$387,112         4.55%           D'Iberville         \$10,276,915         \$9,484,047         8.36%         Liberty         \$348,363         \$310,959         \$12.03%           D'Lo         \$8,608         \$9,993         -13.86%         Long Beach         \$1,939,147         \$1,899,231         2.10%           Decatur         \$191,874         \$160,436         19.60%         Louin         \$56,931         \$36,455         56.17%           DeKalb         \$206,727         \$191,496         7.95%         Louise         \$24,829         \$18,696         32.80%           Derma         \$109,849         \$108,214         1.51%         Louisville         \$2,218,485         \$2,139,486         3.69%           Diamondhead         \$964,884         \$805,484         19.79%         Lucedale         \$3,041,063         \$2,901,333         4.82%           Doddsville	Crenshaw	\$54,979	\$66,586	-17.43%		Leakesville	\$485,818	\$468,225	3.76%
Crowder         \$32,507         \$23,907         35.97%         Leland         \$580,716         \$566,191         2.57%           Cruger         \$4,721         \$4,227         \$11.67%         Lena         \$22,122         \$24,065         -8.07%           Crystal Springs         \$871,680         \$828,636         5.19%         Lexington         \$404,738         \$387,112         4.55%           D'Iberville         \$10,276,915         \$9,484,047         8.36%         Liberty         \$348,363         \$310,959         \$12.03%           D'Lo         \$8,608         \$9,993         -13.86%         Long Beach         \$1,939,147         \$1,899,231         2.10%           Decatur         \$191,874         \$160,436         19.60%         Louin         \$56,931         \$36,455         56.17%           DeKalb         \$206,727         \$191,496         7.95%         Louise         \$24,829         \$18,696         32.80%           Derma         \$109,849         \$108,214         1.51%         Louisville         \$2,218,485         \$2,139,486         3.69%           Diamondhead         \$964,884         \$805,484         19.79%         Lucedale         \$3,041,063         \$2,901,333         4.82%           Doddsville									
Cruger         \$4,721         \$4,227         \$11.67%         Lena         \$22,122         \$24,065         -8.07%           Crystal Springs         \$871,680         \$828,636         5.19%         Lexington         \$404,738         \$387,112         4.55%           D'Iberville         \$10,276,915         \$9,484,047         8.36%         Liberty         \$348,363         \$310,959         12.03%           D'Lo         \$8,608         \$9,993         -13.86%         Long Beach         \$1,939,147         \$1,899,231         2.10%           Decatur         \$191,874         \$160,436         19.60%         Louin         \$56,931         \$36,455         56.17%           DeKalb         \$206,727         \$191,496         7.95%         Louise         \$24,829         \$18,696         32.80%           Derma         \$109,849         \$108,214         1.51%         Louisville         \$2,218,485         \$2,139,486         3.69%           Diamondhead         \$964,884         \$805,484         19.79%         Lucedale         \$3,041,063         \$2,901,338         4.82%           Doddsville         \$4,825         \$5,197         -7.16%         Lula         \$7,338         \$7,422         -1.14%           Drew         \$76,367 <td>•</td> <td></td> <td></td> <td></td> <td></td> <td></td> <td></td> <td></td> <td></td>	•								
Crystal Springs         \$871,680         \$828,636         5.19%         Lexington         \$404,738         \$387,112         4.55%           D'Iberville         \$10,276,915         \$9,484,047         8.36%         Liberty         \$348,363         \$310,959         12.03%           D'Lo         \$8,608         \$9,993         -13.86%         Long Beach         \$1,939,147         \$1,899,231         2.10%           Decatur         \$191,874         \$160,436         19.60%         Louin         \$56,931         \$36,455         56.17%           DeKalb         \$206,727         \$191,496         7.95%         Louise         \$24,829         \$18,696         32.80%           Derma         \$109,849         \$108,214         1.51%         Louisville         \$2,218,485         \$2,139,486         3.69%           Diamondhead         \$964,884         \$805,484         19.79%         Lucedale         \$3,041,063         \$2,901,338         4.82%           Doddsville         \$4,825         \$5,197         -7.16%         Lula         \$7,338         \$7,422         -1.14%           Drew         \$76,367         \$77,787         -1.83%         Lumberton         \$228,576         \$209,821         8.94%           Duck Hill         \$									
D'Iberville         \$10,276,915         \$9,484,047         8.36%         Liberty         \$348,363         \$310,959         12.03%           D'Lo         \$8,608         \$9,993         -13.86%         Long Beach         \$1,939,147         \$1,899,231         2.10%           Decatur         \$191,874         \$160,436         19.60%         Louin         \$56,931         \$36,455         56.17%           DeKalb         \$206,727         \$191,496         7.95%         Louise         \$24,829         \$18,696         32.80%           Derma         \$109,849         \$108,214         1.51%         Louisville         \$2,218,485         \$2,139,486         3.69%           Diamondhead         \$964,884         \$805,484         19.79%         Lucedale         \$3,041,063         \$2,901,338         4.82%           Doddsville         \$4,825         \$5,197         -7.16%         Lula         \$7,338         \$7,422         -1.14%           Drew         \$76,367         \$77,787         -1.83%         Lumberton         \$228,576         \$209,821         8.94%           Duck Hill         \$36,463         \$38,366         -4.96%         Lyon         \$30,400         \$26,320         15.50%	-								
D'Lo         \$8,608         \$9,993         -13.86%         Long Beach         \$1,939,147         \$1,899,231         2.10%           Decatur         \$191,874         \$160,436         19.60%         Louin         \$56,931         \$36,455         56.17%           DeKalb         \$206,727         \$191,496         7.95%         Louise         \$24,829         \$18,696         32.80%           Derma         \$109,849         \$108,214         1.51%         Louisville         \$2,218,485         \$2,139,486         3.69%           Diamondhead         \$964,884         \$805,484         19.79%         Lucedale         \$3,041,063         \$2,901,338         4.82%           Doddsville         \$4,825         \$5,197         -7.16%         Lula         \$7,338         \$7,422         -1.14%           Drew         \$76,367         \$77,787         -1.83%         Lumberton         \$228,576         \$209,821         8.94%           Duck Hill         \$36,463         \$38,366         -4.96%         Lyon         \$30,400         \$26,320         15.50%									
Decatur         \$191,874         \$160,436         19.60%         Louin         \$56,931         \$36,455         56.17%           DeKalb         \$206,727         \$191,496         7.95%         Louise         \$24,829         \$18,696         32.80%           Derma         \$109,849         \$108,214         1.51%         Louisville         \$2,218,485         \$2,139,486         3.69%           Diamondhead         \$964,884         \$805,484         19.79%         Lucedale         \$3,041,063         \$2,901,338         4.82%           Doddsville         \$4,825         \$5,197         -7.16%         Lula         \$7,338         \$7,422         -1.14%           Drew         \$76,367         \$77,787         -1.83%         Lumberton         \$228,576         \$209,821         8.94%           Duck Hill         \$36,463         \$38,366         -4.96%         Lyon         \$30,400         \$26,320         15.50%	D'Iberville	\$10,276,915	\$9,484,047	8.36%		Liberty	\$348,363	\$310,959	12.03%
Decatur         \$191,874         \$160,436         19.60%         Louin         \$56,931         \$36,455         56.17%           DeKalb         \$206,727         \$191,496         7.95%         Louise         \$24,829         \$18,696         32.80%           Derma         \$109,849         \$108,214         1.51%         Louisville         \$2,218,485         \$2,139,486         3.69%           Diamondhead         \$964,884         \$805,484         19.79%         Lucedale         \$3,041,063         \$2,901,338         4.82%           Doddsville         \$4,825         \$5,197         -7.16%         Lula         \$7,338         \$7,422         -1.14%           Drew         \$76,367         \$77,787         -1.83%         Lumberton         \$228,576         \$209,821         8.94%           Duck Hill         \$36,463         \$38,366         -4.96%         Lyon         \$30,400         \$26,320         15.50%	D'Lo	\$8,608	\$9,993	-13.86%		Long Beach	\$1,939,147	\$1,899,231	2.10%
DeKalb         \$206,727         \$191,496         7.95%         Louise         \$24,829         \$18,696         32.80%           Derma         \$109,849         \$108,214         1.51%         Louisville         \$2,218,485         \$2,139,486         3.69%           Diamondhead         \$964,884         \$805,484         19.79%         Lucedale         \$3,041,063         \$2,901,338         4.82%           Doddsville         \$4,825         \$5,197         -7.16%         Lula         \$7,338         \$7,422         -1.14%           Drew         \$76,367         \$77,787         -1.83%         Lumberton         \$228,576         \$209,821         8.94%           Duck Hill         \$36,463         \$38,366         -4.96%         Lyon         \$30,400         \$26,320         15.50%									
Derma         \$109,849         \$108,214         1.51%         Louisville         \$2,218,485         \$2,139,486         3.69%           Diamondhead         \$964,884         \$805,484         19.79%         Lucedale         \$3,041,063         \$2,901,338         4.82%           Doddsville         \$4,825         \$5,197         -7.16%         Lula         \$7,338         \$7,422         -1.14%           Drew         \$76,367         \$77,787         -1.83%         Lumberton         \$228,576         \$209,821         8.94%           Duck Hill         \$36,463         \$38,366         -4.96%         Lyon         \$30,400         \$26,320         15.50%									
Diamondhead         \$964,884         \$805,484         19.79%         Lucedale         \$3,041,063         \$2,901,338         4.82%           Doddsville         \$4,825         \$5,197         -7.16%         Lula         \$7,338         \$7,422         -1.14%           Drew         \$76,367         \$77,787         -1.83%         Lumberton         \$228,576         \$209,821         8.94%           Duck Hill         \$36,463         \$38,366         -4.96%         Lyon         \$30,400         \$26,320         15.50%									
Doddsville         \$4,825         \$5,197         -7.16%         Lula         \$7,338         \$7,422         -1.14%           Drew         \$76,367         \$77,787         -1.83%         Lumberton         \$228,576         \$209,821         8.94%           Duck Hill         \$36,463         \$38,366         -4.96%         Lyon         \$30,400         \$26,320         15.50%									
Drew         \$76,367         \$77,787         -1.83%         Lumberton         \$228,576         \$209,821         8.94%           Duck Hill         \$36,463         \$38,366         -4.96%         Lyon         \$30,400         \$26,320         15.50%									
Duck Hill         \$36,463         \$38,366         -4.96%         Lyon         \$30,400         \$26,320         15.50%	Doddsville	\$4,825	\$5,197	-7.16%		Lula	\$7,338	\$7,422	-1.14%
Duck Hill         \$36,463         \$38,366         -4.96%         Lyon         \$30,400         \$26,320         15.50%	Drew	\$76,367	\$77,787	-1.83%		Lumberton	\$228,576	\$209,821	8.94%
200,017 42 1,272 Lizzy   maper 270,017 370,013 0.046						-			
	Junius	,33,070	J34,27L	L.LI/0		Maden	270,047	770,013	0.04/0

<sup>&</sup>quot;...18-1/2% of the total sales tax revenue collected during the preceding month...shall be allocated...to the municipality..." MCA §27-65-75

#### **Diversions To Cities from Sales Tax Collections FY 2023 Compared with FY 2022**

Diversions		TOTTI Sale					) Z Z
City	FY2023	FY2022	Change 5.93%	City	FY2023	FY2022	Change
Macon Madison	\$676,385 \$10,572,790	\$638,492 \$10,274,309	2.91%	Rienzi Ripley	\$41,066 \$1,755,850	\$42,750 \$1,705,406	-3.94% 2.96%
Magee	\$2,806,434	\$2,719,670	3.19%	Rolling Fork	\$491,721	\$483,355	1.73%
Magnolia	\$2,800,434 \$541,769	\$558,914	-3.07%	Rosedale	\$101,851	\$108,644	-6.25%
Mantachie	\$264,217	\$272,554	-3.06%	Roxie	\$42,257	\$40,653	3.94%
Mantee	\$26,149	\$27,683	-5.54%	Ruleville	\$275,488	\$274,233	0.46%
Marietta	\$58,141	\$58,655	-0.88%	Sallis	\$8,401	\$8,271	1.57%
Marion	\$330,050	\$302,457	9.12%	Saltillo	\$1,128,183	\$1,220,641	-7.57%
Marks	\$240,275	\$211,408	13.65%	Sandersville	\$285,996	\$293,931	-2.70%
Mathiston	\$253,895	\$250,432	1.38%	Sardis	\$369,071	\$370,919	-0.50%
Mayersville	\$6,953	\$7,269	-4.34%	Satartia	\$2,385	\$1,716	38.99%
McComb	\$6,515,100	\$6,520,682	-0.09%	Schlater	\$8,127	\$12,961	-37.29%
McCool	\$2,983	\$3,196	-6.66%	Scooba	\$88,609	\$83,221	6.47%
McLain	\$63,464	\$64,162	-1.09%	Sebastopol	\$284,416	\$267,546	6.31%
Meadville	\$169,572	\$150,555	12.63%	Seminary	\$244,514	\$194,992	25.40%
Mendenhall	\$1,042,004	\$998,865	4.32%	Senatobia	\$2,948,258	\$2,741,046	7.56%
Meridian	\$16,728,395	\$16,526,040	1.22%	Shannon	\$125,533	\$126,949	-1.12%
Merigold	\$111,590	\$117,498	-5.03%	Shaw	\$84,712	\$80,861	4.76%
Metcalfe	\$9,374	\$9,567	-2.03%	Shelby	\$108,645	\$103,749	4.72%
MS Gulf Coast CC	\$5,016	\$4,462	12.42%	Sherman	\$797,580	\$640,466	24.53%
MS State University	\$561,515	\$467,868	20.02%	Shubuta	\$48,513	\$52,015	-6.73%
MS Valley State Univ.	\$6,545	\$5,971	9.62%	Shuqualak	\$31,090	\$31,457	-1.17%
Mize	\$93,994	\$86,507	8.65%	Sidon	\$3,565	\$4,505	-20.87%
Monticello	\$625,391	\$607,748	2.90%	Silver City	\$2,836	\$3,339	-15.08%
Montrose	\$13,106	\$9,390	39.57%	Silver Creek	\$25,917	\$26,317	-1.52%
Moorhead	\$81,927	\$88,992	-7.94%	Slate Springs	\$5,224	\$3,541	47.54%
Morgan City	\$5,030	\$5,861	-14.18%	Sledge	\$19,370	\$18,705	3.55%
Morton	\$611,839	\$549,945	11.25%	Smithville	\$86,119	\$70,267	22.56%
Moss Point	\$2,169,276	\$2,249,594	-3.57%	Snow Lake Shores	\$1,336	\$1,569	-14.83%
Mound Bayou	\$62,995	\$68,459	-7.98%	Soso	\$117,569	\$104,870	12.11%
Mt. Olive	\$130,347	\$114,895	13.45%	Southaven	\$19,068,666	\$18,287,934	4.27%
Myrtle	\$49,702	\$53,262	-6.68%	Southwest MS CC	\$1,719	\$1,512	13.68%
Natchez	\$5,928,647	\$5,855,498	1.25%	Starkville	\$8,988,989	\$8,588,523	4.66%
Nettleton	\$580,189	\$551,923	5.12%	State Line	\$132,965	\$109,888	21.00%
New Albany	\$4,412,549	\$4,249,748	3.83%	Stonewall	\$60,711	\$62,819	-3.36%
New Augusta New Hebron	\$146,361 \$100,310	\$143,968 \$91,319	1.66% 9.85%	Sturgis Summit	\$49,245 \$787,487	\$25,230 \$624,700	95.18% 26.06%
New Houlka	\$100,310 \$114,022	\$96,760	17.84%	Sumner	\$36,018	\$34,256	5.14%
Newton	\$1,219,098	\$1,174,001	3.84%	Sumrall	\$1,026,538	\$979,947	4.75%
North Carrollton	\$39,799	\$37,997	4.74%	Sunflower	\$50,720	\$34,707	46.14%
Noxapater	\$105,203	\$104,695	0.49%	Sylvarena	\$2,698	\$2,375	13.61%
Oakland	\$74,755	\$78,362	-4.60%	Taylor	\$30,581	\$32,954	-7.20%
Ocean Springs	\$7,050,797	\$6,707,673	5.12%	Taylorsville	\$330,278	\$316,928	4.21%
Okolona	\$318,826	\$323,638	-1.49%	Tchula	\$64,120	\$65,492	-2.09%
Olive Branch	\$15,522,600	\$14,714,888	5.49%	Terry	\$253,759	\$261,458	-2.94%
Osyka	\$55,318	\$59,436	-6.93%	Thaxton	\$46,392	\$57,079	-18.72%
Oxford	\$13,566,321	\$12,385,237	9.54%	Tishomingo	\$273,488	\$258,242	5.90%
Pace	\$4,659	\$5,457	-14.63%	Toccopola	\$7,262	\$8,269	-12.18%
Pachuta	\$53,798	\$50,415	6.71%	Tremont	\$31,138	\$39,607	-21.38%
Paden	\$490	\$673	-27.21%	Tunica	\$445,210	\$415,818	7.07%
Pascagoula	\$6,373,575	\$6,296,366	1.23%	Tupelo	\$25,531,063	\$24,774,333	3.05%
Pass Christian	\$2,104,657	\$1,863,505	12.94%	Tutwiler	\$74,122	\$74,039	0.11%
Paulding	\$349	\$419	-16.65%	Tylertown	\$812,389	\$790,522	2.77%
Pearl	\$15,144,153	\$14,395,832	5.20%	Union	\$331,519	\$312,583	6.06%
Pelahatchie	\$531,984	\$488,338	8.94%	Univ. of Mississippi	\$556,260	\$204,974	171.38%
Petal	\$3,651,669	\$3,389,886	7.72%	Utica	\$88,239	\$85,140	3.64%
Philadelphia	\$5,241,055	\$4,919,698	6.53%	Vaiden	\$111,915	\$106,323	5.26%
Picayune	\$6,181,565	\$5,904,585	4.69%	Vardaman	\$163,565	\$154,322	5.99%
Pickens	\$123,017	\$183,858	-33.09%	Verona	\$312,733	\$271,542	15.17%
Pittsboro	\$35,502	\$25,214	40.80%	Vicksburg	\$8,444,126	\$8,266,685	2.15%
Plantersville	\$63,941	\$61,094	4.66%	Walls	\$119,610	\$130,665	-8.46%
Polkville	\$19,600	\$18,983	3.25%	Walnut	\$397,201	\$357,258	11.18%
Pontotoc	\$3,716,661	\$3,675,490	1.12%	Walnut Grove	\$54,590	\$65,642	-16.84%
Pope	\$58,929	\$64,747	-8.99%	Walthall	\$33,763	\$34,098	-0.98%
Poplarville	\$1,346,305	\$1,248,479	7.84%	Water Valley	\$643,889	\$592,994	8.58%
Port Gibson	\$338,192	\$322,583	4.84%	Waveland	\$3,291,167	\$3,211,683	2.47%
Potts Camp	\$86,733	\$78,533	10.44%	Waynesboro	\$2,591,236	\$2,437,391	6.31%
Prentiss	\$414,680 \$130 543	\$399,249 \$128,640	3.87%	Webb	\$66,471 \$31,004	\$78,395 \$30,038	-15.21% 6.51%
Puckett	\$130,543 \$1,275,207	\$128,649 \$1,193,459	1.47%	Weir	\$31,994 \$241 526	\$30,038	6.51%
Purvis Quitman	\$1,275,207 \$678,691	\$1,193,459 \$608,281	6.85% 11.58%	Wesson West	\$241,526 \$14,490	\$215,804 \$12,688	11.92% 14.20%
Raleigh	\$268,117	\$257,260	4.22%	West Point	\$14,490 \$2,822,681	\$12,688 \$2,642,461	6.82%
Raymond	\$273,824	\$257,260 \$257,615	6.29%	Wiggins	\$2,622,661	\$2,501,416	5.62%
Renova	\$69,486	\$72,668	-4.38%	Winggins	\$1,220,527	\$1,142,122	6.86%
Richland	\$8,083,711	\$6,924,050	16.75%	Winstonville	\$2,634	\$3,129	-15.84%
Richton	\$408,947	\$398,239	2.69%	Woodland	\$107,581	\$131,945	-18.46%
Ridgeland	\$17,764,369	\$16,774,754	5.90%	Woodville	\$350,122	\$341,468	2.53%
-	. , - ,		-	Yazoo City	\$2,433,840	\$2,367,878	2.79%
				Totals	\$560,232,799	\$537,774,353	4.18%
				. 0	\$300,E3E,777	400.,,,,,,	

#### City Utility Tax Diversions Fiscal Year 2023

City	Amount	City	Amount	City	Amount
Abbeville	\$373	Hattiesburg	\$27,779	Picayune	\$9,187
Biloxi	\$60,777	Hollandale	\$2,922	Puckett	\$206
Centreville	\$1,168	Lake	\$796	Richton	\$1,798
Clinton	\$13,523	Laurel	\$13,724	Ridgeland	\$81,167
Coffeeville	\$947	Liberty	\$1,970	Shelby	\$1,270
Coldwater	\$2,085	McComb	\$11,505	Starkville	\$27,749
Columbus	\$27,797	Natchez	\$20,355	Sunflower	\$492
Ellisville	\$4,211	New Augusta	\$9	Tupelo	\$20,574
Forest	\$7,108	Newton	\$4,999	Waynesboro	\$6,415
Grenada	\$9,063	Oxford	\$25,155	<b>Total Payments</b>	\$385,124

<sup>&</sup>quot;... there is hereby levied upon... all telephone or communication utilities as defined by Section 77-3-1 ... an additional tax of two per cent of the gross amount of revenue made and collected on local business from customers within the corporate limits of any municipality..." MCA § 21-33-203

#### Motor Vehicle Rental Tax Diversions Fiscal Year 2023

County	Amount	County	Amount	County	Amount
Adams	*	Itawamba	*	Perry	*
Alcorn	*	Jackson	\$263,241	Pike	*
Amite	*	Jasper	*	Pontotoc	*
Attala	*	Jefferson	*	Prentiss	*
Benton	*	Jefferson Davis	*	Quitman	*
Bolivar	*	Jones	\$147,325	Rankin	\$2,212,376
Calhoun	*	Kemper	*	Scott	*
Carroll	*	Lafayette	\$195,560	Sharkey	*
Chickasaw	*	Lamar	*	Simpson	*
Choctaw	*	Lauderdale	\$329,314	Smith	*
Claiborne	*	Lawrence	*	Stone	*
Clarke	*	Leake	*	Sunflower	*
Clay	*	Lee	\$430,703	Tallahatchie	*
Coahoma	*	Leflore	*	Tate	*
Copiah	*	Lincoln	*	Tippah	*
Covington	*	Lowndes	\$298,856	Tishomingo	*
Desoto	\$641,154	Madison	\$471,141	Tunica	*
Forrest	\$306,458	Marion	*	Union	*
Franklin	*	Marshall	*	Walthall	*
George	*	Monroe	*	Warren	*
Greene	*	Montgomery	*	Washington	*
Grenada	\$74,919	Neshoba	*	Wayne	*
Hancock	*	Newton	*	Webster	*
Harrison	\$1,766,287	Noxubee	*	Wilkinson	*
Hinds	\$1,016,324	Oktibbeha	*	Winston	*
Holmes	*	Panola	*	Yalobusha	*
Humphreys	*	Pearl River	\$129,798	Yazoo	*
Issaquena	*				
				Total Payments	\$8,283,456
*Note: Counties with confidentiality of tax		combined in order to protect		All Other Payments * Total Payments	\$1,614,723 <b>\$9,898,179</b>

<sup>&</sup>quot;...In addition to the sales tax ... levied upon ...the business of renting motor vehicles under rental agreements with a term of not more than thirty (30) continuous days each, a tax at the rate of six percent (6%) of the gross proceeds ...derived from the rental of motor vehicles..." MCA § 27-65-231

# Sales and Tax by Industry Group Fiscal Year Ending June 30, 2023

	Number of	Gross Tax	Gross Sales
Industry Type	Taxpayers	Collections	Reported
Agriculture, Forestry, Fishing, and Hunting  Aquaculture	14	46 007	699,766
·	22	46,087 103,718	•
Cattle Ranching and Farming Fishing	9	257	1,481,681 3,675
Fruit and Tree Nut Farming	8	8,172	116,737
Greenhouse, Nursery, and Floriculture Production	141	606,023	8,657,468
Hunting and Trapping	14	22,039	314,839
Logging	12	39,572	565,317
Oilseed and Grain Farming	38	147,817	2,111,673
Other Animal Production	50	47,404	677,201
Other Crop Farming	39	131,981	1,892,620
Poultry and Egg Production	9	32,959	470,847
Sheep and Goat Farming	5	14,441	206,301
Support Activities for Animal Production	19	299,396	4,277,084
Support Activities for Crop Production	41	898,390	18,627,834
Support Activities for Forestry	19	28,683	409,750
Timber Tract Operations	7	15,864	226,632
Vegetable and Melon Farming	. 17	17,103	244,335
regetable and meter varining	.,	,	2.1,555
Total Agriculture, Forestry, Fishing, and Hunting	464	\$2,459,906	\$40,983,760
Mining, Quarrying, and Oil and Gas Extraction			
Metal Ore Mining	6	9,618	137,396
Nonmetallic Mineral Mining and Quarrying	154	3,079,923	58,222,598
Oil and Gas Extraction	65	1,363,987	24,967,782
Support Activities for Mining	369	8,624,022	123,670,723
Total Mining, Quarrying, and Oil and Gas Extraction	594	\$13,077,550	\$206,998,498
Utilities			
Electric Power Generation, Transmission and Distribution	136	78,064,364	1,115,229,779
Natural Gas Distribution	49	10,314,374	147,348,203
Water, Sewage and Other Systems	588	7,308,403	104,408,608
Total Utilities	773	\$95,687,142	\$1,366,986,590
Construction			
Building Equipment Contractors	3,578	84,272,731	1,508,096,472
Building Finishing Contractors	439	10,456,103	169,541,303
Foundation, Structure, and Building Exterior Contractors	841	18,094,479	307,712,313
Highway, Street, and Bridge Construction	163	35,624,760	996,031,860
Land Subdivision	604	1,106,885	24,822,675
Nonresidential Building Construction	2,198	105,831,710	2,940,304,238
Other Heavy and Civil Engineering Construction	1,282	24,089,819	582,793,827
Other Specialty Trade Contractors	1,405	26,935,232	494,836,590
Residential Building Construction	609	11,970,619	287,618,224
Utility System Construction	401	22,234,637	570,726,811
Total Construction	11,520	\$340,616,975	\$7,882,484,313

#### Sales and Tax by Industry Group

	Sales and Tax by Industry	y Group		
		Number of	Gross Tax	Gross Sales
	Industry Type	Taxpayers	Collections	Reported
Manufactu	uring			
	Aerospace Product and Parts Manufacturing	14	319,362	4,562,310
	Agriculture, Construction, and Mining Machinery Manufacturing	76	3,558,196	169,583,412
	Alumina and Aluminum Production and Processing	6	0	0
	Animal Food Manufacturing	18	57,736	824,804
	Animal Slaughtering and Processing	74	932,829	13,326,128
	Apparel Accessories and Other Apparel Manufacturing	75	257,374	3,676,766
	Apparet Nitting Mills	10	12,585	179,789
	Architectural and Structural Metals Manufacturing	395		•
	<u> </u>		6,859,082	98,030,627
	Audio and Video Equipment Manufacturing	17	58,916	841,664
	Bakeries and Tortilla Manufacturing	330	3,467,306	49,532,950
	Basic Chemical Manufacturing	42	1,053,739	15,053,418
	Beverage Manufacturing	102	1,019,064	14,439,959
	Boiler, Tank, and Shipping Container Manufacturing	27	69,428	991,822
	Cement and Concrete Product Manufacturing	113	11,596,286	165,661,835
	Clay Product and Refractory Manufacturing	48	704,781	10,068,302
	Coating, Engraving, Heat Treating, and Allied Activities	32	17,924	535,243
	Commercial and Service Industry Machinery Manufacturing	66	571,628	8,602,565
	Communications Equipment Manufacturing	38	1,793,416	25,620,233
	Computer and Peripheral Equipment Manufacturing	36	1,025,999	14,657,130
	Converted Paper Product Manufacturing	31	508,439	7,263,416
	Cut and Sew Apparel Manufacturing	166	437,875	6,264,510
				983,417
	Cutlery and Handtool Manufacturing	30	68,839	•
	Dairy Product Manufacturing	63	493,576	7,051,081
	Electric Lighting Equipment Manufacturing	18	115,343	1,647,759
	Electrical Equipment Manufacturing	22	890,247	30,451,169
	Engine, Turbine, and Power Transmission Equipment Manufacturing	17	453,968	7,674,266
	Fabric Mills	19	30,023	428,902
	Fiber, Yarn, and Thread Mills	4	6,121	87,448
	Footwear Manufacturing	8	110,307	1,575,810
	Forging and Stamping	12	35,331	504,728
	Fruit and Vegetable Preserving and Specialty Food Manufacturing	28	49,452	706,450
	Glass and Glass Product Manufacturing	15	69,084	986,916
	Grain and Oilseed Milling	8	58,448	834,966
	Hardware Manufacturing	9	18,345	262,065
	Household and Institutional Furniture and Kitchen Cabinet Manufacturing	191	2,028,483	28,978,330
	Household Appliance Manufacturing	6	137,421	1,963,152
	Industrial Machinery Manufacturing	56	954,317	49,105,307
	Iron and Steel Mills and Ferroalloy Manufacturing	12	374,503	5,350,370
	Machine Shops; Turned Product; and Screw, Nut, and Bolt Manufacturing	84	996,106	14,237,063
	Manufacturing and Reproducing Magnetic and Optical Media	14	210,722	3,010,312
	Medical Equipment and Supplies Manufacturing	132	1,151,035	16,443,358
	Metalworking Machinery Manufacturing	29	204,921	8,152,030
	Motor Vehicle Body and Trailer Manufacturing	37	892,749	13,655,872
	Motor Vehicle Manufacturing	19	214,280	3,061,136
	Motor Vehicle Parts Manufacturing	40	195,882	2,798,321
	Navigational, Measuring, Electromedical, and Control Instruments Manufacturing	62	861,901	12,388,594
	Nonferrous Metal (except Aluminum) Production and Processing	4	136,127	1,944,676
	Office Furniture (including Fixtures) Manufacturing	61	367,374	5,248,202
	Other Chemical Product and Preparation Manufacturing	49	292,709	4,181,563
	Other Electrical Equipment and Component Manufacturing	24	467,957	7,177,370
	Other Fabricated Metal Product Manufacturing	182	1,374,780	19,641,476
	Other Food Manufacturing	175		
	•		777,073	11,101,037
	Other Furniture Related Product Manufacturing	15	66,081	944,021
	Other General Purpose Machinery Manufacturing	146	2,268,117	33,832,215
	Other Leather and Allied Product Manufacturing	18	27,465	393,721
	Other Miscellaneous Manufacturing	484	4,709,934	69,867,993
	Other Nonmetallic Mineral Product Manufacturing	125	3,047,146	43,530,656
	Other Textile Product Mills	67	98,422	1,406,030
24		Mississinni Denartment	of Revenue Annual Repo	rt Fiscal Year 2023

# Sales and Tax by Industry Group Fiscal Year Ending June 30, 2023

	Number of	Gross Tax	Gross Sales
Industry Type	Taxpayers	Collections	Reported
Manufacturing, continued			
Other Transportation Equipment Manufacturing	12	313,768	4,484,331
Other Wood Product Manufacturing	307	2,945,729	42,979,833
Paint, Coating, and Adhesive Manufacturing	17	87,015	1,243,079
Pesticide, Fertilizer, and Other Agricultural Chemical Manufacturing	16	155,700	2,224,282
Petroleum and Coal Products Manufacturing	49	1,034,688	15,206,976
Pharmaceutical and Medicine Manufacturing	33	165,734	2,367,632
Plastics Product Manufacturing	73	572,141	8,175,455
Printing and Related Support Activities	696	6,497,917	92,940,112
Pulp, Paper, and Paperboard Mills	9	1,738	24,834
Resin, Synthetic Rubber, and Artificial Synthetic Fibers and Filaments Manufacturing	18	115,569	1,650,990
Rubber Product Manufacturing	32	7,087,070	101,467,829
Sawmills and Wood Preservation	79	1,378,243	22,468,919
Seafood Product Preparation and Packaging	5	44,591	637,016
Semiconductor and Other Electronic Component Manufacturing	21	140,164	2,002,338
Ship and Boat Building	79	1,550,791	22,154,163
Soap, Cleaning Compound, and Toilet Preparation Manufacturing	80	559,521	7,993,162
Spring and Wire Product Manufacturing	11	183,708	2,628,678
Steel Product Manufacturing from Purchased Steel	14	805,577	11,508,239
Sugar and Confectionery Product Manufacturing	14	94,474	1,349,630
Textile and Fabric Finishing and Fabric Coating Mills	18	27,151	387,873
Textile Furnishings Mills	15	131,115	1,873,066
Tobacco Manufacturing	9	2,425	34,640
Veneer, Plywood, and Engineered Wood Product Manufacturing	13	84,204	1,202,910
Ventilation, Heating, Air-Conditioning, and Commercial Refrigeration Equip. Mfg.	76	1,773,696	25,403,173
Total Manufacturing	5,697	\$84,329,288	\$1,393,733,826
Detail Too Jo			
Retail Trade  Automobile Dealers	2,906	263,292,055	E 27E 247 402
Automobile Pealers  Automotive Parts, Accessories, and Tire Stores	1,429	67,889,359	5,275,267,603 986,492,013
Beer, Wine, and Liquor Stores	940	37,812,264	540,175,198
Book Stores and News Dealers	90	586,975	8,385,353
Building Material and Supplies Dealers	1,480	238,991,457	3,422,928,789
Clothing Stores	4,142	74,314,128	1,062,136,398
Department Stores	483	454,923,020	6,498,900,291
Direct Selling Establishments	696	13,779,161	203,217,723
Electronic Shopping and Mail-Order Houses	1,084	8,973,853	128,554,299
Electronics and Appliance Stores	1,175	67,136,177	959,473,919
Florists	626	5,895,869	84,226,703
Furniture Stores	834	41,043,815	588,078,804
Gasoline Stations	2,187	113,345,501	1,620,077,913
Grocery Stores	2,213	295,083,917	4,215,632,628
Health and Personal Care Stores	1,764	49,604,754	708,639,368
Home Furnishings Stores	318	6,331,540	90,450,571
Jewelry, Luggage, and Leather Goods Stores	318	10,812,065	154,458,067
Lawn and Garden Equipment and Supplies Stores	501	23,384,047	384,916,202
Office Supplies, Stationery, and Gift Stores	1,409	21,242,744	303,571,725
Other General Merchandise Stores	1,629	160,237,790	2,289,914,074
Other Miscellaneous Store Retailers	7,109	148,422,602	2,247,192,758
Other Motor Vehicle Dealers	522	30,324,453	522,450,323
Shoe Stores	224	11,962,802	170,897,175
Specialty Food Stores	799	19,230,299	274,718,559
Sporting Goods, Hobby, and Musical Instrument Stores	1,064	38,484,121	550,673,757
Used Merchandise Stores	1,073	10,281,640	147,791,675
Vending Machine Operators	297	5,120,163	66,700,237
Total Potail Trado	27 242	\$2 240 EQ4 E74	\$22 EAE 022 422
Total Retail Trade  Mississippi Department of Poyonus Appual Poport Fiscal Year 2023	37,312	\$2,218,506,571	\$33,505,922,123
Mississippi Department of Revenue Annual Report Fiscal Year 2023			25

#### Sales and Tax by Industry Group

	Number of	Gross Tax	Gross Sales
Industry Type	Taxpayers	Collections	Reported
Wholesale Trade			
Agricultural supplies merchant wholesalers	11	96,043	1,398,498
Apparel, Piece Goods, and Notions Merchant Wholesalers	182	672,962	9,613,741
Beer, Wine, and Distilled Alcoholic Beverage Merchant Wholesalers	47	42,281,458	604,020,826
Beverage merchant wholesalers	39	2,315,382	32,654,503
Business-to-business electronic markets, and agents and brokers	18	32,002	818,856
Chemical and Allied Products Merchant Wholesalers	81	2,787,200	40,542,063
Cigarette and tobacco product merchant wholesalers	26 13	278,101	3,972,869 1,232,801
Computer and communications equipment and supplies merchant wholesalers		84,515	
Construction, forestry, mining, and industrial machinery, equipment and supplies merchant	126 45	3,129,444	45,229,796
Drugs and Druggists' Sundries Merchant Wholesalers		1,659,498	23,707,113
Electrical, plumbing, heating and air-conditioning equipment and supplies merchant	417 10	18,419,239	271,202,976 139,527
Farm Product Pay Material Marchant Wholesalers	27	9,767	•
Farm Product Raw Material Merchant Wholesalers	182	48,520 28,791,589	785,514 542,483,881
Farm, lawn and garden machinery and equipment merchant wholesalers  Food merchant wholesalers	52		3,231,608
		226,213	
Furniture and Home Furnishing Merchant Wholesalers	113 244	1,376,562	19,709,762
Grocery and Related Product Merchant Wholesalers	125	9,490,853 4,202,836	135,585,082
Hardware, and Plumbing and Heating Equipment and Supplies Merchant Wholesalers	49		60,073,935
Home furnishings merchant wholesalers	321	112,735	1,610,505
Household Appliances and Electrical and Electronic Goods Merchant Wholesalers	147	11,159,819	214,507,384
Lumber and Other Construction Materials Merchant Wholesalers		10,347,960	147,827,995
Lumber, millwork, hardware and other building supplies merchant wholesalers	100 862	4,306,593	61,524,714
Machinery, Equipment, and Supplies Merchant Wholesalers	32	48,991,906	1,094,734,116
Metal and Mineral (except Petroleum) Merchant Wholesalers	592	1,283,743	18,662,400
Miscellaneous Durable Goods Merchant Wholesalers	419	8,250,752	120,127,552
Miscellaneous Nondurable Goods Merchant Wholesalers		6,429,787	96,708,441 544,227,920
Motor Vehicle and Motor Vehicle Parts and Supplies Merchant Wholesalers	2,337 260	19,445,662	
Motor vehicle merchant wholesalers	46	4,433,080	76,965,168
New motor vehicle parts and accessories merchant wholesalers		576,272	8,289,386
Other machinery, equipment and supplies merchant wholesalers	129	3,915,083	60,681,853
Other miscellaneous merchant wholesalers  Paper and Paper Product Merchant Wholesalers	26 46	220,911 2,362,632	5,695,029 33,930,351
	31		24,685,712
Paper, paper product and disposable plastic product merchant wholesalers	22	1,720,235	740,872
Personal goods merchant wholesalers		51,861 207,079	3,303,137
Petroleum and petroleum products merchant wholesalers Petroleum and Petroleum Products Merchant Wholesalers	10		71,563,906
Pharmaceuticals, toiletries, cosmetics and sundries merchant wholesalers	171 57	4,605,663	
		234,987	3,356,961 352,268,651
Professional and Commercial Equipment and Supplies Merchant Wholesalers  Recyclable material merchant wholesalers	1,169 11	24,576,911 28,047	400,675
Textile, clothing and footwear merchant wholesalers	183	760,023	10,857,478
			8,319,577
Used motor vehicle parts and accessories merchant wholesalers	52	573,443	28,971,106
Wholesale Electronic Markets and Agents and Brokers	116	1,756,203	20,971,100
Total Wholesale Trade	8,946	\$272,253,573	\$4,786,364,239
Real Estate and Rental and Leasing			
Activities Related to Real Estate	80	2,159,474	30,899,798
Automotive Equipment Rental and Leasing	465	14,618,766	263,532,490
Commercial and Industrial Machinery and Equipment Rental and Leasing	480	29,668,852	496,737,883
Consumer Goods Rental	707	47,609,195	685,290,505
General Rental Centers	45	1,392,388	19,891,255
Lessors of Nonfinancial Intangible Assets (except Copyrighted Works)	5	14,254	203,635
Lessors of Real Estate	500	6,512,810	93,116,389
Offices of Real Estate Agents and Brokers	32	127,492	1,822,263
Total Real Estate and Rental and Leasing	2,314	\$102,103,233	\$1,591,494,219

#### Sales and Tax by Industry Group Fiscal Year Ending June 30, 2023

	Number of	Gross Tax	Gross Sales
Industry Type	Taxpayers	Collections	Reported
Information			
Cable and Other Subscription Programming	32	10,678,580	152,551,162
Data Processing, Hosting, and Related Services	82	9,193,116	131,419,656
Motion Picture and Video Industries	64	4,301,510	61,450,143
Newspaper, Periodical, Book, and Directory Publishers	96	257,568	3,679,539
Other Information Services	45	15,260,544	218,007,771
Other Telecommunications	285	6,793,406	97,048,655
Radio and Television Broadcasting	5	1,827	26,097
Satellite Telecommunications	20	103,423	1,477,471
Software Publishers	123	2,432,404	34,748,630
Sound Recording Industries	17	13,437	191,953
Wired Telecommunications Carriers	203	92,925,947	1,327,651,349
Wireless Telecommunications Carriers (except Satellite)	194	54,046,641	772,094,867
Total Information	1,166	\$196,008,401	\$2,800,347,293
Professional, Scientific, and Technical Services			
Accounting, Tax Preparation, Bookkeeping, and Payroll Services	36	416,674	6,623,135
Advertising, Public Relations, and Related Services	126	1,210,747	17,296,379
Architectural, Engineering, and Related Services	179	1,076,766	15,435,134
Computer Systems Design and Related Services	553	8,913,371	127,631,477
Legal Services	6	14,922	213,165
Management, Scientific, and Technical Consulting Services	163	1,063,779	15,196,848
Other Professional, Scientific, and Technical Services	659	3,534,211	50,629,679
Scientific Research and Development Services	30	3,008,937	44,231,986
Specialized Design Services	475	2,173,109	31,050,497
Total Professional, Scientific, and Technical Services	2,227	\$21,412,515	\$308,308,299
Management of Companies and Enterprises			
Management of Companies and Enterprises	31	209,973	3,013,383
Total Management of Companies and Enterprises	31	\$209,973	\$3,013,383
Administrative, Support, Waste Management and Remediation Services			
Business Support Services	98	1,798,749	25,696,519
Employment Services	16	125,546	1,793,520
Facilities Support Services	53	1,448,071	20,686,736
Investigation and Security Services	330	12,057,245	172,514,012
Office Administrative Services	20	97,023	1,386,047
Other Support Services	71	1,084,262	24,084,427
Remediation and Other Waste Management Services	112	1,207,795	17,257,610
Services to Buildings and Dwellings	1,185	19,437,899	279,172,664
Travel Arrangement and Reservation Services	62	14,776,168	211,088,118
Waste Collection	50	648,672	9,271,481
Waste Treatment and Disposal	23	187,041	2,672,014
Total Administrative, Support, Waste Management, Remediation Services	2,020	\$52,868,472	\$765,623,149
Educational Services			
Business Schools and Computer and Management Training	17	0	0
Colleges, Universities, and Professional Schools	58	0	1
Educational Support Services	25	0	0
Elementary and Secondary Schools	19	0	0
Flight Training	17	0	0
Junior Colleges	29	0	0
Other Schools and Instruction	109	13,821	197,437
Total Educational Services  Mississippi Department of Pougous Appual Poport Fiscal Year 2022	274	\$13,821	\$197,438
Mississippi Department of Revenue Annual Report Fiscal Year 2023			27

#### Sales and Tax by Industry Group

Industry Type		Number of	Gross Tax	Gross Sales
Child Day Care Services	Industry Type	Taxpayers	Collections	Reported
Community Food and Hoasing, and Emergency and Other Relef Services	Health Care and Social Assistance			
Continuing Care Retrement Communities and Acident Living Facilities for the Elderty         11         0         0           General Medical and Signals         36         31,425         448,833           Home Fleath Care Services         26         0         0           Individual and Family Services         31         0         0           Medical and Organity Services         318         110,634         1,726,339           Nutring Care Facilities (Milled Musting Facilities)         31         17,768         25,038,70           Offices of Debtors         31         17,778         25,038,70           Offices of Physicians         10         0         0           Offices of Physicians         10         0         0           Object Care Centers         9         3,172         46,615           Mocation Rehabilitation Services         9         3,122         46,615           Mocation Rehabilitation Services         9         3,122         46,615           Mocation Rehabilitation Services         48         \$266,730         20,000           Total Health Care and Social Assistance         48         \$1         4,143,40         20,498,794           Arty, Entertainment, and Recreation         115         1,43,42         20,498,794<	Child Day Care Services	7	0	0
Comment American and Surgical Hospitals	Community Food and Housing, and Emergency and Other Relief Services	21	0	0
Home   Health Care Services   2,6   0   0   0   0   0   0   0   0   0	Continuing Care Retirement Communities and Assisted Living Facilities for the Elderly	11	0	0
Individual and Emisprotic Laboratories	General Medical and Surgical Hospitals	36	31,425	448,933
Macrical and Dispondit Laboratories   18   120,843   1,726,329	Home Health Care Services	26	0	0
Nursing Care Facilities (Skilled Nursing Facilities)         40         0         0           Offices of Dentists         15         0         0           Offices of Physicians         102         95,115         1,387,781           Other Ambidatory Health Care Services         10         9         9,112         1,387,781           Other Ambidatory Health Care Services         9         8,67         12,333           Vocational Rehabilitation Services         12         0         0           Total Health Care and Social Assistance         683         \$269,330         \$3,447,862           Arts, Entertainment, and Recreation         115         1,433,420         20,499,944           Gambing Industries         30         1,405,346         20,099,514           Gambing Industries         30         1,405,546         20,093,514           Gambing Industries         30         1,405,542         20,093,514	Individual and Family Services	33	0	0
Offices of Other Health Practitioners         334         17,978         256,823           Offices of Other Health Practitioners         102         99,115         1,138,781           Other Ambolatory Health Care Services         10         0         0           Other Ambolatory Health Care Services         10         0         0           Outpetient Care Centres         10         0         0           Nocational Rehabilitation Services         12         0         0           Total Health Care and Social Assistance         683         \$269,350         \$3,847,862           Arts, Entertainment, and Recreation         115         1,433,420         20,498,994           Amount of Macademan Artists, Writers, and Performers         209         1935,228         5,871,652           Cambining Industries         30         1,406,546         20,993,514           Independent Artists, Writers, and Performers         209         1935,228         5,871,659           Other Amusement and Recreation Industries         49         175,588         2,508,405           Other Amusement and Recreation Industries         49         175,588         2,508,405           Other Amusement and Recreation Industries         59         175,588         2,508,405           Other Services	Medical and Diagnostic Laboratories	18	120,843	1,726,329
Offices of Ober Health Practitioners         334         17,978         256,823           Offices of Physicians         102         95,115         1,380,781           Other Ambalatory Health Care Services         10         0         0.0           Outgatient Care Centers         9         8,875         12,138           Restential and Identifying Annual Health, and Substance Abuse Facilities         10         0         0           Total Health Care and Social Assistance         683         \$269,350         \$3,847,662           Arts, Entertainment, and Recreation         3         1,465,546         200,985,746           Amusement Parks and Arcades         115         1,433,400         20,948,946           Gambling Industries         30         1,406,546         200,935,544           Museums, Historical Sites, and Similar Institutions         59         175,588         2,508,405           Other Amusement and Recreation Industries         645         8,851,697         176,559,322           Performing Arts, Companies         54         7,968         1,129,567           Promoters of Performing Arts, Sports, and Similar Events         1,02         89,406         31,107,567           Promoters of Performing Arts, Companies         54         7,968         1,129,567	Nursing Care Facilities (Skilled Nursing Facilities)	40	0	0
Offices of Physicians         102         95,115         1,358,781           Other Ambulatory Health Care Services         10         0         0           Cutpatient Care Contras         9         3,123         44.615           Residential Intellectual and Developmental Disability, Mental Health, and Substance Abuse Facilities         9         867         12.38           Vocational Rehabilitations Services         88         \$269,350         \$3,847,862           Arts, Entertainment, and Recreation         88         \$269,350         \$3,847,862           Auts, Entertainment, and Recreation         115         1,433,420         20,498,974           Gambling Industries         30         1,406,546         20,989,974           Auts, Entertainment, and Recreation         29         39,222         5,871,676           Museums, Historical Sites, and Similar Institutions         59         175,588         2,368,469           Other Amusement and Recreation Industries         64         8,79,686         11,295,577           Performing Arts Companies         54         79,068         1,129,547           Permotors of Performing Arts, Sports, and Similar Events         1,022         880,073         3192,566,426           Accommodation and Food Services         1,54         79,469         79,12,540,	Offices of Dentists	15	0	0
Other Ambulatory Health Care Services         9         3.123         3.44,615           Restrictable Intellectual and Developmental Disability, Mental Health, and Subtrance Abuse Facilities         9         3.07         12,383           Vocational Rehabilitation Services         11         0         0         0           Total Health Care and Social Assistance         683         \$269,350         \$3,847,862           Aris, Entertainment, and Recreation           Amusement Parks and Arcades         11         1,433,400         20,489,94           Gambling Industries         269         395,228         5,871,676           Museums, Historical Sties, and Similar Institutions         59         175,588         2,096,405           Other Amusement and Recreation Industries         645         8,851,602         112,6455,912           Performing Arts Companies         54         79,068         1,729,517           Other Amusement and Recreation Industries         20         38,81,602         112,6455,912           Performing Arts Companies         54         89,816         1,729,517           Potal Arts, Entertainment, and Recreation         2,23         \$13,406,627         \$192,506,426           Accommodation and Food Services         75         5,462,627	Offices of Other Health Practitioners	334	17,978	256,823
Other Ambulatory Realth Care Services         9         3,123         44,615           Residential Intellectual and Developmental Disability, Mental Health, and Subtraince Abuse Facilities         9         3,123         44,615           Nocational Rehabilitation Services         12         0         0         0           Total Health Care and Social Assistance         683         \$269,350         \$3,847,862           Arts, Entertainment, and Recreation         11         1,433,470         20,489,944           Gambling Industries         269         395,228         5,871,976           Gambling Industries         269         395,228         5,871,976           Museums, Historical Sties, and Similar Institutions         29         375,288         5,871,976           Museums, Historical Sties, and Similar Institutions         45         8,851,692         116,459,391           Other Amusement and Recreation industries         45         8,851,692         116,459,391           Performing Arts, Companies         54         79,068         1,29,577           Promoters of Performing Arts, Sports, and Similar Events         1,022         380,078         31,107,75           Spectator Sports         75         5,844,627         78,494,899           Retarmatis and Other Eating Places         8,122	Offices of Physicians	102	95,115	1,358,781
Outpatient Care Centers         9         3.123         44.615           Residential intellectual and Developmental Disability, Mental Health, and Substance Abuse Facilities         9         867         12.88           Vocational Rehabilitation Services         12         0         0           Total Health Care and Social Assistance         683         \$269,350         \$3,847,862           Arts, Entertainment, and Recreation         115         1,433,420         20,498,994           Gambiling Industries         30         1,405,546         20,995,914           Museums, Historical Sites, and Similar Institutions         99         175,588         2,508,405           Other Amusement and Recreation Industries         645         8,851,692         120,455,932           Performing Arts, Companies         645         8,851,692         120,455,932           Performing Arts Companies         45         8,751,962         120,475,973           Performing Arts, Companies         45         8,851,692         120,475,973           Performing Arts, Companies         45         8,851,692         120,425,973,844           Accommodation and Food Services         1,022         880,076         313,100,975           Spectator Sports         475         5,494,629         78,494,899	Other Ambulatory Health Care Services	10	0	0
Residential Intellicitation and Developmental Disability, Mental Health, and Substance Abuse Facilities   9   867   12,383   12   10   0   0   0   0   0   0   0   0		9	3,123	44,615
Vocational Rehabilitation Services         12         0         0           Total Health Care and Social Assistance         683         \$269,330         \$3,847,862           Arts, Entertainment, and Recreation           Amusement Parks and Arcades         115         1,433,420         20,488,994           Garnbiling Industries         30         1,405,464         20,093,514           Independent Artists, Writers, and Performers         269         395,228         5,581,676           Museums, Historical Sites, and Similar Institutions         59         175,588         2,508,405           Other Amusement and Recreation Industries         445         8,81,692         122,64,59,292           Performing Arts Companies         54         79,088         1,799,547           Promoters of Performing Arts, Sports, and Similar Events         1,022         80,076         13,100,75           Spectator Sports         42         818,467         212,459,392           Total Arts, Entertainment, and Recreation         2,236         \$13,406,237         \$192,506,426           Accommodation and Food Services         812         41,702,624         5,912,590,000           Restaurants and Other Eating Places         8,122         413,762,624         5,912,590,000           Restaurants and Other Eati		9	•	•
Arts, Entertainment, and Recreation         Amusement Parks and Arcades         115         1,433,420         20,498,994           Gambhing Industries         30         1,405,546         20,093,514           Independent Artists, Writers, and Performers         269         395,228         5,871,676           Museums, Historical Sites, and Similar Institutions         59         175,588         2,308,405           Other Amusement and Recreation Industries         645         8,811,692         126,455,932           Performing Arts Companies         54         7,008         1,129,475           Promoters of Performing Arts, Sports, and Similar Events         1,022         880,076         13,310,975           Spectator Sports         42         184,617         2,637,334           Total Arts, Entertainment, and Recreation         2,236         \$13,406,237         \$192,506,426           Accommodation and Food Services         57         5,494,629         78,494,899           Performing Principles (Alcoholic Beverages)         759         5,494,629         78,494,899           Restructurates and Other Eating Places         8,122         413,762,624         5,912,596,000           RV (Recreational Vehicle) Parks and Recreational Camps         8,122         413,762,624         5,912,596,000           RV (Recreatio				•
Arts, Entertainment, and Recreation         Amusement Parks and Arcades         115         1,433,420         20,498,994           Gambling Industries         30         1,405,546         20,093,514           Independent Artists, Writers, and Performers         269         395,228         5,871,676           Museums, Historical Sites, and Similar Institutions         59         175,588         2,508,405           Other Amusement and Recreation Industries         645         8,816,692         126,655,932           Performing Arts Companies         54         79,068         1,129,275           Promoters of Performing Arts, Sports, and Similar Events         1,022         880,076         13,310,975           Specitator Sports         42         184,617         2,637,384           Total Arts, Entertainment, and Recreation         2,236         \$13,406,237         \$192,506,426           Accommodation and Food Services           Drinking Places (Alcoholic Beverages)         759         5,494,629         78,494,899           Restaurants and Other Eating Places         8,122         413,762,624         59,125,960,000           RV (Recreational Vehicle) Parks and Recreational Camps         3,129         7,594,997         104,999.55           Traveler Accommodation         1,229         82,638,471	Total Uselik Consord Conint Assistance	402	£2/0.350	62.047.062
Amusement Parks and Arcades         115         1,433,420         20,498,994           Gambling Industries         30         1,405,546         20,009,514           Independent Artists, Writers, and Performers         269         395,228         5,871,666           Museums, Historical Sites, and Similar Institutions         59         175,588         2,508,405           Other Anusement and Recreation Industries         645         8,851,692         126,655,922           Performing Arts Companies         54         70,006         1,132,975           Promoters of Performing Arts, Sports, and Similar Events         1,022         880,076         13,310,975           Spectator Sports         42         184,617         2,637,384           Total Arts, Entertainment, and Recreation         2,236         \$13,406,237         \$192,506,426           Accommodation and Food Services         759         \$,944,629         78,494,899           Restaurants and Other Eating Places         8,122         413,762,624         \$5,912,549,000           RV (Recreational Vehicle) Parks and Recreational Camps         82         1,308,218         18,888,23           Special Food Services         1,296         7,594,997         108,499,966           Traveler Accommodation and Food Services         1,296         7,594,891 <td>Total Health Care and Social Assistance</td> <td>683</td> <td>\$269,350</td> <td>\$3,847,862</td>	Total Health Care and Social Assistance	683	\$269,350	\$3,847,862
Gambling Industries         30         1.406,546         20,093,514           Independent Artists, Writers, and Performers         269         335,228         5,871,676           Museums, Historical Sites, and Similar Institutions         59         175,588         2,088,405           Other Amusement and Recreation Industries         645         8,851,692         126,455,932           Performing Arts Companies         1,02         880,076         13,310,975           Specitator Sports         42         184,617         2,637,384           Total Arts, Entertainment, and Recreation         2,236         \$13,406,237         \$192,506,426           Accommodation and Food Services           Drinking Places (Alcoholic Beverages)         759         5,94,627         78,494,899           Restaurants and Other Eating Places         8,122         413,762,624         5,912,596,000           RV (Recreational Vehicle) Parks and Recreational Camps         82         2,1308,213         8,888,23           Special Food Services         11,266         7,594,997         108,499,956           Taveler Accommodation and Food Services         11,289         82,638,471         1,180,552,567           Total Accommodation and Food Services         3,593         129,878,519         10,052,567	Arts, Entertainment, and Recreation			
Independent Artists, Writers, and Performers	Amusement Parks and Arcades	115	1,433,420	
Museums, Historical Sites, and Similar Institutions         59         175,588         2,508,405           Other Amusement and Recreation Industries         645         8,851,692         122,645,932           Performing Arts, Companies         54         79,068         1,129,547           Promoters of Performing Arts, Sports, and Similar Events         1,022         880,076         13,310,975           Spectator Sports         42         184,617         2,637,384           Total Arts, Entertainment, and Recreation         2,236         \$13,406,237         \$192,506,426           Accommodation and Food Services           Drinking Places (Alcoholic Beverages)         759         5,494,629         78,494,899           Restaurants and Other Eating Places         8,122         413,762,624         5,912,594,000           RV (Recreational Vehicle) Parks and Recreational Camps         8,22         1,308,218         18,688,823           Special Food Services         1,289         82,638,471         1,180,552,567           Traveler Accommodation         1,289         82,638,471         1,180,552,567           Other Services         11,548         \$510,798,938         \$7,298,785,245           Other Services         11,548         \$510,798,938         1,861,599,055           B	Gambling Industries	30	1,406,546	20,093,514
Other Amusement and Recreation Industries	Independent Artists, Writers, and Performers	269	395,228	5,871,676
Performing Arts Companies	Museums, Historical Sites, and Similar Institutions	59	175,588	2,508,405
Promoters of Performing Arts, Sports, and Similar Events   1,022   880,076   13,310,975   Spectator Sports   42   184,617   2,637,384     Total Arts, Entertainment, and Recreation   2,236   \$13,406,237   \$192,506,426     Accommodation and Food Services   759   5,494,629   78,494,899     Prinking Places (Alcoholic Beverages)   759   5,494,629   78,494,899     Restaurants and Other Eating Places   8,122   413,702,624   5,912,549,000     RV (Recreational Vehicle) Parks and Recreational Camps   82   1,306,218   18,688,823     Special Food Services   1,296   7,594,997   10,8499,956     Traveler Accommodation and Food Services   1,296   7,594,997   10,8499,956     Traveler Accommodation and Food Services   1,296   7,594,997   10,8499,595     Total Accommodation and Food Services   1,296   7,594,997   10,8499,595     Automotive Repair and Maintenance   3,593   129,878,519   1,861,599,055     Business, Professional, Labor, Political, and Similar Organizations   85   335,630   4,913,865     Civic and Social Organizations   85   335,630   4,913,865     Civic and Social Organizations   87   7,716,604   122,215,896     Death Care Services   56   220,822   3,146,887     Drycleaning and Laundry Services   17   13   188     Drycleaning and Laundry Services   17   13   188     Other Personal Care Services   274   2,727,946   39,023,727     Personal and Household Goods Repair and Maintenance   277   3,138,189   45,863,454     Grantmaking and Giving Services   17   13   188     Other Personal Services   274   2,727,946   39,023,727     Personal and Household Goods Repair and Maintenance   809   8,972,478   139,192,042     Personal and Household Goods Repair and Maintenance   10,140   264,579     Personal and Household Goods Repair and Maintenance   10,140   264,579     Personal and Household Goods Repair and Maintenance   10,140   264,579     Personal and Household Goods Repair and Maintenance   10,140   264,579     Religious Organizations   20   10,140   264,579	Other Amusement and Recreation Industries	645	8,851,692	126,455,932
Total Arts, Entertainment, and Recreation   2,236   \$13,406,237   \$192,506,426	Performing Arts Companies	54	79,068	1,129,547
Total Arts, Entertainment, and Recreation         2,236         \$13,406,237         \$192,506,426           Accommodation and Food Services         Total Places (Alcoholic Beverages)         759         5,494,629         78,494,899           Restaurants and Other Eating Places         8,122         413,762,624         5,912,549,000           RV (Recreational Vehicle) Parks and Recreational Camps         82         1,308,218         18,688,823           Special Food Services         1,296         7,594,997         108,499,956           Traveler Accommodation         1,289         82,638,471         1,180,552,567           Total Accommodation and Food Services         11,548         \$510,798,938         \$7,298,785,245           Other Services         3,593         129,878,519         1,861,599,055           Business, Professional, Labor, Political, and Similar Organizations         85         335,630         4,913,865           Civic and Social Organizations         85         335,630         4,913,865           Civic and Social Organizations         85         325,630         4,913,865           Civic and Social Organizations         85         325,630         4,913,865           Death Care Services         56         220,282         3,146,887           Drycleaning and Laundry Services         299	Promoters of Performing Arts, Sports, and Similar Events	1,022	880,076	13,310,975
Accommodation and Food Services           Drinking Places (Alcoholic Beverages)         759         5,494,629         78,494,899           Restaurants and Other Eating Places         8,122         413,762,624         5,912,549,000           RV (Recreational Vehicle) Parks and Recreational Camps         82         1,308,218         18,688,823           Special Food Services         1,296         7,594,997         108,499,956           Traveler Accommodation         1,289         82,638,471         1,180,552,567           Other Services           Automotive Repair and Maintenance         3,593         129,878,519         1,861,599,055           Business, Professional, Labor, Political, and Similar Organizations         85         335,630         4,913,865           Civic and Social Organizations         71         0         0         0           Commercial and Industrial Machinery and Equipment (except Automotive and Electronic) Repair and Main         376         7,716,604         122,215,896           Death Care Services         299         5,581,765         7,989,993           Electronic and Precision Equipment Repair and Maintenance         277         3,138,189         45,863,454           Other Personal Services         17         1         1         18	Spectator Sports	42	184,617	2,637,384
Drinking Places (Alcoholic Beverages)         759         5.494,629         78,494,899           Restaurants and Other Eating Places         8,122         413,762,624         5,912,549,000           RV (Recreational Vehicle) Parks and Recreational Camps         82         1,308,218         18,688,823           Special Food Services         1,296         7,594,997         108,499,956           Traveler Accommodation         1,289         82,638,471         11,80,552,567           Total Accommodation and Food Services         11,548         \$510,798,938         \$7,298,785,245           Other Services           Automotive Repair and Maintenance         3,593         129,878,519         1,861,599,055           Business, Professional, Labor, Political, and Similar Organizations         85         335,630         4,913,865           Civic and Social Organizations         71         0         0         0           Commercial and Industrial Machinery and Equipment (except Automotive and Electronic) Repair and Main         376         7,716,604         1222,15,896           Death Care Services         56         220,282         3,146,887           Drycleaning and Laundry Services         299         5,581,765         79,893,993           Electronic and Precision Equipment Repair and Maintenance         277<	Total Arts, Entertainment, and Recreation	2,236	\$13,406,237	\$192,506,426
Restaurants and Other Eating Places         8,122         413,762,624         5,912,549,000           RV (Recreational Vehicle) Parks and Recreational Camps         82         1,308,218         18,688,823           Special Food Services         1,296         7,594,997         108,499,956           Traveler Accommodation         1,289         82,638,471         1,180,552,567           Total Accommodation and Food Services         11,548         \$510,798,938         \$7,298,785,245           Other Services           Automotive Repair and Maintenance         3,593         129,878,519         1,861,599,055           Business, Professional, Labor, Political, and Similar Organizations         85         335,630         4,913,865           Civic and Social Organizations         71         0         0         0           Commercial and Industrial Machinery and Equipment (except Automotive and Electronic) Repair and Main         376         7,716,604         122,215,896           Death Care Services         56         220,282         3,146,887           Drycleaning and Laundry Services         299         5,581,765         79,893,993           Electronic and Precision Equipment Repair and Maintenance         277         3,138,189         45,863,454           Grantmaking and Giving Services         274	Accommodation and Food Services			
RV (Recreational Vehicle) Parks and Recreational Camps         82         1,308,218         18,688,823           Special Food Services         1,296         7,594,997         108,499,956           Traveler Accommodation         1,289         82,638,471         1,180,552,567           Total Accommodation and Food Services         11,548         \$510,798,938         \$7,298,785,245           Other Services         4         5510,798,938         \$7,298,785,245           Other Services         3,593         129,878,519         1,861,599,055           Business, Professional, Labor, Political, and Similar Organizations         85         335,630         4,913,865           Civic and Social Organizations         71         0         0         0           Commercial and Industrial Machinery and Equipment (except Automotive and Electronic) Repair and Main         376         7,716,604         122,215,896           Death Care Services         56         220,282         3,146,887           Drycleaning and Laundry Services         299         5,581,765         79,893,993           Electronic and Precision Equipment Repair and Maintenance         277         3,138,189         45,863,454           Grantmaking and Giving Services         17         13         188           Other Personal Care Services         2	Drinking Places (Alcoholic Beverages)	759	5,494,629	78,494,899
RV (Recreational Vehicle) Parks and Recreational Camps         82         1,308,218         18,688,823           Special Food Services         1,296         7,594,997         108,499,956           Traveler Accommodation         1,289         82,638,471         1,180,552,567           Total Accommodation and Food Services         11,548         \$510,798,938         \$7,298,785,245           Other Services           Automotive Repair and Maintenance         3,593         129,878,519         1,861,599,055           Business, Professional, Labor, Political, and Similar Organizations         85         335,630         4,913,865           Civic and Social Organizations         71         0         0         0           Commercial and Industrial Machinery and Equipment (except Automotive and Electronic) Repair and Main         376         7,716,604         122,215,896           Death Care Services         56         220,282         3,146,887           Drycleaning and Laundry Services         299         5,581,765         79,893,993           Electronic and Precision Equipment Repair and Maintenance         277         3,138,189         45,863,454           Grantmaking and Giving Services         17         13         188           Other Personal Services         274         2,727,946         39,023,7	Restaurants and Other Eating Places	8,122	413,762,624	5,912,549,000
Special Food Services         1,296         7,594,997         108,499,956           Traveler Accommodation         1,289         82,638,471         1,180,552,567           Total Accommodation and Food Services         11,548         \$510,798,938         \$7,298,785,245           Other Services         4utomotive Repair and Maintenance         3,593         129,878,519         1,861,599,055           Business, Professional, Labor, Political, and Similar Organizations         85         335,630         4,913,865           Civic and Social Organizations         71         0         0         0           Commercial and Industrial Machinery and Equipment (except Automotive and Electronic) Repair and Main         376         7,716,604         122,215,896           Death Care Services         56         220,282         3,146,887           Drycleaning and Laundry Services         299         5,581,765         79,893,993           Electronic and Precision Equipment Repair and Maintenance         277         3,138,189         45,863,454           Grantmaking and Giving Services         17         13         188           Other Personal Services         274         2,727,946         39,023,727           Personal Care Services         706         1,197,172         117,413,394           Religious Organization	-	82	1,308,218	
Traveler Accommodation         1,289         82,638,471         1,180,552,567           Total Accommodation and Food Services         11,548         \$510,798,938         \$7,298,785,245           Other Services           Automotive Repair and Maintenance         3,593         129,878,519         1,861,599,055           Business, Professional, Labor, Political, and Similar Organizations         85         335,630         4,913,865           Civic and Social Organizations         71         0         0         0           Commercial and Industrial Machinery and Equipment (except Automotive and Electronic) Repair and Main         376         7,716,604         122,215,896           Death Care Services         56         220,282         3,146,887           Drycleaning and Laundry Services         299         5,581,765         79,893,993           Electronic and Precision Equipment Repair and Maintenance         277         3,138,189         45,863,454           Grantmaking and Giving Services         274         2,727,946         39,023,727           Personal Care Services         274         2,727,946         39,023,727           Personal Care Services         706         1,197,172         17,143,394           Religious Organizations         51         0         0           <		1,296		
Other Services           Automotive Repair and Maintenance         3,593         129,878,519         1,861,599,055           Business, Professional, Labor, Political, and Similar Organizations         85         335,630         4,913,865           Civic and Social Organizations         71         0         0           Commercial and Industrial Machinery and Equipment (except Automotive and Electronic) Repair and Main         376         7,716,604         122,215,896           Death Care Services         56         220,282         3,146,887           Drycleaning and Laundry Services         299         5,581,765         79,893,993           Electronic and Precision Equipment Repair and Maintenance         277         3,138,189         45,863,454           Grantmaking and Giving Services         17         13         188           Other Personal Services         274         2,727,946         39,023,727           Personal and Household Goods Repair and Maintenance         809         8,972,478         139,192,042           Personal Care Services         706         1,197,172         17,143,394           Religious Organizations         51         0         0           Social Advocacy Organizations         20         10,140         264,579	·			
Automotive Repair and Maintenance  Business, Professional, Labor, Political, and Similar Organizations  Civic and Social Organizations  Civic and Social Organizations  Civic and Social Organizations  Commercial and Industrial Machinery and Equipment (except Automotive and Electronic) Repair and Main  Total Other Services  10 129,878,519  1,861,599,055  1,861,599,055  1,991,386  1,991,3865  1,991,3865  1,991,3865  1,991,3865  1,991,3865  1,991,3865  1,991,3865  1,991,3865  1,991,3865  1,991,3865  1,991,3865  1,991,3865  1,991,3865  1,991,3865  1,991,3865  1,991,386  1,	Total Accommodation and Food Services	11,548	\$510,798,938	\$7,298,785,245
Business, Professional, Labor, Political, and Similar Organizations85335,6304,913,865Civic and Social Organizations7100Commercial and Industrial Machinery and Equipment (except Automotive and Electronic) Repair and Main3767,716,604122,215,896Death Care Services56220,2823,146,887Drycleaning and Laundry Services2995,581,76579,893,993Electronic and Precision Equipment Repair and Maintenance2773,138,18945,863,454Grantmaking and Giving Services1713188Other Personal Services2742,727,94639,023,727Personal and Household Goods Repair and Maintenance8098,972,478139,192,042Personal Care Services7061,197,17217,143,394Religious Organizations5100Social Advocacy Organizations2010,140264,579Total Other Services (except Public Administration)6,634\$159,778,739\$2,313,257,080	Other Services			
Business, Professional, Labor, Political, and Similar Organizations85335,6304,913,865Civic and Social Organizations7100Commercial and Industrial Machinery and Equipment (except Automotive and Electronic) Repair and Main3767,716,604122,215,896Death Care Services56220,2823,146,887Drycleaning and Laundry Services2995,581,76579,893,993Electronic and Precision Equipment Repair and Maintenance2773,138,18945,863,454Grantmaking and Giving Services1713188Other Personal Services2742,727,94639,023,727Personal and Household Goods Repair and Maintenance8098,972,478139,192,042Personal Care Services7061,197,17217,143,394Religious Organizations5100Social Advocacy Organizations2010,140264,579Total Other Services (except Public Administration)6,634\$159,778,739\$2,313,257,080	Automotive Repair and Maintenance	3,593	129,878,519	1,861,599,055
Civic and Social Organizations Commercial and Industrial Machinery and Equipment (except Automotive and Electronic) Repair and Main 376 7,716,604 122,215,896 Death Care Services 56 220,282 3,146,887 Drycleaning and Laundry Services 299 5,581,765 79,893,993 Electronic and Precision Equipment Repair and Maintenance 277 3,138,189 45,863,454 Grantmaking and Giving Services 17 13 188 Other Personal Services 274 2,727,946 39,023,727 Personal and Household Goods Repair and Maintenance 809 8,972,478 139,192,042 Personal Care Services 706 1,197,172 17,143,394 Religious Organizations 51 0 0 5ocial Advocacy Organizations 51 0 0 50 Total Other Services (except Public Administration) 6,634 \$159,778,739 \$2,313,257,080	Business, Professional, Labor, Political, and Similar Organizations	85	335,630	4,913,865
Commercial and Industrial Machinery and Equipment (except Automotive and Electronic) Repair and Main         376         7,716,604         122,215,896           Death Care Services         56         220,282         3,146,887           Drycleaning and Laundry Services         299         5,581,765         79,893,993           Electronic and Precision Equipment Repair and Maintenance         277         3,138,189         45,863,454           Grantmaking and Giving Services         17         13         188           Other Personal Services         274         2,727,946         39,023,727           Personal and Household Goods Repair and Maintenance         809         8,972,478         139,192,042           Personal Care Services         706         1,197,172         17,143,394           Religious Organizations         51         0         0           Social Advocacy Organizations         20         10,140         264,579           Total Other Services (except Public Administration)         6,634         \$159,778,739         \$2,313,257,080	Civic and Social Organizations	71	0	
Death Care Services       56       220,282       3,146,887         Drycleaning and Laundry Services       299       5,581,765       79,893,993         Electronic and Precision Equipment Repair and Maintenance       277       3,138,189       45,863,454         Grantmaking and Giving Services       17       13       188         Other Personal Services       274       2,727,946       39,023,727         Personal and Household Goods Repair and Maintenance       809       8,972,478       139,192,042         Personal Care Services       706       1,197,172       17,143,394         Religious Organizations       51       0       0         Social Advocacy Organizations       20       10,140       264,579         Total Other Services (except Public Administration)       6,634       \$159,778,739       \$2,313,257,080	-	376	7,716,604	122,215,896
Drycleaning and Laundry Services         299         5,581,765         79,893,993           Electronic and Precision Equipment Repair and Maintenance         277         3,138,189         45,863,454           Grantmaking and Giving Services         17         13         188           Other Personal Services         274         2,727,946         39,023,727           Personal and Household Goods Repair and Maintenance         809         8,972,478         139,192,042           Personal Care Services         706         1,197,172         17,143,394           Religious Organizations         51         0         0           Social Advocacy Organizations         20         10,140         264,579           Total Other Services (except Public Administration)         6,634         \$159,778,739         \$2,313,257,080				
Electronic and Precision Equipment Repair and Maintenance       277       3,138,189       45,863,454         Grantmaking and Giving Services       17       13       188         Other Personal Services       274       2,727,946       39,023,727         Personal and Household Goods Repair and Maintenance       809       8,972,478       139,192,042         Personal Care Services       706       1,197,172       17,143,394         Religious Organizations       51       0       0         Social Advocacy Organizations       20       10,140       264,579         Total Other Services (except Public Administration)       6,634       \$159,778,739       \$2,313,257,080				
Grantmaking and Giving Services         17         13         188           Other Personal Services         274         2,727,946         39,023,727           Personal and Household Goods Repair and Maintenance         809         8,972,478         139,192,042           Personal Care Services         706         1,197,172         17,143,394           Religious Organizations         51         0         0           Social Advocacy Organizations         20         10,140         264,579           Total Other Services (except Public Administration)         6,634         \$159,778,739         \$2,313,257,080				
Other Personal Services         274         2,727,946         39,023,727           Personal and Household Goods Repair and Maintenance         809         8,972,478         139,192,042           Personal Care Services         706         1,197,172         17,143,394           Religious Organizations         51         0         0           Social Advocacy Organizations         20         10,140         264,579           Total Other Services (except Public Administration)         6,634         \$159,778,739         \$2,313,257,080				
Personal and Household Goods Repair and Maintenance         809         8,972,478         139,192,042           Personal Care Services         706         1,197,172         17,143,394           Religious Organizations         51         0         0           Social Advocacy Organizations         20         10,140         264,579           Total Other Services (except Public Administration)         6,634         \$159,778,739         \$2,313,257,080				
Personal Care Services         706         1,197,172         17,143,394           Religious Organizations         51         0         0           Social Advocacy Organizations         20         10,140         264,579           Total Other Services (except Public Administration)         6,634         \$159,778,739         \$2,313,257,080				
Religious Organizations5100Social Advocacy Organizations2010,140264,579Total Other Services (except Public Administration)6,634\$159,778,739\$2,313,257,080				
Social Advocacy Organizations 20 10,140 264,579  Total Other Services (except Public Administration) 6,634 \$159,778,739 \$2,313,257,080				
	Total Other Services (except Dublic Administration)	4 (24	¢450 779 730	¢2 242 257 000

# Sales and Tax by Industry Group Fiscal Year Ending June 30, 2023

	Number of	Gross Tax	Gross Sales
Industry Type	Taxpayers	Collections	Reported
Public Administration	. ,		
Administration of Conservation Programs	31	0	0
Administration of Economic Programs	54	1,306,308	18,933,959
Executive, Legislative, and Other General Government Support	30	255,052	3,643,595
Fire Protection	31	0	0
Municipal protective services	7	464,807	6,640,104
Other local, municipal and regional public administration	55	2,797,175	40,824,885
		_,,	10,021,000
Total Public Administration	208	\$4,823,342	\$70,042,542
Finance and Insurance			
Activities Related to Credit Intermediation	26	1,493,117	21,495,090
Agencies, Brokerages, and Other Insurance Related Activities	14	113,652	1,623,600
Depository Credit Intermediation	28	1,086,302	16,077,548
Insurance Carriers	13	45,126	644,653
Monetary Authorities-Central Bank	27	534,834	7,640,482
Nondepository Credit Intermediation	258	5,111,725	75,882,658
Other Financial Investment Activities	14	197,335	2,976,700
Other Investment Pools and Funds	12	1,170,809	16,755,750
Total Finance and Insurance	392	\$9,752,900	\$143,096,480
Transportation and Warehousing			
Couriers and Express Delivery Services	7	6,403	91,471
Freight Transportation Arrangement	7	2,297	32,813
General Freight Trucking	69	744,546	10,642,905
Local Messengers and Local Delivery	11	145,104	2,072,919
Nonscheduled Air Transportation	13	15,004	214,341
Other Pipeline Transportation	4	37,683	538,322
Other Support Activities for Transportation	21	594,812	15,347,966
Other Transit and Ground Passenger Transportation	7	456,140	7,878,159
Pipeline Transportation of Natural Gas	7	8,910	127,282
Rail Transportation	8	79,592	1,139,188
Scenic and Sightseeing Transportation, Land	5	9,962	142,312
Scheduled Air Transportation	8	18,052	576,400
Specialized Freight Trucking	75	552,847	7,897,815
Support Activities for Air Transportation	55	295,702	4,259,533
Support Activities for Rail Transportation	15	55,972	965,131
Support Activities for Road Transportation	164	1,418,838	20,271,669
Support Activities for Water Transportation	7	277,307	3,961,523
Taxi and Limousine Service	6	4,130	59,004
Warehousing and Storage	102	1,526,797	21,933,410
Total Transportation and Warehousing	591	\$6,250,098	\$98,152,163
	Number of	Gross Tax	Gross Sales
	Taxpayers	Collections	Reported
			•
TOTAL	95,630	\$4,104,627,023	\$64,772,144,928
Total of industry groups having less than four taxpayers*	74	\$557,076	\$8,239,181
GRAND TOTAL	95,704	\$4,105,184,099	\$64,780,384,109

<sup>\*</sup>Industry groups with less than four taxpayers are not published in order to protect confidentiality of taxpayer information.

Fiscal Year 2023		Agriculture,	Mining,							
	Total for	Forestry, Fishing,	Quarrying,	Utilities	Construction	Manufacturing	Wholesale	Retail Trade	Transportation &	Information
	City	and Hunting	Oil & Gas Extraction				Trade		Warehousing	
Abbeville	,									
Number of Taxpayers	15							9		
Gross Tax	342,806							277,849		
Gross Sales	4,892,282							3,964,322		
Aberdeen	1,002,202							0,001,022		
Number of Taxpayers	191				15	7	10	100		
Gross Tax	4,533,290				284,825		63,152			
Gross Sales	66,027,431				4,068,935		920,139			
Ackerman	00,027,431				4,000,933	1,552,740	920,139	40,764,767		
	90							40		
Number of Taxpayers	4 000 574				6			40		
Gross Tax	1,622,574				32,010			1,036,279		
Gross Sales	23,671,744				457,290			15,276,446		
Alcorn State University										
Number of Taxpayers										
Gross Tax										
Gross Sales										
Algoma										
Number of Taxpayers	6									
Gross Tax	329,415									
Gross Sales	4,705,926									
Alligator										
Number of Taxpayers	4									
Gross Tax	10,412									
Gross Sales	148,746									
Amory										
Number of Taxpayers	306				17	24	19	133		
Gross Tax	14,445,035				344,916		170,292			276,31
Gross Sales	213,869,944				4,927,365		2,484,053	160,839,027		3,947,33
Anguilla	210,000,044				4,027,000	0,000,001	2,404,000	100,000,027		0,041,00
Number of Taxpayers	12							5		
Gross Tax	83,305							36,954		
Gross Sales	1,190,074							527,920		
Arcola										
Number of Taxpayers	16						4			
Gross Tax	67,537						197			
Gross Sales	966,684						2,813			
Artesia										
Number of Taxpayers	7									
Gross Tax	153,257									
Gross Sales	2,189,393									
Ashland										
Number of Taxpayers	33							21		
Gross Tax	897,793							715,590		
Gross Sales	12,825,609							10,222,721		
Baldwyn										
Number of Taxpayers	123				4	9		69		
Gross Tax	2,945,557				1,705	34,352		1,908,362		
Gross Sales	43,346,901				24,357	719,147		28,292,247		
Bassfield										
Number of Taxpayers	37				5			19		
Gross Tax	899,635				42,801			666,627		
Gross Sales	13,031,698				611,441			9,538,667		
Batesville	, ,							.,,		
Number of Taxpayers	451				31	17	28	215	6	
Gross Tax	30,439,934				404,282		2,955,626	20,166,783	30,782	848,29
Gross Sales	455,155,670				5,775,461	3,631,349	43,519,050	307,100,548	439,740	12,118,5
Bay Springs					_					
Number of Taxpayers	113				8			56		
Gross Tax	4,700,874				232,624			3,217,270		
Gross Sales	69,740,358				3,323,204			47,339,470		

	Real Estate,	Professional,	Management of	Administrative Support,		Health Care &	Arts,				Fiscal Year 2023
Finance &	Rental &	Scientific, &	Companies &		Educational	Social		, Accommodations	Other	Public	
Insurance	Leasing	Technical Services	Enterprises	& Remediation Services	Services	Assistance	& Recreation	& Food Services	Services	Administration	1
											Abbevi
											Number of Taxpayers
											Gross Tax
											Gross Sales
											Aberdee
								29	1	3	Number of Taxpayers
								549,053	109,88	38	Gross Tax
								7,843,608	1,570,72	27	Gross Sales
											Ackerma
								11		9	Number of Taxpayers
								204,224	89,59		Gross Tax
								2,917,486	1,299,57		Gross Sales
								2,017,400	1,200,07		Alcorn State Univers
											Number of Taxpayers
											Gross Tax
											Gross Sales
											Algor
											Number of Taxpayers
											Gross Tax
											Gross Sales
											Alligat
											Number of Taxpayers
											Gross Tax
											Gross Sales
											Amo
	7	7 5		4			В	7 57	1	9	Number of Taxpayers
	61,591			11,828					326,83		Gross Tax
	879,869			168,973			0 371,70		4,669,03		Gross Sales
	079,008	172,504		100,970		,	571,70	20,102,003	4,003,00		Angui
											Number of Taxpayers
											Gross Tax
											Gross Sales
											Arco
											Number of Taxpayers
											Gross Tax
											Gross Sales
											Artes
								4			Number of Taxpayers
								883			Gross Tax
								12,619			Gross Sales
											Ashlar
											Number of Taxpayers
											Gross Tax
											Gross Sales
											Baldw
								20		10	
								16		0	Number of Taxpayers
								626,099	113,70		Gross Tax
								8,944,275	1,624,78	88	Gross Sales
											Bassfie
								4			Number of Taxpayers
								72,267			Gross Tax
								1,032,390			Gross Sales
											Batesv
	12	2 5		9			1	1 69	3	37	Number of Taxpayers
	259,294			55,708			30,75		787,50	06	Gross Tax
	3,704,205			795,832			439,28		11,250,08		Gross Sales
	3,704,200	, 521,999		1 53,032			435,20	0 04,000,093	11,200,00	"	
										10	Bay Spring
								15		2	Number of Taxpayers
								450,651	233,78		Gross Tax
								6,437,870	3,353,15		Gross Sales

Fiscal Year 2023		Agriculture,	Mining,							
	Total for	Forestry, Fishing,	Quarrying,	Utilities	Construction	Manufacturing	Wholesale	Retail Trade	Transportation &	Information
	City	and Hunting	Oil & Gas Extraction				Trade		Warehousing	
Bay St. Louis										
Number of Taxpayers	407				24	16	16	147		
Gross Tax	12,558,506				546,552		22,994			
Gross Sales	180,136,212				7,807,887		328,485			
Beaumont	100, 100,212				7,007,007	2,120,022	020,400	72,101,202		
Number of Taxpayers	25							15		
Gross Tax	589,612							472,220		
Gross Sales	8,447,730							6,751,701		
Beauregard										
Number of Taxpayers										
Gross Tax										
Gross Sales										
Belmont										
Number of Taxpayers	75						10	41		
Gross Tax	2,360,151						61,189	1,554,128		
Gross Sales	33,924,273						888,294	22,379,500		
Belzoni										
Number of Taxpayers	99				6	3 4	6	49		
Gross Tax	2,317,201				82,085		113,230			
Gross Sales	35,947,177				1,172,641		4,185,058			
Benoit	,,.71				.,2,041	.57,101	.,.50,000			
Number of Taxpayers	12							4		
Gross Tax	72,931							41,256		
Gross Sales	1,340,898							888,390		
	1,340,090							000,390		
Bentonia						_				
Number of Taxpayers	26					5		12		
Gross Tax	808,799					32,236		402,580		
Gross Sales	11,558,473					460,517		5,755,332		
Beulah										
Number of Taxpayers										
Gross Tax										
Gross Sales										
Big Creek										
Number of Taxpayers										
Gross Tax										
Gross Sales										
Biloxi										
Number of Taxpayers	1,435	6		5	90	51	78	595	15	
Gross Tax	80,952,981	128		2,898,025			2,259,371	32,237,909		2,689,3
Gross Sales	1,170,818,835	1,822		41,400,361	21,480,071		34,124,110			38,419,5
	1,170,010,033	1,022		41,400,301	21,460,071	10,130,479	34,124,110	407,100,373	1,732,402	30,419,3
Blue Mountain	24							40		
Number of Taxpayers	31				4			12		
Gross Tax	963,411				19,337			859,615		
Gross Sales	13,980,149				276,240	)		12,497,339		
Blue Springs										
Number of Taxpayers	19							8		
Gross Tax	305,437							249,067		
Gross Sales	4,327,603							3,522,332		
Bolton										
Number of Taxpayers	32						6	12		
Gross Tax	1,043,613						179,855	506,688		
Gross Sales	17,195,803						4,851,519			
Booneville										
Number of Taxpayers	344				16	3 13	10	192		
Gross Tax	12,914,693				421,373		49,418			
Gross Sales	185,695,880				6,027,673					
	100,090,880				0,027,673	3 2,119,485	827,675	129,354,572		
Boyle										
Number of Taxpayers	46				4		8			
Gross Tax	1,472,440				115,362		562,374			
Gross Sales	42,303,535				1,648,035	5	26,930,783	6,689,534		

	Real Estate,	Professional,	Management of	Administrative Support,		Health Care &	Arts,				Fiscal Year 2023
Finance &	Rental &	Scientific, &	Companies &	Waste Management,	Educational	Social	Entertainment	Accommodations	Other	Public	
Insurance	Leasing	Technical Services	Enterprises	& Remediation Services	Services	Assistance	& Recreation	& Food Services	Services	Administration	1
											Bay St. Lou
	21	9		9			1	7 101	3	4	Number of Taxpayers
	99,383	28,882		300,862			40,24	4,590,502	440,51	0	Gross Tax
	1,419,763	412,593		4,298,033			574,97	65,576,891	6,293,00	7	Gross Sales
											Beaumo
										4	Number of Taxpayers
									23,79	2	Gross Tax
									339,88		Gross Sales
									,		Beaurega
											Number of Taxpayers
											Gross Tax
											Gross Sales
											Belmo
								14		4	Number of Taxpayers
								503,473	74,12		Gross Tax
								7,192,467	1,058,93	0	Gross Sales
											Belze
								21		4	Number of Taxpayers
								283,621	12,65	5	Gross Tax
								4,051,729	205,34	5	Gross Sales
											Ben
								6			Number of Taxpayers
								10,015			Gross Tax
								143,074			Gross Sales
											Bento
											Number of Taxpayers
											Gross Tax
											Gross Sales
											Beul
											Number of Taxpayers
											Gross Tax
											Gross Sales
											Big Cre
											Number of Taxpayers
											Gross Tax
											Gross Sales
											Bile
	58			19		14			9		Number of Taxpayers
	1,472,229	84,078		984,833		C	936,90	31,688,079	2,594,39	7	Gross Tax
	21,031,849	1,201,117		19,628,921		С	13,384,36	452,686,392	37,065,64	0	Gross Sales
											Blue Mounta
								5			Number of Taxpayers
								9,711			Gross Tax
								138,729			Gross Sales
											Blue Sprin
											Number of Taxpayers
											Gross Tax
											Gross Sales
											Bolt
								5			Number of Taxpayers
								35,014			Gross Tax
								500,198			Gross Sales
		_									Boonev
	7							5 62	2		Number of Taxpayers
	20,192	2					8,59	1,954,055	601,64	1	Gross Tax
	296,058	3					122,71	27,915,067	8,771,97	8	Gross Sales
											Boy
								6		5	Number of Taxpayers
								140,223	120,72	1	Gross Tax

Fiscal Year 2023		Agriculture,	Mining,				Wholesale			
	Total for	Forestry, Fishing,	Quarrying,	Utilities	Construction	Manufacturing	Trade	Retail Trade	Transportation &	Information
Dunandan	City	and Hunting	Oil & Gas Extraction						Warehousing	
Brandon  Number of Taxpayers	0.47	7				45	05	338		
	847 51 061 806				3 303 453		4 544 044			2 210 05
Gross Tax	51,961,896	86,993			2,303,153		1,541,041	34,478,638		2,318,95
Gross Sales	845,742,908	1,242,762			32,909,159	4,304,529	32,742,219	585,182,144		33,127,94
Braxton										
Number of Taxpayers	9									
Gross Tax	61,760									
Gross Sales	882,289									
Brookhaven										
Number of Taxpayers	579		5		29	33	25	276		
Gross Tax	39,179,017		17,114		797,624	362,448	1,066,419	26,902,421		
Gross Sales	606,355,916		244,491		11,404,699	5,908,051	23,884,187	421,158,399		
Brooksville										
Number of Taxpayers	37					5		20		
Gross Tax	612,589					31,527		415,963		
Gross Sales	8,811,663					450,390		5,997,240		
Bruce	,,,,,,,,,,,,,,,,,,,,,,,,,,,,,,,,,,,,,,,							.,,		
Number of Taxpayers	86					4	6	47		
Gross Tax	3,098,722					7,170	152,268	2,584,564		
Gross Tax Gross Sales										
	49,024,623					102,425	6,544,735	37,283,877		
Bude										
Number of Taxpayers	27							13		
Gross Tax	908,096							742,561		
Gross Sales	12,972,805							10,608,017		
Burnsville										
Number of Taxpayers	50					7	4	26		
Gross Tax	1,411,627					1,019	10,237	858,492		
Gross Sales	20,166,104					14,560	146,250	12,264,167		
Byhalia										
Number of Taxpayers	222				21	23	11	95		
Gross Tax	6,910,202				715,445	404,396	180,406	3,867,600		
Gross Sales	99,488,962				10,220,641		2,577,225	55,851,305		
Byram						-,-	, , ,	, ,		
Number of Taxpayers	314				17	21	32	138		
Gross Tax										
	19,815,645				825,298		580,444	11,992,638		
Gross Sales	292,647,546				11,819,359	3,306,658	9,179,527	179,565,552		
Caledonia										
Number of Taxpayers	39							17		
Gross Tax	1,258,862							710,390		
Gross Sales	17,983,743							10,148,435		
Calhoun City										
Number of Taxpayers	79				4			51		
Gross Tax	1,559,574				5,484			1,233,190		
Gross Sales	25,058,538				78,342			20,395,902		
Canton										
Number of Taxpayers	496				21	20	60	239	5	
Gross Tax	20,946,446				150,835	132,249	1,482,772	13,882,670	35,858	
Gross Sales	316,972,692				2,154,790		31,777,473		512,252	
Carrollton	,				_,,,,,,,,,,,,,,,,,,,,,,,,,,,,,,,,,,,,,,	.,,	.,,,0	, .00,000	3.2,232	
Number of Taxpayers	23							11		
_										
Gross Tax	343,533							297,136		
Gross Sales	4,907,614							4,244,801		
Carthage										
Number of Taxpayers	202				4	6	10			
Gross Tax	11,716,263				43,277	195,270	459,253	8,622,925		
Gross Sales	182,765,040				618,249	2,789,567	10,525,571	134,609,686		
Cary										
Number of Taxpayers	5									
Gross Tax	51,116									
l .					1					

	Real Estate,	Professional,	Management of	Administrative Support,		Health Care &		Arts,				Fiscal Year 2023
Finance &	Rental &	Scientific, &	Companies &	Waste Management,	Educational	Social	Ente	rtainment,	Accommodations	Other	Public	
Insurance	Leasing	Technical Services	Enterprises	& Remediation Services	Services	Assistance	& R	ecreation	& Food Services	Services	Administration	1
												Brande
	8			35			9	20		6		Number of Taxpayers
	7,951			309,872			0	497,311		3,438,79		Gross Tax
	113,591	1,876,878		4,453,337			0	7,104,446	83,302,188	49,152,45	4	Gross Sales
												Braxto
												Number of Taxpayers
												Gross Tax
												Gross Sales
	45			10	4			11	00	-	8	Brookhave
	13			10				11				Number of Taxpayers Gross Tax
	234,907 3,430,457			162,092 2,315,603				43,562 622,317		2,718,92 39,194,85		Gross Sales
	3,430,437	410,313		2,313,003	70,744			022,317	70,900,933	39,194,00	5	Brooksvi
									6			Number of Taxpayers
									98,079			Gross Tax
									1,401,135			Gross Sales
									1,401,100			Bru
									13		8	Number of Taxpayers
									169,454	20,66		Gross Tax
									2,420,777	321,40		Gross Sales
									2,420,777	021,40		Bu
												Number of Taxpayers
												Gross Tax
												Gross Sales
												Burnsvi
									5		4	Number of Taxpayers
									102,887	46,08		Gross Tax
									1,469,808	658,39	3	Gross Sales
												Byha
									39	1	9	Number of Taxpayers
									634,309	643,54	6	Gross Tax
									9,061,555	9,193,50	8	Gross Sales
												Byra
	6	5						6	53	2	7	Number of Taxpayers
	139,754	ı.						23,030	3,570,269	934,71	5	Gross Tax
	2,359,481							329,006	51,045,830	13,353,06	5	Gross Sales
												Caledor
		4							5		5	Number of Taxpayers
		21,238							149,716	17,63	4	Gross Tax
		303,397							2,138,794	251,91	1	Gross Sales
												Calhoun C
									13		5	Number of Taxpayers
									146,325	10,84		Gross Tax
									2,090,352	154,90	0	Gross Sales
												Cant
	9			6			6	6			6	Number of Taxpayers
	94,706			13,524			0	23,872		426,14		Gross Tax
	1,352,939	1,313,670		193,196			0	341,032	41,997,831	6,087,76	7	Gross Sales
												Carrollt
												Number of Taxpayers
												Gross Tax
												Gross Sales
												Cartha
									38	1		Number of Taxpayers
									1,473,347	300,78		Gross Tax
									21,047,821	4,296,87	3	Gross Sales
												Ca
												Number of Taxpayers
												Gross Tax
												Gross Sales

Fiscal Year 2023		Agriculture,	Mining,							
	Total for	Forestry, Fishing,	Quarrying,	Utilities	Construction	Manufacturing	Wholesale Trade	Retail Trade	Transportation &	Information
	City	and Hunting	Oil & Gas Extraction				Trade		Warehousing	
Centreville										
Number of Taxpayers	39							20		
Gross Tax	1,121,322							904,967		
Gross Sales	16,589,330							13,129,241		
Charleston										
Number of Taxpayers	101				5	5 4	6	51		
Gross Tax	1,985,593				12,217	14,476	189,502	1,288,186		
Gross Sales	28,810,049				174,532	206,794	2,971,255	18,571,109		
Chunky										
Number of Taxpayers	9									
Gross Tax	34,275									
Gross Sales	489,645									
Clarksdale	,									
Number of Taxpayers	494				9	25	30	227		7
Gross Tax	16,517,007				23,786		1,126,167			898,222
Gross Sales	273,477,663				339,795		40,642,420			12,831,748
Cleveland	273,477,003				339,790	3,704,300	40,042,420	140,403,290		12,001,740
	E1E				25		20	252		
Number of Taxpayers	515				1.014.023		38			
Gross Tax	26,318,616				1,014,923		426,076			
Gross Sales	407,116,648				14,752,018	14,238,095	15,515,921	257,651,084		
Clinton	242						0.7			
Number of Taxpayers	618				48		67	261		
Gross Tax	31,218,192				676,747		589,467	19,065,595		1,751,721
Gross Sales	446,258,105				9,678,973	8,889,719	8,420,952	272,636,182		25,024,589
Coahoma										
Number of Taxpayers	8							4		
Gross Tax	19,003							8,377		
Gross Sales	277,357							125,558		
Coahoma Community College										
Number of Taxpayers										
Gross Tax										
Gross Sales										
Coffeeville										
Number of Taxpayers	31							20		
Gross Tax	565,138							458,173		
Gross Sales	8,073,402							6,545,336		
Coldwater										
Number of Taxpayers	97				5	6	5	37		
Gross Tax	2,242,035				28,681	330,659	33,116	1,265,097		
Gross Sales	33,970,161				409,725	4,723,702	917,629	19,566,466		
Collins										
Number of Taxpayers	175				4	10	9	96		
Gross Tax	10,519,190				57,563	72,387	268,636	7,445,274		
Gross Sales	168,882,355				932,122	1,034,106	6,071,726	122,557,248		
Columbia										
Number of Taxpayers	379		6		20	23	26	174		
Gross Tax	21,935,627		111,016		327,201	870,918	2,016,539	13,571,017		
Gross Sales	324,171,074		1,585,941		4,710,546	13,961,013	36,618,221	195,256,838		
Columbus										
Number of Taxpayers	1,088				63	37	69	523	9	8
Gross Tax	64,162,321				1,366,769	538,219	2,945,771	42,147,899	12,998	1,887,301
Gross Sales	960,874,194				19,540,916	8,431,983	47,821,963	639,706,331	185,683	26,961,442
Como										
Number of Taxpayers	78				4	7	5	30		
Gross Tax	2,885,279				54,541		475,766	546,974		
Gross Sales	49,340,731				779,153		14,850,546			
Corinth	, -,					,				
Number of Taxpayers	665				29	39	46	338		
Gross Tax	43,118,453				572,267		2,167,866			
Gross Sales	642,416,982				8,249,265		39,343,064	444,690,390		
GIUSS GAIRS	042,410,982					Aississippi Dona				

	eal Estate,	Professional, Scientific, &	Management of Companies &	Administrative Support, Waste Management,	Educational	Health Care &	Arts,	Accommodations	Other	Public	Fiscal Year 2023
	Leasing	Technical Services	Enterprises	& Remediation Services		Assistance		& Food Services	Services	Administration	•
iliaurance i	Leasing	Technical Services	Litterprises	& Remediation Services	Jei vices	Assistance	a Necreation	a i oou services	Oel vices	Administration	Centre
								5			Number of Taxpayers
											Gross Tax
								13,005			
								185,783			Gross Sales
											Charle
								18	11		Number of Taxpayers
								183,625	72,489		Gross Tax
								2,623,217	1,035,559	1	Gross Sales
											Ch
											Number of Taxpayers
											Gross Tax
											Gross Sales
											Clarks
	10	10		8			9	101	47		Number of Taxpayers
	222,521	8,084		183,160			25,187	2,465,688	658,924		Gross Tax
	3,179,201	115,486		2,616,564			359,820	35,224,108	9,436,462		Gross Sales
											Cleve
	8	7		8		7	18	89	27		Number of Taxpayers
	204,605	42,385		193,081		11,898			812,174		Gross Tax
	2,924,545	605,504		2,758,296		169,975		58,056,588	11,828,099		Gross Sales
		·									C
	9	22		16	6	7	' 11	96	32		Number of Taxpayers
	208,332			266,708					1,161,288		Gross Tax
	2,976,172			3,810,119					16,589,832		Gross Sales
	2,010,112	1,000,217		0,010,110	·	411,421	014,000	04,002,070	10,000,002		Coal
											Number of Taxpayer
											Gross Tax
											Gross Sales Coahoma Comm Co
											Number of Taxpayers
											Gross Tax
											Gross Sales
											Coffe
											Number of Taxpayers
											Gross Tax
											Gross Sales
											Cold
							4	44	22		Number of Taxpayers
							4	11	400,000		
							105		166,068		Gross Tax
							1,500	1,420,625	2,375,299		Gross Sales
											C
							5		8		Number of Taxpayer
							209,234	1,191,545	750,848		Gross Tax
							2,989,055	17,022,070	10,774,019	)	Gross Sales
											Colu
	7			6			9	62	31		Number of Taxpayer
	90,312			76,929			98,027	2,390,736	973,032	!	Gross Tax
	1,290,174			1,099,850			1,400,381	34,153,369	13,953,307		Gross Sales
											Colu
4	17	16		14		13	3 29	193	87		Number of Taxpayer
22,577	625,036	182,647		420,683		154			3,032,833		Gross Tax
322,524	9,060,959	2,609,239		6,009,761		2,206		136,742,519	43,372,123		Gross Sales
. ,	.,,	_,000,200		5,555,761		2,200	.,.00,200	,,. 10	,		Gross Gales
				7				21			Number of Taxpayer
				1,250,646				396,608			Gross Tax
				17,866,365				5,665,831			Gross Sales
											С
7	13			5		5			54		Number of Taxpayer
428	316,251	8,052		130,809		0	41,820	5,943,991	1,486,816		Gross Tax
6,118	4,568,038	115,028		1,868,693		0	597,435	84,914,159	21,290,357		Gross Sales

Fiscal Year 2023		Agriculture,	Mining,							
	Total for	Forestry, Fishing,	Quarrying,	Utilities	Construction	Manufacturing	Wholesale	Retail Trade	Transportation &	Information
	City	and Hunting	Oil & Gas Extraction			g	Trade	Tiolan Frau	Warehousing	
Courtland	Oity	and Hunting	Oli di Gas Extraction						warenousing	
Number of Taxpayers										
Gross Tax										
Gross Sales										
Crawford	10									
Number of Taxpayers	10							6		
Gross Tax	70,716							48,302		
Gross Sales	1,010,226							690,024		
Crenshaw										
Number of Taxpayers	25							15		
Gross Tax	311,273							229,288		
Gross Sales	4,630,562							3,459,346		
Crosby										
Number of Taxpayers	6							4		
Gross Tax	37,930							3,690		
Gross Sales	541,860							52,718		
Crowder										
Number of Taxpayers	10							5		
Gross Tax	116,187							74,405		
Gross Sales	1,660,962							1,064,068		
	1,000,902							1,004,008		
Cruger										
Number of Taxpayers										
Gross Tax										
Gross Sales										
Crystal Springs										
Number of Taxpayers	147				6	6	7	66		
Gross Tax	5,166,450				136,301	11,790	240,420	3,391,548		
Gross Sales	77,342,753				1,947,161	168,432	3,434,573	51,987,012		
Decatur										
Number of Taxpayers	57							35		
Gross Tax	1,233,976							925,381		
Gross Sales	18,372,256							13,961,042		
DeKalb										
Number of Taxpayers	52					5	5	28		
Gross Tax	1,180,790					8,865	64,152	912,729		
Gross Sales	19,190,409					126,646	2,126,540			
Derma										
Number of Taxpayers	16							8		
Gross Tax	597,454							551,722		
Gross Sales	8,802,385							7,883,698		
	0,002,385							7,083,098		
Diamondhead	450					•	_			
Number of Taxpayers	156				15		7			
Gross Tax	5,419,604				141,411		3,778			
Gross Sales	77,422,911				2,020,158	563,511	53,969	36,360,217	26,859	
D'Iberville										
Number of Taxpayers	509				26		20			
Gross Tax	62,312,544				280,460	798,035	615,674	44,809,482		1,670,82
Gross Sales	955,869,185				4,006,577	11,400,500	8,953,570	705,667,232		23,868,97
D'Lo										
Number of Taxpayers	10							6		
Gross Tax	95,129							38,214		
Gross Sales	1,358,983							545,913		
Doddsville										
Number of Taxpayers	5									
Gross Tax	31,887									
Gross Sales	456,206									
Drew										
Number of Taxpayers	30						4	16		
Gross Tax	439,035						98,517			
Gross Sales	6,400,180						1,407,391	3,252,894		

	Real Estate,	Professional,	Management of	Administrative Support,		Health Care &	Arts,				Fiscal Year 2023
Finance &	Rental &	Scientific, &	Companies &	Waste Management,	Educational	Social	Entertainment,	Accommodations	Other	Public	
Insurance	Leasing	Technical Services	Enterprises	& Remediation Services	Services	Assistance	& Recreation	& Food Services	Services	Administration	1
											Courtlan
											Number of Taxpayers
											Gross Tax
											Gross Sales
											Crawfor
											Number of Taxpayers
											Gross Tax
											Gross Sales
											Crensha
								5			Number of Taxpayers
								23,774			Gross Tax
								339,628			Gross Sales
											Crosb
											Number of Taxpayers
											Gross Tax
											Gross Sales
											Crowde
											Number of Taxpayers
											Gross Tax
											Gross Sales
											Cruge
											Number of Taxpayers
											Gross Tax
											Gross Sales
											Crystal Spring
				5				26		15	Number of Taxpayers
				6,943				756,788	103,32		Gross Tax
				99,181				10,811,262	1,476,03	38	Gross Sales
											Decatu
								9			Number of Taxpayers
								171,264			Gross Tax
								2,446,632			Gross Sales
											DeKal
								54 522			Number of Taxpayers
								51,533			Gross Tax
								736,186			Gross Sales Derma
											Number of Taxpayers
											Gross Tax
											Gross Sales
											Diamondhea
		5 5		5			8	3 31		7	Number of Taxpayers
	3,84			59,403			63,936		154,95		Gross Tax
	54,85			848,612			913,373		2,213,65		Gross Sales
	54,00	. 33,703		040,012			313,373	. 10,210,314	2,213,00	••	D'Ibervill
		5 9		5			15	5 111		52	Number of Taxpayers
	90,89			96,083			332,229		2,797,46		Gross Tax
	1,298,52			1,372,612			4,746,126		39,963,84		Gross Sales
	1,290,32	5 191,701		1,312,012			+,740,120	, 141,400,824	53,305,04		Gross Sales D'Li
											Number of Taxpayers
											Gross Tax
											Gross Tax Gross Sales
											Gross Sales  Doddsvill
											Number of Taxpayers
											Gross Tax
											Gross Sales
											Gross Sales Drev
								4			Number of Taxpayers
								9,522			Gross Tax
								136,032			Gross Tax Gross Sales
		nent of Revenue A	<u> </u>					130,032			39

Fiscal Year 2023		Agriculture,	Mining,							
1 ISSUIT FOUR EDES	Total for	Forestry, Fishing,	Quarrying,	Utilities	Construction	Manufacturing	Wholesale	Retail Trade	Transportation &	Information
	City	and Hunting	Oil & Gas Extraction	Otintios	Construction	manalactaring	Trade	Retuil Frauc	Warehousing	mormation
Duck Hill	,	unanung	On Group Extraorion						Trunchiouding	
Number of Taxpayers	15							8		
Gross Tax	235,195							181,408		
Gross Sales	3,368,430							2,600,046		
	3,300,430							2,000,040		
Dumas										
Number of Taxpayers	6									
Gross Tax	188,826									
Gross Sales	2,878,319									
Duncan										
Number of Taxpayers	12				4			6		
Gross Tax	35,301				8,124			12,122		
Gross Sales	504,301				116,051			173,170		
Durant										
Number of Taxpayers	66					6	7	39		
Gross Tax	2,318,165					71,081	51,055	1,335,504		
Gross Sales	34,859,909					1,015,441	755,355	20,047,802		
East Mississippi CC										
Number of Taxpayers										
Gross Tax										
Gross Sales										
Ecru										
Number of Taxpayers	69					4		39		
Gross Tax	1,350,203					126,959		782,190		
Gross Sales	19,407,451					1,813,701		11,242,954		
Eden	19,407,431					1,013,701		11,242,804		
Number of Taxpayers										
Gross Tax										
Gross Sales										
Edwards										
Number of Taxpayers	27							8		
Gross Tax	388,627							289,741		
Gross Sales	5,551,821							4,139,164		
Ellisville										
Number of Taxpayers	164		5	i	6	9	7	71		
Gross Tax	7,696,811		339,074		10,118	138,762	44,943	4,860,263		
Gross Sales	112,910,890		4,843,909		144,537	1,982,311	1,013,625	71,992,635		
Enterprise										
Number of Taxpayers	25				4			8		
Gross Tax	416,546				31,072			251,707		
Gross Sales	5,950,652				443,883			3,595,818		
Ethel										
Number of Taxpayers	10							6		
Gross Tax	165,432							142,983		
Gross Sales	2,363,311							2,042,615		
Eupora	,, '							,,,,,,,,,		
Number of Taxpayers	93				4	5	4	49		
Gross Tax	2,994,763				207,882		17,525			
Gross Sales	43,253,528				2,969,742		250,710			
	43,233,328				2,909,742	1,000,007	250,710	25,118,271		
Falcon										
Number of Taxpayers										
Gross Tax										
Gross Sales										
Falkner										
Number of Taxpayers	17							6		
Gross Tax	417,552							344,454		
Gross Sales	6,373,067							5,163,326		
Farmington										
Number of Taxpayers	23							9		
Gross Tax	364,194							205,334		
Gross Sales	5,224,792							2,954,417		

	Real Estate,	Professional,	Management of	Administrative Support,		Health Care &	Arts,				Fiscal Year 2023
Finance &	Rental &	Scientific, &	Companies &	Waste Management,	Educational	Social	Entertainment,	Accommodations	Other	Public	
Insurance	Leasing	Technical Services	Enterprises	& Remediation Services	Services	Assistance	& Recreation	& Food Services	Services	Administration	1
											Duck I
											Number of Taxpayers
											Gross Tax
											Gross Sales
											Dum
											Number of Taxpayers
											Gross Tax
											Gross Sales
											Dunc
											Number of Taxpayers
											Gross Tax
											Gross Sales
								_			Dura
								7		6	Number of Taxpayers
								41,023	660,54		Gross Tax
								586,045	9,436,27	9	Gross Sales
											East Mississippi
											Number of Taxpayers
											Gross Tax
											Gross Sales
											E
								15			Number of Taxpayers
								262,091			Gross Tax
								3,744,151			Gross Sales
											Ed
											Number of Taxpayers
											Gross Tax
											Gross Sales
											Edwar
								7		_	
								7		5	Number of Taxpayers
								7,800	22,09		Gross Tax
								111,429	315,61	3	Gross Sales
											Ellisv
					4			33	1	7	Number of Taxpayers
					0			1,260,031	474,00	7	Gross Tax
					0			18,000,445	6,796,10	3	Gross Sales
											Enterpr
								6			Number of Taxpayers
								84,381			Gross Tax
								1,205,446			Gross Sales
											Et
											Number of Taxpayers
											Gross Tax
											Gross Sales
											Eup
								14		8	Number of Taxpayers
											* *
								640,337	37,36		Gross Tax
								9,147,676	683,02	۷	Gross Sales
											Falo
											Number of Taxpayers
											Gross Tax
											Gross Sales
											Falk
		4									Number of Taxpayers
	7,90										Gross Tax
	112,97										Gross Sales
	112,97	•									
											Farming
											Number of Taxpayers
											Gross Tax
			1								Gross Sales

Fiscal Year 2023		Agriculture,	Mining,				Wholoosla			
	Total for	Forestry, Fishing,	Quarrying,	Utilities	Construction	Manufacturing	Wholesale Trade	Retail Trade	Transportation &	Information
	City	and Hunting	Oil & Gas Extraction						Warehousing	
Fayette										
Number of Taxpayers	62					5		39		
Gross Tax	1,021,264					146		802,576		
Gross Sales	14,895,426					2,089		11,771,304		
Flora										
Number of Taxpayers	107				8	5	4	47		
Gross Tax	2,701,289				59,991	21,530	15,126	1,758,500		
Gross Sales	38,862,241				857,009	307,576	216,080	25,392,336		
Florence										
Number of Taxpayers	178				14	8	17	70		
Gross Tax	5,862,560				175,684	239,893	159,631	2,730,622		
Gross Sales	86,878,569				2,509,778	3,427,045	2,369,920	42,046,615		
Flowood										
Number of Taxpayers	938				76	43	67	369	11	
Gross Tax	84,676,181				1,316,357		5,854,347			1,820,0
Gross Sales	1,259,499,228				19,017,965		99,102,023			26,000,7
Forest	,,,				,,		,,		_,_,_,	,,-
Number of Taxpayers	260				11	8	13	138	5	
Gross Tax	15,449,520				165,210		460,176			
Gross Sales	234,971,955				2,360,808	2,526,530	9,430,754	168,191,058	336,873	
French Camp										
Number of Taxpayers	9							4		
Gross Tax	251,362							222,434		
Gross Sales	3,590,888							3,177,624		
Friars Point										
Number of Taxpayers	10							7		
Gross Tax	126,587							40,488		
Gross Sales	1,808,392							578,404		
Fulton										
Number of Taxpayers	245				10	24	14	113		
Gross Tax	11,144,160				202,954	44,369	379,376	7,910,837		
Gross Sales	167,148,583				2,936,463		5,967,059			
Gattman										
Number of Taxpayers										
Gross Tax										
Gross Sales										
Gautier										
	207				4.0	00	45	405		
Number of Taxpayers	327				18		15			
Gross Tax	15,168,962				584,781		157,230			
Gross Sales	222,528,695				8,354,015	4,793,327	2,246,141	155,335,706		
Georgetown										
Number of Taxpayers	10							5		
Gross Tax	236,486							211,192		
Gross Sales	3,378,376							3,017,032		
Glen										
Number of Taxpayers	10							7		
Gross Tax	530,284							287,973		
Gross Sales	7,576,063							4,114,476		
Glendora										
Number of Taxpayers	5							4		
Gross Tax	18,250							9,562		
Gross Sales	260,718							136,606		
Gloster								,,,,,,,		
Number of Taxpayers	39							21		
Gross Tax								924,159		
	1,058,752									
Gross Sales	15,191,941							13,269,175		
Gluckstadt										
Number of Taxpayers	232				27		20			
Gross Tax	17,464,764				735,136		1,195,695			
Gross Sales	263,505,987				10,501,942	18,498,759	17,081,361	145,892,639		

	Real Estate,	Professional,	Management of Administrative Support,		Health Care &	Arts,				Fiscal Year 2023
Finance &	Rental &	Scientific, &	Companies & Waste Management,	Educational	Social	Entertainment,	Accommodations	Other	Public	
Insurance	Leasing	Technical Services	Enterprises & Remediation Services	Services	Assistance	& Recreation	& Food Services	Services	Administration	
										Faye
							12			Number of Taxpayers
							59,799			Gross Tax
							854,278			Gross Sales
										Flo
	6						19	6		Number of Taxpayers
	11,106						576,732	61,236		Gross Tax
	160,148						8,239,028	874,794		Gross Sales
										Floren
	5					4	22	29		Number of Taxpayers
	7,091					187,536	1,375,530	360,744		Gross Tax
	101,301					2,679,081	19,650,435	5,153,995		Gross Sales
										Flowo
4	27	37	27		20	9	161	66		Number of Taxpayers
5,269	1,700,154	549,881	916,411		85,752	82,437	15,603,149	2,483,928		Gross Tax
75,272	24,978,078				1,225,029	1,177,673	222,902,131	35,484,686		Gross Sales
					, , ,		,,			Fore
							47	23		Number of Taxpayers
							2,149,332	583,799		Gross Tax
							30,704,740	8,339,990		Gross Sales
							30,704,740	0,333,330	<u>'</u>	French Car
										Number of Taxpayers
										Gross Tax
										Gross Sales
										Friars Po
										Number of Taxpayers
										Gross Tax
										Gross Sales
										Fulto
						5		20		Number of Taxpayers
						54,285	1,679,902	316,343		Gross Tax
						775,500	23,998,601	4,519,461		Gross Sales
										Gattm
										Number of Taxpayers
										Gross Tax
										Gross Sales
										Gaut
	11	8	5			7	52	19		Number of Taxpayers
	19,120	9,357	155,319			101,434	1,886,126	280,810		Gross Tax
	273,149	133,669	2,218,842			1,449,052	26,944,651	4,011,569		Gross Sales
										Georgeto
										Number of Taxpayers
										Gross Tax
										Gross Sales
										GI
										Number of Taxpayers
										Gross Tax
										Gross Sales
										Glendo
										Number of Taxpayers
										Gross Tax
										Gross Sales
										Glos
							9			Number of Taxpayers
							10,349			Gross Tax
							147,841			Gross Sales
										Glucksta
	9						23	22		Number of Taxpayers
	213,176						1,339,277	2,385,945		Gross Tax
	3,128,806	1,507,397	3,102,117		I		19,132,526	34,107,166		Gross Sales

Fiscal Year 2023		Agriculture,	Mining,				Wholesale		_	
	Total for	Forestry, Fishing,	Quarrying,	Utilities	Construction	Manufacturing	Trade	Retail Trade	Transportation &	Information
	City	and Hunting	Oil & Gas Extraction						Warehousing	
Golden	0.4							4		
Number of Taxpayers	24							13		
Gross Tax	543,578							427,881		
Gross Sales	7,879,037							6,226,224	1	
Goodman										
Number of Taxpayers	23							17		
Gross Tax	203,141							153,108	3	
Gross Sales	2,902,010							2,187,257	7	
Greenville										
Number of Taxpayers	944	5			37	40	84	442	2 9	
Gross Tax	37,250,378	59,053			1,123,886	469,809	1,028,997	24,632,324	171,494	1,229,21
Gross Sales	547,617,789	845,709			16,055,507	7,380,840	16,812,465	363,514,246	2,449,915	17,560,13
Greenwood										
Number of Taxpayers	620				27	27	45	307	7 4	
Gross Tax	32,221,313				314,013	646,156	2,849,979	19,788,981	86,506	
Gross Sales	542,735,503				4,536,415	11,279,654	83,762,092	317,610,349	1,235,805	
Grenada										
Number of Taxpayers	570				28	34	35	278	3	
Gross Tax	32,994,989				497,150	306,512	1,549,398	22,454,945	5	794,27
Gross Sales	516,336,417				7,148,541	4,862,279	35,195,781	352,135,658	3	11,346,75
Gulfport										
Number of Taxpayers	2,437		4		194	115	171	1,049	9 19	1
Gross Tax	169,497,691		22,111		4,779,711		15,205,339	97,721,809		4,688,23
Gross Sales	2,512,571,494		315,877		68,291,249		223,127,026	1,476,872,181		66,974,74
Gunnison	_,_,_,_,		,				,,	.,,	. ,,,,,,,,,,,,,,,,,,,,,,,,,,,,,,,,,,,,,	,
Number of Taxpayers	10								ı	
Gross Tax	48,767							24,499		
Gross Sales	696,667							349,986		
Guntown	090,007							349,900	,	
	40					4		200		
Number of Taxpayers	40					4		20		
Gross Tax	1,263,779					390		965,254		
Gross Sales	18,116,230					5,576		13,851,592	2	
Hatley										
Number of Taxpayers	7							4		
Gross Tax	258,847							234,352	2	
Gross Sales	3,697,812							3,347,886	3	
Hattiesburg										
Number of Taxpayers	2,113	7			74	85	122	1,044	13	1
Gross Tax	157,112,297	15,896			1,381,744	2,711,893	10,384,151	98,239,468	3 40,871	4,896,24
Gross Sales	2,380,200,942	227,088			19,804,134	38,741,331	179,450,434	1,498,799,072	583,876	69,946,30
Hazlehurst										
Number of Taxpayers	184				5	6	10	92	2	
Gross Tax	8,889,583				192,871	33,150	323,727	6,462,002	2	266,45
Gross Sales	127,768,435				2,755,297	473,578	4,625,083	93,088,299	)	3,806,43
Heidelberg										
Number of Taxpayers	34						5	19	)	
Gross Tax	1,251,854						228,375	718,853	3	
Gross Sales	17,885,667						3,262,497	10,271,369		
Hernando										
Number of Taxpayers	566			5	63	3 41	50	234	ı	
Gross Tax	31,199,552			670,428			1,102,253	19,963,266		
Gross Sales	465,923,414			9,577,539			24,516,971	296,569,012		
Hickory				_,5,500		2,020,001	,0 10,011			
	30							4.4		
Number of Taxpayers	1 300 100							501.144		
Gross Tax	1,309,190							521,141		
Gross Sales	31,150,621							19,892,766	)	
Hickory Flat										
Number of Taxpayers	21							12		
Gross Tax	450,926							306,063		
Gross Sales	6,450,450							4,380,978	3	

	Real Estate,	Professional,	Management of Administrative Support,		Health Care &	Arts,				Fiscal Year 2023
Finance &	Rental &	Scientific, &	Companies & Waste Management,	Educational	Social	Entertainment,	Accommodations	Other	Public	
Insurance	Leasing	Technical Services	Enterprises & Remediation Services	Services	Assistance	& Recreation	& Food Services	Services	Administration	1
										Gold
										Number of Taxpayers
										Gross Tax
										Gross Sales
										Goodm
										Number of Taxpayers
										Gross Tax
										Gross Sales Greenv
	7	10	12			25	165	87	,	
					11					Number of Taxpayers Gross Tax
	208,115 2,973,074		307,159 4,387,986		111			1,426,527 21,440,709		Gross Sales
	2,973,074	091,013	4,367,960		1,561	1,237,739	73,003,147	21,440,708	,	Greenwo
	7	7	8		7	22	107	41	i	Number of Taxpayers
	695,823				19			1,672,788		Gross Tax
	12,312,445				277			23,897,783		Gross Sales
	12,012,440	040,020	000,004			272,000	00,100,000	20,007,700	,	Grena
	7	7	7		4	. 10	91	58	2	Number of Taxpayers
	748,122		243,143		0			1,482,373		Gross Tax
	10,687,457		3,473,468		0			21,213,987		Gross Sales
	10,001,101	01,100	5, 11 5, 105			000,010	00,700,002	21,210,001		Gulfp
5	80	46	37	4	24	. 52	409	203	3 4	Number of Taxpayers
28,378	3,170,682							7,628,737		Gross Tax
405,402	48,853,314							109,336,791		) Gross Sales
										Gunnis
							5			Number of Taxpayers
							1,696			Gross Tax
							24,232			Gross Sales
										Gunto
							7			Number of Taxpayers
							137,571			Gross Tax
							1,965,302			Gross Sales
										Hai
										Number of Taxpayers
										Gross Tax
										Gross Sales
										Hattiesb
14	42	39	39	15	23	62	390	122	2	Number of Taxpayers
41,370	2,430,863	616,349	1,221,600	0	16,280	384,366	24,761,155	6,372,957	7	Gross Tax
591,006	43,795,419	8,804,985	17,456,276	0	232,578	5,490,949	353,730,781	91,065,364	1	Gross Sales
										Hazlehu
							38	19	)	Number of Taxpayers
							1,171,280	198,326	3	Gross Tax
							16,732,571	2,833,222	2	Gross Sales
										Heidelb
							4			Number of Taxpayers
							92,433			Gross Tax
							1,320,465			Gross Sales
										Hernar
	9	15	8	1		14	70	47	7	Number of Taxpayers
	31,363		110,696			14,943		1,210,752		Gross Tax
	513,572	599,063	1,581,376			213,468	63,650,055	17,296,452	2	Gross Sales
										Hick
										Number of Taxpayers
										Gross Tax
										Gross Sales
										Hickory F
										Number of Taxpayers
										Gross Tax
										Gross Sales

Fiscal Year 2023		Agriculture,	Mining,							
	Total for	Forestry, Fishing,	Quarrying,	Utilities	Construction	Manufacturing	Wholesale	Retail Trade	Transportation &	Information
	City	and Hunting	Oil & Gas Extraction				Trade		Warehousing	
Hinds Community College	,									
Number of Taxpayers	5									
Gross Tax	61,518									
Gross Sales	878,826									
Hollandale										
Number of Taxpayers	60							21		
Gross Tax	1,201,429							673,285		
Gross Sales	18,427,586							9,867,949		
Holly Springs	10, 121,000							0,001,010		
Number of Taxpayers	260				13	16	10	141		
Gross Tax	9,269,410				44,497		10,551	7,236,356		
Gross Sales	133,363,654				635,665		150,726			
	133,303,034				033,003	1,541,615	130,720	104,300,407		
Horn Lake	505					00				
Number of Taxpayers	535				29		57			
Gross Tax	41,316,287				1,027,848		3,045,433			990,50
Gross Sales	591,997,526				14,683,543	11,815,067	44,451,734	351,558,247		14,150,00
Houlka										
Number of Taxpayers	28							16		
Gross Tax	597,061							501,269		
Gross Sales	9,098,625							7,730,179		
Houston										
Number of Taxpayers	214				9	8	15	111		
Gross Tax	7,495,772				52,096	45,984	140,527	5,480,416		
Gross Sales	117,150,524				744,229	1,142,230	3,053,033	83,901,426		
Indianola										
Number of Taxpayers	265				9	8	23	128		
Gross Tax	11,804,528				161,874	240,326	785,355	7,706,280		
Gross Sales	193,379,912				2,312,484	5,382,315	27,256,857	116,846,945		
Inverness										
Number of Taxpayers	26							12		
Gross Tax	360,346							163,411		
Gross Sales	5,583,425							2,507,344		
Isola										
Number of Taxpayers	10							4		
Gross Tax	97,655							52,311		
Gross Sales	1,406,174							758,389		
Itta Bena	1,100,171							7.00,000		
Number of Taxpayers	45							21		
Gross Tax	725,062							477,203		
Gross Sales	11,349,396							6,872,826		
	11,349,390							0,072,020		
luka	107				40	4.4	4.4	^-		
Number of Taxpayers	6 705 070				10		11 51 201	4 525 504		
Gross Tax	6,705,079				34,975		51,391	4,535,504		
Gross Sales	105,770,145				499,641	7,799,026	734,518	68,375,714		
Jackson							_			
Number of Taxpayers	4,867	7			252		851	1,996		2
Gross Tax	194,058,154	2,487	363,443				15,231,744			10,192,62
Gross Sales	2,975,853,431	35,524	5,192,041	178,786,191	57,868,952	40,362,047	242,339,450	1,673,522,709	489,279	145,608,91
Jonestown										
Number of Taxpayers	24							15		
Gross Tax	183,824							72,910		
Gross Sales	2,626,058							1,041,570		
Jumpertown										
Number of Taxpayers	7									
Gross Tax	146,906									
	0,000				I.					
Gross Sales	2,102,952									
Gross Sales Kilmichael										
								11		
Kilmichael	2,102,952							11 305,327		

	Real Estate,	Professional,	Management of	Administrative Support,		Health Care &	Arts,				Fiscal Year 2023
Finance &	Rental &	Scientific, &	Companies &	- ·	Educational	Social		Accommodations	Other	Public	
Insurance	Leasing	Technical Services	Enterprises	& Remediation Services	Services	Assistance	& Recreation	& Food Services	Services	Administration	
											Hinds Community Colleg
											Number of Taxpayers
											Gross Tax
											Gross Sales
											Hollanda
								18	10	1	Number of Taxpayers
								32,784	51,530	)	Gross Tax
								468,349	1,155,692	!	Gross Sales
											Holly Spring
						7	5	44	10	1	Number of Taxpayers
						2,541		1,122,543	16,071		Gross Tax
						36,294	10,043	16,036,325	229,583	3	Gross Sales
											Horn Lal
	g	9 10		12			7	87	49	)	Number of Taxpayers
	212,434	28,955		1,307,412			158,197	7,045,338	1,279,105	i	Gross Tax
	3,174,070	413,648		18,677,315			2,259,954	100,647,691	18,272,932	!	Gross Sales
											Houli
											Number of Taxpayers
											Gross Tax
											Gross Sales
											Housto
							6	34	14		Number of Taxpayers
							0	936,293	397,406	;	Gross Tax
							0	13,375,613	8,604,713	<b>;</b>	Gross Sales
											Indiano
		5						51	20	)	Number of Taxpayers
		35,502						1,546,228	140,393	}	Gross Tax
		507,176						22,088,965	2,005,615	i	Gross Sales
											Invernes
											Number of Taxpayers
											Gross Tax
											Gross Sales
											Iso
											Number of Taxpayers
											Gross Tax
											Gross Sales
											Itta Ber
								9			Number of Taxpayers
								70,352			Gross Tax
								1,005,027			Gross Sales
								,,,,,,			luk
	4	1					6	35	10	)	Number of Taxpayers
	110,294						144,606		53,774		Gross Tax
	4,500,595						2,068,986	14,957,542	777,344		Gross Sales
	.,200,000						_,100,000	,23,,0 .2	,0		Jacks
10	67	7 113		82	23	27	88	702	363	10	Number of Taxpayers
176,349	2,289,033			3,029,688					9,356,002		Gross Tax
2,519,270	33,913,260			43,281,258				375,817,393	134,227,255		Gross Sales
۷۱ک,۳۱۵,۷۱۵ د	JJ,≅ IJ,∠bl	, 10,123,183		43,201,258	U	321,110	z, <del>4</del> 14,034	373,017,383	134,421,400	14,024,733	Gross Sales  Jonesto
											Number of Taxpayers
											Gross Tax
											Gross Sales
											Jumperto
											Number of Taxpayers
											Gross Tax
											Gross Sales
											Kilmicha
											Number of Taxpayers
											Gross Tax
											Gross Sales

Fiscal Year 2023		Agriculture,	Mining,							
	Total for	Forestry, Fishing,	Quarrying,	Utilities	Construction	Manufacturing	Wholesale Trade	Retail Trade	Transportation &	Information
	City	and Hunting	Oil & Gas Extraction						Warehousing	
Kosciusko										
Number of Taxpayers	303				20	9	16	161		
Gross Tax	14,372,000				288,018	229,625	330,354	10,345,322		
Gross Sales	211,981,116				4,114,537		5,295,098	153,790,597		
Kossuth										
Number of Taxpayers	9							4		
Gross Tax	266,751							228,517		
Gross Sales	3,810,771							3,264,565		
Lake	3,010,771							3,204,303		
								10		
Number of Taxpayers	27							13		
Gross Tax	1,152,836							897,642		
Gross Sales	16,469,088							12,823,457		
Lambert										
Number of Taxpayers	23							9		
Gross Tax	202,696							143,494		
Gross Sales	2,899,508							2,053,766		
Laurel										
Number of Taxpayers	888		15		38	53	69	419	5	!
Gross Tax	62,655,411		2,877,860		716,280	2,282,794	5,716,051	36,514,049	21,529	2,066,92
Gross Sales	962,194,948		41,112,291		10,385,722	46,207,323	94,323,676	561,982,975	307,551	29,527,56
Leakesville										
Number of Taxpayers	78					4	4	36		
Gross Tax	2,707,138					66,048	1,617	1,935,827		
Gross Sales	38,742,093					943,545	23,099	27,720,253		
	30,742,093					943,343	23,099	21,120,233		
Learned										
Number of Taxpayers										
Gross Tax										
Gross Sales										
Leland										
Number of Taxpayers	125					8	14	55		
Gross Tax	2,987,577					18,963	716,223	1,224,210		
Gross Sales	64,933,835					272,316	28,515,952	17,538,911		
Lena										
Number of Taxpayers	11							4		
Gross Tax	114,962							69,100		
Gross Sales	1,642,319							987,136		
Lexington										
Number of Taxpayers	102					7		59		
Gross Tax	2,100,261					18,200		1,527,103		
Gross Sales	32,819,584					259,994		21,870,603		
	32,019,304					255,554		21,070,003		
Liberty  Number of Taxpayers								20		
	55							32		
Gross Tax	1,914,948							1,030,811		
Gross Sales	28,047,492							14,801,106		
Long Beach										
Number of Taxpayers	412	5			50	20	19	140		
Gross Tax	10,610,502	13,990			376,737	69,101	22,523	5,074,843		
Gross Sales	153,630,216	199,854			5,381,953	987,159	321,760	74,521,400		
Louin										
Number of Taxpayers	10							6		
Gross Tax	245,660							223,056		
Gross Sales	3,509,435							3,186,514		
Louise										
Number of Taxpayers	10									
Gross Tax	138,520									
Gross Sales	1,978,850									
Louisville										
Number of Taxpayers	265				14		14			
Gross Tax	12,101,250				270,342		393,164	8,232,626		
Gross Sales	178,174,577				3,862,032	2,574,212	6,269,042	121,812,142		

	Real Estate,	Professional,	Management of Administrative Support,		Health Care &	Arts,				Fiscal Year 2023
Finance &	Rental &	Scientific, &		Educationa			Accommodations	Other	Public	
Insurance	Leasing	Technical Services	Enterprises & Remediation Services		Assistance		& Food Services	Services	Administration	n
	<b>J</b>									Kosciu
		5					47	2	8	Number of Taxpayers
	82,963						1,675,683	721,86		Gross Tax
	1,185,181						23,938,329	10,351,91		Gross Sales
	1,100,10						20,900,029	10,551,51		Koss
										Number of Taxpayers
										Gross Tax
										Gross Sales
										L
										Number of Taxpayers
										Gross Tax
										Gross Sales
										Lamb
							8			Number of Taxpayers
							1,656			Gross Tax
							23,659			Gross Sales
										Lau
4	14	15	8			7 18	3 153	5	4	Number of Taxpayers
15,358	229,425					0 84,280		2,700,87		Gross Tax
219,402	3,277,498		2,177,715			0 1,204,005		38,932,93		Gross Sales
	-,,	_,,_,	_,,,			,,,,,,,,,,,,,,,,,,,,,,,,,,,,,,,,,,,,,,,	, ,	,,	-	Leakesy
							10	1	3	Number of Taxpayers
							203,492	241,18		Gross Tax
							2,907,033	3,448,57		Gross Sales
							2,907,033	3,440,37	2	
										Lear
										Number of Taxpayers
										Gross Tax
										Gross Sales
										Lela
			4			•	3 18	1	2	Number of Taxpayers
			112,491			266	291,637	169,10	1	Gross Tax
			1,607,009			3,804	4,166,242	2,415,73	4	Gross Sales
										L
										Number of Taxpayers
										Gross Tax
										Gross Sales
										Lexing
							17		5	Number of Taxpayers
							239,037	20,79	3	Gross Tax
							3,414,820	297,04		Gross Sales
							5, 11 1,025		-	Libe
							7			Number of Taxpayers
							179,463			Gross Tax
							2,563,755			Gross Sales
		_							_	Long Bea
	34					(		3		Number of Taxpayers
	181,054	5,933	405,722			4,625	5 2,347,819	675,13	8	Gross Tax
	2,586,490	84,761	5,796,028			66,07	33,540,277	9,672,79	1	Gross Sales
										Lo
										Number of Taxpayers
										Gross Tax
										Gross Sales
										Lou
										Number of Taxpayers
										Gross Tax
										Gross Sales
		_							_	Louis
							46	2		Number of Taxpayers
	200 400	10,138			1		1,488,769	499,94	6	Gross Tax
	289,490						.,,	,		GIOSS TAX

Fiscal Year 2023		Agriculture,	Mining,							
	Total for	Forestry, Fishing,	Quarrying,	Utilities	Construction	Manufacturing	Wholesale Trade	Retail Trade	Transportation &	Information
	City	and Hunting	Oil & Gas Extraction			_	Traue		Warehousing	
Lucedale	,								<b>3</b>	
Number of Taxpayers	228				g	11	11	123		
Gross Tax	16,992,928				42,743		940,332	12,665,343		
Gross Sales	259,612,747				610,620		18,180,497	193,037,415		
Lula										
Number of Taxpayers	6									
Gross Tax	29,104									
Gross Sales	415,770									
Lumberton										
Number of Taxpayers	52					7		28		
Gross Tax	1,197,597					6,067		883,437		
Gross Sales	17,111,538					86,672		12,623,531		
Lyon										
Number of Taxpayers	9							5		
Gross Tax	213,246							105,669		
Gross Sales	3,046,366							1,509,550		
Maben										
Number of Taxpayers	31							15		
Gross Tax	541,634							347,339		
Gross Sales	7,798,778							5,023,135		
Macon	1,120,110							2,022,122		
Number of Taxpayers	126					13	4	59		
Gross Tax	3,517,306					30,007	9,635	2,524,112		
Gross Sales	50,779,174					521,082	237,933	36,334,225		
Madison						,		,,		
Number of Taxpayers	800	4			80	44	79	307		11
Gross Tax	57,646,235	55			1,227,122		376,300	41,429,606		2,750,998
Gross Sales	831,352,991	783			17,530,321		5,510,629	591,850,979		39,299,971
Magee					,,,,,,,,,,,,,,,,,,,,,,,,,,,,,,,,,,,,,	,,	2,2 : 2,2 = 2	,,		,,
Number of Taxpayers	248				10	7	12	131		
Gross Tax	14,658,722				88,875		750,380	10,025,594		
Gross Sales	211,794,827				1,269,642		12,775,370	143,551,629		
Magnolia										
Number of Taxpayers	68					4	5	37		
Gross Tax	2,427,386					2,338	562,080	1,210,132		
Gross Sales	46,347,565					33,403	19,692,105	17,289,609		
Mantachie	7,						.,,			
Number of Taxpayers	61					6		28		
Gross Tax	1,397,447					29,088		1,067,031		
Gross Sales	20,021,407					461,159		15,244,473		
Mantee	.,.=.,.31					,		-,,		
Number of Taxpayers	6									
Gross Tax	153,978									
Gross Sales	2,271,170									
Marietta										
Number of Taxpayers	12							5		
Gross Tax	293,046							216,457		
Gross Sales	4,186,378							3,092,243		
Marion										
Number of Taxpayers	55						4	28		
Gross Tax	1,692,374						136,076	813,811		
Gross Sales	24,290,952						2,004,277	11,679,725		
Marks										
Number of Taxpayers	84						4	44		
Gross Tax	1,190,072						17,431	788,015		
Gross Sales	18,075,833						687,842	11,891,238		
Mathiston	, ,						23.,072	,20 ,,200		
Number of Taxpayers	42				5	;		20		
Gross Tax	1,412,163				4,468			1,126,066		
Gross Sales	20,302,132				63,836			16,118,407		
L	.,,				1 11,100			., .=,.51		

	Real Estate,	Professional,	Management of	Administrative Support,		Health Care &	Arts,				Fiscal Year 2023
Finance &	Rental &	Scientific, &	Companies &	Waste Management,	Educational	Social	Entertainment	, Accommodations	Other	Public	
Insurance	Leasing	<b>Technical Services</b>	Enterprises	& Remediation Services	Services	Assistance	& Recreation	& Food Services	Services	Administration	1
											Luceda
								42		15	Number of Taxpayers
								1,970,439	356,1	26	Gross Tax
								28,149,129	5,087,5	12	Gross Sales
											Lu
											Number of Taxpayers
											Gross Tax
											Gross Sales
											Lumberto
								7			Number of Taxpayers
								82,358			Gross Tax
								1,176,539			Gross Sales
											Ly
											Number of Taxpayers
											Gross Tax
											Gross Sales
											Mab
										6	Number of Taxpayers
									65,0	06	Gross Tax
									928,6	52	Gross Sales
											Mac
								23		13	Number of Taxpayers
								452,413	191,3	31	Gross Tax
								6,463,048	2,797,0		Gross Sales
								2,123,213	_,,,,,,		Madis
	11	50		25	7	14	4 2	3 100		38	Number of Taxpayers
											Gross Tax
	201,787			168,140					555,7		
	3,773,484	5,173,818		2,401,999	0	(	3,589,05	2 129,534,843	7,938,7	12	Gross Sales
	_			_							Mage
	6			5				48		16	Number of Taxpayers
	174,972			18,675				2,451,711	281,9		Gross Tax
	2,499,603	1		266,786				35,024,439	4,027,1	75	Gross Sales
											Magno
								12			Number of Taxpayers
								333,563			Gross Tax
								4,765,192			Gross Sales
											Mantacl
								11			Number of Taxpayers
								169,916			Gross Tax
								2,427,373			Gross Sales
											Mant
											Number of Taxpayers
											Gross Tax
											Gross Sales
											Gross Sales Mariet
											Number of Taxpayers
											Gross Tax
											Gross Sales
											Mari
								9		6	Number of Taxpayers
								170,571	304,6	71	Gross Tax
								2,436,728	4,352,43	39	Gross Sales
											Mai
								25		5	Number of Taxpayers
								213,578	18,5		Gross Tax
								3,051,109	266,8	00	Gross Sales
											Mathist
								6		6	Number of Taxpayers
			I .								
								122,459	20,5	26	Gross Tax

Fiscal Year 2023		Agriculture,	Mining,				Wholesala			
	Total for	Forestry, Fishing,	Quarrying, Oil & Gas Extraction	Utilities	Construction	Manufacturing	Wholesale Trade	Retail Trade	Transportation &	Information
Manager 2011	City	and Hunting	Oil & Gas Extraction						Warehousing	
Mayersville Number of Taxpayers	4									
Gross Tax										
Gross Tax Gross Sales	38,297 547,105									
	547,105									
McComb	5.47			4	19	24	20	282		
Number of Taxpayers Gross Tax	547			704 490			30 1,807,670			
	35,620,926			704,480				24,536,969		840,47
Gross Sales	525,944,851			10,064,000	5,647,323	2,814,114	30,917,713	362,502,350		12,006,71
McCool										
Number of Taxpayers										
Gross Tax										
Gross Sales										
McLain										
Number of Taxpayers	9							6		
Gross Tax	301,709							284,181		
Gross Sales	4,310,123							4,059,729		
Meadville										
Number of Taxpayers	31							19		
Gross Tax	874,672							626,083		
Gross Sales	12,506,815							8,955,546		
Mendenhall										
Number of Taxpayers	151				12	9	4	77		
Gross Tax	5,716,480				1,864,262	100,200	208,115	2,639,110		
Gross Sales	85,711,186				26,632,308	1,431,428	6,029,932	38,688,542		
Meridian										
Number of Taxpayers	1,428			5	73	59	87	646	9	9
Gross Tax	93,424,361			2,230,234	1,187,348	2,104,388	8,996,381	55,749,020	192,961	2,257,213
Gross Sales	1,405,646,276			31,860,485	17,035,285	30,412,729	140,391,623	847,295,014	2,756,580	32,245,89
Merigold										
Number of Taxpayers	16							9		
Gross Tax	598,525							464,913		
Gross Sales	8,550,351							6,641,611		
Metcalfe										
Number of Taxpayers	5									
Gross Tax	50,222									
Gross Sales	717,456									
Mississippi Gulf Coast CC										
Number of Taxpayers										
Gross Tax										
Gross Sales										
Mississippi State University										
Number of Taxpayers	27									
Gross Tax	3,047,579									
Gross Sales	43,536,845									
MS Valley State University										
Number of Taxpayers										
Gross Tax										
Gross Sales										
Mize										
Number of Taxpayers	16							8		
Gross Tax	492,182							329,717		
Gross Sales	7,177,893							4,856,971		
Monticello	.,.,,,,,,,							.,500,571		
Number of Taxpayers	118							64		
Gross Tax	3,266,453							2,325,421		
Gross Sales	46,989,199							33,313,879		
Montrose										
Number of Taxpayers										
Gross Tax										
Gross Sales										

	Real Estate,	Professional,	Management of	Administrative Support,		Health Care &	Arts,				Fiscal Year 2023
Finance &	Rental &	Scientific, &	Companies &	Waste Management,	Educational			Accommodations	Other	Public	
Insurance	Leasing	Technical Services	Enterprises	& Remediation Services	Services	Assistance	& Recreation	& Food Services	Services	Administration	
											Mayersv
								0		0	Number of Taxpayers
								0		0	Gross Tax
								0		0	Gross Sales
4	40	4					7			-	McCor
4	10			420.505			7 6			5	Number of Taxpayers
313	352,249			138,522			0 7,971		1,059,42		Gross Tax
4,467	5,035,694	513,342		1,978,882	2		0 113,869	78,637,889	15,137,41	8	Gross Sales
											Number of Taxpayers
											Gross Tax
											Gross Sales
											McL
											Number of Taxpayers
											Gross Tax
											Gross Sales
											Meady
								5			Number of Taxpayers
								60,244			Gross Tax
								860,626			Gross Sales
											Mendeni
							5	24	1	6	Number of Taxpayers
							3,548		271,88		Gross Tax
							50,681		3,887,36		Gross Sales
											Merid
10	28	28		20	) 8	33	3 56	256	9	7	Number of Taxpayers
36,607	1,453,116	120,338		545,816	5 0	12,370	0 179,196	14,487,995	3,844,33	0	Gross Tax
522,956	28,545,699	1,719,115		7,799,336	5 0	176,713	3 2,559,948	206,971,362	54,967,16	2	Gross Sales
											Merig
											Number of Taxpayers
											Gross Tax
											Gross Sales
											Metca
											Number of Taxpayers
											Gross Tax
											Gross Sales
											Mississippi Gulf Coast
											Number of Taxpayers
											Gross Tax
											Gross Sales
											Mississippi State University
					13			7			Number of Taxpayers
					C			992,259			Gross Tax
					1			14,175,124			Gross Sales
											MS Valley State Univer
											Number of Taxpayers
											Gross Tax
											Gross Sales
											N
											Number of Taxpayers
											Gross Tax
											Gross Sales
											Montice
								17		9	Number of Taxpayers
								522,834	175,83		Gross Tax
								7,469,064	2,591,99	4	Gross Sales
											Montro
											Number of Taxpayers
											Gross Tax
											Gross Sales

Fiscal Year 2023		Agriculture,	Mining,							
	Total for	Forestry, Fishing,	Quarrying,	Utilities	Construction	Manufacturing	Wholesale Trade	Retail Trade	Transportation &	Information
	City	and Hunting	Oil & Gas Extraction				Traue		Warehousing	
Moorhead	-									
Number of Taxpayers	31							16		
Gross Tax	433,322							342,374		
Gross Sales	6,392,781							5,093,525		
Morgan City	0,002,701							0,000,020		
Number of Taxpayers										
Gross Tax										
Gross Sales										
Morton										
Number of Taxpayers	109				4	6	4	59		
Gross Tax	3,226,875				15,075	171,226	6,347	2,152,610		
Gross Sales	52,080,815				215,362	7,992,438	90,668	31,187,820		
Moss Point										
Number of Taxpayers	356				25	20	20	151	5	
Gross Tax	11,954,308				604,369	109,450	435,212	6,828,272	21,800	
Gross Sales	183,782,653				8,633,845	1,563,573	6,381,333	110,389,546	311,434	
Mound Bayou										
Number of Taxpayers	22							12		
Gross Tax	331,300							119,138		
Gross Sales	4,732,857							1,701,965		
Mt. Olive	1,102,001							1,701,000		
Number of Taxpayers	42						5	19		
Gross Tax										
	658,104						8,121	443,377		
Gross Sales	9,520,313						118,925	6,336,534		
Myrtle										
Number of Taxpayers	23							12		
Gross Tax	245,675							179,845		
Gross Sales	3,601,894							2,661,466		
Natchez										
Number of Taxpayers	872	4	20	)	33	42	37	373	4	7
Gross Tax	33,733,785	2,685	136,103	3	581,052	740,429	1,306,567	20,727,005	8,996	1,178,870
Gross Sales	502,688,731	38,357	1,944,333	3	8,300,745	10,578,156	19,092,337	315,626,837	128,516	16,840,998
Nettleton										
Number of Taxpayers	87				4	10		41		
Gross Tax	3,040,864				133,547	35,754		1,866,070		
Gross Sales	50,257,033				1,907,818	510,777		27,015,680		
New Albany	, . ,									
Number of Taxpayers	461				27	23	19	225		
Gross Tax	25,210,223				517,507		2,291,030	16,381,506		
	374,022,351									
Gross Sales	3/4,022,351				7,392,958	8,476,722	34,575,673	244,010,749		
New Augusta								_		
Number of Taxpayers	15							9		
Gross Tax	694,495							513,989		
Gross Sales	9,926,260							7,347,609		
New Hebron										
Number of Taxpayers	18							10		
Gross Tax	539,675							449,117		
Gross Sales	7,709,637							6,415,957		
Newton										
Number of Taxpayers	154				6	11	4	80		
Gross Tax	7,701,218				27,913		43,359	4,766,681		
Gross Sales	110,558,831				398,758		654,226			
North Carrollton	-,,					,	,	,		
Number of Taxpayers	25							11		
Gross Tax	239,339							61,221		
Gross Sales	3,419,130							874,589		
Noxapater										
Number of Taxpayers	24							16		
Gross Tax	537,569							434,194		
Gross Sales	7,995,970							6,202,776		

Re	al Estate,	Professional,	Management of	Administrative Support,		Health Care &	Arts,				Fiscal Year 2023
inance & R	Rental &	Scientific, &	Companies &	Waste Management,	Educational	Social	Entertainme	nt, Accommodati	ons Other	Public	
surance L	_easing	Technical Services	Enterprises	& Remediation Services	Services	Assistance	& Recreation	n & Food Servi	ces Services	Administratio	n
											Moorhea
									10		Number of Taxpayers
									,317		Gross Tax
								433	,097		Gross Sales
											Morgan Cit
											Number of Taxpayers
											Gross Tax
											Gross Sales
											Morto
									19 1		Number of Taxpayers
									,264 24,74		Gross Tax
								7,889	,484 353,47	5	Gross Sales
											Moss Poir
		6		5				14	75 2		Number of Taxpayers
		22,551		27,338			18,0				Gross Tax
		322,151		390,545	i		257,6	34,445	,480 6,175,13	3	Gross Sales
											Mound Bayo
											Number of Taxpayers
											Gross Tax
											Gross Sales
											Mt. Oliv
										4	Number of Taxpayers
									,247 2,60		Gross Tax
								46	,390 37,16	9	Gross Sales
											Myrtle
											Number of Taxpayers
											Gross Tax
											Gross Sales
											Natche.
	13			22					210 5		Number of Taxpayers
	245,220			1,508,491			0 144,				Gross Tax
	3,931,200	664,714		21,549,871		'	0 2,064,4	167 75,096	,773 15,298,55	8	Gross Sales
										_	Nettleto
								4		8	Number of Taxpayers
									,089 136,75		Gross Tax
								0 4,915	,552 1,953,64	1	Gross Sales
-	-						-		70	•	New Alban
7	7							14	70 4		Number of Taxpayers
62,957	67,859						0 10,6				Gross Tax
899,385	986,771	727,354					0 152,2	223 53,918	,337 9,012,09	8	Gross Sales
											New August
											Gross Tax
											Gross Sales New Hebro
									4		Number of Taxpayers
									,119		Gross Tax
								444	,556		Gross Sales
										0	Newto
	4			8				_		0	Number of Taxpayers
	99,827			1,244,098					,909 181,25		Gross Tax
	1,426,095	•		17,772,832				13,041	,561 2,603,65	8	Gross Sales
											North Carrollto
									8		Number of Taxpayers
									,910		Gross Tax
								784	,422		Gross Sales
											Noxapate
											Number of Taxpayers
											Gross Tax
											Gross Sales

Fiscal Year 2023		Agriculture,	Mining,							
	Total for	Forestry, Fishing,	Quarrying,	Utilities	Construction	Manufacturing	Wholesale Trade	Retail Trade	Transportation &	Information
	City	and Hunting	Oil & Gas Extraction				Tiuuc		Warehousing	
Oakland	-									
Number of Taxpayers	26				4			11		
Gross Tax	365,614				109	1		296,203		
Gross Sales	5,223,064				1,557			4,231,470		
Ocean Springs										
Number of Taxpayers	909				60	49	30	344	6	
Gross Tax	38,051,009				870,159		246,014			1,617,16
Gross Sales	548,105,749				12,430,845		3,514,487	351,445,649		23,102,33
Okolona	340,103,743				12,430,043	0,403,311	3,314,407	331,440,048	24,204	23,102,33
Number of Taxpayers	80					5		49		
Gross Tax	1,716,299					9,582		1,275,171		
Gross Sales	24,783,845					136,890		18,482,015		
Olive Branch										
Number of Taxpayers	1,286				100		148			
Gross Tax	93,159,692	40,810			3,509,457		5,911,172	55,479,915	56,514	2,262,15
Gross Sales	1,372,910,249	583,001			50,549,141	18,679,651	89,368,253	829,111,576	807,350	32,316,48
Osyka										
Number of Taxpayers	19							8		
Gross Tax	267,744							168,466		
Gross Sales	3,824,918							2,406,657		
Oxford										
Number of Taxpayers	1,127	4			74	40	37	480	4	1
Gross Tax	77,112,027	14,402			1,001,057	591,439	1,547,642	47,102,899	37,747	3,643,67
Gross Sales	1,129,505,694	205,744			14,302,510	8,449,124	23,198,435	699,712,915	539,242	52,052,47
Pace										
Number of Taxpayers	10							4		
Gross Tax	26,883							11,925		
Gross Sales	384,251							170,353		
Pachuta	304,231							170,333		
	44									
Number of Taxpayers	14							8		
Gross Tax	276,045							230,420		
Gross Sales	3,943,504							3,291,720		
Paden										
Number of Taxpayers										
Gross Tax										
Gross Sales										
Pascagoula										
Number of Taxpayers	691				51	39	42	322		1
Gross Tax	35,406,346				365,858	568,847	665,605	23,158,364		1,888,76
Gross Sales	520,805,679				5,226,536	8,127,567	9,527,685	345,814,296		26,982,32
Pass Christian										
Number of Taxpayers	204				21	11	12	62		
Gross Tax	11,153,339				1,092,493	246,308	63,229	7,537,148		
Gross Sales	164,466,406				20,674,818	3,518,691	903,272	107,738,745		
Paulding										
Number of Taxpayers										
Gross Tax										
Gross Sales										
Pearl										
Number of Taxpayers	1,010				68	65	114	428	6	
Gross Tax	82,700,783				2,064,091					
							8,745,892			2,213,41
Gross Sales	1,212,741,285				29,487,010	31,290,041	134,320,348	716,566,790	3,196,157	31,620,14
Pelahatchie										
Number of Taxpayers	72				7		8			
Gross Tax	2,610,767				348,604		38,490			
Gross Sales	38,999,324				4,980,053	1,213,125	572,109	22,548,218		
Petal										
Number of Taxpayers	358				18	20	18	165		
Gross Tax	20,064,716				381,017	251,888	306,432	14,135,082		1,011,80
Gross Sales	287,571,078				5,443,098	3,598,400	4,385,519	202,853,663		14,454,390

	Real Estate,	Professional,	Management of	Administrative Support,		Health Care &	Arts,				Fiscal Year 2023
inance &	Rental &	Scientific, &	Companies &	Waste Management,	Educational	Social	Entertainment,	Accommodations	Other	Public	
nsurance	Leasing	Technical Services	Enterprises	& Remediation Services	Services	Assistance	& Recreation	& Food Services	Services	Administration	1
											Oakla
								5			Number of Taxpayers
								34,136			Gross Tax
								487,652			Gross Sales
											Ocean Sprin
	35			21		14			6		Number of Taxpayers
	380,877			236,392		685			1,276,61		Gross Tax
	5,441,103	1,020,718		3,377,032		9,782	1,166,887	112,159,647	18,237,33	4	Gross Sales
										_	Okolo
								11		6	Number of Taxpayers
								93,793	28,96		Gross Tax
								1,339,907	413,79	ı	Gross Sales
	32	24		29		9	9 24	102	8	0	Olive Bran Number of Taxpayers
											Gross Tax
	3,231,711 46,304,380			358,216 5,117,368					3,408,75 48,709,80		Gross Sales
	40,304,300	2,011,131		3,117,300	0		0,402,000	197,134,133	40,709,00	9	Osy
										5	Number of Taxpayers
									33,80		Gross Tax
									482,91		Gross Sales
									402,91	1	Oxfo
8	28	50		22	4	19	32	247	6	3	Number of Taxpayers
1,400	245,062			819,444					2,274,29		Gross Tax
19,996	3,500,884			11,706,340					32,489,88		Gross Sales
10,000	0,000,004	11,047,002		11,700,040	•	200,01-	0,000,404	242,000,000	02,400,00		Pa
											Number of Taxpayers
											Gross Tax
											Gross Sales
											Pachu
											Number of Taxpayers
											Gross Tax
											Gross Sales
											Pad
											Number of Taxpayers
											Gross Tax
											Gross Sales
											Pascago
	11	8		9			19	112	5	7	Number of Taxpayers
	243,078	24,728		409,482			237,962	5,045,740	1,774,79	3	Gross Tax
	3,472,538	353,252		5,849,744			3,399,453	72,082,003	25,354,19	2	Gross Sales
											Pass Christ
	17	5		6			10	46		8	Number of Taxpayers
	19,462	4,243		114,846			116,310	1,097,099	277,50	8	Gross Tax
	278,034	60,614		1,640,659			1,661,567	15,672,845	3,964,40	0	Gross Sales
											Pauld
											Number of Taxpayers
											Gross Tax
											Gross Sales
											Pe
4	29	16		21	5	4	21	125	9	4	Number of Taxpayers
139,888	1,371,097	74,171		4,582,706	0	(	194,530	7,639,906	3,426,79	7	Gross Tax
1,998,396	19,792,757	1,059,579		65,471,053	0	(	2,779,005	109,141,508	49,230,38	0	Gross Sales
											Pelahato
								8		4	Number of Taxpayers
								161,719	333,18	6	Gross Tax
								2,310,271	4,759,80		Gross Sales
											Pe
		13		7			8	56	3	6	Number of Taxpayers
		187,526		30,837			44,918		523,06		Gross Tax
		2,678,949		440,525			641,687		7,472,74		Gross Sales

Fiscal Year 2023		Agriculture,	Mining,							
	Total for	Forestry, Fishing,	Quarrying,	Utilities	Construction	Manufacturing	Wholesale	Retail Trade	Transportation &	Information
	City	and Hunting	Oil & Gas Extraction		201101111011011	g	Trade	Tiotali Trado	Warehousing	
Philadelphia	Oity	and riditing	On & Cas Extraction						vvarenousing	
Number of Taxpayers	416				22	18	28	213		
Gross Tax	28,913,505				178,990		3,143,509	19,682,910		
Gross Sales	475,559,918				2,556,995		61,315,361	322,709,807		
	473,339,910				2,330,993	0,333,402	01,313,301	322,709,007		
Picayune	500					20	40	070		4
Number of Taxpayers	569				21		48			
Gross Tax	33,983,243				212,928		1,685,338	23,904,425		915,71
Gross Sales	499,127,778				3,041,833	3,216,466	26,289,513	352,919,442		13,081,61
Pickens										
Number of Taxpayers	26							19		
Gross Tax	533,189							321,549		
Gross Sales	7,616,991							4,593,553		
Pittsboro										
Number of Taxpayers	9									
Gross Tax	191,520									
Gross Sales	2,735,999									
Plantersville										
Number of Taxpayers	20							10		
Gross Tax	347,593							215,353		
Gross Sales	4,982,978							3,093,823		
Polkville	1,000,000							2,222,222		
Number of Taxpayers										
Gross Tax										
Gross Sales										
Pontotoc										
Number of Taxpayers	401				14		22	203		
Gross Tax	20,288,216				216,746	246,799	712,212	15,397,876		
Gross Sales	305,096,293				3,096,368	3,525,698	19,798,370	225,320,803		
Pope										
Number of Taxpayers	11							5		
Gross Tax	307,791							245,390		
Gross Sales	4,397,008							3,505,573		
Poplarville										
Number of Taxpayers	167				7	9	13	78		
Gross Tax	6,940,728				51,013	43,699	1,474,762	3,826,744		
Gross Sales	120,980,521				728,753	624,274	42,737,969	54,825,101		
Port Gibson										
Number of Taxpayers	71					4		32		
Gross Tax	1,754,336					1,493		1,200,655		
Gross Sales	25,077,865					21,328		17,168,138		
Potts Camp	20,077,000					21,020		,		
Number of Taxpayers	25							14		
Gross Tax	435,005							294,811		
Gross Sales	6,214,354							4,211,582		
Prentiss										
Number of Taxpayers	96							53		
Gross Tax	2,150,172							1,545,542		
Gross Sales	31,111,387							22,473,824		
Puckett										
Number of Taxpayers	18							13		
Gross Tax	756,670							601,224		
Gross Sales	11,912,144							9,691,495		
Purvis										
Number of Taxpayers	137	1	0	2	14	8	7	62	0	
Gross Tax	6,724,774	0					49,777	3,766,283		196,64
Gross Sales	106,205,675	0					722,200	63,908,890		2,809,209
Quitman	. 55,255,57 5	0	Ü	.,550,520	3,202,071	5, .50,010	2,200	25,500,000	Ü	2,500,20
	445					•	-	00		
Number of Taxpayers	115					6	405.050	62		
Gross Tax	3,556,378					95,148	125,059	2,259,268		
Gross Sales	50,916,952					1,359,264	1,786,562	32,386,812		

	Real Estate,	Professional,	Management of	Administrative Support,		Health Care &	Arts,				Fiscal Year 2023
Finance &	Rental &	Scientific, &	Companies &	Waste Management,	Educational	Social	Entertainment,	Accommodations	Other	Public	
Insurance	Leasing	Technical Services	Enterprises	& Remediation Services	Services	Assistance	& Recreation	& Food Services	Services	Administration	
											Philadelph
	7	6				4	. 4	74	3	2	Number of Taxpayers
	296,662	35,181				C	58,690	3,338,918	621,13	80	Gross Tax
	7,481,592	502,591				C	838,426	47,698,829	8,882,41	6	Gross Sales
											Picayur
6	4	8		6		6	3 16	91	4	8	Number of Taxpayers
63,640	116,620	51,928		176,801		C	36,200	4,439,595	1,351,90	7	Gross Tax
909,139	1,665,996	741,833		2,525,732		C	517,146	63,422,782	19,312,95	34	Gross Sales
											Picker
								5			Number of Taxpayers
								12,322			Gross Tax
								176,024			Gross Sales
											Pittsbo
								4			Number of Taxpayers
								42,018			Gross Tax
								600,253			Gross Sales
											Plantersvil
											Number of Taxpayers
											Gross Tax
											Gross Sales
											Polkvil
											Number of Taxpayers
											Gross Tax
											Gross Sales
								50		•	Pontoto
	8						40.000			6	Number of Taxpayers
	62,569						12,692		583,45		Gross Tax
	893,837	276,092					181,318	29,865,512	8,624,65	15	Gross Sales
											Pop
											Number of Taxpayers
											Gross Tax Gross Sales
		5					4	33		8	Poplarvil Number of Taxpayers
		4,691					5,419		109,53		Gross Tax
		67,019					77,418		1,564,71		Gross Sales
		07,013					77,410	13,700,090	1,504,71	7	Port Gibso
								21			Number of Taxpayers
								235,056			Gross Tax
								3,357,936			Gross Sales
								0,007,000			Potts Carr
								4			Number of Taxpayers
								15,586			Gross Tax
								222,660			Gross Sales
											Prenti
								18	1	2	Number of Taxpayers
								312,873	37,20		Gross Tax
								4,469,617	531,46		Gross Sales
											Puck
											Number of Taxpayers
											Gross Tax
											Gross Sales
											Pur
1	1	1	0	) 1	0	1	l 1	27		8 1	Number of Taxpayers
	14,315								919,92		
1.744					0	0			13,142,35		Gross Sales
1,744 24.910	204 496		,	77,004	۷		01,720	,570,100	, , , , , , ,		50.00
1,744 24,910	204,496	22,212									Ouitm
	204,496	,-						24		8	
	204,496							24 556,420	115,80	8	Quitm Number of Taxpayers Gross Tax

Fiscal Year 2023		Agriculture,	Mining,							
	Total for	Forestry, Fishing,	Quarrying,	Utilities	Construction	Manufacturing	Wholesale	Retail Trade	Transportation &	Information
	City	and Hunting	Oil & Gas Extraction			3	Trade		Warehousing	
Raleigh	<b>,</b>	and naming	OII G GGG ZAII GGGG						- Transmous	
Number of Taxpayers	41							23		
Gross Tax	1,365,041							1,003,189		
Gross Sales	19,788,996							14,619,688		
Raymond	10,700,000							14,010,000		
	50							27		
Number of Taxpayers	50									
Gross Tax	1,429,062							967,615		
Gross Sales	20,448,335							13,850,275		
Renova										
Number of Taxpayers	11							4		
Gross Tax	380,016							161,445		
Gross Sales	5,551,378							2,306,361		
Richland										
Number of Taxpayers	383				39	20	63	127	5	
Gross Tax	48,149,593				1,240,783	1,542,574	17,879,746	15,534,602	16,294	
Gross Sales	731,203,201				17,725,468	25,026,311	281,462,719	229,260,748	232,769	
Richton										
Number of Taxpayers	60					9		33		
Gross Tax	2,223,119					89,997		1,594,897		
Gross Sales	31,894,742					1,285,673		22,858,306		
	31,004,742					1,203,073		22,030,300		
Ridgeland	4 455				100		105	055		00
Number of Taxpayers	1,455		6		103		135	655		20
Gross Tax	102,428,217		661,160		3,673,654		5,378,157	62,010,412		3,457,334
Gross Sales	1,544,798,855		9,445,140		54,089,995	35,259,694	76,943,188	950,889,777		49,390,487
Rienzi										
Number of Taxpayers	7							4		
Gross Tax	200,733							161,915		
Gross Sales	2,867,611							2,313,073		
Ripley										
Number of Taxpayers	276				12	2 14	11	153		
Gross Tax	9,746,103				139,794	42,655	343,541	6,874,144		
Gross Sales	146,763,518				1,997,825	609,356	6,813,216	103,604,145		
Rolling Fork										
Number of Taxpayers	64						4	33		
Gross Tax	2,607,317						696,126	1,442,090		
Gross Sales	66,268,970						37,942,167	20,986,765		
Rosedale										
Number of Taxpayers	32							13		
Gross Tax	546,978							457,002		
Gross Sales	8,404,462							7,119,092		
Roxie										
Number of Taxpayers	9									
Gross Tax	209,442									
Gross Sales	2,992,027									
Ruleville										
Number of Taxpayers	66						5	33		
Gross Tax	1,491,335						110,108	879,242		
Gross Sales	22,154,838						1,881,279	13,102,351		
Sallis	, ,						.,,=	,,		
Number of Taxpayers										
Gross Tax										
Gross Sales										
Saltillo										
Number of Taxpayers	148				9	15	7	73		
Gross Tax	6,984,578				26,779	441,338	204,308	4,659,451		
Gross Sales	119,571,807				382,559	6,402,255	3,027,341	84,819,813		
Sandersville										
Number of Taxpayers	42		5					16		
Gross Tax	1,516,187		198,204					936,145		
Gross Sales	21,674,551		2,831,481					13,373,502		

	Real Estate,	Professional,	Management of	Administrative Support,		Health Care &	Arts,				Fiscal Year 2023
Finance &	Rental &	Scientific, &	Companies &	Waste Management,	Educational	Social	Entertainment,	Accommodations	Other	Public	
Insurance	Leasing	Technical Services	Enterprises	& Remediation Services	Services	Assistance	& Recreation	& Food Services	Services	Administration	İ
											Ralei
							1	7			Number of Taxpayers
							C	73,598			Gross Tax
							C	1,051,401			Gross Sales
											Raymo
								12			Number of Taxpayers
								250,031			Gross Tax
								3,571,875			Gross Sales
											Reno
											Number of Taxpayers
											Gross Tax
											Gross Sales
											Richla
	24			9				42	4	0	Number of Taxpayers
	1,961,279			958,839				2,233,008	5,574,77		Gross Tax
	33,619,607			13,697,703				31,900,112	80,886,64		Gross Sales
	33,019,007			13,097,703				31,900,112	00,000,04		Richt
								_			
								5			Number of Taxpayers
								150,943			Gross Tax
								2,156,325			Gross Sales
											Ridgela
5	15			30	7	25			10		Number of Taxpayers
950	939,721			939,551	0	1,342		16,223,780	5,038,82	7	Gross Tax
13,574	13,424,587	7,035,409		13,422,154	0	19,178	3 2,311,576	231,768,286	71,983,24	7	Gross Sales
											Rie
											Number of Taxpayers
											Gross Tax
											Gross Sales
											Ripl
						4	, 7	43	2	1	Number of Taxpayers
						C	18,287	1,440,867	331,67	9	Gross Tax
						C	261,246	20,583,818	4,739,66	3	Gross Sales
											Rolling Fo
								12		4	Number of Taxpayers
								170,317	85,70	6	Gross Tax
								2,433,096	1,862,96	6	Gross Sales
											Roseda
								8			Number of Taxpayers
								4,883			Gross Tax
								69,756			Gross Sales
											Ro
											Number of Taxpayers
											Gross Tax
											Gross Sales
											Rulev
								12		5	Number of Taxpayers
								147,492	201,88		Gross Tax
								2,107,025	2,884,03	7	Gross Sales
											Sa
											Number of Taxpayers
											Gross Tax
											Gross Sales
											Salt
	4						4	18		9	Number of Taxpayers
	374,243						297	603,380	204,71	9	Gross Tax
	6,676,134						4,250	8,619,714	2,924,55	9	Gross Sales
											Sandersv
								6			Number of Taxpayers
								272,457			Gross Tax

Part	Fiscal Year 2023		Agriculture,	Mining,							
The content	1 ISOUI TOUI ZOZO	Total for			litilities	Construction	Manufacturing	Wholesale	Retail Trade	Transportation &	Information
Marcer of Tapagores   10					Otilities	Gonou dedon	Manufacturing	Trade	retuii rruuc		mormation
Manuer of Tacques 18 (1987 1997 1997 1997 1997 1997 1997 1997	Cdi-	City	and numing	Oli & Gas Extraction						warenousing	
Commark		00					4	0	45		
ত্ৰতে চাঠান্ত হ'ব চাঠান্ত হৈ বিভাগ বিল											
Salester   Number of Paragraph   Come Trans											
Nomine of Jacopers		27,912,134					359,781	696,813	18,173,892		
Giores Tax Giores States Ground Transports Ground States Transports Transports Ground States Transports Transports Ground States Transports Transpor											
General Schemen Control Scheme	Number of Taxpayers										
Solution	Gross Tax										
Number of Tauquyen	Gross Sales										
Gover Selem 179.300 Screen February 79.300 Sc	Schlater										
Goos Sales 178,200 Cockes  Namidard Tapayors 20 Cockes 20,506,177  Namidar of Tapayors 45 Cockes Tax 1,401,2076  Cockes Tax 2,401,406  Cockes Tax 3,401,406  Co	Number of Taxpayers	11							9		
Score	Gross Tax	47,961							29,291		
Number of Targayers   20   18-40   1	Gross Sales	776,360							509,647		
Namora Trapspurs   20   10   10   10   10   10   10   10	Scooba										
Goze Tax		20							9		
Gass Salars S,869,127  Nambor of Tarqayers 43  Gross Tax 1,401,970  Nambor of Tarqayers 50  Romerous 50  Sometime 7  Romerous 50  Sometime 7  Romerous 50  Sometime 7  Sometim											
Subsectioned Number of Torquiyers AS Number of Torquiyers AS OFFICE A 1,401,070 AS OFFIC											
Number of Tarpayers 45 Gross Tax 1,491,970 19,426 20,522 30,200 17,508,115 Gross Tax 1,491,970 20,522 30,200 17,508,115 Seminary Number of Tarpayers 30 Gross Tax 1,000,021 150,772 18,822,469 Seminary Number of Tarpayers 32 Gross Tax 1,000,021 150,772 18,822,469 Seminary Number of Tarpayers 32 Gross Tax 17,049,076 111,469 55,304 1,703,861 12,137,730 470,440 Gross Sales 20,005,866 170,000,000 150,000 111,469 55,304 1,703,861 12,137,730 470,440 Gross Sales 20,005,866 150,000 111,469 150,000 1		0,000,127							7,710,010		
Genes Tax		40									
Seminery 21,287296											
Servicing   Servicing   Sundre of Taxpayers   Sundr o											
Mumber of Taxpayers   39		21,357,299				263,222	382,280		17,988,193		
Gross Tax	·										
Cross Sales   22,975,607   188,772   19,822,469	Number of Taxpayers	39					5		24		
Semalobia Number of Taxpayers 332  9 14 19 169  Cross Tax 17,849,070  Cross Sales 259,025,486  11,592,410 794,091 24,443,416 177,329,486 6,849,27  Shamon Number of Taxpayers 60  Cross Tax 5,344,580  10,331 10,876 4,574,741 513,733  Cross Sales 76,038,606  15,61,57 708,281 66,782,021  Shaw Number of Taxpayers 36  Cross Sales 6,705,299  Number of Taxpayers 447,486  Cross Sales 6,705,299  Number of Taxpayers 45  Cross Sales 6,842,002  Shamon Number of Taxpayers 31  Cross Tax 447,86  Cross Sales 6,842,002  Number of Taxpayers 45  Cross Sales 6,842,002  Shamon Number of Taxpayers 31  Cross Sales 6,842,002  Shamon Number of Taxpayers 31  Cross Sales 6,842,002  Shamon Number of Taxpayers 31  Cross Sales 6,206,2015  Shamon Number of Taxpayers 31  Cross Sales 34,71,140  Shamon 12,967,7  Cross Sales 34,71,40  Shamon 12,967,7  Cross Sales 34,71,40  Shamon 12,967,7  Cross Sales 34,71,40  Shamon 17,969,838  Shamon 18,969,838  Sham	Gross Tax	1,500,821					13,074		1,280,101		
Number of Taxpayers 332 Gross Tax 17,840,079 111,469 55,394 1,703,861 12,137,750 476,447,447 Gross States 259,025,486 Shannon Number of Taxpayers 69 Number of Taxpayers 69 Cross Tax 5,344,039 Gross States 76,038,606 115,157 708,281 66,732,021 Sharin Number of Taxpayers 36 Gross Tax 47,445 Gross Tax 47,445 Gross Tax 447,445 Gross Tax 47,445 Gross Tax 47,445 Gross Tax 47,445 Gross Tax 47,445 Gross Tax 48,476,465 Gross States 6,705,296 Shelby Number of Taxpayers 47 Cross Tax 55,216 Gross States 8,42,662 Tit 44,477 Gross Tax 48,415,94 Gross Tax 55,216 Gross States 8,42,662 Tit 44,977 Gross Tax 55,216 Gross States 8,42,662 Tit 54,977 Gross Tax 1,548 Gross Tax 4,465,602 Tit 54,977 Gross Tax 55,216 Gross Tax 4,405,602 Tit 54,977 Gross Tax 1,548 Gross Tax	Gross Sales	22,975,607					186,772		19,822,469		
Gross Tax 17,849,079 111,469 55,394 1,703,861 12,137,730 479,445 Gross Sales 250,025,486 11,592,410 794,091 24,443,419 177,329,486 6,849,27 Shannon Number of Taxpayers 69 5 7 9 9 34 Gross Tax 5,344,599 110,991 10,977 4,677,474 513,733 Gross Sales 76,538,666 156,167 708,281 66,782,021 7,368,491 Shew Number of Taxpayers 36 19 19 358,5166 Gross Tax 4,477,485 Gross Tax 4,477,485 Gross Tax 4,477,485 Gross Tax 538,216 11,586 44,139 Gross Tax 5,443,413 Gross Tax 5,443,413 Gross Tax 6,452,602 11,586 44,139 Gross Tax 6,452,602 16,4077 6,341,564 Shewan Number of Taxpayers 3 1 Gross Tax 6,452,602 16,4077 6,341,564 Shewan Number of Taxpayers 3 1 Gross Tax 4,685,602 10,171,149 Gross Tax 2,42,515 Gross Sales 6,262,515 Shubula Number of Taxpayers 8 5 Gross Sales 3,471,40 Shupulak Number of Taxpayers 13 Gross Tax 124,2551 15,565 Gross Sales 3,471,40 Shupulak Number of Taxpayers 13 Gross Tax 163,119 Gross Tax 163,119 Gross Tax 17,40,565 Gross Sales 3,471,40 Shupulak Number of Taxpayers 13 Gross Tax 163,119 Gross Tax 163,119 Gross Tax 17,40,565 Gross Sales 3,471,40 Shupulak Number of Taxpayers 13 Gross Tax 163,119 Gross Tax 163,119 Gross Tax 17,40,565 Gross Sales 3,471,40 Shupulak Number of Taxpayers 13 Gross Tax 163,119 Gross Tax 17,40,565 Gross Sales 3,471,40 Shupulak Number of Taxpayers 13 Gross Tax 17,40,565 Gross Sales 3,471,40 Shupulak Number of Taxpayers 13 Gross Tax 163,119 Gross Tax 17,40,565 Gross Sales 3,471,40 Shupulak Number of Taxpayers Gross Tax 18,119 Gross Tax 1	Senatobia										
Cross Sales   259 0.25,486   1,592,410   794,091   24,443,416   177,329,488   6,849,27	Number of Taxpayers	332				9	14	19	169		
Shannon Number of Taxpayers 09 5 7 9 34 Gross Tax 5,344,539 Gross Sales 76,938,606 156,157 708,281 66,782,021 Shaw Number of Taxpayers 36 Gross Sales 6,705,209 Shely Number of Taxpayers 47 Gross Tax 8,42,662 Shely Number of Taxpayers 47 Gross Tax 8,42,662 Shely Number of Taxpayers 47 Gross Tax 8,42,662 Shely Number of Taxpayers 43 Shely Number of Taxpayers 43 Shely Number of Taxpayers 43 Shely Shely Number of Taxpayers 43 Shely Shely Number of Taxpayers 43 Shely Gross Sales 6,262 Shely Shely Number of Taxpayers 43 Shely Gross Tax 4,685,622 Gross Sales 62,082,915 Shely Number of Taxpayers 8 Gross Tax 4,085,622 Gross Sales 62,082,915 Shely Number of Taxpayers 8 Gross Tax 4,085,622 Gross Sales 62,082,915 Shely Number of Taxpayers 8 Gross Tax 6,085,622 Gross Sales 62,082,915 Shely Number of Taxpayers 8 Gross Tax 6,085,622 Gross Sales 3,471,140 Shely Shely Number of Taxpayers 13 Gross Tax 6,085,623 Gross Sales 3,471,140 Shely Shely Number of Taxpayers 13 Gross Tax 6,085,628 Gross Sales 7,432,153 Shorn Number of Taxpayers 6 Gross Tax Gross Sales 8 Sheer Gly Number of Taxpayers Gross Tax Gross Sales 8 Sheer Gly Number of Taxpayers Gross Tax Gross Sales 8 Sheer Gly Number of Taxpayers Gross Tax Gross Sales 8 Sheer Gly Number of Taxpayers Gross Tax Gross Sales 8 Sheer Gly Number of Taxpayers Gross Tax Gross Sales 8 Sheer Gly Number of Taxpayers Gross Tax Gross Sales 8 Sheer Gly Number of Taxpayers Gross Tax Gross Sales 8 Sheer Gly Number of Taxpayers Gross Tax Gross Sales 8 Sheer Gly Number of Taxpayers Gross Tax Gross Sales 8 Sheer Gly	Gross Tax	17,849,079				111,469	55,394	1,703,861	12,137,730		479,44
Number of Taxpayers 69 Gross Tax 5.344,399 Gross Sales 76,938,908 Shaw Number of Taxpayers 36 Gross Sales 6,705,299 Number of Taxpayers 36 Gross Sales 6,705,299 Number of Taxpayers 47 Cross Tax 584,262 Number of Taxpayers 47 Cross Tax 584,262 Number of Taxpayers 47 Gross Sales 8,642,662 Shorma Number of Taxpayers 31 Gross Sales 8,642,662 Shorma Number of Taxpayers 31 Gross Sales 8,62,662 Gross Sales 8,62,662 Gross Sales 8,64,664 Shorma Number of Taxpayers 31 Gross Tax 4,085,902 Gross Sales 8,000,915 Shubula Number of Taxpayers 6 Gross Sales 3,471,140 Shuptandak Number of Taxpayers 13 Gross Tax 242,951 Gross Sales 3,471,140 Shuptandak Number of Taxpayers 15 Gross Sales 2,432,153 Shorma Number of Taxpayers 15 Gross Sales 3,471,140 Number of Taxpayers 15 Gross Sales 15 Number of Taxpayers	Gross Sales	259,025,486				1,592,410	794,091	24,443,418	177,329,488		6,849,27
Gross Tax 5,344,339 Gross Sales 76,938,069 Number of Taxpayers 36 Gross Tax 447,465 Gross Sales 6,705,289 Sheby  Number of Taxpayers 47 Gross Tax 533,216 Gross Sales 8,642,662 Number of Taxpayers 31 Gross Tax 4,085,602 Gross Sales 6,041,564 Gross Sales 62,062,915 Shebuta Number of Taxpayers 31 Gross Tax 4,085,602 Gross Sales 62,062,915 Shebuta Number of Taxpayers 6 Gross Sales 62,062,915 Shebuta Number of Taxpayers 7 Gross Tax 1,091,7149 Gross Sales 1,091,7149 Gros	Shannon										
Gross Tax 5,344,339 Gross Sales 76,938,069 Number of Taxpayers 36 Gross Tax 447,465 Gross Sales 6,705,289 Sheby  Number of Taxpayers 47 Gross Tax 533,216 Gross Sales 8,642,662 Number of Taxpayers 31 Gross Tax 4,085,602 Gross Sales 6,041,564 Gross Sales 62,062,915 Shebuta Number of Taxpayers 31 Gross Tax 4,085,602 Gross Sales 62,062,915 Shebuta Number of Taxpayers 6 Gross Sales 62,062,915 Shebuta Number of Taxpayers 7 Gross Tax 1,091,7149 Gross Sales 1,091,7149 Gros	Number of Taxpayers	69					5 7	9	34		
Shaw Number of Taxpayers 36 Gross Sales 76,938,606 Number of Taxpayers 36 Gross Tax 47,455 Gross Sales 6,705,299 Sheby Number of Taxpayers 47 Gross Tax 583,216 Gross Sales 8,642,662 Number of Taxpayers 47 Gross Sales 8,642,662 Sheman Number of Taxpayers 31 Gross Tax 4,085,602 Gross Tax 4,085,602 Gross Tax 4,085,602 Gross Sales 8,240,215 Shubuta Number of Taxpayers 8 Gross Tax 242,951 Gross Tax 242,951 Gross Tax 183,110 Gross Tax 194,977 Gross Tax 194,977 Gross Sales 3,471,140 Shubuta Number of Taxpayers 6 Gross Sales 3,471,140 Shubuta 194,977 Gross Sales 3,471,140 Shubuta 195,643 Shubuta 195,644 Shu											
Number of Taxpayers   36											
Number of Taxpayers 36 Gross Tax 447,485 Gross Sales 6,705,298 Sheby  Number of Taxpayers 47 Gross Tax 583,216 Gross Tax 583,216 Gross Sales 8,642,682 Sherman Number of Taxpayers 31 Gross Tax 4,085,682 Gross Sales 62,062,915 Shubuta Number of Taxpayers 8 Gross Tax 4,085,682 Gross Sales 62,062,915 Shubuta Number of Taxpayers 8 Number of Taxpayers 8 Number of Taxpayers 8 Gross Tax 4,085,682 Gross Sales 3,471,140 Shuputa Number of Taxpayers 13 Gross Tax 242,051 Gross Sales 3,471,140 Shuputa Number of Taxpayers 13 Gross Tax 163,119 Gross Sales 2,432,153 Siction Number of Taxpayers 1 Gross Sales 1,936,638 Siction Number of Taxpayers 1 Rorss Sales 3,471,40 Number of Taxpayers 1 Rorss Sales 1,936,638 Siction Number of Taxpayers Gross Tax Gross Sales Number of Taxpayers Gross Tax Gross Sales Gross Tax		70,000,000				100,107	700,201	00,702,021	7,000,401		
Gross Tax 447.485 Gross Sales 6,705.299 Shelby Number of Taxpayers 47 Gross Tax 583.216 Gross Sales 8,642,662 T1,548 Gross Sales 8,642,662 T1,548 T1,749 T1,777 T1,		36							40		
Sheby											
Shelby  Number of Taxpayers 47 Gross Tax 583,216 Gross Sales 8,642,662 Sherman  Number of Taxpayers 31 Gross Tax 4,085,602 Gross Sales 62,062,915 Shubuta  Number of Taxpayers 8 Gross Tax 2,429,51 Gross Sales 3,471,140 Shupualak Number of Taxpayers 13 Gross Sales 3,471,140 Shupualak Number of Taxpayers 13 Gross Sales 3,471,140 Shupualak Number of Taxpayers 13 Gross Tax 163,119 Gross Sales 2,432,153 Sidon Number of Taxpayers 13 Gross Tax 163,119 Gross Sales 3,471,140 Shupualak Number of Taxpayers 13 Gross Tax 163,119 Gross Sales 1,432,153 Sidon Number of Taxpayers Gross Tax Gross T											
Number of Taxpayers 47 Gross Tax 583,216 Gross Sales 8,642,662 11,548 464,139 Gross Sales 8,642,662 164,977 6,941,564  Sherman Number of Taxpayers 31 Gross Tax 4,085,002 Gross Sales 62,062,915 Shubula Number of Taxpayers 8 Gross Tax 242,951 Gross Sales 3,471,140 Shuqualak Number of Taxpayers 13 Gross Tax 183,119 Gross Sales 2,432,153 Sidon Number of Taxpayers Gross Sales Shver City Number of Taxpayers Gross Tax		6,705,299							5,434,313		
Gross Tax 583,216 Gross Sales 8,642,662 115,497 6,941,564  Sherman Number of Taxpayers 31 Gross Sales 62,062,915  Shubuta Number of Taxpayers 8 Gross Tax 242,951 Gross Sales 3,471,140  Shuputlak Number of Taxpayers 13 Gross Tax 163,119 Gross Sales 2,432,153  Sidon Number of Taxpayers 15 Gross Sales 3,472,140  Shuputlak Number of Taxpayers 15 Gross Sales 3,472,140  Shuputlak Number of Taxpayers 15 Gross Tax 163,119 Gross Sales 2,432,153  Sidon Number of Taxpayers Gross Sales 3,472,154  Sidon Number of Taxpayers Gross Sales 5,432,153  Sidon Number of Taxpayers Gross Sales	Shelby										
Gross Sales         8,642,662         164,977         6,941,564           Sherman         Number of Taxpayers         31         16           Gross Tax         4,085,602         1,017,149         15,867,139           Shubuta         Number of Taxpayers         8         5           Gross Tax         242,951         135,565         3,471,140           Shupualak         Number of Taxpayers         1,936,638         6           Gross Tax         163,119         6         6           Gross Tax         163,119         129,677         1,953,365           Sidon         Number of Taxpayers         1,953,365         1,953,365           Gross Tax         Gross Sales         2,432,153         1,953,365           Silver City         Number of Taxpayers         Gross Tax         6           Gross Tax         Gross Tax         6         6	Number of Taxpayers	47						6	21		
Sherman Number of Taxpayers 31 Gross Tax 4,085,602 Gross Sales 62,062,915 Shubuta Number of Taxpayers 8 Gross Tax 242,951 Gross Sales 3,471,140 Shuqulak Number of Taxpayers 13 Gross Sales 2,432,153 Sidon Number of Taxpayers Gross Sales 2,432,153 Sidon Number of Taxpayers Gross Sales Silver City Number of Taxpayers Gross Tax Gross Tax Gross Tax Gross Tax Gross Tax Gross Sales Silver City Number of Taxpayers Gross Tax Gross Tax Gross Tax Gross Tax Gross Tax Gross Sales Silver City Number of Taxpayers Gross Tax Gross Tax Gross Tax Gross Tax Gross Tax Gross Tax Gross Sales	Gross Tax	583,216						11,548	464,139		
Number of Taxpayers 31 Gross Tax 4,085,602 Gross Sales 62,062,915 Shubuta Number of Taxpayers 8 Gross Tax 242,951 Gross Sales 3,471,140 Shuqualak Number of Taxpayers 13 Gross Tax 163,119 Gross Sales 2,432,153 Siddon Number of Taxpayers Gross Sales Silver City Number of Taxpayers Gross Tax	Gross Sales	8,642,662						164,977	6,941,564		
Gross Tax	Sherman										
Gross Sales 62,062,915 Shubuta  Number of Taxpayers 8 Gross Tax 242,951 Gross Sales 3,471,140 Shupulalk Number of Taxpayers 13 Gross Tax 163,119 Gross Sales 2,432,153 Sidon Number of Taxpayers Gross Tax	Number of Taxpayers	31							16		
Shubuta       Number of Taxpayers       8         Gross Tax       242,951       135,565         Gross Sales       3,471,140       1,936,638         Shuqualak       K         Number of Taxpayers       13       6         Gross Tax       163,119       129,677         Gross Sales       2,432,153       1,953,365         Sidon       Number of Taxpayers       Gross Tax         Gross Tax       Gross Tax       Gross Tax         Gross Tax       Gross Tax       Gross Tax         Gross Tax       Gross Tax       Gross Tax	Gross Tax	4,085,602							1,017,149		
Number of Taxpayers       8         Gross Tax       242,951         Gross Sales       3,471,140         Shuqualak       1,936,638         Number of Taxpayers       13         Gross Tax       163,119         Gross Sales       2,432,153         Sidon       1,953,365         Number of Taxpayers       Gross Tax         Gross Sales       Silver City         Number of Taxpayers       Gross Tax         Gross Tax       Gross Tax	Gross Sales	62,062,915							15,867,139		
Number of Taxpayers       8         Gross Tax       242,951         Gross Sales       3,471,140         Shuqualak       1,936,638         Number of Taxpayers       13         Gross Tax       163,119         Gross Sales       2,432,153         Sidon       1,953,365         Number of Taxpayers       Gross Tax         Gross Sales       Silver City         Number of Taxpayers       Gross Tax         Gross Tax       Gross Tax	Shubuta										
Gross Tax 242,951 Gross Sales 3,471,140 Shuqualak Number of Taxpayers 13 Gross Tax 163,119 Gross Sales 2,432,153 Sidon Number of Taxpayers Gross Tax Gross Tax Gross Sales Silver City Number of Taxpayers Gross Tax Gross Tax		8							5		
Gross Sales 3,471,140 Shuqualak Number of Taxpayers 13 Gross Tax 163,119 Gross Sales 2,432,153 Sidon Number of Taxpayers Gross Tax Gross Sales Silver City Number of Taxpayers Gross Tax Gross Tax Gross Tax											
Shuqualak       6         Number of Taxpayers       13         Gross Tax       163,119         Gross Sales       2,432,153         Sidon       1,953,365         Number of Taxpayers       6         Gross Tax       6         Gross Sales       5         Silver City       Number of Taxpayers         Gross Tax       6											
Number of Taxpayers       13         Gross Tax       163,119         Gross Sales       2,432,153         Sidon       1,953,365         Number of Taxpayers       Cross Tax         Gross Sales       Silver City         Number of Taxpayers       Gross Tax         Gross Tax       Gross Tax		0,771,140							1,000,000		
Gross Tax 163,119 Gross Sales 2,432,153  Sidon Number of Taxpayers Gross Tax Gross Sales  Silver City Number of Taxpayers Gross Tax		40							_		
Gross Sales 2,432,153 Sidon Number of Taxpayers Gross Tax Gross Sales Silver City Number of Taxpayers Gross Tax											
Sidon Number of Taxpayers Gross Tax Gross Sales Silver City Number of Taxpayers Gross Tax											
Number of Taxpayers  Gross Tax  Gross Sales Silver City  Number of Taxpayers  Gross Tax		2,432,153							1,953,365		
Gross Tax Gross Sales Silver City Number of Taxpayers Gross Tax	Sidon										
Gross Sales Silver City Number of Taxpayers Gross Tax	Number of Taxpayers										
Silver City  Number of Taxpayers  Gross Tax	Gross Tax										
Number of Taxpayers Gross Tax	Gross Sales										
Gross Tax	Silver City										
	Number of Taxpayers										
	Gross Tax										
	Gross Sales										

	Real Estate,	Professional,	Management of	Administrative Support,		Health Care &	Arts,				Fiscal Year 2023
Finance &	Rental &	Scientific, &	Companies &	Waste Management,	Educational	Social	Entertainment,	Accommodations	Other	Public	
Insurance	Leasing	Technical Services	Enterprises	& Remediation Services	Services	Assistance	& Recreation	& Food Services	Services	Administration	İ
											Sard
								19		5	Number of Taxpayers
								311,044	2,21	4	Gross Tax
								4,443,485	31,62	7	Gross Sales
											Satart
											Number of Taxpayers
											Gross Tax
											Gross Sales
											Schlate
											Number of Taxpayers
											Gross Tax
											Gross Sales
											Scoo
								5			Number of Taxpayers
								45,424			Gross Tax
								648,915			Gross Sales
								3.2,2.0			Sebastop
								7		5	Number of Taxpayers
								113,904	32,75		Gross Tax
									467,95		Gross Sales
								1,627,194	467,95	· I	
											Semina
								4			Number of Taxpayers
								51,699			Gross Tax
								738,561			Gross Sales
							_		_	_	Senatol
							8		2		Number of Taxpayers
							5,063		549,41		Gross Tax
							72,327	34,040,338	7,848,78	2	Gross Sales
											Shanne
								7			Number of Taxpayers
								23,793			Gross Tax
								339,895			Gross Sales
											Sha
								7			Number of Taxpayers
								5,198			Gross Tax
								74,252			Gross Sales
											Shel
								12			Number of Taxpayers
								9,907			Gross Tax
								141,532			Gross Sales
											Sherma
								4			Number of Taxpayers
								88,217			Gross Tax
								1,260,246			Gross Sales
											Shubu
											Number of Taxpayers
											Gross Tax
											Gross Sales
											Shuqua
											Number of Taxpayers
											Gross Tax
											Gross Sales
											Sid
											Number of Taxpayers
											Gross Tax
											Gross Sales
											Silver C
											Number of Taxpayers
											Gross Tax
											Gross Sales

	Total for	Agriculture,	Mining,	Utilities	Construction	Manufacturing	Wholesale	Retail Trade	Transportation &	Information
	Total for City	Forestry, Fishing, and Hunting	Quarrying, Oil & Gas Extraction	Utilities	Construction	Manufacturing	Trade	Ketali Irade	Warehousing	Information
Silver Creek	Oity	and manding	Oli & Gas Extraction						vvarenousing	
Number of Taxpayers	10							4		
Gross Tax	135,314							56,322		
Gross Sales	1,959,151							804,597		
Slate Springs	1,000,101							004,007		
Number of Taxpayers										
Gross Tax										
Gross Sales										
Sledge								0		
Number of Taxpayers	9							6		
Gross Tax	102,857							78,417		
Gross Sales	1,469,385							1,120,237		
Smithville										
Number of Taxpayers	20							8		
Gross Tax	483,643							280,846		
Gross Sales	6,909,180							4,012,081		
Snow Lake Shores										
Number of Taxpayers										
Gross Tax										
Gross Sales										
Soso										
Number of Taxpayers	20				4			13		
Gross Tax	627,906				208,815			324,674		
Gross Sales	8,983,600				2,983,067			4,651,705		
Southaven										
Number of Taxpayers	1,576	4			76	67	205	710	8	1
Gross Tax	112,169,255	19,060			1,718,086	776,826	2,291,519	71,734,928	20,926	3,411,12
Gross Sales	1,639,788,507	272,281			24,544,083	11,223,243	37,668,214	1,056,204,501	298,943	48,730,37
Southwest Mississippi CC										
Number of Taxpayers										
Gross Tax										
Gross Sales										
Starkville										
Number of Taxpayers	836	4		4	36	40	38	362		1
Gross Tax	50,452,702	115		1,112,786	807,728		1,793,959	29,593,929		2,050,84
Gross Sales	737,116,751	7,699		15,896,936			27,309,990	437,419,288		29,297,84
	737,110,731	7,099		15,696,936	11,540,921	6,721,497	27,309,990	437,419,200		29,291,04
State Line								45		
Number of Taxpayers	20							15		
Gross Tax	709,948							515,322		
Gross Sales	10,866,155							7,361,748		
Stonewall										
Number of Taxpayers	14							5		
Gross Tax	324,420							265,590		
Gross Sales	4,669,853							3,829,436		
Sturgis										
Number of Taxpayers	20				4			10		
Gross Tax	272,344				34,327			179,071		
Gross Sales	3,890,628				490,387			2,558,160		
Summit										
Number of Taxpayers	109				7	6	5	67		
Gross Tax	3,900,019				45,796	54,037	1,662,321	1,598,238		
Gross Sales	63,888,976				654,451	771,964	30,621,643	24,131,774		
Sumner										
Number of Taxpayers	11							5		
Gross Tax	171,855							30,605		
Gross Sales	5,833,309							437,169		
Sumrall	3,555,566							,100		
Number of Taxpayers	108				4	4	8	62		
riumber or raxpayers	108				4	4	8	02		
Gross Tax	5,498,118				39,928	8,331	58,073	4,750,665		

	Real Estate,	Professional,	Management of	Administrative Support,		Health Care &	Arts,				Fiscal Year 2023
Finance &	Rental &	Scientific, &	Companies &		Educational	Social	Entertainment,	Accommodations	Other	Public	
Insurance	Leasing	Technical Services	Enterprises	& Remediation Services	Services	Assistance	& Recreation	& Food Services	Services	Administration	
											Silver Cre
											Number of Taxpayers
											Gross Tax
											Gross Sales
											Slate Sprin
											Number of Taxpayers
											Gross Tax
											Gross Sales
											Sled
											Number of Taxpayers
											Gross Tax Gross Sales
											Smith
								4			Number of Taxpayers
								122,660			Gross Tax
								1,752,284			Gross Sales
								1,702,20			Snow Lake Sho
											Number of Taxpayers
											Gross Tax
											Gross Sales
											Sc
											Number of Taxpayers
											Gross Tax
											Gross Sales
											Southav
6	29	31		25	6	2	0 36	241	9	5 4	Number of Taxpayers
42,470	734,853	111,677		1,195,284	0		0 462,497	22,226,405	4,356,81		
606,717	11,390,693	1,595,380		17,075,481	0		0 6,607,105	317,520,069	62,240,19	3 1,872,144	Gross Sales
											Southwest Mississippi (
											Number of Taxpayers
											Gross Tax
											Gross Sales
											Starkv
	21	20		20	4	1	4 28	178	5	0	Number of Taxpayers
	868,409			493,951			0 48,620		1,595,81		Gross Tax
	12,410,447	1,933,211		7,056,441	0		0 694,575	162,660,946	22,797,32	!9	Gross Sales
											State L
											Number of Taxpayers
											Gross Tax
											Gross Sales
										5	Stonev Number of Taxpayers
									7,20		Gross Tax
									102,92		Gross Sales
									102,02	.,	Stur
											Number of Taxpayers
											Gross Tax
											Gross Sales
											Sum
								9		8	Number of Taxpayers
								80,920	208,71		Gross Tax
								1,156,006	2,981,68		Gross Sales
								, ,	,,		Sum
											Number of Taxpayers
											Gross Tax
											Gross Sales
											Sum
								17		5	Number of Taxpayers
								362,229	99,27		Gross Tax
								5,174,698	1,419,23		Gross Sales

Fiscal Year 2023		Agriculture,	Mining,				Wheles			
	Total for City	Forestry, Fishing, and Hunting	Quarrying, Oil & Gas Extraction	Utilities	Construction	Manufacturing	Wholesale Trade	Retail Trade	Transportation & Warehousing	Information
Cunflower	City	and numing	Oli & Gas Extraction						warenousing	
Sunflower  Number of Taxpayers	18							10		
Gross Tax	282,882							246,632		
Gross Sales	4,069,511							3,523,316		
Sylvarena										
Number of Taxpayers										
Gross Tax										
Gross Sales										
Taylor										
Number of Taxpayers	16							4		
Gross Tax	186,565							58,541		
Gross Sales	2,665,221							836,298		
Taylorsville										
Number of Taxpayers	55					6	4	24		
Gross Tax	1,820,311					24,542	8,662	1,296,085		
Gross Sales	33,950,989					350,606	123,741	26,147,837		
Tchula	,,					,	,			
Number of Taxpayers	26							17		
Gross Tax										
	354,415							269,014		
Gross Sales	5,398,669							4,156,972		
Terry										
Number of Taxpayers	73				4	10	9	29		
Gross Tax	1,312,199				9,246	7,153	1,421	944,707		
Gross Sales	20,841,228				132,088	102,191	33,156	15,578,482		
Thaxton										
Number of Taxpayers	10							5		
Gross Tax	244,252							188,056		
Gross Sales	3,489,311							2,686,512		
The Univ. of Mississippi										
Number of Taxpayers	24									
Gross Tax	3,219,073									
Gross Sales	45,986,753									
Tishomingo	10,000,700									
Number of Taxpayers	34							20		
Gross Tax	1,468,244							1,301,573		
Gross Sales	21,109,111							18,702,021		
Toccopola										
Number of Taxpayers										
Gross Tax										
Gross Sales										
Tremont										
Number of Taxpayers	12							6		
Gross Tax	161,191							124,953		
Gross Sales	2,309,817							1,792,124		
Tunica										
Number of Taxpayers	108				7	5	5	58		
Gross Tax	2,318,232				67,150		4,344	1,724,974		
Gross Sales	33,543,035				959,290		62,064	24,971,063		
	00,040,000				300,200	02,000	02,004	24,071,000		
Tupelo	1.055					400	464	040	44	
Number of Taxpayers	1,955				98		161	849		
Gross Tax	143,923,717				2,658,646		9,588,540	89,532,580		5,367,2
Gross Sales	2,181,384,115				37,982,333	37,546,481	172,173,752	1,357,520,576	318,151	76,675,3
Tutwiler										
Number of Taxpayers	13							8		
Gross Tax	362,196							273,459		
Gross Sales	5,284,801							3,923,415		
Tylertown										
Number of Taxpayers	136					9	5	68		
	.00				1	0	٧	00		
Gross Tax	4,330,373					25,657	240,116	3,069,871		

	Real Estate,	Professional,	Management of	Administrative Support,		Health Care &	Arts,				Fiscal Year 2023
Finance &	Rental &	Scientific, &	Companies &	Waste Management,	Educational	Social	Entertainment,	Accommodations	Other	Public	
Insurance	Leasing	Technical Services	Enterprises	& Remediation Services	Services	Assistance	& Recreation	& Food Services	Services	Administration	
											Sunflow
											Number of Taxpayers
											Gross Tax
											Gross Sales
											Sylvarer
											Number of Taxpayers
											Gross Tax
											Gross Sales
											Tayl
								6			Number of Taxpayers
								55,654			Gross Tax
											Gross Sales
								795,064			
											Taylorsvi
								9	6		Number of Taxpayers
								193,975	130,565		Gross Tax
								2,771,065	2,179,432	2	Gross Sales
											Tchu
											Number of Taxpayers
											Gross Tax
											Gross Sales
											Ter
								8	6	3	Number of Taxpayers
								7,522	72,192	2	Gross Tax
								107,462	1,031,320	)	Gross Sales
											Thax
											Number of Taxpayers
											Gross Tax
											Gross Sales
											The Univ. of Mississip
		-						_			
		5						5			Number of Taxpayers
		2,411,453						607,591			Gross Tax
		34,449,330						8,679,877			Gross Sales
											Tishomin
								5			Number of Taxpayers
								16,664			Gross Tax
								238,063			Gross Sales
											Тоссоро
											Number of Taxpayers
											Gross Tax
											Gross Sales
											Tremo
											Number of Taxpayers
											Gross Tax
											Gross Sales
											Tuni
								17	7	,	Number of Taxpayers
											Gross Tax
								327,006	6,365		
								4,671,513	187,375	)	Gross Sales
		_									Tupe
15	5			28	9	24			151		Number of Taxpayers
190,771	3,075,03			836,733	0	1,298			6,486,094		Gross Tax
2,749,774	49,662,14	9 5,574,579		11,953,333	0	18,547	4,606,715	289,778,621	97,798,879	)	Gross Sales
											Tutw
								4			Number of Taxpayers
								825			Gross Tax
								11,787			Gross Sales
			I .								
											Tylerto
		1						28	s	3	
		4 10,914						28 552,603	92,003		Tylertov  Number of Taxpayers  Gross Tax

Fiscal Year 2023		Agriculture,	Mining,							
	Total for	Forestry, Fishing,	Quarrying,	Utilities	Construction	Manufacturing	Wholesale	Retail Trade	Transportation &	Information
	City	and Hunting	Oil & Gas Extraction	J.III.	301101111011	g	Trade	1101411111440	Warehousing	
Union	Oity	und Hunting	Oli di Guo Extraction						warenousing	
Number of Taxpayers	64					4		34		
Gross Tax	1,667,714				56,928			1,231,721		
Gross Sales	23,826,319				813,251			17,596,017		
Utica	23,020,313				013,23	203,130		17,590,017		
	34							14		
Number of Taxpayers Gross Tax										
	446,799							336,710		
Gross Sales	6,609,646							5,036,949		
Vaiden										
Number of Taxpayers	35							16		
Gross Tax	549,556							442,360		
Gross Sales	7,852,241							6,320,863		
Vardaman										
Number of Taxpayers	31							20		
Gross Tax	867,232							713,198		
Gross Sales	13,189,711							10,754,108		
Verona										
Number of Taxpayers	64				7	6	8	26		
Gross Tax	1,407,810				48,233	58,666	80,718	962,698		
Gross Sales	20,314,607				689,042	838,081	1,247,177	13,861,799		
Vicksburg									·	
Number of Taxpayers	895		4		46	45	63	423		
Gross Tax	48,014,381		80,382		706,958	518,074	888,191	30,220,973		
Gross Sales	718,240,976		1,148,319		10,099,401	7,401,596	18,769,061	457,843,000		
Walls										
Number of Taxpayers	41							19		
Gross Tax	640,143				30,176	5		455,676		
Gross Sales	9,167,656				431,083			6,532,401		
Walnut	., . ,									
Number of Taxpayers	45							28		
Gross Tax	1,877,746							1,490,093		
Gross Sales	26,859,832							21,320,504		
Walnut Grove	20,000,002							21,020,004		
Number of Taxpayers	18							10		
Gross Tax								159,748		
	268,185									
Gross Sales	3,837,284							2,288,181		
Walthall										
Number of Taxpayers	4									
Gross Tax	200,926									
Gross Sales	2,870,375									
Water Valley										
Number of Taxpayers	143				6			78		
Gross Tax	3,449,777				42,492			2,498,044		
Gross Sales	49,418,843				607,026	251,433		35,781,963		
Waveland										
Number of Taxpayers	279				32		13			
Gross Tax	18,135,068				318,104	153,737	92,781	14,983,810	0	
Gross Sales	264,229,656				4,591,507	2,196,250	1,331,716	218,887,556	0	
Waynesboro										
Number of Taxpayers	305				12	2 19	19	161		
Gross Tax	13,607,157				161,830	68,124	289,973	9,760,758		
Gross Sales	203,297,309				2,311,852	1,280,100	7,524,074	144,652,789		
Webb										
Number of Taxpayers	22							14		
Gross Tax	351,846							226,248		
Gross Sales	7,262,828							3,880,243		
Weir										
Number of Taxpayers	5									
Gross Tax	167,159									
Gross Sales	2,387,985									
40	2,007,000				1			Vonus Annual P		

	Real Estate,	Professional,	Management of	Administrative Support,		Health Care &	Arts,				Fiscal Year 2023
Finance &	Rental &	Scientific, &	Companies &	Waste Management,	Educational	Social	Entertainment,	Accommodations	Other	Public	
Insurance	Leasing	Technical Services	Enterprises	& Remediation Services	Services	Assistance	& Recreation	& Food Services	Services	Administration	n
											Un
								7		5	Number of Taxpayers
								138,251	68,47	7	Gross Tax
								1,975,015	980,08	2	Gross Sales
											Ut
								8			Number of Taxpayers
								12,896			Gross Tax
								184,232			Gross Sales
											Vaio
								12		4	Number of Taxpayers
								45,666	8,91	8	Gross Tax
								652,369	127,40	12	Gross Sales
											Vardam
								5			Number of Taxpayers
								74,707			Gross Tax
								1,067,239			Gross Sales
											Verd
								6		6	Number of Taxpayers
								43,680			Gross Tax
								624,001	499,80		Gross Sales
								024,001	433,00		
5	14	10		10	,	,	3 19	104	_	:4	Vicksbi
										54	Number of Taxpayers
85,534	295,499			175,278		22					Gross Tax
1,221,908	4,346,687	725,544		2,503,967	(	319	9 2,163,967	7 141,143,193	24,396,80	3	Gross Sales
								_			W
								5			Number of Taxpayers
								4,055			Gross Tax
								57,935			Gross Sales
											Wal
								7		4	Number of Taxpayers
								207,290			Gross Tax
								2,961,291	195,31	3	Gross Sales
											Walnut Gro
											Number of Taxpayers
											Gross Tax
											Gross Sales
											Walti
											Number of Taxpayers
											Gross Tax
											Gross Sales
											Water Val
								26		9	Number of Taxpayers
								447,548	83,27	1	Gross Tax
								6,393,536	1,189,59	2	Gross Sales
											Wavel
	13	5					8	3 44	1	9	Number of Taxpayers
	129,963	11,117					4,039	9 1,557,212	284,70	13	Gross Tax
	2,127,312	158,819					57,693	3 22,245,890	4,067,18	32	Gross Sales
											Waynesb
								46	2	:7	Number of Taxpayers
								1,768,075			Gross Tax
								25,258,218			Gross Sales
								_0,200,210	3,.5.,00	-	We We
								4			Number of Taxpayers
								·			Gross Tax
								4,370			
								62,429			Gross Sales
											V
											Number of Taxpayers
											Gross Tax
											Gross Sales

Fiscal Year 2023		Agriculture,	Mining,							
	Total for	Forestry, Fishing,	Quarrying,	Utilities	Construction	Manufacturing	Wholesale Trade	Retail Trade	Transportation &	Information
	City	and Hunting	Oil & Gas Extraction						Warehousing	
Wesson										
Number of Taxpayers	52						6	26		
Gross Tax	1,221,588						18,612	831,446		
Gross Sales	17,520,876						265,892	11,928,894		
West										
Number of Taxpayers	6							4		
Gross Tax	88,352							40,635		
Gross Sales	1,262,175							580,504		
West Point										
Number of Taxpayers	350				21	21	14	154		
Gross Tax	15,252,824				322,398	238,052	153,435	10,128,658		
Gross Sales	225,585,766				4,605,690	3,856,688	2,194,390	151,724,599		
Wiggins										
Number of Taxpayers	229				15	9	10	110		
Gross Tax	14,738,906				354,108	141,013	263,306	10,818,307		
Gross Sales	222,356,133				5,058,681	4,793,060	4,008,985	163,321,506		
Winona										
Number of Taxpayers	166				8	10	7	76		
Gross Tax	6,098,920				11,996	193,298	296,453	3,200,703		
Gross Sales	96,548,095				171,369	2,761,405	6,794,572	46,047,344		
Winstonville										
Number of Taxpayers	5									
Gross Tax	17,745									
Gross Sales	253,498									
Woodland										
Number of Taxpayers	8							5		
Gross Tax	561,443							333,775		
Gross Sales	10,969,677							7,714,301		
Woodville										
Number of Taxpayers	73					4		46		
Gross Tax	1,934,581					29,757		1,423,391		
Gross Sales	29,141,128					425,104		21,516,290		
Yazoo City						,		,,-,		
Number of Taxpayers	360				24	15	22	165		
Gross Tax	13,213,012				98,330	140,456	838,148	8,636,492		
Gross Sales	218,634,302				1,637,604	3,024,541	32,801,387	131,135,151		
Total For Cities					1,001,001	-,,,,	0=,00.,000	,,		
Number of Taxpayers	57,914	169	148	260	3,265	2,918	4,462	26,354	317	399
Gross Tax	\$3,168,992,746	\$1,270,451	\$5,737,541	\$78,652,271	\$66,787,380	\$50,892,463	\$185,236,955	\$1,959,420,730	\$3,261,667	\$110,715,40
Gross Sales	\$47,631,614,641	\$23,073,684		\$1,123,628,448	\$962,875,155		\$3,239,853,401	\$29,580,160,821		\$1,581,648,67
Non City	¢ 11,00 1,0 1 1,0 1 1	Ψ20,070,001	ψο 1,00 1,000	<b>\$1,120,020,110</b>	\$552,575,155	\$000, <u>E</u> 22, 102	ψ0,200,000,101	ψ20,000,100,021	Ų 11, 110,200	ψ1,001,010,01
Number of Taxpayers	37,716	295	446	513	8,255	2,779	4,484	10,958	274	76
Gross Tax	\$935,634,277	\$1,189,455	\$7,340,009	\$17,034,870	\$273,829,595	\$33,436,826	\$87,016,618	\$259,085,842	\$2,988,430	\$85,292,99
Gross Sales	\$17,140,530,288	\$17,910,076	\$125,033,629	\$243,358,142	\$6,919,609,158		\$1,546,510,838	\$3,925,761,302		\$1,218,698,62
Total For State	\$17,140,000,200	ψ17,310,070	ψ120,000,029	ψ2-10,000, 14Z	\$0,0 10,000, 100	ψοσο,σ11,π24	ψ1,040,010,000	ψ0,020,101,302	ψ01,002,30 <del>4</del>	↓ 1,2 10,000,02
Number of Taxpayers	95,630	464	594	773	11,520	5,697	8,946	37,312	591	1,16
									\$6,250,098	
Gross Tax	\$4,104,627,023	\$2,459,906	\$13,077,550	\$95,687,142	\$340,616,975	\$84,329,288	\$272,253,573	\$2,218,506,571		\$196,008,40
Gross Sales	\$64,772,144,928	\$40,983,760	\$206,998,498	\$1,366,986,590	₽1,882,484,313	\$1,393,733,826	\$4,786,364,239	\$33,505,922,123	\$98,152,163	\$2,800,347,29

	Real Estate,	Professional,	Management of	Administrative Support,		Health Care &	Arts,				Fiscal Year 2023
Finance &	Rental &	Scientific, &	Companies &	Waste Management,	Educational	Social	Entertainment,	Accommodations	Other	Public	
Insurance	Leasing	Technical Services	Enterprises	& Remediation Services	Services	Assistance	& Recreation	& Food Services	Services	Administration	
											Wesso
								7	7		Number of Taxpayers
								40,526	33,576	i	Gross Tax
								578,942	479,662	!	Gross Sales
											Wes
											Number of Taxpayers
											Gross Tax
											Gross Sales
											West Poi
		6		7		4	. 8	64	36		Number of Taxpayers
		1,751		35,412		0			570,632		Gross Tax
		25,009		505,887		0					Gross Sales
		23,009		303,007		0	1,433,090	32,344,242	0,332,278	'	
		-						0.5			Wiggin
	8	7		4				35			Number of Taxpayers
	73,708	7,210		54,429				1,655,883			Gross Tax
	1,052,971	103,000		777,551				23,655,475	6,312,807		Gross Sales
											Winon
	5							32	14		Number of Taxpayers
	478,982							933,155	416,254		Gross Tax
	13,194,100							13,330,788	6,011,080	1	Gross Sales
											Winstonvill
											Number of Taxpayers
											Gross Tax
											Gross Sales
											Woodlan
											Number of Taxpayers
											Gross Tax
											Gross Sales
											Woodvill
								9			Number of Taxpayers
								129,413	51,902		Gross Tax
								1,848,758	741,463		Gross Sales
								1,212,122	,		Yazoo Cit
	4						7	80	24		Number of Taxpayers
	207,960						10,938		170,854		Gross Tax
	2,970,852						156,263		2,482,313		Gross Sales
	2,970,032						130,200	20,341,323	2,402,310	<u> </u>	
220	1.004	4 400	00	040	204	F0.4	4.070	0.700	4.000	104	Total For Citie
239	1,091	1,100				534 \$216.061					Number of Taxpayers
\$2,768,040	\$36,924,522		\$146,213						\$129,695,929		Gross Tax
\$39,706,242	\$583,413,543	\$148,346,808	\$2,102,531	\$457,934,526	\$78,745	\$3,099,442	\$138,618,323	\$0,870,616,494	\$1,871,704,628	\$07,446,649	Gross Sales
.=-											Non Cit
153	1,223										Number of Taxpayers
\$6,984,860	\$65,178,710	\$11,029,122							\$30,082,810		Gross Tax
\$103,390,238	\$1,008,080,676	\$159,961,491	\$910,852	\$307,688,623	\$118,693	\$748,421	\$53,888,103	\$428,168,750	\$441,552,452	\$2,595,893	Gross Sales
											Total For Stat
392	2,314	2,227	31	2,020	274	683	2,236	11,548	6,634	208	Number of Taxpayers
\$9,752,900	\$102,103,233	\$21,412,515	\$209,973	\$52,868,472	\$13,821	\$269,350	\$13,406,237	\$510,798,938	\$159,778,739	\$4,823,342	Gross Tax
\$143,096,480	\$1,591,494,219	\$308,308,299	\$3,013,383	\$765,623,149	\$197,438	\$3,847,862	\$192,506,426	\$7,298,785,245	\$2,313,257,080	\$70,042,542	Gross Sales

Fiscal Year 2023		Agriculture,	Mining,							
1.000.100.2020	Total for	Forestry, Fishing,	Quarrying,	Utilities	Construction	Manufacturing	Wholesale Trade	Retail Trade	Transportation &	Information
	County	and Hunting	Oil & Gas Extraction						Warehousing	
Adams	- County	una naming	OII G GEO ZALIGOLO.							
Number of Taxpayers	1,174	8	43	2	70	55	62	485	6	s
Gross Tax										1 170 070
	41,193,092		408,613	835,707	2,740,184	882,955		22,926,200	43,514	1,178,870
Gross Sales	642,386,471	74,199	5,876,084	11,938,674	62,281,029	12,621,530	33,016,503	351,540,890	621,630	16,840,998
Alcorn		_		_						
Number of Taxpayers	958		1	7	63	65		465		4
Gross Tax	49,546,010	0	0	1,115,033	3,553,226	827,563	2,477,830	31,860,180	88,935	1,046,286
Gross Sales	773,527,886	0	0	15,929,037	88,404,474	11,972,180	43,823,393	473,645,553	1,277,034	14,946,94
Amite										
Number of Taxpayers	257	9	1	7	36	14	14	111	0	
Gross Tax	5,157,129	9,995	17,939	141,952	892,208	53,766	439,332	2,778,949	0	228,722
Gross Sales	84,397,389	142,788	334,091	2,027,891	22,375,406	812,022	6,889,491	40,054,352	0	3,267,456
Attala										
Number of Taxpayers	476	2	2	10	45	24	31	219	7	2
Gross Tax	16,363,253	4,980	74,696	357,522	1,060,511	254,603	412,189	11,039,411	18,008	373,632
Gross Sales	252,362,893		2,134,183	5,107,453	23,968,027	3,896,703		163,943,853	257,263	5,337,606
Benton	,,	,	_,,	-,,		2,222,122	2,7.2.7,12.1	,		-,,
	120	3	0	0	10	11	12	69	2	
Number of Taxpayers Gross Tax	2 381 107		0	53 586		11 35 352				75 40
	2,381,197	1,150		53,586	707,769	35,352		1,291,081	9,621	75,134
Gross Sales	42,843,946	16,433	0	765,520	18,919,047	505,024	9,994	18,462,794	137,442	1,073,338
Bolivar										
Number of Taxpayers	1,039		0	15	76	48		439		6
Gross Tax	35,367,523	74,847	14,607	836,508	3,845,648	1,348,222	1,104,236	20,114,685	11,186	1,404,655
Gross Sales	602,527,260	1,455,852	417,346	11,950,114	91,888,473	23,391,786	45,702,663	309,884,992	159,803	20,066,504
Calhoun										
Number of Taxpayers	323	5	1	11	20	13	16	171	0	4
Gross Tax	8,246,553	29,927	15,797	201,059	1,143,728	113,388	450,764	5,412,421	1,201	247,579
Gross Sales	144,551,031	427,534	399,365	2,875,122	28,245,795	1,689,702	17,175,478	81,078,169	17,158	3,536,844
Carroll										
Number of Taxpayers	224	0	1	6	33	15	16	85	1	1
Gross Tax	2,824,309	0	86,930	45,562	1,135,613	84,558	23,283	1,028,913	0	69,981
Gross Sales	56,305,097	0	2,292,059	650,890	30,881,320	1,207,978		14,804,311	0	999,722
Chickasaw	,,		_,,	,		,,,,,	,	,	_	
Number of Taxpayers	460	4	2	10	37	26	33	225	4	
			1,080							404 404
Gross Tax	11,806,338			500,211	782,520	71,905	383,890	7,925,406	22,800	424,491
Gross Sales	191,196,373	0	15,436	7,145,878	18,635,160	1,633,521	6,529,646	122,630,264	325,715	6,064,156
Choctaw										
Number of Taxpayers	164	3	2	8	18	6		75	0	1
Gross Tax	3,141,071	2,244	0	79,194	724,060	10,093	21,453	1,598,138	0	205,394
Gross Sales	53,363,253	32,058	0	1,131,346	18,311,448	144,191	318,335	23,315,009	0	2,934,204
Claiborne										
Number of Taxpayers	167	0	0	5	10	6	10	64	4	1
Gross Tax	2,844,703	0	0	51,052	541,469	1,493	670	1,467,064	9,390	141,653
Gross Sales	47,840,044	0	0	729,310	14,920,770	21,328	9,570	20,973,982	134,144	2,023,611
Clarke										
Number of Taxpayers	335	7	8	8	27	13	18	150	1	2
Gross Tax	7,808,137		15,771	312,487	1,203,910	109,831	192,475	3,556,306		230,504
Gross Sales	127,757,690		225,303	4,464,096	31,886,868	2,023,212		51,203,837	43,158	3,292,914
Clay	2. ,. 3. ,000	,240	220,030	, ,	1.,250,000	_,0,_12	_,. 50,004	1.,200,007	.5,.50	-,,,,,,,,
Number of Taxpayers	492	5	1	3	34	30	21	210	3	
										044.000
Gross Tax	17,417,370		0	434,446		330,756		10,978,804	102	944,388
Gross Sales	265,980,122	315,075	0	6,206,368	25,970,618	5,236,440	2,589,604	163,869,546	1,453	13,491,257
Coahoma										
Number of Taxpayers	641		1	13	23	32	43	286	6	7
Gross Tax	19,334,980	4,915	45,866	621,409	1,419,825	329,590	1,214,674	10,372,470	205,988	981,523
Gross Sales	333,945,578	70,208	662,761	8,877,269	39,104,540	10,032,977	42,993,940	155,816,732	2,942,685	14,021,764
Copiah										
Number of Taxpayers	643	3	5	9	62	34	32	280	7	6
Gross Tax	18,349,938	0	30,073	450,040	1,822,070	343,954	585,176	11,630,138	109,133	614,032
Gross Sales	284,193,355		429,620	6,429,147	43,391,949	4,949,916		170,797,094	1,559,036	8,771,885
5.555 Odio5	204, 100,000		720,020	5,725,147	10,001,048	7,040,010	0,000,127	Iruna A auray	1,000,000	5,771,00

	Real Estate,	Professional,	Management of	Administrative Support,		Health Care &	Arts,				Fiscal Year 2023
inance &	Rental &	Scientific, &	Companies &	Waste Management,	Educational	Social	Entertainment,	Accomodations	Other	Public	
nsurance	Leasing	Technical Services	Enterprises	& Remediation Services	Services	Assistance	& Recreation	& Food Services	Services	Administration	
											Adan
3	22	19	0	29	2	9	23	238	87	3	Number of Taxpayers
0	699,403	57,945	0	1,557,211	0	0	160,522	5,950,817	1,620,062	0	Gross Tax
0	13,657,681	827,792	0	22,245,865	0	0	2,293,174	85,011,676	23,538,744	0	Gross Sales
											Alco
7	17	8	0	12	1	8	15	122	84	0	Number of Taxpayers
428	485,370	22,118	0	169,062	0	0	47,995	6,096,583	1,755,401	0	Gross Tax
6,118	7,804,007	315,970	0	2,415,174	0	0	685,645	87,094,042	25,208,319	0	Gross Sales
											Ami
0	1	3	0	6	0	1	5	28	20	0	Number of Taxpayers
1,473	11,572	6,560	0	47,168	0	0	5,780	239,820	281,895	0	Gross Tax
21,036	165,309	93,708	0	675,678	0	0	82,570	3,425,997	4,029,593	0	Gross Sales
											Atta
1	8	5	0	6	1	2	4	67	39	1	Number of Taxpayers
0	102,987	6,489	0	91,573	0	0	1,423	1,810,082	754,525	620	Gross Tax
0	1,471,245	92,698	0	2,642,625	0	0	20,333	25,858,320	10,818,467	8,853	Gross Sales
											Bento
0	0	1	0	1	0	0	0	10	7	2	Number of Taxpayers
0	610	0	0	743	0	0	1,038	69,282	111,028	24,105	Gross Tax
0	8,709	0	0	10,613	0	0	14,824	989,737	1,586,114	344,357	Gross Sales
	.,								, ,	. ,	Boliva
4	11	12	1	13	5	8	31	166	61	2	Number of Taxpayers
174,114	258,551	78,205		217,111	0	11,898	120,399		1,205,173		
2,487,340	3,974,542		19,295	3,101,580	0		1,719,986		20,063,889		Gross Sales
2, 101,010	0,011,012	1,111,210	10,200	5, 10 1,000	ŭ	100,010	1,7 10,000	01,000,002	20,000,000	v	Calhou
0	0	3	0	2	0	1	2	48	24	2	Number of Taxpayers
0	711		0		0	0	2,073				Gross Tax
				7,022					158,859		
0	10,162	10,488	0	100,320	0	0	29,611	6,527,429	2,365,454	62,400	Gross Sales
		_		_							Carro
1	4			7	1	0	1		19		Number of Taxpayers
0	0		0	91,442	0	0	0		118,450		
0	0	204,282	0	1,306,316	0	0	0	1,789,663	1,704,318	0	
											Chickasa
0	9		0	2	0		10		36		Number of Taxpayers
0	12,505	5,319		121	0	0	42	1,039,261	623,342	13,445	Gross Tax
0	178,638	75,986	0	1,731	0	0	600	14,846,580	12,920,992	192,071	Gross Sales
											Chocta
0	1	1	0	3	1	1	2	16	18	1	Number of Taxpayers
0	58,307	299	0	22,191	0	585	10,502	222,221	180,948	5,442	Gross Tax
0	832,963	4,271	0	317,008	0	8,356	150,027	3,174,590	2,611,708	77,739	Gross Sales
											Claiborr
0	0	0	0	6	0	1	5	45	9	1	Number of Taxpayers
0	1,422	34	0	101,233	0	0	215	458,290	70,719	0	Gross Tax
0	20,317	488	0	1,446,185	0	0	3,075	6,546,997	1,010,266	0	Gross Sales
											Clari
0	5	6	0	4	1	1	3	43	35	3	Number of Taxpayers
0	952	1,031,596	0	13,337	0	0	26,990	812,073	280,076		Gross Tax
0	13,598		0	190,534	0	0	385,570		4,001,086		Gross Sales
	,	,,.		,			,	,	,,,	,	Cla
2	4	8	0	10	2	5	12	96	42	2	Number of Taxpayers
305	4,889		0	80,170	0		105,391		653,232		Gross Tax
						0					
4,362	69,846	30,953	0	1,145,282	0		1,505,580	35,465,896	9,538,926	538,916	Gross Sales
_			_	-		_					Coahon
2	11			9	1	2	18		59		Number of Taxpayers
32,785	269,595		0	196,913	0		129,143		702,100		Gross Tax
468,364	4,105,100	115,486	0	2,813,047	0	0	1,844,906	35,628,745	10,074,374	4,372,679	Gross Sales
											Copi
3	6	10	0	12	1	5	5	90	69	4	Number of Taxpayers
608	15,330	39,762	0	26,483	0	0	3,428	2,192,959	485,583	1,168	Gross Tax
8,689	219,003	568,022	0	378,333	0	0	48,968	31,327,991	6,936,894	16.680	Gross Sales

Fiscal Year 2023		Agriculture,	Mining,							
	Total for	Forestry, Fishing,	Quarrying,	Utilities	Construction	Manufacturing	Wholesale Trade	Retail Trade	Transportation &	Information
	County	and Hunting	Oil & Gas Extraction			_			Warehousing	
Covington										
Number of Taxpayers	478	6	4	4	49	32	29	224	5	1
Gross Tax	16,615,234	5,104	32,509	143,699	1,429,499	123,432	523,346	10,660,235	91,670	287,547
Gross Sales	274,941,723	72,912	646,702	2,052,846	33,466,497	1,876,650	12,279,055	171,466,112	1,309,568	4,107,819
Desoto										
Number of Taxpayers	4,765	17	4	12	378	312	602	1,942	34	40
Gross Tax	303,156,910	137,840	89,264	7,902,369	21,143,143	3,865,181	13,369,894	178,013,096	102,722	7,942,180
Gross Sales	4,604,973,669	1,969,146	1,275,195	112,890,981	469,714,077	55,398,390	210,912,254	2,628,088,829	1,501,738	113,459,710
Forrest										
Number of Taxpayers	2,435	10	4	8	196	124	161	1,101	19	13
Gross Tax	129,224,931	46,312	173,566	3,809,659	12,518,091	3,004,262	11,689,480	65,723,187	59,880	5,330,746
Gross Sales	2,129,929,730	661,606	2,479,513	54,423,698	309,081,199	43,020,251	221,898,212	1,035,642,971	855,435	76,153,519
Franklin										
Number of Taxpayers	154	3	4	4	17	8	7	70	5	4
Gross Tax	3,568,518	5,273	42,974	96,732	576,245	26,060	4,308	2,041,906	37,856	465,075
Gross Sales	57,562,961	75,335	648,850	1,381,882	14,769,779	372,291	61,547	29,181,587	540,806	6,643,934
George										
Number of Taxpayers	534		0	6		40		239		4
Gross Tax	25,235,158		0	1,090,398	2,161,233	393,876		16,303,086		567,373
Gross Sales	402,241,388	594,299	0	15,577,121	52,791,726	5,902,134	24,559,209	245,696,194	50,127	8,105,333
Greene										
Number of Taxpayers	194	6	0	6		12		80		2
Gross Tax	4,629,091	112	0	95,040		87,997	12,898	2,948,626		177,476
Gross Sales	73,355,419	1,600	0	1,357,712	17,476,712	1,361,978	184,251	42,188,810	0	2,535,364
Grenada										
Number of Taxpayers	755		1	4	60	44		346		5
Gross Tax	38,583,198		251,573	690,921	3,705,239	363,370		24,197,967	20,243	794,273
Gross Sales	642,844,549	0	6,231,292	9,870,304	95,098,887	5,674,530	36,299,659	378,253,157	289,182	11,346,750
Hancock	1.054			-	400	70	50	450	47	
Number of Taxpayers	1,254		3	7		76		459		4 400 005
Gross Tax	51,298,743		44,106	1,924,867	7,471,375	1,088,561	144,922	25,928,826		1,493,235 21,331,927
Gross Sales	830,982,215	310,375	1,124,023	27,498,102	187,793,129	15,550,867	2,076,577	379,780,707	15,926,004	21,331,921
Harrison  Number of Taxpayers	5,895	18	15	12	562	266	346	2,404	47	41
Gross Tax	371,778,536		15 300,693	13 8,701,379	26,059,021	6,643,281	20,291,106	198,340,660		10,263,748
Gross Sales	5,742,019,928	287,802	4,969,222	124,305,421	598,672,470	101,685,802		2,996,911,848		146,624,967
Hinds	3,742,019,920	207,002	4,909,222	124,303,421	390,072,470	101,000,002	304,434,300	2,990,911,040	13,312,146	140,024,907
Number of Taxpayers	6,864	14	21	22	480	314	1,149	2,715	32	50
Gross Tax	301,561,623		403,479	16,118,626		3,914,134	19,156,122	144,588,595		30,689,078
Gross Sales	4,814,898,549		6,297,586	230,266,088	624,307,848	56,557,015		2,265,258,013		438,415,403
Holmes	4,014,000,040	241,570	0,207,000	200,200,000	024,007,040	00,007,010	010,140,000	2,200,200,010	1,040,007	400,410,400
Number of Taxpayers	400	3	4	13	25	15	33	202	3	0
Gross Tax	7,231,258		75,722	173,210		112,073		4,191,275		331,703
Gross Sales	120,853,371	35,071	1,723,831	2,474,427	24,651,726	1,601,039	5,246,905	61,265,191	901,192	4,738,615
Humphreys	,,		1,1 = 2,22 1	_,,	_ ,,,,,,,,	,,,,,,,,,	5,212,022	,,	,	,,,,,,,,,
Number of Taxpayers	206	2	1	5	15	10	12	94	1	4
Gross Tax	3,431,627	2,839	11,336	85,160		19,622		1,934,827	7,171	305,720
Gross Sales	57,464,557	81,109	250,926	1,216,573		337,001	4,416,537	29,551,992		4,367,423
Issaquena	, , , , , ,			, .,.	.,,	,	, ,,,,,	.,	, , , , ,	, , ,
Number of Taxpayers	18	0	0	1	1	0	5	9	1	0
Gross Tax	465,816		0	6,955		0		29,668		14,014
Gross Sales	12,680,641	18,682	0	99,357	11,633,957	0		423,829		200,194
Itawamba										
Number of Taxpayers	538	1	1	9	49	48	34	233	4	2
Gross Tax	16,434,836	0	0	263,461	1,764,982	231,384	448,945	10,569,081	20,737	370,680
Gross Sales	263,101,837		0	3,763,722		3,707,234	7,077,213	158,748,938		5,295,433
Jackson										
Number of Taxpayers	3,327	9	5	9	291	181	158	1,444	18	21
Gross Tax	133,642,318	140,416	87,667	2,489,997	12,898,392	1,804,693	2,144,867	79,996,382		5,016,059
Gross Sales	2,080,088,943		1,944,222	35,571,382		25,782,513		1,184,168,232		71,657,985
			· · · · · · · · · · · · · · · · · · ·							

Fiscal Year 2023				Arts,	Health Care &		Administrative Support,	Management of	Professional,	Real Estate,	
	Public	Other	Accomodations	Entertainment,	Social	Educational	-	Companies &	Scientific, &	Rental &	Finance &
	Administration	Services	& Food Services	& Recreation	Assistance	Services	& Remediation Services	Enterprises	Technical Services	Leasing	Insurance
Coving											
Number of Taxpayers		35	60	10	2	1	4	1	2	6	2
Gross Tax	,	1,224,896	1,619,824	243,381	0	0		0		30,822	16,109
Gross Sales	2,175,248	17,738,784	23,140,342	3,476,871	0	0	400,778	0	61,104	440,310	230,125
Des											
Number of Taxpayers		330	619	91	38	19		3		97	12
Gross Tax		11,173,482	48,531,508	1,214,500	0	0	3,701,416	785		4,343,519	71,434
Gross Sales	7,637,627	159,703,518	693,307,263	17,350,003	0	0	52,877,371	11,212	14,570,650	63,285,226	1,020,480
For											
Number of Taxpayers		161		72	19	13	46	1		47	14
Gross Tax		6,182,463	15,939,057	342,215	0	0		0		2,154,005	50,466
Gross Sales	5,028,277	88,479,468	227,700,812	4,888,780	0	0	15,444,197	0	11,078,837	32,372,014	720,942
Fran											
Number of Taxpayers		10		4	1	0		0		0	0
Gross Tax		74,485	172,209	1,415	0	0		0		382	0
Gross Sales	26,876	1,064,071	2,460,132	20,218	0	0	291,776	0	18,416	5,460	0
Geo											
Number of Taxpayers		46		6	3	2		0		11	2
Gross Tax	3,808	869,611	2,431,507	5,398	0	0		0		21,898	9,951
Gross Sales	54,395	12,440,802	34,735,812	77,111	0	0	1,043,493	0	158,633	312,834	142,164
Gre											
Number of Taxpayers		19		6	1	0		0		3	1
Gross Tax		250,350	216,639	87,320	0	0		0		5,949	0
Gross Sales	69,885	3,579,541	3,094,840	1,247,423	0	0	2,921	0	169,396	84,986	0
Gren					_			_			
Number of Taxpayers		72		15	5	2		0		12	3
Gross Tax	0	1,613,555	4,185,101	49,980	0	0		0		822,745	1,569
Gross Sales	0	23,099,396	59,787,162	714,000	0	0	3,811,016	0	219,422	12,127,382	22,409
Hanc					_	_		_			
Number of Taxpayers		85	234	39	7	2		0		50	3
Gross Tax		1,115,116	9,657,112	109,779	0	0		0		250,038	722,614
Gross Sales	1,162,565	16,041,325	137,954,205	1,568,269	0	0	7,232,504	0	1,446,642	3,861,938	10,323,056
Harri											
Number of Taxpayers		474		162	47	10		3	104	234	14
Gross Tax		15,306,482	70,507,688	3,053,476	8,657	0	3,833,519	0	599,373	6,394,104	382,604
Gross Sales	3,172,591	219,332,131	1,007,252,222	43,621,089	123,676	0	60,324,426	0	9,809,641	101,494,139	5,465,767
Hi											
Number of Taxpayers		493	946	118	39	34		3		107	14
Gross Tax		12,049,741	36,701,248	950,874	51,698	0	3,820,091	306		4,606,675	176,956
Gross Sales	14,136,928	172,739,493	524,345,541	14,322,366	738,543	0	54,574,577	4,366	21,102,640	77,580,929	2,527,947
Holr Number of Taxpayers	2	27	E9	4	2		4	0	4	2	4
			58	4	0	1					1
Gross Tax		707,878	381,865	594	-	0		0		11,662	305
Gross Sales	1,431,760	10,184,073	5,455,217	8,480	0	0	917,620	0	44,430	169,440	4,356
Humphr	0	45	24	7	0				2	0	
Number of Taxpayers		15		7	0	0		0		0	1
Gross Tax		87,061	325,894	2,879	0	0		0		0	302
Gross Sales	0	1,370,022	4,655,629	41,126	0	0	1,197,363	0	1,418	0	4,318
Issaqui	_			_				_	_	_	_
Number of Taxpayers		1 000		0	0	0		0		0	0
Gross Tax		1,006	0	0	0	0		0		0	0
Gross Sales	0	28,662	0	0	0	0	0	0	0	0	0
Itawan				-	-	ا	-	_	-	_	
Number of Taxpayers		48		8	2	3				3	1
Gross Tax		471,490	2,077,264	57,317	0	0	82,281	0		8,469	19,099
Gross Sales	0	6,741,502	29,675,196	818,816	0	0	1,175,448	0	709,241	120,985	272,841
Jack											
Number of Taxpayers		237		93	26	6		0		85	7
Gross Tax		4,754,385		593,852	1,552	0	1,406,722	0	217,380	992,301	118,408
Grace Salas	1,326,873	67,940,511	297,444,799	8,483,607	22,165	0	20,096,027	0	3,105,431	15,764,529	1,691,545

Fiscal Year 2023		Agriculture,	Mining,							
	Total for	Forestry, Fishing,	Quarrying,	Utilities	Construction	Manufacturing	Wholesale Trade	Retail Trade	Transportation &	Information
	County	and Hunting	Oil & Gas Extraction						Warehousing	
Jasper										
Number of Taxpayers	292	4	6	10	36	23	17	130	1	3
Gross Tax	8,669,701	2,275	58,881	182,719	1,489,867	493,966	274,859	4,480,339	55,653	458,288
Gross Sales	144,217,899	32,500	1,285,929	2,610,274	37,025,926	7,564,723	4,660,371	65,422,551	795,042	6,546,965
Jefferson										
Number of Taxpayers	139	2	0	4	7	11	6	64	0	1
Gross Tax	2,167,327	4,109	458	553,289	434,119	7,042	39,783	897,241	0	103,070
Gross Sales	37,341,429	58,706	13,072	7,904,135	12,268,745	100,604	568,322	13,123,772	0	1,472,424
Jefferson Davis										
Number of Taxpayers	229	3	1	5		9		112		(
Gross Tax	4,599,344	0	232,710	104,195		15,154		2,500,359	0	159,644
Gross Sales	78,566,381	0	6,214,635	1,488,496	23,598,829	216,490	1,425,705	36,135,865	0	2,280,635
Jones	4.050			00	400	400		754	44	4.6
Number of Taxpayers	1,858		55	20		129		754	14	13
Gross Tax	87,816,913		4,525,465	2,241,358	6,222,130	3,119,102		46,941,700	146,560	2,461,855
Gross Sales	1,384,880,633	1,588,498	65,853,855	32,019,406	140,428,034	58,572,370	106,468,617	718,894,971	2,093,707	35,169,356
Kemper	140	3	0	4	14	٥	4.4	64	0	
Number of Taxpayers Gross Tax	142 3,143,640		0	72,575		12,003		1,475,239	0	77,978
Gross Sales	64,112,190	0	0	1,036,787		189,253		22.661.696		1,113,965
Lafayette	64,112,190	0	0	1,030,767	33,561,658	109,255	2,707,200	22,001,090	0	1,113,965
Number of Taxpayers	1,600	8	1	10	187	71	57	607	5	20
Gross Tax	96,938,784	14,659	0	2,144,868		1,806,997	1,629,211	50,310,235		3,704,760
Gross Sales	1,522,171,453		0	30,640,969	260,145,576	26,922,276		748,042,876		52,925,142
Lamar	1,022,111,100	200,120	· ·	00,010,000	200,110,010	20,022,270	21,011,201	7 10,012,010	7 , 0	02,020,112
Number of Taxpayers	1,734	15	8	11	157	109	99	797	7	16
Gross Tax	101,516,666		89,602	396,091	4,539,267	1,360,560		70,336,480	88,353	1,012,329
Gross Sales	1,555,577,871	148,748	1,280,024	5,658,439	108,588,788	19,587,049		1,051,364,524	1,262,180	14,461,838
Lauderdale										
Number of Taxpayers	2,112	3	2	16	168	104	133	920	16	14
Gross Tax	111,881,313	359	27,636	2,756,814	7,443,491	2,334,937	9,427,282	62,605,693	195,988	3,345,002
Gross Sales	1,751,146,869	5,130	403,231	39,383,064	184,025,953	33,743,541	147,282,931	946,913,787	2,799,830	47,785,742
Lawrence										
Number of Taxpayers	308	3	1	7	30	23	12	138	2	1
Gross Tax	5,672,025	20,802	16,889	122,068	695,174	35,471	91,399	3,466,418	1,763	155,966
Gross Sales	87,531,097	297,177	241,276	1,743,822	15,926,280	658,728	1,305,706	49,709,301	25,179	2,228,091
Leake										
Number of Taxpayers	410	3	2	10	46	19	23	195	2	4
Gross Tax	15,476,438	6,122	8,960	719,539	1,574,965	221,957	527,054	9,751,010	8,210	331,662
Gross Sales	251,673,269	87,464	128,005	10,279,135	37,528,086	3,199,568	11,558,309	150,786,269	117,288	4,738,031
Lee										
Number of Taxpayers	3,035	13	0	14	206	187	253	1,336	25	35
Gross Tax	185,605,606	312,773	0	3,306,962		3,462,276	15,380,104	109,532,274	138,386	8,101,669
Gross Sales	2,879,801,986	4,468,180	0	47,242,308	175,930,716	51,471,769	256,770,717	1,682,207,583	1,977,876	115,738,126
Leflore										
Number of Taxpayers	861		1	5		43		398		5
Gross Tax	37,518,553		75,037	1,206,678		812,700		21,241,102		1,695,153
Gross Sales	655,243,629	1,190,478	2,116,818	17,238,264	62,727,579	18,092,740	88,050,025	340,144,517	2,472,168	24,216,475
Lincoln		_		=					=	_
Number of Taxpayers	987	8	10	947.265		4 522 825		415		4.040.000
Gross Tax	49,163,530		472,272	817,365		1,523,835		29,811,731	8,870	1,048,208
Gross Sales	798,540,343	36,242	6,746,744	11,676,638	79,089,856	26,893,204	58,017,604	466,646,713	126,714	14,974,404
Lowndes  Number of Taxpayers	1,714	15	6	10	154	89	121	721	17	12
				2,634,922						1,997,276
Gross Tax Gross Sales	83,961,846 1,368,642,352		13,889	2,634,922 37,641,750		1,341,345		47,182,073 715 510 118		
Gross Sales Madison	1,000,042,352	210,132	198,410	31,041,150	212,439,403	19,913,215	121,563,143	715,510,118	1,741,073	28,532,52
	3,782	15	10	^	422	180	390	1 522	15	4
Number of Taxpayers	3,782 216,766,734			3 604 880				1,533		
Gross Tax Gross Sales	3,350,186,398		953,525 13,711,839	3,694,889 52,784,123		3,399,942 71,025,570		130,405,848 1,948,570,730		7,487,305 106,961,494
GIUSS SAIRS	3,330,100,398	029,452	13,711,039	JZ,104,1Z3	313,220,080	11,025,370	133,000,799	1,540,570,730	920,511	100,961,494

	Real Estate,	Professional,	Management of	Administrative Support,		Health Care &	Arts,				Fiscal Year 2023
Finance &	Rental &	Scientific, &	Companies &	Waste Management,	Educational	Social	Entertainment,	Accomodations	Other	Public	
Insurance	Leasing	Technical Services	Enterprises	& Remediation Services	Services	Assistance	& Recreation	& Food Services	Services	Administration	
											Jaspe
1	2	3	0	3	0	1	5	26	20	1	Number of Taxpayers
14,116	175,995	134	0	110,914	0	0	4,253	562,957	304,485	0	Gross Tax
201,652	2,514,213	1,920	0	1,584,488	0	0	60,760	8,042,237	5,868,347	0	Gross Sales
											Jefferso
0	0	2	0	0	0	0	1	25	15	1	Number of Taxpayers
0	0	3,670	0	111	0	0	0	100,879	23,556	0	Gross Tax
0	0	52,422	0	1,586	0	0	0	1,441,124	336,518	0	Gross Sales
											Jefferson Davi
1	1	0	0	2	0	2	2	29	27	2	Number of Taxpayers
5,725	11,676	110	0	4,771	0	0	2,590	395,438	78,830	4,242	Gross Tax
81,786	166,796	1,577	0	68,155	0	0	36,999	5,649,113	1,140,703	60,597	Gross Sales
											Jone
5	30	35	0	29	5	11	30	240	133	5	Number of Taxpayers
28,741	510,294	203,659	0	480,618	0	0	166,839	9,883,679	4,283,152	17,075	Gross Tax
410,584	7,979,758	2,909,417	0	6,865,972	0	0	2,387,634	141,194,994	61,799,527	243,934	Gross Sales
											Kempe
0	1	0	0	0	0	0	0	20	16	1	Number of Taxpayers
0	0	0	0		0	0			89,274		Gross Tax
0	0				0	0			1,329,493		Gross Sales
				-,,,,				.,,,,,,,,,,,,,,,,,,,,,,,,,,,,,,,,,,,,,,	.,,		Lafayette
11	43	83	0	43	8	21	39	280	104	. 2	Number of Taxpayers
11,601	480,352		0		0	20,063			2,881,599		
165,734	7,992,853		0		0		6,138,421		41,202,758		Gross Sales
100,701	1,002,000	.,,,,,,,,,,,,,,,,,,,,,,,,,,,,,,,,,,,,,,		10,120,020	v	200,011	0,100,121	200,012,000	, 2 0 2 , . 0 0	· ·	Lama
5	32	40	0	48	5	18	26	229	109	3	Number of Taxpayers
			0		0						Gross Tax
2,044	1,109,059					51,548			4,385,684		
29,196	26,137,453	2,875,076	0	12,921,013	0	736,400	4,358,638	201,018,047	62,676,659	10,611	Gross Sales
40	45					0.5	7.	240	474		Lauderdak
12	45				9	35			171		Number of Taxpayers
249,552	2,076,975		0		0	12,370	216,918		5,171,595		
3,565,027	39,223,036	2,624,374	0	12,369,765	0	176,713	3,098,824	213,817,831	73,928,090	0	
											Lawrence
1	1						5		33		Number of Taxpayers
9,020	1,503		0		0	0	6,147		363,597		Gross Tax
128,857	21,467	4,326	0	1,145,735	0	0	87,810	8,633,130	5,360,165	14,047	Gross Sales
											Leake
0	5				0	1	3		29		Number of Taxpayers
0	78,631	5,919	0	29,195	0	0	154	1,787,444	417,096	8,517	Gross Tax
0	1,123,300	84,564	0	417,070	0	0	2,206	25,534,909	5,967,393	121,671	Gross Sales
											Lee
19	74	73	0	44	10	30	83	406	222	5	Number of Taxpayers
501,807	3,974,806	621,584	0	935,595	0	1,298	375,843	22,399,761	8,255,555	12,861	Gross Tax
7,193,140	65,897,372	8,885,489	0	13,365,639	0	18,547	5,369,192	319,996,580	123,085,028	183,724	Gross Sales
											Leflore
3	12	. 11	2	10	1	8	26	138	53	2	Number of Taxpayers
318	769,492	67,789	0	63,050	0	19	26,267	3,982,075	1,824,598	0	Gross Tax
4,541	13,767,274	968,409	0	900,717	0	277	375,249	56,886,789	26,091,308	0	Gross Sales
											Lincol
3	19	21	0	25	5	3	15	114	113	2	Number of Taxpayers
10,578	358,617		0		5,512				3,448,417		Gross Tax
151,121	5,943,162				78,744	0			50,053,720		Gross Sales
	-,, -02	.51,700		-,,002	,		,500	.,,	- ,	· ·	Lownde
4	35	34	0	32	2	17	43	247	152	3	Number of Taxpayers
22,577	1,120,050								3,572,161		Gross Tax
322,524	17,158,045		0		0				51,085,661		Gross Sales
JZZ,JZ4	17,130,045	J,338,273		10,920,359	U	2,200	2,020,184	145,028,734	31,000,001	U	
44	22	450			47	40	20	400	040	•	Madiso
11	66					49			240		Number of Taxpayers
39,674	2,075,230		0		0	1,342			8,862,278		Gross Tax
566,778	32,285,035	16,573,666	0	22,646,347	0	19,178	7,383,025	436,268,473	126,656,184	3,957,116	Gross Sales

Fiscal Year 2023		Agriculture,	Mining,							
	Total for	Forestry, Fishing,	Quarrying,	Utilities	Construction	Manufacturing	Wholesale Trade	Retail Trade	Transportation &	Information
	County	and Hunting	Oil & Gas Extraction						Warehousing	
Marion										
Number of Taxpayers	685		24	11	55	51		295	4	3
Gross Tax	30,185,285		546,595	1,635,653		1,242,413		16,576,421	147,405	755,848
Gross Sales	485,054,790	56,864	7,808,496	23,366,477	71,288,121	19,327,909	36,845,488	249,753,013	2,107,954	10,797,825
Marshall										
Number of Taxpayers	850		2	4	85	59		383	12	2
Gross Tax	26,834,785		62,267	659,203		775,284		13,691,860	66,864	441,112
Gross Sales	469,189,578	315,034	889,534	9,417,192	173,939,927	13,805,691	8,260,612	198,028,487	983,295	6,301,605
Monroe		_								
Number of Taxpayers	883		5	11	94	53		393	5	8
Gross Tax	27,319,693		13,930	492,899		517,063		16,702,756	13,678	611,942
Gross Sales	439,586,983	2,635	199,001	7,041,410	77,484,513	8,434,178	17,465,284	249,076,184	195,403	8,742,032
Montgomery	000	_		•				440		
Number of Taxpayers	280		1	9		11		116		0
Gross Tax	8,087,905		38,996	204,369		195,799		3,875,028	130,008	283,093
Gross Sales	135,275,360	261,184	1,114,166	2,919,554	19,157,549	2,898,037	10,121,893	55,739,701	1,979,272	4,044,184
Neshoba		_								
Number of Taxpayers	653		2	2		28		309	3	3
Gross Tax	34,489,754		11,564	618,705		367,158		21,873,687	6,906	728,840
Gross Sales	589,826,775	6,131	165,194	8,838,637	74,074,102	6,568,819	61,916,898	354,219,233	98,664	10,412,000
Newton	470				4.5	00		005		
Number of Taxpayers	476		0	8		30		235	3	3
Gross Tax	14,061,345		0	236,060		103,494		8,367,345	10,633	332,966
Gross Sales	222,580,291	23,742	0	3,372,281	20,986,576	1,478,675	3,070,529	133,400,303	151,896	4,756,653
Noxubee	005	_		_		00	40	400		
Number of Taxpayers	305		1	7		28		128	2	400.004
Gross Tax	5,989,685		280	118,043		229,696		3,351,590	59,533	180,004
Gross Sales	97,768,453	181,009	3,996	1,686,322	20,494,862	6,417,811	1,851,924	48,408,536	850,474	2,571,485
Oktibbeha	4.400	_	0	40				405	0	40
Number of Taxpayers	1,162		0	12		60		465	6	12
Gross Tax Gross Sales	61,808,712		0	1,177,108		645,743		32,723,761	42,353	2,109,882 30,141,165
	974,735,310	228,109	U	16,815,832	170,037,039	9,261,545	28,557,390	482,728,351	605,047	30,141,105
Panola	017	6	-	0	78	43	60	409	7	_
Number of Taxpayers	917		52.440	8					7	1,100,321
Gross Tax	41,412,866		53,442	921,053		438,865		24,218,655	30,782	15,718,866
Gross Sales Pearl River	659,847,530	11,396	763,463	13,157,895	43,004,388	6,563,401	91,617,206	368,071,755	439,740	15,7 10,000
	1 221	12	12	9	120	0.5	110	E70	-	
Number of Taxpayers Gross Tax	1,331	77,674	13		128	422 565		578	26.075	1 146 490
Gross Sales	50,756,401 792,354,208		249,480 3,563,994	935,727 13,367,526		422,565 6,051,828		32,430,566 483,025,003	26,975	1,146,480
	792,334,200	1,109,030	3,303,884	13,307,320	03,929,079	0,031,020	70,440,121	463,023,003	385,361	16,378,281
Perry  Number of Taxpayers	205	1	0	3	36	17	8	98	1	
Gross Tax										126 105
Gross Sales	5,006,805 82,684,304		13,423	113,105 1,615,786		110,550		2,899,864 41,592,232	3,147	136,105 1,944,352
Pike	02,004,304	2,880,825	383,513	1,015,760	25,019,801	1,579,287	274,640	41,592,232	44,951	1,944,352
Number of Taxpayers	1 156		6	12	07	50	75	554	6	4
Gross Tax	1,156 53,228,812		6 189,131	12 1,506,442		58 534,407		554 30,193,721	6 27,744	1,208,335
Gross Sales	833,002,954	53,964	3,084,093	21,520,596		9,760,758		446,066,825	398,205	17,261,922
	033,002,934	33,904	3,004,093	21,320,390	05,700,090	9,700,738	120,004,003	440,000,023	390,203	17,201,922
Pontotoc  Number of Taxpayers	791	2	2	13	69	63	38	365	3	1
Gross Tax	29,576,610									EZE 070
			65,665	981,759		402,543		17,793,193	3,597	575,272
Gross Sales	472,078,159	145,593	938,076	14,025,123	71,911,591	6,104,526	26,893,315	259,899,812	51,384	8,218,168
Prentiss  Number of Taxpayers	589	2	2	12	48	28	22	298	1	
										440.450
Gross Tax	16,929,007	15,717	11,208	332,329		155,576		11,010,141	11,960	418,158
Gross Sales	254,327,771	224,522	160,779	4,747,560	26,049,105	2,464,746	5,134,391	159,527,296	170,862	5,973,691
Quitman	400			_		_				
Number of Taxpayers	162		0	70.004		3		79		0
Gross Tax	2,516,646		6,332	78,221	874,195	828		1,115,527	0	143,058
Gross Sales	49,195,046	0	180,903	1,117,437	24,463,034	11,822	956,547	16,652,587	0	2,043,692


	Real Estate,	Professional,	Management of	Administrative Support,		Health Care &	Arts,				Fiscal Year 2023
Finance &	Rental &	Scientific, &	Companies &	Waste Management,	Educational	Social	Entertainment,	Accomodations	Other	Public	
Insurance	Leasing	Technical Services	Enterprises	& Remediation Services	Services	Assistance	& Recreation	& Food Services	Services	Administration	
						_					Mario
3	11			12	0	2	13	83	59		Number of Taxpayers
0	242,375		71	95,003	0	0	99,393	2,599,177	1,343,712		
0	3,462,497	516,086	1,008	1,358,051	0	0	1,419,906	37,131,103	19,813,992	. 0	Gross Sales
4	0	0		44	4		40	407			Marsh
1	102.066			200.096	1	9	16		1 124 854		Number of Taxpayers
4,714	102,066		0	299,086 5,902,832	0	2,541	48,159	2,290,630	1,124,854		Gross Tax
67,347	1,458,081	111,857	0	5,902,032	0	36,294	687,991	32,723,286	16,079,170	101,341	Gross Sales Monro
3	13	13	1	14	0	11	13	118	67	, ,	Number of Taxpayers
3,913	82,446		,	117,474	0	0	28,881	2,853,192	1,337,977		Gross Tax
55,894	1,177,802		0		0	0	412,586	42,378,193	19,143,968		Gross Sales
00,004	1,177,002	1,000,711	ľ	1,070,201	· ·	•	412,000	42,070,100	10,140,000	4,100,000	Montgome
2	5	1	0	3	2	4	4	41	22	' 1	Number of Taxpayers
303	478,982			57,212	0		8,965	951,188	643,138		
4,333	13,194,100		0	817,320	0	0	128,070	13,588,397	9,254,558		Gross Sales
								.,,			Neshol
3	10	9	0	5	2	5	10	87	57	5	Number of Taxpayers
26,685	397,264		0	29,139	0	0	61,872	3,418,090	910,219		Gross Tax
381,215	9,451,152		0	416,274	0	0	883,890	48,829,860	13,040,066		Gross Sales
				<u>.</u>							Newto
0	10	7	0	17	2	3	7	51	31	1	Number of Taxpayers
0	133,992	1,716	0	1,277,739	0	3,484	66,686	1,326,101	1,061,567	1,357	Gross Tax
0	1,914,173	24,519	0	18,253,417	0	49,774	952,657	18,944,305	15,181,400	19,391	Gross Sales
											Noxube
0	3	4	0	4	0	0	2	45	30	0	Number of Taxpayers
0	3,585	5,169	0	37,389	0	0	0	598,582	378,509	0	Gross Tax
0	51,216	73,846	0	534,133	0	0	0	8,551,175	6,091,665	0	Gross Sales
											Oktibbeh
3	28	28	1	32	19	15	35	205	86	3	Number of Taxpayers
41,283	1,062,651	142,649	54,540	717,817	0	0	146,254	12,419,686	1,890,397	0	Gross Tax
589,754	16,128,337	2,037,848	779,147	10,254,524	1	0	2,089,349	177,423,575	27,058,296	0	Gross Sales
											Pano
1	22	8	0	24	1	2	20	130	74	. 5	Number of Taxpayers
0	570,442	70,818	0	1,397,465	0	0	145,104	4,620,147	1,107,536	301,228	Gross Tax
0	11,280,116	1,011,690	0	19,963,791	0	0	2,072,910	66,002,107	15,865,548	4,303,258	Gross Sales
											Pearl Riv
8	17	24	1	20	3	8	28	158	108	1	Number of Taxpayers
67,797	305,542	65,448	19	393,549	0	0	57,200	5,662,279	2,626,236	0	Gross Tax
968,531	4,811,803	934,970	270	5,622,125	0	0	817,146	80,889,696	38,050,845	0	Gross Sales
											Pen
0	1	0	0	3	0	3	0	16	17	1	Number of Taxpayers
0	1,658	0	0	15,462	0	0	0	318,513	178,013	0	Gross Tax
0	25,870	0	0	220,888	0	0	0	4,550,185	2,551,774	0	Gross Sales
											Pil
6	19	11	0	21	3	11	11	159	95	3	Number of Taxpayers
313	523,512	144,863	0	269,304	0	0	16,216	6,485,161	2,380,035	47,989	Gross Tax
4,467	8,142,652	2,069,469	0	3,847,405	0	0	231,652	92,645,150	35,376,672	685,564	Gross Sales
											Pontot
2	14	16	0	12	1	2	15	94	77	2	Number of Taxpayers
28,911	1,562,447	57,064	0	195,008	0	0	19,523	2,616,939	1,238,652	. 0	Gross Tax
413,009	24,116,918	815,205	0	2,785,825	0	0	278,904	37,384,837	18,095,871	0	Gross Sales
											Prenti
2	9	6	0	9	3	3	12	82	46	2	Number of Taxpayers
107	20,670	42,680	0	66,821	0	0	65,207	2,441,211	814,206	5,201	Gross Tax
1,530	302,883	609,715	0	954,590	0	0	931,523	34,874,448	11,853,426	346,705	Gross Sales
											Quitm
0	2	0	0	3	0	1	0	36	9	2	Number of Taxpayers
0	925	0	0	18,115	0	0	0	215,572	28,765	309	Gross Tax
0	13,209	0	0	258,780	0	0	0	3,079,596	413,023	1 116	Gross Sales

Fiscal Year 2023		Agriculture,	Mining,							
1.000.100.2020	Total for	Forestry, Fishing,	Quarrying,	Utilities	Construction	Manufacturing	Wholesale Trade	Retail Trade	Transportation &	Information
	County	and Hunting	Oil & Gas Extraction						Warehousing	
Rankin	,	<b>_</b>								
Number of Taxpayers	4,850	21	13	33	550	280	540	1,808	34	40
Gross Tax	317,284,898		277,424	4,494,731	21,788,464	7,382,879		165,786,775		9,904,539
Gross Sales	4,952,337,223		6,915,589	64,235,020	471,484,022	109,867,137		2,539,990,843		141,493,418
Scott	4,502,007,220	1,400,404	0,010,000	04,200,020	47 1,404,022	100,007,107	000,700,204	2,000,000,040	0,710,020	141,400,410
Number of Taxpayers	653	4	1	11	67	43	39	300	8	,
. ,										500 704
Gross Tax	25,813,714		6,945	476,168	3,801,824	429,776		15,699,138	80,078	566,731
Gross Sales	435,921,615	1,019	99,216	6,802,403	97,321,658	11,758,872	11,811,642	239,668,760	1,143,969	8,096,159
Sharkey						_				
Number of Taxpayers	116		0	2	12	3		49	1	(
Gross Tax	3,213,025		0	83,355	438,097	3,592		1,502,348	16,609	122,343
Gross Sales	81,046,577	0	0	1,190,781	12,183,980	55,905	38,269,618	21,884,690	237,273	1,747,762
Simpson										
Number of Taxpayers	681	6	6	12	83	26	46	298	3	2
Gross Tax	24,290,033	34,445	67,180	412,197	3,846,306	174,490	1,003,021	13,835,015	6,424	744,939
Gross Sales	375,014,528	492,065	959,717	5,888,534	73,870,094	2,941,349	19,460,234	201,076,153	91,774	10,641,993
Smith										
Number of Taxpayers	223	3	3	12	37	17	12	89	2	C
Gross Tax	6,121,407	204,237	53,245	1,364,006	636,060	41,153	20,877	2,898,360	0	186,487
Gross Sales	103,160,185	2,917,669	1,521,281	19,485,797	15,442,823	587,905	298,246	49,472,359	0	2,664,101
Stone										
Number of Taxpayers	436	6	2	4	58	29	23	183	0	2
Gross Tax	17,535,993		0	489,733	1,370,305	207,346		12,067,225	0	439,634
Gross Sales	275,821,542		0	6,996,192	32,326,857	5,764,248		181,276,538		6,280,486
	275,621,542	21,151	U	0,990,192	32,320,657	5,764,246	5,232,624	101,270,530	U	0,200,400
Sunflower	500			_		40	20	0.47		
Number of Taxpayers	566		0	7	46	19		247	6	4
Gross Tax	17,222,485		16,710	596,546		358,130		9,723,851	47,780	838,081
Gross Sales	298,486,803	505,342	477,442	8,522,083	46,106,589	8,799,861	37,173,853	146,756,175	682,576	11,972,585
Tallahatchie										
Number of Taxpayers	241	5	0	6	20	12	13	116	0	0
Gross Tax	3,893,143	4,859	2,843	154,108	626,074	100,681	305,314	1,972,715	0	239,207
Gross Sales	70,942,790	69,421	81,239	2,201,539	17,002,801	4,816,585	6,085,516	29,822,779	0	3,417,241
Tate										
Number of Taxpayers	666	1	1	7	51	36	56	291	4	8
Gross Tax	24,441,381	0	14,244	461,463	2,977,640	422,496	1,845,824	14,428,549	27,972	610,212
Gross Sales	387,599,780	0	296,000	6,592,324	74,181,714	6,235,831	27,115,823	211,872,840	399,593	8,717,309
Tippah										
Number of Taxpayers	540	1	4	10	40	32	23	264	5	5
Gross Tax	14,824,305		0	511,542		66,254	417,135	10,040,977	35,030	307,126
Gross Sales	228,737,286		0	7,307,736	18,745,133	1,127,290		150,131,154	500,435	4,387,515
Tishomingo	220,707,200			1,001,100	10,7 10,100	1,127,200	0,000,000	100,101,101	000,100	1,001,010
Number of Taxpayers	572	4	2	10	32	50	47	246	8	5
Gross Tax	16,254,844 261,400,466		506	481,890 6,884,147	1,627,879	479,009		9,360,639		368,182
Gross Sales	∠01,400,466	16,320	7,226	0,884,147	40,770,791	10,329,585	0,072,347	137,765,098	644,725	5,259,746
Tunica										
Number of Taxpayers	328		0	5				134	4	1
Gross Tax	12,649,960		0	122,893	3,323,005	92,688		3,090,975		90,646
Gross Sales	253,983,154	930,980	0	1,755,617	93,468,087	4,464,694	29,845,958	46,036,271	97,710	1,294,936
Union										
Number of Taxpayers	800	4	0	7	74	54	39	359	4	6
Gross Tax	29,217,172	29,697	0	17,413	1,503,099	492,944	2,501,308	17,987,118	23,243	407,025
Gross Sales	443,448,443	424,239	0	248,750	32,070,414	9,065,095	38,375,190	267,738,923	332,039	5,814,642
Walthall										
Number of Taxpayers	309	1	5	4	27	29	17	139	1	(
Gross Tax	6,164,751		4,785	96,875		75,902		4,029,115		134,444
Gross Sales	95,741,395		68,360	1,383,934	11,260,733	1,398,473		61,204,565		1,920,622
Warren	,,	340	33,300	.,500,004	,255,766	.,000, 110	3, .55, . 66	- 7,20 1,500	,212	.,020,022
Number of Taxpayers	1,231	5	7	6	117	67	91	545	5	
										4 440 07
Gross Tax	57,552,878		86,263	1,935,433	4,611,296	535,563		33,828,718		1,416,271
Gross Sales	904,003,515	67,297	1,232,323	27,649,045	113,471,282	7,670,024	28,001,249	509,425,669	342,018	20,232,441

iscal Year 2023	I			Arts,	Health Care &		Administrative Support,	Management of	Professional,	Real Estate,	
	Public	Other	Accomodations	Entertainment,	Social	Educational	Waste Management,	Companies &	Scientific, &	Rental &	Finance &
	Administration	Services	& Food Services	& Recreation	Assistance	Services	& Remediation Services	Enterprises	Technical Services	Leasing	Insurance
Ran								_			
Number of Taxpayers		390		82	38	16		0		133	13
Gross Tax		16,935,909		1,381,932	85,795	0	7,869,438	0		8,530,510	206,955
Gross Sales	488,684	243,820,931	512,753,238	19,741,890	1,225,649	0	112,502,382	0	12,885,517	137,983,537	3,094,850
So						_	_		_		
Number of Taxpayers		64		3	2	2	5			9	3
Gross Tax		916,844		23,313	0	0	66,945	0		169,409	13,167
Gross Sales	330,786	13,234,943	41,451,605	333,036	0	0	956,361	0	302,950	2,420,130	188,107
Shari			4.7				•		•		
Number of Taxpayers		9		2	1	0	3			2	0
Gross Tax	556	97,803		874	0	0	4,129	0		37,722	0
Gross Sales	7,937	2,109,028	2,749,250	12,483	0	0	58,990	0	0	538,881	0
Simps									_		
Number of Taxpayers		65		8	2	1	11	0		17	3
Gross Tax		876,138		35,090	0	0	25,689			254,573	300
Gross Sales	60,723	12,594,374	42,403,404	501,285	0	0	366,986	0	24,804	3,636,753	4,286
Sn											
Number of Taxpayers		17		2	0	0	2	0		2	0
Gross Tax		309,519		10	0	0	7,350	0		15,522	0
Gross Sales	0	4,949,124	5,488,218	140	0	0	105,001	0	5,785	221,736	0
Sto											
Number of Taxpayers	1	37		6	2	1	12	0	12	8	1
Gross Tax	0	580,601		2,924	0	0	60,037	0		73,708	2,470
Gross Sales	0	8,294,299	27,404,951	41,767	0	0	921,561	0	172,618	1,052,971	35,280
Sunflo											
Number of Taxpayers	3	40	88	7	4	1	12	0	7	5	3
Gross Tax	18,194	408,906	1,922,688	37,589	0	0	65,930	0	35,824	128,242	301
Gross Sales	259,914	5,936,474	27,466,970	536,983	0	0	941,859	0	511,766	1,832,031	4,302
Tallahato											
Number of Taxpayers	0	23	36	3	1	0	4	0	1	1	0
Gross Tax	0	161,907	241,381	1,527	0	0	80,023	0	2,318	186	0
Gross Sales	0	2,784,707	3,448,299	21,809	0	0	1,155,082	0	33,110	2,662	0
Т											
Number of Taxpayers	7	70	82	16	5	3	12	0	9	7	0
Gross Tax	0	795,637	2,559,483	48,517	0	0	216,417	0	21,272	11,654	0
Gross Sales	0	11,369,148	36,564,046	693,104	0	0	3,091,678	0	303,881	166,491	0
Tipp											
Number of Taxpayers	2	49	65	9	5	1	6	0	5	12	2
Gross Tax	84,898	562,634	1,751,117	22,096	0	0	110,632	0	474	123,250	1,001
Gross Sales	1,212,831	8,072,192	25,015,964	315,662	0	0	1,580,461	0	6,764	1,984,464	14,300
Tishomir											
Number of Taxpayers	3	42	75	16	0	0	6	0	7	15	4
Gross Tax	37,687	688,153	1,808,323	527,240	0	0	78,876	0	19,459	187,825	10,090
Gross Sales	538,389	9,986,621	25,833,189	7,535,177	0	0	1,126,801	0	277,991	5,608,175	144,138
Tun											
Number of Taxpayers	1	22	75	8	0	1	4	0	3	9	3
Gross Tax	0	44,406	5,004,051	111,565	0	0	110,043	0	30,860	4,245	9,655
Gross Sales	0	796,804	71,486,441	1,593,785	0	0	1,572,039	0	441,262	60,645	137,925
Un											
Number of Taxpayers	5	77	94	21	5	1	12	0	21	10	7
Gross Tax	634,661	991,879	4,127,167	15,948	0	0	297,286	0	55,800	69,628	62,957
Gross Sales	9,066,583	14,169,705	58,959,527	227,822	0	0	4,246,941	0	797,141	1,012,048	899,385
Walti											
Number of Taxpayers	2	24	42	4	1	0	2	0	5	4	2
Gross Tax	7,232	152,450	852,543	124	0	0	949	0	10,914	16,166	2,103
Gross Sales	103,317	2,183,226	12,179,179	1,767	0	0	13,553	0	155,913	230,941	30,044
War											
	1	87	213	22	6	2	14	1	13	18	5
Number of Taxpayers											
Number of Taxpayers Gross Tax		1,890,595		171,995	22	0	225,359			868,401	85,534

Fiscal Year 2023		Agriculture,	Mining,							
	Total for	Forestry, Fishing,	Quarrying,	Utilities	Construction	Manufacturing	Wholesale Trade	Retail Trade	Transportation &	Information
	County	and Hunting	Oil & Gas Extraction						Warehousing	
Washington										
Number of Taxpayers	1,445	10	1	7	87	63	176	613	13	5
Gross Tax	52,112,986	292,040	30,967	1,400,979	5,798,598	682,518	4,172,598	28,692,491	183,439	1,582,435
Gross Sales	874,946,462	8,252,844	456,631	20,013,981	147,406,172	14,777,405	99,482,256	424,680,973	2,620,559	22,606,219
Wayne										
Number of Taxpayers	483	6	11	5	41	29	32	221	2	3
Gross Tax	18,548,856	34,846	453,596	271,030	1,995,914	332,374	853,927	11,418,646	0	560,103
Gross Sales	292,434,059	497,802	6,479,949	3,871,863	46,149,395	5,193,886	16,314,001	168,369,393	0	8,001,468
Webster										
Number of Taxpayers	249	4	0	5	33	16	14	110	1	0
Gross Tax	5,753,009	10,508	0	106,310	828,208	153,737	104,715	3,207,447	0	142,563
Gross Sales	89,120,738	150,110	0	1,518,721	17,940,957	2,257,005	1,638,982	46,269,403	0	2,036,618
Wilkinson										
Number of Taxpayers	193	0	3	6	13	14	8	98	2	0
Gross Tax	3,772,286	0	29,438	105,295	415,409	45,244	377,163	2,375,766	16,488	112,250
Gross Sales	64,653,915	0	732,906	1,504,211	10,007,412	646,344	9,372,452	36,333,854	235,539	1,603,578
Winston										
Number of Taxpayers	444	4	1	7	34	38	24	204	4	5
Gross Tax	15,449,554	0	0	22,765	1,952,975	425,162	405,838	9,122,784	178,768	543,022
Gross Sales	246,327,816	0	0	325,210	46,360,746	8,117,243	6,450,107	134,653,018	2,553,829	7,757,460
Yalobusha										
Number of Taxpayers	319	3	3	8	26	20	14	150	2	1
Gross Tax	5,551,128	6,326	12,366	142,526	678,855	38,996	6,851	3,636,473	0	236,937
Gross Sales	87,153,929	90,371	353,315	2,036,089	17,219,724	597,776	97,870	52,062,561	0	3,384,820
Yazoo										
Number of Taxpayers	627	10	4	9	90	41	41	245	7	3
Gross Tax	16,834,762	61,493	6,895	586,490	1,915,540	320,434	953,479	9,631,660	39,826	764,357
Gross Sales	292,824,440	904,942	172,879	8,378,426	45,952,361	5,815,760	37,602,002	145,509,894	568,942	10,919,386
Total For Counties										
Number of Taxpayers	80,919	451	368	689	7,207	4,493	6,634	34,494	534	558
Gross Tax	\$3,762,244,698	\$2,426,601	\$11,025,306	\$94,926,996	\$318,221,975	\$65,426,597	\$216,665,677	\$2,121,546,224	\$5,420,492	\$134,844,865
Gross Sales	\$59,613,365,838	\$40,507,976	\$177,680,728	\$1,356,127,370	\$7,550,974,623	\$1,060,134,608	\$3,879,569,678	\$32,072,974,294	\$86,162,532	\$1,926,355,208
Out Of State										
Number of Taxpayers	14,711	13	226	84	4,313	1,204	2,312	2,818	57	608
Gross Tax	\$342,382,324	\$33,305	\$2,052,244	\$760,145	\$22,395,000	\$18,902,691	\$55,587,896	\$96,960,347	\$829,606	\$61,163,536
Gross Sales	\$5,158,779,090	\$475,784	\$29,317,770	\$10,859,220	\$331,509,690	\$333,599,217	\$906,794,561	\$1,432,947,829	\$11,989,631	\$873,992,085
Total For State										
Number of Taxpayers	95,630	464	594	773	11,520	5,697	8,946	37,312	591	1,166
Gross Tax	\$4,104,627,023	\$2,459,906	\$13,077,550	\$95,687,142	\$340,616,975	\$84,329,288	\$272,253,573	\$2,218,506,571	\$6,250,098	\$196,008,401
Gross Sales	\$64,772,144,928	\$40,983,760	\$206,998,498	\$1,366,986,590	\$7,882,484,313	\$1,393,733,826	\$4,786,364,239	\$33,505,922,123	\$98,152,163	\$2,800,347,293

Fiscal Year 2023				Arts,	Health Care &		Administrative Support,	Management of	Professional,	Real Estate,	
	Other Public		Accomodations	Entertainment,	Social	Educational	Waste Management,	Companies &	Scientific, &	Rental &	Finance &
	Administration	Services	& Food Services	& Recreation	Assistance	Services	& Remediation Services	Enterprises	Technical Services	Leasing	Insurance
Washingto											
Number of Taxpayers	3	138	228	38	12	1	23	0	15	11	1
Gross Tax	95,618	2,063,979	5,974,294	252,195	111	0	472,548	0	53,020	364,847	309
Gross Sales	1,365,976	31,057,512	85,347,055	3,602,783	1,581	0	6,750,692	0	777,483	5,741,925	4,415
Wayn											
Number of Taxpayers	1	48	59	2	2	0	9	0	4	7	1
Gross Tax	14,296	371,566	1,953,672	7,057	0	0	155,049	0	11,666	81,972	33,141
Gross Sales	204,234	5,315,540	27,909,601	100,811	0	0	2,214,991	0	166,652	1,171,027	473,448
Webste											
Number of Taxpayers	2	24	25	3	2	0	4	0	4	0	2
Gross Tax	10,042	294,446	809,130	5,487	0	0	47,689	0	12,162	253	20,313
Gross Sales	143,457	4,379,306	11,558,993	78,381	0	0	681,266	0	173,738	3,615	290,185
Wilkinso											
Number of Taxpayers	2	13	28	2	2	0	0	0	0	2	0
Gross Tax	0	133,327	153,551	15	0	0	815	0	0	7,525	0
Gross Sales	0	1,904,676	2,193,579	216	0	0	11,647	0	0	107,500	0
Winsto											
Number of Taxpayers	3	39	59	0	3	0	3	1	7	7	1
Gross Tax	0	639,751	1,566,108	0	0	0	56,317	88,339	10,138	437,284	302
Gross Sales	0	9,139,306	22,372,970	0	0	0	804,534	1,264,737	144,822	6,379,526	4,308
Yalobush											
Number of Taxpayers	3	29	40	7	0	1	4	1	3	4	0
Gross Tax	0	144,862	537,709	2,230	0	0	86,097	1,645	13,520	5,736	0
Gross Sales	0	2,069,450	7,681,555	31,860	0	0	1,229,951	23,504	193,146	81,937	0
Yazo											
Number of Taxpayers	0	40	97	13	3	0	7	1	7	7	2
	0	267,800	1,965,632	11,839	0	0	**	0	5,891	209,172	77,205
Gross Sales	0	4,331,450	28,080,455	169,131	0	0	243,551	0	84,163	2,988,171	1,102,927
Total For Countie											
Number of Taxpayers	190	6,290	11,506	1,652	611	239	1,554	24	1,586	1,578	261
Gross Tax		\$155,238,200	\$510,153,572	\$12,976,025	\$253,139	\$5,512	\$39,746,941	\$146,284	\$13,628,001	\$51,393,838	\$3,375,111
Gross Sales	\$70,042,542	\$2,246,855,977	\$7,289,565,737	\$186,343,195	\$3,616,267	\$78,745	\$576,891,533	\$2,103,539	\$196,648,961	\$842,353,642	\$48,378,683
Out Of Stat											
Number of Taxpayers	18	344	42	584	72	35	466	7	641	736	131
	\$0	\$4,540,539	\$645,366	\$430,212	\$16,212	\$8,309	\$13,121,531	\$63,689	\$7,784,514	\$50,709,395	\$6,377,789
Gross Sales	\$0	\$66,401,103	\$9,219,508	\$6,163,231	\$231,595	\$118,693	\$188,731,616	\$909,844	\$111,659,338	\$749,140,577	\$94,717,798
Total For Stat											
Number of Taxpayers		6,634	11,548	2,236	683	274	2,020	31	2,227	2,314	392
	\$4,823,342	\$159,778,739	\$510,798,938	\$13,406,237	\$269,350	\$13,821	\$52,868,472		\$21,412,515	\$102,103,233	\$9,752,900
Gross Sales	\$70,042,542	\$2,313,257,080	\$7,298,785,245	\$192,506,426	\$3,847,862	\$197,438	\$765,623,149	\$3,013,383	\$308,308,299	\$1,591,494,219	\$143,096,480



Mississippi Sunsets: Natchez, MS

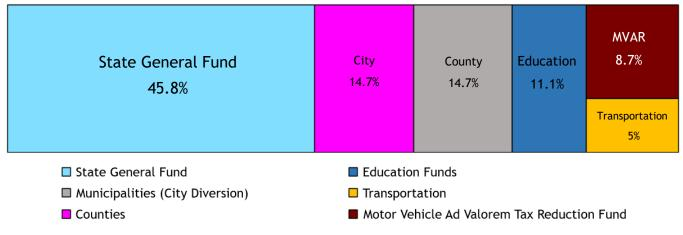
#### Use Tax Supports the General Fund, Education, Municipalities, and Special Funds

All purchases of tangible personal property and specified digital products purchased outside of Mississippi and used, stored or consumed in the state are subject to use tax. Use tax is due at the same rates as sales tax.

Each month, the DOR distributes and transfers the use tax collected during the prior month to various Treasury Funds with the exception of the municipal and county distribution. Highlighted in this section is the diversion to municipalities and counties pursuant to the Mississippi Infrastructure Modernization Act of 2018 which is diverted monthly to special funds for cities and counties. The special funds are then disbursed bi-annually in July and January of each fiscal year. The bi-annually disbursed funds are from use tax collections diverted to the funds and accumulated fund interest.

Use Tax	FY 2023	FY 2022	Change
General Fund	\$388,997,890	\$428,957,748	-9.32%
Motor Vehicle Ad Valorem Tag Reduction Fund	\$73,796,750	\$74,756,366	-1.28%
School Ad Valorem	\$4,000,000	\$4,000,000	0.00%
Education Enhancement	\$90,021,322	\$85,230,002	5.62%
Local Bridge Replacement & Rehabilitation Fund	\$42,578,972	\$41,746,693	1.99%
Modernization Use Tax County Fund	\$124,736,916	\$89,240,079	39.78%
Modernization Use Tax City Fund	\$124,736,916	\$89,240,079	39.78%
Total Use Tax Transfers	\$848,868,765	\$813,170,968	4.39%

#### Percent of Use Tax Transferred by Fund Type



#### **Diversions To Cities and Counties from Use Tax Collections FY 2023**

City	FY2023	City	FY2023	City	FY2023
Abbeville	\$14,820	Ecru	\$78,085	Magee	\$413,299
Aberdeen	\$252,453	Edwards	\$63,097	Magnolia	\$77,128
Ackerman	\$107,193	Ellisville	\$312,571	Mantachie	\$54,421
Algoma	\$28,557	Enterprise	\$42,858	Mantee	\$31,550
Alligator	\$26,262	Ethel	\$37,122	Marietta	\$19,882
Amory	\$502,079	Eupora	\$134,048	Marion	\$97,485
Anguilla	\$27,404	Falkner	\$40,000	Marks	\$85,946
Arcola	\$28,574	Farmington	\$46,181	Mathiston	\$69,208
Artesia	\$35,425	Fayette	\$24,581	McComb	\$859,111
Ashland	\$55,949	Flora	\$98,747	McCool	\$18,589
Baldwyn	\$157,737	Florence	\$275,280	McLain	\$8,709
Bassfield	\$44,318	Flowood	\$1,761,062	Meadville	\$52,416
Batesville	\$823,993	Forest	\$460,911	Mendenhall	\$197,620
Bay Springs	\$118,652	French Camp	\$26,872	Meridian	\$2,873,566
Bay St Louis	\$574,669	Friars Point	\$53,494	Metcalfe	\$21,393
Beaumont	\$31,221	Fulton	\$350,859	Mize	\$41,249
Belmont	\$129,445	Gautier	\$899,053	Monticello	\$130,976
Belzoni	\$130,075	Georgetown	\$34,219	Moorhead	\$99,105
Benoit	\$19,235	Glen	\$22,771	Morgan City	\$19,452
Bentonia	\$11,611	Glendora	\$14,109	Morton	\$173,245
Beulah	\$26,564	Gloster	\$55,194	Moss Point	\$662,640
Biloxi	\$3,186,214	Gluckstadt	\$220,481	Mound Bayou	\$46,633
Blue Mount	\$70,674	Golden	\$27,937	Mt. Olive	\$63,771
Blue Springs	\$19,577	Goodman	\$67,025	Myrtle	\$43,668
Bolton	\$30,354	Greenville	\$1,733,915	Natchez	\$1,122,280
Booneville	\$155,341	Greenwood	\$859,631	Nettleton	\$143,704
Boyle	\$59,277	Grenada	\$997,507	New Albany	\$706,123
Brandon	\$1,657,416	Gulfport	\$5,457,049	New Augusta	\$52,260
Braxton	\$29,778	Gunnison	\$32,082	New Hebron	\$44,805
Brookhaven	\$1,043,119	Guntown	\$124,375	New Houlka	\$9,042
Brooksville	\$67,021	Hatley	\$43,432	Newton	\$241,217
Bruce	\$135,437	Hattiesburg	\$4,435,767	North Carrollton	\$40,087
Bude	\$52,996	Hazlehurst	\$266,982	Noxapater	\$45,695
Burnsville	\$70,601	Heidelberg	\$59,821	Oakland	\$35,870
Byhalia	\$173,472	Hernando	\$1,157,829	Ocean Springs	\$1,340,713
Byram	\$811,771	Hickory	\$49,011	Okolona	\$135,712
Calledonia	\$83,091	Hickory Flat	\$19,942	Olive Branch	\$2,894,687
Calhoun City	\$102,498	Hollandale	\$85,250	Osyka	\$35,083
Canton	\$793,386	Holly Spring	\$422,736	Oxford Pace	\$2,161,719 \$24,945
Carrollton Carthage	\$23,524 \$388,699	Horn Lake Houston	\$1,699,583 \$263,385	Pace	\$24,945 \$33,910
Cary	\$30,195	Indianola	\$565,325	Paden	\$25,669
Centreville	\$86,651	Inverness	\$565,323 \$54,728	Pascagoula	\$1,221,518
Charleston	\$83,256	Isola	\$34,728 \$41,061	Pass Christian	\$1,221,518 \$407,969
Chunky	\$23,424	Itta Bena	\$69,597	Pearl	\$2,426,744
Clarksdale	\$840,447	luka	\$236,718	Pelahatchie	\$109,983
Cleveland	\$840,048	Jackson	\$8,660,577	Petal	\$717,414
Clinton	\$1,553,434	Jonestown	\$59,565	Philadelphia	\$676,321
Coahoma	\$30,469	Jumpertown	\$39,701	Picayune	\$841,230
Coffeeville	\$60,882	Kilmichael	\$51,617	Pickens	\$50,847
Coldwater	\$82,460	Kosciusko	\$519,112	Pittsboro	\$14,594
Collins	\$271,740	Kossuth	\$32,596	Plantersville	\$58,609
Columbia	\$559,425	Lake	\$32,797	Polkville	\$44,700
Columbus	\$1,945,742	Lambert	\$66,072	Pontotoc	\$586,464
Como	\$90,547	Laurel	\$1,668,009	Pope	\$35,834
Corinth	\$1,228,885	Leakesville	\$194,538	Poplarville	\$223,089
Crawford	\$38,089	Learned	\$25,451	Port Gibson	\$97,738
Crenshaw	\$47,263	Leland	\$198,050	Potts Camp	\$43,641
Crosby	\$13,187	Lena	\$15,277	Prentiss	\$89,792
Crowder	\$45,356	Lexington	\$109,874	Puckett	\$46,680
Cruger	\$31,887	Liberty	\$67,447	Purvis	\$196,268
Crystal Springs	\$279,226	Long Beach	\$795,457	Quitman	\$138,428
D'Iberville	\$1,472,535	Louin	\$7,102	Raleigh	\$84,691
D'Lo	\$35,842	Louise	\$12,585	Raymond	\$116,624
Decatur	\$74,857	Louisville	\$388,515	Renova	\$39,876
Dekalb	\$72,938	Lucedale	\$410,676	Richland	\$966,149
Derma	\$66,851	Lula	\$12,456	Richton	\$82,611
Diamondhead	\$456,347	Lumberton	\$99,533	Ridgeland	\$2,573,189
Drew	\$89,907	Lyon	\$34,933	Ripley	\$382,765
Duck Hill	\$39,060	Maben	\$30,226	Rolling Fork	\$115,950
Duncan	\$21,163	Macon	\$157,031	Rosedale	\$81,554
Durant	\$141,014	Madison	\$2,011,803	Roxie	\$42,300
	•		•		

#### **Diversions To Cities and Counties from Use Tax Collections FY 2023**

City	FY2023	County	FY2023	County	FY2023
Ruleville	\$134,845	Adams	\$1,088,690	Lincoln	\$1,723,212
Saltillo	\$317,681	Alcorn	\$1,368,571	Lowndes	\$1,698,135
Sandersville	\$59,659	Amite	\$1,253,542	Madison	\$1,796,114
Sardis	\$118,456	Attala	\$1,332,049	Marion	\$1,450,615
Satartia	\$11,598	Benton	\$916,065	Marshall	\$1,681,915
Scooba	\$47,972	Bolivar	\$1,426,840	Monroe	\$1,593,078
Sebastopol	\$39,493	Calhoun	\$1,049,278	Montgomery	\$852,829
Seminary	\$51,316	Carroll	\$1,126,257	Neshoba	\$1,437,456
Senatobia	\$580,715	Chickasaw	\$1,069,653	Newton	\$1,292,338
Shannon	\$81,589	Choctaw	\$993,287	Noxubee	\$999,442
Shaw	\$81,043	Claiborne	\$876,096	Oktibbeha	\$1,320,711
Shelby	\$98,341	Clarke	\$1,222,920	Panola	\$1,649,657
Sherman	\$99,360	Clay	\$965,744	Pearl River	\$2,062,513
Shubuta	\$41,133	Coahoma	\$986,085	Perry	\$999,579
Shuqualak	\$39,014	Copiah	\$1,464,084	Pike	\$1,551,404
Silver City	\$15,513	Covington	\$1,301,112	Pontotoc	\$1,438,353
Silver Creek	\$30,639	Desoto	\$1,751,664	Prentiss	\$1,216,315
Slate Spring	\$24,131	Forrest	\$1,431,904	Quitman	\$884,784
Sledge	\$19,349	Franklin	\$990,221	Rankin	\$3,050,999
Smithville	\$44,698	George	\$1,334,376	Scott	\$1,377,567
Snow Lake Shores	\$32,928	Greene	\$1,163,337	Sharkey	\$718,751
Southaven	\$3,793,267	Grenada	\$923,795	Simpson	\$1,506,473
Starkville	\$1,739,073	Hancock	\$1,309,956	Smith	\$1,228,944
State Line	\$44,486	Harrison	\$2,075,953	Stone	\$1,104,438
Stonewall	\$59,291	Hinds	\$1,886,523	Sunflower	\$1,277,154
Sturgis	\$26,537	Holmes	\$1,238,693	Tallahatchie	\$1,116,903
Summit	\$135,812	Humphreys	\$928,537	Tate	\$1,305,595
Sumner	\$34,887	Issaquena	\$595,067	Tippah	\$1,250,343
Sumrall	\$176,499	Itawamba	\$1,421,070	Tishomingo	\$1,221,268
Sunflower	\$59,607	Jackson	\$1,751,772	Tunica	\$967,825
Taylor	\$37,902	Jasper	\$1,269,503	Union	\$1,308,330
Taylorsville	\$92,583	Jefferson Jefferson David	\$880,094	Walthall	\$1,289,767
Tchula	\$89,092	Jefferson Davis	\$1,179,766	Washington	\$1,377,262
Terry Thaxton	\$51,892 \$28,481	Jones Kemper	\$2,356,182 \$1,138,377	Washington Wayne	\$1,243,454 \$1,393,288
Tishomingo	\$59,102	Lafayette	\$1,571,557	Webster	\$957,010
Tremont	\$36,095	Lamar	\$1,944,886	Wilkinson	\$918,669
Tunica	\$30,073 \$97,136	Lauderdale	\$1,919,293	Winston	\$1,234,539
Tupelo	\$3,832,113	Lawrence	\$1,076,401	Yalobusha	\$1,002,330
Tutwiler	\$116,859	Leake	\$1,358,905	Yazoo	\$1,461,007
Tylertown	\$91,658	Lee	\$1,819,341	14200	\$1,101,001
Union	\$117,293	Leflore	\$1,236,801	Total	\$108,954,613
Utica	\$49,827		*		************
Vaiden	\$63,286				
Vardaman	\$72,857				
Verona	\$145,639				
Vicksburg	\$1,217,751				
Walls	\$82,399				
Walnut	\$77,193				
Walnut Grove	\$46,160				
Water Valley	\$56,040				
Waveland	\$597,990				
Waynesboro	\$347,943				
Webb	\$40,677				
Weir	\$40,578				
Wesson	\$107,690				
West	\$14,532				
West Point	\$634,787	M - +			
Wiggins	\$337,033	Note:			
Winona	\$287,704	Revenue diverte	d from use tax to munic	ipalities and counties in	cludes collections
Winstonville	\$24,259			iterest portion of use ta	
Woodland	\$39,009	reflected in DOR		5 01 450 60	
Woodville	\$65,324				
Yazoo City	\$422,874				

Total

\$107,505,738



Mississippi Sunsets: Mississippi Delta

#### **Income Taxes Support the State General Fund**

Mississippi enacted the state's first income tax in 1912. At that time, the tax rate was  $\frac{1}{2}$  of 1% imposed on all net income in excess of \$2,500. Over 100 years later, the laws have been amended numerous times providing exemptions, deductions, exclusions, inclusions and various filing status classifications. Income tax is imposed on the net taxable income of individuals, corporations, estates and trusts.

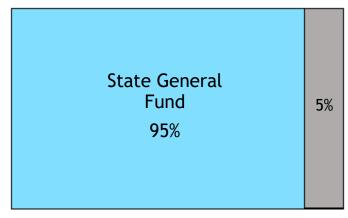
The chart below provides the amounts transferred to the State's General Fund and which revenues are utilized by other agencies to provide services to the citizens of Mississippi, such as education and public safety.

Individual Income Tax	FY 2023	FY 2022	Change
General Fund	\$2,388,369,697	\$2,499,590,104	-4.45%
Income Tax Withheld Job Incentive / Advantage	\$18,196,604	\$15,486,656	17.50%
Income Tax Production Company Rebate	\$10,099,637	\$6,931,708	45.70%
MS Major Economic Impact Authority Rebate Fund	\$12,457,352	\$5,158,742	141.48%
SMART Business Incentive	\$224,998	\$1,274,828	-82.35%
Tax Refunds	\$426,309,659	\$376,140,729	13.34%
Income Tax Withheld Collection Fee	\$562,782	\$478,969	17.50%
Total Individual Income Tax Transfers	\$2,856,220,729	\$2,905,061,736	-1.68%
Corporate and Franchise Tax	FY 2023	FY 2022	
General Fund	\$1,037,223,890	\$854,566,109	21.37%
Economic Redevelopment Incentive Corporate Fund	\$64,097	\$93,216	-31.24%
Tax Refunds	\$50,645,987	\$50,846,970	-0.40%
Total Corporate Tax Transfers	\$1,087,933,975	\$905,506,295	20.15%

#### **Individual Income Transfers**

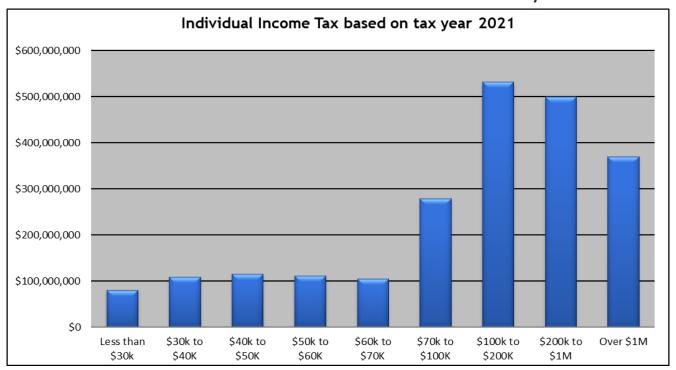
# State General Tax Fund Refunds 84% 15%

#### Corporate and Franchise Transfers



State General Fund Other Transfers Tax Refunds

#### Who Pays Income Tax?



Individual Income Tax based on tax year 2021

Income Level of			Number of	
Taxpayers	Tax Paid	%	Taxpayers	%
Less than \$30k	\$80,382,842	3.65%	797,121	47.70%
\$30k to \$40K	\$108,404,839	4.93%	162,677	9.73%
\$40k to \$50K	\$115,574,400	5.25%	121,248	7.26%
\$50k to \$60K	\$111,838,481	5.08%	93,444	<b>5.59</b> %
\$60k to \$70K	\$104,274,947	4.74%	75,122	4.50%
\$70k to \$100K	\$278,969,099	12.68%	163,462	9.78%
\$100k to \$200K	\$531,959,080	24.17%	191,520	11.46%
\$200k to \$1M	\$499,353,732	22.69%	61,468	3.68%
Over \$1M	\$370,098,926	16.82%	5,031	0.30%
	\$2,200,856,346	100%	1,671,093	100%

86% of Individual Income tax is paid by those making over \$50,000 annually. They represent 35.3% of the total number of taxpayers.

64% of the tax is paid by those making over \$100,000 annually. They represent 15% of the total number of taxpayers.

794,558 taxpayers (47.70%) reported income of less than \$30,000 annually. Together they paid 3.65% of the total tax.

#### **Individual Income**

#### **Voluntary Check Offs**

An Individual Income Taxpayer may designate a portion of an income tax refund to authorized organizations.

Organization	FY 2023	FY 2022
Wildlife Heritage Fund	\$12,894	\$14,725
Educational Trust Fund	\$19,897	\$20,001
Commission for Volunteer Service Fund	\$9,735	\$7,007
MS Burn Care Fund	\$16,359	\$18,341
Military Family Relief Fund	\$37,412	\$45,050
MS Wildlife, Fisheries and Parks Foundation	\$24,515	\$29,608
MS Bicentennial Celebration Fund	\$25	\$0
Total Checkoffs	\$120,837	\$134,732

#### Offsets

An Individual Income Tax refund may be offset or reduced by a taxpayer's delinquent debt due to state agencies, universities and colleges, or authorized organizations.

Organization	FY 2023	FY 2022
Department of Human Services	\$3,226,763	\$2,607,684
Institute of Higher Learning	\$92,673	\$92,259
Medicaid	\$1,045	\$8,751
MS Association of Supervisors	\$52,598	\$36,026
MS Department of Employment Security	\$5,585,210	\$4,299,099
MS Library Commission	\$366	\$120
MS Municipal League	\$0	\$101,284
Municipal Intercept Company	\$6,188	\$84,327
Jackson State University	\$2,519	\$2,225
University of Mississippi	\$198,046	\$181,424
Copiah Lincoln Community College	\$152,896	\$162,383
East MS Community College	\$200,334	\$164,870
Hinds Community College	\$37,001	\$42,765
Holmes Community College	\$556,160	\$402,909
Itawamba Community College	\$482,005	\$414,002
Jones County Junior College	\$59,074	\$147,107
Meridian Community College	\$259,246	\$262,399
MS Delta Community College	\$145,294	\$148,301
MS Gulf Coast Community College	\$467,305	\$548,618
Northeast MS Community College	\$240,621	\$214,667
Southwest MS Community College	\$0	\$2,522
Collection Fee (DOR)	\$1,064,994	\$981,931
Total Offsets	\$12,830,339	\$10,905,673

#### **Refunds**

Refunds for Tax year 2021 filed in calendar year 2022

Individual Tax Refunds Issued: 774,132

Returned to Mississippi Taxpayers: \$422,990,470

# Individual Income Tax by County Tax Year 2021

	Returns				Returns		
County	Filed	Gross Income Tax	Net Taxable Income	County	Filed	Gross Income Tax	Net Taxable Income
Adems	40 540	Ć40 200 200	¢ 420 F20 074	Marchall	42.225	£47.440.402	Ć40E 442 74E
Adams	10,510		\$429,538,971	Marshall	13,335	\$17,169,603	\$405,413,745
Alcorn	12,155		\$449,392,551	Monroe	12,640	\$18,308,592	\$428,333,916
Amite	3,836		\$128,840,716	Montgomery	3,791	\$4,449,307	\$105,974,254
Attala	6,748		\$209,492,227	Neshoba	10,066	\$15,190,046	\$347,938,678
Benton	2,895		\$79,754,434	Newton	7,689	\$9,926,919	\$234,309,900
Bolivar	11,467		\$394,010,291	Noxubee	3,635	\$4,478,091	\$104,636,955
Calhoun	5,370		\$136,171,441	Oktibbeha	16,903	\$28,991,331	\$660,696,074
Carroll	3,070		\$113,131,743	Panola	12,987	\$15,857,729	\$374,944,197
Chickasaw	6,934	\$8,187,341	\$194,134,985	Pearl River	19,602	\$29,351,248	\$677,231,738
Choctaw	2,879	\$3,523,923	\$84,257,521	Perry	3,958	\$4,605,369	\$110,616,268
Claiborne	2,638		\$53,698,667	Pike	14,325	\$16,679,078	\$393,659,617
Clarke	5,521	\$6,975,093	\$165,094,054	Pontotoc	11,480	\$16,133,902	\$382,368,164
Clay	7,585		\$239,087,803	Prentiss	9,328	\$11,216,279	\$269,701,604
Coahoma	7,738		\$202,829,884	Quitman	2,270	\$1,854,219	\$46,457,865
Copiah	10,293	\$13,335,603	\$311,544,280	Rankin	59,909	\$136,666,774	\$3,058,694,578
Covington	7,109		\$279,457,883	Scott	9,802	\$11,719,648	\$279,792,711
Desoto	75,959	\$161,565,914	\$3,627,751,013	Sharkey	1,383	\$1,951,162	\$44,839,990
Forrest	30,264	\$70,103,253	\$1,543,835,157	Simpson	9,304	\$12,456,451	\$292,135,820
Franklin	2,753	\$3,475,504	\$81,969,626	Smith	5,003	\$7,472,800	\$173,469,211
George	9,292	\$15,622,948	\$357,122,233	Stone	6,317	\$9,542,222	\$221,184,152
Greene	3,312	\$4,205,531	\$99,621,500	Sunflower	7,489	\$9,440,080	\$219,841,382
Grenada	8,730	\$13,181,652	\$303,328,263	Tallahatchie	3,899	\$4,397,347	\$103,894,584
Hancock	16,234	\$28,748,865	\$650,932,884	Tate	10,249	\$16,091,096	\$372,616,344
Harrison	76,334	\$134,694,837	\$3,049,236,881	Tippah	8,157	\$12,235,078	\$285,316,579
Hinds	85,538	\$137,158,682	\$3,117,915,117	Tishomingo	7,009	\$10,223,963	\$240,790,055
Holmes	6,185	\$4,819,991	\$120,140,286	Tunica	3,501	\$3,315,101	\$80,560,733
Humphreys	2,829	\$3,099,440	\$73,067,723	Union	10,714	\$15,255,348	\$359,499,383
Issaquena	359	\$553,705	\$12,764,800	Walthall	4,669	\$5,117,181	\$122,314,726
Itawamba	8,225	\$12,341,306	\$290,383,609	Warren	16,503	\$27,268,590	\$621,772,849
Jackson	53,157	\$95,929,795	\$2,177,925,361	Washington	16,016	\$20,852,056	\$483,976,329
Jasper	6,073	\$7,364,269	\$175,124,549	Wayne	7,236	\$10,955,171	\$250,549,702
Jefferson	2,336	\$2,003,979	\$49,470,187	Webster	3,600	\$5,178,238	\$121,563,799
Jefferson Davis	3,792	\$3,568,418	\$86,564,888	Wilkinson	2,476	\$2,486,536	\$59,127,363
Jones	23,773	\$36,959,104	\$851,478,636	Winston	6,395	\$8,938,668	\$207,906,193
Kemper	2,921	\$2,680,341	\$66,364,192	Yalobusha	5,046	\$7,112,786	\$164,734,145
Lafayette	19,746	\$57,612,511	\$1,251,315,537	Yazoo	8,191	\$10,356,171	\$241,744,282
Lamar	21,426	\$59,012,988	\$1,291,329,810				
Lauderdale	26,918	\$49,435,205	\$1,112,724,513	<b>Total For Counties</b>	1,092,521	\$1,949,184,612	\$44,158,223,136
Lawrence	4,848	\$6,446,460	\$150,164,711				
Leake	7,552		\$209,003,438	Total Out-Of-State	141,191	\$208,024,524	\$4,650,358,754
Lee	35,861	\$76,845,946	\$1,716,816,716		•		
Leflore	9,661		\$375,625,690	GRAND TOTAL	1,233,712	\$2,157,209,136	\$48,808,581,890
Lincoln	12,340		\$495,237,460		•	• •	
Lowndes	21,267		\$787,175,511				
Madison	44,284		\$3,727,584,579				
Marion	8,927		\$287,202,928				
	,	. , , -	• , , •				

# Corporate Income and Franchise By Industry Group Fiscal Year 2023

Industry Group	Number of			Taxes Before		Taxes After
	Taxpayers	Income Tax	Franchise Tax	Credits	Tax Credits	Credits
Agricultural	2,913	\$8,392,323	\$2,698,934	\$11,091,257	\$20,684	\$11,070,573
Mining	767	\$1,821,144	\$4,811,010	\$6,632,154	\$20,247	\$6,611,907
Construction	6,242	\$15,482,457	\$5,387,303	\$20,869,761	\$82,062	\$20,787,699
Manufacturing	5,860	\$262,212,825	\$82,303,854	\$344,516,679	\$59,423,208	\$285,093,471
Public Utilities	1,882	\$38,994,736	\$20,527,690	\$59,522,426	\$13,069,698	\$46,452,728
Wholesale & Retail Trade	8,157	\$84,145,463	\$40,871,927	\$125,017,390	\$17,168,703	\$107,848,687
Finance, Insurance & Real Estate	9,331	\$92,686,577	\$42,800,278	\$135,486,855	\$11,484,042	\$124,002,813
Services	20,464	\$135,706,875	\$58,948,660	\$194,655,485	\$29,209,857	\$165,445,628
Miscellaneous	15,577	\$16,384,542	\$8,874,276	\$25,258,868	\$864,344	\$24,394,524
Totals	71,193	\$655,826,942	\$267,223,933	\$923,050,875	\$131,342,845	\$791,708,030
ισιαις	,			. , ,	. , ,	. , ,

#### **Corporate Income Tax Credits**

Type of Credit	FY 2023	# Accounts	FY 2022	# Accounts	FY 2021	# Accounts
Finance Company Privilege	\$1,986,192	34	\$2,059,214	44	\$1,349,856	39
Jobs Tax	\$10,313,937	25	\$3,908,741	24	\$7,036,765	23
Ad Valorem	\$53,611,904	548	\$39,704,684	643	\$31,260,033	579
Gaming	\$12,270,510	6	\$2,603,896	3	\$9,914,215	7
Manufacturing Investment	\$10,371,638	25	\$3,684,390	25	\$1,782,419	16
Bank Share	\$167,506	8	\$143,201	7	\$168,107	8
Rural Economic Development (RED)	\$21,059,799	30	\$13,109,060	25	\$11,144,203	24
Broadband Technology	\$7,743,271	42	\$23,742,147	38	\$47,137,951	58
New Market	\$5,220,558	7	\$4,600,995	9	\$5,046,007	7
* All Other Credits	\$8,597,530	54	\$9,247,194	49	\$3,509,722	37
Total Corporate Credits	\$131,342,845	779	\$102,803,522	867	\$118,349,278	798

#### \*All Other Credits

The amounts of credits taken by three or less taxpayers are grouped together in order to protect the confidentiality of each taxpayer's financial information. The below listing provides the remaining Corporate Tax Credits available of which nine have been utilized at least once in the past three years.

Airport Cargo Charges Credit	Financial Institution New Jobs Tax Credit	National Headquarters Credit
Brownfield Business Contributions Charitable Tax Credit	Historical Rehab Credit Import Credit	Prekindergarten Credit Premium Retaliatory Insurance Credit
Employer Dependent Care	Insurance Guaranty Fund	Qualifying Charitable Contribution Credit Approved By DOR
Endowment Fund Charitable Credit	Job Training Credit	R & D Skills
Export Credit	Land Donation	Reforestation
Inland Water	Alternative Energy Job Credit	TANF Credit

The above statistics are based on the Tax Year as reported.

#### Corporate Income and Franchise Tax by County Fiscal Year 2023

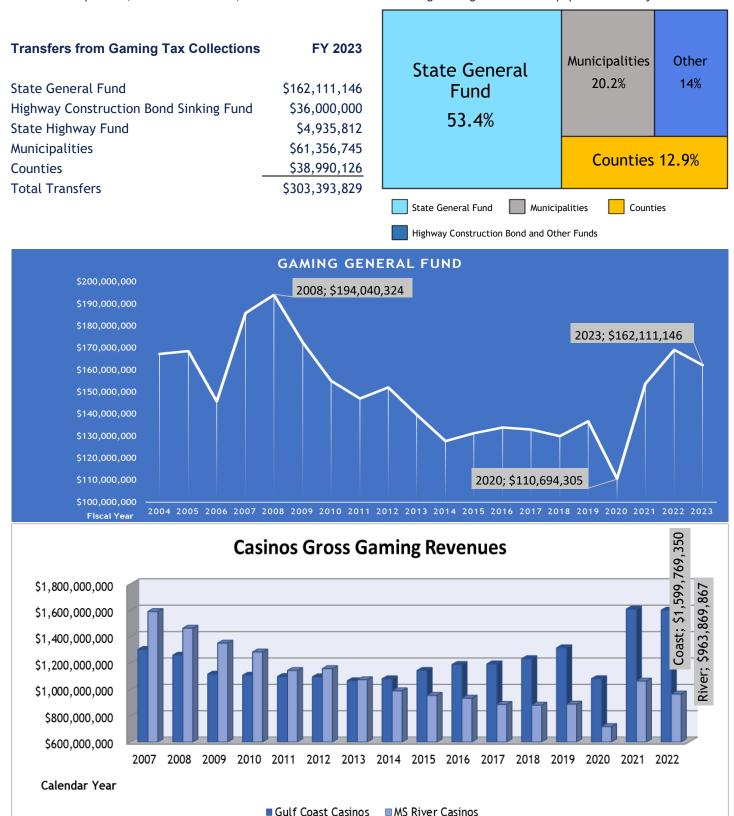
Number of			Taxes Before		Taxes After		
County	Taxpayers	Income Tax	Franchise Tax	Credits	Tax Credits	Credits	
		*		***	<b>.</b>		
Adams	391	\$689,153	\$295,353	\$984,507	\$114,955	\$869,552	
Alcorn	474	\$382,921	\$387,578	\$770,500	\$30,537	\$739,963	
mite	110	\$14,920	\$30,355	\$45,276	\$2,063	\$43,213	
ttala	169	\$133,016	\$146,549	\$279,566	\$91,412	\$188,154	
enton	43	\$11,091	\$9,283	\$20,374	\$0	\$20,374	
olivar	651	\$814,794	\$220,908	\$1,035,702	\$65,473	\$970,229	
alhoun	197	\$124,656	\$61,476	\$186,132	\$9,431	\$176,701	
arroll	65	\$6,736	\$12,107	\$18,843	\$0	\$18,843	
nickasaw	262	\$59,391	\$121,764	\$181,155	\$4,344	\$176,811	
noctaw	68	\$1,514	\$13,088	\$14,602	\$0	\$14,602	
aiborne	72	\$23,253	\$14,241	\$37,495	\$0	\$37,495	
arke	85	\$9,380	\$29,375	\$38,754	\$0	\$38,754	
ay	147	\$409,875	\$162,229	\$572,104	\$138,834	\$433,270	
oahoma	572	\$1,106,013	\$516,044	\$1,622,056	\$38,752	\$1,583,304	
ppiah	280	\$67,584	\$140,515	\$208,098	\$3,171	\$204,927	
ovington	217	\$87,729	\$159,462	\$247,191	\$0	\$247,191	
esoto	1,358	\$3,119,993	\$846,728	\$3,966,721	\$33,327	\$3,933,394	
orrest	921	\$2,291,689	\$1,845,474	\$4,137,162	\$845,191	\$3,291,971	
anklin	70	\$365,655	\$90,086	\$455,740	\$120,436	\$335,304	
eorge	192	\$265,667	\$94,511	\$360,178	\$134,489	\$225,689	
eene	94	\$44,279	\$26,317	\$70,596	\$0	\$70,596	
enada	279	\$2,272,598	\$662,555	\$2,935,154	\$7,175	\$2,927,979	
ncock	431	\$1,726,905	\$272,502	\$1,999,407	\$1,361,294	\$638,113	
rrison	2,328	\$2,178,555	\$5,137,341	\$7,315,896	\$152,062	\$7,163,834	
nds	3,341	\$18,073,627	\$7,856,450	\$25,930,077	\$8,194,507	\$17,735,570	
lmes	107	\$22,002	\$49,015	\$71,017	\$0	\$71,017	
ımphreys	119	\$101,925	\$224,366	\$326,291	\$0	\$326,291	
aquena	16	\$78,250	\$8,881	\$87,131	\$0	\$87,131	
wamba	247	\$359,720	\$304,399	\$664,119	\$69,270	\$594,849	
ckson	1,360	\$2,021,791	\$773,104	\$2,794,895	\$142,106	\$2,652,789	
sper	140	\$1,253,507	\$388,817	\$1,642,324	\$743,155	\$899,169	
fferson	27	\$17,221	\$8,277	\$25,499	\$987	\$24,512	
fferson Davis	61	\$21,705	\$16,382	\$38,087	\$0	\$38,087	
nes	630	\$8,311,718	\$1,814,537	\$10,126,256	\$5,898,018	\$4,228,238	
mper	57	\$127,994	\$49,284	\$177,278	\$684	\$176,594	
fayette	817	\$1,402,008	\$320,266	\$1,722,273	\$128,528	\$1,593,745	
mar	824	\$663,076	\$347,451	\$1,010,526	\$69,246	\$941,280	
uderdale	860	\$3,240,680	\$1,473,098	\$4,713,778	\$349,642	\$4,364,136	
wrence	112	\$49,837	\$79,628	\$129,465	\$22,171	\$107,294	
ake	141	\$46,893	\$51,753	\$98,646	\$5,186	\$93,460	
e e	1,418	\$7,545,129	\$5,015,958	\$12,561,087	\$3,692,592	\$8,868,495	
flore	505	\$1,566,574	\$479,410	\$12,361,087	\$3,072,372	\$1,567,953	
ncoln	484	\$1,366,374	\$226,940	\$2,045,964	\$67,845	\$1,567,953	
owndes	748	\$3,761,400	\$728,119	\$4,489,519	\$1,001,249	\$3,488,270	
adison	2,886	\$7,096,764	\$5,752,933	\$12,849,696	\$2,169,764	\$10,679,932	
arion	367	\$249,615	\$421,842	\$671,456	\$2,500 ment of Revenue Ann	\$668,956	

#### Corporate Income and Franchise Tax by County Fiscal Year 2023

County	Number of Taxpayers	Income Tax	Franchise Tax	Taxes Before Credits	Tax Credits	Taxes After Credits
Marshall	159	\$92,885	\$307,822	\$400,707	\$6,562	\$394,145
Monroe	318	\$333,846	\$103,926	\$437,772	\$146,513	\$291,259
Montgomery	83	\$8,863	\$75,805	\$84,668	\$0	\$84,668
Neshoba	248	\$2,676,648	\$658,352	\$3,335,000	\$402,305	\$2,932,695
Newton	135	\$68,884	\$48,129	\$117,013	\$3,183	\$113,830
Noxubee	69	\$467,170	\$47,849	\$515,018	\$84,166	\$430,852
Oktibbeha	412	\$1,879,051	\$190,141	\$2,069,192	\$19,261	\$2,049,931
Panola	302	\$966,578	\$282,696	\$1,249,274	\$15,334	\$1,233,940
Pearl River	512	\$631,067	\$224,191	\$855,258	\$38,329	\$816,929
Perry	61	\$26,623	\$29,525	\$56,148	\$0	\$56,148
Pike	518	\$1,094,438	\$391,263	\$1,485,701	\$153,799	\$1,331,902
Pontotoc	298	\$1,854,726	\$482,007	\$2,336,733	\$527,809	\$1,808,924
Prentiss	333	\$461,455	\$89,295	\$550,750	\$13,774	\$536,976
Quitman	77	\$51,248	\$50,424	\$101,672	\$0	\$101,672
Rankin Scott	3,223 280	\$5,890,683 \$188,428	\$2,788,408 \$249,764	\$8,679,092 \$438,192	\$1,060,593 \$13,097	\$7,618,499
Sharkey	200	\$100,420 \$80,994	\$83,294	\$436,192 \$164,287	\$13,0 <del>9</del> 7 \$0	\$425,095 \$164,287
Simpson	254	\$907,843	\$279,644	\$1,187,487	\$24,145	\$1,163,342
Smith	99	\$48,452	\$50,590	\$99,042	\$11,967	\$1,103,342
Stone	187	\$117,936	\$173,230	\$291,166	\$11,767	\$291,166
Sunflower	478	\$1,441,512	\$612,118	\$2,053,630	\$435,295	\$1,618,335
Tallahatchie	126	\$238,861	\$82,383	\$321,243	\$60,520	\$260,723
Tate	159	\$373,540	\$60,342	\$433,882	\$53,723	\$380,159
Tippah	256	\$747,511	\$401,357	\$1,148,868	\$147,768	\$1,001,100
Tishomingo	233	\$338,789	\$175,852	\$514,641	\$81,645	\$432,996
Tunica	226	\$3,019,222	\$239,670	\$3,258,891	\$2,948,180	\$310,711
Union	248	\$504,374	\$238,164	\$742,538	\$15,856	\$726,682
Walthall	120	\$54,547	\$32,188	\$86,735	\$265	\$86,470
Warren	574	\$1,752,960	\$707,898	\$2,460,858	\$40,145	\$2,420,713
Washington	826	\$1,652,494	\$1,002,186	\$2,654,680	\$35,671	\$2,619,009
Wayne	216	\$809,352	\$421,559	\$1,230,911	\$31,915	\$1,198,996
Webster	103	\$81,903	\$45,527	\$127,430	\$12,600	\$114,830
Wilkinson	55	\$31,696	\$22,176	\$53,871	\$0	\$53,871
Winston	183	\$968,780	\$1,181,373	\$2,150,152	\$493,620	\$1,656,532
Yalobusha	104	\$59,513	\$90,611	\$150,124	\$0	\$150,124
Yazoo	269	\$278,176	\$168,030	\$446,206	\$11,426	\$434,780
Total For Counties	36,687	\$103,061,527	\$49,774,540	\$152,836,067	\$33,077,893	\$119,758,174
Total Out-Of-State	34,506	\$552,765,415	\$217,449,393	\$770,214,808	\$98,264,952	\$671,949,856
Grand Total	71,193	\$655,826,942	\$267,223,933	\$923,050,875	\$131,342,845	\$791,708,030

#### **Gaming Taxes**

All legal gaming conducted in Mississippi is subject to taxation. All establishments where gaming is conducted and where gambling devices are operated, and manufacturers, sellers and distributors of certain gambling devices and equipment are subject to tax.



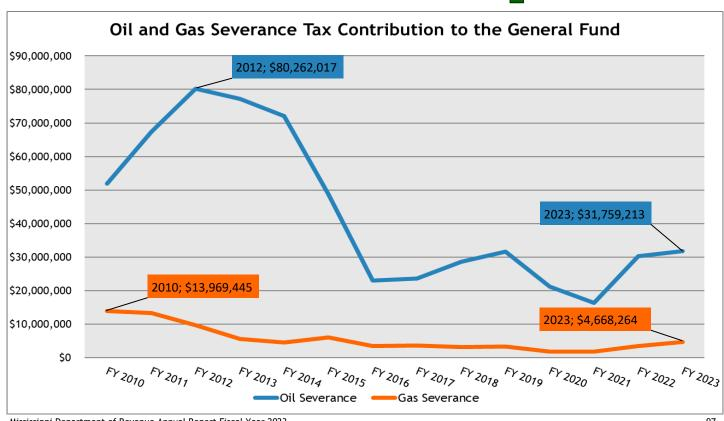
The Covid-19 Pandemic impacted all casinos in the State, and the casinos were closed to the public from March 17, 2020 until the end of May 2020. The Mississippi River Flood occurred during 2011 and impacted most river casinos. The economic recession impacted 2008, 2009, and 2010. Hurricane Katrina, August 29, 2005 impacted all Coast casinos.

#### **Severance Taxes**

Severance Taxes are imposed on persons who remove or extract certain natural resources from within the soil or waters of Mississippi. Oil and Gas are taxed at 6% of the value determined at the point of production. The tax rates for Timber Severance are determined upon type, quantity or weight of timber products produced and vary by the type of product.

#### FY 2023 Transfers with Comparison to Prior Year

Timber Severance Tax  General Fund Counties Forest Resources	\$6,757 \$841,413 \$3,345,472	\$12,952 \$792,142 \$3,142,646	-47.83% 6.22% 6.45%	Forest Resources 80%	20%
Timber Severance Tax Transfers	\$4,193,642	\$3,947,740	6.23%		
Oil Severance Tax  General Fund	\$31,759,213	\$30,209,946	5.13%	State General Fund 29	9%
Counties	\$12,770,507	\$11,394,542	12.08%		
Oil Severance Tax Transfers	\$44,529,720	\$41,604,488	7.03%		
Gas Severance Tax				State General Fund	<b>4</b> %
General Fund Counties	\$4,668,264 \$2,412,088	\$3,421,074 \$1,610,865	36.46% 49.74%	66%	
Gas Severance Tax Transfers	\$7,080,353	\$5,031,939	40.71%	State General Counti	ies
				Forest Resources	



#### Severance Tax Distributions to Counties Fiscal Year 2023


	Gas	iō	Timber	Total		Gas	io	Timber	Total
County	Severance	Severance	Severance	Payments	County	Severance	Severance	Severance	Payments
Adams	\$1,143	\$573,625	\$5,036	\$579,803	Leflore		\$27,872	\$154	\$28,026
Alcorn			\$5,837	\$5,837	Lincoln		\$570,089	\$17,238	\$587,327
Amite	\$11,073	\$708,471	\$29,098	\$748,642	Lowndes	\$11,149	\$8,006	\$3,627	\$22,782
Attala			\$25,340	\$25,340	Madison		\$13,250	\$11,021	\$24,271
Benton			\$1,950	\$1,950	Marion	\$186,199	\$53,212	\$12,403	\$251,813
Bolivar			\$54	\$54	Marshall			\$937	\$937
Calhoun			\$14,665	\$14,665	Monroe	\$74,634	\$11,803	\$6,398	\$95,836
Carroll			\$12,066	\$12,066	Montgomery			\$11,224	\$11,224
Chickasaw	\$12,968	\$2,508	\$7,340	\$22,816	Neshoba			\$17,059	\$17,059
Choctaw			\$14,812	\$14,812	Newton			\$22,001	\$22,001
Claiborne	\$2,411		\$6,918	\$9,330	Noxubee			\$14,094	\$14,094
Clarke		\$375,343	\$23,661	\$399,004	Oktibbeha	\$201,803		\$8,244	\$210,046
Clay	\$15,982	\$2,424	\$5,813	\$24,219	Panola			\$6,337	\$6,337
Coahoma			\$0	\$0	Pearl River	\$6,692	\$14,957	\$17,218	\$38,866
Copiah			\$25,641	\$25,641	Perry	\$2,211	\$216,724	\$19,369	\$238,304
Covington	\$279,042	\$295,407	\$9,562	\$584,011	Pike	\$3,916	\$338,217	\$9,219	\$351,351
Desoto			\$181	\$181	Pontotoc	\$6,057		\$13,683	\$19,740
Forrest	\$10,374	\$11,729	\$5,292	\$27,395	Prentiss			\$7,431	\$7,431
Franklin	\$1,634	\$214,351	\$13,280	\$229,265	Quitman			\$\$	\$\$
George			\$8,663	\$8,663	Rankin		\$59,076	\$13,658	\$72,734
Greene	\$109	\$81,589	\$35,488	\$117,186	Scott		\$6,572	\$11,476	\$18,048
Grenada			\$5,487	\$5,487	Sharkey			\$212	\$212
Hancock			\$2,913	\$2,913	Simpson	\$2,065	\$233,941	\$17,497	\$256,503
Harrison			\$5,137	\$5,137	Smith	\$299,871	\$1,116,752	\$14,472	\$1,431,095
Hinds	\$10,888	\$187,188	\$6,195	\$204,271	Stone			\$6,099	\$6,099
Holmes		\$1,591	\$14,671	\$16,262	Sunflower			\$185	\$185
Humphreys			\$24	\$24	Tallahatchie			\$2,327	\$2,327
Issaquena			\$476	\$476	Tate			\$1,325	\$1,325
Itawamba	\$6\$		\$13,454	\$13,547	Tippah			\$4,864	\$4,864
Jackson			\$3,677		Tishomingo			\$7,594	\$7,594
Jasper	\$144,667	\$1,963,629	\$23,895	₩	Union	\$122,370		\$3,615	\$125,984
Jefferson	\$13,202	\$98,729	\$11,018	\$122,949	Walthall	\$36,754	\$8,199	\$10,276	\$55,228
Jefferson Davis	\$445,945	\$139,692	\$12,129	\$597,766	Warren	\$10,606	\$6,660	\$4,362	\$21,628
Jones	\$127,289	\$1,984,267	\$15,665	\$2,127,221	Washington			\$299	\$599
Kemper	\$20,205		\$32,364	\$52,569	Wayne	\$28,028	\$1,699,832	\$20,399	\$1,748,259
Lafayette			\$6,740	\$6,740	Webster			\$11,231	\$11,231
Lamar	\$190,599	\$302,994	966′8\$	\$502,589	Wilkinson	\$3,481	\$366,497	\$13,750	\$383,728
Lauderdale			\$20,416	\$20,416	Winston			\$16,835	\$16,835
Lawrence	\$17,912	\$49,770	\$15,815	\$83,497	Yalobusha			\$6,066	\$6,066
Leake			\$20,601	\$20,601	Yazoo	\$100,331	\$1,025,540	\$2,365	\$1,128,236
Lee	\$7,387		\$1,176	\$8,563					

\$841,413 \$16,024,008

\$12,770,507

\$2,412,088

**Grand Totals** 



Mississippi Sunsets: Hwy 49

#### **ABC Collections and Transfers**

The Mississippi Alcoholic Beverage Control was created for the purpose of enforcing the liquor laws and for the distribution of alcohol products in this state. Along with 17 other states, Mississippi is a control state meaning it exercises complete control over the wholesale distribution of alcoholic beverages. All legal alcohol entering Mississippi from manufacturers must be shipped directly to the ABC's Liquor Distribution Center from which ABC sells the products to licensed retailers for ultimate sale to the public.

An alcoholic beverage is either a distilled spirit or a wine product that contains more than 5% alcohol by weight. Beer and light wine products are not included and are not distributed by the ABC. The excise tax on sparkling wine and champagne is \$1.00 per gallon, other wines are 35 cents per gallon, and distilled spirits are \$2.50 per gallon. Additionally, all alcoholic beverage products are subject to an additional 27½% markup on the wholesale purchase of alcoholic beverages. A permit is required to sell alcohol in this state.

The below collections result from the operations of the Liquor Distribution Center and the licensing of retail businesses.

Collections and Source		Fiscal Year 2023	Fiscal Year 2022
	atutam, Maduu	¢00 044 340	¢402 220 940
	atutory Markup	\$98,941,248	\$103,229,840
	cise Tax	\$14,486,345	\$15,754,460
	rmit Filing Fees	\$106,030	\$110,414
	rmit License Fees	\$5,028,691	\$4,884,267
	les Tax	\$1,192,327	\$36,089,986
	rmit Fines	\$13,000	\$4,000
Mi	scellaneous	\$1,359	\$212,544
To	otal Collections	\$119,768,999	\$160,285,511
Transfers			
Pr	ofit	\$89,101,847	\$91,526,077
Ex	cise Tax	\$14,646,393	\$15,765,119
Pe	rmit Fees	\$1,409,157	\$1,425,306
Pe	rmit Fines	\$13,500	\$4,500
Mi	scellaneous	\$1,359	\$212,544
Tr	ansferred to General Fund	\$105,172,256	\$108,933,546
C:	tice and Counties (Downit Toos)	¢2.7/4.024	Ć2 E44 4E0
	ties and Counties (Permit Fees)	\$3,761,024	\$3,541,150
	epartment of Mental Health (Alcohol Abuse)	\$10,906,357	\$11,215,220
De	epartment of Revenue (Sales Tax)	\$4,226,845	\$35,910,809
Tr	ansfers to Other Funds	\$18,894,225	\$50,667,178
Gr	and Total Transfers	\$124,066,481	\$159,600,725

Collections are transferred the month following collection. June 2022 collections were transferred in July 2022, which is the first month of Fiscal Year 2023.

<sup>&</sup>quot;...It shall specifically be the duty of the Commissioner of Revenue, and he shall have power and authority...to administer and enforce the "Local Option Alcoholic Beverage Control Law," being Section 67-1-1 et seq..." MCA § 27-3-31

#### Breakdown of Cost Based on Product Type FY 2023

### Spirits Average Cost for a 750 ml bottle of distilled spirits

#### Wine Average Cost for a 750 ml bottle of wine

\$13.35

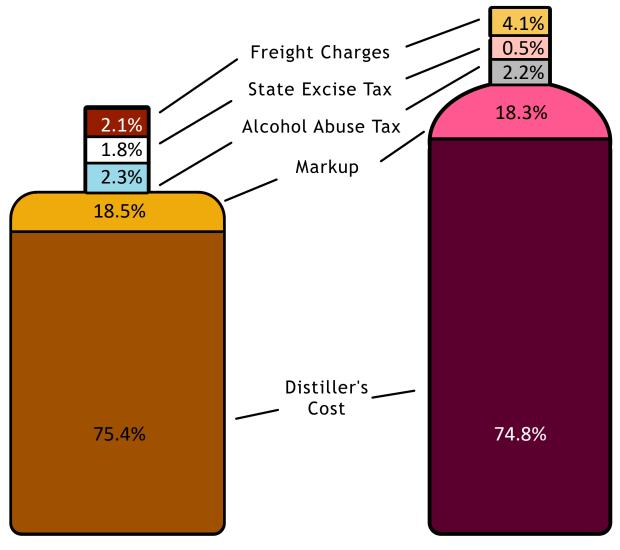
C	7	7	Z	L
	_	•	n	Г

Distiller's Cost	\$20.87
Mark Up	\$5.11
Alcohol Abuse Tax	\$0.63
State Excise Tax	\$0.50
Freight Charges	\$0.57

Vintner's Cost	\$9.99
Mark Up	\$2.45
Alcohol Abuse Tax	\$0.30
State Excise Tax	\$0.07
Freight Charges	\$0.55

Total Average Cost \_\_\_\_\$27.66

Total Average Cost \$13.35



#### **ABC Product Sales and Tax Collections by County**

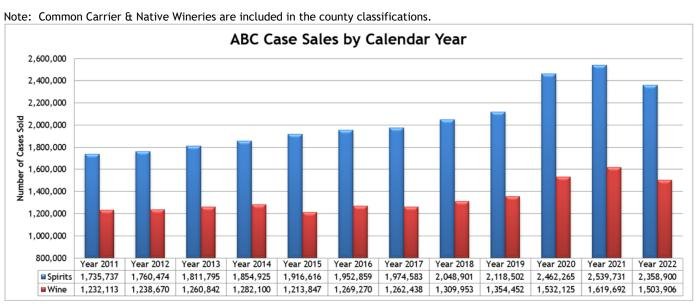
Taxes Collected by ABC from the Sale of Product for Fiscal Year 2023

	·	, , , , , , , , , , , , , , , , , , , ,		Total Sales		
	Normhau af			Total Sales		Alashal
County	Number of Permits	Sales	7% Sales Tax	and Tax Collections	Excise Tax	Alcohol Abuse Tax
County	remits	Sales	7% Sales Tax	Collections	Excise rax	Abuse Tax
Adams	54	\$5,040,565	\$12,457	\$5,053,021	\$145,229	\$108,775
Alcorn	21	\$4,231,096	\$9,781	\$4,240,878	\$147,131	\$90,251
Amite	3	\$304,090	\$585	\$304,675	\$11,761	\$6,460
Attala	9	\$2,112,747	\$3,240	\$2,115,987	\$72,250	\$45,014
Bolivar	35	\$6,449,725	\$14,639	\$6,464,364	\$187,139	\$139,508
Calhoun	2	\$558,457	\$599	\$559,056	\$23,988	\$11,746
Carroll	4	\$292,110	\$307	\$292,416	\$10,686	\$6,235
Chickasaw	7	\$2,152,008	\$4,199	\$2,156,207	\$74,558	\$46,047
Claiborne	3	\$788,487	\$638	\$789,125	\$24,286	\$16,970
Clarke	2	\$575,845	\$1,032	\$576,877	\$22,714	\$12,182
Clay	13	\$3,199,021	\$10,428	\$3,209,449	\$93,329	\$69,200
Coahoma	23	\$3,814,386	\$7,090	\$3,821,475	\$24,938	\$81,704
Copiah	13	\$2,701,456	\$3,776	\$2,705,232	\$89,605	\$57,817
Covington	6	\$1,719,685	\$3,302	\$1,722,988	\$61,386	\$36,542
DeSoto	137	\$44,502,249	\$93,223	\$44,595,471	\$1,251,391	\$967,325
Forrest	86	\$23,003,238	\$55,711	\$23,058,949	\$590,326	\$500,876
Franklin	3	\$0	\$0	\$0	\$0	\$0
Grenada	14	\$4,428,025	\$9,990	\$4,438,015	\$140,699	\$95,096
Hancock	61	\$9,027,163	\$21,330	\$9,048,493	\$267,695	\$193,972
Harrison	293	\$50,774,085	\$101,024	\$50,875,109	\$1,440,698	\$1,096,779
Hinds	188	\$57,552,923	\$133,575	\$57,686,498	\$1,538,449	\$1,252,395
Holmes	7	\$1,498,667	\$2,508	\$1,501,175	\$54,236	\$31,908
Humphreys	4	\$798,524	\$831	\$799,355	\$24,347	\$17,233
Issaquena	1	\$0	\$0	\$0	\$0	\$0
Itawamba	11	\$1,204,205	\$6,053	\$1,210,259	\$43,351	\$25,639
Jackson	142	\$27,745,441	\$58,413	\$27,803,855	\$809,627	\$599,109
Jasper	9	\$1,491,527	\$2,793	\$1,494,320	\$48,914	\$32,018
Jefferson	4	\$736,502	\$839	\$737,341	\$23,195	\$15,831
Jefferson Davis	6	\$1,001,879	\$2,232	\$1,004,111	\$36,004	\$21,357
Jones	33	\$8,657,164	\$22,949	\$8,680,112	\$273,427	\$185,750
Kemper	2	\$378,982	\$598	\$379,580	\$16,051	\$7,981
Lafayette	95	\$18,989,569	\$42,972	\$19,032,542	\$461,490	\$413,677
Lamar	49	\$8,659,303	\$22,122	\$8,681,424	\$226,986	\$187,481
Lauderdale	62	\$12,697,759	\$27,344	\$12,725,103	\$404,313	\$272,336
Lawrence	4	\$764,683	\$1,900	\$766,583	\$27,582	\$16,281
Leake	3	\$416,684	\$0	\$416,684	\$11,131	\$9,059
Lee	94	\$21,834,243	\$47,347	\$21,881,590	\$630,034	\$472,753
Leflore	21	\$4,971,982	\$9,712	\$4,981,694	\$163,441	\$106,261
Lincoln	18	\$3,632,467	\$5,497	\$3,637,963	\$116,507	\$77,814
Lowndes	47	\$10,526,330	\$24,799	\$10,551,129	\$297,566	\$230,341
Madison	144	\$47,019,151	\$118,955	\$47,138,106	\$1,079,275	\$1,024,773
Marion	7	\$2,611,455	\$5,513	\$2,616,968	\$86,751	\$55,892
Marshall	11	\$3,531,752	\$7,761	\$3,539,512	\$118,624	\$75,724
Monroe	14	\$2,638,529	\$5,074	\$2,643,603	\$95,081	\$56,131
Montgomery	6	\$1,140,372	\$1,286	\$1,141,657	\$39,421	\$24,401
Neshoba	17	\$4,361,042	\$9,937	\$4,370,980	\$149,650	\$93,435
Newton	4	\$1,287,420	\$2,850	\$1,290,270	\$48,759	\$27,315
Noxubee	5	\$1,187,656	\$2,272	\$1,189,928	\$41,877	\$25,405
Oktibbeha	61	\$11,201,929	\$17,654	\$11,219,583	\$320,965	\$242,164

#### ABC Product Sales and Tax Collections by County

Taxes Collected by ABC from the Sale of Product for Fiscal Year 2023

				Total Sales		
	Number of			and Tax		Alcohol
County	Permits	Sales	7% Sales Tax	Collections	Excise Tax	Abuse Tax
Panola	29	\$5,619,370	\$9,546	\$5,628,917	\$186,842	\$120,360
Pearl River	19	\$110,612	\$313	\$110,925	\$4,661	\$2,336
Perry	1	\$478,299	\$502	\$478,801	\$19,465	\$10,091
Pike	29	\$5,830,169	\$11,381	\$5,841,549	\$179,877	\$125,078
Pontotoc	7	\$2,140,227	\$3,759	\$2,143,986	\$77,552	\$45,586
Prentiss	7	\$1,297,173	\$2,390	\$1,299,564	\$51,021	\$27,345
Quitman	3	\$557,642	\$906	\$558,548	\$20,073	\$11,936
Rankin	92	\$10,666,459	\$24,718	\$10,691,177	\$280,235	\$231,033
Scott	4	\$11,054	\$90	\$11,144	\$829	\$220
Sharkey	1	\$353,405	\$441	\$353,847	\$13,995	\$7,478
Simpson	12	\$2,928,183	\$5,539	\$2,933,722	\$97,757	\$62,659
Smith	2	\$356,363	\$623	\$356,986	\$13,016	\$7,594
Stone	7	\$1,663,425	\$4,644	\$1,668,068	\$59,057	\$35,313
Sunflower	19	\$3,382,839	\$7,728	\$3,390,566	\$109,094	\$72,477
Tallahatchie	5	\$791,156	\$1,327	\$792,483	\$28,342	\$16,887
Tate	8	\$2,638,657	\$5,012	\$2,643,669	\$82,390	\$64,778
Tippah	9	\$1,371,949	\$3,055	\$1,375,005	\$52,230	\$31,206
Tishomingo	10	\$1,426,301	\$3,338	\$1,429,639	\$55,216	\$30,336
Tunica	25	\$3,475,624	\$8,961	\$3,484,585	\$123,748	\$74,278
Union	12	\$2,838,150	\$5,142	\$2,843,291	\$97,373	\$60,751
Walthall	2	\$814,619	\$2,062	\$816,681	\$26,552	\$17,529
Warren	57	\$9,546,560	\$19,991	\$9,566,551	\$290,328	\$205,657
Washington	34	\$8,851,608	\$17,043	\$8,868,651	\$286,808	\$189,929
Wayne	9	\$1,957,911	\$4,194	\$1,962,105	\$74,391	\$41,628
Webster	2	\$0	\$0	\$0	\$0	\$0
Wilkinson	3	\$465,185	\$1,162	\$466,347	\$17,231	\$9,878
Winston	12	\$2,126,679	\$3,515	\$2,130,194	\$78,076	\$45,023
Yalobusha	6	\$1,000,375	\$2,330	\$1,002,705	\$35,321	\$21,346
Yazoo	10	\$3,605,107	\$7,350	\$3,612,458	\$117,361	\$77,371
Totals	2,294	\$500,517,678	\$1,094,198	\$501,611,876	\$14,345,707	\$10,829,070



## ABC Permit Fees Distributed to Counties and Municipalities For Fiscal Year 2023

#### **Counties**

#### Municipalities

Total Counties	\$304,225					Total Municipalities	\$3,456,799
		Goodman	7700	. ascasoula	750,025		
		Goodman	\$900	Pascagoula	\$36,025		
		Gluckstadt	\$900 \$3,600	Oxford	\$38,475 \$208,573	1 azoo City	6525
		Georgetown Gloster	\$900 \$900	Okolona Olive Branch	\$1,800 \$38,475	Woodville Yazoo City	
		Gautier	\$18,000 \$900	Ocean Springs Okolona	\$125,166	Winstonville Woodville	\$900 \$900
		Fulton	\$6,300	Oakland	\$900 \$125,144	Winona	\$4,950
		Forest	\$3,150	Noxapater	\$1,350	Wiggins	\$4,500 \$4,050
		Flowood	\$71,686	North Carrollton	\$450	West Point	\$14,325
		Florence	\$2,475	Newton	\$1,125	Wesson	\$900
		Flora	\$5,625	New Albany	\$13,650	Waynesboro	\$8,550
		Fayette	\$3,150	Nettleton	\$1,350	Waveland	\$15,300
		Eupora	\$450	Natchez	\$48,975	Water Valley	\$3,150
		Enterprise	\$450	Mound Bayou	\$1,800	Vicksburg	\$54,618
		Durant	\$1,800	Moss Point	\$15,750	Verona	\$1,800
Yalobusha	\$225	Drew	\$900	Moorhead	\$900	Vaiden	\$1,350
Wilkinson	\$900	D'Iberville	\$94,725	Monticello	\$3,375	Tylertown	\$1,575
Wayne	\$450	Diamondhead	\$22,050	Merigold	\$1,350	Tutwiler	\$900
Washington	\$3,825	DeKalb	\$1,800	Meridian	\$60,775	Tupelo	\$58,500
Warren	\$1,800	Decatur	\$1,800	Mendenhall	\$4,275	Tunica	\$2,025
Tunica	\$86,775	Crystal Springs	\$2,025	McComb	\$22,050	Terry	\$1,800
Tippah	\$675	Crenshaw	\$900	Marks	\$1,800	Tchula	\$900
Tate	\$450	Crawford	\$900	Marion	\$2,250	Taylor	\$3,075
Tallahatchie	\$225	Corinth	\$21,150	Magnolia	\$2,350	Sunflower	\$1,800
Sunflower	\$450	Como	\$8,550	Magee	\$5,400	Sumner	\$900
Rankin	\$37,875	Columbus	\$56,625	Madison	\$52,825	Summit	\$3,150
Pike	\$2,025	Columbia	\$6,225	Macon	\$2,250	Starkville	\$84,030
Pearl River	\$1,260	Collins	\$4,050	Maben	\$900	Southaven	\$92,368
Panola	\$1,350	Clinton	\$15,750	Lucedale	\$900	Soso	\$900
Okitibbeha	\$450	Cleveland	\$26,925	Louisville	\$5,850	Shelby	\$2,700
Neshoba	\$31,575	Clarksdale	\$17,550	Louin	\$900	Shaw	\$900
Monroe	\$510	Charleston	\$1,800	Long Beach	\$28,500	Shannon	\$900
Marshall	\$900	Centreville	\$900	Liberty	\$1,350	Senatobia	\$7,200
Madison	\$11,925	Carthage	\$2,250	Lexington	\$900	Sardis	\$1,575
Lowndes	\$1,335	Carrollton	\$900	Leland	\$4,275	Saltillo	\$3,150
Leflore	\$1,575	Canton	\$18,900	Laurel	\$24,975	Ruleville	\$2,925
Lee	\$2,545	Caledonia	\$900	Kosciusko	\$5,625	Rosedale	\$900
Lauderdale	\$1,500	Byram	\$9,706	Jonestown	\$900	Rolling Fork	\$1,350
Lamar	\$9,000	Byhalia	\$1,800	Jackson	\$323,175	Ripley	\$5,400
Lafayette	\$5,350 \$5,350	Burnsville	\$1,800	luka	\$2,250	Ridgeland	\$198,375
Jefferson Davis	\$350	Brooksville	\$14,175	Itta Bena	\$900 \$900	Richton	\$900
Jasper Jefferson	\$2,700 \$900	Brookhaven	\$18,000	Indianota	\$9,000	Raymond	\$2,250 \$1,350
Jackson Jasper	\$21,150 \$2,700	Boyle Brandon	\$2,475 \$18,000	Houston Indianola	\$3,150	Rateign Raymond	\$900 \$2,250
Itawamba Jackson	\$50 \$21,150	Booneville Boyle	\$5,625 \$2,475	Horn Lake	\$17,775 \$3,150	Quitman Raleigh	\$1,800 \$900
Issaquena	\$450	Biloxi	\$565,125	Holly Springs	\$4,050	Prentiss	\$2,700
Humphreys	\$450	Bentonia	\$900	Hollandale	\$1,350	Potts Camp	\$900
Hinds	\$3,600	Belzoni	\$2,250	Hernando	\$20,925	Port Gibson	\$2,700
Harrison	\$16,750	Belmont	\$1,800	Heidelberg	\$900	Pope	\$900
Hancock	\$38,770	Beaumont	\$900	Hazlehurst	\$5,625	Pontotoc	\$4,500
Forrest	\$1,500	Bay St. Louis	\$79,875	Hattiesburg	\$175,350	Pittsboro	\$1,350
Desoto	\$3,375	Bay Springs	\$1,800	Guntown	\$2,250	Pickens	\$900
Coahoma	\$2,920	Batesville	\$16,425	Gunnison	\$450	Picayune	\$12,600
Clay	\$1,350	Bassfield	\$900	Gulfport	\$226,820	Philadelphia	\$9,000
Clarke	\$900	Baldwyn	\$2,475	Grenada	\$19,125	Petal	\$11,250
Bolivar	\$450	Amory	\$5,175	Greenwood	\$23,100	Pearl	\$18,956
				Greenville	\$33,975	Pass Christian	\$23,400

#### ABC Gross Revenue Collections and Volume Sales Since 1967

						Other		
Fiscal	Net Proceeds	D	Foreign Torr	Calaa Taa	Alcohol	Charges	Total Bassassa	Number of
Year	from Sales	Permit Fees	Excise Tax	Sales Tax	Abuse Tax	and Fees	Total Revenue	Cases Sold
1967	\$4,828,867	\$1,181,755	\$4,087,917	\$1,147,824	\$0	\$0	\$11,246,363	759,373
1968	\$5,567,423	\$1,130,530	\$4,830,794	\$1,417,298	\$0	\$0	\$12,946,045	898,832
1969	\$6,681,861	\$1,221,605	\$5,633,854	\$2,320,442	\$0	\$0	\$15,857,762	1,061,396
1970	\$7,520,372	\$1,218,174	\$6,191,212	\$2,620,758	\$0	\$0	\$17,550,516	1,191,768
1971	\$8,153,146	\$1,333,466	\$6,668,581	\$2,854,554	\$0	\$0	\$19,009,747	1,313,110
1972	\$9,267,250	\$1,464,780	\$7,347,164	\$3,193,897	\$0	\$0	\$21,273,091	1,534,748
1973	\$9,919,741	\$1,540,525	\$7,763,130	\$3,401,796	\$0	\$0	\$22,625,192	1,627,104
1974	\$10,423,278	\$1,526,625	\$7,954,870	\$3,505,894	\$0	\$0	\$23,410,667	1,640,151
1975	\$11,679,390	\$1,626,550	\$8,561,649	\$3,836,778	\$0	\$0	\$25,704,367	1,781,558
1976	\$12,160,826	\$1,742,350	\$9,134,882	\$4,153,929	\$0	\$0	\$27,191,987	1,955,566
1977	\$12,619,518	\$1,817,905	\$9,610,716	\$4,303,337	\$0	\$0	\$28,351,476	1,954,092
1978	\$13,479,476	\$1,936,290	\$9,826,062	\$4,758,703	\$1,947,635	\$0	\$31,948,166	2,059,957
1979	\$16,060,508	\$2,061,910	\$10,083,470	\$5,117,451	\$2,348,279	\$0	\$35,671,618	2,104,817
1980	\$15,720,582	\$2,184,465	\$10,459,404	\$5,550,878	\$2,451,836	\$0	\$36,367,165	2,185,019
1981	\$16,965,131	\$2,388,305	\$10,467,578	\$5,883,819	\$2,564,859	\$177,378	\$38,447,070	2,188,206
1982	\$17,539,451	\$2,486,980	\$10,329,876	\$6,120,166	\$2,672,414	\$1,224,341	\$40,373,228	2,193,343
1983	\$17,712,639	\$2,557,675	\$10,226,646	\$6,194,795	\$2,704,710	\$1,250,285	\$40,646,750	2,184,785
1984	\$17,194,627	\$2,575,197	\$9,882,331	\$6,716,105	\$2,642,476	\$1,269,684	\$40,280,420	2,125,978
1985	\$17,952,681	\$2,528,245	\$9,695,175	\$7,297,796	\$2,637,088	\$1,269,816	\$41,380,801	2,113,954
1986	\$23,203,708	\$2,518,270	\$9,097,333	\$7,514,385	\$2,636,743	\$1,307,152	\$46,277,591	2,015,335
1987	\$22,733,279	\$2,401,495	\$8,704,561	\$7,327,801	\$2,570,149	\$1,243,386	\$44,980,671	1,935,543
1988	\$22,502,020	\$2,293,890	\$8,540,257	\$7,264,074	\$2,540,811	\$754,951	\$43,896,003	1,864,543
1989	\$22,912,245	\$2,335,140	\$8,468,491	\$7,328,730	\$2,567,762	\$29,250	\$43,641,618	1,855,216
1990	\$22,624,694	\$2,296,915	\$8,305,621	\$7,352,475	\$2,585,537	\$48,702	\$43,213,944	1,823,924
1991 1992	\$23,143,192	\$2,304,200	\$8,252,943	\$7,580,569	\$2,693,982	\$35 \$0	\$43,974,921	1,797,456
1992	\$23,961,678 \$24,319,717	\$2,284,835 \$2,515,710	\$8,415,656 \$8,425,356	\$8,105,931 \$9,416,045	\$2,876,451 \$2,905,543	\$0 \$0	\$45,644,551 \$47,582,371	1,840,891 1,813,367
1994	\$25,405,327	\$3,075,220	\$8,656,031	\$9,822,289	\$3,030,606	\$0 \$0	\$49,989,473	
1995	\$25,769,780	\$3,073,220	\$8,683,665	\$9,965,060	\$3,030,000	\$68,424	\$50,665,256	1,846,528 1,859,154
1996	\$26,275,852	\$3,121,990	\$8,551,722	\$10,170,602	\$3,073,007	\$33,469	\$51,305,558	1,875,436
1997	\$28,047,282	\$3,290,370	\$8,693,618	\$10,736,535	\$3,342,457	\$32,178	\$54,142,440	1,924,249
1998	\$29,146,204	\$3,443,800	\$8,740,911	\$11,177,977	\$3,485,748	\$32,176	\$56,027,628	1,948,881
1999	\$30,766,800	\$3,786,555	\$8,885,494	\$11,754,810	\$3,676,579	\$26,665	\$58,896,903	2,003,085
2000	\$30,899,501	\$3,996,505	\$9,053,704	\$12,342,673	\$3,884,495	\$1	\$60,176,879	2,056,408
2001	\$32,219,412	\$4,246,400	\$8,925,690	\$12,643,686	\$4,042,894	\$3	\$62,078,085	2,039,630
2002	\$33,495,664	\$4,272,785	\$9,052,179	\$13,178,532	\$4,038,797	\$88	\$64,038,045	2,099,398
2003	\$35,012,545	\$4,326,205	\$9,330,042	\$13,762,978	\$4,308,763	\$3	\$66,740,535	2,187,477
2004	\$36,073,189	\$4,580,100	\$9,596,379	\$14,420,033	\$4,521,670	\$48	\$69,191,419	2,267,301
2005	\$38,297,220	\$4,731,015	\$9,812,682	\$15,078,043	\$4,707,201	\$365	\$72,626,526	2,328,683
2006	\$41,870,269	\$4,673,904	\$10,242,680	\$16,441,442	\$5,130,088	\$531	\$78,358,913	2,430,038
2007	\$44,105,211	\$5,404,315	\$10,418,795	\$17,473,136	\$5,440,523	\$11,028	\$82,853,009	2,519,164
2008	\$47,247,985	\$5,696,650	\$10,797,084	\$18,524,541	\$5,728,320	\$4,836	\$87,999,416	2,620,971
2009	\$50,035,263	\$5,446,140	\$11,179,710	\$19,095,037	\$5,895,659	\$6,602	\$91,658,411	2,698,421
2010	\$49,633,831	\$5,453,000	\$11,273,564	\$19,101,630	\$5,889,787	\$7,021	\$91,358,833	2,743,597
2011	\$49,973,915	\$5,492,395	\$11,393,527	\$19,552,571	\$6,031,743	\$4,078	\$92,448,229	2,815,972
2012	\$51,892,197	\$5,645,335	\$11,502,405	\$20,119,713	\$6,194,862	\$7,926	\$95,362,438	2,847,005
2013	\$55,213,167	\$5,700,880	\$11,674,915	\$20,908,166	\$6,442,912	\$5,109	\$99,945,149	2,888,914
2014	\$60,319,567	\$5,711,625	\$11,965,220	\$21,756,871	\$6,691,056	\$11,759	\$106,456,098	2,961,424
2015	\$56,685,955	\$5,965,585	\$12,515,225	\$23,185,457	\$7,157,153	\$10,000	\$105,519,375	3,089,226
2016	\$58,758,806	\$3,930,466	\$12,639,827	\$23,868,993	\$7,371,914	\$4,193	\$106,574,200	3,170,735
2017	\$62,054,742	\$4,266,204	\$12,739,090	\$24,563,382	\$7,599,823	\$16,000	\$111,239,242	3,197,406
2018	\$63,858,394	\$4,400,570	\$12,871,422	\$25,264,938	\$7,828,701	\$8,500	\$114,232,526	3,275,143
2019	\$66,717,912	\$4,567,933	\$13,191,183	\$26,329,212	\$8,169,599	\$12,000	\$118,987,838	3,380,218
2020	\$75,614,679	\$4,275,674	\$14,540,416	\$29,785,247	\$9,261,436	\$2,000	\$133,479,452	3,742,949
2021	\$90,628,207	\$4,536,384	\$16,277,521	\$35,525,009	\$11,098,558	\$5,500 \$4,500	\$158,071,179	4,181,867
2022	\$91,961,272	\$4,994,681	\$15,754,460	\$36,089,986	\$11,268,568	\$1,500	\$160,070,467	4,087,887
2023	\$88,034,891	\$5,134,721	\$14,486,345	*\$1,192,327	\$10,906,357	\$14,359	\$119,768,999	3,708,689
Totals	\$1,892,862,339	\$190,744,434	\$560,411,036	\$686,117,105	\$220,719,555	\$8,902,154	\$3,559,756,622	128,615,888

Sales Tax rate was 5% 1967 through November, 1983; 6% December, 1983 through May, 1992; and 7% June 1992 to present date. Warehouse Surcharge was repealed February 1, 1988 when the loan for construction of the Liquor Distribution Center was paid in full. Beginning March 3, 1999, ABC no longer required employee ID cards and discontinued permittee ID fees. Prior to FY 2007, Miscellaneous and Permit Fines are included in the Net Proceeds of Sales.

<sup>\*</sup> Effective from and after July 1, 2022 alcoholic beverages are assessed and tax collected at retail. § 27-65-25 Sales of Alcoholic Beverages

#### Wet Dry Map for Alcoholic Beverages

Reference the latest wet/dry map on the Mississippi Department of Revenue web site: https://www.dor.ms.gov/abc/wetdrymaps DEPARTMENT OF Search STATE OF MISSISSIPPI INDIVIDUAL **BUSINESS** TAGS & TITLES **E-SERVICES** LAWS & REGULATION STATISTICS **PUBLICATIONS INTERNSHIPS ABOUT US** Wet-Dry Maps Below you will find interactive Wet-Dry Maps for both Alcoholic Beverages (Distilled Spirits and Wine) and Beer, Light Wine, and Light Spirits to use for delivery purposes. These maps denote the municipalities which are (Wet) and which are (Dry). In addition to wet counties and municipalities, there are also a number of wet areas within certain Dry counties. A listing of those wet areas can be found below the Map. To select which map to view, please select either Alcoholic Beverages Wet/Dry Map or Beer Wet/Dry Map at the bottom of the map. Wet/Dry Map for ABC Permits and Beer Permits Wet/Dry -- Alcoholic 2 E Beverage **Wet Cities in Dry** ű Counties **Wet and Dry Counties** Wet Tallahass Medical Cannabis Opt Out Beer Wet/Dry Map Medical Cannabis Dispensaries Alcoholic Beverages Wet/Dry Map

## **Petroleum Transfers**

#### Fiscal Year 2023

Mississippi Department of Transportation (MDOT) State Aid Road Program		\$314,351,219 \$56,849,822
Harrison County Road Protection	\$1,981,877	
Hancock County Road Protection	\$377,441	
Jackson County Road Protection	\$1,249,441	
Total Coastal Road Protection		\$3,608,760
Municipal Aid	\$1,633,122	\$1,633,122
County Distribution 5/14ths - Motor Fuel Tax		\$46,484,608
Harrison County Seawall	\$3,568,929	
Hancock County Seawall	\$679,471	
Jackson County Seawall	\$2,254,519	
Total Seawall Tax		\$6,502,919
Mississippi Aeronautics Commission		\$1,170,895
Department of Marine Resources		\$3,050,000
Department of Environmental Quality		\$10,014,381
MS Propane Education		\$131,374
Penalty Dyed-Diesel Fuel		\$2,253
Fire Marshall's Office		\$0
General Fund (Natural Gas)		\$1,182,874
Collection Fees Compressed Gas		\$340,349
Department of Wildlife, Fisheries and Parks		\$5,750,000
Locomotive Fuel Railroad Revitalization Fund		\$156,466
Total Transfers		\$451,229,040

## Petroleum Tax Distributions to Municipalities From The Municipal Aid Fund

The municipal aid fund receives gasoline and special fuel taxes from the 5/14ths and 9/14ths share.

Municipality	FY 2023	FY 2022	Municipality	FY 2023	FY 2022	Municipality	FY 2023	FY 2022
Abbeville	\$1,139	\$1,222	Coahoma	\$673	\$922	Gluckstadt	\$2,858	\$928
Aberdeen	\$4,419	\$4,788	Coffeeville	\$2,441	\$2,630	Golden	\$588	\$586
Ackerman	\$4,882	\$4,735	Coldwater	\$4,229	\$4,747	Goodman	\$3,774	\$3,990
Algoma	\$2,115	\$1,921	Collins	\$7,172	\$7,599	Greenville	\$22,723	\$24,884
Alligator	\$334	\$483	Columbia	\$5,957	\$6,404	Greenwood	\$12,908	\$13,212
Amory	\$5,938	\$6,287	Columbus	\$22,960	\$22,398	Grenada	\$12,901	\$13,038
Anguilla	\$1,519	\$1,922	Como	\$3,354	\$3,626	Gulfport	\$43,232	\$41,948
Arcola	\$855	\$944	Corinth	\$13,940	\$13,743	Gunnison	\$848	\$1,103
Artesia	\$912	\$1,142	Courtland	\$1,410	\$1,479	Guntown	\$7,079	\$6,528
Ashland	\$1,687	\$1,719	Crawford	\$1,245	\$1,626	Hatley	\$1,454	\$1,432
Baldwyn	\$4,678	\$3,521	Crenshaw	\$2,655	\$2,655	Hattiesburg	\$70,684	\$43,320
Bassfield	\$588	\$697	Crosby	\$974	\$974	Hazlehurst	\$3,224	\$3,413
Batesville	\$7,172	\$7,048	Crowder	\$2,136	\$2,136	Heidelberg	\$1,951	\$2,093
Bay Springs	\$5,114	\$5,317	Cruger	\$804	\$1,003	Hernando	\$17,409	\$15,035
Bay St. Louis	\$9,431	\$9,309	Crystal Springs	\$4,331	\$4,384	Hickory	\$1,250	\$1,463
Beaumont	\$2,049	\$2,542	D Iberville	\$8,947	\$7,298	Hickory Flat	\$1,519	\$1,703
Beauregard	\$849	\$909	D Lo	\$1,142	\$1,281	Hollandale	\$6,533	\$7,126
Belmont	\$5,693	\$5,977	Decatur	\$5,957	\$5,775	Holly Springs	\$7,078	\$7,523
Belzoni	\$5,935	\$6,455	DeKalb	\$2,631	\$3,115	Horn Lake	\$27,160	\$26,378
Benoit	\$1,049	\$1,231	Derma	\$2,871	\$2,986	Houston	\$3,857	\$3,690
Bentonia	\$937	\$1,141	Doddsville	\$203	\$252	Indianola	\$8,593	\$9,161
Beulah	\$696	\$868	Drew	\$5,440	\$5,567	Inverness	\$2,550	\$2,805
Big Creek	\$399	\$434	Duck Hill	\$1,896	\$2,093	Isola	\$1,954	\$2,085
Biloxi	\$34,780	\$31,711	Dumas	\$1,442	\$1,441	Itta Bena	\$4,932	\$5,556
Blue Mountain	\$2,903	\$2,854	Duncan	\$794	\$1,032	luka	\$3,189	\$3,074
Blue Springs	\$1,308	\$957	Durant	\$6,693	\$7,439	Jackson	\$46,884	\$46,884
Bolton	\$1,158	\$1,331	Ecru	\$2,703	\$2,693	Jonestown	\$2,826	\$3,393
Booneville	\$9,271	\$8,894	Eden	\$391	\$340	Jumpertown	\$1,302	\$1,398
Boyle	\$1,530	\$1,721	Edwards	\$2,612	\$2,665	Kilmichael	\$1,957	\$2,062
Brandon	\$22,394	\$20,083	Ellisville	\$3,563	\$3,402	Kosciusko	\$6,782	\$6,890
Braxton	\$570	\$564	Enterprise	\$1,519	\$1,572	Kossuth	\$480	\$563
Brookhaven	\$11,129	\$11,545	Ethel	\$1,044	\$1,162	Lake	\$992	\$992
Brooksville	\$2,745	\$3,265	Eupora	\$6,180	\$6,493	Lambert	\$3,819	\$4,435
Bruce	\$5,121	\$5,513	Falcon	\$348	\$434	Laurel	\$13,143	\$13,677
Bude	\$2,389	\$2,884	Falkner	\$1,338	\$1,473	Leakesville	\$3,835	\$2,663
Burnsville	\$2,658	\$2,777	Farmington	\$6,165	\$6,386	Learned	\$147	\$199
Byhalia	\$4,101	\$4,036	Fayette	\$4,425	\$4,721	Leland	\$3,054	\$3,269
Byram	\$7,325	\$6,782	Flora	\$4,838	\$5,226	Lena	\$471	\$456
Caledonia	\$3,405	\$3,246	Florence	\$4,073	\$3,767	Lexington	\$4,806	\$5,024
Calhoun City	\$4,599	\$5,006	Flowood	\$9,088	\$7,569	Liberty	\$1,715	\$2,009
Canton	\$9,753	\$10,952	Forest	\$5,516	\$5,636	Long Beach	\$11,802	\$10,687
Carrollton	\$1,295	\$888	French Camp	\$784	\$641	Louin	\$842	\$846
Carthage	\$4,672	\$4,731	Friars Point	\$2,632	\$3,145	Louise	\$545	\$582
Cary	\$738	\$864	Fulton	\$4,614	\$4,147	Louisville	\$6,168	\$6,500
Centreville	\$5,157	\$5,157	Gattman	\$226	\$248	Lucedale	\$8,786	\$8,881
Charleston	\$5,652	\$6,173	Gautier	\$15,758	\$15,277	Lula	\$599	\$758
Chunky	\$833	\$928	Georgetown	\$13,730 \$740	\$796	Lumberton	\$5,036	\$5,808
Clarksdale	\$13,276	\$15,105	Glen	\$1,146	\$1,197	Lyon	\$870	\$961
Cleveland	\$9,277	\$9,820	Glendora	\$462	\$457	Maben	\$2,667	\$2,667
Clinton	\$16,251	\$14,953	Gloster	\$2,747	\$2,857	Macon	\$7,746	\$8,060
108	¥.0,231	Ţ. i,,733	, stoset.	<b>∀</b> =,/ 1/		ppi Department of Revenue A		

## Petroleum Tax Distributions to Municipalities From The Municipal Aid Fund

The municipal aid fund receives gasoline and special fuel taxes from the 5/14ths and 9/14ths share.

Municipality	FY 2023	FY 2022	Municipality	FY 2023	FY 2022	Municipality	FY 2023	FY 2022
Madison	\$24,718	\$22,281	Petal	\$9,120	\$8,668	Snow Lake Shores	\$937	\$960
Magee	\$4,051	\$4,307	Philadelphia	\$7,231	\$7,407	Soso	\$1,176	\$1,160
Magnolia	\$5,649	\$6,555	Picayune	\$11,330	\$10,539	Southaven	\$55,514	\$50,843
Mantachie	\$3,433		Pickens	\$2,760	\$3,160	Starkville	\$24,746	\$24,133
Mantee	\$726		Pittsboro	\$471	\$547	State Line	\$2,184	\$1,925
Marietta	\$606	\$708	Plantersville	\$2,550	\$3,034	Stonewall	\$2,692	\$3,058
Marion	\$4,925	\$4,500	Polkville	\$1,764	\$2,177	Sturgis	\$634	\$716
Marks	\$4,332		Pontotoc	\$5,377	\$5,303	Summit	\$4,515	\$4,852
Mathiston	\$4,511	\$3,155	Pope	\$804	\$715	Sumner	\$834	\$898
Mayersville	\$1,326		Poplarville	\$8,499	\$8,602	Sumrall	\$5,405	\$4,803
McComb	\$11,834		Port Gibson	\$3,886	\$4,408	Sunflower	\$2,832	\$3,161
McCool	\$309		Potts Camp	\$1,274	\$1,461	Sylvarena	\$261	\$303
McLain	\$959		Prentiss	\$2,989	\$3,173	Taylor	\$1,087	\$1,029
Meadville	\$1,372	. ,	Puckett	\$1,005	\$962	Taylorsville	\$3,444	\$3,790
Mendenhall	\$6,734		Purvis	\$5,846	\$6,312	Tchula	\$4,956	\$5,705
Meridian	\$26,844		Quitman	\$6,312	\$6,770	Terry	\$3,423	\$3,092
Merigold	\$1,090		Raleigh	\$3,282	\$3,903	Thaxton	\$2,076	\$1,993
Metcalfe	\$2,295		Raymond	\$5,145	\$5,108	Tishomingo	\$1,133	\$1,079
Mize	\$951	\$990	Renova	\$1,918	\$1,919	Toccopola	\$858	\$791
Monticello	\$4,413	·	Richland	\$6,358	\$6,145	Tremont	\$1,430	\$1,427
Montrose	\$319		Richton	\$2,818	\$3,077	Tunica	\$3,142	\$3,149
Moorhead	\$5,690		Ridgeland	\$21,683	\$21,235	Tupelo	\$33,783	\$31,150
Morgan City	\$608		Rienzi	\$843	\$904	Tutwiler	\$7,428	\$5,568
Morton	\$3,770	·	Ripley	\$5,549	\$5,439	Tylertown	\$4,640	\$4,804
Moss Point	\$10,062		Rolling Fork	\$5,767	\$6,222	Union	\$6,088	\$6,088
Mound Bayou	\$4,410		Rosedale	\$4,554	\$5,024	Utica	\$1,670	\$1,923
Mt. Olive	\$2,741		Roxie	\$1,436	\$1,485	Vaiden	\$2,778	\$2,475
Myrtle	\$1,452		Ruleville	\$7,761	\$5,266	Vardaman	\$3,330	\$3,678
Natchez	\$12,935		Sallis	\$393	\$3,200	Verona	\$8,202	\$5,453
Nettleton	\$2,745		Saltillo	\$4,385	\$4,218	Vicksburg	\$19,218	\$20,465
New Albany	\$7,270		Sandersville	\$1,021	\$1,596	Walls	\$4,137	\$3,807
New Augusta	\$1,697		Sardis	\$5,244		Walnut	\$2,156	\$2,273
New Hebron				\$3,2 <del>44</del> \$120	\$3,108 \$144	Walnut Grove		
New Houlka	\$1,182		Satartia Schlater	\$693	\$1 <del>44</del> \$818	Walthall	\$1,530 \$355	\$3,894 \$404
	\$2,138							
Newton	\$3,246		Scooba	\$2,232		Water Valley Waveland	\$3,434	\$3,404
North Carrollton	\$1,240		Sebastopol	\$815	\$825		\$7,324	\$6,688
Noxapater	\$1,194 \$1,415		Seminary Senatobia	\$934	\$950	Waynesboro	\$4,639 \$4,249	\$4,928
Oakland	\$1,415			\$8,486	\$8,257	Webb	\$1,248	\$1,499
Ocean Springs	\$15,265		Shannon	\$4,395	\$4,828	Weir	\$1,351 \$3,380	\$1,382
Okolona	\$7,696		Shaw	\$4,209	\$5,002	Wesson	\$3,380	\$4,190
Olive Branch	\$40,340		Shelby	\$5,810		West	\$459	\$513 \$44,044
Osyka	\$1,143		Sherman	\$3,680		West Point	\$10,265	\$11,011
Oxford	\$25,819		Shubuta	\$1,243	\$1,305	Wiggins	\$4,340	\$4,376
Pace	\$526 \$624		Shuqualak	\$1,197	\$1,369	Winstanville	\$4,576	\$4,910
Pachuta	\$634		Sidon	\$914		Wandland	\$440	\$502 \$363
Paden	\$319		Silver City	\$683	\$882	Woodland	\$337	\$363
Pascagoula	\$18,232		Silver Creek	\$536	\$597	Woodville	\$2,842	\$3,136
Pass Christian	\$3,999		Slate Springs	\$315	\$323	Yazoo City	\$9,190	\$9,783
Pearl	\$24,155		Sledge	\$1,104 \$1,405	\$1,403 \$2,226	Tate!	64 (22 422	64 (02 024
Pelahatchie Mississippi Departme	\$3,737 ent of Revenue		Smithville Fiscal Year 2023	\$1,495	\$2,226	Total	\$1,633,122	\$ <b>1,602,824</b> 109

## **Petroleum Tax Distributions to Counties**

#### Fiscal Year 2023

Fiscal Year 2022

	riscut reur z	.023		1 1564	rear Lozz	
County	County Share	Surplus	Total	County Share	Surplus	Total
	Percentage of \$190,000			Percentage of \$190,000		
				1		
Adams	\$183,648	\$336,664	\$520,312	\$183,648	\$332,797	\$516,445
Alcorn	\$181,250	\$341,158	\$522,408	\$181,250	\$335,575	\$516,825
Amite	\$188,995	\$336,933	\$525,928	\$188,995	\$325,177	\$514,171
Attala	\$186,152	\$356,375	\$542,527	\$186,152	\$348,132	\$534,284
Benton	\$189,239	\$246,458	\$435,697	\$189,239	\$240,534	\$429,773
Bolivar	\$182,124	\$434,580	\$616,704	\$182,124	\$428,270	\$610,393
Calhoun	\$187,149	\$306,718	\$493,867	\$187,149	\$300,505	\$487,654
Carroll	\$189,024	\$304,452	\$493,477	\$189,214	\$294,615	\$483,829
Chickasaw	\$185,996	\$301,355	\$487,352	\$186,025	\$290,522	\$476,548
Choctaw	\$188,244	\$251,177	\$439,421	\$188,244	\$242,403	\$430,647
Claiborne	\$189,286	\$269,841	\$459,128	\$189,286	\$260,909	\$450,195
Clarke	\$187,722	\$338,574	\$526,297	\$187,722	\$329,137	\$516,860
Clay	\$184,316	\$286,243	\$470,559	\$184,316	\$281,816	\$466,132
Coahoma	\$182,348	\$327,910	\$510,258	\$182,348	\$331,256	\$513,604
Copiah	\$185,251	\$403,038	\$588,289	\$185,251	\$390,891	\$576,142
Covington	\$188,008	\$286,024	\$474,032	\$188,008	\$278,985	\$466,993
Desoto	\$111,484	\$892,695	\$1,004,179	\$120,372	\$774,856	\$895,228
Forrest	\$167,598	\$510,123	\$677,720	\$170,705	\$478,819	\$649,524
Franklin	\$189,045	\$281,767	\$470,813	\$189,045	\$272,294	\$461,339
George	\$188,386	\$321,901	\$510,287	\$188,386	\$303,213	\$491,599
Greene	\$187,446	\$335,924	\$523,371	\$189,076	\$325,764	\$514,840
Grenada	\$182,856	\$299,562	\$482,419	\$182,856	\$288,738	\$471,594
Hancock	\$180,722	\$397,828	\$578,550	\$181,172	\$374,847	\$556,018
Harrison	\$150,610	\$997,344	\$1,147,954	\$153,431	\$883,955	\$1,037,386
Hinds	\$162,619	\$1,131,470	\$1,294,089	\$162,619	\$1,145,745	\$1,308,364
Holmes	\$185,958	\$358,085	\$544,043	\$185,958	\$351,563	\$537,521
Humphreys	\$188,325	\$249,610	\$437,935	\$188,325	\$245,289	\$433,615
Issaquena	\$189,710	\$225,507	\$415,217	\$189,756	\$216,983	\$406,739
Itawamba	\$186,552	\$332,286	\$518,838	\$186,867	\$317,661	\$504,527
Jackson	\$163,146	\$798,631	\$961,777	\$163,146	\$754,461	\$917,607
Jasper	\$188,489	\$337,813	\$526,303	\$188,489	\$326,964	\$515,454
Jefferson	\$189,187	\$270,470	\$459,658	\$189,187	\$261,517	\$450,704
Jefferson Davis	\$189,343	\$259,910	\$449,253	\$189,343	\$253,722	\$443,065
Jones	\$182,939	\$522,574	\$705,514	\$182,939	\$503,594	\$686,534
Kemper	\$189,190	\$331,769	\$520,958	\$189,190	\$323,837	\$513,027
Lafayette	\$175,295	\$467,858	\$643,153	\$178,943	\$420,512	\$599,455
Lamar	\$159,613	\$467,544	\$627,157	\$184,013	\$419,804	\$603,817
Lauderdale	\$178,499	\$544,920	\$723,419	\$178,499	\$548,059	\$726,558
Lawrence	\$188,874	\$267,357	\$456,231	\$188,874	\$260,013	\$448,887
Leake	\$187,216	\$334,348	\$521,564	\$187,216	\$329,848	\$517,064
Lee	\$165,493	\$524,864	\$690,356	\$168,328	\$502,455	\$670,782
Leflore	\$182,596	\$361,560	\$544,157	\$182,596	\$360,886	\$543,482
Lincoln	\$183,247	\$383,436	\$566,682	\$183,730	\$368,193	\$551,923
Lowndes	\$177,031	\$450,471	\$627,502	\$177,119	\$435,656	\$612,775
Madison	\$160,026	\$675,717	\$835,743	\$162,047	\$601,280	\$763,327
Marion	\$186,702	\$336,486	\$523,188	\$186,702	\$332,280	\$518,981
Marshall	\$185,093	\$406,234	\$591,327	\$185,093	\$401,794	\$586,887
Monroe	\$183,939	\$420,947	\$604,886	\$183,939	\$413,949	\$597,888
Montgomery	\$186,758	\$254,262	\$441,021	\$186,758	\$248,089	\$434,847
Neshoba	\$185,706	\$359,197	\$544,903	\$185,706	\$347,070	\$532,776
Newton	\$185,891	\$333,307	\$519,198	\$185,891	\$321,693	\$507,584
Noxubee	\$188,052	\$320,459	\$508,511	\$188,052	\$312,248	\$500,300
Oktibbeha	\$175,858	\$414,702	\$590,560	\$176,097	\$384,240	\$560,337
Panola	\$183,947	\$399,587	\$583,534	\$183,947	\$388,963	\$572,910
Pearl River	\$182,627	\$509,169	\$691,796	\$183,100	\$487,973	\$671,073
Perry	\$188,795	\$314,082	\$502,877	\$188,795	\$304,337	\$493,131
Pike	\$181,909	\$362,991	\$544,900	\$181,909	\$348,906	\$530,815

#### **Petroleum Tax Distributions to Counties**

Fiscal Year 2022

\$373,778

\$314,566

\$308,769

\$297,537

\$281,322

\$257,857

\$305,137

\$262,818

\$416,050

\$453,435

\$368,476

\$248,806

\$302,905

\$319,382

\$267,010

\$417,554

\$30,314,561

\$555,910

\$501,962

\$493,293

\$483,025

\$467,648

\$447,280

\$490,781

\$451,966

\$596,612

\$631,841

\$555,760

\$436,945

\$491,443

\$505,747

\$454,400

\$602,825

\$45,317,019

\$182,132

\$187,396

\$184,524

\$185,488

\$186,326

\$189,423

\$185,644

\$189,148

\$180,562

\$178,406

\$187,284

\$188,139

\$188,538

\$186,365

\$187,391

\$185,271

\$15,002,458

Total Total County **County Share** Surplus **County Share** Surplus Percentage of \$190,000 Percentage of \$190,000 Pontotoc \$185,652 \$350,411 \$536,063 \$185,765 \$332,426 \$518,191 \$183,441 \$309,960 \$493,401 \$183,593 \$298,677 \$482,270 **Prentiss** \$188,091 Quitman \$240,879 \$428,970 \$188,091 \$238,464 \$426,554 Rankin \$156,847 \$859,358 \$1,016,204 \$160,546 \$772,454 \$932,999 Scott \$184,534 \$364,051 \$548,585 \$184,534 \$350,670 \$535,204 Sharkey \$188,526 \$238,428 \$426,955 \$188,526 \$232,955 \$421,481 Simpson \$186,205 \$352,319 \$538,525 \$186,205 \$343,766 \$529,971 Smith \$188,383 \$321,195 \$509,578 \$188,383 \$316,409 \$504,792 Stone \$187,597 \$293,101 \$480,698 \$187,597 \$279,743 \$467,340

\$558,855

\$505,313

\$503,042

\$493,710

\$476,503

\$454,227

\$505,572

\$457,148

\$599,371

\$628,445

\$567,341

\$445,897

\$499,154

\$513,505

\$464,566

\$615,183

\$46,484,608

This schedule is based on month of collection.

Section 27-5-101 sets forth the distribution of the taxes to the counties from gasoline and special fuels. The counties share is derived from the "base" rate of tax. For gasoline, the base tax is the first 7 cents per gallon, and for un-dyed diesel, the base rate is the first 10 cents per gallon. After specified transfers are made from the base tax collections, 5/14ths of the remainder is distributed to the counties. The law provides that a portion of the counties share is shared with the municipalities within that county.

The following is the distribution of 5/14ths between the counties:

- 1. Pay each county \$190,000 annually. The municipalities share is paid from the \$190,000 and is paid from the municipal aid fund.
- 2. Annually, the remainder is divided according to the following formula (This split is listed as "surplus" in the above chart):
  - 1/3 share split evenly among all the counties;
  - 1/3 share split based upon the population of each county;

Fiscal Year 2023

\$182,132

\$187,396

\$184,524

\$185,488

\$186,326

\$189,423

\$185,644

\$189,148

\$180,562

\$178,406

\$187,284

\$188,139

\$188,538

\$186,365

\$187,391

\$185,271

\$14,946,832

\$376,723

\$317,917

\$318,518

\$308,222

\$290,178

\$264,804

\$319,928

\$268,000

\$418,810

\$450,039

\$380,057

\$257,759

\$310,616

\$327,140

\$277,175

\$429,912

\$31,537,776

Sunflower

Tate

Tippah

Tunica

Union

Walthall

Warren

Wayne

Webster

Winston

Yazoo

Total

Wilkinson

Yalobusha

Washington

Tallahatchie

Tishomingo

• 1/3 share split based on the square miles of each county.

The 9/14ths share provides a monthly transfer of \$83,333.33 to the Municipal Aid Fund; 50% of the tax on gasoline collected in the three coastal counties is returned to those counties for Road Protection; amounts specified to retire the bond sinking funds; and the remainder for the benefit of the State Highway Fund.

The additional tax **is 11 cents** a gallon on gas and **8 cents a gallon** on diesel. The amount of tax collections from the first 2 cents per gallon of the additional tax is used exclusively for the construction, reconstruction and maintenance of highways or the payment of interest and principal on bonds. Of the remaining additional tax:

- 23 1/4% is for the State Aid Road Fund
- The remainder to the State Highway Fund

All motor fuels including gasoline, diesel, kerosene, fuel oil, compressed gas, natural gas and lubricating oil, are subject to Petroleum Excise Taxes. These taxes are collected from petroleum product distributors, interstate motor carriers, and persons using petroleum products.

The Gross Gallons, Exempt Sales, 2% Allowance, Net Taxable Gallons, Government Exemptions, and Tax Due (Total Tax) reflect the return totals for the return period. Collections reflects the total collected during the fiscal year.

#### **Automotive Gasoline**

#### Fiscal Year 2023

Gross Gallons Exempt Sales Net Taxable Gallons	4,256,542,725 2,518,923,332 1,737,619,393	Government Exemption	\$2,244,772
2% Allowance	34,752,389	Tax (including Penalty and Credit)	\$305,268,550
	Total Collections	\$307,665,510	

#### **Special Fuels**

#### Fiscal Year 2023

	Gallons	Tax	
Dyed Diesel & Kerosene	122,171,768	\$7,048,520	5.75 cents
Fuel Oil	822	\$47	5.75 cents
Undyed Diesel Fuel	655,400,340	\$118,182,955	18 cents (road use)
Jet Fuel	26,917,829	\$1,413,186	5.25 cents
Subtotal		\$126,644,709	
Government Exemptions		\$1,158,987	
Authorized Credits		\$472,184	
Total Tax		\$125,013,538	
Total Collections		\$126,251,268	

## **Special Fuel Contractor's Direct Pay Permits**

#### Fiscal Year 2023

	Gallons	Tax	
Dyed Diesel & Kerosene	330,183	\$18,986	5.75 cents
Fuel Oil	2,040	\$117	5.75 cents
Fuel Oil	7,065	\$865	12.25 cents
Undyed Diesel Fuel	619,393	\$111,491	18 cents (road use)
Dyed Diesel Fuel	1,010,546	\$123,792	12.25 cents
Total Tax		\$255,251	
Total Collections		\$290,885	

#### **Aviation Gasoline**

#### Fiscal Year 2023

Gross Gallons	2,513,004		
Exempt Sales	827,338	Government Exemption	\$4,470
Net Taxable Gallons	1,685,666		
2% Allowance	33,711	Tax (including Penalty and Credit)	\$101,255
	Total Collec	ctions \$93,496	

#### **Environmental Protection Fee**

#### Fiscal Year 2023

Type of Fuel	Gallons	Fees	
Auto Gasoline Gallons	1,669,933,765	\$6,679,735	Section 49-17-407 (2a) & (2b) imposes an additional fee
Aviation Gasoline Gallons	11,380,942	\$45,524	of 4/10ths of 1 cent on gasoline and special fuel for the support of the MS Groundwater Trust Fund. The law
Diesel & Kerosene Gallons	803,765,706	\$3,215,063	provides that when the balance in the Trust Fund exceeds \$10 million, then the fee is deposited into the
Fuel Oil Gallons	3,701,551	\$14,806	State Highway Fund until the balance in the MS
Jet Fuel Gallons	26,388,396	\$105,554	Groundwater Trust Fund falls below \$6 million.
Total Tax		\$10,060,682	

Total Collections \$10,070,339

## **Compressed Gas**

	Fiscal Year 2023		
	Gallons	Tax	
Compressed Gas	137,580,134	\$481,531	.35 cents
Highway Use Compressed Gas	49,977	\$8,371	16.75 cents
Natural Gas	2,595,457	\$467,182	18 cents (road use)
Subtotal		\$957,084	
Government Exemptions		\$289	
Total Tax		\$956,348	
Compressed Gas Decal Fees		\$45,753	
T. (16.11. )		Ć0/4 <b>7</b> 02	
Total Collections		\$961,783	

## Natural Gas, Compressed Gas & Locomotive Fuel Collections

#### Fiscal Year 2023

	. 100111 1011 2020						
		Quantity	Tax				
Natural Gas		34,760,09	\$1,042,803	3 cents per MCF			
Natural Gas		962,04	\$115,445	12 cents per MCF			
Compressed	Gas	92,89	2 \$465	1/2 cents per MCF			
Compressed	Gas	69,18	\$1,384	2 cents per MCF			
Locomotive I	<sup>-</sup> uel	20,814,47	4 \$156,109	3/4 cents per gallon			
Total Tax			\$1,316,205				
Total Collect	tions		\$1,353,346				

#### Crankcase Lubricating Oil (Motor Oil)

#### Fiscal Year 2023

The tax on lubricating oil is 2 cents per quart, or 8 cents	Net Taxable Gallons	10,136,418
per gallon. The revenue is designated for the State		
Highway Fund to construct or reconstruct highways under	Tax	\$810,913
the Four Lane Highway Program Section 27-57-1 & 37.	Total Collections	\$812,388

#### Seawall Tax Collections

Section 65-33-47 imposes an additional tax on gasoline in Harrison, Hancock and Jackson Counties for the support and maintenance of the Seawall. The tax is 3 cents per gallon and is only imposed on gasoline.

#### Fiscal Year 2023

	Gallons	Tax
Harrison County	117,695,343	\$3,530,506
Jackson County	75,028,597	\$2,250,858
Hancock County	22,329,674	\$669,890
Total Tax		\$6,451,254
Total Collections		\$6,497,240

#### International Fuel Tax Agreement (IFTA)

#### Fiscal Year 2023

Mississippi Fuel Purchases by	A - Taxable Fuel	B - Tax Paid Fuel	Net Tax Fuel Gallons	*Excess MS Excise Tax
Mississippi Based Carriers	(Gallons used in MS)	(Gallons purchased in MS)	(A - B)	(interest included)
Diesel / Gasoline / CNG	79,874,743	104,080,197	(24,205,454)	(\$4,353,790)

IFTA Non Clearinghouse payments	(\$392)
IFTA Clearinghouse payments	\$8,034,770

<sup>\*</sup> Excess MS Excise Tax is used to make IFTA Clearinghouse payments.

IFTA is a compact between the 48 contiguous States, the IRS, the 10 Canadian provinces, and the federal government of Canada.

A motor carrier licensed under IFTA reports to its home state all miles traveled in all jurisdictions, total fuel consumed, and the total fuel purchased. IFTA apportions tax collections among the states based on miles traveled and the fuel used by carriers within each state according to each state's tax rates.

The DOR collects the taxes from Mississippi based licensees on behalf of all member jurisdictions and makes a payment to IFTA for taxes collected for those jurisdictions. Likewise, the DOR receives payments from other states who collect Mississippi taxes from their licensees.

Mississippi is a payout state. That means carriers purchase more fuel in the State than they consume and why the amount "collected" is a negative. The offset to the payout is the amounts collected in the other fuel categories: Automotive, Special Fuels, Compressed Gas, and Natural Gas, Compressed Gas & Locomotive Fuels.

#### **Privilege Tax Disbursements FY2023**

#### **Disbursements**

Department of Transportation	\$73,977,863
Four Lane Highway Project	\$19,262,375
Highway Department Hybrid/Electric	\$1,682,606
State Aid Roads Hybrid/Electric	\$304,998
Counties	\$43,945,527
Road Protection - Coast Counties	\$13,928
General Fund	\$8,388,944
Mississippi Department Of Revenue	\$235,662
Mississippi Burn Center	\$1,205,922
Mississippi Dept Of Archives And History	\$750,339
Mississippi Trauma Care Fund	\$12,045,917
Organizations For Specialty Plates	\$10,220,658
License Tag Acquisition Fund	\$4,139,252
Mailing Expenses	\$1,438,629

Beginning in fiscal year 2018, the reports for Privilege Tax changed to reflect reporting from the MS Automated Registration Vehicle Information Network (MARVIN). The interstate and intrastate receipts will be reported for collection months within the fiscal year, with the exception of Additional Privilege by County, will be based on transfer (disbursement) month.

Motor Vehicle Privilege Tax processing operates on a three month cycle: registration month, collection month and diversion month. This section reports values for the collection month in the fiscal year and registration statistics for the respective months beginning in June preceding the fiscal year.

Total Disbursements \$177,612,620

Organizations Receiving Payments from Specialty License Plates Total: \$10,220,658

Organization	Amount	Organization	Amount
4-H Foundation of MS	\$3,672	Fannie Lou Hamer Cancer Foundation	\$34,776
Alpha Kappa Alpha Sorority	\$9,744	Forestry Association	\$22,128
Andrew Jackson Boy Scouts of America	\$10,008	Friends of Children's Hospital	\$370,798
Animal Care Fund	\$64,650	Gentry High School	\$768
Athletic Commission Fund	\$2,808	George County School District	\$4,440
Baptist Memorial Hospital DeSoto	\$22,462	Germantown High School	\$5,352
Barnett Reservoir Foundation	\$31,488	Grand Lodge of MS	\$29,328
Bayou Bengal Booster Club of MS	\$124,256	Gulf Coast Regional Tourism Partnership	\$13,440
Bicycle Advocacy Group of Mississippi	\$14,928	Gulfport School District	\$9,840
Biloxi Public School District	\$15,744	Habitat for Humanity	\$34,496
Blues Heritage Fund	\$27,240	Hattiesburg Public School District Foundation	\$4,224
Board of Contractors Fund	\$9,168	Infinity Science Center, Inc	\$222,332
Booneville School District	\$2,688	Institute for Marine Mammal Studies	\$128,664
Catch-A-Dream Foundation	\$9,552	Jackson Alumni Chapter of Kappa Alpha Psi Fraternity, Inc.	\$12,960
Central MS Down Syndrome Society	\$8,688	Jackson County Animal Shelter	\$6,024
Children's Advocacy Centers of MS	\$8,208	Jackson Zoological Society, Inc.	\$4,944
Choose Life	\$126,120	John L. Webb Grand High Court,	
City of Natchez	\$7,080	Heroines of Jericho, Prince Hall Affiliated	\$5,712
Coastal Conservation Association	\$23,784	Juvenile Diabetes Research Foundation	\$2,256
Columbia School District	\$4,440	Knights of Columbus of MS	\$4,272
Columbus School District	\$144	Lafayette Endowment Fund for Education	\$7,896
Commission for Volunteer Services Fund	\$1,050	Lanier High School National Alumni Association	\$13,656
Delta Waterfowl	\$16,968	Laurel School District	\$1, <del>44</del> 0
Dept of Education - Support Teachers Fund	\$48,672	Law Enforcement and Fire Fighters Death Benefit Trust	\$2,981,915
Diabetic Family Member/Diabetes Foundation of MS, Inc.	\$29,088	Le Bonheur Foundation	\$34,176
Diocese of Biloxi - Pro-Life	\$24	Madison Central Booster Club	\$4,392
Ducks Unlimited	\$56,184	Maurice F. Lucas, Sr. Grand Chapter of the Eastern Star	\$5,832
Dynamic Dyslexia Design (3-D School)	\$10,680	Meridian Public Schools	\$1,440
East Central Attendance Center	\$9,576	Methodist Healthcare Foundation	\$22,462
Education Advancement Fund	\$35,400	Military: State Veteran Affairs Board (Memorial	
Electric Power Associations of Mississippi Foundation	\$83,352	Cemetery and Nursing Home)	\$1,656
Enterprise School District	\$3,888	Military: State Veterans Affair Board	\$60,600

## Privilege Tax Disbursements FY2023

#### Organizations Receiving Payments from Specialty License Plates (continued from previous page)

	3 , 1 ,		1 1 3 /	
	Organization	Amount	Organization	Amount
,	Military: Veteran's Nursing Homes	\$465,537	Professional Hair Designers	\$19,152
ı	MS Academy of Family Physicians Foundation	\$7,968	Race Plate Marketing, LLC	\$112,534
	MS Afterschool Alliance	\$312	Rankin County School District	\$2,592
ı	MS Alpha Network Education &		Ridgeland School District	\$1,512
	Leadership Foundation Inc.	\$8,616	Rotary District	\$3,000
ı	MS Association of Educators	\$1,807	Seafood Fund	\$20,940
1	MS Band of Choctaw Indians	\$19,584	Sigma Gamma Rho, Inc	\$10,241
1	MS Blood Service	\$3,360	Soil & Water Conservation Fund	\$11,100
1	MS Cattlemen's Fund	\$45,180	Sons of Confederate Veterans	\$16,296
1	MS Children's Museum	\$9,988	South Panola School District	\$4,920
1	MS Dental Hygienist Association	\$12,288	St. Jude Children's Hospital	\$101,376
1	MS Dept. of Wildlife, Fisheries, and Parks (State Parks)	\$14,856	St. Martin High School	\$9,216
ı	MS Emergency Services Assn	\$38,520	St. Patrick High School	\$4,776
	MS Fair Commission	\$1,008	Starkville Oktibbeha Football Booster Club	\$4,248
1	MS Farm Bureau Foundation and Relief Fund, Inc	\$93,120	State Flag	\$33,120
1	MS Firefighters Association Fund	\$90,761	Stone County School District	\$4,368
1	MS Fish & Wildlife Foundation	\$168	Sunflower Consolidated School	
	MS Golf Association	\$11,304	Preservation Commission, Inc	\$28,824
	MS Highway Retired Troopers Association	\$7,224	Sunflower County Ministerial Alliance Counseling Services	\$1,032
ı	MS Law Enforcement Officers Association	\$38,280	Susan G Komen Breast Cancer Foundation	
ı	MS Loggers Association Inc.	\$16,296	National Chapter	\$140,448
1	MS Moto Step	\$8,736	Together Enhancing Autism Awareness in MS	\$58,272
ı	MS Organ Recovery Agency	\$17,496	Tupelo Elvis Presley Fan Club	\$39,768
1	MS Public Broadcasting	\$19,248	Tupelo Public Schools	\$7,896
1	MS Realtor's Disaster Relief	\$39,432	Alcorn State University	\$75,530
	MS State Equine Association	\$19,416	Belhaven University	\$6,395
ı	MS State Natl Turkey Federation	\$40,728	Delta State University	\$24,440
	MS State University Foundation	\$80,696	Holmes Community College	\$2,568
	MS Tennis Association	\$9,912	Jackson State University	\$147,193
	MS Toughest Kids Foundation	\$7,272	Millsaps College	\$10,553
	MS Wildlife Federation	\$18,336	Mississippi College	\$12,191
	MS Wildlife Fisheries and Parks Foundation	\$528	Mississippi State University	\$837,558
	MS Wing of the Civil Air Patrol	\$1,104	Mississippi University for Women	\$13,358
	MS Youth Soccer Association	\$3,888	Mississippi Valley State University	\$38,708
ı	MW Stringer Grand Lodge,	*	Rust College	\$4,851
	Free and Accepted Masons Prince Hall Affiliated	\$27,648	Tougaloo College	\$21,672
	National Rifle Association	\$11,184	University of Mississippi	\$629,525
	Navy-Marine Corps Relief Society	\$30,888	University of Southern Mississippi	\$197,828
	Nurses Foundation	\$573,716	William Carey University	\$15,246
	Oak Grove High School Parent Teacher Association	\$5,088	University of MS Medical Center	\$168
	Ocean Springs Athletic Fund	\$28,488	University of Mississippi (Amile Ewing	¢7.907
	Ole Miss (Welcome Home)	\$36,960	School of Pharmacy Memorial Endowment Fund)	\$7,896
	Olive Branch High School	\$1,176 \$17,424	University of MS Medical Center for	¢0 200
	Omega Psi Phi Fraternity	\$17,424 \$41,880	fund 70x2020 Colorectal Cancer Screening Vancleave Home Run Club	\$8,208
	Oxford Alumnae Chapter of Delta Sigma Theta Oxford School District	\$41,880 \$18,456	West Jones High School Band Program	\$8,592 \$1,980
	Pearl School District	\$6,264	West Jones High School Basketball Team	\$1,980
	Petal School District	\$15,816	West Lauderdale Touch Down Club	\$4,032
	Phi Beta Sigma Fraternity	\$9,648	Wildlife Enforcement Officers' Association	\$ <del>4</del> ,032 \$6,402
	Police Athletic League of Gulfport Inc.	\$696	Wildlife Heritage Fund	\$569,580
	Poplarville School District	\$840	Zeta Phi Beta Sorority	\$21,432
	Professional Firefighters Association of Mississippi	\$64,032	in both soloney	721,732
		70 1,032		

# Registrations (License Plates and/or Decals) Issued by Mississippi Counties Fiscal Year 2023

Motorcycles	46,095
Regular Passenger	1,420,262
Pickups	504,701
Trailers	251,785
Specialty Plates	774,144

Total County Issued Tags 2,996,987

#### Specialty, Military, University or Personalized Plates Issued Total: 774,144

2021 National Championship - MSU	2,108	George County School District	188	MS Wildlife Foundation	305
4-H Club Foundation	149	Germantown High School	203	M W Stringer Lodge	1,161
Active Forces Reserves	583	Gold Star	107	NASCAR:	
Afghanistan Veteran	805	Governor	0	Generic	2,223
Air Medal	394	Grand Lodge	1,226	Drivers	10,561
AKA	1,914	Gulf Coast Regional Tourism Partnership	551	Robert Burroughs	9
Alpha Phi Alpha	383	Gulfport Police	27	National Guard	5,337
Amateur Radio	716	Gulfport School District	409	National Rifle	460
Ambulance	525	Hattiesburg School District	183	National Wild Turkey Federation	1,703
American Legion	15	Hearing Impaired	73	Navy & Marine Corp	70
Antique	32,425	Hearse	577	New Orleans Saints	5,024
Autism Awareness	2,465	Heroines of Jericho	245	Oak Grove High School	214
B-10 Property Carriers 10,000 LBS	95,772	Historic Natchez	290	Ocean Springs Atheletic Association	1,229
Band of Choctaws	838	Historical	75	Olive Branch School	53
Bicycle Advocacy	641	Honoring Fallen Officers	930	Omega Psi Phi	733
Biloxi Indians	658	Honoring Veterans	1,168	Oxford School District	767
Black Out Vanity	95,880	I Care for Animals	2,609	Pearl Harbor	1
Blair E. Batson Children's Hospital	4,547	Institute for Marine Mammal Studies	3,101	Pearl River Valley	1,316
Board of Contractors	407	Iraq Veteran	1,737	Pearl School District	264
Booneville School District	116	Jackson Zoo	211	Petal School District	664
Boy Scouts of America	423	Juvenile Diabetes	100	Phi Beta Sigma	410
Breast Cancer Awareness	5,891	Kappa Alpha Psi	545	Poplarville Public School District	45
Bronze Star	923	Kemp's Ridley Sea Turtle	2,380	Profession of Pharmacy	331
Catch A Dream	389	Killed in Action Surving Spouse	9	Professional Fire Fighters	2,731
Cattleman's Foundation	2,281	Knights of Columbus MS	184	Professional Hair Designers, Inc.	803
Children's Advocacy	360	Lafayette County Schools	326	Purple Heart	684
Choose Life	5,309	Lanier High School	597	Rankin County School District	111
Church Bus	4,532	Laurel School District	63	Realtor's Association	1,657
Civil Air Patrol	46	Law Enforcement:		Retired Armed Forces:	
Coastal Conservation	997	Police	859	Air Force	6,054
Colon Cancer Prevention	339	Sheriff	603	Army	7,064
Columbia School District	188	State	326	Coast Guard	338
Columbus Municipal School District	5	LeBonheur Hospital	1,427	Marine	842
Combat Veteran	1,366	Legislative:		Merchant Marine	1
Defense Freedom Medal	2	House of Representatives-MS	43	Navy	4,193
Delta Sigma Theta	1,775	House of Representatives-US	3	National Guard	2,472
Delta Waterfowl	702	Senate-US	2	Retired Armed Forces Reserve	398
Dental Hygenist	515	Senate-MS	17	Retired Law Enforcement	789
Diocese of Biloxi	250	Lt. Govenor/Governor & Ex Gov/Lt. Gov	0	Retired Troopers	307
Diabetics Foundation	1,054	Madison Jaguars	176	Ridgeland High School	56
Disabled	113,812	Marine Corps	1,290	Rotary District	129
Disabled Veteran	22,911	Maurice F Lucas	286	School Bus	1,182
Disabled Veteran less 100%	1,362	Meridian Public School	67	Sigma Gamma Rho Sorority	400
Distinguished Flying Cross	86	Mixed Martial Arts	126	Silver Star	10
Dixie National	46	MS Afterschool Alliance	14	Soil Conservation	464
Down Syndrome Awareness	376	MS Association of Emergency Services	1,628	Sons of Confederate Veteran	672
Ducks Unlimited	2,373	MS Blood Services	147	South Panola School District	199
Dyslexia Awareness	451	MS Blues Foundation	1,151	St. Jude Children's Research Hospital	4,253
East Central Attendance Center	393	MS Children's Museum	236	St. Martins Yellow Jackets	388
Electric Power Association	3,559	MS Family Physicians	314	St Patrick High School	203
Enterprise School District	165	MS Fish and Wildlife Foundation	8	Starkville Oktibbeha Football	182
Ex-Prisoner of War	2	MS Golf Association	469	State Flag	1,389
F-10 Farm Property Carrier	9,307	MS Law Enforcement Officers Association	810	State Parks	649
Fannie Lou Hamer Fund	1,472	MS Loggers Association	685	Stone County School District	180
Farm Families	3,972	MS MOTO Steps	382	Street Rod	20
Female Veteran	118	MS Nurses Foundation	13,259	Sunflower County Ministerial	47
Fire Fighter	2,216	MS Organ Donor	734	Sunflower Schools	1,197
Fleet	9,338	MS Public Broadcasting	837	Support Teachers	2,081
Fleet Rental Trailer	2,053	MS State Equine Association	839	Taxi	296
Forestry Association	920	MS Tennis Association	414	Tupelo Elvis Fan Club	1,664
Friends of Jackson County Animal Shelter	257	MS Toughest Kids	72	Tupelo School District	325
Gentry High School	31			UMMC - Mind Center	46

# Registrations (License Plates and/or Decals) Issued by Mississippi Counties Fiscal Year 2023

## Specialty, Military, University or Personalized Plates Issued (continued)

Universities and Colleges: In State		Vancleave School District	355	Wildlife Enforcement	293
Alcorn State University	2,384	Vanity	88,993	Wildlife Federation	779
Belhaven College	212	Veteran	11,406	Youth Soccer Association	161
Delta State University	754	Veteran of Foreign Wars	23	Zeta Phi Beta	909
Holmes Community College	82	Vietnam Veteran	1,153		
Jackson State University	4,631	Volunteer Services	42		
Millsaps College	331	West Jones High School	168		
Mississippi College	390	West Lauderdale Knights	163		
Mississippi State University	25,783	Wildlife:			
Mississippi University for Women	413	Bass	2,792		
Mississippi Valley State University	1,203	Butterfly	5,041		
Rust College	153	Deer	6,563		
Tougaloo College	702	Eagle	81		
University of Mississippi	19,532	Hummingbird	3,685		
University of Southern Mississippi	6,121	Lab	5,878		
Welcome Home Ole Miss	1,592	Mallard	1,811		
William Carey College	475	Rabbit	708		
Universities and Colleges: Out of State		Speckled Trout	1,053		
Auburn University	767	Turkey	2,203		
Louisiana State University	2,843				
University of Alabama	3,878				
University of Memphis	1,036				

Specialty, Military, University or Personalized Plates Issued Total: 774,144

## Motor Vehicle Registrations by County Fiscal Year 2023

County	Number	County	Number	County	Number	County	Number
Adams	29,995	Grenada	23,987	Leflore	25,084	Scott	30,689
Alcorn	36,381	Hancock	55,533	Lincoln	39,166	Sharkey	4,244
Amite	17,616	Harrison	211,265	Lowndes	60,987	Simpson	28,604
Attala	21,052	Hinds	205,533	Madison	130,632	Smith	18,189
Benton	9,986	Holmes	16,575	Marion	31,566	Stone	21,232
Bolivar	29,492	Humphreys	7,076	Marshall	43,489	Sunflower	20,133
Calhoun	15,918	Issaquena	1,930	Monroe	37,438	Tallahatchie	11,371
Carroll	12,563	Itawamba	24,276	Montgomery	11,313	Tate	32,009
Chickasaw	17,817	Jackson	158,895	Neshoba	29,902	Tippah	23,001
Choctaw	9,620	Jasper	18,349	Newton	22,158	Tishomingo	22,602
Claiborne	8,794	Jefferson	8,242	Noxubee	9,991	Tunica	8,986
Clarke	18,708	Jefferson Davis	13,393	Oktibbeha	38,750	Union	31,478
Clay	20,226	Jones	71,690	Panola	36,028	Walthall	16,314
Coahoma	18,525	Kemper	9,595	Pearl River	67,493	Warren	45,772
Copiah	30,862	Lafayette	50,352	Perry	14,777	Washington	38,391
Covington	23,384	Lamar	65,485	Pike	41,294	Wayne	22,874
Desoto	204,423	Lauderdale	66,797	Pontotoc	34,999	Webster	11,601
Forrest	67,282	Lawrence	14,522	Prentiss	24,545	Wilkinson	8,301
Franklin	9,955	Leake	21,847	Quitman	6,102	Winston	19,335
George	28,550	Lee	90,005	Rankin	183,337	Yalobusha	13,793
Greene	13,045					Yazoo	22,894

Total: 3,120,405

## Vehicle Fees and Tax Receipts Collected by Department of Revenue

#### Interstate Vehicle Fee and Tax Receipts for Apportioned Trucks, Trailers and Buses

The number of plate counts is the total of registered power units and additional permanent trailers registered in FY 2023. Decals are no longer issued.

	Classification	Number of Plates	Plate Fees	Privilege Tax	Total Collections
Carriers based in M	S				
	Privilege Tax			\$13,164,508	\$13,164,508
	Additional Privilege			\$7,171,909	\$7,171,909
	Penalties			\$40,668	\$40,668
	Trauma Care Fund		\$128,364		\$128,364
	Fees: Decal / Plate / Permanent Trailer	40,043	\$676,111		\$676,111
	Mailing Fees		\$119,143		\$119,143
	Total Carriers in MS	40,043	\$923,618	\$20,377,085	\$21,300,703
Carriers based outs	side MS				
	Privilege Tax			\$45,132,754	\$45,132,754
	Additional Privilege			\$19,342,601	\$19,342,601
	Total Carriers outside MS			\$64,475,356	\$64,475,356
Total Interstate		40,043	\$923,618	\$84,852,441	\$85,776,059

#### **Intrastate Vehicle Fee and Tax Receipts**

	Classification	Number of Decals and Plates	Decal and Plate Fees	Privilege Tax	Total Collections
State Issued Tags					
	Privilege Tax	77,493	\$589,677	\$17,178,053	\$17,767,730
	Additional Privilege			\$11,967,822	\$11,967,822
	Trauma Care Fund		\$322,688		\$322,688
	Mailing Fees		\$410,435		\$410,435
	Miscellaneous Expense		<u>\$0</u>		\$0
	Sub Total	77,493	\$1,322,800	\$29,145,875	\$30,468,675
	Government Tags	3,604	\$35,288		\$35,288
	Sheriff Office Tags	156	\$1,973		\$1,973
	Dealer Tags	6,241	\$53,072	\$263,196	\$316,268
	Dealer Permits	2,608		\$247,683	\$247,683
	Temporary Tags	40,790		\$198,475	\$198,475
	In Transit Tags	3,325		\$6,204	\$6,204
	Sub Total	56,724	\$90,332	\$715,558	\$805,890
	Total State Issued Plates	134,217	\$1,413,132	\$29,861,433	\$31,274,565
County Issued Tags	5				
	Regular Tags	2,222,843	\$39,644,289		\$39,644,289
	Special Fee Tags	774,144	\$18,567,625		\$18,567,625
	Total County Issued Plates	2,996,987	\$58,211,914		\$58,211,914
Total Intrastate		3,131,204	\$59,625,046	\$29,861,433	<b>\$89,486,479</b> al Report Fiscal Year 2023

# Additional Privilege Tax Collected on Vehicles in Excess of 10,000 Pounds Fiscal Year 2023

County	Amount	County	Amount	County	Amount	County	Amount
Adams	\$739,822	Grenada	\$242,094	Leflore	\$384,156	Scott	\$352,260
Alcorn	\$544,152	Hancock	\$238,395	Lincoln	\$484,052	Sharkey	\$74,400
Amite	\$222,996	Harrison	\$1,973,906	Lowndes	\$555,125	Simpson	\$243,076
Attala	\$282,121	Hinds	\$2,356,137	Madison	\$724,118	Smith	\$241,106
Benton	\$91,208	Holmes	\$157,599	Marion	\$1,896,516	Stone	\$428,926
Bolivar	\$375,051	Humphreys	\$76,428	Marshall	\$679,890	Sunflower	\$230,892
Calhoun	\$291,543	Issaquena	\$41,510	Monroe	\$345,424	Tallahatchie	\$179,590
Carroll	\$121,819	Itawamba	\$211,601	Montgomery	\$147,248	Tate	\$419,955
Chickasaw	\$220,287	Jackson	\$1,508,974	Neshoba	\$314,262	Tippah	\$498,831
Choctaw	\$69,159	Jasper	\$273,002	Newton	\$242,818	Tishomingo	\$268,755
Claiborne	\$62,259	Jefferson	\$41,693	Noxubee	\$157,037	Tunica	\$80,307
Clarke	\$179,088	Jefferson Davis	\$149,342	Oktibbeha	\$170,095	Union	\$479,749
Clay	\$276,390	Jones	\$1,419,010	Panola	\$629,752	Walthall	\$291,480
Coahoma	\$232,050	Kemper	\$65,959	Pearl River	\$463,669	Warren	\$403,135
Copiah	\$198,548	Lafayette	\$312,484	Perry	\$254,651	Washington	\$439,415
Covington	\$322,023	Lamar	\$761,312	Pike	\$471,307	Wayne	\$281,813
Desoto	\$1,802,127	Lauderdale	\$638,380	Pontotoc	\$485,280	Webster	\$93,915
Forrest	\$1,086,528	Lawrence	\$96,690	Prentiss	\$283,722	Wilkinson	\$104,998
Franklin	\$119,042	Leake	\$294,064	Quitman	\$83,017	Winston	\$174,283
George	\$468,094	Lee	\$1,017,385	Rankin	\$5,163,930	Yalobusha	\$148,047
Greene	\$181,547					Yazoo	\$176,803

Total: \$39,309,623

#### **Titles**

Fiscal Year 2023

Title Fees Transfers \$9,790,559

Number of Motor Vehicle Titles Issued 833,059



<sup>&</sup>quot;...The Department of Revenue shall have charge of all the affairs of administering the laws of the state relative to vehicle registration and titling and manufactured housing titling..." MCA §63-21-3



Mississippi Sunsets: Pearl River

## **Homestead Exemption Applications**

Number of applications filed for regular Homestead Exemption and the number of applications filed for those over 65 and/or disabled. Elderly and Disabled are NOT included in the Totals for Regular Applicants.

By County					By Separate School District			
	Regular	Elderly &		Regular	Elderly &	Separate School	Regular	Elderly &
County	Applicants	Disabled	County	Applicants	Disabled	District	Applicants	Disabled
Adama	2.042	2 746	Lincoln	4 460	2 020	Abordoon	94.4	1 206
Adams	2,942	3,746	Lincoln	4,468	3,929	Aberdeen	864	1,206
Alcorn	4,135	4,374	Lowndes	6,486	6,149	Amory	1,194	1,229
Amite	1,528	1,562	Madison	18,815	9,208	Baldwyn	598	650
Attala	2,288	2,415	Marion	2,728	3,095	Bay St Louis	1,830	1,740
Benton	994	1,293	Marshall	4,456	4,230	Biloxi	2,903	3,047
Bolivar	2,960	3,278	Monroe	4,628	4,651	Booneville	606	567
Calhoun	1,725	1,949	Montgomery	1,212	1,503	Brookhaven	2,136	2,063
Carroll	1,376	1,552	Neshoba	3,174	2,835	Canton	1,860	1,771
Chickasaw	1,887	2,151	Newton	2,669	2,530	Chickasaw	1,488	1,565
Choctaw	1,011	1,098	Noxubee	922	1,270	Clarksdale	916	1,228
Claiborne	780	913	Oktibbeha	4,915	3,352	Clinton	4,984	2,632
Clarke	2,034	2,122	Panola	3,824	3,952	Columbia	1,013	1,108
Clay	2,040	2,310	Pearl River	6,769	7,057	Columbus	2,370	2,981
Coahoma	1,738	2,137	Perry	1,372	1,429	Corinth	1,312	1,515
Copiah	3,055	3,333	Pike	3,993	4,515	Forest	691	697
Covington	2,367	2,004	Pontotoc	4,296	3,307	Greenville	1,876	2,801
Desoto	27,509	15,205	Prentiss	3,239	3,196	Grenada	2,364	2,742
Forrest	7,675	6,554	Quitman	602	894	Gulfport	3,064	3,409
Franklin	947	1,015	Rankin	25,721	14,750	Hattiesburg	2,319	2,294
George	3,257	2,749	Scott	2,897	2,531	Hazlehurst	988	1,243
Greene	1,527	1,357	Sharkey	324	470	Holly Spring	1,141	1,248
Grenada	2,364	2,742	Simpson	3,105	2,899	Holmes Consolidated	1,306	2,005
Hancock	5,939	5,572	Smith	2,084	1,986	Jackson	15,481	9,584
Harrison	22,343	18,963	Stone	2,209	2,097	Kosciusko	1,329	1,355
Hinds	28,769	16,177	Sunflower	2,024	2,239	Laurel	1,304	1,598
Holmes	1,306	2,005	Tallahatchie	1,030	1,461	Leflore Consolidated	2,398	2,562
Humphreys	692	987	Tate	3,710	3,386	Long beach	2,170	2,096
Issaquena	103	130	Tippah	2,879	2,811	Louisville	2,190	2,439
Itawamba	3,372	2,988	Tishomingo	2,615	2,847	McComb	1,365	1,799
Jackson	18,654	15,688	Tunica	585	510	Meridian	3,146	3,293
Jasper	1,984	2,245	Union	3,738	3,084	Moss Point	1,691	3,052
Jefferson	670	932	Walthall	1,680	2,100	New Albany	1,241	1,142
Jefferson Davis	1,217	1,699	Warren	5,403	4,833	Ocean Spring	5,241	3,355
Jones	7,227	7,354	Washington	3,821	4,972	Okolona	449	685
Kemper	884	1,286	Wayne	2,417	2,232	Oktibehha Consolidated	4,915	3,352
Lafayette	6,771	4,243	Webster	1,411	1,265	Oxford	3,787	2,299
Lamar	9,212	5,108	Wilkinson	735	986	Pascagoula	4,166	3,763
Lauderdale	8,420	7,511	Winston	2,191	2,438	Pass Christi	1,553	1,549
Lawrence	1,557	1,723	Yalobusha	1,477	1,974	Pearl	2,588	1,974
Leake	2,396	2,309	Yazoo	2,322	2,466	Petal	3,284	2,075
Lee	11,777	8,723				Philadelphia	689	723
Leflore	2,398	2,562	Totals	364,776	305,503	Picayune	2,334	2,739
	,	•		·	•	Pontotoc City	1,675	1,314
						Richton	408	456
						Senatobia	1,150	901
	Ca	lendar V	'ear 2022			Sunflower Consolidated	2,024	2,240
	Car	.caai i	56. 2022			Tupelo	5,381	4,029
* Droy: CCD - C-	المناب والمعالم معالم	o Cunflores Co	natur Cabacil District	July 4 2042		West Point Consolidated	2,041	2,310
			inty School District	•	dar 1.1. 4 2011	Winona Montgomory	1,211	1,504
			County Consolidate			Yazoo City	904	997
* Starkville SSD	<ul> <li>consolidated</li> </ul>	i into Uktibbeha	Consolidated Scho	ol District July	/ 1, 2015		, , ,	

Starkville SSD - consolidated into Oktibbeha Consolidated School District July 1, 2015

104,926

<sup>\*</sup> Clay County School - consolidated into West Point Consolidated School District on July 1, 2015

<sup>\*</sup> Durant school district - consolidated into Holmes County School District on July 1, 2018, Holmes County Consolidated School District.

<sup>\*</sup> Winona school district - consolidated into Montgomery County School District on July 1, 2018, Winona-Montgomery County School District.

<sup>\*</sup> Greenwood School District - consolidated into Lefore County School District on July 1, 2019, Lefore County Consoldated School District.

<sup>\*</sup> Houston Municipal Separate School District - consolidated into Chickasaw County School District on July 1, 2021. Mississippi Department of Revenue Annual Report Fiscal Year 2023

## **Homestead Exemption Reimbursements**

#### **By County**

#### **By Separate School District**

			-, count,			by separate sen	OOI DISCITED
	County N	lunicipality		County	Municipality		Combined
	Regular	Elderly &		Regular	Elderly &	Separate School	Regular,
County	Applicants	Disabled	County	Applicants	Disabled	District	Elderly & Disabled
Adams	\$668,800	\$327,748	Lincoln	\$630,350	\$228,789	Aberdeen	\$103,100
Alcorn	\$710,150	\$333,545	Lowndes	\$996,300		Amory	\$120,750
Amite	\$309,000	\$37,789	Madison	\$2,622,250		Baldwyn	\$62,250
Attala	\$336,550	\$136,705	Marion	\$477,000		Bay St Louis	\$178,600
Benton	\$228,700	\$30,039	Marshall	\$750,550		Biloxi	\$310,624
Bolivar	\$623,800	\$425,995	Monroe	\$699,100		Booneville	\$63,197
Calhoun	\$367,400	\$103,968	Montgomery	\$135,750		Brookhaven	\$234,276
Carroll	\$292,800	\$28,812	Neshoba	\$530,700		Canton	\$181,500
Chickasaw	\$201,900	\$129,565	Newton	\$519,900		Chickasaw	\$152,600
Choctaw	\$217,607	\$39,732	Noxubee	\$219,200		Clarksdale	\$140,089
Claiborne	\$169,300	\$23,846	Oktibbeha	\$413,350		Clinton	\$380,800
Clarke	\$415,600	\$107,574	Panola	\$777,600		Columbia	\$105,500
Clay	\$217,500	\$229,684	Pearl River	\$1,135,950		Columbus	\$329,725
Coahoma	\$322,765	\$315,674	Perry	\$237,300		Corinth	\$140,850
Copiah	\$528,500	\$192,426	Pike	\$695,100		Forest	\$77,860
Covington	\$437,100	\$38,457	Pontotoc	\$611,600		Greenville	\$295,534
Desoto	\$4,271,400	\$462,953	Prentiss	\$552,400		Grenada	\$255,300
Forrest	\$940,000	\$715,629	Quitman	\$149,600		Gulfport	\$385,296
Franklin	\$196,200	\$27,447	Rankin	\$3,820,500		Hattiesburg	\$269,620
George	\$600,600	\$31,392	Scott	\$3,820,300		Hazlehurst	\$111,100
Greene	\$288,400	\$26,854	Sharkey	\$79,400		Holly Springs	\$119,150
Grenada	\$255,300	\$275,141	Simpson	\$600,400		Holmes	\$165,550
Hancock	\$966,650	\$542,071	Smith	\$407,000		Jackson	\$2,004,619
Harrison	\$3,148,150	\$2,485,769	Stone	\$430,600		Kosciusko	\$133,750
Hinds	\$2,860,600	\$2,983,333	Sunflower	\$426,300		Laurel	\$190,938
Holmes	\$165,550	\$125,304	Tallahatchie	\$249,100		Leflore	\$248,000
Humphreys	\$167,900	\$72,254	Tate	\$607,050		Long Beach	\$223,090
Issaquena	\$23,300	\$3,437	Tippah	\$569,000		Louisville	\$231,450
Itawamba	\$636,000	\$66,286	Tishomingo	\$546,200		McComb	\$195,433
Jackson	\$2,371,050	\$1,324,978	Tunica	\$109,500		Meridian	\$422,521
Jasper	\$422,900	\$39,654	Union	\$563,600		Moss Point	\$318,066
Jefferson	\$160,200	\$30,751	Walthall	\$378,000		New Albany	\$118,600
Jefferson Davis	\$291,600	\$30,731	Warren	\$1,094,126		Ocean Springs	\$429,800
Jones	\$1,313,000	\$363,131	Washington	\$645,950		Okolona	\$56,550
Kemper	\$217,000	\$25,940	Wayne	\$464,900	. ,	Oktibbeha	\$413,350
Lafayette	\$798,550	\$252,739	Webster	\$267,600		Oxford	\$304,050
Lamar	\$1,419,700	\$141,637	Wilkinson	\$172,100		Pascagoula	\$478,436
Lauderdale	\$1,274,550	\$617,425	Winston	\$172,100		Pass Christian	\$154,650
Lawrence	\$328,000	\$40,132	Yalobusha	\$345,100		Pearl	\$254,869
Leake	\$470,500	\$65,712	Yazoo	\$383,850		Petal	\$267,850
Lee	\$1,552,200	\$858,755	18200	\$303,030	\$107,323	Philadelphia	\$70,550
Leflore	\$250,678	\$272,647	Totals	\$56 456 976	\$21,100,025	Picayune	\$253,000
Lettore	\$250,076	JZ7 Z,047	Totals	\$30,430,770	\$21,100,023	Pontotoc City	\$148,700
						Richton	\$43,000
						Senatobia	\$102,550
	_		V 2000			Sunflower	\$102,330
	C	aienaar	<i>Year 2022</i>	<u>'</u>		Tupelo	\$469,750
						West Point	\$217,550
						Winona-Montgomery	\$135,750
						Yazoo City	\$94,950
						1 azoo city	777,730

\$12,165,091

**Totals** 

<sup>\*</sup> Note: See "Homestead Exemption Applications" report in this section for consolidation notices.

## **Exempt Assessed Values Homestead Exemption**

#### **By County**

#### **By Separate School District**

	2, 33	,		by Separate Ser	iooi District
	Exempt Assessed		Exempt Assessed		Exempt Assessed
County	Value	County	Value	Separate School District	Value
Adams	\$41,426,658	Lincoln	\$55,661,947	Aberdeen	\$11,089,959
Alcorn	\$50,593,072	Lowndes	\$82,059,495	Amory	\$14,311,282
Amite	\$18,760,123	Madison	\$213,675,604	Baldwyn	\$7,863,557
Attala	\$27,215,701	Marion	\$35,371,986	Bay St Louis	\$26,376,763
Benton	\$11,793,475	Marshall	\$61,859,108	Biloxi	\$46,577,795
Bolivar	\$39,286,095	Monroe	\$53,323,608	Booneville	\$6,984,460
Calhoun	\$20,822,540	Montgomery	\$14,833,195	Brookhaven	\$28,454,270
Carroll	\$16,808,916	Neshoba	\$37,838,412	Canton	\$23,877,459
Chickasaw	\$21,371,247	Newton	\$31,084,364	Chickasaw	\$16,242,444
Choctaw	\$12,628,909	Noxubee	\$10,656,394	Clarksdale	\$10,701,840
Claiborne	\$8,490,454	Oktibbeha	\$59,573,356	Clinton	\$53,986,544
Clarke	\$24,571,723	Panola	\$43,867,576	Columbia	\$13,432,614
Clay	\$28,076,633	Pearl River	\$89,676,723	Columbus	\$32,783,488
Coahoma	\$20,462,490	Perry	\$17,181,597	Corinth	\$17,818,761
Copiah	\$36,903,596	Pike	\$48,727,985	Forest	\$8,312,760
Covington	\$26,260,604	Pontotoc	\$44,928,422	Greenville	\$24,149,018
Desoto	\$319,592,315	Prentiss	\$37,764,419	Grenada	\$32,185,688
Forrest	\$94,726,455	Quitman	\$6,221,545	Gulfport	\$46,296,036
Franklin	\$11,259,890	Rankin	\$305,452,831	Hattiesburg	\$29,602,186
George	\$38,585,359	Scott	\$31,820,427	Hazlehurst	\$12,249,003
Greene	\$16,921,785	Sharkey	\$4,348,252	Holly Springs	\$16,671,088
Grenada	\$32,185,688	Simpson	\$35,458,239	Holmes	\$13,698,332
Hancock	\$83,476,601	Smith	\$25,710,798	Jackson	\$149,453,890
Harrison	\$314,426,306	Stone	\$27,075,944	Kosciusko	\$16,423,442
Hinds	\$284,057,354	Sunflower	\$23,731,473	Laurel	\$17,366,517
Holmes	\$13,698,332	Tallahatchie	\$12,130,538	Leflore	\$28,966,341
Humphreys	\$9,082,332	Tate	\$47,009,046	Long Beach	\$32,666,445
Issaquena	\$1,301,665	Tippah	\$30,621,263	Louisville	\$28,173,770
Itawamba	\$39,820,330	Tishomingo	\$32,525,362	McComb	\$18,232,438
Jackson	\$234,606,268	Tunica	\$5,944,332	Meridian	\$38,730,902
Jasper	\$25,849,058	Union	\$40,430,386	Moss Point	\$26,719,288
Jefferson	\$8,164,338	Walthall	\$23,240,769	New Albany	\$14,824,516
Jefferson Davis	\$16,622,158	Warren	\$74,038,097	Ocean Springs	\$64,584,926
Jones	\$91,703,872	Washington	\$47,621,674	Okolona	\$5,741,362
Kemper	\$12,759,760	Wayne	\$29,375,590	Oktibbeha	\$59,573,356
Lafayette	\$79,269,716	Webster	\$17,082,613	Oxford	\$46,300,401
Lamar	\$102,908,431	Wilkinson	\$9,235,791	Pascagoula	\$51,588,895
Lauderdale	\$105,087,746	Winston	\$28,173,770	Pass Christian	\$24,005,735
Lawrence	\$20,160,314	Yalobusha	\$18,649,092	Pearl	\$31,644,769
Leake	\$27,916,221	Yazoo	\$27,647,360	Petal	\$37,099,415
Lee	\$147,748,382		*	Philadelphia	\$9,118,723
Leflore	\$28,966,341	Totals	\$4,407,998,636	Picayune	\$32,446,252
				Pontotoc	\$18,232,567
				Richton	\$5,376,576
				Senatobia	\$14,856,648
				Sunflower	\$23,731,473
	Calenda	r Year 202	2	Tupelo	\$71,226,057
	23.12.13101		: <del></del>	West Point	\$28,076,633
				Winona-Montgomery	\$14,833,195
				Yazoo City	\$10,217,979
				Totals	\$1,413,877,858

<sup>\*</sup> Note: See "Homestead Exemption Applications" report in this section for consolidation notices. Mississippi Department of Revenue Annual Report Fiscal Year 2023

# Homestead Exemption Actual Tax Loss Combined County and Municipal School Districts Calendar Year 2022

County	Regular	Elderly & Disabled	County	Regular	Elderly & Disabled
Adams	\$692,881	\$2,742,713	Lincoln	\$1,137,324	\$2,932,775
Alcorn	\$993,677	\$3,045,751	Lowndes	\$1,692,719	\$4,142,707
Amite	\$361,752	\$824,775	Madison	\$5,447,623	\$7,071,987
Attala	\$540,234	\$1,458,556	Marion	\$647,830	\$2,113,678
Benton	\$202,044	\$829,813	Marshall	\$1,182,789	\$4,225,342
Bolivar	\$751,458	\$2,398,516	Monroe	\$1,084,408	\$2,952,821
Calhoun	\$394,086	\$1,347,021	Montgomery	\$272,964	\$1,048,373
Carroll	\$321,054	\$928,216	Neshoba	\$784,482	\$2,049,315
Chickasaw	\$406,281	\$1,478,714	Newton	\$618,953	\$1,874,019
Choctaw	\$243,828	\$531,577	Noxubee	\$191,093	\$847,487
Claiborne	\$148,630	\$522,309	Oktibbeha	\$1,374,492	\$3,148,496
Clarke	\$476,996	\$1,384,923	Panola	\$898,824	\$2,824,469
Clay	\$532,596	\$1,653,495	Pearl River	\$1,761,942	\$5,424,479
Coahoma	\$384,018	\$1,249,101	Perry	\$330,850	\$955,208
Copiah	\$713,039	\$2,220,343	Pike	\$931,029	\$3,258,787
Covington	\$558,481	\$1,124,108	Pontotoc	\$1,017,724	\$2,535,771
Desoto	\$8,087,028	\$11,517,050	Prentiss	\$760,689	\$2,344,955
Forrest	\$2,029,464	\$5,539,622	Quitman	\$106,476	\$596,765
Franklin	\$218,183	\$678,255	Rankin	\$7,282,665	\$11,746,457
George	\$832,485	\$2,185,138	Scott	\$660,427	\$1,869,577
Greene	\$357,810	\$1,023,256	Sharkey	\$72,755	\$302,170
Grenada	\$618,180	\$1,754,326	Simpson	\$723,871	\$1,899,924
Hancock	\$1,705,734	\$3,691,612	Smith	\$508,149	\$1,313,079
Harrison	\$6,278,262	\$13,984,063	Stone	\$540,753	\$1,870,180
Hinds	\$6,484,110	\$14,854,646	Sunflower	\$476,262	\$1,449,839
Holmes	\$219,678	\$1,111,467	Tallahatchie	\$206,958	\$831,698
Humphreys	\$148,905	\$859,457	Tate	\$1,015,860	\$2,923,606
Issaquena	\$23,298	\$68,236	Tippah	\$631,004	\$1,708,577
Itawamba	\$823,028	\$2,463,056	Tishomingo	\$616,704	\$1,756,125
Jackson	\$5,125,500	\$12,734,449	Tunica	\$130,692	\$329,284
Jasper	\$478,934	\$1,502,223	Union	\$896,904	\$2,200,273
Jefferson	\$132,302	\$537,007	Walthall	\$401,628	\$1,670,851
Jefferson Davis	\$255,438	\$1,335,053	Warren	\$1,453,025	\$6,820,846
Jones	\$1,839,662	\$5,962,580	Washington	\$875,922	\$3,179,316
Kemper	\$201,874	\$525,965	Wayne	\$598,782	\$1,506,360
Lafayette	\$1,894,497	\$3,178,967	Webster	\$369,234	\$901,598
Lamar	\$2,587,224	\$4,823,894	Wilkinson	\$155,752	\$675,071
Lauderdale	\$2,163,139	\$6,036,279	Winston	\$536,586	\$1,581,548
Lawrence	\$385,464	\$1,304,997	Yalobusha	\$318,600	\$1,337,919
Leake	\$556,634	\$1,686,576	Yazoo	\$541,067	\$1,703,141
Lee	\$3,307,974	\$6,582,152			
Leflore	\$590,154	\$1,653,569	Total	\$94,321,827	\$231,258,701

## Homestead Exemption Actual Tax Loss Municipalities CY 2022: \$40,183,497

Municipality	Amount	Municipality	Amount	Municipality	Amount	Municipality	Amount
Abbeville	\$2,338	D'Lo	\$4,117	Lucedale	\$31,560	Rienzi	\$18,524
Aberdeen	\$237,343	Doddsville	\$4,017	Lula	\$4,193	Ripley	\$47,733
Ackerman	\$50,674	Drew	\$63,841	Lumberton	\$54,196	Rolling Fork	\$105,904
Alligator	\$905	Duck Hill	\$29,605	Lyon	\$28,906	Rosedale	\$85,952
Amory	\$279,494	Duncan	\$7,980	Maben (Oktibbeha Cnty)	\$11,880	Roxie	\$7,359
Anguilla	\$25,210	Durant	\$46,863	Maben (Webster Cnty)	\$6,188	Ruleville	\$116,140
Arcola	\$8,485	Ecru	\$20,218	Macon	\$91,640	Sallis	\$1,520
Artesia	\$5,068	Edwards	\$23,062	Madison	\$692,743	Saltillo	\$91,014
Ashland	\$12,267	Ellisville	\$69,326	Magee	\$46,132	Sandersville	\$15,072
Baldwyn (Lee Cnty)	\$41,438	Enterprise	\$19,185	Magnolia	\$49,190	Sardis	\$44,334
Baldwyn (Prentiss Cnty)	\$38,570	Ethel	\$5,793	Marietta	\$2,974	Scooba	\$10,918
Bassfield	\$1,607	Eupora	\$40,508	Marion	\$29,171	Sebastopol	\$3,291
Batesville	\$184,316	Falcon	\$1,159	Marks	\$57,988	Seminary	\$3,135
Bay Springs Bay St Louis	\$31,946 \$234,297	Farmington	\$92,411 \$50,315	Mathiston (Choctaw Cnty)	\$1,771 \$10,828	Senatobia Shannon	\$147,658 \$27,950
Beaumont	\$234,297	Fayette Flora	\$34,322	Mathiston (Webster Cnty) Mayersville	\$10,626 \$6,471	Shaw (Bolivar Cnty)	\$70,150
Beauregard	\$1,912	Florence	\$80,306	McComb	\$299,230	Shaw (Sunflower Cnty)	\$2,286
Belmont	\$33,113	Flowood	\$132,871	McCool	\$1,242	Shelby	\$81,874
Belzoni	\$125,977	Forest	\$31,881	McLain	\$8,850	Sherman (Lee Cnty)	\$295
Benoit	\$6,836	Friars Point	\$41,803	Meadville	\$8,456	Sherman (Pontotoc Cnty)	\$8,747
Bentonia	\$3,416	Fulton	\$82,132	Mendenhall	\$51,826	Sherman (Union Cnty)	\$4,375
Beulah	\$7,761	Gattman	\$599	Meridian	\$1,072,543	Shubuta	\$13,529
Big Creek	\$2,325	Gautier	\$531,879	Merigold	\$34,821	Shuqualak	\$15,026
Biloxi	\$973,899	Georgetown	\$6,039	Metcalfe	\$17,879	Silver City	\$4,635
Blue Mountain	\$8,394	Glendora	\$4,169	Mize	\$6,622	Silver Creek	\$2,972
Blue Springs	\$2,578	Gloster	\$21,535	Monticello	\$53,975	Slate Springs	\$1,371
Bolton	\$10,994	Gluckstadt	\$21,112	Montrose	\$932	Sledge	\$13,534
Booneville	\$230,239	Golden	\$5,587	Moorhead	\$62,944	Smithville	\$17,818
Boyle	\$10,590	Goodman	\$9,801	Morton	\$65,388	Snow Lake Shores	\$12,179
Brandon	\$799,328	Greenville	\$1,252,705	Moss Point	\$585,671	Southaven	\$1,498,282
Brookhaven	\$351,747	Greenwood	\$423,309	Mound Bayou	\$48,955	Starkville	\$366,880
Brooksville	\$46,307	Grenada	\$600,036	Mt. Olive	\$20,003	State line (Greene Cnty)	\$3,264
Bruce	\$29,904	Gulfport	\$1,609,263	Myrtle	\$7,062	State line (Wayne Cnty)	\$5,628
Bude Burnsville	\$13,442 \$12,881	Gunnison Guntown	\$11,438 \$36,206	Natchez Nettleton (Lee Cnty)	\$568,372 \$22,682	Stonewall Sturgis	\$33,427 \$8,715
Byhalia	\$20,987	Hatley	\$11,496	Nettleton (Monroe Cnty)	\$23,491	Summit	\$42,827
Byram	\$250,435	Hattiesburg (Forrest Cnty)	\$947,378	New Albany	\$73,835	Sumner	\$23,942
Caledonia	\$7,399	Hattiesburg (Lamar Cnty)	\$120,692	New Hebron	\$9,345	Sumrall	\$34,410
Calhoun City	\$42,913	Hazlehurst	\$106,897	Newton	\$73,671	Sunflower	\$24,509
Canton	\$290,483	Heidelberg	\$17,343	N Carrollton	\$9,466	Taylor	\$4,400
Carrollton	\$12,140	Hernando	\$467,030	Noxapater	\$7,781	Taylorsville	\$41,664
Carthage	\$70,538	Hickory	\$4,826	Oakland	\$9,929	Tchula	\$21,134
Cary	\$10,523	Hickory Flat	\$7,992	Ocean Springs	\$491,556	Terry	\$31,041
Centreville (Amite Cnty)	\$4,432	Hollandale	\$111,211	Okolona	\$81,113	Tishomingo	\$6,370
Centreville (Wilkinson Cnty)	\$34,024	Holly Springs	\$176,517	Olive Branch	\$1,253,797	Tunica	\$17,716
Charleston	\$92,930	Horn Lake	\$524,961	Osyka	\$9,987	Tupelo	\$963,447
Chunky	\$4,165	Houlka	\$9,126	Oxford	\$361,306	Tutwiler	\$19,984
Clarksdale	\$662,160	Houston	\$79,082	Pace	\$16,796	Tylertown	\$76,588
Cleveland	\$423,558	Indianola Inverness	\$273,443	Pachuta Paden	\$6,175	Union (Neshoba Cnty) Union (Newton Cnty)	\$8,731
Clinton	\$808,518		\$42,744		\$801		\$28,914
Coahoma Coffeeville	\$4,865 \$28,347	Isola Itta Bena	\$28,583 \$43,802	Pascagoula Pass Christian	\$660,056 \$319,536	Utica Vaiden	\$16,268 \$18,151
Coldwater	\$36,301	luka	\$41,421	Pearl	\$516,800	Vardaman	\$19,312
Collins	\$18,717	Jackson (Hinds Cnty)	\$4,651,459	Pelahatchie	\$20,955	Verona	\$44,964
Columbia	\$152,383	Jackson (Madison Cnty)	\$1,962	Petal	\$356,323	Vicksburg	\$505,811
Columbus	\$739,188	Jonestown	\$31,005	Philadelphia	\$97,073	Walls	\$17,679
Como	\$30,961	Jumpertown	\$4,842	Picayune	\$384,469	Walnut	\$4,118
Corinth	\$890,721	Kilmichael	\$29,154	Pickens	\$23,079	Walnut Grove	\$3,790
Courtland	\$2,549	Kosciusko	\$150,858	Pittsboro	\$2,019	Walthall	\$938
Crawford	\$10,203	Lake (Newton)	\$1,079	Plantersville	\$33,145	Water Valley	\$97,843
Crenshaw (Panola Cnty)	\$8,758	Lake (Scott)	\$3,248	Pope	\$2,380	Waveland	\$187,427
Crenshaw (Quitman Cnty)	\$1,518	Lambert	\$49,935	Poplarville	\$81,979	Waynesboro	\$82,354
Crosby (Amite Cnty)	\$1,939	Laurel	\$427,693	Port Gibson	\$32,018	Webb	\$16,215
Crosby (Wilkinson Cnty)	\$4,531	Leakesville	\$19,216	Potts Camp	\$15,347	Weir	\$6,194
Crowder (Panola Cnty)	\$4,706	Learned	\$1,276	Prentiss	\$47,219	Wesson (Copiah Cnty)	\$32,851
Crugor	\$7,912 \$7,106	Leland	\$105,708	Purvis	\$58,683	Wesson (Lincoln Cnty)	\$1,235
Cruger	\$7,106 \$121,172	Lena	\$1,250 \$55,547	Quitman	\$69,933	West Point	\$4,252
Crystal Springs	\$131,173 \$32,051	Lexington	\$55,547 \$13,545	Raleigh	\$26,782 \$21,452	West Point	\$290,104 \$60,153
Decatur DeKalb	\$32,051	Liberty Long Beach	\$13,545 \$797,816	Raymond Renova	\$21,452 \$20,590	Wiggins Winona	\$60,153 \$155,068
Derma	\$16,354	Louin	\$1,393	Richland	\$77,101	Winstonville	\$133,008
Diamondhead	\$381,922	Louise	\$7,052	Richton	\$25,046	Woodville	\$35,600
D'Iberville	\$220,458	Louisville	\$126,031	Ridgeland	\$312,405	Yazoo City	\$386,341
	, ,,,		,,	- 3	,		, ,

## Tennessee Valley Authority Payments to Counties and Municipalities Fiscal Year 2023

County	Amount	Municipality	Amount	Municipality	Amount
Alcorn	\$280,366	Abbeville	\$3,141	Macon	\$23,731
Attalla	\$20,020	Aberdeen	\$136,960	Mantachie	\$10,716
Benton		Ackerman	\$9,509	Mantee	\$1,313
Calhoun	\$58,900	Algoma	\$5,090	Marietta	\$3,680
Chickasaw	\$83,728	Amory	\$102,124	Mathiston	\$4,462
Choctaw		Artesia	\$2,089	Myrtle	\$3,886
Clay	\$135,839	Ashland	\$4,416	Nettleton	\$16,685
Desoto		Baldwyn	\$47,410	New Albany	\$94,515
Grenada	\$607,376	Batesville	\$172,413	New Houlka	\$5,751
Itawamba	\$124,670	Belmont	\$22,613	Noxapater	\$3,922
Kemper	\$77,372	Big Creek	\$939	Oakland	\$85
Lafayette	\$332,611	Blue Mountain	\$8,838	Okolona	\$14,934
Leake	\$156,597	Blue Springs	\$3,068	Olive Branch	\$609,586
Lee	\$381,346	Booneville	\$126,755	Oxford	\$292,432
Lowndes	\$2,617,649	Brooksville	\$4,265	Paden	\$635
Marshall	\$220,774	Bruce	\$41,392	Philadelphia	\$115,928
Monroe	\$497,919	Burnsville	\$9,996	Pittsboro	\$1,652
Neshoba	\$187,718	Byhalia	\$33,980	Plantersville	\$8,412
Newton	\$31,359	Caledonia	\$9,486	Pontotoc	\$79,987
Noxubee	\$109,980	Calhoun City	\$14,062	Pope	\$532
Oktibbeha	\$156,058	Carthage	\$1,530	Potts Camp	\$3,350
Panola	\$131,368	Coffeeville	\$7,328	Rienzi	\$1,995
Pontotoc	\$147,816	Columbus	\$281,275	Ripley	\$57,793
Prentiss	\$82,492	Corinth	\$154,507	Saltillo	\$45,131
Quitman	\$2,347	Courtland	\$154,507 \$32	Scooba	\$6,096
Rankin	\$2,347 \$149,786	Crawford	\$1,709		\$4,774
Scott	\$87,447	Crowder	\$3,978	Sebastopol Shannon	\$13,053
Tallahatchie		Dekalb		Sherman	
	\$34,152		\$10,678		\$6,769
Tate	\$52,638	Derma	\$5,054	Shuqualak	\$1,958
Tippah	\$149,189	Dumas	\$2,308	Slate Springs Smithville	\$778
Tishomingo	\$2,485,115	Ecru	\$27,151		\$5,921
Tunica	\$164	Eupora	\$27,492	Snow Lake Shores	Ć4F 222
Union	\$198,475	Falkner	\$2,359	Southaven	\$15,323
Webster	\$40,028	Farmington	\$12,342	Starkville	\$341,161
Winston	\$72,908	Flowood	\$7,109	Sturgis	\$1,711
Yalobusha	\$79,055	Forest	\$5,374	Taylor	\$2,835
	40 =00 010	French Camp	\$2,027	Thaxton	\$3,974
Total	\$9,793,260	Fulton	\$87,564	Tishomingo 	\$3,649
		Gattman	\$605	Toccopola	\$1,247
		Glenn	\$2,560	Tremont	\$3,333
		Golden	\$3,583	Tupelo	\$616,164
		Grenada	\$15,135	Union	\$479
		Guntown	\$16,339	Vardaman	\$12,833
		Hatley	\$3,753	Verona	\$18,708
		Hickory Flat	\$4,616	Walnut	\$17,914
		Holly Springs	\$70,413	Walnut Grove	\$5,411
		Houston	\$50,060	Walthall	\$1,085
		luka	\$35,940	Water Valley	\$48,082
		Jumpertown	\$3,046	Weir	\$1,942
		Kosciusko	\$328	West Point	\$90,100
		Kossuth	\$3,023	Woodland	\$1,205
		Lake	\$5,586		
		Louisville	\$100,569		
		Maben	\$3,523	Total	\$4,345,062

Note: Beginning in fiscal year 2016 the Department of Revenue remits an annual payment in December from TVA collections instead of prior fiscal years bi-annual payments in June and December.

## Tennessee Valley Authority Payments to School Districts Fiscal Year 2023

School District	Amount	School District	Amount
Aberdeen School District	\$51,245	New Albany School District	\$44,680
Alcorn County Schools	\$89,815	Newton County Schools	\$5,345
Amory School District	\$72,717	Newton Municipal Schools	\$3,205
Attala County Schools	\$2,253	Newton Union Public Schools	\$1,904
Baldwyn School District	\$17,393	Newton Union Public Schools - Neshoba Portion	\$9,882
Benton County Schools	\$3,011	North Panola County Schools	\$26,882
Booneville School District	\$23,989	North Tippah County Schools	\$24,034
Calhoun County Schools	\$45,203	Noxubee County Schools	\$46,811
Chickasaw Consolidated School	\$42,149	Okolona School District	\$13,169
Choctaw County Schools	\$5,830	Oktibbeha Consolidated School District	\$168,042
Coffeeville Schools	\$12,444	Oxford School District	\$125,467
Columbus School District	\$376,086	Pearl School District	\$9,775
Corinth School District	\$63,182	Philadelphia School District	\$20,385
Desoto County Schools	\$208,303	Pontotoc City School District	\$34,955
East Tallahatchie County Schools	\$6,636	Pontotoc County Schools	\$54,407
Forest School District	\$9,964	Prentiss County Schools	\$51,108
Grenada School District	\$207,504	Quitman County Schools	\$1,689
Holly Springs School District	\$34,690	Rankin County Schools	\$42,523
Itawamba County Schools	\$75,480	Scott County Schools	\$24,430
Kemper County Schools	\$31,382	Senatobia School District	\$7,686
Kosciusko School District	\$4,529	South Panola County Schools	\$74,986
Lafayette County Schools	\$84,873	South Tippah County Schools	\$55,576
Leake County Schools	\$54,513	Tate County Schools	\$9,860
Lee County Schools	\$168,002	Tishomingo County Schools	\$854,666
Louisville School District	\$59,621	Tunica County Schools	\$54
Lowndes County Schools	\$612,617	Tupelo School District	\$177,222
Marshall County Schools	\$74,832	Union County Schools	\$56,483
Monroe County Schools	\$107,063	Water Valley Schools	\$32,409
Neshoba County Schools	\$71,443	Webster County Schools	\$23,966
Nettleton Line Schools	\$39,952	West Point Consolidated School District	\$76,633
		West Tallahatchie County Schools	\$4,748
		Total	\$4,739,700

Note: Beginning in fiscal year 2016 the Department of Revenue remits an annual payment in December from TVA collections instead of prior fiscal years bi-annual payments in June and December.

## Rail Car In Lieu Distributions to Counties Fiscal Year 2023

County	Distribution	County	Distribution
Adams	\$53,819	Leflore	\$213,809
Alcorn	\$268,536	Lincoln	\$220,032
Amite	\$0	Lowndes	\$392,789
Attala	\$0	Madison	\$108,280
Benton	\$57,639	Marion	\$85,603
Bolivar	\$0	Marshall	\$171,928
Calhoun	\$0	Monroe	\$327,884
Carroll	\$92,922	Montgomery	\$128,045
Chickasaw	\$46,314	Neshoba	\$114,397
Choctaw	\$56,009	Newton	\$188,888
Claiborne	\$0	Noxubee	\$78,392
Clarke	\$147,489	Oktibbeha	\$83,974
Clay	\$118,029	Panola	\$103,178
Coahoma	\$122,062	Pearl River	\$134,295
Copiah	\$94,365	Perry	\$63,248
Covington	\$77,778	Pike	\$157,077
Desoto	\$147,543	Pontotoc	\$6,811
Forrest	\$256,998	Prentiss	\$55,823
Franklin	\$109,027	Quitman	\$92,494
George	\$113,087	Rankin	\$268,322
Greene	\$29,594	Scott	\$93,831
Grenada	\$59,589	Sharkey	\$0
Hancock	\$105,021	Simpson	\$98,371
Harrison	\$234,802	Smith	\$38,275
Hinds	\$359,748	Stone	\$49,599
Holmes	\$227,404	Sunflower	\$70,113
Humphreys	\$0	Tallahatchie	\$128,071
Issaquena	\$0	Tate	\$53,045
Itawamba	\$38,008	Tippah	\$41,132
Jackson	\$275,133	Tishomingo	\$168,242
Jasper	\$152,056	Tunica	\$50,695
Jefferson	\$0	Union	\$109,589
Jeff Davis	\$2,751	Walthall	\$0
Jones	\$146,608	Warren	\$241,907
Kemper	\$80,235	Washington	\$102,618
Lafayette	\$33,119	Wayne	\$41,399
Lamar	\$77,029	Webster	\$68,349
Lauderdale	\$433,067	Wilkinson	\$0
Lawrence	\$116,186	Winston	\$82,052
Leake	\$0	Yalobusha	\$73,798
Lee	\$193,376	Yazoo	\$160,550

Total County Disbursements \$8,992,247 3% Administration Fee \$285,763 Total Collections \$9,278,009

# Grand Gulf Nuclear In Lieu Disbursements Fiscal Year 2023

County	Amount		Municipality	Amount	Municipality	Amount
Adams	\$90,535	1	Alligator	\$985	Louise	\$2,032
Amite	\$32,808		Anguilla	\$3,825	Lula	\$1,863
Attala	\$140,099		Arcola	\$2,440		\$1,003
Bolivar				\$1,955	Lyon Madison	\$256,234
	\$95,641		Beauregard			
Calhoun	\$78 \$7.474		Belzoni	\$17,663	Magee	\$42,043 \$70,740
Carroll	\$7,171		Benoit	\$2,733	Magnolia	\$70,749
Choctaw	\$827		Bentonia	\$2,404	Marks	\$11,529
Claiborne	\$7,863,970		Beulah	\$1,625	McComb	\$148,886
Coahoma	\$22,751		Bolton	\$5,793	McCool	\$800
Copiah	\$112,854		Boyle	\$4,432	Meadville	\$7,932
Covington	\$1,409		Brandon	\$157,101	Mendenhall	\$25,022
Desoto	\$282,908		Braxton	\$1,060	Merigold	\$4,632
Franklin	\$15,573		Brookhaven	\$176,135	Metcalfe	\$564
Grenada	\$85,003		Bude	\$9,384	Mize	\$3,250
Hinds	\$303,311		Byram	\$80,777	Monticello	\$17,241
Holmes	\$27,895		Canton	\$55,056	Moorhead	\$13,506
Humphreys	\$14,463		Carrollton	\$2,307	Morgan City	\$963
Issaquena	\$11,637		Carthage	\$44,230	Morton	\$59,135
Jefferson	\$7,711		Cary	\$3,296	Mound Bayou	\$10,263
Jefferson Davis	\$365		Centreville	\$13,593	Mt. Olive	\$7,435
Lawrence	\$5,427		Charleston	\$19,978	Natchez	\$167,059
Leake	\$9,651		Clarksdale	\$11,249	New Hebron	\$3,893
Leflore	\$21,543		Cleveland	\$116,563	North Carrollton	\$4,342
Lincoln	\$139,616		Clinton	\$189,139	Oakland	\$2,649
Madison	\$569,034		Coahoma	\$1,560	Olive Branch	\$19
Montgomery	\$14,880		Coldwater	\$13,495	Osyka	\$4,468
Panola	\$65,329		Como	\$9,824	Pace	\$2,436
Pike	\$145,836		Courtland	\$2,893	Pearl	\$200,556
Quitman	\$23,167		Crenshaw	\$5,258	Pelahatchie	\$28,223
Rankin	\$388,190		Crosby	\$1,845	Pickens	\$6,140
Scott	\$5,480		Cruger	\$1,894	Pope	\$2,259
Sharkey	\$5,440		Crystal Springs	\$44,520	Port Gibson	\$176,252
Simpson	\$45,680		D'Lo	\$2,932	Prentiss	\$13,450
Smith	\$5,352		Doddsville	\$882	Raleigh	\$12,809
Sunflower	\$58,481		Drew	\$11,107	Raymond	\$17,647
Tallahatchie	\$30,746		Duck Hill	\$4,181	Renova	\$2,913
Tate	\$104,240		Duncan	\$2,481	Richland	\$119,110
Tunica	\$164,352		Durant	\$1,896	Ridgeland	\$344,000
Walthall	\$12,571		Eden	\$693	Rolling Fork	\$19,038
Warren	\$223,193		Edwards	\$4,833	Rosedale	\$11,219
Washington	\$63,168		Ethel	\$2,639	Roxie	\$2,158
Webster	\$3,139		Falcon	\$639	Ruleville	\$21,479
Wilkinson	\$26,771		Fayette	\$14,019	Sallis	\$2,202
Yalobusha	\$4,978		Flora	\$13,996	Sardis	\$15,442
Yazoo	\$17,138		Florence	\$26,700	Schlater	\$2,119
	, ,		Flowood	\$477,178	Senatobia	\$107,797
<b>Total Counties</b>	\$11,270,407		Friars Point	\$7,157	Shaw	\$9,404
	<b>4</b> · · · <b>,</b> - · · <b>,</b> · · ·	ı	Georgetown	\$2,663	Shelby	\$12,785
			Glendora	\$1,210	Sidon	\$2,017
			Gloster	\$84,785	Silver City	\$1,553
			Gluckstadt	\$55,664	Silver Creek	\$1,697
			Goodman	\$8,482	Sledge	\$2,883
			Greenville	\$302,591	Southaven	\$565,394
			Greenwood	\$2,268	Summit	\$26,954
			Grenada	\$156,154	Sumner	\$2,936
			Gunnison	\$4,274	Sunflower	\$4,186
			Hazlehurst	\$56,393	Tchula	\$11,324
			Hernando	\$140,026	Terry	\$9,160
			Hollandale	\$9,812	Tunica	\$14,778
			Horn Lake	\$180,962	Tutwiler	\$5,829
			Indianola	\$82,910	Tylertown	\$18,699
			Inverness	\$6,975	Utica	\$3,630
			Isola	\$3,965	Vaiden	\$4,594
I Daymenta Ta Carre	tion	¢11 270 407	Jackson	\$1,564,036	Vicksburg	\$469,075
l Payments To Coun	ues	\$11,270,407	Jonestown	\$1,304,030	Walls	\$8,423
l Payments To Muni	cipalities	\$7,529,593	Kilmichael	\$5,168	Webb	\$4,350
-	•		Kosciusko	\$9,066	Wesson	\$4,350 \$16,738
l Payments To Gene	rai runa	\$1,200,000	Lambert	\$6,366	West	\$1,767
l Disbursements		\$20,000,000	Learned	\$6,366 \$762	Winona	\$1,767
		. ,,	Leland	\$762 \$1,731	Winona Winstonville	\$29,920 \$1,666
			Letand	\$1,731 \$16,810	Winstonville	\$1,000 \$14,115
			Liberty	\$9,335	Yazoo City	\$8,860
			Liberty	ردد,۰٫۰	ruzoo City	20,000

Total Total Total Total

#### Ad Valorem Assessment Calendar Year 2022

Personal Property					
Species	Assessed Value	Percentage of Assessed Value	Assessed Value Subject Only to § 27-39-329 & School Tax	Percentage of Assessed Value	Sum of Values Including § 27-39-329 & School Tax
Class III & V Properties					
A. Automobiles	\$4,425,963,624	45.12%			
B. Mobile Homes	\$132,636,909	1.35%			
1. Furniture & Fixtures	\$1,120,255,279	11.42%			
2. Machinery & Equipment	\$1,906,310,213	19.43%			
3. Leased Equipment	\$230,225,145	2.35%			
4. Inventories	\$1,272,948,009	12.98%			
5. Banks	\$1,269,375	0.01%			
6. In Lieu	\$665,216,646	6.78%			
7. Miscellaneous	\$54,880,841	0.56%			
C: Total Assessed Value	\$9,809,706,041	100.00%	\$827,563,737	7.78%	\$10,637,269,778
			Total Number Of Persor	nal Property Parcels	100,406
D: Personal Property Value as a Pe	ercentage of Total Assessment:	29.18%	Total True Value - Pers	onal Property	\$55,896,278,748

Real Property					
			Assessed Value		6 641
Species	Assessed Value	Percentage of Assessed Value	Subject Only to § 27-39-329 & School Tax	Percentage of Assessed Value	Sum of Values Including § 27-39-329 & School Tax
Class I & II Properties					
1. Class I Lands	\$1,368,069,205	6.96%			
2. Class I Improvements	\$7,023,771,649	35.76%			
3. Cultivatable Land	\$1,123,513,908	5.72%			
4. Building & Improvements County Lands	\$2,243,930,887	11.42%			
5. Uncultivatable Land	\$574,093,150	2.92%			
6. Real Estate In Cities, Towns & Villages	\$1,783,758,463	9.08%			
7. Building & Improvements thereon	\$5,263,974,130	26.80%			
8. In Lieu ( § 27-31-104)	\$263,000,871	1.34%			
A. Total	\$19,644,112,263	100.00%	\$385,432,215	1.92%	\$20,029,544,478
			Total Number Of Real P	roperty Parcels	1,986,419
			Total Acreage Subject 1	To Taxation	26,468,764
B: Real Property Value as a Percentage of	Total Assessment:	58.43%	Total True Value - Real	Property	\$161,501,220,416

Public Utilitites					
Species	Assessed Value	Percentage of Assessed Value	Assessed Value Subject Only to § 27-39-329 & School Tax	Percentage of Assessed Value	Sum of Values Including § 27-39-329 & School Tax
Class IV Properties					
1. Electric*	\$2,313,160,000	55.55%			
2. Oil & Gas	\$1,378,338,732	33.10%			
3. Telephone	\$169,513,018	4.07%			
4. Transportation**	\$302,857,364	7.27%			
5. Total	\$4,163,869,114	100.00%			\$4,163,869,114
6. Public Utility Value as a Percer	ntage of Total Assessment:	12.56%	Total True Value - Sta	ate Assessed	\$14,889,088,260
	ed value subject to in-lieu tax on ed value subject to in-lieu tax on	•			

Summary		
Total Assessed Values (Excluding Assessed Value Subject Only to 27-39-329	8 School Taxes)	\$33,617,687,418
Total Assessed Values (Subject Only To 27-39-329 And School Tax):		\$1,212,995,952
Grand Total Assessment (Sum Of Values Subject To All Taxes)		\$34,830,683,370
	Total True Value - All Property	\$232,286,587,424

The information provided above is a compilation of data from numerous outside sources and correct to extent of its source documents.

## Assessment of Public Utilities by Class for Calendar Year 2022

				_	
County	Electric	Oil & Gas	Telephone	Transportation	Total
Adams Alcorn	\$15,363,167	\$5,368,103 \$9,141,255	\$1,718,609 \$1,767,089	\$96,302 \$4,623,245	\$22,546,181 \$15,531,589
Amite	\$6,977,259	\$7,530,581	\$753,282	Ş <del>1</del> ,023,243	\$15,261,122
Attala	\$46,862,947	\$39,323,730	\$1,309,193		\$87,495,870
Benton		\$5,225,980	\$529,418	\$1,603,654	\$7,359,052
Bolivar	\$14,819,727	\$14,766,278	\$1,470,051		\$31,056,056
Calhoun	\$12,132	\$7,378,387	\$2,390		\$7,392,909
Carroll	\$1,435,558	\$1,987,066	\$656,796	\$437,589	\$4,517,009
Chickasaw Choctaw	\$80,431,693	\$1,953,409 \$5,076,617	\$801,343 \$1,207,934	\$887,294 \$1,263,977	\$3,642,046 \$87,980,221
Claiborne	\$8,489,814	\$8,599,310	\$1,207,934	\$1,203,977	\$17,983,401
Clarke	\$9,191,160	\$59,583,939	\$1,177,240	\$3,169,759	\$73,122,098
Clay	\$594	\$8,885,700	\$639,763	\$1,605,436	\$11,131,493
Coahoma	\$5,618,769	\$15,695,219	\$1,290,325		\$22,604,313
Copiah	\$8,703,496	\$37,249,384	\$2,090,299	\$6,263,845	\$54,307,024
Covington	\$3,867,591	\$86,436,780	\$1,392,246	\$3,813,476	\$95,510,093
Desoto	\$49,469,856	\$13,225,959	\$3,517,483	\$2,834,344	\$69,047,642
Forrest Franklin	\$30,990,460 \$11,435,949	\$29,380,437 \$5,266,084	\$4,907,375 \$2,161,355	\$6,145,287 \$190,268	\$71,423,559 \$19,053,656
George	\$5,030,355	\$32,353,100	\$2,208,279	\$3,775,624	\$43,367,358
Greene	\$2,316,821	\$20,453,710	\$175,836	\$1,273,598	\$24,219,965
Grenada	\$13,392,834	\$15,856,605	\$1,278,268	\$310,304	\$30,838,011
Hancock	\$16,243,769	\$24,172,087	\$3,463,277	\$3,478,631	\$47,357,764
Harrison	\$185,796,651	\$16,249,054	\$14,741,359	\$9,536,451	\$226,323,515
Hinds	\$202,118,861	\$68,930,797	\$24,823,631	\$12,144,972	\$308,018,261
Holmes	\$9,448,415	\$14,770,631	\$1,073,311	\$6,762,313	\$32,054,670
Humphreys	\$2,848,251	\$23,582,203	\$753,904		\$27,184,358
Issaquena	\$234,072	\$6,729,837	\$168,620	Ć 4F 4	\$7,132,529
Itawamba	\$270,070,445	\$5,807,256	\$87,288	\$454	\$5,894,998
Jackson Jasper	\$379,979,665 \$8,878,326	\$78,955,188 \$51,622,285	\$6,502,357 \$317,807	\$8,462,213 \$3,035,624	\$473,899,423 \$63,854,042
Jefferson	\$3,935,495	\$4,590,477	\$381,399	\$3,033,024	\$8,907,371
Jefferson Davis	\$1,856,519	\$34,640,971	\$157,264	\$12,518	\$36,667,272
Jones	\$23,258,360	\$31,654,769	\$2,336,463	\$5,299,909	\$62,549,501
Kemper	\$271,048,042	\$7,246,690	\$755,004	\$1,685,008	\$280,734,744
Lafayette		\$6,097,986	\$2,833,958	\$38,743	\$8,970,687
Lamar	\$11,722,852	\$8,445,041	\$2,051,410	\$3,308,381	\$25,527,684
Lauderdale	\$43,647,691	\$27,065,895	\$4,147,636	\$10,633,007	\$85,494,229
Lawrence	\$2,526,263	\$10,155,240	\$703,191	\$798,531	\$14,183,225
Leake	\$3,099,473	\$2,933,885	\$1,011,645	\$900	\$7,045,903
Lee Leflore	\$4,770,669	\$8,310,574	\$4,100,098	\$5,960,523	\$18,371,195
Lincoln	\$4,770,669 \$14,466,289	\$8,353,011 \$2,474,700	\$3,106,637 \$1,684,813	\$9,079,886 \$7,049,782	\$25,310,203 \$25,675,584
Lowndes	\$14,400,207	\$23,225,189	\$3,483,223	\$7,546,181	\$34,254,593
Madison	\$54,799,238	\$13,730,099	\$5,796,010	\$2,566,904	\$76,892,251
Marion	\$4,033,513	\$14,411,373	\$1,073,961	\$393,541	\$19,912,388
Marshall		\$12,265,057	\$1,369,289	\$5,645,198	\$19,279,544
Monroe		\$57,915,995	\$3,053,578	\$9,154,643	\$70,124,216
Montgomery	\$3,757,215	\$643,452	\$754,444	\$604,675	\$5,759,786
Neshoba	\$311,586	\$664,234	\$1,070,035	\$2,446,989	\$4,492,844
Newton Noxubee	\$7,811,907	\$706,961	\$1,020,268	\$3,601,992	\$13,141,128
Oktibbeha		\$12,671,560 \$4,432,023	\$630,799 \$1,891,636	\$1,655,365 \$1,868,580	\$14,957,724 \$8,192,239
Panola	\$7,545,933	\$31,760,039	\$1,533,987	\$1,713,209	\$42,553,168
Pearl River	\$12,483,911	\$6,326,914	\$2,994,706	\$5,805,238	\$27,610,769
Perry	\$3,918,349	\$27,528,005	\$1,218,954	\$1,078,770	\$33,744,078
Pike	\$13,560,586	\$12,727,646	\$1,980,216	\$6,709,674	\$34,978,122
Pontotoc		\$1,304,916	\$1,049,231	\$351,224	\$2,705,371
Prentiss		\$420,221	\$803,102	\$1,147,655	\$2,370,978
Quitman	\$2,838,793	\$13,351,022	\$303,514	\$6,641,629	\$23,134,958
Rankin	\$40,397,847	\$25,934,579	\$8,663,778	\$9,810,526	\$84,806,730
Scott	\$8,341,916 \$3,512,395	\$973,532 \$8,179,475	\$1,291,267 \$443,692	\$1,860,480	\$12,467,195
Sharkey Simpson	\$8,309,560	\$36,471,338	\$2,862,786	\$3,776,526	\$12,135,562 \$51,420,210
Smith	\$4,394,278	\$18,556,709	\$420,874	\$165,447	\$23,537,308
Stone	\$6,625,627	\$1,840,586	\$1,621,449	\$1,072,030	\$11,159,692
Sunflower	\$13,682,737	\$15,547,524	\$970,718	\$775,591	\$30,976,570
Tallahatchie	\$4,365,999	\$10,604,796	\$555,103	\$5,240,592	\$20,766,490
Tate	\$7,813,470	\$10,741,614	\$1,762,916	\$1,491,360	\$21,809,360
Tippah		\$3,045,120	\$913,889	\$88,985	\$4,047,994
Tishomingo		\$281,386	\$656,073	\$2,564,212	\$3,501,671
Tunica	\$8,195,707	\$3,284,264	\$683,895	\$3,853,089	\$16,016,955
Union	ć/ 202 27F	\$13,658,990	\$813,731	\$4,389,526	\$18,862,247
Walthall Warren	\$6,203,375 \$57,356,640	\$21,113,533 \$14,469,149	\$703,670 \$2,931,113	\$3,566,594	\$28,020,578 \$78,323,496
Washington	\$64,812,333	\$48,756,870	\$1,882,529	\$1,002,972	\$116,454,704
Wayne	\$5,113,570	\$5,330,990	\$1,032,208	\$83,290	\$11,560,058
Webster	\$208,322	\$1,057,954	\$447,447	\$398,070	\$2,111,793
Wilkinson	\$3,486,670	\$1,738,812	\$666,036	,	\$5,891,518
Winston		\$10,658,935	\$953,712	\$1,618,720	\$13,231,367
Yalobusha	\$3,501,011	\$4,184,211	\$793,323	\$244,551	\$8,723,096
Yazoo	\$5,487,667	\$14,297,449	\$1,265,933	\$8,172,084	\$29,223,133
*Subject To In Lieu Tax	\$450,000,000			\$68,169,404	\$518,169,404
Judgece 10 III Lieu Tax	Ç <del>,</del> 50,000,000			J00, 107, <del>1</del> 07	2310,107,404
Total	\$2,313,160,000	\$1,378,338,732	\$169,513,018	\$302,857,364	\$4,163,869,114

## Assessment of Personal Property by Category Calendar Year 2022

County	Automobiles	Mobile Homes	Furniture & Fixtures	Machinery & Equipment	Leased Equipment	Inventories	Banks	In Lieu
Adams	\$42,393,323	\$1,228,237	\$12,613,311	\$11,547,988	\$6,350,245	\$8,964,524	\$0	\$23,658,843
Alcorn	\$12,682,033	\$131,967	\$21,224,329	\$14,420,195	\$986,124	\$32,894,215	\$0	\$3,516,373
Amite Attala	\$23,275,834 \$25,960,828	\$1,852,099 \$1,006,458	\$994,493 \$4,004,202	\$12,677,713 \$2,290,577	\$1,466,169 \$623,041	\$947,525 \$3,242,986	\$0 \$0	\$0 \$0
Benton	\$10,332,206	\$358,351	\$1,201,855	\$2,290,377	\$62,160	\$1,372,145	\$0 \$0	\$0 \$0
Bolivar	\$47,143,178	\$574,790	\$11,286,233	\$10,583,314	\$1,931,700	\$16,580,295	\$642,723	\$0
Calhoun	\$19,915,468	\$562,389	\$2,856,575	\$2,601,067	\$744,944 \$272,420	\$3,330,214	\$0	\$0 \$0
Carroll Chickasaw	\$21,624,394 \$20,796,098	\$593,527 \$1,599,802	\$1,328,345 \$2,048,567	\$787,316 \$5,772,231	\$373,129 \$1,627,575	\$558,349 \$9,574,850	\$166,232 \$0	\$0 \$0
Choctaw	\$12,367,104	\$816,530	\$1,187,180	\$75,144,503	\$13,037	\$6,381,330	\$0	\$0
Claiborne	\$10,612,356	\$1,680,970	\$572,498	\$2,968,109	\$647,463	\$6,837,726	\$0	\$0 \$0 \$0 \$0 \$0
Clarke Clay	\$25,974,117 \$26,591,452	\$1,534,963 \$1,919,254	\$2,043,400 \$5,334,547	\$7,642,308 \$40,242,949	\$322,876 \$822,322	\$2,667,064 \$11,485,484	\$0 \$0	\$0 \$0
Coahoma	\$24,465,435	\$627,533	\$8,418,239	\$3,251,544	\$2,844,714	\$7,023,077	\$0 \$0	\$0 \$0
Copiah	\$37,313,500	\$2,823,604	\$6,623,455	\$13,600,172	\$2,001,779	\$10,060,206	\$0	\$0
Covington	\$32,946,944	\$2,102,056	\$9,991,521	\$36,298,849	\$1,915,805	\$30,085,629	\$0	\$0
Desoto Forrest	\$356,627,624 \$91,593,084	\$901,749 \$2,672,916	\$80,317,055 \$36,453,857	\$78,915,286 \$35,513,459	\$61,578 \$7,859,176	\$80,017,231 \$43,756,004	\$0 \$85,117	\$57,799,196 \$0
Franklin	\$13,456,046	\$1,470,733	\$608,580	\$1,628,310	\$1,201,780	\$547,740	\$05,117	\$0 \$0
George	\$37,018,617	\$1,863,383	\$2,449,640	\$675,800	\$2,120,750	\$2,773,360	\$0	\$0
Greene	\$17,310,694	\$1,048,475	\$2,070,530	\$20,313,680	\$469,660	\$9,449,650	\$0	\$0
Grenada Hancock	\$35,818,552 \$80,813,539	\$532,818 \$1,183,142	\$9,079,342 \$17,703,915	\$6,896,799 \$47,120,518	\$3,138,681 \$1,866,664	\$10,507,365 \$12,095,314	\$0 \$0	\$0 \$0
Harrison	\$312,117,458	\$3,638,942	\$17,703,913	\$54,201,419	\$26,121,232	\$63,440,607	\$0 \$0	\$0 \$0
Hinds	\$253,709,257	\$2,936,504	\$75,914,282	\$50,500,226	\$20,074,651	\$77,871,492	\$0	\$25,565,343
Holmes	\$16,797,947	\$1,701,411	\$2,910,175	\$2,215,884	\$458,174	\$3,755,665	\$0	\$0
Humphreys Issaguena	\$9,016,127 \$2,732,459	\$400,339 \$190,454	\$1,503,011 \$21,720	\$988,118 \$483,604	\$221,738 \$176,453	\$931,459 \$531,036	\$0 \$0	\$0 \$0
Itawamba	\$31,941,881	\$924,654	\$4,211,393	\$8,648,413	\$316,653	\$3,885,862	\$0 \$0	\$0 \$0
Jackson	\$163,495,220	\$2,899,928	\$14,318,404	\$427,734,922	\$12,685,343	\$28,235,653	\$0	\$883,112
Jasper	\$24,889,813	\$2,571,290	\$1,582,372	\$15,059,853	\$3,914,329	\$3,394,165	\$0	\$0
Jefferson Davis	\$9,328,776	\$1,692,112	\$260,910	\$220,620	\$745,940 \$822,455	\$244,850	\$37,190	\$0 \$53
Jefferson Davis Jones	\$13,993,565 \$96,622,742	\$1,457,557 \$5,953,559	\$2,734,259 \$14,151,510	\$708,795 \$46,267,740	\$822,655 \$3,277,270	\$605,853 \$43,476,580	\$0 \$0	\$53 \$14,384,410
Kemper	\$7,988,662	\$110,726	\$719,310	\$1,745,190	\$225,110	\$1,907,550	\$0 \$0	\$146,955,813
Lafayette	\$98,140,280	\$1,838,405	\$13,167,050	\$19,798,859	\$6,917,058	\$15,249,383	\$0	\$0
Lamar	\$115,939,979	\$2,801,976	\$26,578,443	\$389,675	\$3,440,576	\$18,900,944	\$0 \$0	\$28,284,395
Lauderdale Lawrence	\$99,968,426 \$19,553,864	\$2,981,373 \$989,847	\$40,413,598 \$1,586,355	\$5,633,262 \$36,098,705	\$2,688,761 \$1,377,967	\$35,683,260 \$5,215,344	\$0 \$0	\$10,651,837 \$4,116,081
Leake	\$27,450,191	\$1,585,791	\$2,187,308	\$2,540,895	\$2,039,599	\$2,543,451	\$130,316	\$0
Lee	\$147,001,130	\$2,572,004	\$38,600,240	\$64,130,891	\$16,913,884	\$75,036,614	\$0	\$19,575,565
Leflore	\$38,508,372	\$361,371	\$10,077,607	\$9,701,641	\$1,217,026	\$8,807,793	\$0 \$408	\$0 \$0
Lincoln Lowndes	\$61,690,825 \$85,790,715	\$3,184,802 \$2,632,511	\$39,580,744 \$63,128,019	\$900,894 \$213,343,801	\$1,856,734 \$2,002,581	\$24,044,185 \$80,525,732	\$698 \$0	\$136,640,796
Madison	\$278,921,396	\$1,043,333	\$103,670,200	\$29,021,110	\$8,268,590	\$53,057,950	\$0 \$0	\$62,112,050
Marion	\$35,531,429	\$2,044,840	\$5,237,291	\$3,371,170	\$955,218	\$5,188,589	\$0	\$10,197
Marshall	\$46,108,192	\$1,932,754	\$12,188,769	\$16,132,842	\$2,632,474	\$15,007,486	\$71	\$15,084,002
Monroe Montgomery	\$51,728,466 \$13,791,619	\$2,810,536 \$250,481	\$4,608,040 \$1,582,941	\$26,884,191 \$946,159	\$3,288,587 \$295,749	\$35,939,381 \$1,989,140	\$0 \$0	\$0 \$0
Neshoba	\$41,447,300	\$1,065,847	\$4,393,289	\$2,973,333	\$2,896,131	\$9,238,678	\$0	\$0
Newton	\$28,030,208	\$1,421,072	\$1,964,601	\$12,610,311	\$1,178,632	\$3,155,448	\$0	\$13,357,248
Noxubee Oktibbeha	\$12,075,857 \$35,376,878	\$1,403,402 \$874,741	\$3,002,923 \$17,112,906	\$6,020,972 \$4,978,874	\$560,141 \$5,503,516	\$4,459,987 \$16,647,387	\$0 \$0	\$0 \$0
Panola	\$44,994,784	\$1,531,437	\$8,935,622	\$13,347,526	\$1,954,781	\$13,102,008	\$0 \$0	\$6,177,760
Pearl River	\$91,522,375	\$3,521,527	\$10,679,232	\$13,012,723	\$1,352,067	\$9,959,822	\$0	\$0
Perry	\$17,863,308	\$1,752,817	\$1,747,830	\$40,760,210	\$1,650,440	\$1,917,430	\$0	\$0
Pike	\$54,190,449 \$44,539,092	\$3,760,140	\$25,177,274	\$9,962,823	\$2,262,059	\$12,734,158	\$0 \$0	\$0 \$0
Pontotoc Prentiss	\$44,539,092 \$26,458,576	\$1,669,446 \$1,216,648	\$2,839,782 \$2,282,323	\$5,947,297 \$7,531,080	\$2,422,482 \$855,822	\$11,262,454 \$7,413,198	\$0 \$0	\$0 \$0
Quitman	\$6,181,146	\$167,837	\$579,657	\$833,408	\$464,486	\$1,005,197	\$0	\$0
Rankin	\$320,364,781	\$6,268,280	\$63,764,763	\$59,314,365	\$10,955,061	\$83,735,997	\$0	\$0
Scott Sharkey	\$35,076,146 \$6,445,872	\$3,592,372 \$356,029	\$16,458,060 \$702,576	\$10,655,080 \$147,116	\$1,781,290 \$129,763	\$8,205,320 \$1,703,929	\$0 \$0	\$19,261,590 \$0
Simpson	\$39,176,158	\$2,616,947	\$15,625,515	\$17,420	\$933,370	\$13,521,524	\$0	\$21,505,148
Smith	\$32,080,882	\$2,022,380	\$1,425,520	\$16,974,620	\$1,604,190	\$14,276,830	\$0	\$7,724,200
Stone	\$25,823,281	\$757,881	\$2,475,530	\$5,498,500	\$1,856,320	\$3,291,020	\$0 60	\$0 60
Sunflower Tallahatchie	\$30,584,126 \$16,185,275	\$228,374 \$696,680	\$4,907,175 \$1,182,794	\$5,376,879 \$1,087,065	\$1,716,700 \$776,968	\$13,756,603 \$1,373,632	\$0 \$0	\$0 \$0
Tate	\$38,835,266	\$266,558	\$3,795,716	\$6,259,466	\$1,058,767	\$6,740,095	\$4,041	\$0 \$0
Tippah	\$25,664,782	\$940,149	\$3,951,167	\$11,275,836	\$1,511,735	\$7,193,015	\$11,554	\$51
Tishomingo	\$25,885,394	\$496,363	\$3,687,434	\$17,737,401	\$2,194,837	\$13,982,612	\$191,404	\$0 50
Tunica Union	\$12,977,269 \$39,353,311	\$473,349 \$2,180,531	\$25,444,176 \$5,331,175	\$11,212,855 \$19,340,154	\$1,917,834 \$3,963,029	\$5,816,809 \$12,868,329	\$0 \$0	\$0 \$39,611,858
Walthall	\$20,241,558	\$1,780,555	\$1,727,291	\$682,308	\$1,392,152	\$1,508,284	\$0 \$0	\$0,011,030
Warren	\$73,623,365	\$1,744,604	\$28,556,832	\$102,810,038	\$4,306,660	\$26,187,368	\$0	\$95
Washington	\$55,960,920	\$1,052,660	\$9,062,415	\$19,962,741	\$2,723,257	\$21,601,147	\$0	\$0
Wayne Webster	\$35,422,438 \$16,381,448	\$2,666,775 \$977,868	\$2,279,914 \$1,610,434	\$8,995,864 \$976,153	\$2,231,332 \$295,128	\$4,685,870 \$2,123,443	\$29 \$0	\$0 \$0
Wilkinson	\$10,526,794	\$1,756,908	\$783,250	\$615,620	\$1,118,490	\$2,123,443	\$0 \$0	\$0 \$0
Winston	\$26,928,818	\$1,299,741	\$2,221,158	\$4,090,853	\$1,705,056	\$11,536,172	\$0	\$8,340,630
Yalobusha	\$16,303,305	\$497,638	\$803,692	\$4,714,224	\$130,369	\$2,361,014	\$0 \$0	\$0 \$0
Yazoo <b>Total</b>	\$29,651,245 <b>\$4,425,963,624</b>	\$986,107 <b>\$132,636,909</b>	\$10,489,671 <b>\$1,120,255,279</b>	\$11,848,734 <b>\$1,906,310,213</b>	\$2,436,556 <b>\$230,225,145</b>	\$7,617,532 <b>\$1,272,948,009</b>	\$0 <b>\$1,269,375</b>	\$0 <b>\$665,216,646</b>
10(a)	y 1, 123,703,02 <del>1</del>	¥152,030,709	71,120,233,219	¥1,700,310,£13	4255,225,175	7.,272,7 <del>7</del> 0,007		Fiscal Voor 2022

134

## Assessment of Personal Property by Category Calendar Year 2022

	Sec. §27-39-329 &	Total Assessed	Total True	Number	Personal Excluding Auto &	Average Value	
Miscellaneous	School Tax	Value	Value	of Parcels	Mobile Home	Per Parcel	County
\$0	\$6,154,165	\$112,910,636	\$611,426,496	1,235	\$63,134,911	\$51,121	Adams
\$57,531 \$7,054,619	\$16,194,482 \$1,606,525	\$102,107,249 \$49,874,977	\$638,441,555 \$254,913,725	1,224 414	\$73,098,767 \$23,140,519	\$59,721 \$55,895	Alcorn Amite
\$144,826	\$3,557,507	\$40,830,425	\$185,666,379	714	\$10,305,632	\$14,434	Attala
\$0	\$0	\$13,503,515	\$55,582,717	207	\$2,812,958	\$13,589	Benton
\$0	\$6,942,059	\$95,684,292	\$480,751,158	1,249	\$41,024,265	\$32,846	Bolivar
\$340,075	\$5,469,688	\$35,820,420	\$172,417,577	524	\$9,872,875	\$18,841	Calhoun
\$12,809 \$0	\$113,344 \$1,442,354	\$25,557,445 \$42,861,477	\$98,301,475 \$216,422,772	254 854	\$3,226,180 \$19,023,223	\$12,701 \$22,275	Carroll Chickasaw
\$197,959	\$1,442,334	\$96,107,643	\$599,493,784	277	\$82,924,009	\$299,365	Choctaw
\$535	\$0	\$23,319,657	\$120,089,832	374	\$11,026,331	\$29,482	Claiborne
\$10,393	\$668,416	\$40,863,537	\$185,834,058	673	\$12,686,041	\$18,850	Clarke
\$270,200 \$340,146	\$588,042 \$2,825,936	\$87,254,250 \$49,796,624	\$493,056,630 \$250,425,722	646 913	\$58,155,502 \$21,877,720	\$90,024 \$23,962	Clay Coahoma
\$0	\$4,461,139	\$76,883,855	\$388,180,632	998	\$32,285,612	\$32,350	Copiah
\$0	\$0	\$113,340,804	\$645,782,101	760	\$78,291,804	\$103,016	Covington
\$4,343,390	\$41,152,328	\$700,135,437	\$3,478,810,835	4,945	\$301,453,736	\$60,961	Desoto
\$2,069 \$0	\$48,334,760 \$0	\$266,270,442 \$18,913,189	\$1,475,894,841 \$81,233,140	2,746 299	\$123,669,682 \$3,986,410	\$45,036 \$13,332	Forrest Franklin
\$0 \$0	\$0 \$0	\$46,901,550	\$189,278,889	552	\$8,019,550	\$13,532	George
\$60	\$122,640	\$50,785,389	\$280,865,299	351	\$32,303,580	\$92,033	Greene
\$973,394	\$7,491,537	\$74,438,488	\$376,861,106	910	\$30,595,581	\$33,622	Grenada
\$780,389 \$0	\$1,472,267 \$7,810,628	\$163,035,748 \$581,238,248	\$817,526,206 \$2,834,530,126	1,182 6,646	\$79,566,800 \$257,671,220	\$67,315 \$38,771	Hancock Harrison
\$3,788,574	\$15,681,322	\$526,041,651	\$2,662,983,136	7,397	\$253,714,568	\$34,300	Hinds
\$286,451	\$6,317	\$28,132,024	\$131,553,404	488	\$9,626,349	\$19,726	Holmes
\$0	\$63,990	\$13,124,782	\$57,444,790	297	\$3,644,326	\$12,270	Humphreys
\$0	\$21,758	\$4,157,484	\$16,650,862	114	\$1,212,813	\$10,639	Issaquena
\$0 \$0	\$16,901,800 \$206,070,341	\$66,830,656 \$856,322,923	\$339,064,567 \$5,165,846,472	637 3,533	\$17,062,321 \$483,857,434	\$26,785 \$136,954	Itawamba Jackson
\$0	\$8,596,743	\$60,008,565	\$317,090,951	748	\$23,950,719	\$32,020	Jasper
\$0	\$0	\$12,530,398	\$52,425,730	262	\$1,509,510	\$5,761	Jefferson
\$0	\$1,874,273	\$22,197,010	\$101,334,808	381	\$4,871,615	\$12,786	Jefferson Davis
\$587,830 \$0	\$16,149,230 \$271,400	\$240,870,871 \$159,923,761	\$1,283,719,020 \$1,039,587,944	2,315 313	\$122,145,340 \$151,552,973	\$52,763 \$484,195	Jones Kemper
\$0 \$0	\$1,176,855	\$156,287,890	\$714,784,923	1,699	\$55,132,350	\$32,450	Lafayette
\$18,471	\$0	\$196,354,459	\$922,562,942	2,204	\$77,612,504	\$35,214	Lamar
\$0	\$3,364,637	\$201,385,154	\$1,005,339,607	3,157	\$95,070,718	\$30,114	Lauderdale
\$0 \$0	\$1,431,493	\$70,369,656	\$403,951,377	421	\$48,394,452	\$114,951	Lawrence
\$0 \$0	\$5,831,799 \$50,242,254	\$44,309,350 \$414,072,582	\$203,894,497 \$2,270,479,584	664 3,000	\$9,441,569 \$214,257,194	\$14,219 \$71,419	Leake Lee
\$404,815	\$18,847,721	\$87,926,346	\$457,813,966	1,194	\$30,208,882	\$25,301	Leflore
\$0	\$9,785,551	\$141,044,433	\$734,660,132	1,190	\$66,383,255	\$55,784	Lincoln
\$13,587,763	\$16,338,156	\$613,990,074	\$3,807,298,109	2,025	\$509,228,692	\$251,471	Lowndes
\$4,020 \$0	\$15,509,040 \$1,690,223	\$551,607,689 \$54,028,957	\$2,747,623,194 \$241,754,884	4,646 877	\$256,133,920 \$14,762,465	\$55,130 \$16,833	Madison Marion
\$263	\$41,721,006	\$150,807,859	\$718,358,403	900	\$61,045,907	\$67,829	Marshall
\$0	\$31,054,204	\$156,313,405	\$869,661,147	1,625	\$70,720,199	\$43,520	Monroe
\$172,110	\$0	\$19,028,199	\$80,882,336	466	\$4,986,099	\$10,700	Montgomery
\$44 \$0	\$8,890,413 \$0	\$70,905,035 \$61,717,520	\$334,542,507 \$317,912,972	818 696	\$19,501,475 \$32,266,240	\$23,840 \$46,360	Neshoba Newton
\$7,391,913	\$426,393	\$35,341,588	\$195,358,013	530	\$21,435,936	\$40,445	Noxubee
\$0	\$494,371	\$80,988,673	\$418,708,755	1,675	\$44,242,683	\$26,414	Oktibbeha
\$1,735,491	\$3,705,225	\$95,484,634	\$486,581,158	1,059	\$45,253,188	\$42,732	Panola
\$0 \$0	\$921,990 \$0	\$130,969,736 \$65,692,035	\$568,056,932 \$378,400,678	1,395 351	\$35,003,844 \$46,075,910	\$25,092 \$131,270	Pearl River Perry
\$0	\$6,995,865	\$115,082,768	\$586,583,445	1,567	\$50,136,314	\$31,995	Pike
\$565	\$9,353,253	\$78,034,371	\$371,765,313	794	\$22,472,580	\$28,303	Pontotoc
\$218,492	\$16,763,313	\$62,739,452	\$330,067,531	1,001	\$18,300,915	\$18,283	Prentiss
\$82,414 \$0	\$15,183 \$19,876,411	\$9,329,328 \$564,279,658	\$41,591,460 \$2,693,981,315	257 5,195	\$2,965,162 \$217,770,186	\$11,538 \$41,919	Quitman Rankin
\$0	\$21,707,400	\$116,737,258	\$661,321,459	1,110	\$56,361,340	\$50,776	Scott
\$238,636	\$0	\$9,723,921	\$43,339,856	244	\$2,922,020	\$11,975	Sharkey
\$6,074	\$2,191,059	\$95,593,215	\$506,700,818	783	\$51,609,051	\$65,912	Simpson
\$140 \$0	\$0 \$2,658,060	\$76,108,762 \$42,360,592	\$400,453,347 \$196,324,305	427 535	\$42,005,500 \$13,121,370	\$98,374 \$24,526	Smith Stone
\$479,124	\$5,033,020	\$62,082,001	\$311,932,458	901	\$26,236,481	\$29,119	Sunflower
\$157,348	\$0	\$21,459,762	\$89,113,962	387	\$4,577,807	\$11,829	Tallahatchie
\$279,991	\$8,654,587	\$65,894,487	\$309,845,408	576	\$18,138,076	\$31,490	Tate
\$2,783,973	\$9,622,861	\$62,955,123	\$334,155,242	997	\$26,727,331	\$26,808	Tippah
\$0 \$376,339	\$20,877,371 \$6,663,856	\$85,052,816 \$64,882,487	\$480,734,056 \$389,292,169	606 426	\$37,793,688 \$44,768,013	\$62,366 \$105,089	Tishomingo Tunica
\$0	\$13,294,075	\$135,942,462	\$629,390,616	1,091	\$81,114,545	\$74,349	Union
\$436	\$0	\$27,332,584	\$144,745,254	400	\$5,310,471	\$13,276	Walthall
\$1,706,584	\$0	\$238,935,546	\$1,347,492,416	1,448	\$163,567,577	\$112,961	Warren
\$512,109 \$31,536	\$10,194,269 \$4,663,832	\$121,069,518 \$60,977,590	\$620,450,846 \$288,442,421	2,005 1,029	\$53,861,669 \$18,224,545	\$26,864 \$17,711	Washington Wayne
\$264,747	\$1,036,531	\$23,665,752	\$103,166,675	350	\$5,269,905	\$15,057	Webster
\$5,066,080	\$0	\$21,210,532	\$89,424,897	359	\$8,926,830	\$24,866	Wilkinson
\$158,045	\$2,597	\$56,283,070	\$285,457,468	673	\$28,051,914	\$41,682	Winston
\$12,068 \$0	\$15,990,676 \$18,493,196	\$40,812,986 \$81,523,041	\$217,741,855 \$444,649,301	473 748	\$8,021,367 \$32,392,493	\$16,958 \$43,305	Yalobusha Yazoo
\$54,880,841	\$827,563,737	\$10,637,269,778	\$55,896,278,748	100,406	\$5,251,105,508	\$52,299	Total
	evenue Annual Repor			•		•	

## Assessment of Real Property by Category Calendar Year 2022

				Building &			
Country	Class I Land	Class I	Cultivatable Land	Improvements on County Lands	Uncultivatible Lands	Urban Real Estate	Urban
County Adams	\$9,308,041	Improvements \$63,644,907	\$7,642,440	\$36,229,022	\$6,870,257	\$12,261,968	Improvements \$50,945,805
Alcorn	\$4,539,462	\$67,397,228	\$3,923,325	\$20,290,845	\$3,926,573	\$9,304,934	\$41,108,356
Amite	\$2,262,248	\$25,026,077	\$5,430,762	\$17,693,603	\$12,148,483	\$1,026,646	\$5,300,187
Attala Benton	\$4,627,819 \$1,074,529	\$35,112,609 \$12,765,275	\$4,589,878 \$4,136,148	\$11,311,772 \$6,999,612	\$10,842,646 \$3,499,210	\$4,832,751 \$832,596	\$15,943,996 \$3,389,312
Bolivar	\$10,161,010	\$61,214,970	\$50,888,829	\$31,429,907	\$2,838,025	\$18,372,220	\$54,894,187
Calhoun	\$2,025,070	\$26,054,208	\$4,648,472	\$11,295,215	\$6,736,259	\$2,171,554	\$12,734,966
Carroll	\$2,828,662	\$23,384,391	\$11,428,706	\$11,513,235	\$8,156,381	\$443,918	\$2,541,158
Chickasaw Choctaw	\$2,420,933 \$1,774,616	\$24,965,082 \$15,232,146	\$5,098,474 \$2,208,288	\$7,762,445 \$6,995,597	\$4,831,586 \$6,443,936	\$2,585,646 \$921,764	\$15,282,120 \$3,585,910
Claiborne	\$1,156,286	\$9,294,131	\$3,514,351	\$7,008,304	\$8,175,200	\$732,195	\$4,329,890
Clarke	\$3,439,514	\$30,539,179	\$4,288,118	\$11,791,343	\$10,054,856	\$2,673,027	\$10,036,057
Clay Coahoma	\$6,461,929 \$4,093,663	\$38,337,887 \$25,756,868	\$8,433,834 \$37,634,083	\$25,550,519 \$16,099,175	\$4,348,064 \$1,911,623	\$11,685,495 \$8,820,491	\$39,381,607 \$35,448,587
Cognoma	\$5,237,175	\$46,382,900	\$6,934,256	\$17,755,399	\$12,583,182	\$4,161,436	\$19,369,461
Covington	\$3,030,593	\$36,773,189	\$3,857,487	\$16,725,630	\$6,131,691	\$1,705,335	\$19,903,142
Desoto	\$153,077,043	\$679,414,070	\$24,356,671	\$17,448,130	\$1,440,093	\$156,657,624	\$504,290,887
Forrest Franklin	\$28,086,899 \$1,179,486	\$136,491,706 \$12,926,974	\$8,504,586 \$2,416,380	\$29,628,260 \$7,989,527	\$6,330,689 \$7,049,781	\$50,648,237 \$696,065	\$154,182,486 \$3,812,821
George	\$4,826,639	\$54,734,771	\$5,015,407	\$20,634,293	\$6,318,266	\$2,348,292	\$9,135,274
Greene	\$1,923,220	\$20,071,754	\$2,068,856	\$15,697,419	\$11,450,811	\$622,427	\$3,188,925
Grenada	\$8,386,178	\$50,104,985	\$5,511,416	\$13,366,677	\$3,872,727	\$9,555,416	\$37,525,884
Hancock Harrison	\$32,777,788 \$142,812,004	\$146,330,559 \$483,841,615	\$26,195,781 \$52,287,182	\$71,406,779 \$92,105,824	\$4,867,364 \$3,205,058	\$79,716,772 \$267,169,105	\$118,548,946 \$690,485,897
Hinds	\$120,764,928	\$384,033,504	\$19,676,554	\$37,555,020	\$12,633,329	\$190,109,753	\$469,524,098
Holmes	\$1,646,494	\$14,063,016	\$21,669,601	\$9,939,346	\$8,362,278	\$2,012,888	\$8,122,551
Humphreys	\$1,230,402	\$10,863,839	\$17,851,475	\$8,850,441	\$1,259,977	\$1,124,809	\$4,652,731
Issaquena	\$156,755	\$1,328,064	\$10,197,124	\$4,504,963	\$3,153,796 \$5,780,237	\$116,002	\$351,662
Itawamba Jackson	\$4,169,205 \$81,269,936	\$49,901,768 \$389,044,804	\$5,430,508 \$28,997,863	\$15,288,069 \$123,144,170	\$3,760,237 \$43,424,498	\$2,458,046 \$76,200,515	\$17,810,039 \$233,183,745
Jasper	\$3,201,798	\$32,146,666	\$4,809,263	\$16,607,965	\$10,280,898	\$2,100,452	\$10,405,879
Jefferson	\$755,640	\$9,287,465	\$3,492,546	\$8,585,413	\$9,269,859	\$467,813	\$2,771,056
Jefferson Davis	\$1,509,834	\$18,149,658	\$2,993,306	\$11,294,339	\$7,734,228	\$1,122,657	\$5,261,397
Jones Kemper	\$16,204,793 \$751,778	\$132,365,303 \$14,727,945	\$10,109,096 \$2,140,757	\$47,120,237 \$7,673,206	\$9,397,504 \$11,335,998	\$19,112,185 \$363,180	\$86,811,904 \$3,055,613
Lafayette	\$45,461,861	\$186,658,354	\$16,252,704	\$52,360,378	\$9,795,948	\$94,146,111	\$244,221,984
Lamar	\$33,818,106	\$194,496,820	\$28,825,522	\$74,501,137	\$7,663,652	\$32,852,216	\$88,082,550
Lauderdale	\$31,703,017	\$167,729,054	\$17,450,554	\$42,568,359	\$8,289,090	\$38,627,361	\$129,915,435
Lawrence Leake	\$1,798,002 \$3,530,149	\$23,398,376 \$33,341,531	\$3,323,497 \$3,855,351	\$16,305,542 \$17,418,867	\$6,813,151 \$7,927,313	\$1,174,063 \$4,536,726	\$5,509,954 \$12,781,053
Lee	\$52,483,640	\$254,363,762	\$13,446,555	\$69,708,763	\$6,025,726	\$81,030,761	\$216,082,390
Leflore	\$7,667,846	\$42,029,709	\$44,349,046	\$25,679,763	\$2,093,960	\$12,209,128	\$44,490,287
Lincoln	\$9,651,250	\$77,896,684	\$6,746,574	\$25,092,075	\$8,621,956	\$14,462,461	\$47,023,820
Lowndes Madison	\$21,283,319 \$133,129,339	\$126,665,408 \$566,239,207	\$17,202,631 \$45,144,680	\$115,149,308 \$109,795,128	\$4,063,551 \$9,191,464	\$26,482,583 \$129,004,172	\$77,739,222 \$375,455,919
Marion	\$5,280,677	\$45,874,341	\$5,921,719	\$17,160,108	\$8,129,358	\$7,658,566	\$21,435,998
Marshall	\$14,511,717	\$86,528,563	\$29,093,570	\$70,868,404	\$6,039,491	\$7,533,308	\$38,799,116
Monroe	\$10,109,125	\$69,047,649	\$8,541,225	\$17,642,767	\$8,441,912	\$7,868,192	\$28,761,731
Montgomery Neshoba	\$1,896,905 \$5,974,807	\$19,082,734 \$51,585,545	\$3,036,462 \$4,055,885	\$5,222,704 \$19,483,722	\$5,503,419 \$6,733,748	\$2,492,282 \$8,079,266	\$10,730,496 \$26,239,506
Newton	\$3,359,061	\$40,734,932	\$3,896,006	\$12,062,581	\$6,700,854	\$2,889,671	\$19,917,346
Noxubee	\$1,355,088	\$11,725,222	\$6,761,399	\$9,579,492	\$6,965,954	\$1,471,468	\$5,757,547
Oktibbeha	\$27,636,986	\$114,349,236	\$12,097,704	\$49,167,823	\$4,991,817	\$42,344,153	\$134,426,706
Panola Pearl River	\$11,178,333 \$19,243,507	\$58,005,332 \$128,671,005	\$20,947,962 \$19,372,056	\$18,761,702 \$55,157,861	\$5,989,793 \$10,861,565	\$9,713,829 \$14,330,936	\$41,768,695 \$49,394,754
Perry	\$1,927,483	\$21,447,374	\$2,158,798	\$8,197,733	\$5,962,212	\$1,302,664	\$4,459,758
Pike	\$13,401,702	\$60,475,448	\$6,188,158	\$29,904,798	\$11,954,664	\$18,875,513	\$50,088,621
Pontotoc	\$9,057,657	\$53,249,691	\$8,295,577	\$18,048,131	\$4,203,847	\$5,127,574	\$27,473,767
Prentiss Quitman	\$3,595,804 \$897,399	\$44,438,681 \$6,288,472	\$3,643,601 \$21,417,802	\$8,841,361 \$4,057,060	\$5,138,182 \$1,430,932	\$4,803,871 \$1,078,920	\$26,317,111 \$3,600,611
Rankin	\$119,411,624	\$559,544,602	\$52,487,417	\$95,492,597	\$7,738,020	\$146,930,939	\$351,420,917
Scott	\$3,803,226	\$41,527,119	\$5,411,657	\$22,008,285	\$5,451,415	\$5,951,590	\$34,364,049
Sharkey	\$575,617	\$5,117,224	\$17,266,433	\$3,672,963	\$1,050,007	\$876,949	\$4,047,012
Simpson Smith	\$4,926,263	\$45,093,797	\$5,244,864 \$2,949,582	\$32,339,354	\$8,751,402 \$7,672,617	\$6,493,179 \$1,464,521	\$23,288,171
Stone	\$2,469,687 \$4,412,991	\$33,599,506 \$34,450,865	\$3,820,694	\$15,820,555 \$13,263,592	\$5,221,483	\$4,645,531	\$6,614,861 \$15,795,993
Sunflower	\$3,441,351	\$29,952,244	\$45,869,871	\$11,736,316	\$1,543,910	\$8,423,731	\$33,276,214
Tallahatchie	\$1,458,962	\$13,401,786	\$37,391,775	\$9,494,966	\$4,669,500	\$1,267,620	\$21,865,835
Tate	\$18,246,224	\$72,482,163	\$11,514,400	\$4,988,895	\$2,735,973	\$5,492,603	\$18,375,518
Tippah Tishomingo	\$3,421,852 \$6,655,264	\$35,717,950 \$38,665,086	\$3,820,593 \$13,720,953	\$13,671,901 \$30,734,214	\$5,098,197 \$5,874,836	\$3,539,497 \$3,268,467	\$15,714,579 \$15,119,544
Tunica	\$1,719,016	\$10,524,198	\$36,189,106	\$64,499,076	\$1,443,942	\$560,567	\$2,730,703
Union	\$4,180,887	\$56,831,943	\$4,998,509	\$59,088,565	\$5,043,659	\$4,981,859	\$32,820,101
Walthall	\$2,717,054	\$28,090,798	\$3,625,465	\$15,468,079	\$5,360,178	\$1,076,743	\$5,210,302
Warren Washington	\$23,121,161 \$8,265,364	\$116,155,707 \$67,107,893	\$18,158,922 \$39,972,075	\$47,061,381 \$21,629,717	\$9,373,775 \$1,846,991	\$34,439,514 \$16,344,027	\$106,847,721 \$74,789,857
Wayne	\$3,698,626	\$41,350,013	\$39,972,075	\$17,225,472	\$10,359,017	\$6,023,497	\$74,769,637 \$17,191,627
Webster	\$2,631,774	\$23,423,864	\$3,193,092	\$7,507,747	\$5,746,807	\$3,206,978	\$9,817,398
Wilkinson	\$1,246,800	\$10,925,858	\$4,215,286	\$11,853,453	\$10,655,316	\$1,071,062	\$3,971,633
Winston	\$3,770,834	\$37,465,465	\$3,923,637	\$12,134,486	\$7,423,716	\$4,587,632	\$18,521,572
Yalobusha Yazoo	\$3,093,604 \$5,675,874	\$21,487,763 \$34,823,162	\$4,294,770 \$31,149,444	\$9,768,125 \$16,443,880	\$4,458,937 \$10,374,530	\$1,489,624 \$6,392,324	\$6,610,976 \$17,788,634
Total	\$1,368,069,205	\$7,023,771,649	\$1,123,513,908	\$2,243,930,887	\$574,093,150	\$1,783,758,463	\$5,263,974,130
5							Report Fiscal Year 20

## Assessment of Real Property by Category Calendar Year 2022

In Lieu						Total Acreage	
\$1,44,692 \$1,314,772 \$198,988,604 \$1,772,126,1100 12,231 237,000 Alcomo			Total Assessed		Number of	Subject to	
Section							
90		: 1 1					
\$31,811,481							
50							
50							
\$76,502,169 \$ \$22,401 \$ \$34,568,667 \$ \$543,487,311 \$ 1,005 \$ 27,401 \$ Carroll \$76,502,169 \$ \$ 50 \$ \$15,664,462 \$ \$342,780,438 \$ 9,457 \$ 242,538 \$ Chockey \$ 50 \$ \$184,538 \$ \$151,564,462 \$ \$327,780,438 \$ 9,457 \$ 242,538 \$ Chockey \$ 50 \$ \$184,538 \$ \$151,564,462 \$ \$327,780,438 \$ 9,457 \$ 242,538 \$ Chockey \$ 50 \$ \$184,538 \$ \$151,635,148 \$ 11,744,140 \$ 1,637 \$ 444,038 \$ Chockey \$ 50 \$ \$184,538 \$ \$151,035,148 \$ 11,744,140 \$ 1,157 \$ 444,038 \$ Chockey \$ 1,441,038 \$ 1,				a contract of the contract of			
\$78,502,199  \$90  \$15,506,1037							
50				a contract of the contract of			
\$ 50 \$28,856,021 \$75,678,115 \$017,749,260 \$16,576 \$44,036 \$Clarke \$9 \$130,338 \$131,338,372 \$1,062,19,954 \$10,981 \$226,951 \$Clay \$1,000,100 \$113,000 \$130,000 \$130,000 \$130,000 \$130,000 \$130,000 \$130,000 \$130,000 \$130,000 \$130,000 \$130,000 \$130,000 \$130,000 \$130,000 \$130,000 \$130,000 \$100,000						,	
50 5184,538 5134,383,373 51,065,216,245 13,159 525,252 Cabona 50 550,009 5130,001.01 5113,784,119 5930,576,200 72,187 463,388 Cocpitals 51,003,100 5112,784,119 5930,576,200 72,187 463,388 Cocpitals 51,003,100 5112,003,760 5112,784,119 5930,576,200 72,187 463,388 Cocpitals 51,003,760 512,003,760 5125,003,760 5125,003,760 5125,003,760 5125,003,760 5125,003,760 5125,003,760 5125,003,760 5125,003,760 5125,003,760 5125,003,760 5125,003,760 5100,102,402 5885,246,720 19,228 263,333 George 50 50 5103,012,402 5885,246,720 19,228 261,333 George 50 5103,012,402 5885,246,720 19,228 261,333 George 50 5103,012,402 5885,246,720 19,228 261,333 George 50 5103,012,402 5885,246,720 19,228 261,333 George 50 5103,012,402 5885,246,720 19,228 261,333 George 50 5103,012,402 5885,246,733 107 13,381 19,404 50 51,403,400 51,403,4							
Section	\$0	\$184,538				252,512	
90 50 50 588,127,007 5720,149,775 17,000 255,45 20 Desito 547,7141,831 5127,50115 51,711,71644 514,146,788 77,777 27,772 246,042 Desito 50 150,507,760 525,876,623 53,388,192,604 42,032 200,239 Foreset 150,507,507 50 510,507,507,507 510,507,507,507 510,507,507,507 510,507,507,507 510,507,507,507 510,507,507,507,507,507,507,507,507,507,50						,	
S47,141,331   S127,550,115   S1,711,376,644   S14,184,146,788   79,777   244,042   Desiron S							
\$ 50 \$ 536,071,034 \$ 2887,470,850 \$ 9,561 \$ 262,335 \$ Frankling \$ 50 \$ 530,4339 \$ 535,417,751 \$ 442,733,107 \$ 13,381 \$ 409,452 \$ Greened \$ 50 \$ 23,535,620 \$ 530,676,903 \$ 53,606,142,953 \$ 16,047 \$ 203,055 \$ Greened \$ 50 \$ 39,179,219 \$ 5489,023,208 \$ 33,857,161,165 \$ 52,260 \$ 222,102 \$ Harrison \$ 58,003,031 \$ 535,480,07 \$ 13,480,034 \$ 33,457,161,165 \$ 52,260 \$ 222,102 \$ Harrison \$ 58,003,031 \$ 535,480,07 \$ 13,480,034 \$ 33,457,161,165 \$ 52,260 \$ 224,102 \$ Harrison \$ 150,000 \$ 1							
\$ 50 \$394,39 \$55,477,575 \$4642,733,07 \$13,381 \$499,452 \$67 \$67 \$67 \$69 \$0 \$2,331,620 \$130,676,900 \$1,066,142,935 \$16,647 \$203,055 \$67 \$67 \$67 \$69 \$0 \$91,792,795 \$498,072,308 \$53,675,161,165 \$72,280 \$212,127 \$41,462				a contract of the contract of			
\$0 \$394,339 \$55,417,751 \$442,731,07 \$13,381 \$49,452 Greenic \$0 \$9,179,219 \$489,023,080 \$33,657,161,165 \$2,280 \$23,122 \$Hancoton \$0 \$9,179,219 \$489,023,080 \$33,657,161,165 \$2,280 \$23,122 \$Hancoton \$0 \$50,057 \$15,454,400 \$51,473,61,865 \$13,737,919,497 \$108,617 \$214,424 \$450,453 \$15,590 \$15,590 \$48,077 \$20,181 \$1 \$11,607 \$1,6							
\$ 5, 5, 5, 5, 5, 6, 5, 6, 5, 6, 6, 6, 6, 6, 6, 6, 6, 6, 6, 6, 7, 7, 1, 1, 1, 1, 1, 1, 1, 1, 1, 1, 1, 1, 1,							
\$8,030,051	\$0						
\$8,003,051 \$528,057 \$528,513 \$566,344,687 \$59 \$59 \$59 \$59,803,674 \$548,673,755 \$59,803,686 \$50 \$594,612 \$5101,422,484 \$586,331,378 \$616,618 \$308,900 \$1510,333,898 \$592,299,520 \$50 \$594,160 \$50 \$594,160 \$50 \$594,160 \$50 \$594,160 \$50 \$594,160 \$50 \$594,160 \$50,060 \$50 \$546,262,760 \$50 \$50 \$546,262,760 \$50 \$546,063,419 \$585,935,255 \$60,903,000 \$558,000 \$55							
50         \$528,813         \$66,344,687         \$946,637,755         \$15,800         448,072         Holmes           50         \$0         \$518,833,674         \$345,883,824         8,972         262,112         Humphreys           50         \$584,612         \$101,422,484         \$365,931,378         16,618         308,000         Izawana           50         \$17,033,899         \$992,299,520         \$8,185,214,100         \$87,226         \$51,492         Jackson           50         \$91,416         \$80,047,981         \$564,225,475         \$19,438         402,035         Jackson           50         \$0         \$84,605,419         \$254,323,860         8,335         319,098         Jefferson Davis           \$5,099,757         \$6,096,030         \$332,316,809         \$27,10,756,998         41,152         376,829         Jones           \$0         \$1,566,699         \$60,498,477         \$318,308,417         \$12,336         464,129         Jones           \$1,547,471         \$96,896         \$417,894,217         \$3,336,308         34,709         289,122         Lammer           \$314,471         \$96,896         \$417,894,217         \$3,336,31,80         34,709         289,122         Lammer           \$315,682						,	
50         S0         545,831,674         S345,883,264         8,972         220,112         Humphreys Issaquena           50         5584,612         5101,422,484         856,531,378         16,618         308,900         Itawamba           50         5584,612         5101,422,484         856,531,378         16,618         308,900         Itawamba           50         531,333,899         5992,299,520         856,826,484         83,335         319,098         Jackson           50         534,4629,792         520,509,757         50,096,030         532,318,690         5264,323,800         8,335         319,098         Jefferson Davis           50         50         548,665,419         538,595,525         41,611         23,757         Jefferson Davis           50         50         540,084,477         531,008,417         12,336         464,125         Kemper           50         53,569,690         5461,799,502         53,359,633,800         34,709         44,725         Kemper           51         53,569,690         5461,799,502         53,359,633,800         34,709         44,725         Kemper           51         54,712,22         53,684,712         53,745,755,747,555,477         44,709         42,724         42							
50         \$584,612         \$101,422,484         \$585,331,378         16,618         308,900         Itawamba           50         \$571,303,989         \$992,299,520         \$56,081         \$564,235,475         19,438         402,035         Jackson           50         \$50,096,030         \$344,697,972         \$264,332,3680         8,335         319,098         Jefferson           \$50         \$50,096,030         \$332,316,809         \$385,935,250         14,611         223,757         Jones           \$50         \$50,696,030         \$332,316,809         \$27,105,769,98         14,151         275,787         Jones           \$50         \$50,696,020         \$552,387,012         \$51,151,744,600         31,519         300,914         Laferterson Davis           \$50         \$51,556,499         \$441,796,502         \$3,339,633,680         347,09         289,122         Lamerer           \$51,568,471         \$966,896         \$437,584,223         \$334,411         \$966,686         \$437,584,237         \$3,582,018,187         \$45,833,333,333,179         Leake           \$10         \$41,222         \$33,442,212         \$681,811,743         \$16,333         \$35,170         Leake           \$1,682,202         \$13,389,616         \$708,713,415         \$57,	\$0	\$0					
50         \$17,033,989         \$992,299,520         \$81,85,214,100         87,226         \$351,402         Jackson           50         \$91,160         \$80,467,081         \$654,235,475         \$14,38         \$19,098         Jefferson           50         \$50         \$34,697,972         \$264,323,680         8,335         \$319,098         Jefferson           \$55,099,757         \$6,096,030         \$332,316,809         \$2,710,576,998         41,152         376,829         Jones           \$0         \$3,689,692         \$653,287,032         \$51,24,274,600         31,519         300,914         Lafayette           \$0         \$1,566,896         \$441,796,502         \$3,389,633,680         34,709         289,122         Lamar           \$34,471         \$966,896         \$437,584,237         \$3,382,018,187         46,584         393,363         Lauderdale           \$34,471         \$966,896         \$437,584,237         \$3,582,001,817         46,584         393,363         Lauderdale           \$31,688,022         \$13,889,616         \$768,713,145         \$54,742,554         44,225         246,763         Lee kee           \$1,682,02         \$13,889,616         \$570,873,134         \$13,254,764         425         246,763         Lee							
50         \$914,160         \$80,467,081         \$564,235,475         \$19,438         402,035         Japper           50         \$5         \$0         \$48,065,419         \$385,935,250         \$14,611         253,757         Jones           \$5         \$0         \$60,060,00         \$33,2116,809         \$32,710,576,998         \$11,552         376,829         Jones           \$5         \$0         \$60,060,00         \$33,2116,809         \$27,101,576,998         \$11,552         376,829         Jones           \$0         \$3,689,692         \$565,287,002         \$3,389,631,680         34,709         289,122         Lameral           \$334,471         \$966,896         \$437,584,237         \$3,582,018,187         46,84         393,363         Laudrafe           \$351,683         \$0         \$58,674,268         \$475,141,1996         \$12,965         270,755         Lawrence           \$1,682,202         \$13,389,616         \$708,713,415         \$57,477,535,417         \$43,425         \$248,763         Leeke           \$9,784,002         \$13,373,817         \$399,407,841         \$51,567,707,693         \$25,739,402         \$1,004         \$399,907,841         \$1,004         \$399,909         Leffore           \$9,789,6023         \$77,470,015						,	
50         \$0         \$34,029,792         \$264,323,680         8,335         319,098         Jefferson Davis           \$55,099,757         \$6,096,030         \$332,316,809         \$287,075,76,998         41,152         376,829         Jones           \$0         \$3,689,692         \$652,587,032         \$5,124,274,600         31,519         306,914         Lafayette           \$0         \$3,689,692         \$652,587,032         \$5,124,274,600         31,519         306,914         Lafayette           \$334,471         \$966,896         \$437,584,237         \$3,389,010,1817         46,584         393,363         Lauderdale           \$334,471         \$966,896         \$437,584,237         \$3,382,001,817         46,584         393,363         Lawrence           \$351,682         \$51,682,202         \$13,883,4616         \$5747,515,5147         46,584         393,470         Leake           \$1,682,202         \$13,883,4616         \$5747,4195         \$5747,515,417         43,425         248,763         Leake           \$1,682,202         \$13,889,616         \$5190,482,485         \$1,371,633,580         17,014         399,499         Leffore           \$5,981,865         \$7,601,111         \$1,385,476,905         \$1,371,633,80         17,017,0763         32,273,							
\$5,099,757 \$5,099,757 \$5,099,757 \$5,099,757 \$5,099,757 \$5,099,757 \$5,099,757 \$5,099,757 \$5,099,757 \$5,099,757 \$5,099,757 \$5,099,757 \$5,099,757 \$5,099,759,759,759 \$5,099,759,759 \$5,099,759	\$0	\$0					
50         \$ 34,048,477         \$ 319,038,417         12,336         446,126         Kemper           50         \$ 35,689,692         \$ 562,587,032         \$ 51,247,246,600         31,519         306,914         Lafayette           \$ 534,471         \$ 966,896         \$ 547,794,237         \$ 3,839,633,680         34,709         289,122         Lamar           \$ 535,681         \$ 0         \$ 558,674,268         \$ 5475,141,996         12,965         270,755         Lawrence           \$ 0         \$ 543,1222         \$ 83,842,212         \$ 581,811,743         16,883         333,170         Leake           \$ 1,682,202         \$ 513,889,616         \$ 708,713,415         \$ 5,5747,535,417         43,425         248,763         Leake           \$ 0         \$ 23,277,991         \$ 131,818,817,33         \$ 137,1633,580         17,014         39,499,499         Leflore           \$ 9,784,002         \$ 13,073,817         \$ 399,407,845         \$ 3,1567,076,933         \$ 25,739         351,393         Lincoin           \$ 9,915,885         \$ 37,601,111         \$ 1,385,476,905         \$ 11,567,684,522         \$ 56,526         401,254         Amarion           \$ 43,799,623         \$ 577,470,015         \$ 374,643,807         \$ 2,234,433,409         \$ 2,814         40,167		•					
\$0 \$1,586,499 \$641,796,502 \$3,88,033,680 \$14,709 \$289,122 Lamar \$334,471 \$966,896 \$437,584,237 \$3,582,001,817 \$46,584 \$193,363 Lauderdale \$351,683 \$0 \$586,674,268 \$477,141,996 \$12,965 \$270,755 Lawrence \$5,51,682,202 \$13,889,616 \$708,713,415 \$5,747,415,961 \$248,753 \$170 Leake \$0 \$2,377,991 \$180,807,730 \$1,371,633,580 \$170,114 \$359,499 Leftore \$0 \$987,665 \$190,482,485 \$15,617,076,693 \$25,739 \$31,973 Lincoln \$59,784,002 \$1,037,817 \$599,407,841 \$31,563,580 \$170,114 \$359,499 Leftore \$0 \$987,665 \$1,037,817 \$599,407,841 \$31,586,416 \$707,693 \$25,739 \$31,973 Lincoln \$59,784,002 \$1,037,817 \$519,940,784 \$31,558,81,363 \$31,719 \$276,883 Lowndes \$9,915,885 \$7,601,111 \$1,385,476,905 \$11,567,684,522 \$16,526 \$401,254 \$Madison \$43,796,623 \$77,470,015 \$374,643,807 \$51,537,844,503 \$25,814 \$440,167 \$Marshall \$777,910 \$2,340,992 \$153,529,503 \$12,839,4459 \$15,527,844,503 \$25,814 \$440,167 \$Marshall \$777,910 \$2,340,992 \$153,529,503 \$12,839,445,993 \$28,539 \$401,734 \$251,714 \$Montgomery \$50 \$1,243,168 \$122,395,447 \$101,446,5370 \$10,724 \$251,714 \$Montgomery \$50 \$51,243,168 \$122,395,447 \$101,446,5370 \$10,724 \$251,714 \$Noxubee \$50 \$51,243,168 \$122,395,447 \$101,446,5370 \$10,724 \$251,740 \$Noxubee \$50 \$13,417,33 \$191,033,076 \$799,870,870 \$10,226 \$400,124 \$400,140 \$10							
\$334.471 \$966,896 \$437,584,237 \$3,582,001,817 \$45,584 \$393,363 Lauderdale \$351,683 \$0 \$58,674,268 \$475,141,996 \$12,965 \$270,755 Lawrence \$1,000 \$451,222 \$83,842,212 \$681,811,743 \$16,833 \$33,170 Leake \$1,682,202 \$13,889,616 \$708,713,1415 \$55,747,535,417 \$43,425 \$248,763 Leeke \$1,682,202 \$13,889,616 \$708,713,1415 \$55,747,535,417 \$43,425 \$248,763 Leeke \$1,682,202 \$1,037,817 \$399,407,841 \$31,155,881,363 \$17,014 \$359,499 Leftore \$1,000 \$							
\$351,683 \$ 0 \$\$6,74,268 \$ \$475,141,996 \$ 12,965 \$ 270,755 \$ Lawrence \$ 50 \$ \$451,222 \$ \$681,842,212 \$ \$681,811,743 \$ 16,833 \$ 33,170 \$ Leake \$ 51,682,202 \$ 513,889,616 \$ \$708,713,415 \$ \$57,747,935,417 \$ 43,425 \$ 248,763 \$ Lee \$ 50 \$ \$23,77,991 \$ \$180,897,730 \$ 51,374,633,580 \$ 12,079 \$ 351,953 \$ Lincoln \$ 59,784,002 \$ 51,037,817 \$ \$399,407,841 \$ 53,155,881,363 \$ 31,719 \$ 276,883 \$ Lowndes \$ 9,9915,885 \$ 57,601,111 \$ 51,385,476,905 \$ 511,567,604,522 \$ 56,526 \$ 401,254 \$ Madison \$ 50 \$ \$239,004 \$ \$111,699,801 \$ \$511,567,604,522 \$ 56,526 \$ 401,254 \$ Madison \$ \$43,799,623 \$ 577,401,015 \$ \$374,643,807 \$ \$ 28,844,30,963 \$ 25,814 \$ 440,167 \$ Marshall \$ \$775,910 \$ \$ 23,40,992 \$ \$153,529,503 \$ \$ 1,887,384,599 \$ 28,559 \$ 433,749 \$ Monroe \$ \$ 50 \$ \$ 547,965,002 \$ \$ 589,693,740 \$ 10,734 \$ 251,714 \$ Montgomery \$ 50 \$ \$ 51,243,168 \$ 5123,395,647 \$ \$ 51,044,456,370 \$ 19,990 \$ 320,034 \$ Neshoba \$ 22,373,125 \$ \$ 0 \$ \$91,933,576 \$ \$ 579,807,470 \$ 110,626 \$ 420,124 \$ Noxubee \$ 50 \$ \$ 5700,019 \$ \$ 544,316,189 \$ \$ 5339,016,650 \$ 10,226 \$ 420,124 \$ Noxubee \$ 50 \$ \$ 51,821,191 \$ \$ 5168,166,837 \$ \$ 51,351,843,475 \$ 24,592 \$ 397,047 \$ Panola \$ 50 \$ \$ 51,821,191 \$ \$ 5168,166,837 \$ \$ 51,351,843,475 \$ 24,592 \$ 397,047 \$ Panola \$ 50 \$ \$ 51,321,191 \$ \$ 5168,166,837 \$ \$ 51,351,843,475 \$ 24,592 \$ 397,047 \$ Panola \$ 50 \$ \$ 51,341,173 \$ \$ 5191,023,007 \$ \$ 51,351,843,475 \$ 24,592 \$ 397,047 \$ Panola \$ 50 \$ \$ 51,341,173 \$ 5191,023,007 \$ \$ 51,597,144,79 \$ 20,066 \$ 302,833 \$ Pontotoc \$ 50 \$ \$ 51,341,173 \$ \$ 5191,023,007 \$ \$ 51,597,144,79 \$ 20,066 \$ 302,833 \$ Pontotoc \$ 50 \$ \$ 51,341,173 \$ \$ 5191,023,007 \$ \$ 51,597,144,79 \$ 20,066 \$ 302,833 \$ Pontotoc \$ 50 \$ \$ 51,243,066 \$ 5120,625,997 \$ \$ 595,024,909 \$ 21,330 \$ 224,254 \$ Quitman \$ 50 \$ \$ 51,345,614 \$ 51,351,337,337 \$ 511,227,0316 \$ 4,999 \$ 20,327 \$ Sharkey \$ 50 \$ \$ 51,345,614 \$ 51,551,337,337 \$ 511,227,0316 \$ 4,999 \$ 20,327 \$ Sharkey \$ 50 \$ \$ 51,366,609 \$ 51,506,609,176 \$ 50,000,508 \$ 513,629 \$ 518,620,509 \$ 513,629 \$ 511,606 \$ 5120,625,997 \$ 595,024,909 \$ 21,330 \$ 22,49,675 \$ 9 1,406,400 \$ 518,600							
\$1,682,02 \$13,889,616 \$708,713,415 \$574,735,3417 \$43,425 \$248,763 Leeke \$50 \$2,377,991 \$180,897,730 \$1,371,633,580 \$17,014 \$399,499 Leftore \$50 \$987,665 \$190,482,485 \$1,561,707,693 \$25,739 \$351,953 Lincoln \$9,784,002 \$1,037,817 \$399,407,841 \$3,155,881,363 \$31,719 \$276,883 Lowndes \$9,915,885 \$7,601,111 \$1,385,476,905 \$11,567,684,522 \$6,526 \$401,254 \$Madison \$9,915,885 \$7,601,111 \$1,385,476,905 \$11,567,684,522 \$6,526 \$401,254 \$Madison \$9,915,885 \$7,601,111 \$1,385,476,905 \$11,567,684,522 \$6,526 \$401,254 \$Madison \$9,795,915,885 \$7,601,111 \$1,385,476,905 \$11,567,684,522 \$6,526 \$401,254 \$Madison \$9,795,915,875,910 \$2,340,992 \$153,529,503 \$1,287,384,599 \$28,559 \$433,749 \$Monroe \$50 \$50 \$47,470,515 \$374,643,807 \$2,383,4430,963 \$2,814 \$440,167 \$Marshall \$7,775,910 \$2,340,992 \$153,529,503 \$1,287,384,599 \$28,559 \$433,749 \$Monroe \$50 \$50 \$47,965,002 \$3389,693,740 \$10,734 \$251,714 \$Montgomery \$50 \$1,243,168 \$123,395,647 \$1,014,456,370 \$19,990 \$320,034 \$Neshods \$2,373,125 \$50 \$91,933,576 \$759,870,470 \$17,672 \$345,694 \$Newton \$50 \$3,652,319 \$388,666,744 \$3,064,365,410 \$24,344 \$240,420 \$00,0410 \$50 \$31,821,191 \$168,186,87 \$13,181,473 \$24,592 \$397,047 \$Panhal \$50 \$31,821,191 \$168,186,87 \$13,181,473 \$24,592 \$397,047 \$Panhal \$50 \$31,473 \$191,023,077 \$1,519,714,479 \$26,641 \$241,020 \$Pike \$50 \$31,243,669 \$98,021,860 \$81,347,241 \$1,493 \$233,007 \$Perry \$50 \$33,230,679 \$128,686,923 \$1,086,560 \$10,226 \$300,2583 \$Pontotoc \$50 \$12,430,669 \$89,021,860 \$81,147,249 \$20,0327 \$harkey \$50 \$13,472,41 \$1,381,373,375 \$11,727,270,316 \$79,220 \$425,458 \$Rankin \$50 \$51,2570 \$18, 137,373,375 \$11,727,270,316 \$79,220 \$425,458 \$Rankin \$50 \$51,2570 \$18, 137,378,377 \$11,272,770,316 \$79,220 \$425,458 \$Rankin \$50 \$51,2570 \$18, 137,378,377 \$11,272,770,316 \$79,220 \$425,458 \$Rankin \$50 \$51,2570 \$18, 137,378,375 \$11,272,770,316 \$79,220 \$425,458 \$Rankin \$50 \$51,2570 \$31,788,299 \$11,260,375 \$11,260,375 \$11,260,375 \$11,260,375 \$11,260,375 \$11,260,375 \$11,260,375 \$11,260,375 \$11,260,375 \$11,260,375 \$11,260,375 \$11,260,375 \$11,260,375 \$11,260,375 \$11,260,375 \$11,260,3							
\$1,682,202 \$13,889,616 \$708,713,415 \$5,747,535,417 43,425 \$248,763 \$Lec   \$0 \$2,377,991 \$180,887,730 \$1371,633,580 \$17,014 \$359,499 \$Leftore   \$0 \$987,665 \$190,482,485 \$1,561,707,693 \$25,739 \$351,953 \$Lincoln   \$9,784,002 \$1,037,817 \$399,407,841 \$33,155,881,363 \$31,719 \$276,883 \$Lowndes   \$9,915,885 \$7,601,111 \$1,385,476,905 \$11,567,684,522 \$5,526 \$401,224 \$Madison   \$50 \$239,034 \$111,699,801 \$915,133,340 \$20,345 \$326,445 \$Marion   \$53,799,623 \$77,470,015 \$374,643,807 \$2,834,430,963 \$2,8814 \$40,167 \$Marshall   \$775,910 \$2,340,992 \$153,529,503 \$1,287,384,599 \$28,559 \$433,749 \$Monroe   \$0 \$0 \$1,243,168 \$123,395,647 \$1,014,456,370 \$19,900 \$320,034 \$Neshoba   \$2,373,125 \$0 \$51,333,576 \$579,870,470 \$17,672 \$345,694 \$Newton   \$50 \$5700,019 \$44,316,189 \$339,016,650 \$10,226 \$420,124 \$Noxubee   \$50 \$3,652,319 \$388,666,744 \$53,064,365,410 \$24,344 \$240,420 \$Oktibbeha   \$50 \$51,821,191 \$1368,186,637 \$1,351,843,475 \$24,592 \$37,047 \$Panola   \$50 \$513,4173 \$191,023,077 \$1,519,714,479 \$28,061 \$241,020 \$Pear River   \$50 \$33,230,679 \$128,666,923 \$106,560,9176 \$20,206 \$302,583 \$Pontoto   \$50 \$51,243,069 \$98,021,680 \$813,147,290 \$11,499 \$203,327 \$hrits   \$50 \$51,243,069 \$98,021,680 \$813,147,290 \$13,100 \$24,485 \$Quittma   \$50 \$51,243,069 \$58,021,680 \$813,147,290 \$13,180 \$24,485 \$Quittma   \$50 \$51,243,069 \$58,021,680 \$813,147,290 \$13,180 \$24,485 \$Quittma   \$50 \$51,243,069 \$58,021,680 \$813,147,290 \$13,180 \$244,050 \$Quitte   \$50 \$51,243,069 \$58,021,680 \$813,147,290 \$13,180 \$244,855 \$Quittma   \$50 \$51,243,069 \$58,021,680 \$813,147,290 \$13,190 \$244,855 \$Quittma   \$50 \$51,243,069 \$58,021,680 \$813,147,290 \$13,190 \$244,855 \$Quittma   \$50 \$51,243,069 \$58,024,680 \$813,147,290 \$13,180 \$244,855 \$Quittma   \$50 \$51,243,069 \$81,624,778 \$51,559,879,970 \$1,500 \$24,485 \$Quittma   \$50 \$51,243,098 \$135,260,673 \$51,244,488 \$209,500 \$13,300 \$244,855 \$Muittm							
50         5987,665         5190,482,485         51,561,707,693         25,739         331,933         Lincoln           59,784,002         \$1,037,817         \$339,407,841         \$315,581,363         31,719         276,883         Lowndes           \$9,915,885         \$7,601,111         \$1,385,476,905         \$11,567,684,522         56,526         401,254         Madison           \$43,799,623         \$77,470,015         \$374,643,807         \$2,384,430,963         25,814         440,167         Marshall           \$775,910         \$2,340,992         \$153,529,503         \$1,283,384,599         28,559         433,749         Monroe           \$0         \$1,243,168         \$123,395,647         \$1,014,465,370         19,990         320,034         Neshoba           \$2,373,125         \$0         \$5700,019         \$44,316,189         \$339,016,650         10,226         420,124         Noxubee           \$0         \$3,652,319         \$388,666,744         \$3,064,365,410         24,344         240,420         Oktibbeha           \$0         \$17,442         \$297,209,126         \$2,474,246,291         45,109         469,505         Pearl River           \$0         \$134,173         \$191,023,077         \$1,519,174,479         28,061         241,02	\$1,682,202						
\$9,784,002 \$1,037,817 \$399,407,841 \$3,155,881,363 \$1,719 \$276,883 \$Lowndes \$9,915,885 \$7,601,111 \$1,385,476,905 \$11,567,684,522 \$6,526 \$401,254 \$Madison \$63,799,623 \$77,470,015 \$374,643,807 \$2,834,430,963 \$2,814 \$40,167 \$Marshall \$775,910 \$2,340,992 \$153,529,503 \$1,287,384,599 \$28,559 \$433,749 \$Monroe \$0 \$1,243,168 \$123,395,647 \$1,014,456,370 \$19,990 \$30,034 \$Neshoba \$22,373,125 \$0 \$91,933,576 \$759,870,470 \$17,672 \$345,694 \$Newton \$0 \$700,019 \$44,316,189 \$339,016,650 \$10,226 \$420,124 \$Notubee \$0 \$1,821,191 \$168,186,837 \$1,351,843,475 \$24,592 \$370,047 \$Panola \$0 \$177,442 \$297,209,126 \$2,474,248,91 \$45,109 \$49,555 \$Part River \$50 \$134,173 \$191,023,077 \$1,519,714,479 \$28,061 \$214,00 \$98,00 \$134,173 \$191,023,077 \$1,519,714,479 \$28,061 \$214,00 \$98,00 \$13,230,679 \$183,347,241 \$1,331,373,375 \$1,055,609,176 \$2,026 \$30,238 \$Pantoto \$50 \$13,243,069 \$98,021,880 \$813,147,290 \$11,493 \$233,007 \$Perry \$0 \$13,243,069 \$98,021,880 \$813,147,290 \$11,493 \$233,007 \$Perry \$0 \$12,300,679 \$128,686,923 \$1,065,609,176 \$2,026 \$30,2583 \$Pantoto \$50 \$12,43,049 \$98,021,880 \$813,147,290 \$11,493 \$233,007 \$Perry \$0 \$124,306,99 \$98,021,880 \$813,147,290 \$11,493 \$233,007 \$Perry \$0 \$13,243,049 \$98,021,880 \$813,147,290 \$11,493 \$233,007 \$Perry \$0 \$124,306 \$98,021,880 \$813,147,290 \$11,493 \$233,007 \$Perry \$0 \$124,306 \$98,021,880 \$813,147,290 \$11,493 \$233,007 \$Perry \$0 \$124,306 \$98,021,880 \$813,147,290 \$11,493 \$233,007 \$Perry \$1,494 \$1,597,494 \$1,597,597 \$237,668,17 \$4,949 \$20,327 \$harkey \$0 \$14,243 \$1,351,373,357 \$11,272,270,316 \$79,220 \$425,458 \$Rankin \$0 \$192,570 \$32,798,775 \$237,668,17 \$4,949 \$20,327 \$harkey \$0 \$16,650 \$10,650 \$14,273 \$1,351,373,357 \$11,272,270,316 \$79,220 \$24,545 \$Rankin \$0 \$14,2567 \$81,665 \$10,650,997 \$95,5224,999 \$21,380 \$241,656 \$14,397 \$14,445 \$1,351,373,357 \$15,275,685 \$14,390 \$24,254 \$1 \$1,351,373,357 \$15,275,685 \$11,390,390 \$242,545 \$14,440 \$1,350,390 \$242,545 \$14,440 \$1,350,390 \$242,545 \$14,440 \$1,350,390 \$242,545 \$14,440 \$1,350,390 \$242,545 \$14,440 \$1,350,390 \$242,545 \$14,440 \$1,350,390 \$242,545 \$14,440 \$1,350,390 \$242,545							
59,915,885         \$7,601,111         \$1,385,476,905         \$11,567,684,522         56,526         401,254         Madison           \$43,799,623         \$77,470,015         \$374,643,807         \$2,834,430,963         25,814         440,167         Marshall           \$775,910         \$2,340,992         \$153,529,503         \$1,287,384,599         28,559         433,749         Monroe           \$0         \$1,243,168         \$123,395,647         \$1,014,456,370         19,990         320,034         Neshoba           \$2,373,125         \$0         \$91,933,576         \$759,870,470         17,672         345,694         Newton           \$0         \$500,019         \$44,316,189         \$339,016,650         10,226         420,124         Noxubee           \$0         \$3,652,319         \$388,666,744         \$3,064,365,410         24,344         240,420         Oktibbeha           \$0         \$1,821,191         \$168,186,837         \$1,351,843,475         24,592         397,047         Panola           \$0         \$15,21,141         \$168,186,837         \$1,351,843,475         24,592         397,047         Panola           \$0         \$18,21,173         \$169,022         \$1,351,843,475         24,592         397,047         Panola							
\$43,799,623							
\$775,910 \$2,340,992 \$153,529,503 \$1,287,384,599 28,559 433,749 Monroe \$0 \$1,243,168 \$123,395,647 \$1,014,456,370 10,734 251,714 Montgomery \$0 \$1,243,168 \$123,395,647 \$1,014,456,370 17,672 345,694 Newton \$0 \$700,019 \$44,316,189 \$339,016,650 10,226 420,124 Noxubee \$0 \$3,652,319 \$388,666,744 \$3,064,365,410 24,344 240,420 Oktibbeha \$0 \$17,742 \$297,209,126 \$2,474,248,291 45,109 469,505 Pearl River \$0 \$134,173 \$191,023,077 \$1,519,714,479 \$24,500 \$134,173 \$191,023,077 \$1,519,714,479 \$28,061 241,020 Pike \$0 \$33,063,365,410 \$20,266 302,583 Pontotic \$0 \$3,230,679 \$128,686,923 \$1,821,419 \$1,449,419,419,419,419,419,419,419,419,41							
\$0 \$1,243,168 \$123,395,647 \$1,014,456,370 19,990 320,034 Neshoba \$2,373,125 \$0 \$91,933,576 \$759,870,470 17,672 345,694 Newton \$3,053,352,319 \$388,666,744 \$33,064,365,410 \$24,344 \$240,420 Oktibbeha \$0 \$1,821,191 \$168,186,837 \$1,351,843,475 \$24,592 397,047 Panola \$0 \$1,821,191 \$168,186,837 \$1,351,843,475 \$24,592 397,047 Panola \$0 \$1,821,191 \$168,186,837 \$1,351,843,475 \$24,592 397,047 Panola \$0 \$1,77,442 \$297,209,126 \$2,474,248,291 \$45,109 \$499,505 Pearl River \$0 \$0 \$134,173 \$191,023,077 \$1,519,714,479 \$28,061 \$241,020 Pike \$0 \$33,230,679 \$128,686,923 \$1,065,609,176 \$20,206 \$302,583 Pontotoc \$0 \$1,243,069 \$98,021,680 \$813,147,290 \$18,127 \$249,675 Pentits \$0 \$13,243,069 \$98,021,680 \$813,147,290 \$18,127 \$249,675 Pentits \$0 \$18,347,241 \$13,513,133,137 \$11,272,270,316 \$79,220 \$425,858 Rankin \$0 \$18,347,241 \$13,151,373,357 \$11,272,270,316 \$79,220 \$425,858 Rankin \$0 \$22,108,656 \$120,625,997 \$955,224,909 \$21,380 \$281,066 \$cctt \$56,851,250 \$18 \$132,988,298 \$1,053,398,239 \$21,303 \$351,047 \$impson \$23,315,652 \$0 \$72,906,981 \$607,534,724 \$16,941 \$25,935 \$mith \$0 \$79,520 \$81,629 \$81,624,778 \$66,951,500 \$13,629 \$81,624,778 \$673,705,296 \$13,830 \$21,026 \$500 \$500 \$572,906,981 \$607,534,724 \$16,941 \$25,935 \$mith \$0 \$75,255,983 \$141,41,418 \$646,959,508 \$11,520 \$391,878 \$Tallahatchic \$0 \$75,525,983 \$141,41,418 \$646,959,508 \$11,520 \$391,878 \$Tallahatchic \$0 \$75,525,983 \$141,41,418 \$646,959,508 \$11,520 \$391,878 \$Tallahatchic \$0 \$51,755,683 \$122,42,291 \$859,756,866 \$6,447 \$272,597 \$11,016 \$53,119,400 \$178,726,184 \$13,944,85,899 \$19,993 \$243,781 \$11,010 \$234,178 \$10,000 \$173,757 \$11,972,775,775 \$20,906,981 \$15,000 \$391,945,000 \$13,473 \$10,000 \$170,007 \$23,178 \$71 \$100 \$234,178 \$10,000 \$170,57 \$21,100 \$234,178 \$10,000 \$170,57 \$21,100 \$234,178 \$10,000 \$20,000,988 \$135,206,735 \$11,012,683,528 \$10,500,484 \$20,000 \$24,854 \$40,000 \$24,854 \$40,000 \$24,854 \$40,000 \$24,854 \$24,000 \$24,854 \$24,000 \$24,854 \$24,000 \$24,854 \$24,000 \$24,854 \$24,000 \$24,854 \$24,000 \$24,854 \$24,000 \$24,854 \$24,000 \$24,854 \$24,000 \$24,854 \$24,000 \$24,854 \$24,000 \$24,854							
\$2,373,125 \$0 \$1,243,168 \$123,395,647 \$1,014,456,370 19,990 320,034 Neshoba \$2,373,125 \$0 \$0 \$91,933,576 \$759,870,470 17,672 345,694 Newton \$0 \$700,019 \$44,316,189 \$339,016,650 10,226 420,124 Noxubee \$0 \$3,652,319 \$388,666,744 \$3,064,365,410 \$24,344 \$240,420 Oktibbeha \$1,000 \$1,821,191 \$168,186,837 \$1,351,843,475 \$24,592 \$397,047 Panola \$1,000 \$177,442 \$297,209,126 \$2,474,248,291 \$45,109 \$49,505 Pearl River \$0 \$0 \$134,173 \$191,023,077 \$1,519,714,479 \$28,061 \$241,020 Pike \$0 \$33,230,679 \$128,686,923 \$1,065,609,176 \$20,206 \$302,583 Pontotoc \$0 \$1,243,069 \$98,021,680 \$813,147,290 \$18,127 \$249,675 Prentiss \$0 \$30,347 \$38,801,943 \$282,629,501 \$8,309 \$242,854 Quitman \$0 \$318,347,241 \$1,331,373,357 \$11,272,270,316 \$79,220 \$425,458 Rankin \$0 \$318,347,241 \$1,331,347,357 \$11,272,270,316 \$79,220 \$425,458 Rankin \$0 \$318,347,241 \$1,331,347,357 \$11,272,270,316 \$79,220 \$425,458 Rankin \$0 \$318,347,241 \$1,331,347,357 \$11,272,270,316 \$79,220 \$425,458 Rankin \$0 \$316,347 \$13,347,441 \$1,341,341,341,341,341,341,341,341,341,34							
\$0 \$700,019 \$44,316,189 \$339,016,650 10,226 420,124 Noxubee \$0 \$3,652,319 \$388,666,744 \$3,064,365,410 24,344 240,420 Oktibbeha \$0 \$1,821,191 \$168,186,837 \$1,351,843,475 24,592 397,047 Panola \$0 \$177,442 \$297,209,126 \$2,474,248,291 45,109 469,505 Pearl River \$0 \$0 \$177,442 \$297,209,126 \$2,474,248,291 45,109 469,505 Pearl River \$0 \$0 \$134,173 \$191,023,077 \$1,519,714,479 28,061 241,020 Pike \$0 \$3,230,679 \$128,686,923 \$1,065,609,176 20,206 302,583 Pontotoc \$0 \$1,243,069 \$98,021,680 \$813,147,290 18,127 249,675 Prentiss \$0 \$3,243,069 \$98,021,680 \$813,147,290 18,127 249,675 Prentiss \$0 \$3,434,049 \$98,021,680 \$813,147,290 18,127 249,675 Prentiss \$0 \$3,443,049 \$98,021,680 \$813,147,290 18,127 249,675 Prentiss \$0 \$3,447,241 \$1,351,373,357 \$11,272,270,316 79,220 425,458 Rankin \$0 \$183,347,241 \$1,351,373,357 \$11,272,270,316 79,220 425,458 Rankin \$0 \$192,570 \$32,798,775 \$237,626,817 4,949 200,327 \$5harkey \$6,851,250 \$18 \$132,988,298 \$1,053,398,239 21,380 281,066 \$cott \$0 \$192,570 \$32,798,775 \$237,626,817 4,949 200,327 \$5harkey \$6,851,250 \$18 \$132,988,298 \$1,053,398,239 21,303 351,047 \$1mpson \$2,315,652 \$0 \$0 \$72,906,981 \$607,534,724 \$4,949 200,327 \$5harkey \$6,851,250 \$18 \$132,988,298 \$1,053,398,239 21,303 351,047 \$1mpson \$2,315,652 \$0 \$58,3734 \$89,614,178 \$646,995,508 \$15,002 \$91,878 \$141,361,759 \$1,244,831,556 \$17,100 234,178 \$1418atchie \$0 \$56,51,756,83 \$141,361,759 \$1,244,831,556 \$17,100 234,178 \$1418atchie \$0 \$5,175,683 \$12,284,291 \$859,756,866 6,447 \$272,597 \$11,010 \$0 \$51,175,683 \$12,284,291 \$859,756,866 6,447 \$272,597 \$11,010 \$0 \$172,577 \$11,010 \$0 \$172,577 \$11,010 \$0 \$172,577 \$11,010 \$0 \$172,577 \$11,010 \$0 \$172,577 \$11,010 \$0 \$172,577 \$11,010 \$0 \$172,577 \$11,010 \$0 \$172,577 \$11,010 \$0 \$172,577 \$11,010 \$0 \$172,577 \$11,010 \$0 \$172,577 \$11,010 \$0 \$172,577 \$11,010 \$0 \$172,577 \$11,010 \$0 \$172,577 \$11,010 \$0 \$172,577 \$11,010 \$0 \$172,577 \$11,010 \$0 \$172,577 \$11,010 \$11,010 \$0 \$172,575 \$11,010 \$11,010 \$11,010 \$11,010 \$11,010 \$11,010 \$11,010 \$11,010 \$11,010 \$11,010 \$11,010 \$11,010 \$11,010 \$11,010 \$11,010 \$11,010 \$11,010 \$11,0	\$0	\$1,243,168	\$123,395,647	\$1,014,456,370	19,990	320,034	
\$0 \$3,652,319 \$388,666,744 \$3,064,365,410 24,344 240,420 Oktibbeha \$0 \$11,821,191 \$168,186,837 \$1,351,843,475 24,592 397,047 Panola \$0 \$177,442 \$297,209,126 \$2,474,248,291 45,109 469,505 Pearl River \$0 \$0 \$50 \$45,456,022 \$380,927,810 11,493 233,007 Perry \$0 \$134,173 \$191,023,077 \$1,519,714,479 88,061 241,020 Pike \$0 \$3,230,679 \$128,686,923 \$1,065,609,176 20,206 302,583 Pontotoc \$0 \$1,243,069 \$98,021,680 \$813,147,290 18,127 249,675 Prentiss \$0 \$30,474 \$38,801,943 \$282,629,501 8,309 242,854 Quittman \$0 \$18,347,241 \$1,351,373,357 \$11,272,270,316 79,220 425,458 Rankin \$0 \$189,47,241 \$1,351,373,357 \$11,272,270,316 79,220 425,458 Rankin \$0 \$1,925,570 \$32,798,775 \$237,626,817 4,949 200,327 \$harkey \$6,851,250 \$18 \$132,988,298 \$1,053,398,239 21,303 351,047 \$1mpson \$2,315,652 \$0 \$18 \$132,988,298 \$1,053,398,239 21,303 351,047 \$1mpson \$2,315,652 \$0 \$18,347,241 \$60,478 \$6673,705,296 13,830 210,026 \$50ne \$0 \$93,309 \$135,206,735 \$1,012,683,528 16,504 412,567 \$0 \$100 \$2,418 \$60,734,724 16,941 325,935 \$110 \$2,000 \$13,629 \$81,624,778 \$6673,705,296 13,830 210,026 \$50ne \$0 \$963,098 \$135,206,735 \$1,012,683,528 16,504 412,567 \$0 \$11 \$1,000 \$14,178 \$100 \$1,000 \$							
\$0 \$1,821,191 \$168,186,837 \$1,351,843,475 \$24,592 \$397,047 Panola \$50 \$177,442 \$297,209,126 \$2,474,248,291 45,109 469,505 Pearl River \$0 \$0 \$134,173 \$191,023,077 \$1,519,714,479 28,061 241,020 Pike \$0 \$32,300,679 \$128,686,923 \$1,065,609,176 20,206 302,583 Pontotoc \$0 \$1,243,069 \$98,021,680 \$813,147,290 18,127 249,675 Prentiss \$0 \$30,747 \$38,801,943 \$282,629,501 8,309 242,854 Quitman \$0 \$18,347,241 \$1,351,373,357 \$11,272,270,316 79,220 425,458 Rankin \$0 \$2,108,656 \$120,625,997 \$955,224,909 21,380 281,066 \$cott \$0 \$192,570 \$32,798,775 \$237,626,817 4,949 200,327 \$harkey \$6,851,250 \$18 \$132,988,298 \$1,053,398,239 21,303 351,047 \$simpson \$22,315,652 \$0 \$72,906,981 \$607,534,724 \$16,941 325,935 \$mith \$0 \$963,074 \$88,647,778 \$673,705,296 \$13,830 \$210,026 \$tone \$0 \$63,734 \$89,614,178 \$6646,959,508 \$11,520 \$391,878 \$Talkahatchie \$0 \$5,752,963 \$141,361,759 \$1,244,813,556 \$17,100 \$234,178 \$Tate \$0 \$2,964,235 \$116,999,599 \$931,045,070 \$17,057 \$231,302 \$150,000,000 \$153,629 \$141,361,759 \$91,244,813,556 \$17,100 \$234,178 \$166,000 \$17,500,000 \$17,057 \$231,302 \$150,000,000 \$17,057 \$236,000,000 \$17,057 \$236,000 \$17,000 \$							
\$ 1,243,069 \$ 1,243,074 \$ 1,272,270,316 \$ 79,220 \$ 1,245,458 \$ 1,245,125 \$ 1,2							
\$0         \$134,173         \$191,023,077         \$1,519,714,479         28,061         241,020         Pike           \$0         \$3,230,679         \$128,686,923         \$1,065,609,176         20,206         302,583         Pontotoc           \$0         \$1,243,069         \$98,021,680         \$813,147,290         18,127         249,675         Prentiss           \$0         \$30,747         \$38,801,943         \$282,629,501         8,309         242,854         Quitman           \$0         \$18,347,241         \$1,351,373,357         \$11,272,270,316         79,220         425,458         Rankin           \$0         \$2,108,656         \$120,625,997         \$955,224,909         21,380         281,066         Scott           \$0         \$192,570         \$32,798,775         \$237,626,817         4,949         200,327         Sharkey           \$6,851,250         \$18         \$132,988,298         \$1,053,398,239         21,330         351,047         Simpson           \$2,315,652         \$0         \$77,906,981         \$607,534,724         16,941         325,935         Smith           \$0         \$13,629         \$81,624,778         \$673,705,296         13,830         210,026         Stone           \$0         \$963,						,	
50         \$3,230,679         \$128,686,923         \$1,065,609,176         20,206         302,583         Pontotoc           50         \$1,243,069         \$98,021,680         \$813,147,290         18,127         249,675         Prentiss           50         \$30,747         \$38,801,943         \$282,629,501         8,309         242,854         Quitman           50         \$18,347,241         \$1,351,373,357         \$11,272,270,316         79,220         425,458         Rankin           50         \$2,108,656         \$120,625,997         \$955,224,909         21,380         281,066         Scott           \$0         \$192,570         \$32,798,775         \$237,626,817         4,949         200,327         Sharkey           \$6,851,250         \$18         \$132,988,298         \$1,053,398,239         21,303         351,047         Simpson           \$0         \$13,629         \$81,624,778         \$673,705,296         13,830         210,026         Stone           \$0         \$963,098         \$135,206,735         \$1,012,683,528         16,504         412,567         Sunflower           \$0         \$63,734         \$89,614,178         \$646,599,508         11,520         391,878         Tallahatchie           \$0							
\$0 \$1,243,069 \$98,021,680 \$813,147,290 18,127 249,675 Prentiss \$0 \$30,747 \$338,801,943 \$226,629,501 8,309 242,854 Quitman \$0 \$181,347,241 \$1,351,373,357 \$11,272,270,316 79,220 425,458 Rankin \$0 \$2,108,656 \$120,625,997 \$955,224,909 21,380 281,066 Scott \$0 \$192,570 \$32,798,775 \$237,626,817 4,949 200,327 \$harkey \$6,851,250 \$18 \$132,988,298 \$1,053,398,239 21,303 351,047 \$impson \$2,315,652 \$0 \$72,906,981 \$607,534,724 16,941 325,935 \$mith \$0 \$13,629 \$81,624,778 \$673,705,296 13,830 210,026 \$tone \$0 \$963,098 \$135,206,735 \$1,012,683,528 16,504 412,567 \$unflower \$0 \$963,098 \$135,206,735 \$1,012,683,528 16,504 412,567 \$unflower \$0 \$607,534,734 \$644,978 \$645,95,958 11,520 391,878 Tallahatchie \$0 \$7,525,983 \$141,361,759 \$1,244,831,556 17,100 234,178 Tate \$0 \$817,135 \$81,801,704 \$675,768,597 17,312 272,114 Tippah \$0 \$51,5175,683 \$122,842,291 \$859,756,866 6,447 272,597 Tunica \$55,361,261 \$54,49,400 \$178,726,184 \$1,394,845,589 19,993 243,781 Union \$0 \$55,419,400 \$178,726,184 \$1,394,845,589 19,993 243,781 Union \$0 \$50 \$51,72,581 \$99,909,105 \$816,175,340 17,259 411,834 Wayne \$0 \$1,31,046 \$56,658,706 \$445,772,520 9,961 261,613 Webster \$0 \$335,158,58 \$0 \$34,393,408 \$333,496,547 10,757 404,955 Wilkinson \$7,050,396 \$0 \$51,75,748 \$54,919,373 \$448,062,64 12,680 231,051 Yalobusha \$0 \$3335,158 \$152,831,939,408 \$333,496,547 10,757 404,955 Wilkinson \$7,050,396 \$0 \$3,715,574 \$54,919,373 \$448,062,64 12,680 231,051 Yalobusha \$0 \$3335,558 \$122,831,939,408 \$333,496,547 10,757 404,955 Wilkinson \$7,050,396 \$335,558 \$122,983,406 \$954,842,438 \$20,156 514,397 Yazoo \$263,000,871 \$385,432,215 \$20,029,544,478 \$161,501,220,416 \$1,986,419 \$26,468,764 \$Total \$1,986,419 \$26,468,764 \$10,100 \$10,1							
\$0 \$18,347,241 \$1,351,373,357 \$11,272,270,316 79,220 425,458 Rankin \$0 \$2,108,656 \$120,625,997 \$955,224,909 21,380 281,066 \$cott \$0.500 \$192,570 \$32,798,775 \$237,626,817 \$4,949 \$200,327 \$harkey \$6,851,250 \$18 \$132,988,298 \$1,053,398,239 21,303 351,047 \$simpson \$2,315,652 \$0 \$72,906,981 \$607,534,724 \$16,941 \$325,935 \$mith \$0.500 \$13,629 \$81,624,778 \$673,705,296 \$13,830 \$210,026 \$50ne \$0 \$963,098 \$135,206,735 \$1,012,683,528 \$16,504 \$412,567 \$Sunflower \$0 \$963,098 \$135,206,735 \$1,012,683,528 \$16,504 \$412,567 \$Sunflower \$0 \$63,734 \$89,614,178 \$646,959,508 \$11,520 \$391,878 \$Tallahatchie \$0 \$7,525,983 \$141,361,759 \$1,244,831,556 \$17,100 \$234,178 \$Tate \$0 \$817,135 \$81,801,704 \$675,768,597 \$17,312 \$272,114 \$Tippah \$0 \$52,961,235 \$116,999,599 \$931,045,070 \$17,057 \$231,302 \$Tishomingo \$0 \$51,75,683 \$122,842,291 \$859,756,866 \$6,447 \$272,597 \$Tunica \$53,361,261 \$55,419,400 \$178,726,184 \$13,394,845,589 \$19,993 \$243,781 \$Union \$0 \$0 \$52,030,998 \$231,986,922 \$1,797,775,745 \$30,965 \$403,692 \$Washington \$0 \$172,351 \$999,091,05 \$816,175,340 \$17,259 \$411,834 \$Wayne \$0 \$51,73,574 \$59,909,105 \$816,175,340 \$17,259 \$411,834 \$Wayne \$0 \$57,050,396 \$23,030,998 \$231,986,922 \$1,797,775,745 \$30,965 \$403,692 \$Washington \$0 \$172,351 \$999,091,05 \$816,175,340 \$17,259 \$411,834 \$Wayne \$0 \$57,525,860 \$54,393,408 \$333,496,547 \$10,757 \$404,955 \$Wilkinson \$0 \$337,15,574 \$54,919,373 \$448,022,634 \$12,680 \$231,051 \$Valobusha \$0 \$337,15,574 \$54,919,373 \$448,022,634 \$12,680 \$231,051 \$Valobusha \$0 \$335,558 \$122,983,406 \$95,842,438 \$20,156 \$514,397 \$4200 \$246,6374 \$10,567 \$14,397 \$4200 \$246,6374 \$10,567 \$14,397 \$4200 \$246,6374 \$10,567 \$404,955 \$Wilkinson \$0 \$337,15,574 \$554,919,373 \$448,022,634 \$12,680 \$231,051 \$400,051	\$0						
\$0 \$2,108,656 \$120,625,997 \$955,224,909 21,380 281,066 \$Cott \$0 \$192,570 \$32,798,775 \$237,626,817 4,949 200,327 \$Sharkey \$6,851,250 \$18 \$132,988,298 \$1,053,398,239 21,303 351,047 \$Simpson \$2,315,652 \$0 \$77,906,981 \$607,534,724 16,941 325,935 \$mith \$0.00 \$13,629 \$81,624,778 \$673,705,296 13,830 210,026 \$tone \$0 \$963,098 \$135,206,735 \$1,012,683,528 16,504 412,567 \$Sunflower \$0 \$63,734 \$89,614,178 \$646,959,508 11,520 391,878 Tallahatchie \$0 \$7,525,983 \$141,361,759 \$1,244,831,556 17,100 234,178 Tate \$0 \$817,135 \$81,801,704 \$675,768,597 17,312 272,114 Tippah \$0 \$2,961,235 \$116,999,599 \$931,045,070 17,057 231,302 Tishomingo \$0 \$5,175,683 \$122,842,291 \$859,756,866 6,447 272,597 Tunica \$5,361,261 \$5,419,400 \$178,726,184 \$1,394,845,589 19,993 243,781 Union \$0 \$5,430,998 \$231,986,922 \$1,797,775,745 30,965 403,692 Washington \$0 \$172,351 \$99,909,105 \$816,175,340 17,259 411,834 Wayne \$0 \$1,131,046 \$56,658,706 \$464,572,520 9,961 261,613 Webster \$0 \$3,3715,574 \$54,919,373 \$448,062,634 12,680 231,051 Yalobusha \$0 \$3,3715,574 \$54,919,373 \$448,062,634 12,680 231,051 Yalobusha \$0 \$335,558 \$122,883,406 \$95,842,438 20,156 514,397 Yazoo \$2263,000,871 \$385,432,215 \$20,029,544,478 \$161,501,220,416 1,986,419 26,468,764 Total							
\$6,851,250 \$18 \$132,988,298 \$1,053,398,239 21,303 351,047 Simpson \$2,315,652 \$0 \$72,906,981 \$607,534,724 16,941 325,935 Smith \$0 \$13,629 \$81,624,778 \$673,705,296 13,830 210,026 \$tone \$0 \$963,098 \$135,206,735 \$1,012,683,528 16,504 412,567 Sunflower \$0 \$63,734 \$89,614,178 \$646,959,508 11,520 391,878 Tallahatchie \$0 \$7,525,983 \$141,361,759 \$1,244,831,556 17,100 234,178 Tate \$0 \$51,7525,983 \$141,361,759 \$1,244,831,556 17,100 234,178 Tate \$0 \$51,054,613,555 \$116,999,599 \$931,045,070 17,057 231,302 Tishomingo \$0 \$55,175,683 \$122,842,291 \$859,756,866 6,447 272,597 Tunica \$5,361,261 \$5,419,400 \$178,726,184 \$1,394,845,589 19,993 243,781 Union \$0 \$52,030,998 \$231,986,912 \$1,394,845,589 19,993 243,781 Union \$0 \$52,030,998 \$231,986,922 \$1,797,775,745 30,965 403,692 Washington \$0 \$172,351 \$99,909,105 \$816,175,340 17,259 411,834 Wayne \$0 \$1,725,781 \$99,909,105 \$816,175,340 17,259 411,834 Wayne \$0 \$1,731,046 \$56,658,706 \$464,572,520 9,961 261,613 Webster \$0 \$3,715,574 \$54,919,373 \$448,062,634 12,680 231,051 \$14,05							
\$2,315,652 \$ \$ \$ \$ \$72,906,981 \$ \$607,534,724 \$ 16,941 \$ 325,935 \$ Smith \$ \$ \$ \$ \$ \$ \$ \$ \$ \$ \$ \$ \$ \$ \$ \$ \$ \$ \$							
\$0 \$963,098 \$135,206,735 \$1,012,683,528 16,504 412,567 Sunflower \$0 \$963,098 \$135,206,735 \$1,012,683,528 16,504 412,567 Sunflower \$0 \$63,734 \$89,614,178 \$646,959,508 11,520 391,878 Tallahatchie \$0 \$7,525,983 \$141,361,759 \$1,244,831,556 17,100 234,178 Tate \$0 \$817,135 \$81,801,704 \$675,768,597 17,312 272,114 Tippah \$0 \$2,961,235 \$116,999,599 \$931,045,070 17,057 231,302 Tishomingo \$0 \$5,175,683 \$122,842,291 \$859,756,866 6,447 272,597 Tunica \$5,361,261 \$5,419,400 \$178,726,184 \$1,394,845,589 19,993 243,781 Union \$0 \$0 \$5,419,400 \$178,726,184 \$1,394,845,589 19,993 243,781 Union \$0 \$0 \$5,419,400 \$178,726,184 \$1,394,845,589 19,993 243,781 Union \$0 \$0 \$5,419,400 \$178,726,184 \$1,394,845,589 19,993 243,781 Union \$0 \$0 \$5,355,158,181 \$2,831,977,429 26,992 339,648 Warren \$0 \$2,030,998 \$231,986,922 \$1,797,775,745 30,965 403,692 Washington \$0 \$172,351 \$99,909,105 \$816,175,340 17,259 411,834 Wayne \$0 \$1,131,046 \$56,658,706 \$464,572,520 9,961 261,613 Webster \$0 \$5,413,39,49,489 \$333,496,547 10,757 404,955 Wilkinson \$0 \$3,715,574 \$54,919,373 \$448,062,634 12,680 231,051 Yalobusha \$0 \$335,558 \$122,983,406 \$954,842,438 20,156 514,397 Yazoo \$263,000,871 \$385,432,215 \$20,029,544,478 \$161,501,220,416 1,986,419 26,468,764 Total						,	•
\$0 \$963,098 \$135,206,735 \$1,012,683,528 16,504 412,567 Sunflower \$0 \$63,734 \$89,614,178 \$646,999,508 11,520 391,878 Tallahatchie \$0 \$7,525,983 \$141,361,759 \$1,244,831,556 17,100 234,178 Tate \$0 \$817,135 \$81,801,704 \$675,768,597 17,312 272,114 Tippah \$0 \$2,961,235 \$116,999,599 \$931,045,070 17,057 231,302 Tishomingo \$0 \$5,175,683 \$122,842,291 \$859,756,866 6,447 272,597 Tunica \$5,361,261 \$5,419,400 \$178,726,184 \$1,394,845,589 19,993 243,781 Union \$0 \$0 \$5,419,400 \$178,726,184 \$1,394,845,589 19,993 243,781 Union \$0 \$0 \$0 \$61,548,619 \$512,796,372 14,763 249,854 Walthall \$0 \$0 \$0 \$3355,158,181 \$2,831,977,429 26,992 339,648 Warren \$0 \$2,030,998 \$231,986,922 \$1,797,775,745 30,965 403,692 Washington \$0 \$172,351 \$99,909,105 \$816,175,340 17,259 411,834 Wayne \$0 \$1,131,046 \$56,658,706 \$464,572,520 9,961 261,613 Webster \$0 \$1,131,046 \$56,658,706 \$464,572,520 9,961 261,613 Webster \$0 \$3,715,574 \$0,9457,738 \$769,965,881 16,412 325,781 Winston \$0 \$3,715,574 \$54,919,373 \$448,062,634 12,680 231,051 Yalobusha \$0 \$335,558 \$122,983,406 \$954,842,438 20,156 514,397 Yazoo \$263,000,871 \$385,432,215 \$20,029,544,478 \$161,501,220,416 1,986,419 26,468,764 Total			: ' '				
\$0 \$63,734 \$89,614,178 \$646,959,508 11,520 391,878 Tallahatchie \$0 \$7,525,983 \$141,361,759 \$1,244,831,556 17,100 234,178 Tate \$0 \$817,135 \$81,801,704 \$675,768,597 17,312 272,114 Tippah \$0 \$2,961,235 \$116,999,599 \$931,045,070 17,057 231,302 Tishomingo \$0 \$5,175,683 \$122,842,291 \$859,756,866 6,447 272,597 Tunica \$5,361,261 \$5,419,400 \$178,726,184 \$1,394,845,589 19,993 243,781 Union \$0 \$0 \$5,419,400 \$178,726,184 \$1,394,845,589 19,993 243,781 Union \$0 \$0 \$0 \$61,548,619 \$512,976,372 14,763 249,854 Walthall \$0 \$0 \$0 \$61,548,619 \$512,976,372 14,763 249,854 Walthall \$0 \$0 \$0 \$335,158,181 \$2,831,977,429 26,992 339,648 Warren \$0 \$2,030,998 \$231,986,922 \$1,797,775,745 30,965 403,692 Washington \$0 \$172,351 \$99,909,105 \$816,175,340 17,259 411,834 Wayne \$0 \$1,131,046 \$56,658,706 \$464,572,520 9,961 261,613 Webster \$0 \$1,131,046 \$56,658,706 \$464,572,520 9,961 261,613 Webster \$0 \$3,715,574 \$54,919,373 \$448,062,634 12,680 231,051 Yalobusha \$0 \$335,558 \$122,983,406 \$994,842,438 20,156 514,397 Yazoo \$263,000,871 \$385,432,215 \$20,029,544,478 \$161,501,220,416 1,986,419 26,468,764 Total							
\$0 \$817,135 \$81,801,704 \$675,768,597 17,312 277,114 Tippah \$0 \$2,961,235 \$116,999,599 \$931,045,070 17,057 231,302 Tishomingo \$0 \$5,175,683 \$122,842,291 \$859,756,866 6,447 272,597 Tunica \$5,361,261 \$5,419,400 \$178,726,184 \$1,394,845,589 19,993 243,781 Union \$0 \$0 \$0 \$0 \$61,548,619 \$512,976,372 14,763 249,854 Walthall \$0 \$0 \$0 \$0 \$355,158,181 \$2,831,977,429 26,992 339,648 Warren \$0 \$2,030,998 \$2231,986,922 \$1,797,775,745 30,965 403,692 Washington \$0 \$172,351 \$99,909,105 \$816,175,340 17,259 411,834 Wayne \$0 \$1,131,046 \$56,658,706 \$464,572,520 9,961 261,613 Webster \$0 \$1,131,046 \$56,658,706 \$464,572,520 9,961 261,613 Webster \$0 \$3,715,574 \$54,919,373 \$769,965,481 16,412 325,781 Winston \$0 \$3,715,574 \$54,919,373 \$748,062,634 12,680 231,051 Yalobusha \$0 \$335,558 \$122,983,406 \$954,842,438 20,156 514,397 Yazoo \$263,000,871 \$385,432,215 \$20,029,544,478 \$161,501,220,416 1,986,419 26,468,764 Total				\$646,959,508	11,520		
\$0 \$2,961,235 \$116,999,599 \$931,045,070 17,057 231,302 Tishomingo \$0 \$5,175,683 \$122,842,291 \$859,756,866 6,447 272,597 Tunica \$5,361,261 \$5,419,400 \$178,726,184 \$1,394,845,589 19,993 243,781 Union \$0 \$0 \$61,548,619 \$512,976,372 14,763 249,854 Walthall \$0 \$0 \$0 \$0 \$0 \$0 \$0 \$0 \$0 \$0 \$0 \$0 \$0							
\$0 \$5,175,683 \$122,842,291 \$859,756,866 6,447 272,597 Tunica \$55,361,261 \$5,419,400 \$178,726,184 \$1,394,845,589 19,993 243,781 Union \$0 \$0 \$0 \$61,548,619 \$512,976,372 14,763 249,854 Walthall \$0 \$0 \$0 \$355,158,181 \$2,831,977,429 26,992 339,648 Warren \$0 \$2,030,998 \$231,986,922 \$1,797,775,745 30,965 403,692 Washington \$0 \$172,351 \$99,909,105 \$816,175,340 17,259 411,834 Wayne \$0 \$172,351 \$99,909,105 \$816,175,340 17,259 411,834 Wayne \$0 \$1,131,046 \$56,658,706 \$464,572,520 9,961 261,613 Webster \$0 \$50 \$0 \$43,939,408 \$333,496,547 10,757 404,955 Wilkinson \$0 \$43,939,408 \$333,496,547 10,757 404,955 Wilkinson \$0 \$3,715,574 \$54,919,373 \$448,062,634 12,680 231,051 Yalobusha \$0 \$335,558 \$122,983,406 \$954,842,438 20,156 514,397 Yazoo \$263,000,871 \$385,432,215 \$20,029,544,478 \$161,501,220,416 1,986,419 26,468,764 Total							
\$0 \$0 \$355,158,181 \$2,831,977,429 26,992 339,648 Walthall \$0 \$2,030,998 \$231,986,922 \$1,797,775,745 30,965 403,692 Washington \$0 \$172,351 \$99,909,105 \$816,175,340 17,259 411,834 Wayne \$0 \$1,131,046 \$56,658,706 \$464,572,520 9,961 261,613 Webster \$0 \$0 \$0 \$0 \$0 \$0 \$0 \$0 \$0 \$0 \$0 \$0 \$0							
\$0 \$2,030,998 \$231,986,922 \$1,797,75,745 30,965 403,692 Washington \$0 \$172,351 \$99,909,105 \$816,175,340 17,259 411,834 Wayne \$0 \$1,131,046 \$56,658,706 \$446,572,520 9,961 261,613 Webster \$0 \$50,058,050 \$0 \$433,939,408 \$333,496,547 10,757 404,955 Wilkinson \$0 \$50,058,058,058,058,058,058,058,058,058,0							
\$0 \$2,030,998 \$231,986,922 \$1,797,775,745 30,965 403,692 Washington \$0 \$172,351 \$99,909,105 \$816,175,340 17,259 411,834 Wayne \$0 \$1,131,046 \$56,658,706 \$446,572,520 9,961 261,613 Webster \$0 \$0 \$43,939,408 \$333,496,547 10,757 404,955 Wilkinson \$0 \$7,050,396 \$0 \$94,877,738 \$769,965,481 16,412 325,781 Winston \$0 \$3,715,574 \$54,919,373 \$448,062,634 12,680 231,051 Yalobusha \$0 \$335,558 \$122,983,406 \$954,842,438 20,156 514,397 Yazoo \$263,000,871 \$385,432,215 \$20,029,544,478 \$161,501,220,416 1,986,419 26,468,764 Total							
\$0 \$1,131,046 \$56,658,706 \$464,572,520 9,961 261,613 Webster \$0 \$0 \$1,131,046 \$56,658,706 \$464,572,520 9,961 261,613 Webster \$0 \$0 \$0 \$43,939,408 \$333,496,547 10,757 404,955 Wilkinson \$0 \$0 \$43,939,408 \$333,496,547 10,757 404,955 Wilkinson \$0 \$0 \$3,715,574 \$54,919,373 \$769,965,481 16,412 325,781 Winston \$0 \$3,715,574 \$54,919,373 \$448,062,634 12,680 231,051 Yalobusha \$0 \$335,558 \$122,983,406 \$954,842,438 20,156 514,397 Yazoo \$263,000,871 \$385,432,215 \$20,029,544,478 \$161,501,220,416 1,986,419 26,468,764 Total							
\$0         \$0         \$43,939,408         \$333,496,547         10,757         404,955         Wilkinson           \$7,050,396         \$0         \$94,877,738         \$769,965,481         16,412         325,781         Winston           \$0         \$3,715,574         \$54,919,373         \$448,062,634         12,680         231,051         Yalobusha           \$0         \$335,558         \$122,983,406         \$954,842,438         20,156         514,397         Yazoo           \$263,000,871         \$385,432,215         \$20,029,544,478         \$161,501,220,416         1,986,419         26,468,764         Total	\$0	\$172,351	\$99,909,105	\$816,175,340	17,259	411,834	Wayne
\$7,050,396 \$0 \$94,877,738 \$769,965,481 16,412 325,781 Winston \$0 \$33,715,574 \$54,919,373 \$448,062,634 12,680 231,051 Yalobusha \$0 \$335,558 \$122,983,406 \$954,842,438 20,156 514,397 Yazoo \$263,000,871 \$385,432,215 \$20,029,544,478 \$161,501,220,416 1,986,419 26,468,764 Total							
\$0 \$3,715,574 \$54,919,373 \$448,062,634 12,680 231,051 Yalobusha \$0 \$335,558 \$122,983,406 \$954,842,438 20,156 514,397 Yazoo \$263,000,871 \$385,432,215 \$20,029,544,478 \$161,501,220,416 1,986,419 26,468,764 Total							
\$0 \$335,558 \$122,983,406 \$954,842,438 20,156 514,397 Yazoo \$263,000,871 \$385,432,215 \$20,029,544,478 \$161,501,220,416 1,986,419 26,468,764 Total							
	\$0	\$335,558	\$122,983,406	\$954,842,438	20,156	514,397	Yazoo
				\$161,501,220,416	1,986,419	26,468,764	Total

## Ad Valorem Assessments for All Counties Calendar Year 2022

6 \$115.594,184 \$1,311,472 \$22.546,181 \$317,899,784 \$7,505,637 \$89,736,483 \$3,271,819 \$15,331,389 \$222,137,599 \$1,665,525 \$81,359,681 \$81,321,432 \$15,2546,181 \$317,899,784 \$7,505,637 \$81,296,431 \$81,276,434 \$81,	Class I Class II School Tax Class IV School Tax Class IV School Tax School Tax Class IV School Tax Class I	Personal	Personal Property ty \$ 27-39-329 R	r- Real Property	Real Property	Real Property	Public Service	Total Excluding	Total \$ 77-39-379 B	Total
\$115,594,184 \$1,351,472 \$22,546,181 \$317,849,784 \$7,505,637 \$ \$47,599,681 \$3,271,819 \$15,531,589 \$222,177,509 \$1,606,525 \$ \$47,521,083 \$3,355,377 \$87,365,870 \$103,409,385 \$1,066,633 \$26,668,339 \$26,668,339 \$20,668,339 \$20,668,339 \$20,668,339 \$20,668,339 \$20,668,339 \$20,668,339 \$20,668,339 \$20,668,339 \$20,668,339 \$20,668,349 \$23,852,401 \$2,835,240 \$23,335,377 \$21,320,409 \$20,275,436 \$23,305,739 \$20,207,436 \$23,305,739 \$20,207,436 \$23,305,739 \$20,000,335 \$20,000,335 \$20,000,335 \$20,000,335 \$20,000,335 \$20,000,335 \$20,000,335 \$20,000,335 \$20,000,335 \$20,000,335 \$20,000,336 \$20,0	\$175,952,948         \$115,594,164         \$1,321,472         \$22,546,181         \$317,849,784         \$7,505,690         \$78,786,463         \$3,271,187         \$15,175,690         \$71,596,600         \$71,596,600         \$71,596,600         \$71,596,600         \$71,596,600         \$71,596,600         \$71,596,600         \$71,501,703	>			Class II	School Tax	Class IV	School Tax	School Tax	Assessment
\$1,756,443         \$1,271,819         \$15,331,589         \$15,217,590         \$19,466,301         \$19,666,325           \$41,596,681         \$42,347         \$15,281,125         \$15,211,758         \$10,606,325         \$10,606,325           \$47,521,043         \$462,347         \$87,495,807         \$21,030,239         \$40,019,884         \$51,060,525           \$50,668,359         \$3,335,377         \$31,056,056         \$87,397,437         \$10,207,436         \$87,397,437           \$158,423,168         \$3,335,377         \$10,606,525         \$83,309,411         \$87,304,411         \$87,304,411         \$88,309,411           \$34,080,207         \$522,401         \$1,640,406         \$10,007,455         \$1,044,755         \$83,309,411         \$83,309,411         \$83,304,411	\$77,286,325 \$41,599,681 \$51,271,819 \$15,551,589 \$222,137,509 \$19,466,301 \$51,248,325 \$41,599,681 \$41,599,691 \$41,5	\$106,756,471 \$6,154,165	65			\$1,351,472	\$22,546,181	\$317,849,784	\$7,505,637	\$325,355,421
\$41,599,681 \$41,599,681 \$41,599,681 \$41,599,681 \$41,599,681 \$41,599,681 \$41,599,681 \$41,599,681 \$41,599,681 \$41,599,681 \$41,599,681 \$41,599,681 \$41,599,682 \$41,599,683 \$41,599,683 \$41,599,692 \$41,599,743 \$41,592 \$41,599,493 \$41,592 \$41,593,493 \$41,592 \$41,593,493 \$41,593,593 \$41,493,593,593 \$41,493,593,593 \$41,493,593,593 \$41,493,593,593 \$41,493,593,593 \$41,493,593,593 \$41,493,593,593 \$41,493,593,593 \$41,493,593,593 \$41,493,593,593 \$41,493,593,593 \$41,493,593,593 \$41,493,593,593 \$41,493,593,593 \$41,493,593,593 \$41,493,593,593 \$41,493,593,593 \$41,493,50	\$47,521,045 \$47,521,045 \$47,521,045 \$57,359,681 \$58,370,730 \$50,688,399 \$50,688,399 \$50,688,399 \$50,688,399 \$50,688,399 \$50,688,399 \$50,688,399 \$50,392,902 \$518,423,168 \$51,355,377 \$51,056,056 \$54,979,747 \$51,040,975 \$53,002,775 \$53,002,775 \$53,002,775 \$53,002,775 \$53,002,775 \$53,002,775 \$50,003,798 \$50,003,794 \$50,003,798 \$50,002,775 \$50,003,794 \$50,004,794 \$50,004,795 \$50,004,795 \$50,006,794 \$50,004,795 \$50,006,798 \$50,0	٠.	82	\$71,936,69		\$3,271,819	\$15,531,589	\$252,137,509	\$19,466,301	\$271,603,810
\$50,688,339 \$50,688,339 \$50,688,339 \$50,688,339 \$51,384,234 \$51,395,022 \$51,384,231 \$51,395,022 \$51,396,339 \$51,396,323 \$51,396,339 \$51,396,323 \$51,396,339 \$51,396,321 \$51,396,321 \$51,396,321 \$51,396,321 \$51,396,321 \$51,396,321 \$51,396,321 \$51,396,321 \$51,396,321 \$51,396,321 \$51,396,321 \$51,396,321 \$51,396,331 \$51,306,331 \$51,30	\$54,521,043 \$44,545,870 \$51,8443,168 \$53,355,377 \$51,066,399 \$51,864,466 \$51,89,773 \$51,066,374 \$51,066,374 \$51,067,264 \$51,06		25	\$27,288,32		0\$	\$15,261,122	\$132,417,580	\$1,606,525	\$134,024,105
\$158,423,1358 \$33,556,724 \$33,566,724 \$31,056,729 \$31,056,729 \$31,056,466 \$21,839,723 \$31,056,729 \$31,056,466 \$21,839,723 \$31,240 \$31,056,721 \$32,401 \$32,402,405 \$31,056,721 \$32,403,403 \$32,722,209 \$33,723,723 \$33,240,40 \$31,056,721 \$32,403,411 \$32,403,411 \$33,240,405 \$31,056,721 \$32,729,401 \$32,403,401 \$32,404,407 \$32,404,407 \$32,404,407 \$32,404,407 \$32,404,407 \$32,406,803 \$32,404,407 \$	\$158,423,1386 \$1355,377 \$1056,056 \$137,586,466 \$21,839,723 \$7,392,909 \$103,409,385 \$137,586,466 \$21,839,723 \$21,396,204 \$103,007,455 \$10,007,455 \$11,311,431,433 \$121,0097,034 \$11,311,433 \$11,311,433 \$121,0097,034 \$11,311,433 \$11,311,433 \$121,0097,036 \$11,311,433 \$11,311,433 \$11,311,433 \$121,007,456 \$11,307,037,00 \$11,311,433 \$10,031,704 \$11,005	53,557,5	S S	539,740,42		\$462,347	\$87,495,870	\$212,030,259	\$4,019,854	\$216,050,113
\$33,580,271 \$33,580,271 \$33,682,401 \$33,682,401 \$33,682,404 \$33,73,586,602 \$33,991,393 \$39,913,994 \$31,094,920,913 \$30,735,642 \$31,094,572 \$30,735,642 \$31,094,572 \$30,735,642 \$31,094,572 \$30,736,642 \$31,094,572 \$30,736,642 \$31,094,572 \$30,736,642 \$31,094,572 \$31,094,920 \$31,094,920 \$31,094,920 \$31,094,920 \$31,095,931 \$31,094,920 \$31,095,931	\$33,580,271 \$33,580,271 \$34,083,398 \$34,083,398 \$38,49,401 \$35,560,271 \$38,647,55 \$38,309,413 \$38,647,64 \$38,309,413 \$38,843,401 \$38,843,401 \$38,843,401 \$38,843,401 \$38,843,401 \$38,843,401 \$38,843,401 \$38,843,401 \$38,843,401 \$38,843,401 \$38,843,401 \$38,843,401 \$38,843,401 \$38,843,401 \$38,843,401 \$39,913,939 \$39,913,939 \$39,913,939 \$39,913,939 \$30,913,939 \$30,913,939 \$30,913,939 \$30,913,939 \$30,913,939 \$30,913,939 \$30,913,939 \$30,913,939 \$30,913,939 \$30,913,939 \$30,733,739,433 \$30,734,430 \$30,736,180 \$30,7	\$13,303,313	2 6	\$13,039,00 \$74,275,00		52 25E 277	\$7,339,032	\$63,570,730	0¢ 040 202 073	\$53,370,730
534,683,398         \$219,429         \$4,517,009         \$90,257,561         \$333,773           535,560,271         \$522,401         \$3,642,046         \$108,007,455         \$19,64,755           \$98,557,664         \$0,201,221         \$209,752,120         \$0           \$23,773         \$10,001,455         \$10,001,455         \$10,001,455           \$23,78,940         \$184,538         \$11,131,493         \$231,997,036         \$10,001,456           \$89,399,519         \$184,538         \$11,131,493         \$231,997,036         \$772,580           \$89,399,519         \$1360,310         \$10,033,491         \$31,466,437         \$1360,310           \$89,399,519         \$13,60,310         \$524,307,964         \$10,033,491         \$31,466,431           \$80,803,733         \$12,003,760         \$10,033,491         \$13,466,443         \$226,4437           \$80,803,734         \$13,60,310         \$60,047,642         \$230,153,491         \$51,4437           \$10,803,724         \$10,033,401         \$10,033,401         \$10,033,401         \$10,033,401           \$10,803,101         \$10,030,401         \$10,033,401         \$10,033,401         \$10,043,402           \$10,803,102         \$10,003,402         \$21,1040         \$10,033,401         \$10,044           <	\$33,662,71 \$33,642,401 \$3,642,046 \$90,257,561 \$98,657,664 \$98,657,664 \$0 \$17,883,401 \$1,862,046 \$13,862,040 \$13,862,046 \$13,862,040 \$13,862,044 \$1,360,310 \$1,131,493 \$11,131,493 \$172,139,139 \$10,913,939 \$10,913,939 \$10,913,939 \$10,913,939 \$10,913,939 \$10,913,939 \$10,913,939 \$10,913,939 \$10,913,939 \$10,913,939 \$10,913,939 \$10,913,939 \$10,913,939 \$11,131,493 \$11,493 \$11,493 \$11,493 \$11,493 \$11,493 \$11,493 \$11,493 \$11,493 \$11		\	528.079.27		\$2,333,377	\$7.392.909	\$103.409.385	\$8.309,411	\$111.718.796
\$35,560,271 \$522,401 \$3,642,046 \$108,007,455 \$1,964,755 \$ \$98,657,664 \$0 \$87,980,221 \$75,512,415 \$0 \$0 \$23,739,940 \$186,139,713 \$13,524,430 \$188,344,401 \$2,886,031 \$71,131,493 \$231,997,036 \$7772,880 \$188,397,139 \$184,538 \$11,131,493 \$231,997,036 \$7772,880 \$188,397,39 \$186,139,313 \$13,246,534 \$186,331,352,328 \$13,360,313 \$199,339,491 \$3,346,634 \$1,360,310 \$54,307,024 \$239,153,549 \$520,698 \$12,003,760 \$19,039,319 \$195,339,491 \$3,346,334 \$1,360,310 \$54,347,642 \$239,153,549 \$580,702,44 \$20,947,7964 \$12,003,760 \$19,053,632,104 \$60,338,520 \$121,964,574 \$1,203,760 \$19,053,632,104 \$60,338,520 \$121,964,574 \$1,203,760 \$19,053,632,104 \$60,338,520 \$121,964,574 \$1,203,760 \$17,423,559 \$703,232,104 \$60,338,520 \$121,964,574 \$1,203,760 \$17,423,559 \$703,232,104 \$60,338,520 \$121,964,574 \$1,202,946,574 \$121,965 \$120,904,126 \$121,970 \$100,970,120 \$120,946,574 \$100,944,470 \$121,946 \$120,946 \$120,941,820 \$121,946,120 \$100,941,820 \$121,946 \$100,941,820 \$121,946 \$100,941,820,941,820 \$100,941,820,941,820 \$100,941,820,941,820 \$100,941,820,941,820 \$100,941,820,941,820 \$100,941,820,941,820 \$100,941,820,941,820 \$100,941,820,941,820 \$100,941,820,941,820 \$100,941,820,941,820,941,820,941,820 \$100,941,820,941,820,941,820,941,820,941,820,941,820,941,820,941,820,941,820,941,820,941,820,941,820,941,820,941,840,94	\$35,60,271         \$522,401         \$5,642,046         \$108,007,455         \$1,964,755         \$5           \$98,67,664         \$0         \$1,984,401         \$75,513,415         \$0 <td< td=""><td></td><td>4</td><td>\$26,213,05</td><td></td><td>\$219,429</td><td>\$4,517,009</td><td>\$90,257,561</td><td>\$332,773</td><td>\$90,590,334</td></td<>		4	\$26,213,05		\$219,429	\$4,517,009	\$90,257,561	\$332,773	\$90,590,334
\$88,675,664 \$0, \$87,880,221 \$799,722,290 \$138,843,401 \$23,789,90 \$1,386,390,519 \$18,843,401 \$28,843,401 \$28,843,401 \$28,843,401 \$28,843,401 \$28,843,401 \$18,843,401 \$18,843,401 \$18,843,401 \$18,843,401 \$18,843,401 \$18,843,401 \$18,843,401 \$18,843,401 \$18,843,401 \$18,843,401 \$18,843,401 \$18,843,401 \$18,843,401 \$18,843,401 \$18,843,401 \$18,843,401 \$18,80,373 \$11,803,310 \$11,314,933 \$13,314,534 \$13,346,634 \$13,346,634 \$13,346,634 \$13,346,634 \$11,303,310 \$12,964,374 \$12,003,760 \$12,003,736 \$11,005,233,662 \$12,003,736,64 \$11,705,194 \$11,705,104 \$11,705,104 \$11,705,104 \$11,705,104 \$11,705,104 \$11,705,104 \$11,705,104 \$11,705,104 \$11,705,105 \$11,	\$98,67,664         \$0         \$87,890,221         \$299,752,290         \$0           \$23,789,400         \$0         \$17,983,401         \$27,513,415         \$0           \$23,884,401         \$2,886,071         \$11,131,493         \$231,997,036         \$172,580         \$0           \$38,399,519         \$19         \$134,401         \$13,143,415         \$231,434,417         \$0         \$0           \$89,399,13,959         \$520,698         \$22,604,313         \$199,339,491         \$3,346,334         \$0         \$1,131,493         \$231,439,733         \$124,495         \$0         \$0         \$1,131,493         \$231,439,733         \$377,2400         \$0         \$1,260,313         \$10,034,603         \$10,034,603         \$10,034,603         \$10,034,603         \$10,034,603         \$10,034,603         \$10,034,603         \$10,034,603         \$10,034,603         \$10,034,603         \$10,034,603         \$10,034,603         \$10,034,603         \$10,034,603         \$10,034,603         \$10,054,038         \$10,054,038         \$10,054,038         \$10,054,038         \$10,054,038         \$10,054,038         \$10,054,043         \$10,054,043         \$10,054,043         \$10,054,043         \$10,054,044         \$10,054,044         \$10,054,044         \$10,054,044         \$10,054,044         \$10,054,044         \$10,054,044         \$10,05	\$1,442,3	54	\$27,386,01		\$522,401	\$3,642,046	\$108,007,455	\$1,964,755	\$109,972,210
\$23,759,940 \$23,759,940 \$28,843,440 \$2,886,021 \$2,886,021 \$2,81,143 \$2,81,144 \$2,81,14	\$23,759,940 \$23,759,940 \$28,43,401 \$2,856,021 \$28,43,401 \$2,864,313 \$3,122,098 \$186,133,313 \$35,224,377 \$89,913,959 \$48,331,28 \$510,603,68 \$22,604,313 \$190,339,491 \$33,46,349 \$580,339,519 \$41,360,310 \$54,307,024 \$239,153,549 \$5772,800 \$571,325,236 \$572,580,47 \$571,325,24 \$573,232,104 \$573,2		\$0	\$17,006,76		\$0	\$87,980,221	\$299,752,290	\$0	\$299,752,290
\$88.43,401 \$2,856,021 \$73,122,098 \$186,139,313 \$3,524,437 \$89,995 \$99,913,995 \$510,698 \$22,604,313 \$13,9491 \$99,339,491 \$99,913,995 \$520,698 \$22,604,313 \$13,1493 \$239,135,494 \$1,360,346,534 \$1,360,316 \$52,1097,034 \$239,135,494 \$1,360,318 \$1,260,644 \$1,360,376 \$10,072,442 \$229,131,857,100 \$168,702,443 \$2,249,294,228 \$12,003,760 \$71,431,559 \$703,122,104 \$60,338,20 \$2,494,294,228 \$12,003,760 \$71,431,559 \$703,122,104 \$60,338,20 \$2,494,294,228 \$12,003,760 \$71,431,559 \$703,221,104 \$60,338,20 \$2,494,294,228 \$12,003,760 \$71,431,559 \$703,221,104 \$60,338,20 \$2,494,294,238 \$24,219,665 \$179,906,126 \$516,979 \$23,1028,448 \$24,179,219 \$24,219,665 \$179,906,126 \$516,979 \$23,1028,448 \$24,179,219 \$24,219,665 \$129,906,126 \$516,979 \$23,105,230,0735,642 \$29,179,219 \$24,219,665 \$179,610,245 \$29,179,219 \$24,219,665 \$129,906,126 \$516,979 \$23,105,253,066 \$15,444,00 \$226,323,151 \$226,108,245 \$9,845,157 \$250,073,709,604 \$226,323,151 \$22,000,678,827 \$10,661,486 \$28,179,433 \$27,184,328 \$86,078,824 \$584,012 \$23,200,073,709 \$21,000,073,709 \$10,000,000,000,000,000,000,000,000,000,	\$88.43,401 \$2,856,021 \$73,122,098 \$186,139,313 \$3,524,437 \$889,919,995 \$519,913,995 \$519,339,519 \$518,843,401 \$52,806,021 \$71,131,493 \$231,997,336 \$772,580 \$720,698 \$72,060,313 \$199,339,491 \$58,821,495 \$520,698 \$72,060,313 \$73,9491 \$799,339,491 \$50,803,734 \$1,360,310 \$543,307,024 \$239,135,549 \$5,821,49 \$5,821,49 \$5510,093 \$259,913,995 \$127,550,115 \$69,047,642 \$23,31,857,100 \$168,702,443 \$7,249,294,228 \$12,003,760 \$71,473,155 \$703,221,104 \$60,338,20 \$524,927,845 \$703,221,04 \$60,338,20 \$524,927,845 \$703,221,04 \$60,338,20 \$524,927,845 \$737,501,805 \$71,702,19 \$71,702,10		Ş	\$10,450,41		\$0	\$17,983,401	\$75,513,415	\$0	\$75,513,415
\$89,399,519 \$184,538 \$11,131,493 \$231,997,036 \$772,580 \$ \$99,913,959 \$520,688 \$22,604,313 \$199,139,491 \$5,821,449 \$ \$6,803,245 \$1,360,310 \$55,510,093 \$296,977,964 \$5,821,449 \$5,821,325,236 \$127,550,115 \$66,047,642 \$2,311,857,100 \$168,702,443 \$2,249,294,258 \$12,003,760 \$71,423,559 \$703,232,104 \$60,338,520 \$231,964,574 \$6,338,520 \$731,327,104 \$60,338,520 \$731,327,104 \$60,338,520 \$731,327,104 \$60,338,520 \$731,327,104 \$60,338,520 \$731,327,104 \$60,338,520 \$731,327,804 \$6,338,620 \$73,330,028,438 \$12,003,760 \$19,053,656 \$74,037,879 \$6,338,012 \$23,330,028,438 \$12,479,405 \$129,906,512 \$10,651,486 \$11,105,253,066 \$15,454,400 \$226,323,515 \$2,531,657,820 \$23,265,028 \$2,550,106,664 \$528,513 \$20,04,677 \$308,018,261 \$210,003 \$23,265,028 \$23,739,333 \$20,106,664 \$528,513 \$22,066,037 \$21,060,678,827 \$21,063,309 \$223,739,333 \$20,106,664 \$528,513 \$22,066,727 \$210,003 \$223,104,330 \$22,104,330 \$22,104,330 \$22,104,330 \$22,104,330 \$22,104,330 \$22,104,330 \$22,104,330 \$22,104,330 \$22,104,330 \$22,104,330 \$22,104,330 \$22,104,330 \$22,104,330 \$22,146,077,125 \$36,096,030 \$62,549,501 \$613,491,227 \$410,431,239 \$22,146,077,125 \$36,89,692 \$89,70,687 \$812,797,062 \$4,866,347 \$20,46,777,125 \$36,89,692 \$89,70,687 \$411,795,665 \$11,795,665 \$11,795,695 \$11,795,695 \$11,795,695 \$11,795,695 \$11,795,695 \$11,795,695 \$11,795,695 \$11,795,695 \$11,795,695 \$11,795,695 \$11,795,695 \$11,795,695 \$11,795,695 \$11,795,795	\$89,399,519 \$89,399,519 \$89,399,519 \$89,399,519 \$80,0339,519 \$80,0339,519 \$80,0334,532 \$80,0334 \$81,313,3285 \$81,306,336 \$81,306,336 \$81,003,307 \$81,003,307 \$81,0		16	\$33,978,69		\$2,856,021	\$73,122,098	\$186,139,313	\$3,524,437	\$189,663,750
\$99,913,959 \$520,698 \$22,604,313 \$199,339,491 \$1,346,314 \$548,321,285 \$46,334 \$548,321,285 \$127,550,115 \$59,047,642 \$23,118,57,944 \$22,311,871,000 \$168,702,443 \$25,521,964,574 \$21,964,574 \$21,964,574 \$21,964,574 \$21,964,574 \$21,964,574 \$21,964,574 \$21,964,574 \$21,964,574 \$21,964,574 \$21,964,574 \$21,964,574 \$21,964,574 \$21,964,574 \$21,964,574 \$21,964,574 \$21,964,574 \$21,966,5138,500 \$21,964,574 \$21,966,5138,500 \$21,964,574 \$21,966,5138,500 \$21,966,5138,500 \$21,966,5138,500 \$21,067,638,600 \$21,068,638,638,638,638,638,638,638,638,638,6	\$99,913,959 \$520,698 \$22,604,313 \$199,339,491 \$3,346,634 \$4,80,832,3285 \$46,037,024 \$299,175,504 \$294,324,288 \$12,003,760 \$19,053,656 \$71,423,559 \$770,324,104 \$224,294,294 \$21,964,574 \$21,964,574 \$21,964,574 \$21,964,574 \$21,964,574 \$21,964,574 \$21,964,574 \$21,964,574 \$21,964,574 \$21,964,574 \$21,964,574 \$21,964,574 \$21,964,574 \$21,964,574 \$21,964,574 \$21,964,574 \$21,964,574 \$21,964,574 \$21,966,5138,500 \$21,064,674 \$21,067,838,011 \$21,067,838,012 \$21,067,838,012 \$21,067,838,012 \$21,067,838,012 \$21,067,838,013 \$21,068,013 \$21,068,013 \$21,068,013 \$21,068,013 \$21,013,013 \$		45	\$44,799,81		\$184,538	\$11,131,493	\$231,997,036	\$772,580	\$232,769,616
\$60,803,734 \$1,360,310 \$54,307,024 \$239,153,549 \$5,821,449 \$5,843,328 \$60,803,734 \$1,360,310 \$54,307,024 \$239,153,549 \$5,821,449 \$5,843,328 \$132,238 \$127,550,115 \$69,047,642 \$2,311,857,100 \$168,702,443 \$2,519,964,574 \$60,338,520 \$5,510,903,760 \$19,053,450,738 \$193,232,104 \$60,338,520 \$5,219,964,574 \$6,338,520 \$5,349,339 \$24,219,965 \$129,906,126 \$516,979 \$6,832,120 \$2,353,620 \$30,838,011 \$226,108,245 \$9,845,157 \$6,893,71,045,4400 \$226,333,515 \$2,531,657,234 \$10,654,4400 \$226,333,515 \$2,531,657,820 \$233,265,038 \$6,106,644 \$528,0057 \$308,018,241 \$26,1379 \$22,533,666 \$15,44400 \$226,333,515 \$2,531,657,820 \$232,265,028 \$2,337,501,805 \$588,005 \$308,018,241 \$26,601,726 \$15,486 \$2,501,06,644 \$528,513 \$230,044,670 \$12,599,6551 \$533,4830 \$24,568,899 \$24,244,60 \$12,599,651 \$24,566,176 \$17,033,989 \$41,160 \$5,884,042 \$10,966,176 \$17,033,989 \$413,606,176,61,726 \$17,033,989 \$413,606 \$174,818,785 \$9,510,903 \$24,568,784 \$20,690,417,536 \$221,043,30 \$224,568,784 \$20,690,417,536 \$221,492,740 \$224,568,784 \$26,507 \$26,607,77,125 \$24,568,79 \$26,607,77,125 \$24,608,89 \$25,527,684 \$28,409,777,125 \$24,609 \$226,732,732,732,732,732,732,732,732,732,732	\$60,803,734 \$1,360,310 \$54,307,024 \$299,77,994 \$5,821,449 \$5 \$48,323,285 \$127,550,115 \$69,047,642 \$2,311,857,100 \$168,702,443 \$2,549,294,258 \$12,003,760 \$71,423,559 \$703,232,104 \$60,338,520 \$71,924,245 \$71,924,258 \$12,003,760 \$71,423,559 \$703,232,104 \$60,338,520 \$71,964,242 \$71,964,244,244,244,244,244,244,244,244,244,2		36	\$29,850,53		\$520,698	\$22,604,313	\$199,339,491	\$3,346,634	\$202,686,125
\$48,323,285 \$48,323,285 \$48,323,285 \$51,335,236 \$5127,350,115 \$69,047,642 \$23,11,857,100 \$60,338,520 \$21,964,574 \$21,964,574 \$21,964,574 \$21,964,574 \$21,964,574 \$21,964,574 \$21,964,574 \$21,964,574 \$21,964,574 \$21,964,574 \$21,964,574 \$21,964,574 \$21,964,574 \$21,964,574 \$21,964,574 \$21,964,574 \$21,964,574 \$21,964,574 \$21,965 \$21,964,574 \$21,964,574 \$21,965 \$21,964,574 \$21,965 \$21,965 \$21,964,574 \$21,965 \$21,965 \$21,965 \$21,964,574 \$21,965 \$21,965 \$21,965 \$21,965 \$21,965 \$21,965 \$21,965 \$21,965 \$21,965 \$21,965 \$21,105,253,066 \$21,105,253,0	\$48,323,285 \$48,323,285 \$48,323,285 \$48,323,286 \$127,550,115 \$69,047,642 \$2,311,857,100 \$18,702,443 \$2,549,494,574 \$2,19,64,100 \$2,19,05,106,64 \$2,19,106,106 \$2,19,106,106 \$2,19,106,106 \$2,19,106,106 \$2,19,106,106 \$2,19,106,106 \$2,19,106,106 \$2,106,640 \$2,106,640 \$2,106,640 \$2,106,640 \$2,106,640 \$2,106,640 \$2,106,106 \$2,1	\$4,461,1	39	\$51,620,07		\$1,360,310	\$54,307,024	\$239,153,549	\$5,821,449	\$244,974,998
\$751,335,236         \$127,550,115         \$69,047,642         \$2,311,857,100         \$168,702,443         \$2,924,258         \$12,003,760         \$71,423,559         \$703,222,104         \$60,338,520         \$2,964,574         \$0         \$1,964,574         \$0         \$24,037,879         \$0         \$24,401,532         \$0	\$751,335,236 \$127,550,115 \$69,047,642 \$2,311,857,100 \$168,702,443 \$2, \$249,294,758 \$12,003,760 \$71,423,559 \$703,232,104 \$60,338,520 \$843,451,532 \$19,64,574 \$68,738,656 \$71,942,879 \$69,832,104 \$60,338,520 \$843,451,532 \$10,838,011 \$226,108,245 \$916,702 \$69,832,1028,438 \$179,219 \$47,357,764 \$688,765,234 \$10,651,486 \$51,105,253,066 \$15,454,400 \$226,323,515 \$2,531,657,820 \$523,0651,486 \$51,105,253,066 \$15,454,400 \$226,323,515 \$2,531,657,820 \$523,0651,486 \$51,105,253,066 \$15,454,400 \$226,323,515 \$2,531,657,820 \$523,0651,379 \$22,537,501,805 \$50,106,664 \$528,513 \$530,018,261 \$2,060,678,827 \$16,261,379 \$22,531,657,820 \$23,265,028 \$23,739,433 \$20,106,664 \$528,513 \$23,054,670 \$125,996,551 \$534,830 \$24,566,899 \$584,612 \$584,612 \$58,894,98 \$156,661,726 \$523,104,330 \$24,566,877 \$50,909,417,536 \$223,104,330 \$24,566,877 \$50,909,417,536 \$223,104,330 \$22,456,607 \$26,067,372 \$105,055,428 \$510,093 \$524,566,83 \$26,096,030 \$62,549,501 \$613,491,921 \$522,45,260 \$5246,777,125 \$13,689,692 \$88,977,347 \$513,491,475 \$513,491,921 \$522,452,60 \$5246,777,125 \$13,689,692 \$88,976,377 \$125,442,445 \$13,889,416 \$12,879,062 \$413,147,990 \$128,822,184 \$23,777,991 \$225,77,991 \$271,225,712 \$128,822,184 \$23,777,991 \$225,710,033 \$271,205 \$246,569 \$245,600 \$246,		Ş	\$39,803,78		\$0	\$95,510,093	\$296,977,964	\$0	\$296,977,964
\$249,294,258 \$12,003,760 \$71,423,559 \$703,232,104 \$60,338,520 \$ \$21,964,574 \$0 \$19,053,656 \$74,037,879 \$0 \$43,451,532 \$0 \$43,367,358 \$193,281,850 \$0 \$43,451,532 \$0 \$43,367,358 \$193,281,850 \$0 \$43,451,532 \$0 \$43,367,358 \$193,281,850 \$0 \$53,028,438 \$0,339,339 \$24,219,965 \$129,906,126 \$516,979 \$5 \$300,735,642 \$9,179,219 \$47,357,764 \$688,765,234 \$10,651,486 \$1,105,253,066 \$15,454,400 \$226,323,515 \$2,531,657,820 \$23,265,028 \$2,577,501,805 \$15,464,400 \$226,323,515 \$2,531,657,820 \$23,265,028 \$2,573,501,805 \$15,464,400 \$1226,407 \$10,732,949 \$110,706,61 \$10,733,939 \$10,732,529 \$10,766,61,726 \$17,788 \$10,733,989 \$10,731,732,520 \$10,903 \$10,732,500 \$10,748,412 \$10,748,412 \$10,748,412 \$10,748,412 \$10,748,412 \$10,748,412 \$10,749,4160 \$10,749,410,720 \$10,749,410,410 \$10,749,4	\$249,294,258 \$12,003,760 \$71,423,559 \$703,232,104 \$60,338,520 \$ \$ \$ \$ \$ \$ \$ \$ \$ \$ \$ \$ \$ \$ \$ \$ \$ \$ \$		28	\$832,491,11		\$127,550,115	\$69,047,642	\$2,311,857,100	\$168,702,443	\$2,480,559,543
\$21,964,574 \$0 \$19,053,656 \$74,037,879 \$0 \$43,451,532 \$0 \$43,451,532 \$0 \$43,451,532 \$0 \$43,451,532 \$0 \$43,451,532 \$0 \$43,451,532 \$0 \$43,451,532 \$0 \$43,451,532 \$0 \$43,451,532 \$0 \$43,451,532 \$0 \$43,451,532 \$0 \$43,4339 \$0 \$24,129,965 \$0 \$129,906,126 \$0 \$15,454,400 \$0 \$226,323,516 \$0 \$15,454,400 \$0 \$226,323,516 \$0 \$10,651,486 \$0 \$15,454,400 \$0 \$226,323,516 \$0 \$10,651,329 \$0 \$10,651,329 \$0 \$10,651,329 \$0 \$10,651,329 \$0 \$10,651,329 \$0 \$10,651,329 \$0 \$10,651,329 \$0 \$10,651,329 \$0 \$10,651,329 \$0 \$10,651,329 \$0 \$10,651,329 \$0 \$10,651,329 \$0 \$10,651,329 \$0 \$10,651,329 \$0 \$10,651,329 \$0 \$10,664 \$0 \$226,323,516 \$0 \$10,664 \$0 \$226,323,516 \$0 \$10,664 \$0 \$10,651,329 \$0 \$10,664 \$0 \$10,664 \$0 \$10,664 \$0 \$10,67,820 \$0 \$10,664 \$0 \$10,676 \$0 \$10,664 \$0 \$10,676 \$0 \$10,6	\$21,964,574 \$0 \$19,053,656 \$74,037,879 \$0 \$43,451,532 \$0 \$43,457,358 \$193,281,850 \$516,979 \$53,028,438 \$130,284,38 \$193,281,850 \$516,979 \$583,028,438 \$130,284,38 \$129,906,126 \$516,979 \$583,028,438 \$120,651,486 \$15,454,400 \$226,323,515 \$2,531,657,820 \$23,265,028 \$2,573,501,805 \$15,464,400 \$226,323,515 \$2,531,657,820 \$23,265,028 \$2,573,501,805 \$580,057 \$308,018,261 \$20,606,78,827 \$16,261,379 \$2,550,106,644 \$528,513 \$32,054,670 \$125,996,551 \$534,830 \$5,510,403 \$27,132,529 \$110,705,23,064 \$21,725,23 \$21,105,223,041 \$21,105,233,043 \$21,738 \$21,105,233,043 \$21,738 \$21,105,233,043 \$21,738 \$21,105,233,043 \$21,105,233 \$21,1	\$48,334,7	9	\$164,578,60	•	\$12,003,760	\$71,423,559	\$703,232,104	\$60,338,520	\$763,570,624
\$43,451,532 \$ \$43,367,358 \$ \$193,281,850 \$ \$33,028,438 \$ \$24,219,965 \$ \$129,906,126 \$ \$516,979 \$ \$59,832,120 \$ \$2,353,620 \$ \$30,838,011 \$ \$226,108,245 \$ \$9,845,157 \$ \$300,735,642 \$ \$9,179,219 \$ \$47,357,764 \$ \$688,765,234 \$ \$10,651,486 \$ \$1,105,253,066 \$ \$15,454,400 \$ \$226,323,515 \$ \$2,531,657,820 \$ \$23,265,028 \$ \$2,531,657,820 \$ \$23,265,028 \$ \$2,531,657,820 \$ \$23,265,028 \$ \$2,531,657,820 \$ \$23,265,038 \$ \$2,531,657,820 \$ \$23,265,038 \$ \$2,531,657,820 \$ \$23,265,038 \$ \$2,531,657,820 \$ \$23,265,038 \$ \$2,531,657,820 \$ \$23,00,731,830 \$ \$2,7184,358 \$ \$2,099,417,536 \$ \$2,104,330 \$ \$2,499,415 \$ \$2,499,417,536 \$ \$2,109,330 \$ \$2,499,417,536 \$ \$2,109,330 \$ \$2,499,417,536 \$ \$2,109,417,516 \$ \$2,109,417,516 \$ \$2,109,417,516 \$ \$2,109,417,516 \$ \$2,109,417,516 \$ \$2,109,417,516 \$ \$2,109,417,516 \$ \$2,109,417,516 \$ \$2,109,417,516 \$ \$2,109,417,516 \$ \$2,109,417,516 \$ \$2,109,417,516 \$ \$2,109,417,516 \$ \$2,109,417,516 \$ \$2,109,417,516 \$ \$	\$43,451,532 \$43,451,532 \$43,451,532 \$43,451,532 \$43,451,532 \$43,451,532 \$43,451,532 \$43,438 \$43,438 \$43,438 \$43,439 \$43,439 \$43,439 \$43,439 \$43,439 \$43,439 \$43,439 \$43,439 \$43,439 \$43,439 \$41,400 \$42,63,23,516 \$40,664 \$41,400 \$41,		\$0	\$14,106,46		\$0	\$19,053,656	\$74,037,879	\$0	\$74,037,879
\$33,028,438 \$394,339 \$24,219,965 \$129,906,126 \$516,979 \$ \$69,832,120 \$2,353,620 \$30,838,011 \$226,108,245 \$9,845,157 \$ \$300,735,642 \$9,179,219 \$47,357,764 \$688,765,234 \$10,651,486 \$ \$1,105,253,066 \$15,454,400 \$226,323,515 \$2,531,657,820 \$23,265,028 \$2, \$573,501,805 \$580,057 \$308,018,261 \$2,060,678,827 \$16,261,379 \$2, \$573,501,805 \$580,057 \$308,018,261 \$2,060,678,827 \$16,261,379 \$2, \$573,501,805 \$580,057 \$308,018,261 \$2,060,78,827 \$16,261,379 \$2, \$573,739,433 \$0,277,184,358 \$86,078,824 \$523,900 \$27,184,358 \$86,078,824 \$24,766,61726 \$17,033,989 \$473,899,423 \$2,099,417,536 \$223,104,330 \$2, \$44,766,899 \$584,612 \$5,894,998 \$156,661,726 \$17,486,412 \$2,45,687 \$2,900,417,536 \$223,104,330 \$2, \$44,766,899 \$547,899 \$473,899,423 \$2,099,417,536 \$223,104,330 \$2, \$44,204,457 \$914,160 \$63,854,042 \$193,417,925 \$2,245,260 \$2,245,260 \$2,245,260 \$2,245,260 \$2,245,260 \$2,245,260 \$2,245,260 \$2,245,260 \$2,245,260 \$2,245,260 \$2,246,277,125 \$3,689,692 \$25,527,684 \$682,122,144 \$2,245,264 \$2,331,473,93 \$2,334,47,890 \$21,222,222,222,222,222,222,222,222,222,	\$33,028,438 \$394,339 \$24,219,965 \$129,906,126 \$516,979 \$ \$69,832,120 \$2,353,620 \$30,838,011 \$226,108,245 \$9,845,157 \$ \$300,735,642 \$9,179,219 \$47,357,764 \$688,765,234 \$10,651,486 \$ \$1,105,253,066 \$15,454,400 \$226,323,515 \$2,531,657,820 \$23,265,028 \$2, \$737,501,805 \$580,057 \$308,018,221 \$2,060,678,827 \$16,261,379 \$2, \$737,501,805 \$580,057 \$308,018,221 \$2,060,678,827 \$16,261,379 \$2, \$251,06,664 \$528,513 \$32,054,670 \$125,996,551 \$534,990 \$33,739,433 \$2,099,417,536 \$21,076,621 \$21,758 \$46,766,899 \$473,899,423 \$20,094,417,536 \$223,104,330 \$2, \$24,586,687 \$5,096,030 \$63,854,042 \$10,903 \$5,24,586,687 \$5,096,030 \$62,549,501 \$613,491,921 \$22,245,260 \$2, \$24,60,777,125 \$3,689,692 \$8,970,687 \$812,979,662 \$4,866,479 \$2,527,689 \$2237,182,527,684 \$687,122,146 \$1,556,499 \$25,527,684 \$682,122,146 \$1,556,499 \$25,527,684 \$682,122,146 \$1,556,499 \$233,477,890 \$233,477,890 \$21,222,22,232,222,222,222,222,222,222,22		Ş	\$59,561,41		\$0	\$43,367,358	\$193,281,850	\$0	\$193,281,850
\$69,832,120 \$2,353,620 \$30,838,011 \$226,108,245 \$9,845,157 \$ \$300,735,642 \$9,179,219 \$47,357,764 \$688,765,234 \$10,651,486 \$ \$1,105,253,066 \$15,454,400 \$226,323,515 \$2,531,657,820 \$23,265,028 \$2,573,501,805 \$580,057 \$308,018,261 \$2,060,678,827 \$16,261,379 \$2,501,06,664 \$528,513 \$32,054,670 \$125,996,551 \$534,830 \$2,501,06,664 \$528,513 \$32,054,670 \$125,996,551 \$534,830 \$2,337,39,433 \$2,71,84,358 \$86,078,824 \$534,728 \$24,766,899 \$57,132,529 \$31,076,621 \$21,758 \$46,766,899 \$574,126 \$5,894,998 \$156,661,726 \$17,486,412 \$5,504,950,791 \$17,033,989 \$473,899,423 \$2,099,417,536 \$223,104,330 \$2,54,566,797 \$17,033,989 \$473,899,423 \$2,099,417,536 \$223,104,330 \$2,54,566,797 \$28,405,927 \$28,667,272 \$105,055,428 \$1,874,273 \$2,245,660	\$69,832,120 \$2,353,620 \$30,838,011 \$226,108,245 \$9,845,157 \$ \$300,735,642 \$9,179,219 \$47,357,764 \$688,765,234 \$10,651,486 \$1,105,253,066 \$15,454,400 \$226,323,515 \$2,531,657,820 \$23,265,028 \$2,537,501,805 \$580,057 \$308,018,261 \$2,060,678,827 \$16,261,379 \$2,531,604,664 \$528,513 \$32,054,670 \$125,996,551 \$534,830 \$25,106,664 \$528,513 \$32,054,670 \$125,996,551 \$534,830 \$21,738,333 \$33,739,433 \$2,694,712,529 \$10,604 \$17,486,412 \$2,604,950,791 \$17,033,989 \$473,899,423 \$2,099,417,536 \$223,104,330 \$2,544,204,457 \$914,160 \$63,854,042 \$194,818,785 \$9,510,903 \$2,446,504,950,791 \$17,033,989 \$473,899,423 \$20,094,417,536 \$223,104,330 \$2,524,586,687 \$5,606,7561 \$613,491,921 \$22,245,260 \$2,406,777,125 \$3,689,692 \$8,970,687 \$812,979,662 \$4,866,549 \$2237,185,770 \$966,896 \$85,494,229 \$720,132,087 \$4,311,333 \$2,334,77,890 \$21,222,222,222,222,222,222,222,222,222,		4	\$21,994,97		\$394,339	\$24,219,965	\$129,906,126	\$516,979	\$130,423,105
\$300,735,642	\$300,735,642		37	\$58,491,16		\$2,353,620	\$30,838,011	\$226,108,245	\$9,845,157	\$235,953,402
\$1,105,253,066 \$15,454,400 \$226,323,515 \$2,531,657,820 \$23,265,028 \$2, \$737,501,805 \$580,057 \$308,018,261 \$2,060,678,827 \$16,261,379 \$2, \$50,106,664 \$528,513 \$32,054,670 \$125,996,551 \$534,830 \$2, \$61,06,664 \$528,513 \$32,054,670 \$125,996,551 \$534,830 \$2, \$61,06,664 \$528,612 \$61,132,529 \$31,076,621 \$51,758 \$24,766,899 \$17,033,989 \$176,617,26 \$17,486,412 \$2,604,950,791 \$17,033,989 \$473,899,423 \$2,099,417,536 \$223,104,330 \$2, \$44,204,457 \$914,160 \$63,854,042 \$109,0417,536 \$223,104,330 \$2, \$44,204,457 \$914,160 \$63,854,042 \$105,055,428 \$1,874,273 \$2,245,667 \$61 \$28,095,927 \$28,405,927 \$105,055,428 \$1,874,273 \$2,245,260 \$2,246,777,125 \$3,689,692 \$8,970,687 \$812,979,062 \$4,866,547 \$233,477,890 \$233,477,890 \$25,527,684 \$682,122,146 \$1,331,533 \$2,334,77,890 \$24,138,89,616 \$13,81,195 \$1,077,025,322 \$64,131,870 \$1,556,791 \$21,28,822,184 \$21,377,991 \$22,310,203 \$227,208,567 \$21,225,712 \$2,122,712 \$2,122,712 \$2,100,000 \$2,122,712 \$2,12	\$1,105,253,066 \$15,454,400 \$226,323,515 \$2,531,657,820 \$23,265,028 \$2, \$37,501,805 \$580,057 \$308,018,261 \$2,060,678,827 \$16,261,379 \$2, \$50,106,664 \$528,513 \$32,054,670 \$125,996,551 \$534,830 \$2, \$33,739,433 \$0 \$27,184,358 \$86,078,824 \$63,990 \$18,323,547 \$0 \$7,132,529 \$31,076,621 \$51,758 \$46,766,899 \$17,033,989 \$473,899,423 \$2,099,417,536 \$223,104,330 \$2, \$44,204,457 \$914,160 \$63,854,042 \$194,818,785 \$9,510,903 \$24,586,687 \$0,906,030 \$62,549,501 \$613,491,921 \$22,245,260 \$2, \$446,777,125 \$3,689,692 \$89,70,687 \$812,979,062 \$4,866,547 \$231,925,077 \$1,556,499 \$225,727,132,087 \$417,776,50,683 \$6,096,030 \$62,549,501 \$613,491,921 \$22,245,260 \$2, \$231,925,077 \$1,556,499 \$225,727,684 \$682,122,146 \$1,556,499 \$237,185,270 \$233,477,890 \$245,220 \$241,105 \$1,314,193 \$241,105 \$1,318,371,195 \$1,077,025,322 \$64,131,870 \$1,556,499 \$25,310,203 \$21,025,712 \$1,225,712 \$21,025,712 \$21,000,000,000,000,000,000,000,000,000,0		29	\$179,108,34		\$9,179,219	\$47,357,764	\$688,765,234	\$10,651,486	\$699,416,720
\$737,501,805 \$580,057 \$308,018,261 \$528,513 \$528,513 \$53,054,670 \$125,996,551 \$534,830 \$53,739,433 \$50,106,664 \$528,513 \$52,054,670 \$125,996,551 \$534,830 \$53,739,433 \$60,734,732,529 \$13,077,054,704 \$17,033,989 \$473,899,423 \$17,033,989 \$473,899,423 \$17,048,775 \$17,033,989 \$473,899,423 \$17,048,785 \$24,566,777 \$17,050,683 \$24,566,727 \$105,055,428 \$18,727,125 \$24,566,737 \$28,707,650,683 \$28,707,687 \$28,707,687 \$28,707,687 \$28,707,687 \$28,707,687 \$28,707,687 \$28,707,687 \$28,707,687 \$28,707,687 \$28,707,687 \$28,707,687 \$28,707,687 \$28,707,687 \$28,707,687 \$28,707,087 \$28,707,087 \$28,707,087 \$21,225,712 \$21,225,712 \$21,225,712 \$21,225,712	\$737,501,805 \$580,057 \$308,018,261 \$2,060,678,827 \$16,261,379 \$2, \$50,106,664 \$528,513 \$32,054,670 \$125,996,551 \$534,830 \$23,739,433 \$0 \$27,184,358 \$86,078,824 \$63,990 \$18,325,547 \$0 \$57,132,529 \$10,76,621 \$21,758 \$46,766,899 \$17,033,989 \$47,3899,423 \$2,099,417,536 \$12,486,412 \$17,033,989 \$473,899,423 \$2,099,417,536 \$17,486,412 \$14,204,457 \$914,160 \$63,854,042 \$194,818,785 \$9,510,903 \$24,586,687 \$0 \$38,607,371 \$16,005,5428 \$1,874,273 \$177,650,683 \$6,096,030 \$62,549,501 \$613,491,921 \$22,245,260 \$177,650,683 \$6,096,030 \$62,549,501 \$613,491,921 \$22,245,260 \$174,650,683 \$1,556,499 \$14,143,143 \$17,850,689 \$14,183,225 \$141,795,656 \$1,431,493 \$18,377,991 \$13,889,616 \$18,371,195 \$1,077,025,322 \$64,131,870 \$1,556,499 \$128,822,184 \$2,377,991 \$25,310,203 \$21,225,712 \$128,822,184 \$2,377,991 \$25,310,203 \$272,908,567 \$21,225,712 \$1		28	\$626,653,61		\$15,454,400	\$226,323,515	\$2,531,657,820	\$23,265,028	\$2,554,922,848
\$50,106,664	\$50,106,664 \$528,513 \$32,054,670 \$125,996,551 \$534,830 \$ \$ \$ \$33,739,433 \$ \$ \$ \$ \$ \$ \$ \$ \$ \$ \$ \$ \$ \$ \$ \$ \$ \$	, \$15,6	22	\$504,798,43		\$580,057	\$308,018,261	\$2,060,678,827	\$16,261,379	\$2,076,940,206
\$33,739,433 \$0 \$27,184,358 \$86,078,824 \$63,990 \$18,323,547 \$0 \$0 \$7,132,529 \$131,076,621 \$21,758 \$21,758 \$46,766,899 \$156,661,726 \$17,486,412 \$5604,950,791 \$17,033,989 \$473,899,423 \$2,099,417,536 \$223,104,330 \$2,544,204,457 \$914,160 \$63,854,042 \$194,818,785 \$9,510,903 \$24,586,687 \$0 \$0 \$0,000,371 \$560,067,561 \$0,510,003 \$28,405,927 \$0,906,030 \$62,549,501 \$613,491,921 \$22,245,260 \$284,566,777,125 \$3,689,692 \$8,970,687 \$812,979,062 \$4,866,547 \$5231,925,077 \$1,556,499 \$25,527,684 \$682,122,146 \$1,556,499 \$233,477,890 \$0,514,183,225 \$141,795,656 \$1,431,493 \$23,3477,890 \$415,222 \$7,045,903 \$10,770,253,322 \$64,131,870 \$1,556,399 \$25,377,991 \$225,210,203 \$2272,908,567 \$21,225,712 \$125,712	\$33,739,433 \$0 \$27,184,358 \$86,078,824 \$63,990 \$18,323,547 \$0 \$0 \$7,132,529 \$131,076,621 \$21,758 \$45,768,899 \$156,661,726 \$17,486,412 \$5604,950,791 \$17,033,989 \$473,899,423 \$2,099,417,536 \$223,104,330 \$2,524,204,457 \$914,160 \$63,854,042 \$194,818,785 \$9,510,903 \$524,586,687 \$0 \$8,907,371 \$56,067,561 \$0 \$1,874,273 \$28,405,927 \$0 \$36,667,272 \$105,055,428 \$1,874,273 \$28,405,927 \$0 \$36,607,272 \$105,055,428 \$1,874,273 \$245,668,754 \$0,030 \$62,549,501 \$613,491,921 \$22,245,260 \$245,668,754 \$0,050,030 \$62,549,501 \$613,491,921 \$22,245,260 \$244,568,754 \$0,050,030 \$62,549,501 \$613,491,921 \$22,245,260 \$2416,777,125 \$3,689,692 \$89,70,687 \$812,979,062 \$4,866,547 \$231,925,077 \$1,556,499 \$25,527,684 \$682,122,144 \$1,556,499 \$25,527,684 \$682,122,144 \$6,283,021 \$233,477,890 \$451,222 \$7,045,903 \$128,914,444 \$6,283,021 \$246,519,310 \$451,222 \$7,045,903 \$272,908,567 \$21,225,712 \$21,		17	\$15,709,51		\$528,513	\$32,054,670	\$125,996,551	\$534,830	\$126,531,381
\$18,323,547	\$18,323,547 \$46,766,899 \$47,132,529 \$45,6176 \$47,486,412 \$504,950,791 \$17,033,989 \$473,899,423 \$2,099,417,536 \$423,104,330 \$44,204,457 \$914,160 \$63,854,042 \$194,818,785 \$2,099,417,536 \$23,104,330 \$24,204,457 \$28,405,927 \$0 \$8,907,371 \$1,56,0683 \$6,096,030 \$62,549,501 \$613,491,921 \$22,245,260 \$24,568,754 \$28,076,377 \$1,556,499 \$231,925,077 \$1,556,499 \$233,477,890 \$416,777,125 \$166,896 \$24,687,122,146 \$1,516,499 \$233,477,890 \$41,102 \$41,103,10 \$41,103,103 \$41,11,795,656 \$1,077,025,322 \$1,225,712 \$1,225,712		90	\$12,094,24		\$0	\$27,184,358	\$86,078,824	\$63,990	\$86,142,814
\$46,766,899 \$584,612 \$5,894,998 \$156,661,726 \$17,486,412 \$504,950,791 \$17,033,989 \$473,899,423 \$2,099,417,536 \$223,104,330 \$44,204,457 \$914,160 \$63,854,042 \$194,818,785 \$9,510,903 \$224,526,687 \$6 \$8,907,371 \$56,067,561 \$0,854,0592 \$177,650,683 \$6,096,030 \$62,549,501 \$613,491,921 \$22,245,260 \$24,568,754 \$480,435,582 \$1,874,273 \$177,650,683 \$6,096,030 \$62,549,501 \$613,491,921 \$22,245,260 \$24,568,754 \$480,435,582 \$271,400 \$416,777,125 \$3,689,692 \$89,70,687 \$812,979,062 \$4,866,547 \$231,925,077 \$1,556,499 \$25,527,684 \$682,122,146 \$1,556,499 \$233,477,890 \$6,886,896 \$85,494,229 \$720,132,087 \$4,331,533 \$46,519,310 \$451,222 \$7,045,903 \$128,914,444 \$6,283,021 \$387,976,397 \$21,325,712 \$21,225,712	\$46,766,899 \$584,612 \$5,894,998 \$156,661,726 \$17,486,412 \$504,950,791 \$17,033,989 \$473,899,423 \$2,099,417,536 \$223,104,330 \$44,204,457 \$914,160 \$63,854,042 \$194,818,785 \$9,510,903 \$24,586,687 \$0 \$8,907,371 \$56,067,561 \$0,852,405,927 \$0 \$36,667,272 \$105,055,428 \$1,874,273 \$177,650,683 \$6,096,030 \$62,549,501 \$613,491,921 \$22,245,260 \$24,568,754 \$480,435,582 \$27,1400 \$416,777,125 \$3,689,692 \$8,970,687 \$812,979,062 \$4,866,547 \$231,925,077 \$1,556,499 \$25,527,684 \$682,122,146 \$1,556,499 \$237,185,270 \$966,896 \$85,494,229 \$720,132,087 \$4,331,533 \$46,519,310 \$451,222 \$7,045,903 \$272,908,567 \$51,225,712 \$128,822,184 \$2,377,991 \$25,310,203 \$272,908,567 \$21,225,712		28	\$1,484,81		\$0	\$7,132,529	\$31,076,621	\$21,758	\$31,098,379
\$504,950,791 \$17,033,989 \$473,899,423 \$2,099,417,536 \$223,104,330 \$44,204,457 \$914,160 \$63,854,042 \$194,818,785 \$9,510,903 \$24,586,687 \$0 \$8,907,371 \$56,067,561 \$0 \$0 \$28,405,927 \$0 \$36,667,272 \$105,055,428 \$1,874,273 \$177,650,683 \$6,096,030 \$62,549,501 \$613,491,921 \$22,245,260 \$24,568,754 \$480,435,582 \$27,440 \$480,435,582 \$27,1400 \$416,777,125 \$3,689,692 \$8,970,687 \$812,979,062 \$4,866,547 \$231,925,077 \$1,556,499 \$25,527,684 \$682,122,146 \$1,556,499 \$237,185,270 \$966,896 \$85,494,229 \$720,132,087 \$4,331,533 \$3477,890 \$451,222 \$7,045,903 \$128,914,444 \$6,283,021 \$387,976,397 \$13,889,616 \$18,371,195 \$1,077,025,322 \$64,131,870 \$128,822,184 \$22,377,991 \$25,310,203 \$272,908,567 \$21,225,712	\$504,950,791 \$17,033,989 \$473,899,423 \$2,099,417,536 \$223,104,330 \$44,204,457 \$914,160 \$63,854,042 \$194,818,785 \$9,510,903 \$24,586,687 \$0 \$8,907,371 \$56,067,561 \$0,852,405,927 \$0 \$36,667,272 \$105,055,428 \$1,874,273 \$177,650,683 \$6,096,030 \$62,549,501 \$613,491,921 \$22,245,260 \$24,568,754 \$406,030 \$62,549,501 \$613,491,921 \$22,245,260 \$24,568,754 \$480,435,582 \$271,400 \$416,777,125 \$3,689,692 \$8,970,687 \$812,979,062 \$4,866,547 \$231,925,077 \$1,556,499 \$25,527,684 \$682,122,146 \$1,556,499 \$237,185,270 \$966,896 \$85,494,229 \$720,132,087 \$4,331,533 \$46,519,310 \$451,222 \$7,045,903 \$128,914,444 \$6,283,021 \$387,976,397 \$13,889,616 \$18,371,195 \$1,077,025,322 \$64,131,870 \$128,822,184 \$2,377,991 \$25,310,203 \$272,908,567 \$21,225,712		8	\$54,070,97		\$584,612	\$5,894,998	\$156,661,726	\$17,486,412	\$174,148,138
\$44,204,457 \$914,160 \$63,854,042 \$194,818,785 \$9,510,903 \$24,586,687 \$0 \$8,907,371 \$56,067,561 \$0 \$0 \$28,405,927 \$0 \$36,667,272 \$105,055,428 \$1,874,273 \$177,650,683 \$6,096,030 \$62,549,501 \$613,491,921 \$22,245,260 \$24,568,754 \$480,435,582 \$271,400 \$416,777,125 \$3,689,692 \$8,970,687 \$812,979,062 \$4,866,547 \$231,925,077 \$1,556,499 \$25,527,684 \$682,122,146 \$1,556,499 \$233,477,890 \$0 \$14,183,225 \$141,795,656 \$1,431,493 \$46,519,310 \$451,222 \$7,045,903 \$128,914,444 \$6,283,021 \$387,976,397 \$13,889,616 \$18,371,195 \$1,077,025,322 \$64,131,870 \$128,822,184 \$22,377,991 \$25,310,203 \$272,908,567 \$21,225,712	\$44,204,457 \$914,160 \$63,854,042 \$194,818,785 \$9,510,903 \$24,586,687 \$0 \$8,907,371 \$56,067,561 \$0 \$0 \$28,405,927 \$0 \$36,667,272 \$105,055,428 \$1,874,273 \$177,650,683 \$6,096,030 \$62,549,501 \$613,491,921 \$22,245,260 \$24,568,754 \$480,435,582 \$271,400 \$416,777,125 \$3,689,692 \$8,970,687 \$812,979,062 \$4,866,547 \$231,925,077 \$1,556,499 \$25,527,684 \$682,122,146 \$1,556,499 \$237,185,270 \$966,896 \$85,494,229 \$720,132,087 \$4,331,533 \$3,477,890 \$0 \$14,183,225 \$141,795,656 \$1,431,493 \$46,519,310 \$451,222 \$7,045,903 \$128,914,444 \$6,283,021 \$387,976,397 \$25,377,991 \$25,310,203 \$272,908,567 \$21,225,712	\$2	4	\$470,314,74		\$17,033,989	\$473,899,423	\$2,099,417,536	\$223,104,330	\$2,322,521,866
\$24,586,687	\$24,586,687	\$8,596,7	43	\$35,348,46		\$914,160	\$63,854,042	\$194,818,785	\$9,510,903	\$204,329,688
\$28,405,927 \$0 \$36,667,272 \$105,055,428 \$1,874,273 \$177,650,683 \$6,096,030 \$62,549,501 \$613,491,921 \$22,245,260 \$24,568,754 \$480,435,582 \$271,400 \$416,777,125 \$3,689,692 \$8,970,687 \$812,979,062 \$4,866,547 \$231,925,077 \$1,556,499 \$25,527,684 \$682,122,146 \$1,556,499 \$233,477,890 \$0 \$14,183,225 \$141,795,656 \$1,431,493 \$46,519,310 \$451,222 \$7,045,903 \$128,914,444 \$6,283,021 \$387,976,397 \$13,889,616 \$18,371,195 \$1,077,025,322 \$64,131,870 \$128,822,184 \$23,377,991 \$25,310,203 \$272,908,567 \$21,225,712	\$28,405,927		S	\$10,043,10		\$0	\$8,907,371	\$56,067,561	\$0	\$56,067,561
\$177,650,683 \$6,096,030 \$62,549,501 \$613,491,921 \$22,245,260 \$24,568,754 \$480,435,582 \$271,400 \$416,777,125 \$3,689,692 \$8,970,687 \$812,979,062 \$4,866,547 \$231,925,077 \$1,556,499 \$25,527,684 \$682,122,146 \$1,556,499 \$233,185,270 \$966,896 \$85,494,229 \$720,132,087 \$4,331,533 \$333,477,890 \$0 \$14,183,225 \$141,795,656 \$1,431,493 \$46,519,310 \$451,222 \$7,045,903 \$128,914,444 \$6,283,021 \$387,976,397 \$13,889,616 \$18,371,195 \$1,077,025,322 \$64,131,870 \$128,822,184 \$2,377,991 \$25,310,203 \$272,908,567 \$21,225,712	\$177,650,683 \$6,096,030 \$62,549,501 \$613,491,921 \$22,245,260 \$24,568,754 \$480,435,582 \$271,400 \$416,777,125 \$3,689,692 \$8,970,687 \$812,979,062 \$4,866,547 \$231,925,077 \$1,556,499 \$25,527,684 \$682,122,146 \$1,556,499 \$237,185,270 \$96,896 \$85,494,229 \$720,132,087 \$4,331,533 \$33,477,890 \$0.0000000000000000000000000000000000		73	\$19,659,49		\$0	\$36,667,272	\$105,055,428	\$1,874,273	\$106,929,701
\$24,568,754 \$0 \$280,734,744 \$480,435,582 \$271,400 \$416,777,125 \$3,689,692 \$8,970,687 \$812,979,062 \$4,866,547 \$231,925,077 \$1,556,499 \$25,527,684 \$682,122,146 \$1,556,499 \$237,185,270 \$966,896 \$85,494,229 \$720,132,087 \$4,331,533 \$33,477,890 \$0 \$14,183,225 \$141,795,656 \$1,431,493 \$46,519,310 \$451,222 \$7,045,903 \$128,914,444 \$6,283,021 \$387,976,397 \$13,889,616 \$18,371,195 \$1,077,025,322 \$64,131,870 \$1 \$128,822,184 \$2,377,991 \$25,310,203 \$272,908,567 \$21,225,712	\$24,568,754 \$0 \$280,734,744 \$480,435,582 \$271,400 \$416,777,125 \$3,689,692 \$8,970,687 \$812,979,062 \$4,866,547 \$231,925,077 \$1,556,499 \$25,527,684 \$682,122,146 \$1,556,499 \$237,185,270 \$966,896 \$85,494,229 \$720,132,087 \$4,331,533 \$33,477,890 \$0 \$14,183,225 \$141,795,656 \$1,431,493 \$46,519,310 \$451,222 \$7,045,903 \$128,914,444 \$6,283,021 \$387,976,397 \$13,889,616 \$18,371,195 \$1,077,025,322 \$64,131,870 \$1 \$128,822,184 \$2,377,991 \$25,310,203 \$272,908,567 \$21,225,712	\$224,721,641 \$16,149,230	30	\$148,570,09	_	\$6,096,030	\$62,549,501	\$613,491,921	\$22,245,260	\$635,737,181
\$416,777,125 \$3,689,692 \$8,970,687 \$812,979,062 \$4,866,547 \$231,925,077 \$1,556,499 \$25,527,684 \$682,122,146 \$1,556,499 \$237,185,270 \$966,896 \$85,494,229 \$720,132,087 \$4,331,533 \$33,477,890 \$0 \$14,183,225 \$141,795,656 \$1,431,493 \$46,519,310 \$451,222 \$7,045,903 \$128,914,444 \$6,283,021 \$387,976,397 \$13,889,616 \$18,371,195 \$1,077,025,322 \$64,131,870 \$128,822,184 \$2,377,991 \$25,310,203 \$272,908,567 \$21,225,712	\$416,777,125 \$3,689,692 \$8,970,687 \$812,979,062 \$4,866,547 \$231,925,077 \$1,556,499 \$25,527,684 \$682,122,146 \$1,556,499 \$237,185,270 \$966,896 \$85,494,229 \$720,132,087 \$4,331,533 \$33,477,890 \$6,4131,222 \$7,045,903 \$128,914,444 \$6,283,021 \$387,976,397 \$13,889,616 \$18,371,195 \$1,077,025,322 \$64,131,870 \$158,822,184 \$2,377,991 \$25,310,203 \$272,908,567 \$21,225,712	\$159,652,361 \$271,400	8	\$15,479,72		\$0	\$280,734,744	\$480,435,582	\$271,400	\$480,706,982
\$231,925,077 \$1,556,499 \$25,527,684 \$682,122,146 \$1,556,499 \$237,185,270 \$966,896 \$85,494,229 \$720,132,087 \$4,331,533 \$33,477,890 \$0 \$14,183,225 \$141,795,656 \$1,431,493 \$46,519,310 \$451,222 \$7,045,903 \$128,914,444 \$6,283,021 \$387,976,397 \$13,889,616 \$18,371,195 \$1,077,025,322 \$64,131,870 \$128,822,184 \$2,377,991 \$25,310,203 \$272,908,567 \$21,225,712	\$231,925,077 \$1,556,499 \$25,527,684 \$682,122,146 \$1,556,499 \$237,185,270 \$966,896 \$85,494,229 \$720,132,087 \$4,331,533 \$33,477,890 \$0.0000000000000000000000000000000000	Š	22	\$232,120,21	•	\$3,689,692	\$8,970,687	\$812,979,062	\$4,866,547	\$817,845,609
\$237,185,270 \$966,896 \$85,494,229 \$720,132,087 \$4,331,533 \$33,477,890 \$0 \$14,183,225 \$141,795,656 \$1,431,493 \$46,519,310 \$451,222 \$7,045,903 \$128,914,444 \$6,283,021 \$387,976,397 \$13,889,616 \$18,371,195 \$1,077,025,322 \$64,131,870 \$128,822,184 \$2,377,991 \$25,310,203 \$272,908,567 \$21,225,712	\$237,185,270 \$966,896 \$85,494,229 \$720,132,087 \$4,331,533 \$33,477,890 \$0 \$14,183,225 \$141,795,656 \$1,431,493 \$46,519,310 \$451,222 \$7,045,903 \$128,914,444 \$6,283,021 \$387,976,397 \$13,889,616 \$18,371,195 \$1,077,025,322 \$64,131,870 \$1 \$128,822,184 \$2,377,991 \$25,310,203 \$272,908,567 \$21,225,712		\$0	\$228,314,92		\$1,556,499	\$25,527,684	\$682,122,146	\$1,556,499	\$683,678,645
\$33,477,890 \$0 \$14,183,225 \$141,795,656 \$1,431,493 \$46,519,310 \$451,22 \$7,045,903 \$128,914,444 \$6,283,021 \$387,976,397 \$13,889,616 \$18,371,195 \$1,077,025,322 \$64,131,870 \$1 \$128,822,184 \$2,377,991 \$25,310,203 \$272,908,567 \$21,225,712	\$33,477,890 \$0 \$14,183,225 \$141,795,656 \$1,431,493 \$46,519,310 \$451,222 \$7,045,903 \$128,914,444 \$6,283,021 \$387,976,397 \$13,889,616 \$18,371,195 \$1,077,025,322 \$64,131,870 \$1 \$128,822,184 \$2,377,991 \$25,310,203 \$272,908,567 \$21,225,712	\$198,020,517 \$3,364,637	37	\$199,432,07	٠.	\$966,896	\$85,494,229	\$720,132,087	\$4,331,533	\$724,463,620
\$46,519,310 \$451,222 \$7,045,903 \$128,914,444 \$6,283,021 \$387,976,397 \$13,889,616 \$18,371,195 \$1,077,025,322 \$64,131,870 \$1 \$128,822,184 \$2,377,991 \$25,310,203 \$272,908,567 \$21,225,712	\$46,519,310 \$451,222 \$7,045,903 \$128,914,444 \$6,283,021 \$387,976,397 \$13,889,616 \$18,371,195 \$1,077,025,322 \$64,131,870 \$1 \$128,822,184 \$2,377,991 \$25,310,203 \$272,908,567 \$21,225,712	\$68,938,163 \$1,431,493	93	\$25,196,37		\$0	\$14,183,225	\$141,795,656	\$1,431,493	\$143,227,149
\$387,976,397 \$13,889,616 \$18,371,195 \$1,077,025,322 \$64,131,870 \$1 \$128,822,184 \$2,377,991 \$25,310,203 \$272,908,567 \$21,225,712	\$387,976,397 \$13,889,616 \$18,371,195 \$1,077,025,322 \$64,131,870 \$1 \$128,822,184 \$2,377,991 \$25,310,203 \$272,908,567 \$21,225,712	\$38,477,551 \$5,831,799	66	\$36,871,68	_	\$451,222	\$7,045,903	\$128,914,444	\$6,283,021	\$135,197,465
\$128,822,184 \$2,377,991 \$25,310,203 \$272,908,567 \$21,225,712	\$128,822,184 \$2,377,991 \$25,310,203 \$272,908,567 \$21,225,712	\$363,830,328 \$50,242,254	54	\$306,847,40		\$13,889,616	\$18,371,195	\$1,077,025,322	\$64,131,870	\$1,141,157,192
		\$69.078,625 \$18,847,721	71	\$49,697.55	٠.	\$2,377,991	\$25.310.203	\$272,908,567	\$21.225.712	\$294.134.279

Mississippi Department of Revenue Annual Report Fiscal Year 2023

#### Ad Valorem Assessments for All Counties Calendar Year 2022

	Δ.	Personal Proper- ty			Real Property		Total Excluding	Total	
		\$ 27-39-329 &	Real Property	Real Property	§ 27-39-329 &	<b>Public Service</b>	§ 27-39-329 &	\$ 27-39-329 &	Total
County	Class III and V	School Tax	Class I	Class II	School Tax	Class IV	School Tax	School Tax	Assessment
LINCOLN	\$131,258,882	\$9,785,551	\$87,547,934	\$101,946,886	\$987,665	\$25,675,584	\$346,429,286	\$10,773,216	\$357,202,502
LOWNDES	\$597,651,918	\$16,338,156		\$250,421,297	\$1,037,817	\$34,254,593	\$1,030,276,535	\$17,375,973	\$1,047,652,508
, MADISON	\$536,098,649	\$15,509,040	\$699,368,546	\$678,507,248	\$7,601,111	\$76,892,251	\$1,990,866,694	\$23,110,151	\$2,013,976,845
MARION	\$52,338,734	\$1,690,223	\$51,155,018	\$60,305,749	\$239,034	\$19,912,388	\$183,711,889	\$1,929,257	\$185,641,146
MARSHALL	\$109,086,853	\$41,721,006	\$101,040,280	\$196,133,512	\$77,470,015	\$19,279,544	\$425,540,189	\$119,191,021	\$544,731,210
. MONROE	\$125,259,201	\$31,054,204	\$79,156,774	\$72,031,737	\$2,340,992	\$70,124,216	\$346,571,928	\$33,395,196	\$379,967,124
MONTGOMERY	\$19,028,199	\$0	\$20,979,639	\$26,985,363	\$0	\$5,759,786	\$72,752,987	\$0	\$72,752,987
' NESHOBA	\$62,014,622	\$8,890,413	\$57,560,352	\$64,592,127	\$1,243,168	\$4,492,844	\$188,659,945	\$10,133,581	\$198,793,526
NEWTON	\$61,717,520	\$0	\$44,093,993	\$47,839,583	\$0	\$13,141,128	\$166,792,224	\$0	\$166,792,224
NOXUBEE	\$34,915,195	\$426,393	\$13,080,310	\$30,535,860	\$700,019	\$14,957,724	\$93,489,089	\$1,126,412	\$94,615,501
OKTIBBEHA	\$80,494,302	\$494,371	\$141,986,222	\$243,028,203	\$3,652,319	\$8,192,239	\$473,700,966	\$4,146,690	\$477,847,656
PANOLA	\$91,779,409	\$3,705,225	\$69,183,665	\$97,181,981	\$1,821,191	\$42,553,168	\$300,698,223	\$5,526,416	\$306,224,639
, PEARL RIVER	\$130,047,746	\$921,990	\$147,914,512	\$149,117,172	\$177,442	\$27,610,769	\$454,690,199	\$1,099,432	\$455,789,631
PERRY	\$65,692,035	\$0	\$23,374,857	\$22,081,165	\$0	\$33,744,078	\$144,892,135	\$	\$144,892,135
PIKE	\$108,086,903	\$6,995,865	\$73,877,150	\$117,011,754	\$134,173	\$34,978,122	\$333,953,929	\$7,130,038	\$341,083,967
PONTOTOC	\$68,681,118	\$9,353,253	\$62,307,348	\$63,148,896	\$3,230,679	\$2,705,371	\$196,842,733	\$12,583,932	\$209,426,665
PRENTISS	\$45,976,139	\$16,763,313	\$48,034,485	\$48,744,126	\$1,243,069	\$2,370,978	\$145,125,728	\$18,006,382	\$163,132,110
QUITMAN	\$9,314,145	\$15,183	\$7,185,871	\$31,585,325	\$30,747	\$23,134,958	\$71,220,299	\$45,930	\$71,266,229
RANKIN	\$544,403,247	\$19,876,411	\$678,956,226	\$654,069,890	\$18,347,241	\$84,806,730	\$1,962,236,093	\$38,223,652	\$2,000,459,745
SCOTT	\$95,029,858	\$21,707,400	\$45,330,345	\$73,186,996	\$2,108,656	\$12,467,195	\$226,014,394	\$23,816,056	\$249,830,450
SHARKEY	\$9,723,921	\$0	\$5,692,841	\$26,913,364	\$192,570	\$12,135,562	\$54,465,688	\$192,570	\$54,658,258
SIMPSON	\$93,402,156	\$2,191,059	\$50,020,060	\$82,968,220	\$18	\$51,420,210	\$277,810,646	\$2,191,077	\$280,001,723
SMITH	\$76,108,762	\$0	\$36,069,193	\$36,837,788	\$0	\$23,537,308	\$172,553,051	\$0	\$172,553,051
STONE	\$39,702,532	\$2,658,060	\$38,863,856	\$42,747,293	\$13,629	\$11,159,692	\$132,473,373	\$2,671,689	\$135,145,062
SUNFLOWER	\$57,048,981	\$5,033,020	\$33,393,595	\$100,850,042	\$963,098	\$30,976,570	\$222,269,188	\$5,996,118	\$228,265,306
TALLAHATCHIE	\$21,459,762	\$0	\$14,860,748	\$74,689,696	\$63,734	\$20,766,490	\$131,776,696	\$63,734	\$131,840,430
TATE	\$57,239,900	\$8,654,587	\$90,728,387	\$43,107,389	\$7,525,983	\$21,809,360	\$212,885,036	\$16,180,570	\$229,065,606
TIPPAH	\$53,332,262	\$9,622,861	\$39,139,802	\$41,844,767	\$817,135	\$4,047,994	\$138,364,825	\$10,439,996	\$148,804,821
TISHOMINGO	\$64,175,445	\$20,877,371	\$45,320,350	\$68,718,014	\$2,961,235	\$3,501,671	\$181,715,480	\$23,838,606	\$205,554,086
TUNICA	\$58,218,631	\$6,663,856		\$105,423,394	\$5,175,683	\$16,016,955	\$191,902,194	\$11,839,539	\$203,741,733
NOINO	\$122,648,387	\$13,294,075	\$61,012,830	\$112,293,954	\$5,419,400	\$18,862,247	\$314,817,418	\$18,713,475	\$333,530,893
WALTHALL	\$27,332,584	\$0	\$30,807,852	\$30,740,767	\$0	\$28,020,578	\$116,901,781	\$0	\$116,901,781
WARREN	\$238,935,546	\$0	\$139,276,868	\$215,881,313	\$0	\$78,323,496	\$672,417,223	\$	\$672,417,223
WASHINGTON	\$110,875,249	\$10,194,269	\$75,373,257	\$154,582,667	\$2,030,998	\$116,454,704	\$457,285,877	\$12,225,267	\$469,511,144
WAYNE	\$56,313,758	\$4,663,832	\$45,048,639	\$54,688,115	\$172,351	\$11,560,058	\$167,610,570	\$4,836,183	\$172,446,753
WEBSTER	\$22,629,221	\$1,036,531	\$26,055,638	\$29,472,022	\$1,131,046	\$2,111,793	\$80,268,674	\$2,167,577	\$82,436,251
WILKINSON	\$21,210,532	\$0	\$12,172,658	\$31,766,750	\$0	\$5,891,518	\$71,041,458	\$	\$71,041,458
WINSTON	\$56,280,473	\$2,597	\$41,236,299	\$53,641,439	\$0	\$13,231,367	\$164,389,578	\$2,597	\$164,392,175
YALOBUSHA	\$24,822,310	\$15,990,676	\$24,581,367	\$26,622,432	\$3,715,574	\$8,723,096	\$84,749,205	\$19,706,250	\$104,455,455
YAZOO	\$63,029,845	\$18,493,196	\$40,499,036	\$82,148,812	\$335,558	\$29,223,133	\$214,900,826	\$18,828,754	\$233,729,580
Total	\$9.809.706.041		\$8.391.840.854		\$385,432,215	σ,	\$33.099.518.014	S	\$34.312.513.966
420		\$827,563,737		\$11,252,271,409		\$3,645,699,710		\$1,212,995,952	

Telephone Companies	2022	2021	2020	2019	2018
AT&T Communications	\$8,600,000	\$6,800,000	\$6,300,000	\$6,200,000	\$5,600,000
Bellsouth Telecommunications, Inc.	\$138,200,000	\$136,500,000	\$151,400,000	\$164,500,000	\$178,300,000
Centurylink Commnications, Llc (Fka Centurytel Fiber Company II, LLC)	\$10,700,000	\$11,400,000	\$12,200,000	\$13,300,000	\$13,300,000
Delta Telephone Company					
Franklin Telephone Company	\$7,460,000	\$7,000,000	\$6,600,000	\$6,400,000	\$6,200,000
Level 3 Communications, Inc.					
MCI Metro Access Transmission Services, LLC	\$960,000	\$1,090,000	\$1,100,000	\$1,050,000	\$1,030,000
MCI Worldcom Network Services, Inc. (MCICS)	\$1,650,000	\$1,800,000	\$1,560,000	\$1,400,000	\$1,300,000
Network Telephone Corporation	\$33,000	\$33,000	\$120,000	\$120,000	\$130,000
Qwest Communications, Inc.	 ¢530.000			 65.40.000	 \$5.40.000
Sprint Communications	\$530,000	\$580,000	\$540,000	\$540,000	\$540,000
Windstream-Kentucky Data Link	\$1,380,000	\$1,380,000	\$1,610,000	\$1,660,000	\$1,640,000
Total Telephone	\$169,513,000	\$166,583,000	\$181,430,000	\$195,170,000	\$208,040,000
Electric Companies	2022	2021	2020	2019	2018
Entergy Mississippi, Inc. (Fka MP&L)	\$822,200,000	\$717,900,000	\$639,300,000	\$549,100,000	\$555,510,000
Gulf Power Company	\$110,090,000	\$109,040,000	\$113,000,000	\$115,100,000	\$116,900,000
Mississippi Power Company	\$930,870,000	\$945,040,000	\$945,845,490	\$888,710,953	\$873,097,432
System Energy Resources, Inc Grand Gulf	\$450,000,000	\$471,100,000	\$464,900,000	\$459,500,000	\$459,500,000
Total Electric	\$2,313,160,000	\$2,243,080,000	\$2,163,045,490	\$2,012,410,953	\$2,005,007,432
Airlines	2022	2021	2020	2019	2018
Air Wisconsin Airlines		\$2,430	\$26,960	\$62,880	\$6,330
Allegiant Air LLC	\$31,850	\$35,140	\$56,900	\$27,030	\$14,750
Airtran Airways					
Allegiant Air LLC					
Envoy Air, Inc. (Fka American Eagle)	\$1,036,360	\$627,670	\$32,460	\$36,800	\$538,300
Atlantic Southeast Airline					
Boutique Air, Inc.	\$0	\$971,500	\$968,860	\$1,421,880	\$113,270
Chautauqua Airlines					
Colgan Air Inc					
Comair					
Express Jet Airlines (Continental Express)			\$108,170	\$105,760	\$338,710
Delta Airlines Inc.	\$295,730	\$209,870	\$978,320	\$402,970	\$811,210
Endeavor Air Inc. Fka Pinnacle Airlines (Northwest Airlink) (Express Airlines I)	\$511,720	\$1,569,770	\$636,530	\$258,800	\$5,140
Fedex Express (Fka Federal Express Corporation)					
Frontier Airlines, Inc.			\$196,100	\$47,470	
Martinaire, Inc.	\$47,380	\$40,810	\$39,540	\$41,560	\$43,340
Mesa Airlines (U.S. Air Exp.) (Air Midwest)	\$80,600	\$500,930	\$1,594,250	\$1,621,720	\$1,014,690
Mesaba Airlines					
Minnesota Airlines, LLC Dba Sun Country Airlines	\$794,150	\$645,370	\$597,150	\$1,361,460	\$1,155,410
Piedmont Airlines, Inc.	\$1,540	\$1,470	\$1,620		
PSA Airlines	\$1,115,180	\$1,284,180	\$1,429,740	\$1,220,130	\$1,711,920
Republic Airline, Inc.					

2017	2016	2015	2014	2013	Telephone Companies
\$4,400,000	\$4,400,000	\$5,200,000	\$5,400,000	\$5,400,000	AT&T Communications
\$204,800,000	\$231,700,000	\$259,600,000	\$282,900,000	\$267,000,000	Bellsouth Telecommunications, Inc.
\$1,680,000	\$1,740,000	\$1,940,000	\$690,000	\$640,000	Centurylink Commnications, Llc (Fka Centurytel Fiber Company II, LLC)
\$1,460,000	\$1,490,000	\$1,540,000	\$1,470,000	\$1,500,000	Delta Telephone Company
\$4,540,000	\$4,670,000	\$4,500,000	\$5,000,000	\$5,000,000	Franklin Telephone Company
\$7,800,000	\$7,100,000	\$6,700,000	\$4,200,000	\$4,100,000	Level 3 Communications, Inc.
\$870,000	\$800,000	\$800,000	\$600,000	\$500,000	MCI Metro Access Transmission Services, LLC
\$1,290,000	\$1,800,000	\$2,400,000	\$2,600,000	\$2,500,000	MCI Worldcom Network Services, Inc. (MCICS)
\$270,000	\$400,000	\$530,000	\$560,000	\$370,000	Network Telephone Corporation
			\$1,280,000	\$1,240,000	Qwest Communications, Inc.
\$760,000	\$900,000	\$1,000,000	\$1,400,000	\$2,200,000	Sprint Communications
\$1,760,000	\$1,810,000	\$1,720,000	\$1,760,000	\$1,610,000	Windstream-Kentucky Data Link
\$229,630,000	\$256,810,000	\$285,930,000	\$307,860,000	\$292,060,000	Total Telephone
2017	2016	2015	2014	2013	Electric Companies
\$558,000,000	\$526,000,000	\$509,000,000	\$486,000,000	\$479,000,000	Entergy Mississippi, Inc. (Fka MP&L)
\$121,100,000	\$119,100,000	\$78,600,000	\$66,800,000	\$54,400,000	Gulf Power Company
\$769,946,214	\$738,042,767	\$603,134,397	\$608,084,039	\$526,418,200	Mississippi Power Company
\$486,000,000	\$504,000,000	\$512,000,000	\$480,000,000	\$471,000,000	System Energy Resources, Inc Grand Gulf
\$1,935,046,214	\$1,887,142,767	\$1,702,734,397	\$1,640,884,039	\$1,530,818,200	Total Electric
2017	2016	2015	2014	2013	Airlines
\$43,580	\$135,360	\$403,200	\$430,560	\$364,030	Air Wisconsin Airlines
					Allegiant Air LLC
					Airtran Airways
			\$1,630	\$128,500	Allegiant Air LLC
\$262,760	\$527,090	\$1,059,970	\$1,250,060	\$1,031,980	Envoy Air, Inc. (Fka American Eagle)
					Atlantic Southeast Airline
\$57,450	\$16,990				Boutique Air, Inc.
			\$390	\$21,500	Chautauqua Airlines
					Colgan Air Inc Comair
\$1,264,280	\$1,463,200	\$2,177,560	\$3,170,950	\$3,298,310	Express Jet Airlines (Continental Express)
\$896,700	\$1,425,960	\$1,253,520	\$813,960	\$1,134,420	Delta Airlines Inc.
\$21,360			\$31,110	\$906,400	Endeavor Air Inc. Fka Pinnacle Airlines (Northwest Airlink) (Express Airlines I)
	\$90	\$110		\$160	Fedex Express (Fka Federal Express Corporation)
\$20,610					Martinaire, Inc.
\$836,670		\$350	\$4,230		Mesa Airlines (U.S. Air Exp.) (Air Midwest)
					Mesaba Airlines
\$1,011,900	\$1,821,440				Minnesota Airlines, LLC Dba Sun Country Airlines
					Piedmont Airlines, Inc.
\$1,333,500	\$1,580,370	\$1,328,690	\$1,314,020	\$1,269,090	PSA Airlines
\$750		\$638,820	\$1,004,690	\$484,490	Republic Airline, Inc.

Airlines continued	2022	2021	2020	2019	2018
Silver Airways					
Skywest, Inc.	\$102,690	\$314,490	\$186,530	\$4,530	\$128,970
Southwest Airlines Company	\$784,190				
Songbird Airway					
United Parcel Service Company	\$624,280	\$1,053,500	\$1,002,980	\$1,015,120	\$967,400
United Airlines, Inc. (Fka United Continental Holdings, Inc.)	\$13,290	\$5,100	\$6,850	\$3,200	\$7,810
Xtra Airways (TEM Enterprises)					\$11,230
Total Airline	\$5,438,960	\$7,262,230	\$7,862,960	\$7,631,310	\$6,868,480
Railroads	2022	2021	2020	2019	2018
Burlington Northern Santa Fe Railway	\$26,100,000	\$23,900,000	\$23,200,000	\$21,800,000	\$21,300,000
CSX Transportation, Inc.	\$15,200,000	\$13,400,000	\$11,800,000	\$10,300,000	\$9,000,000
Grand Trunk Railroad (CN/LCR)	\$92,600,000	\$90,600,000	\$93,900,000	\$92,950,000	\$90,890,000
Kansas City Southern Railway	\$46,600,000	\$39,600,000	\$38,200,000	\$39,000,000	\$37,500,000
Norfolk Southern Corp.	\$33,100,000	\$30,000,000	\$30,200,000	\$27,850,000	\$28,100,000
Alabama & Gulf Coast Railroad	\$810,000	\$1,230,000	\$730,000	\$668,000	\$650,000
Alabama Southern Railroad, Inc.	\$320,000	\$310,000	\$270,000	\$198,000	\$199,000
Columbus & Greenville Railway	\$6,500,000	\$6,500,000	\$6,450,000	\$6,000,000	\$5,400,000
Gloster Southern RR					
Grenada Railway, LLC	\$2,070,000	\$2,110,000	\$2,340,000	\$4,250,000	\$6,450,000
M & B Railroad, LLC	\$797,000	\$808,000	\$796,000	\$774,000	\$760,000
Meridian Southern Railway LLC	\$280,000	\$190,000	\$140,000	\$130,000	\$128,000
Mississippi Central RR	\$172,000	\$181,000	\$178,000	\$159,000	\$152,000
Mississippi Export RR	\$3,230,000	\$2,950,000	\$2,700,000	\$2,233,000	\$2,080,000
Mississippi & Skuna Valley RR (Donated To County)					
Mississippi Southern Railroad, Inc.	\$470,000	\$330,000	\$150,000	\$140,000	\$118,000
Ripley & New Albany Railroad (Fka MS & TN RR)	\$435,000	\$480,000	\$217,000	\$167,000	\$157,000
Natchez Railway, LLC	\$185,000	\$173,000	\$435,000	\$420,000	\$480,000
Redmont Railway Company, Inc.					
Vicksburg Southern Railroad	\$380,000	\$370,000	\$390,000	\$270,000	\$251,000
Private Rail Car Assessment	\$68,169,404	\$67,015,373	\$70,146,145	\$67,848,878	\$68,350,603
Total Railroad	\$297,418,404	\$280,147,373	\$282,242,145	\$275,157,878	\$271,965,603

2017	2016	2015	2014	2013	Airlines Continued
		\$122,890	\$94,750	\$94,750	Silver Airways
					Skywest, Inc.
			\$1,320,120	\$2,209,170	Southwest Airlines Company
	\$1,750				Songbird Airway
\$1,076,180	\$2,075,390	\$2,163,480	\$2,193,780	\$2,119,770	United Parcel Service Company
\$3,350	\$15,270	\$11,770			United Airlines, Inc. (Fka United Continental Holdings, Inc.)
\$56,880	\$19,570	\$3,650			Xtra Airways (TEM Enterprises)
\$6,885,970	\$9,082,480	\$9,164,010	\$11,630,250	\$13,062,570	Total Airline
2017	2016	2015	2014	2013	Railroads
\$20,000,000	\$18,500,000	\$17,100,000	\$16,500,000	\$15,500,000	Burlington Northern Santa Fe Railway
\$8,770,000	\$9,020,000	\$8,600,000	\$8,400,000	\$8,400,000	CSX Transportation, Inc.
\$91,100,000	\$91,920,000	\$88,800,000	\$81,200,000	\$77,700,000	Grand Trunk Railroad (CN/LCR)
\$36,500,000	\$35,410,000	\$33,400,000	\$29,900,000	\$26,500,000	Kansas City Southern Railway
\$27,800,000	\$26,700,000	\$27,100,000	\$26,800,000	\$26,300,000	Norfolk Southern Corp.
\$571,000	\$475,000	\$480,000	\$460,000	\$460,000	Alabama & Gulf Coast Railroad
\$139,000	\$101,000	\$84,000	\$52,000	\$46,000	Alabama Southern Railroad, Inc.
\$5,700,000	\$5,415,000	\$5,700,000	\$5,500,000	\$4,500,000	Columbus & Greenville Railway
					Gloster Southern RR
\$2,025,000	\$1,740,000	\$1,500,000	\$1,580,000	\$1,670,000	Grenada Railway, LLC
\$745,000	\$734,000	\$710,000	\$700,000	\$710,000	M & B Railroad, LLC
\$120,000	\$108,000	\$99,000	\$92,000	\$101,000	Meridian Southern Railway LLC
\$163,000	\$152,000	\$174,000	\$183,000	\$170,000	Mississippi Central RR
\$2,067,000	\$2,180,000	\$2,300,000	\$2,200,000	\$2,600,000	Mississippi Export RR
					Mississippi & Skuna Valley RR (Donated To County)
\$71,030	\$65,250	\$61,000	\$93,000	\$95,000	Mississippi Southern Railroad, Inc.
\$119,000	\$119,000	\$109,000	\$109,000	\$99,000	Ripley & New Albany Railroad (Fka MS & TN RR)
\$534,000	\$534,000	\$620,000	\$640,000	\$620,000	Natchez Railway, LLC
				\$40,000	Redmont Railway Company, Inc.
\$217,500	\$156,000	\$97,000	\$88,800	\$75,600	Vicksburg Southern Railroad
\$67,346,306	\$55,061,458	\$52,437,421	\$47,118,681	\$40,758,554	Private Rail Car Assessment
\$263,987,836	\$248,390,708	\$239,371,421	\$221,616,481	\$206,345,154	Total Railroad

Oil & Gas Companies	2022	2021	2020	2019	2018
Gas Distribution Companies					
Atmos Energy (Fka Mississippi Valley Gas Company)	\$121,260,000	\$112,110,000	\$106,403,196	\$95,577,255	\$87,130,000
Centerpoint Energy - Entex (Fka Reliant Energy-Entex)	\$31,841,832	\$28,700,000	\$25,900,000	\$20,400,000	\$17,100,000
Mississippi River Gas, LLC	\$280,000	\$270,000	\$290,000	\$270,000	\$250,000
Willmut Gas & Oil Company	\$5,640,000	\$5,060,000	\$4,300,000	\$3,300,000	\$3,100,000
, ,					
Total Gas Distribution	\$159,021,832	\$146,140,000	\$136,893,196	\$119,547,255	\$107,580,000
Gas Transmission Companies					
American Midstream (Alatenn) (Fka Midcoast)	\$880,000	\$850,000	\$280,000	\$170,000	\$173,000
American Midstream (MIDLA)	\$710,000	\$710,000	\$900,000	\$1,130,000	\$1,260,000
ANR Pipeline Company	\$31,900,000	\$26,800,000	\$23,200,000	\$19,300,000	\$13,800,000
Chandeleur Pipe Line, LLC	\$469,000	\$463,000	\$470,000	\$550,000	\$690,000
Columbia Gulf Transmission Company	\$52,800,000	\$44,700,000	\$39,300,000	\$32,300,000	\$23,200,000
Destin Pipeline Company, LLC	\$22,800,000	\$42,500,000	\$23,200,000	\$22,600,000	\$27,400,000
Enable Gas Transmission (Fka Centerpoint Energy Transmission)	\$47,900	\$45,200	\$44,900	\$43,100	\$42,900
Fayetteville Express Pipeline LLC	\$9,130,000	\$17,700,000	\$22,700,000	\$25,600,000	\$28,200,000
Florida Gas Transmission Company	\$21,200,000	\$22,300,000	\$22,400,000	\$22,200,000	\$22,900,000
Gulf South Pipeline Company (Fka Koch Gateway)	\$143,000,000	\$144,000,000	\$151,000,000	\$151,000,000	\$164,000,000
Gulfstream Natural Gas System	\$12,600,000	\$12,600,000	\$13,000,000	\$12,900,000	\$12,600,000
Midcontinent Express Pipeline	\$38,500,000	\$45,100,000	\$53,700,000	\$63,600,000	\$66,800,000
Petal Gas Storage, LLC					
Southcross Energy (Crosstex Energy) (Aim Pipeline Company) (Mississippi Fuel)				\$3,400,000	\$7,600,000
Southeast Supply Header	\$125,000,000	\$140,800,000	\$157,400,000	\$161,500,000	\$173,500,000
Southern Natural Gas Company	\$143,300,000	\$137,100,000	\$133,200,000	\$132,200,000	\$130,000,000
Tennessee Gas Pipeline Company	\$136,800,000	\$129,800,000	\$122,200,000	\$113,500,000	\$111,000,000
Texas Eastern Transmission Corporation	\$89,600,000	\$88,600,000	\$83,400,000	\$80,200,000	\$73,800,000
Texas Gas Transmission Corporation	\$77,200,000	\$91,000,000	\$97,800,000	\$104,100,000	\$101,300,000
Transco Gas Pipeline	\$66,100,000	\$59,600,000	\$49,700,000	\$46,000,000	\$41,200,000
Trunkline Gas Company	\$9,500,000	\$9,300,000	\$8,900,000	\$8,400,000	\$8,400,000
Total Gas Transmission	\$981,536,900	\$1,013,968,200	\$1,002,794,900	\$1,000,693,100	\$1,007,865,900
Liquid Pipeline Companies					
Cal-KY Pipeline	\$13,900,000	\$12,800,000	\$13,200,000	\$12,300,000	\$12,500,000
Capline System	\$16,300,000	\$12,930,000	\$13,000,000	\$10,400,000	\$11,300,000
Centennial Pipeline LLC	\$1,380,000	\$1,380,000	\$1,390,000	\$1,390,000	\$1,390,000
Chunchula Pipeline Company, LLC (EPC)					
Colonial Pipeline Company	\$63,770,000	\$87,100,000	\$87,900,000	\$88,400,000	\$83,800,000
Dixie Pipeline Company	\$3,630,000	\$3,650,000	\$3,250,000	\$3,150,000	\$3,180,000
Energy Transfer Crude Oil Company, LLC	\$28,900,000	\$29,100,000	\$29,500,000	\$29,500,000	\$23,800,000
Genesis Crude Oil LP (Fka Howell Pipeline)	\$1,600,000	\$1,800,000	\$2,100,000	\$2,100,000	\$2,100,000
Mid-Valley Pipeline Company	\$5,800,000	\$5,900,000	\$7,300,000	\$7,100,000	\$7,300,000
Parkway Pipeline LLC	\$15,500,000	\$15,600,000	\$15,000,000	\$15,500,000	\$16,400,000
Plains Pipeline	\$26,000,000	\$27,900,000	\$26,100,000	\$22,800,000	\$19,500,000
Plantation Pipeline Company	\$29,100,000	\$28,300,000	\$30,000,000	\$26,600,000	\$24,400,000
Tri-States NGL Pipeline, LLC	\$31,900,000	\$29,500,000	\$28,400,000	\$21,900,000	\$18,200,000
Total Liquid Pipeline	\$237,780,000	\$255,960,000	\$257,140,000	\$241,140,000	\$223,870,000
Total Oil & Gas	\$1,378,338,732	\$1,416,068,200	\$1,396,828,096	\$1,361,380,355	\$1,339,315,900
Total Public Service & Transportation Assessments (Including Grand Gulf) 144	\$4,163,869,096	\$4,113,140,803 Mississippi	\$4,031,408,691 Department of Rev	\$3,851,750,496 enue Annual Report	<b>\$3,831,197,415</b> Fiscal Year 2023

2017	2016	2015	2014	2013	Oil & Gas Companies
					Gas Distribution Companies
\$76,000,000	\$73,790,000	\$70,630,000	\$65,020,000	\$61,450,000	Atmos Energy (Fka Mississippi Valley Gas Company)
\$16,400,000	\$15,500,000	\$12,800,000	\$11,700,000	\$11,700,000	Centerpoint Energy - Entex (Fka Reliant Energy-Entex)
\$280,000	\$292,000	\$215,000	\$209,000	\$209,000	Mississippi River Gas, LLC
\$3,200,000	\$3,330,000	\$3,350,000	\$3,320,000	\$3,240,000	Willmut Gas & Oil Company
\$95,880,000	\$92,912,000	\$86,995,000	\$80,249,000	\$76,599,000	Total Gas Distribution
					Gas Transmission Companies
\$169,000	\$169,000	\$169,000	\$173,000	\$170,000	American Midstream (Alatenn) (Fka Midcoast)
\$780,000	\$500,000	\$480,000	\$540,000	\$540,000	American Midstream (MIDLA)
\$12,500,000	\$10,700,000	\$9,900,000	\$10,100,000	\$10,400,000	ANR Pipeline Company
\$690,000	\$690,000	\$690,000	\$690,000	\$690,000	Chandeleur Pipe Line, LLC
\$21,600,000	\$21,600,000	\$18,300,000	\$18,000,000	\$16,700,000	Columbia Gulf Transmission Company
\$30,537,359	\$37,700,000	\$37,370,000	\$29,945,000	\$30,605,000	Destin Pipeline Company, LLC
\$44,700	\$41,300	\$36,900	\$39,000	\$45,900	Enable Gas Transmission (Fka Centerpoint Energy Transmission)
\$28,200,000	\$29,300,000	\$34,100,000	\$33,800,000	\$32,800,000	Fayetteville Express Pipeline LLC
\$23,100,000	\$23,300,000	\$22,800,000	\$22,600,000	\$24,000,000	Florida Gas Transmission Company
\$175,100,000	\$182,300,000	\$184,600,000	\$153,800,000	\$154,700,000	Gulf South Pipeline Company (Fka Koch Gateway)
\$12,900,000	\$13,200,000	\$13,200,000	\$13,100,000	\$13,100,000	Gulfstream Natural Gas System
\$74,100,000	\$87,000,000	\$89,300,000	\$92,000,000	\$94,000,000	Midcontinent Express Pipeline
			\$23,600,000	\$25,900,000	Petal Gas Storage, LLC
\$7,600,000	\$7,600,000	\$8,400,000	\$9,100,000	\$9,400,000	Southcross Energy (Crosstex Energy) (Aim Pipeline Company) (Mississippi Fuel)
\$179,800,000	\$185,300,000	\$185,900,000	\$179,000,000	\$179,500,000	Southeast Supply Header
\$133,500,000	\$133,300,000	\$137,700,000	\$132,800,000	\$127,800,000	Southern Natural Gas Company
\$106,900,000	\$97,800,000	\$85,500,000	\$78,800,000	\$67,800,000	Tennessee Gas Pipeline Company
\$71,400,000	\$65,400,000	\$55,800,000	\$46,500,000	\$44,400,000	Texas Eastern Transmission Corporation
\$95,400,000	\$98,500,000	\$100,500,000	\$97,300,000	\$101,200,000	Texas Gas Transmission Corporation
\$41,300,000	\$38,600,000	\$38,600,000	\$41,400,000	\$46,700,000	Transco Gas Pipeline
\$7,600,000	\$7,790,000	\$9,240,000	\$9,410,000	\$9,120,000	Trunkline Gas Company
\$1,023,221,059	\$1,040,790,300	\$1,032,585,900	\$992,697,000	\$989,570,900	Total Gas Transmission
					Liquid Pipeline Companies
\$13,200,000	\$13,100,000	\$14,100,000	\$10,200,000		Cal-KY Pipeline
\$11,100,000	\$10,400,000	\$11,500,000	\$12,000,000	\$11,900,000	Capline System
\$1,390,000	\$1,390,000	\$2,800,000	\$2,700,000	\$2,900,000	Centennial Pipeline LLC
		\$510,000	\$460,000	\$460,000	Chunchula Pipeline Company, LLC (EPC)
\$80,600,000	\$83,600,000	\$81,000,000	\$78,400,000	\$72,700,000	Colonial Pipeline Company
\$2,680,000	\$2,650,000	\$2,700,000	\$2,500,000	\$2,500,000	Dixie Pipeline Company
					Energy Transfer Crude Oil Company, LLC
\$2,400,000	\$2,600,000	\$3,600,000	\$4,200,000	\$3,400,000	Genesis Crude Oil LP (Fka Howell Pipeline)
\$7,300,000	\$6,800,000	\$7,500,000	\$8,700,000	\$7,700,000	Mid-Valley Pipeline Company
\$17,000,000	\$17,200,000	\$17,900,000	\$19,100,000		Parkway Pipeline LLC
\$17,900,000	\$21,500,000	\$23,100,000	\$18,500,000	\$5,700,000	Plains Pipeline
\$22,400,000	\$21,600,000	\$21,600,000	\$20,500,000	\$18,800,000	Plantation Pipeline Company
\$16,500,000	\$15,500,000	\$15,800,000	\$15,300,000	\$16,100,000	Tri-States NGL Pipeline, LLC
\$192,470,000	\$196,340,000	\$202,110,000	\$192,560,000	\$142,160,000	Total Liquid Pipeline
\$1,311,571,059	\$1,330,042,300	\$1,321,690,900	\$1,265,506,000	\$1,208,329,900	Total Oil & Gas
\$3,747,121,079 Mississippi Depart	\$3,731,468,255 ment of Revenue Ar	<b>\$3,558,890,728</b> Inual Report Fiscal Y	<b>\$3,558,890,728</b> ear 2023	\$3,447,496,770	Total Public Service & Transportation Assessments (Including Grand Gulf) 145

## Total Assessments for all Counties Calendar Years 2014 through 2022

2022	\$325,355,421	\$134,024,105	\$216,050,113	\$85,370,730	\$359,894,873	\$111,718,796	\$90,590,334	\$109,972,210	\$299,752,290	\$75,513,415	\$189,663,750	\$232,769,616	\$202,686,125	\$244,974,998	\$296,977,964	\$2,480,559,543	\$763,570,624	\$74,037,879	\$193,281,850	\$130,423,105	\$235,953,402	\$699,416,720	\$2,554,922,848	52,076,940,206	\$126,531,381	\$86,142,814	\$31,098,379	\$174,148,138	52,322,521,866	\$204,329,688	\$56,067,561	\$106,929,701	\$635,737,181	\$480,706,982	\$817,845,609	\$683,678,645	\$724,463,620	\$143,227,149	\$135,197,465	\$1,141,157,192	\$294,134,279	
20	\$32.	\$13	\$21	\$	\$32	\$11	۶ <del>۵</del>	\$10	\$29	\$7	\$18	\$23.	\$20;	\$24	\$29	\$2,480	\$76	\$7,	\$19.	\$13	\$23	695	\$2,55	\$2,07	\$120	\$8	\$3	\$17	\$2,32	\$20	\$2	\$10	\$63	\$480	\$81	\$68.	\$75	\$14.	\$13!	\$1,14	\$29	<u> </u>
2021	\$321,172,591	\$135,651,051	\$214,935,952	\$84,750,245	\$350,674,849	\$110,345,071	\$89,764,855	\$104,662,710	\$291,460,156	\$78,239,046	\$194,174,399	\$168,726,896	\$217,565,538	\$244,925,164	\$291,848,988	\$2,345,775,655	\$752,667,760	\$72,430,504	\$194,648,730	\$133,671,150	\$237,416,071	\$692,960,917	\$2,507,596,258	\$2,038,808,436	\$127,118,523	\$86,566,519	\$30,165,518	\$165,239,486	\$2,315,321,451	\$267,038,602	\$54,232,440	\$108,337,735	\$592,665,391	\$638,883,686	\$807,049,196	\$669,636,184	\$705,638,518	\$139,307,204	\$139,646,153	\$1,089,688,699	\$290,518,183	
2020	\$311,758,922	\$136,655,898	\$210,019,868	\$83,405,083	\$344,795,336	\$109,564,100	\$89,381,341	\$103,182,777	\$289,128,308	\$77,322,269	\$191,834,601	\$162,943,790	\$219,406,985	\$238,251,894	\$278,240,005	\$2,095,642,735	\$718,993,440	\$70,379,448	\$192,561,349	\$128,352,472	\$222,572,839	\$629,720,158	\$2,336,707,245	\$1,952,392,826	\$130,277,374	\$85,679,453	\$30,540,790	\$161,911,472	\$2,198,691,354	\$274,934,427	\$60,483,688	\$107,453,201	\$580,419,240	\$495,765,010	\$773,345,853	\$654,408,762	\$709,089,156	\$137,588,227	\$137,185,004	\$1,075,428,895	\$285,839,018	
2019	\$304,983,848	\$138,378,972	\$205,821,879	\$82,447,865	\$346,463,188	\$108,184,217	\$89,705,338	\$102,397,989	\$300,952,434	\$79,871,968	\$197,237,861	\$161,727,117	\$222,830,517	\$239,306,841	\$267,414,949	\$2,011,901,491	\$700,675,713	\$68,323,809	\$185,762,416	\$125,640,168	\$210,200,966	\$617,809,650	\$2,289,592,720	\$1,991,071,115	\$132,300,107	\$85,527,974	\$29,599,080	\$158,006,574	\$2,183,085,615	\$270,244,235	\$52,811,451	\$108,738,806	\$555,754,581	\$480,933,248	\$751,419,675	\$634,554,557	\$678,397,428	\$138,617,004	\$128,690,248	\$1,018,587,088	\$279.321.461	
2018	\$298,843,310	\$120,861,068	\$205,624,280	\$80,975,747	\$343,578,916	\$101,956,629	\$88,940,850	\$99,779,401	\$297,903,492	\$76,880,094	\$194,839,827	\$211,273,813	\$218,774,133	\$236,608,015	\$253,208,545	\$1,928,969,257	\$704,098,492	\$67,798,206	\$183,484,298	\$119,360,737	\$199,726,271	\$599,593,575	\$2,229,609,723	\$1,959,283,137	\$129,566,287	\$85,058,360	\$29,497,685	\$156,405,921	\$2,166,675,445	\$269,062,946	\$52,403,904	\$107,447,395	\$545,233,058	\$342,316,169	\$721,316,915	\$595,564,773	\$670,985,082	\$137,796,467	\$128,421,021	\$1,014,194,660	\$273,770,594	
2017	\$301,937,555	\$118,538,664	\$199,158,230	\$78,635,327	\$330,440,220	\$101,541,271	\$85,234,104	\$97,715,080	\$275,025,959	\$78,055,796	\$195,252,584	\$198,247,725	\$218,577,050	\$233,932,094	\$237,118,335	\$1,800,616,136	\$689,563,435	\$67,423,783	\$182,201,437	\$121,645,954	\$214,254,439	\$584,333,283	\$2,186,228,880	\$1,945,187,490	\$128,374,119	\$82,795,525	\$29,417,675	\$157,922,546	\$2,152,764,338	\$273,022,373	\$52,351,770	\$109,001,798	\$542,330,061	\$275,173,068	\$680,098,032	\$553,659,210	\$661,387,898	\$139,465,057	\$122,265,556	\$971,261,717	\$271,544,965	
2016	\$273,098,225	\$117,812,476	\$196,690,140	\$75,239,160	\$318,731,884	\$98,254,370	\$82,386,622	\$95,527,116	\$290,276,259	\$74,054,275	\$198,057,307	\$144,383,857	\$218,641,020	\$227,629,217	\$228,884,888	\$1,725,776,950	\$663,368,356	\$65,694,895	\$179,540,403	\$119,691,823	\$336,734,235	\$575,572,731	\$2,193,247,996	\$1,932,921,835	\$125,938,538	\$81,632,535	\$27,620,692	\$149,528,070	\$2,188,574,187	\$207,950,790	\$49,338,032	\$106,712,762	\$534,165,011	\$265,930,868	\$614,289,962	\$543,242,572	\$656,461,551	\$137,550,940	\$121,199,650	\$961,308,995	\$262,191,325	
2015	\$272,930,499	\$102,798,441	\$192,336,888	\$73,355,695	\$307,076,710	\$94,244,251	\$79,662,511	\$92,043,251	\$277,925,833	\$76,956,471	\$824,190,415	\$142,691,395	\$212,911,086	\$216,930,536	\$226,969,461	\$1,659,899,515	\$661,449,806	\$61,790,585	\$177,332,576	\$122,763,848	\$199,932,501	\$554,661,140	\$2,033,616,836	\$1,901,775,729	\$124,313,244	\$79,157,431	\$26,767,888	\$139,761,028	\$2,098,730,424	\$203,707,753	\$47,658,126	\$106,828,566	\$529,881,787	\$191,148,432	\$580,511,559	\$523,854,842	\$626,865,895	\$135,412,493	\$119,308,435	\$902,338,630	\$256,357,932	
2014	\$254,986,415	\$98,229,325	\$185,714,916	\$72,379,977	\$298,373,053	\$85,219,371	\$75,806,786	\$91,160,481	\$288,942,305	\$71,667,399	\$188,566,291	\$139,891,730	\$208,688,029	\$212,858,337	\$225,593,477	\$1,612,629,468	\$644,502,157	\$59,753,377	\$162,761,903	\$110,144,501	\$194,287,752	\$553,798,741	\$2,013,589,745	\$1,897,073,303	\$117,911,109	\$77,883,649	\$25,544,201	\$134,825,156	\$1,742,170,912	\$203,703,739	\$42,067,241	\$99,974,385	\$525,526,763	\$205,031,962	\$551,159,441	\$510,623,312	\$620,275,710	\$133,021,618	\$118,901,043	\$888,320,220	\$251,638,590	
County	Adams	Amite	Attala	Benton	Bolivar	Calhoun	Carroll	Chickasaw	Choctaw	Claiborne	Clarke	Clay	Coahoma	Copiah	Covington	Desoto	Forrest	Franklin	George	Greene	Grenada	Hancock	Harrison	Hinds	K Holmes	Humphreys	lssaquena		g Jackson	a Jasper	Jefferson	Jefferson Davis على الم	s Jones	a Kemper		E Lamar	ಸ್ Lauderdale	g Lawrence	ii Leake	ee scal		) ; ; ; ; ear 202

Mississippi Department of Revenue Annual Report Fiscal Year 2023

## Total Assessments for all Counties Calendar Years 2014 through 2022

2022	\$357,202,502 \$1,047,652,508 \$2,013,976,845 \$185,641,146	\$544,731,210 \$379,967,124 \$72,752,987 \$198,793,526 \$166,792,224 \$94,615,501	\$477,847,656 \$306,224,639 \$455,789,631 \$144,892,135 \$341,083,967 \$209,426,665 \$163,132,110 \$71,266,229	\$2,000,459,745 \$249,830,450 \$249,830,450 \$249,830,450 \$172,553,051 \$172,553,051 \$135,145,062 \$228,265,306 \$131,840,430 \$229,065,606 \$148,804,821 \$205,554,086 \$203,741,733 \$333,530,893 \$116,901,781 \$672,417,223 \$469,511,144 \$172,446,753 \$82,436,251 \$71,041,458 \$164,392,175 \$104,455,455 \$104,455,455 \$233,729,580	
2021	\$346,393,124 \$984,831,267 \$1,893,950,839 \$186,958,804	\$440,669,324 \$357,112,709 \$72,234,376 \$195,827,762 \$163,170,295 \$95,622,156	\$446,415,475 \$297,317,865 \$437,634,409 \$137,114,886 \$337,735,153 \$207,732,852 \$141,098,926 \$77,446,713		\$33,431,010,399
2020	\$320,096,656 \$974,608,305 \$1,842,351,041 \$176,126,775	\$395,322,571 \$349,993,859 \$71,164,637 \$193,242,523 \$162,164,913 \$91,559,524	\$433,343,740 \$290,260,347 \$437,474,021 \$130,773,473 \$328,960,705 \$204,765,469 \$134,970,381 \$81,400,456		v.
2019	\$315,396,951 \$995,287,900 \$1,809,817,260 \$175,100,842	\$350,584,611 \$355,708,431 \$69,416,449 \$188,127,920 \$154,348,409 \$76,449,967	\$448,339,21/ \$281,557,390 \$429,013,886 \$125,664,583 \$322,360,979 \$198,612,075 \$151,131,862 \$83,184,132		\$31,471,821,533
2018	\$315,064,367 \$931,947,435 \$1,765,891,236 \$175,349,477	\$334,735,477 \$346,905,278 \$68,581,400 \$187,002,174 \$137,885,900 \$75,644,725	\$432,654,008 \$275,892,604 \$419,213,755 \$124,436,881 \$316,374,320 \$189,691,665 \$127,791,195 \$81,457,798		i.
2017	\$296,335,382 \$930,672,905 \$1,693,919,407 \$174,634,174	\$299,962,515 \$345,088,761 \$67,917,368 \$181,195,547 \$145,189,287 \$74,922,496	\$402,450,135 \$270,116,186 \$407,406,179 \$120,343,435 \$313,888,510 \$187,535,641 \$140,308,271 \$77,435,449		\$29,841,701,434
2016	\$281,683,798 \$1,002,935,931 \$1,620,741,124 \$169,297,890	\$497,434,049 \$336,288,799 \$66,537,370 \$179,464,943 \$129,503,681 \$73,427,040	\$386,373,281 \$270,588,888 \$401,020,310 \$118,921,674 \$307,834,073 \$180,014,635 \$141,385,333 \$75,303,039		<i>γ</i>
2015	\$285,042,691 \$1,034,806,884 \$1,566,456,640 \$166,323,428	\$275,893,497 \$338,891,161 \$63,919,578 \$168,702,973 \$123,459,480 \$68,116,840	\$370,425,404 \$272,185,679 \$368,834,621 \$116,701,217 \$296,017,167 \$175,494,737 \$121,567,340 \$75,818,702		\$28,847,108,992
2014	\$268,888,330 \$1,018,755,514 \$1,505,038,727 \$168,037,939	\$240,672,399 \$321,115,746 \$63,136,281 \$169,896,274 \$121,615,678 \$68,228,914	\$357,979,085 \$260,566,502 \$361,345,896 \$105,879,535 \$291,135,793 \$174,638,058 \$133,910,807 \$73,090,483		iv.
Connty Connty Wissississi		Marshall Montgomery Neshoba Laborate Montgomery A Newton Montgomery	Oktibbeha Panola Panola Pearl River Perry Pontotoc Prentiss Quitman	Rankin Scott Sharkey Simpson Smith Stone Sunflower Tallahatchie Tallahatchie Tippah Tispon Warren Warren Wayne Washington Wayne Washington Yalobusha Yazoo	Totals 147

#### **Contact and Mailing Information**

#### Mailing Addresses

Income Tax (for refund) P.O. Box 23058 Jackson, MS 39225-3058

Other Tax Returns P.O. Box 23050 Jackson, MS 39225-3050

Review Board P.O. Box 22828 Jackson, MS 39225 Fax: 601-923-7844 Correspondence P.O. Box 1033 Jackson, MS 39215-1033

Motor Vehicle Licensing P.O. Box 1140 Jackson, MS 39215-1140

**Titles**P.O. Box 1383
Jackson, MS 39215-1383

#### Frequently Called Phone Numbers

Call Center	601-923-7700
Bankruptcy	601-923-7393
Income Tax Refund	601-923-7801
Liens, collections	601-923-7391
Registration	601-923-7700
Review Board	601-923-7440
Titles (Motor Vehicles)	601-923-7200

#### **Taxpayer Service Offices**

Clinton Office
Mailing Address:

P.O.Box 1033 Jackson, MS 39215-1033

**Physical Address:** 

500 Clinton Center Drive Clinton, MS 39056 **Phone:** (601)923-7300 **Fax:** (601)923-7318

Hattiesburg Office Mailing Address:

P.O.Box 1709 Hattiesburg, MS 39403-1709

Physical Address:

17 JM Tatum Industrial Dr. Ste 2 Hattiesburg, MS 39401

Phone: (601)545-1261 Fax: (601)584-4051

Gulf Coast Office Mailing Address:

1141 Bayview Avenue., Ste 400 Biloxi, MS 39530-1601

Physical Address:

1141 Bayview Avenue., Ste 400 Biloxi, MS 39530-1601

Phone: (228)436-0554 Fax: (228)436-0964

Hernando Office Mailing Address:

2631 McIngvale Road, Suite 116 Hernando, MS 38632

**Physical Address:** 

2631 McIngvale Road, Suite 116 Hernando, MS 38632

Phone: (662)449-5150 Fax: (662)449-5163

Meridian Office Mailing Address:

P.O.Box 5794 Meridian, MS 39302

Physical Address:

900A Highway 19 South Meridian, MS 39301 **Phone:** (601)483-2273 **Fax:** (601)693-2473

#### Alcoholic Beverage Control

**Mailing Address** 

Madison, MS 39130-0540

P.O. Box 540

Physical Address 1286 Gluckstadt Road Madison, MS 39110

Phone: 601-856-1301 ABC Permit Bureau

Fax: 601-856-1390 601-923-7690



### www.dor.ms.gov



@MSDeptofRevenue
@MSAlcoholicBeverageControl



@MSDeptofRevenue

Mississippi Department of Revenue P.O. Box 22828 Jackson, MS 39225 500 Clinton Center, Clinton, MS 39056

(601) 923-7700

www.dor.ms.gov

Date of Publication: January 2024

Annual Report Compiled by Aaron Robinson