Mississippi Department of Revenue



Annual Report Fiscal Year 2022

Taxes and Fees Administered by the Department of Revenue

Sales Tax §27-65-13 Alcoholic Beverages Excise Tax §27-71-7 Use Tax §27-67-5 Alcoholic Beverages Permit Fees §27-7-5 Amusement or Admissions Tax §27-65-22 Alcoholic Beverages Mark-up \$27-7-11 Contractor's Tax §21-65-21 Native Wine §67-5-13 Casual Auto Sales §27-65-201 Beer and Light Wine \$27-71-307 City Utility Tax §21-33-201 Beer Permits §27-71-303 Motor Vehicle Rental Tax §27-65-231 Tobacco, Cigarettes §27-69-13(a) Occupancy Tax, various Other Tobacco Products §27-69-13(b) Tourism and Economic Development Taxes (78 Levies) Non-Settling Tobacco Manufacturers §27-70-5 Waste Tire Disposal Fee §17-17-423(1) Insurance Premium §27-15-103 Income Tax §27-7-5 State Fire Academy Tax §45-11-5(1) S Corporations §27-8-7 County and Municipal Volunteer Fire Department Franchise §27-13-5, §27-13-7 Tax §45-11-5(3) Withholding §27-7-305 Fireman and Police Tax §21-29-229 Estimate Payments §27-7-319 Gaming §75-76-183 Withholding Gaming Winnings §27-7-901, §27-7-903 License Fee (Gaming Manufacturer, Seller or Distributor) §75-76-79 Estate Tax §27-9-5 Gasoline §27-55-11 License Fee Based on Number of Games §75-76-191 Aviation Fuel §27-55-11 Gross Revenue Fee §75-76-177 Un-dyed Diesel §27-55-519, §27-55-521 Municipal/County Fee §75-76-195 Dyed Diesel §27-55-519 City/County Gross Revenue Tax (14 local levies) Aircraft Fuel §27-55-519 Gas Severance §27-25-703 Compressed Gas/Motor Fuel §27-59-11 Oil Severance §27-25-503 Compressed Natural Gas /Motor Fuel §27-59-11 Timber Severance §27-25-1 Lubricating Oil §27-57-11 E- 911 §19-5-357 Environmental Protection Fee §49-17-407(2) Prepaid Wireless Charge §19-5-343 Propane Education §75-57-119 Fantasy Contest Act Fee §97-33-317 Compressed Gas §27-59-307 Amusement Rides §45-49-3 Compressed Gas §27-59-49 Hazardous Waste §17-17-53 Locomotive Fuel §27-59-307, §27-59-321 Installment Loan (Finance Privilege) §27-21-3 Sea Wall §65-33-47 Non hazardous Waste §17-17-219 Compressed Gas §27-59-11(3), §27-59-11(4) Municipal Gas Utility §77-11-201 International Fuel Tax Agreement (IFTA) \$27-61-20 Railroad Regulatory §77-9-493 Titles Motor Vehicles and Manufactured Homes §63-21-3 Statewide Privilege Tax Telephones §27-15-153 International Registration Plan (IRP) §27-19-143 Statewide Privilege Tax Railroad §27-15-157 Road and Bridge Privilege Tax \$27-19-1 Statewide Privilege Tax Pipeline \$27-15-165 Private carrier of passengers \$27-19-5 \$27-19-5 Statewide Privilege Tax Electrical Company §27-15-155 Church or School Bus §27-19-9 Utility Regulatory Tax §77-3-87 Trailer Tags §27-19-17 Homestead Exemption §27-33-1 Dealer Tags \$27-19-309(7) Industrial Exemptions §27-31-101 Registration \$27-19-43(3)(a) and (b) Nuclear in lieu Tax §27-35-309

Rail Car in Lieu §27-35-515

TVA in lieu §27-37-303

Legislative Tag Credit §27-51-101

Mississippi Department of Revenue

Table Of Contents

Letter from the Commissioner	3	Alcoholic Beverages	102
		Collections and Transfers	
Agency Overview	4	Breakdown of Cost on Average Purchase	
Employee Honors		Product Sales and Collections by County	
Mission & Goals		Permit Fee Distributions	
Organization		Collections and Volume Sales Since 1967	
		Wet Dry Listing	
Receipts and Transfers Summary	13		
General Fund Transfers		Petroleum Taxes	111
Special Fund Transfers		Collections and Transfers	
		Distributions to Municipalities	
Sales Tax	19	Distributions to Counties	
Summary of Collections & Transfers		Quantities and Collections by Fuel Type	
Transfers to Municipalities			
Special Tax Transfers to Counties and Cities			
City Utility and Motor Vehicle Rental Tax Payments		Road and Bridge Privilege Taxes	123
Classification of Sales by Industry Groups		Receipts and Distributions	
Classification of Sales by City & County		Motor Vehicle Registrations	
		Special Plates	
Use Tax	86	Titles	
Summary of Receipts & Transfers			
Diversions to Municipalities & Counties		Property Taxes	130
Income Tax	00	Homestead Exemption	
	90	In Lieu (TVA, Rail Car, Nuclear)	
Summary of Receipts & Transfers		Ad Valorem Assessments	
Individual Income and Coporate Statistics			
Individual Income Reported County			
Corporate and Franchise Reported by County		Contact Information	157
Gaming and Severance Taxes	98		
Gaming Receipts and Transfers			
Severance Taxes Receipts and Transfers			
Severance Tax Transfers to Counties			



Museum of Mississippi History (left)

Mississippi Civil Rights Museum (right)



To the Governor, Legislature, and the People of Mississippi:

On behalf of the Mississippi Department of Revenue, I am pleased to present this Annual Report for Fiscal Year 2022 (July 1, 2021 - June 30, 2022). This report provides a general overview of collections, transfers, and statistical data for the taxes administered by the Agency.

During Fiscal Year 2022, the Department of Revenue staff remained focused on our mission which includes collecting tax revenue to support state and local government, as well as titling and registration of motor vehicles, monitoring ad valorem assessments throughout the state, enforcement of Mississippi's Prohibition and Local Option Law, and operating as the wholesale distributor of alcoholic beverages. We also worked closely with the Mississippi Department of Health in implementing the requirements of the Mississippi Medical Cannabis Act which the Legislature enacted in the 2022 Legislative Session. I want to share my deep appreciation for the employees of the Department of Revenue, our colleagues throughout state and local government, and the taxpayers that we serve.

The Department of Revenue collected a record \$10.4 billion in Fiscal Year 2022, a 9.4% increase from the \$9.5 billion collected during Fiscal Year 2021. Building on the last two fiscal years, the Mississippi economy performed exceptionally well in Fiscal Year 2022. The Department of Revenue accounted for 97.4% of the total collections for the State General Fund in Fiscal Year 2022. The many accomplishments highlighted in this Annual Report are a testament to the Department of Revenue's hard-working team members.

We hope this Annual Report provides you with helpful information and that you will see how the Department of Revenue performs our statutory responsibilities for the citizens and taxpayers of the State of Mississippi. Thank you for the support you continue to provide.

Sincerely,

Chris Graham

Commissioner of Revenue

Unio Suha



DEPARTMENT OF

REVENUE

STATE OF MISSISSIPPI

2022
Service Awards
Recognition

Chris Graham

Commissioner of Revenue

Employee Service Awards 2022

We are pleased to present service awards to recognize our Employees of the Month and Employee of the Year. Also, with equal celebration we recognized employees for reaching years of service milestones.

Employee of the Year



LaTasha Evans

LaTasha Evans was announced as DOR's Employee of the Year at the 2022 Service Awards. She serves as a Team Lead in the Human Resources Department for the Agency. LaTasha has gone above and beyond to ensure the Alcoholic Beverage Control (ABC) Warehouse vacancies are filled by assisting with the organization of a career fair. LaTasha is responsible for coordinating with another agency, screening potential candidates for hire, assisted with document completion, and educating candidates on how to be a successful employee. LaTasha excelled in working with ABC management and has helped to change the morale of the staff through her business practices. LaTasha is highly dedicated to the work she does and has a passion for placing personnel in positions that will benefit both themselves and the Agency.

In addition to her dedication to the ABC Warehouse, she continued to maintain her many duties with HR including: onboarding, offboarding, and performance review for numerous departments within the agency. She has demonstrated a willingness to report to departments within a moment's notice to facilitate their needs. To increase the quality and tenure of the labor, she provides a personal and professional approach to assessing the needs of the current labor team and new hires. Lamar Wilson, her supervisor commented; "LaTasha is an employee who needs little direction. Whenever she sees a need to correct an action or fill a vacancy, LaTasha is usually one step ahead of the task."

Her initiative and ability to make decisions that are in the best interest of the Agency serve as a great example of the qualities that define an Employee of the Year. LaTasha is an asset to both the Department of Revenue and the taxpayers of the State of Mississippi.

Employees of the Month

Robistine Jones, Revenue Specialist October 2021 Heather Tolbert, Revenue Specialist April 2022

Keri Davis, Auditor November 2021 Laura Smith, Revenue Specialist May 2022

LaTasha Evans, Team Lead
December 2021

LaRea Adams, Revenue Specialist June 2022

Maurice Greenwood, Warehouse Associate
January 2022

Justin McDonald, Auditor July 2022

Kimmica Mason, Revenue Specialist February 2022

Julie Cerny, Revenue Specialist August 2022

Samantha Rockingham, Revenue Specialist March 2022 Suzanne Luckett, Revenue Specialist September 2022

DOR Employees Honored for Years of Service

34 Years of Service

Meg Bartlett, Associate Commissioner

30 Years of Service

Janet Cahee, Auditor

Patrick Lewis, Revenue Specialist

DOR Employees Honored for Years of Service

25 Years of Service

Jeffery Ashley, Revenue Specialist

Patrick Daily, Chief of ABC Enforcement

Shelia Jones, Revenue Specialist

Patrick Otis, Warehouse Associate

Kevin Wilson, ABC Agent in Charge

Tracy Berry, Audit Team Lead Yulonda Hunley, Revenue Specialist Janice McCamon, Revenue Specialist Robert Tyson, Applications Developer

20 Years of Service

Kerri Davis, Auditor

Adam Robinson, ABC Agent

Sam Portera, Audit Supervisor Lamar Wilson, Human Resource Manager

15 Years of Service

Sheena Carr, Audit Team Lead

Lawanda Ealy, Auditor

Danielle Hughes, Audit Team Lead

Ernest Kraft, Supervisor

Veronica McWilliams, Auditor

Stephanie Parks, Auditor

Stephanie Song, Auditor

Alisha Watts, Apraiser

Daniel Dunlap, ABC Agent
Dina Hinkley, Audit Team Lead
Tony Jones, Team Lead
Danielle Kyles, Revenue Specialist
Riley Nelson, ABC Agent in Charge
Darrayl Simmons, Team Lead

Jennifer Tyler, Accounting Technician

Department of Revenue

Mission, Vision, Philosophy, and Goals

The Department of Revenue is guided by our vision, philosophy and goals. Our objective is to ensure that revenue is available to fund government programs. The Department's statutory responsibilities include the following requirements:

Administer the Revenue Laws

Administer the State's Motor Vehicle Registration and Title Laws

Ensure Equalization of Property Values

Administer Local Option Alcoholic Beverage Laws

The Mission of the Department of Revenue (DOR) is to foster compliance with Mississippi tax laws.

The Mississippi Department of Revenue works to have each employee committed to accomplishing the Mission with integrity; to instill public confidence in government; to continuously improve our performance; and to provide a positive and professional workplace for our taxpayers (customers) and each other.

The Department of Revenue is accountable to all in the collection of revenue according to the provisions of Mississippi law. We will not assess or collect any tax or fee that is not lawfully due. We strive to work with our taxpayers (customers) to achieve the highest level of voluntary compliance.

The Department of Revenue has four basic goals that connect our Mission to our Vision.

- Improve voluntary compliance with all Mississippi tax laws, rules and regulations.
- Make the DOR the most innovative and efficient agency in the state.
- Hire and sustain a skilled, professional, and motivated work force.
- Provide the highest level of quality service to the citizens of Mississippi.

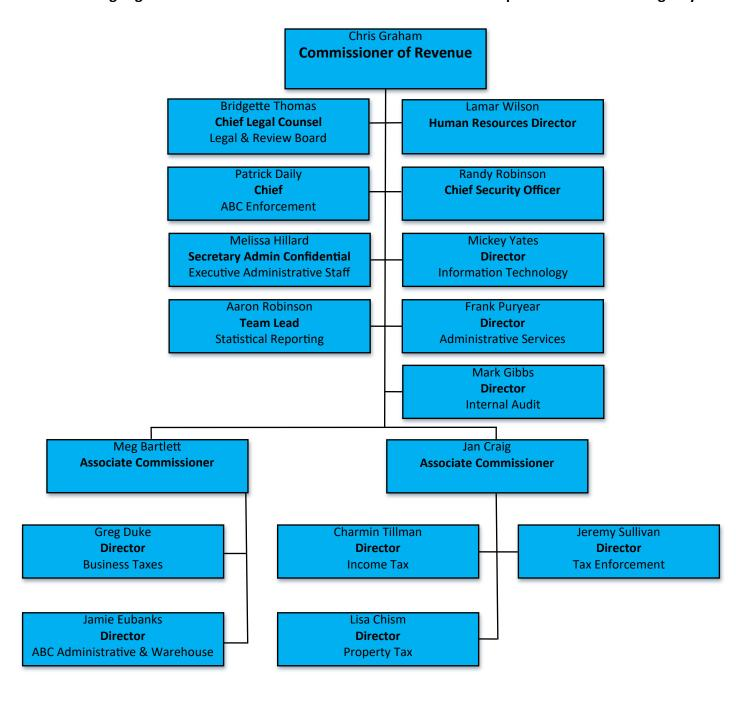
[&]quot;There is hereby created a Department of Revenue the head of which shall be the Commissioner of Revenue" MCA § 27-3-1

Agency Organization

The Commissioner of Revenue is the Executive Director of the Department. He is appointed by the Governor and confirmed by the Senate to serve a term of six years. Assisting the Commissioner includes the Associate Commissioner of Income and Property Tax, Associate Commissioner of Business Taxes and ABC, Chief Legal Counsel, Chief of ABC Enforcement, and the Human Resources Director.

The DOR accomplishes its mission through various programs focused on implementing tax laws, processing tax revenue, and providing services to state government and the general public. The agency is an interconnected organization dedicated to continuous improvement.

The following organization chart identifies the functional areas that complete the work of the agency:



Executive Staff Description of Duties

Meg Bartlett serves as the Associate Commissioner for Business Taxes and ABC. She is responsible for the direction of the Office of Business Taxes and Transaction Tax Audit, Office of Alcoholic Beverage Control, and for oversight of the district offices located across the state.

Office of Business Tax administers Sales and Use Taxes, Beer and Tobacco, Special City and County Levies, Petroleum Taxes and similar taxes. The Office provides taxpayer service through performing error resolution and technical assistance functions. They are responsible for managing taxpayer accounts, developing forms and filing guidelines, and administering the International Fuel Tax Agreement (IFTA) and the International Registration Plan (IRP).

Business and Transaction Tax Audit is performed by field personnel located in district offices across the state. District auditors perform most of their work inside Mississippi, but also examine business taxes for taxpayers whose records are located outside the state.

Alcoholic Beverage Control (ABC) is responsible for the ensuring of an orderly system for the convenient distribution of alcoholic beverages through the state-controlled system. ABC includes; warehouse shipping and receiving, accounts receivable and payable, inventory management, liquor order processing, and customer service.

Jan Craig, CPA, serves as the Associate Commissioner for Income and Property Tax and is responsible for the direction of the Office of Income Tax, the Office of Property Tax, Motor Vehicle Services Bureau, Customer Service, and Enforcement.

Office of Income Tax administers Individual Income, Withholding, and Corporate and Franchise Taxes. The office provides taxpayer service through performing error resolution and technical assistance. They are responsible for managing taxpayer accounts, developing forms and filing guidelines, and issuing tax refunds.

Income Tax Audit is comprised of both Field Audit and Office Audit personnel. Field audit is performed outside Mississippi for Corporate Income and Franchise Taxes. Office audit includes examination and verification of income tax returns.

Property Tax ensures the fair and uniform property values for Mississippians. Property Tax Division is responsible for measuring county assessor performance for compliance and providing technical training. They administer the reimbursement to the counties for Homestead Reimbursement.

Motor Vehicle Services Bureau provides services used by nearly every citizen of the State. They are responsible for maintaining motor vehicle registration information, administering the motor vehicle network, and issuing titles. This bureau also administers license tags for all vehicles and licenses dealers.

Customer Service is responsible for providing customer assistance through the agency's Taxpayer Access Point (TAP) and responding to phones calls and written correspondence. Duties include; answering general questions, assisting with registration and licensing of new businesses, and assisting with online services.

Enforcement utilizes office staff and field personnel responsible for the collection of delinquent tax liabilities.

Executive Staff Description of Duties

Patrick Daily serves as Chief of ABC Enforcement and is responsible for the direction of ABC Permit and ABC Enforcement.

ABC Permit serves to receive, review and process all applications for ABC Permits and applications submitted for managers of ABC licensed businesses. The permit department also processes annual renewals for the approximately 2,300 licensed ABC businesses.

ABC Enforcement serves to enforce the Local Option Alcoholic Beverage Control Laws/Regulations and Beer/Light Wine Laws. Enforcement includes a wide range of duties to ensure fair and equitable enforcement of laws and regulations on businesses that manufacture, import, distribute or sell alcoholic beverages and beer light/wine. These duties include; conducting criminal investigations, executing search warrants, making arrests, and testifying in criminal and civil court. These criminal investigations require Agents to maintain confidential informants and to work in undercover capacity to investigate activities of illicit manufacture, possession, transportation, and sale of alcoholic beverages and beer/light wine. Enforcement Agents also routinely assists local, state and federal law enforcement agencies.

Mark Gibbs, CPA, serves as the Director of Internal Audit. As director, Mark performs internal audit functions including financial and operational audits of DOR offices. He performs investigations and reviews as needed to evaluate and provide reasonable assurance that DOR systems are functioning as expected and enable the agency's objectives and goals to be achieved.

Frank Puryear serves as Director of Administrative Services. As director, Frank manages the office which provides support to the agency through return and payment processing, financial reporting and related support services for the agency.

Accounting manages the agency budget, provides efficient and accurate distribution of tax funds, and provides financial reporting of tax collections and disbursements.

Purchasing is responsible for procuring goods and services required by the DOR and coordinates building facility maintenance and security.

Print Shop is responsible for records management, mail services, and printing agency forms and publications.

Processing is responsible for opening, batching, scanning, imaging and processing tax returns and payments. They ensure a daily tax deposit of the funds received that day.

Executive Staff Description of Duties

Randall Robinson serves as Chief Security Officer. He is responsible for direction of the agency's security program and planning, and for implementing efficient and innovative information security systems, policies, and procedures.

He coordinates response to internal and external threats, manages compliance with federal and state regulations, and works to implement best practices in agency security procedures and disaster recovery preparedness.

He advises the Commissioner and executive staff regarding security, integrity, and privacy, maintaining the public's trust and confidence in the agency.

Bridgette Thomas, Esq., serves as the Chief Legal Counsel for the Department. The Legal Division, Review Board, and Office of Tax Policy and Economic Development are under her direction.

Legal Division provides legal guidance, support and representation to the Department and the Commissioner. They represent the agency in administrative hearings and court proceedings. The Bankruptcy Section of the Legal Division is responsible for the administration of bankruptcy cases, claims, and payments for the Mississippi Department of Revenue.

Review Board provides the first level of administration review for taxpayer appeals on matters administered by the DOR. Its purpose is to resolve disputed tax matters in an informal and consistent manner by conducting hearings with taxpayers.

Tax Policy and Economic Development develops administrative tax policy and rules for the DOR. The section is responsible for monitoring response of letter rulings and declaratory opinions. This unit is also responsible for oversight of tax incentive programs.

Lamar Wilson serves as Director of the Office of Human Resources. As director, Lamar and his staff manage the entire employee life-cycle including: recruiting, onboarding, the provision of benefits, training and development, and career-long engagement.

The Office of Human Resources also provides strategic planning in the areas of staffing, succession planning and compensation. Human Resources at the DOR serves in a consultant role with management and leads the creation and communication of agency policy as it relates to our team of employees.

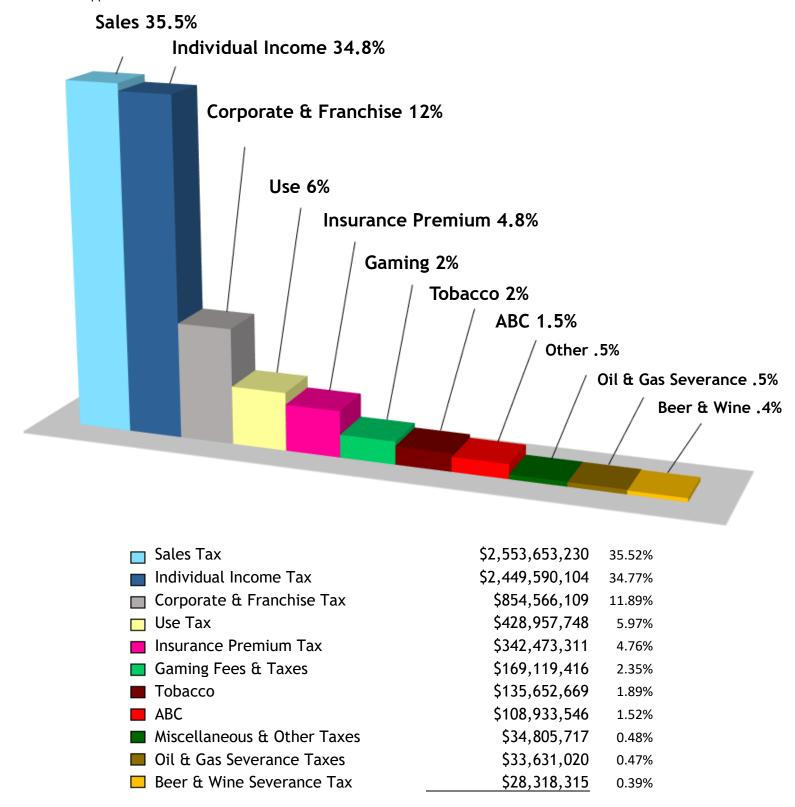
Mickey Yates serves as Director of Information and Technology. As director, Mickey manages the office of information and technology which serves and supports the technology foundation for the agency's functional units. Agency technology allows for timely, efficient and secure transfer of information to employees, taxpayers and other agencies. The Office provides application development and maintains various systems allowing DOR to meet the legislative mandates. They also provide technical services to the agency's end users, manage the agency network, and are responsible for oversight of DOR's technology infrastructure.

Receipts and Transfers Summary

General Fund Receipts	page 14
Transfers & Disbursements by Tax	page 15
Selected Special Fund Transfers	page 18

General Fund Receipts

Tax Revenues collected by the DOR provide support for state operations by funding programs and services that benefit all citizens of Mississippi. DOR collected 97.4% of the State's General Fund for Fiscal Year 2022.



Total General Fund Receipts Fiscal Year 2022 \$7,189,701,187

[&]quot;All funds collected by the Commissioner of Revenue and by the Department of Revenue under the provisions of any law are designated as public funds of the State of Mississippi. All such funds shall be deposited in the State Treasury on the same day in which the funds are collected..." MCA § 27-3-57

Total Transfers and Distributions of Agency Collections for Fiscal Year 2022

Тах Туре	Total Transfers	Transfers to General Fund	Transfers to Special Funds	Amounts to Spec	cial Funds
Sales Tax	\$3,820,697,311	\$2,553,653,230	\$1,267,044,081	\$19,999,992 \$537,774,353 \$9,507,625 \$16,419,290 \$42,000,000 \$378,115,322 \$252,543 \$220,030,692 \$308,778 \$4,989,454 \$672,886 \$10,212,987 \$1,079,839 \$9,719,757 \$12,960,561 \$0 \$3,000,000	Public School Building Municipalities Motor Vehicle Rental Sales Tax Four-Lane Construction School Ad Valorem Education Enhancement Fund MS Fair Commission MV Ad Valorem Reduction MS Dept. of Agriculture Telecommunications Airport Parking Capitol Complex Improvement Fund Incentive Fund , Economic Redevelopment Incentive Fund -Tourism MS Dev. Authority Tourism Advertising Fund Job Training Grant, MDA State Aid Road Total Special Funds
Use Tax	\$813,170,968	\$428,957,748	\$384,213,220	\$74,756,366 \$4,000,000 \$85,230,002 \$41,746,693 \$89,240,079 \$89,240,079 \$384,213,220	MV Ad Valorem Reduction School Ad Valorem Education Enhancement Local Bridge Replacement & Rehabilitation Func Modernization Use Tax County Fund Modernization Use Tax City Fund Total Special Funds
Individual Income	\$2,905,061,736	\$2,499,590,104	\$405,471,632 -	\$15,486,656 \$6,931,708 \$5,158,742 \$1,274,828 \$478,969 \$376,140,729 \$405,471,632	Advantage Job Incentive Production Company Rebate MMEIA Rebate Fund SMART Business Incentive Withheld Tax Collection Fee Refund Account Total Special Funds
Corporate & Franchise	\$905,506,295	\$854,566,109	\$50,940,186 -	\$93,216 \$50,846,970 \$50,940,186	Incentive Fund, Economic Redevelopment Refund Account Total Special Funds
Insurance Premium	\$362,148,144	\$342,473,311	\$19,674,833 -	\$9,673,400 \$9,673,400 \$328,033 \$19,674,833	Municipalities Counties City of Jackson Total Special Funds
Gaming Taxes	\$315,580,265	\$169,119,416	\$146,460,848 -	\$36,000,000 \$62,137,346 \$43,342,444 \$4,981,058 \$146,460,848	Highway Bond Sinking Fund Gaming Licenses and Taxes (Municipalities) Gaming Licenses and Taxes (Counties) Gaming State Highway Fund Total Special Funds
Tobacco Tax	\$135,652,669	\$135,652,669	\$0	\$0	
Beer & Light Wine	\$28,318,315	\$28,318,315	\$0	\$0	
Alcoholic Beverages	\$123,787,030	\$108,933,546	\$14,853,485 -	\$11,215,220 \$3,248,027 \$293,122 \$97,116 \$14,853,485	Department of Mental Health Municipalities Counties ABC Sales & Service Outside State Agencies Total Special Funds
Oil Severance	\$41,604,488	\$30,209,946	\$11,394,542	\$11,394,542	Counties
Gas Severance	\$5,031,939	\$3,421,074	\$1,610,865	\$1,610,865	Counties
Sub Totals this page	\$9,456,559,161	\$7,154,895,470	\$2,301,663,691		

Total Transfers and Distributions of Agency Collections for Fiscal Year 2022

Тах Туре	Total Transfers	Transfers to General Fund	Transfers to Special Funds	Amounts to Special Funds		
Finance Privilege	\$14,268,185	\$14,268,185	\$0	\$0		
Privilege	\$161,933,328	\$8,560,564	\$153,372,764	\$68,099,001 \$18,673,670 \$1,309,733 \$240,710 \$38,538,824 \$19,752 \$12,117,193 \$1,077,014 \$709,101 \$154,224 \$1,055,799 \$0 \$7,202,632 \$4,175,108 \$153,372,764	Dept. of Transportation Four-Lane Highway Project Highway Department Hybrid/Electric State Aid Roads Hybrid/Electric Counties Road Protection - Coast Counties Trauma Care Fund MS Burn Care Fund New Capitol R & R DOR Special Tag Fees Mailing Fees Apportioned Tags Distinctive License Tag Fee License Tag Acquisition Fund Total Special Funds	
Nuclear In Lieu	\$20,000,000	\$1,200,000	\$18,800,000 —	\$11,209,750 \$7,590,250 \$18,800,000	Counties Municipalities Total Special Funds	
Petroleum	\$464,351,931	\$1,306,814*	\$463,045,117	\$316,538,579 \$57,158,943 \$3,050,000 \$45,317,019 \$3,830,024 \$6,809,300 \$7,802,005 \$2,644,232 \$133,347 \$1,602,824 \$1,268,120 \$5,750,000 \$4,836 \$168,061 \$10,967,827	Dept. of Transportation State Aid Road Fund Dept. of Marine Resources Counties Road Protection Counties Sea Wall Coast Counties Department of Environmental Quality MDOT Miss. Groundwater Protection Trust Fd. Propane Education Fund Municipalities Aeronautics Commission Dept. of Wildlife Conservation DOR Collection Fee Railroad Revitalization Fund IFTA Total Special Funds	
TVA In Lieu	\$19,868,869	\$2,065,166*	\$17,803,703	\$9,159,865 \$4,172,717 \$4,471,121 \$17,803,703	Counties Municipalities School Districts Total Special Funds	
Statewide Privilege	\$596,080	\$596,080*	\$0	\$0		
Timber Severance	\$3,947,740	\$12,952*	\$3,934,788 —	\$3,142,646 \$792,142 \$3,934,788	Timber Resources Counties Total Special Funds	
Interest on Deposit	\$0	\$0*	\$0	\$0		
Miscellaneous General Fund Fees	\$150	\$150*	\$0	\$0		
Public Utility Regulatory Fund	\$6,578,732	\$6,578,732*	\$0	\$0		
Municipal Gas Utility Regulation	\$25,000	\$25,000*	\$0	\$0		
Railroad Regulation	\$209,477	\$8,477*	\$201,000	\$201,000	Railroad Regulation	
Fantasy Sports	\$183,597	\$183,597*	\$0	\$0		
Sub Totals this page	\$691,963,090	\$34,805,717	\$657,157,372		Revenue Annual Report Fiscal Year 2022	

Total Transfers and Distributions of Agency Collections for Fiscal Year 2022

Тах Туре	Total Transfers	Transfers to General Fund	Transfers to Special Funds	Amounts to Special Funds		
Casual Auto Sales	\$7,605,162		\$7,605,162	\$7,605,162	MV Ad Valorem Tax Reduction	
Titles	\$9,937,837		\$9,937,837	\$9,937,837	DOR Collection Fee	
ATV and Motorcycle Sales	\$1,323,370		\$1,323,370	\$1,323,370	Trauma Care Fund	
Prepaid Wireless	\$8,883,369		\$8,883,369	\$8,705,693 \$177,676	CMRS Board DOR Collection Fee	
				\$8,883,369	Total Special Funds	
E911 Minimum Standards	\$1,551,837		\$1,551,837	\$1,551,837	E911 Minimum Standards Service Charge	
Railcar In Lieu	\$9,126,927		\$9,126,927	\$8,854,319 \$272,608	Counties DOR Collection Fee	
			-	\$9,126,927	Total Special Funds	
City Utility Tax	\$371,409		\$371,409	\$352,839	Gross City Utility Tax DOR Collection Fee	
			_	\$18,570 \$371,409	Total Special Funds	
Special Levy	\$143,039,432		\$143,039,432	\$137,793,777 \$765,371	Cities / Counties / Local Government Project Occupancy	
				\$522,760 \$3,957,524	Mississippi Telecommunication Facility DOR Collection Fee	
				\$143,039,432	Total Special Funds	
Non-Hazardous Waste Tax	\$6,256,929		\$6,256,929	\$6,256,929	Environmental Protection Trust	
Hazardous Waste Tax	\$62,570		\$62,570	\$43,799 \$18,771	MS Department of Environmental Quality Counties	
			_	\$62,570	Total Special Funds	
Waste Tire	\$4,166,714		\$4,166,714	\$3,958,382 \$208,331	Environmental Protection Trust DOR Collection Fee	
			-	\$4,166,714	Total Special Funds	
Other Collections and Transfers						
	\$22,399,438 \$1,079		\$26,199,733	\$22,399,438 \$1,079	Refund of Tax Collections Collection Fees	
	\$700			\$700	Amusement Ride Fees	
	\$3,176,184			\$3,176,184	Warrant Fees	
	\$622,332		_	\$622,332 \$26,199,733	Sales and Services, outside Total Other Transfers	
Sub Totals this page	\$218,525,288	\$0	\$218,525,288	220,177,733		
Sub Totals, page 18	\$9,456,559,161	\$7,154,895,470	\$2,301,663,691			
Sub Totals , page19	\$691,963,090	\$34,805,717	\$657,157,372			
Total Transfers	\$10,367,047,539	\$7,189,701,187	\$3,177,346,352			

Notes

- 1. Amounts denoted with an asterisk (*) are included as "miscellaneous" taxes on schedules A and B (not reported in this publication).
- 2. Finance Privilege Tax is also known as the Installment Loan Tax.

[&]quot;...The Commissioner of Revenue shall determine amounts due all municipalities, counties and such special funds as provided by law and shall certify to the State Treasurer at the end of each month the amount due each municipality, county or special fund..." MCA § 27-3-57

Selected Special Fund Transfers for Fiscal Year 2022

Transfers Made for Local Government Support

Transfers made for	Local Government Support	FY2022	FY2021	
	Municipalities			
	ABC Permits	\$3,248,087	\$2,795,988	
	City Special Levies	\$102,215,906	\$87,360,134	
	City Utility Tax	\$352,839	\$331,009	
	Gaming Taxes and Permits	\$62,137,346	\$54,743,110	
	Hazardous Waste Tax	\$80	\$113	
	In Lieu Property Taxes	\$11,762,967	\$12,603,071	
	Insurance Premium (fire protection)	\$9,673,400	\$9,244,767	
	Sales Tax	\$497,467,326	\$497,467,326	
	Use Tax (road, bridge, water, sewer)	\$89,240,079	\$49,293,758	
	Total Transfers	\$776,098,030	\$713,839,276	
	Counties			
	ADC Describe	¢202.042	Ć2/F 0/F	
	ABC Permits	\$293,062	\$265,845	
	County Special Levies	\$36,343,242	\$28,015,333	
	Gaming Taxes and Permits Gas Severance	\$43,342,444	\$38,621,248 \$859,778	
	Hazardous Waste Tax	\$1,610,865 \$18,691	\$10,987	
	In Lieu Property Taxes	\$29,223,934	\$31,992,849	
	Insurance Premium (fire protection)	\$9,673,400	\$9,244,767	
	License Tags (big trucks) MV Rental Sales Tax	\$38,385,575	\$32,173,839	
		\$9,507,625 \$11,394,542	\$6,945,994 \$6,240,653	
	Oil Severance Timber Severance		• • • • • •	
	Use Tax (road, bridge, water, sewer)	\$792,142 \$89,240,079	\$805,869 \$49,293,758	
	Total Transfers	\$269,825,602	\$204,470,919	
	Total Transfers	\$209,023,002	\$204,470,717	
Transfers Made to	Support Transportation			
		FY2022	FY2021	source
	Counties (designated road use)	\$56,129,346	\$52,449,454	Motor Fuel Taxes, Tag Fees
	Dept. of Transportation	\$388,591,545	\$378,353,208	Motor Fuel Tax, Tag Fees
	Four Lane Highway Project	\$35,092,960	\$37,919,392	Tag Fees, Sales Tax
	Municipalities (designated road use)	\$1,602,824	\$1,598,864	Motor Fuel Taxes
	Road Construction Bond Sinking Fund	\$36,000,000	\$36,000,000	Gaming
	State Aid Road	\$102,146,346	\$87,165,224	Motor Fuel, Sales Tax, Tag Fees, Use Tax
	State Highway Fund	\$4,981,058	\$5,270,641	Gaming
	Total Transfers	\$624,544,080	\$598,756,783	
Transfers Made to	Support Education			
		FY2022	FY2021	source
	Department of Education (Support Teach-			
	ers)	\$49,128	\$48,720	Specialty Plate
	Education Enhancement	\$463,345,324	\$420,268,223	Sales Tax, Use Tax
	Educational Trust	\$20,001	\$16,196	Individual Income Tax
	Public School Building Fund	\$19,999,992	\$19,999,992	Sales Tax
	School Ad Valorem Reduction Fund	\$46,000,000	\$46,000,000	Sales Tax, Use Tax
	TVA in Lieu Schools Allocation	\$4,471,121	\$5,465,896	Property Tax
	Total Transfers	\$533,885,566	\$491,799,027	
Transfers Made to	Ad Valorem Reduction Fund (Vehicle Tag Credit)			
riunsiers made to	Ad Talorem Reduction Fund (Tenicle Tag Credit)			
		FY2022	FY2021	source
	Tax Transfers to Fund	\$302,392,220	\$301,445,290	Sales, Use, Casual
				Auto Sales Taxes
	Reimbursement Payments to Counties	\$268,944,077	\$227,971,701	
	nembalsement ayments to countres	7200,777,077	7221,711,101	
	Tag Credit Percentage	6.50%	5.0% Mississippi Department of	Revenue Annual Report Fiscal Year 2022

Sales Tax

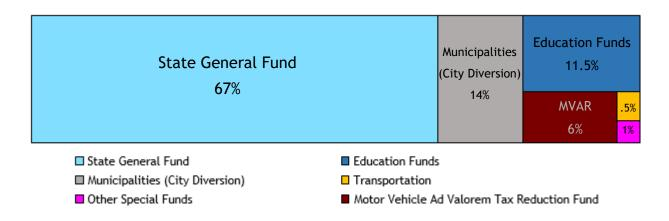
Sales Tax Summary	page 20
Special Tax Collections	page 21
Diversions/Transfers to Cities	page 22
City Utility Tax	page 24
Motor Vehicle Rental Tax	page 24
Classification of Sales by Industry Groups	page 25
Sales and Tax by Industry and City	page 32
Sales and Tax by Industry and County	page 74

Sales Tax Supports the General Fund, Education, Municipalities, and Special Funds

All sales of tangible personal property in the State of Mississippi are subject to the regular retail trade rate of sales tax (7%) unless law exempts the item or provides a reduced rate of tax for an item. The tax is based on gross proceeds of sales or gross income, depending on the type of business. Additionally, many services are subject to sales tax. Installation labor is taxable when connected to the sale of tangible personal property.

Each month, the DOR distributes and transfers the sales tax collected during the prior month to various Treasury Funds. The State General Fund receives the largest portion; however, Sales Tax is also an important revenue source for Municipal Governments and for Education in our state. Money transferred to the Motor Vehicle Ad Valorem Reduction Fund is used to reimburse the counties for the credit on motor vehicle license plates annually provided to each vehicle owner.

Sales Tax Transfers	FY 2022	FY 2021	Change
General Fund	\$2,553,653,230	\$2,244,361,161	13.78%
Municipalities	\$537,774,353	\$497,467,326	8.10%
Education Enhancement Fund	\$378,115,322	\$347,945,691	8.67%
MV Ad Valorem Reduction	\$220,030,692	\$224,548,156	-2.01%
School Ad Valorem	\$42,000,000	\$42,000,000	0.00%
Public School Building	\$19,999,992	\$19,999,992	0.00%
State Aid Road	\$3,000,000	\$3,000,000	0.00%
Motor Vehicle Rental Sales Tax	\$9,507,625	\$6,945,994	36.88%
Four-Lane Construction	\$16,419,290	\$18,493,615	-11.22%
MS Fair Commission	\$252,543	\$134,767	87.39%
MS Dept. of Agriculture	\$308,778	\$461,049	-33.03%
Airport Parking	\$672,886	\$390,731	72.21%
Capitol Complex Improvement Fund	\$10,212,987	\$8,964,663	13.92%
Telecommunications	\$4,989,454	\$5,446,872	-8.40%
Incentive Fund, Economic Development	\$1,079,839	\$994,163	8.62%
Incentive Fund, MDA	\$0	\$0	0.00%
Incentive Fund -Tourism	\$9,719,757	\$8,324,837	16.76%
MS Development Authority Tourism Advertising Fund	\$12,960,561	\$7,299,737	77.55%
Job Training Grant, MDA	\$0	\$1,800,000	-100.00%
Total Sales Tax Transfers	\$3,820,697,311	\$3,438,578,755	11.11%



[&]quot;There is hereby levied and assessed, and shall be collected, privilege taxes for the privilege of engaging or continuing in business or doing business within this state to be determined by the application of rates against gross proceeds of sales or gross income or values..." MCA § 27-65-13

Transfer to Cities and Counties from Special Tax Collections

Most Special Taxes are imposed on the gross receipts of hotels, motels, restaurants and/or bars within certain cities or counties; however, the cities of Jackson and Tupelo impose a tax on retail sales and services subject to the general rate of state sales tax with certain exceptions. Revenues are dedicated to certain purposes as authorized by the enacting legislation and the tax rates vary by location. All special taxes are in addition to the regular Sales Tax. More information about these taxes can be found by visiting our website.

City or County	FY 2022	FY 2021	Change	City or County	FY 2022	FY 2021	Change
Aberdeen Special Tax	\$85,955	\$86,855	-1.04%	McComb Special Tax	\$389,994	\$259,897	50.06%
Adams County Convention	\$1,431,580	\$1,148,226	24.68%	Meridian Special Tax	\$3,278,342	\$2,975,871	10.16%
Baldwyn Special Tax	\$180,114	\$167,947	7.24%	Mize Special Tax	\$4,833	\$0	0.00%
Batesville Tourism and Economic Dev.	\$1,607,971	\$1,341,583	19.86%	Montgomery County Coliseum & Tourism	\$169,428	\$135,136	25.38%
Bay Springs Special Tax	\$2,656	\$2,756	-3.63%	Moss Point Special Tax	\$403,069	\$286,311	40.78%
Booneville Special Tax	\$509,382	\$449,568	13.30%	MS Gulf Coast Convention & Visitors Bur.	\$6,805,010	\$4,739,079	43.59%
Brandon Special Tax	\$1,499,291	\$1,339,392	11.94%	Natchez Special Tax (occupancy)	\$365,068	\$304,889	19.74%
Brookhaven Special Tax	\$181,306	\$115,819	56.54%	New Albany Special Tax	\$1,074,653	\$953,910	12.66%
Byhalia Tourism, Parks & Recreation	\$4,919	\$16,955	-70.99%	Newton Special Tax (occupancy)	\$12,514	\$12,278	1.92%
Byram Special Tax	\$96,122	\$65,731	46.24%	N. Carrollton Tourism, Parks & Econ. Dev. Tax	\$15,443	\$12,729	21.33%
Canton Tourist & Convention	\$784,733	\$742,441	5.70%	Ocean Springs Hotel Tax	\$89,673	\$70,996	26.31%
Carrollton Special Tax	\$4,235	\$3,343	26.70%	Ocean Springs Restaurant Tax	\$2,009,379	\$1,666,951	20.54%
Carthage Special Tax	\$430,071	\$399,963	7.53%	Oxford Stadium Tax	\$4,106,112	\$3,226,293	27.27%
Charleston Special Tax	\$68,016	\$76,138	-10.67%	Oxford Tourism	\$514,084	\$308,084	66.87%
Cleveland Special Tax	\$1,210,874	\$1,100,903	9.99%	Pascagoula Special Tax	\$1,344,832	\$1,240,961	8.37%
Clinton Special Tax	\$377,021	\$271,161	39.04%	Pearl Special Tax	\$2,904,844	\$2,141,655	35.64%
Coahoma County Special Tax	\$430,680	\$365,023	17.99%	Petal Special Tax	\$577,724	\$0	0.00%
Columbia Special Tax	\$1,029,987	\$941,536	9.39%	Philadelphia Tourism	\$122,257	\$84,269	45.08%
Columbus Tourism	\$2,496,302	\$2,251,571	10.87%	Picayune Special Tax	\$651,737	\$555,562	17.31%
Como Special Tax	\$87,923	\$76,087	15.56%	Pontotoc Special Tax	\$564,899	\$537,349	5.13%
Como Special Tax (Occupancy)	\$251	\$246	1.78%	Rankin County Special Tax	\$1,317,110	\$789,616	66.80%
Corinth Tourism	\$1,540,466	\$1,373,192	12.18%	Richland Special Tax	\$585,570	\$505,789	15.77%
Desoto County Special Tax	\$13,113,339	\$10,766,595	21.80%	Ridgeland Special Tax	\$2,122,836	\$1,678,205	26.49%
Florence Special Tax	\$431,979	\$330,128	30.85%	Ripley Special Tax	\$420,570	\$361,707	16.27%
Flowood Special Tax	\$3,620,553	\$3,038,360	19.16%	Sardis Special Tax	\$33,546	\$144,010	-76.71%
Flowood Conference Center Tax	\$776,462	\$440,993	76.07%	Senatobia Special Tax	\$655,264	\$600,026	9.21%
Fulton Special Tax	\$79,338	\$63,217	25.50%	Southaven Special Tax	\$2,917,562	\$2,356,311	23.82%
Greenwood Tourism Commission	\$554,453	\$532,321	4.16%	Starkville Sp. Tx. Restaurant Parks & Rec.	\$1,324,372	\$1,127,888	17.42%
Grenada Tourism	\$1,160,389	\$1,023,496	13.38%	Starkville Sp. Tx. Hotel Parks & Recreation	\$180,890	\$102,629	76.26%
Harrison County Coliseum-Convention Ctr	\$6,683,691	\$4,612,996	44.89%	Starkville Tourism and Convention Tax	\$2,674,657	\$2,224,373	20.24%
Hattiesburg Special Tax	\$11,180,650	\$9,321,718	19.94%	Starkville-Oktibbeha Tourism	\$326,124	\$194,004	68.10%
Hernando Tourism	\$46,328	\$33,250	39.33%	Stone County Special Tax	\$571,033	\$529,080	7.93%
Holly Springs Tourism	\$366,192	\$325,428	12.53%	Tishomingo County Promotion Tax	\$21,336	\$16,015	33.23%
Horn Lake Special Tax (occupancy)	\$387,539	\$317,476	22.07%	Tunica County Special Tax	\$1,419,678	\$1,111,379	27.74%
Houston Special Tax	\$266,591	\$250,668	6.35%	Tupelo Convention & Tourism Promotion	\$5,525,585	\$4,630,075	19.34%
Indianola Tourism Commission	\$515,459	\$502,446	2.59%	Tupelo Water Facilities	\$4,409,977	\$3,891,906	13.31%
Jackson (city) Convention Center	\$4,810,542	\$3,974,563	21.03%	Vaiden Special Tax	\$8,872	\$6,451	37.54%
Jackson (city) Infrastructure	\$16,123,638	\$15,414,899	4.60%	Vicksburg Special Tax	\$2,747,815	\$2,225,089	23.49%
Jackson (city) Tourism	\$3,797,274	\$3,139,838	20.94%	Warren County Tourism	\$1,457,592	\$1,210,016	20.46%
Kosciusko Tourist Promotion	\$38,681	\$32,922	17.49%	Washington County Board of Sup.	\$264,152	\$224,178	17.83%
Lauderdale County Tourism	\$824,960	\$676,032	22.03%	Washington County Tourist Promotion	\$800,937	\$759,955	5.39%
Laurel Special Tax	\$2,252,357	\$1,966,311	14.55%	Waynesboro Special Tax	\$243,259	\$223,085	9.04%
Lexington Special Tax	\$59,032	\$43,440	35.89%	West Point Special Tax	\$332,800	\$316,024	5.31%
Louisville Special Tax	\$49,183	\$52,982	-7.17%	West Point-Clay County Special Tax	\$332,798	\$316,022	5.31%
Lowndes County Special Tax	\$62,539	\$25,883	141.62%	Winona Special Tax	\$201,300	\$188,176	6.97%
Magee Special Tax	\$361,213	\$318,741	13.32%	Yazoo County Special Tax	\$637,381	\$590,101	8.01%
				Total Special Tax Transfers	\$138,559,148	\$115,375,467	20.09%

Diversions To Cities from Sales Tax Collections FY 2022 Compared with FY 2021

Diversions	io citics	ii oiii saic	JIUX	COIII	200113 1 1 20	zz comparca	vv (021
City	FY2022	FY2021	Change		City	FY2022	FY2021	Change
					•			-
Abbeville	\$55,379	\$62,595	-11.53%		Duncan	\$7,288	\$7,745	-5.90%
Aberdeen	\$861,707	\$871,048	-1.07%		Durant	\$412,164	\$411,737	0.10%
Ackerman	\$320,492	\$316,470	1.27%		East Mississippi C	C \$1,738	\$1,228	41.51%
Alcorn State Univ.	\$6,420	\$4,360	47.23%		Ecru	\$251,381	\$171,403	46.66%
Algoma	\$55,336	\$53,926	2.62%		Eden	\$930	\$2,282	-59.27%
Alligator	\$2,395	\$2,109	13.55%		Edwards	\$72,010	\$76,957	-6.43%
	\$2,446,742	\$2,345,692	4.31%		Ellisville	\$1,289,894		4.43%
Amory							\$1,235,156	
Anguilla	\$24,270	\$18,217	33.23%		Enterprise	\$73,290	\$70,191	4.41%
Arcola	\$12,923	\$13,241	-2.40%		Ethel	\$28,332	\$29,104	-2.65%
Artesia	\$26,933	\$30,430	-11.49%		Eupora	\$518,129	\$469,751	10.30%
Ashland	\$151,418	\$153,133	-1.12%		Falcon	\$1,097	\$965	13.71%
Baldwyn	\$549,090	\$534,989	2.64%		Falkner	\$73,469	\$71,959	2.10%
Bassfield	\$163,377	\$161,575	1.12%		Farmington	\$64,284	\$62,101	3.52%
					-			
Batesville	\$5,497,284	\$5,346,584	2.82%		Fayette	\$157,485	\$182,483	-13.70%
Bay Springs	\$787,134	\$791,627	-0.57%		Flora	\$463,771	\$410,877	12.87%
Bay St. Louis	\$2,244,031	\$1,880,695	19.32%		Florence	\$948,835	\$833,177	13.88%
Beaumont	\$105,960	\$107,837	-1.74%		Flowood	\$14,154,444	\$12,948,741	9.31%
Beauregard	\$4,685	\$4,540	3.20%		Forest	\$2,513,489	\$2,506,182	0.29%
Belmont	\$424,052	\$394,711	7.43%		French Camp	\$45,350	\$44,851	1.11%
					· ·			
Belzoni	\$430,635	\$420,125	2.50%		Friars Point	\$27,829	\$31,849	-12.62%
Benoit	\$17,376	\$26,288	-33.90%		Fulton	\$1,892,965	\$1,780,870	6.29%
Bentonia	\$118,701	\$122,520	-3.12%		Gattman	\$972	\$1,013	-4.09%
Beulah	\$3,087	\$3,052	1.14%		Gautier	\$2,801,816	\$2,668,313	5.00%
Big Creek	\$1,882	\$2,848	-33.92%		Georgetown	\$43,319	\$44,824	-3.36%
Biloxi	\$14,560,625	\$12,117,247	20.16%		Glen	\$72,578	\$61,882	17.28%
		\$149,499			Glendora			
Blue Mountain	\$153,741		2.84%			\$3,984	\$3,094	28.78%
Blue Springs	\$50,693	\$42,431	19.47%		Gloster	\$202,484	\$191,481	5.75%
Bolton	\$177,319	\$163,615	8.38%		Gluckstadt	\$2,400,646		100.00%
Booneville	\$2,351,613	\$2,256,441	4.22%		Golden	\$52,251	\$40,133	30.19%
Boyle	\$285,242	\$263,529	8.24%		Goodman	\$40,674	\$46,804	-13.10%
Brandon	\$7,526,712	\$6,880,645	9.39%		Greenville	\$6,616,503	\$6,642,265	-0.39%
Braxton			9.81%		Greenwood			
	\$12,502	\$11,385				\$5,240,842	\$5,117,631	2.41%
Brookhaven	\$6,610,430	\$6,558,680	0.79%		Grenada	\$5,312,803	\$5,114,236	3.88%
Brooksville	\$133,668	\$122,322	9.28%		Gulfport	\$28,673,566	\$26,195,663	9.46%
Bruce	\$547,498	\$566,977	-3.44%		Gunnison	\$8,688	\$8,797	-1.24%
Bude	\$160,767	\$167,480	-4.01%		Guntown	\$225,456	\$220,644	2.18%
Burnsville	\$191,139	\$183,698	4.05%		Hatley	\$42,699	\$36,938	15.60%
Byhalia	\$1,068,329	\$962,916	10.95%		Hattiesburg	\$27,118,499	\$24,677,423	9.89%
•					-			
Byram	\$3,406,656	\$3,427,996	-0.62%		Hazlehurst	\$1,635,081	\$1,597,413	2.36%
Caledonia	\$212,662	\$202,410	5.06%		Heidelberg	\$185,536	\$178,603	3.88%
Calhoun City	\$276,188	\$272,552	1.33%		Hernando	\$5,295,107	\$4,746,378	11.56%
Canton	\$3,926,346	\$3,559,685	10.30%		Hickory	\$174,087	\$142,567	22.11%
Carrollton	\$65,594	\$66,498	-1.36%		Hickory Flat	\$92,578	\$90,205	2.63%
Carthage	\$1,983,205	\$1,989,389	-0.31%		Hinds Jr. College		\$6,731	-0.95%
3					_			
Cary	\$10,064	\$10,663	-5.62%		Hollandale	\$178,315	\$177,870	0.25%
Centreville	\$220,257	\$214,714	2.58%		Holly Springs	\$1,593,512	\$1,509,783	5.55%
Charleston	\$358,559	\$364,908	-1.74%		Horn Lake	\$7,325,382	\$6,630,173	10.49%
Chunky	\$6,817	\$6,675	2.13%		Houlka	\$96,760	\$99,037	-2.30%
Clarksdale	\$2,941,853	\$2,897,362	1.54%		Houston	\$1,291,779	\$1,302,880	-0.85%
Cleveland	\$4,333,046	\$4,284,321	1.14%		Indianola	\$2,081,466	\$2,062,036	0.94%
Clinton	\$5,587,476	\$5,341,084	4.61%		Inverness	\$63,850	\$65,233	-2.12%
Coahoma	\$4,268	\$4,766	-10.46%		Isola	\$22,968	\$21,790	5.41%
Coahoma CC	\$705	\$546	29.10%		Itta Bena	\$141,934	\$143,586	-1.15%
Coffeeville	\$108,721	\$115,740	-6.06%		luka	\$1,160,216	\$1,023,519	13.36%
Coldwater	\$336,174	\$267,459	25.69%		Jackson	\$31,955,439	\$28,826,709	10.85%
Collins	\$1,742,373	\$1,792,405	-2.79%		Jonestown	\$34,890	\$40,637	-14.14%
Columbia	\$3,770,828	\$3,681,532	2.43%		Jumpertown	\$27,808	\$31,019	-10.35%
					·			
Columbus	\$10,760,374	\$10,457,341	2.90%		Kilmichael	\$70,732	\$74,929	-5.60%
Como	\$295,778	\$218,083	35.63%		Kosciusko	\$2,491,384	\$2,432,375	2.43%
Corinth	\$7,403,458	\$7,116,883	4.03%		Kossuth	\$52,250	\$55,161	-5.28%
Courtland	\$10,955	\$12,224	-10.38%		Lake	\$312,060	\$289,157	7.92%
Crawford	\$18,471	\$16,874	9.47%		Lambert	\$23,634	\$27,250	-13.27%
Crenshaw	\$54,979	\$66,586	-17.43%		Laurel	\$10,513,272	\$9,882,250	6.39%
Crosby	\$8,880	\$8,060	10.18%		Leakesville	\$468,225	\$454,306	3.06%
Crowder	\$32,507	\$23,907	35.97%		Learned	\$15,301	\$13,028	17.44%
Cruger	\$4,721	\$4,227	11.67%		Leland	\$566,191	\$565,591	0.11%
Crystal Springs	\$871,680	\$828,636	5.19%		Lena	\$24,065	\$23,767	1.25%
D'Iberville	\$10,276,915	\$9,484,047	8.36%		Lexington	\$387,112	\$384,347	0.72%
D'Lo	\$8,608	\$9,993	-13.86%		Liberty	\$310,959	\$264,684	17.48%
Decatur	\$191,874	\$160,436	19.60%		Long Beach	\$1,899,231	\$1,847,499	2.80%
					_			
DeKalb	\$206,727	\$191,496	7.95%		Louin	\$36,455	\$39,314	-7.27%
Derma	\$109,849	\$108,214	1.51%		Louise	\$18,696	\$18,782	-0.46%
Diamondhead	\$964,884	\$805,484	19.79%		Louisville	\$2,139,486	\$1,995,117	7.24%
Doddsville	\$4,825	\$5,197	-7.16%		Lucedale	\$2,901,338	\$2,780,023	4.36%
Drew	\$76,367	\$77,787	-1.83%		Lula	\$7,422	\$8,676	-14.46%
Duck Hill	\$36,463	\$38,366	-4.96%		Lumberton	\$209,821	\$188,684	11.20%
Dumas	\$35,070	\$34,292	2.27%		Lyon	\$26,320	\$20,931	25.74%
1/20/ of the total cales tay	ravanua sallast	ad during the pr	acadina m	anth c	hall he allocated to th	e municipality "MCA 82"	7 65 75	

[&]quot;...18-1/2% of the total sales tax revenue collected during the preceding month...shall be allocated...to the municipality..." MCA §27-65-75

Diversions To Cities from Sales Tax Collections FY 2022 Compared with FY 2021

				iections FY 2022 (
City	FY2022	FY2021	Change	City	FY2022	FY2021	Change
Maben	\$98,015	\$93,432	4.91%	Rienzi	\$42,750	\$46,100	-7.27%
Macon	\$638,492	\$646,383	-1.22%	Ripley	\$1,705,406	\$1,682,095	1.39%
Madison	\$10,274,309	\$9,955,126	3.21%	Rolling Fork	\$483,355	\$452,508	6.82%
Magee	\$2,719,670	\$2,624,829	3.61%	Rosedale	\$108,644	\$107,285	1.27%
Magnolia	\$558,914	\$529,573	5.54%	Roxie	\$40,653	\$42,412	-4.15%
Mantachie	\$272,554	\$271,144	0.52%	Ruleville	\$274,233	\$294,720	-6.95%
Mantee	\$27,683	\$30,432	-9.03%	Sallis	\$8,271	\$6,350	30.25%
Marietta	\$58,655	\$59,924	-2.12%	Saltillo	\$1,220,641	\$1,049,225	16.34%
Marion	\$302,457	\$287,464	5.22%	Sandersville	\$293,931	\$127,466	130.60%
Marks	\$211,408	\$184,494	14.59%	Sardis	\$370,919	\$367,328	0.98%
Mathiston	\$250,432	\$237,654	5.38%	Satartia	\$1,716	\$1,185	44.78%
Mayersville	\$7,269	\$6,933	4.85%	Schlater	\$12,961	\$21,926	-40.89%
McComb	\$6,520,682	\$6,111,372	6.70%	Scooba	\$83,221	\$84,046	-0.98%
McCool	\$3,196	\$3,083	3.66%	Sebastopol	\$267,546	\$238,416	12.22%
McLain	\$64,162	\$56,445	13.67%	Seminary	\$194,992	\$193,545	0.75%
Meadville	\$150,555	\$148,408	1.45%	Senatobia	\$2,741,046	\$2,643,080	3.71%
Mendenhall	\$998,865	\$857,227	16.52%	Shannon	\$126,949	\$136,354	-6.90%
Meridian	\$16,526,040	\$15,515,243	6.51%	Shaw	\$80,861	\$82,186	-1.61%
Merigold	\$117,498	\$104,157	12.81%	Shelby	\$103,749	\$119,517	-13.19%
Metcalfe	\$9,567	\$10,461	-8.54%	Sherman	\$640,466	\$618,350	3.58%
MS Gulf Coast CC	\$4,462	\$2,996	48.91%	Shubuta	\$52,015	\$45,180	15.13%
MS State University	\$467,868	\$248,008	88.65%	Shugualak	\$31,457	\$36,023	-12.68%
MS Valley State Univ.	\$5,971	\$2,365	152.42%	Sidon	\$4,505	\$4,434	1.61%
Mize	\$86,507	\$89,703	-3.56%	Silver City			-6.04%
				-	\$3,339	\$3,554	
Monticello	\$607,748	\$545,937	11.32%	Silver Creek	\$26,317	\$24,240	8.57%
Montrose	\$9,390	\$6,771	38.69%	Slate Springs	\$3,541	\$2,228	58.95%
Moorhead	\$88,992	\$100,435	-11.39%	Sledge	\$18,705	\$17,520	6.77%
Morgan City	\$5,861	\$5,740	2.10%	Smithville	\$70,267	\$72,890	-3.60%
Morton	\$549,945	\$545,370	0.84%	Snow Lake Shores	\$1,569	\$1,310	19.82%
Moss Point	\$2,249,594	\$2,062,208	9.09%	Soso	\$104,870	\$116,813	-10.22%
Mound Bayou	\$68,459	\$61,102	12.04%	Southaven	\$18,287,934	\$16,552,399	10.49%
Mt. Olive	\$114,895	\$106,216	8.17%	Southwest MS CC	\$1,512	\$968	56.16%
Myrtle	\$53,262	\$53,678	-0.77%	Starkville	\$8,588,523	\$7,887,023	8.89%
Natchez	\$5,855,498	\$5,356,101	9.32%	State Line	\$109,888	\$111,627	-1.56%
Nettleton	\$551,923	\$503,762	9.56%	Stonewall	\$62,819	\$68,485	-8.27%
New Albany	\$4,249,748	\$3,989,420	6.53%	Sturgis	\$25,230	\$26,258	-3.92%
New Augusta	\$143,968	\$149,130	-3.46%	Summit	\$624,700	\$531,653	17.50%
New Hebron	\$91,319	\$86,139	6.01%	Sumner	\$34,256	\$37,488	-8.62%
Newton	\$1,174,001	\$1,116,846	5.12%	Sumrall	\$979,947	\$821,300	19.32%
No. Carrollton	\$37,997	\$36,078	5.32%	Sunflower	\$34,707	\$45,972	-24.50%
Noxapater	\$104,695	\$98,363	6.44%	Sylvarena	\$2,375	\$1,852	28.21%
Oakland	\$78,362	\$80,510	-2.67%	Taylor	\$32,954	\$25,504	29.21%
Ocean Springs	\$6,707,673	\$6,062,338	10.64%	Taylorsville	\$316,928	\$292,191	8.47%
Okolona	\$323,638	\$309,973	4.41%	Tchula	\$65,492	\$72,956	-10.23%
Olive Branch	\$14,714,888	\$13,309,082	10.56%	Terry	\$261,458	\$255,861	2.19%
Osyka	\$59,436	\$63,335	-6.16%	Thaxton	\$57,079	\$39,265	45.37%
Oxford	\$12,385,237	\$10,060,342	23.11%	Tishomingo	\$258,242	\$202,003	27.84%
			-2.91%	-			5.56%
Pace	\$5,457	\$5,621		Toccopola	\$8,269	\$7,833	
Pachuta	\$50,415	\$51,285	-1.70%	Tremont	\$39,607	\$28,043	41.23%
Paden	\$673	\$1,234	-45.48%	Tunica	\$415,818	\$416,753	-0.22%
Pascagoula	\$6,296,366	\$6,158,455	2.24%	Tupelo	\$24,774,333	\$23,604,023	4.96%
Pass Christian	\$1,863,505	\$1,784,647	4.42%	Tutwiler	\$74,039	\$70,138	5.56%
Paulding	\$419	\$450	-6.83%	Tylertown	\$790,522	\$683,704	15.62%
Pearl	\$14,395,832	\$12,263,017	17.39%	Union	\$312,583	\$321,289	-2.71%
Pelahatchie	\$488,338	\$475,907	2.61%	Univ. of Mississippi	\$204,974	\$600,971	-65.89%
Petal	\$3,389,886	\$3,248,884	4.34%	Utica	\$85,140	\$46,046	84.90%
Philadelphia	\$4,919,698	\$4,750,362	3.56%	Vaiden	\$106,323	\$92,996	14.33%
Picayune	\$5,904,585	\$5,523,201	6.91%	Vardaman	\$154,322	\$152,890	0.94%
Pickens	\$183,858	\$107,344	71.28%	Verona	\$271,542	\$266,495	1.89%
Pittsboro	\$25,214	\$19,152	31.65%	Vicksburg	\$8,266,685	\$8,028,245	2.97%
Plantersville	\$61,094	\$79,260	-22.92%	Walls	\$130,665	\$128,540	1.65%
Polkville	\$18,983	\$26,167	-27.46%	Walnut	\$357,258	\$308,683	15.74%
Pontotoc	\$3,675,490	\$3,483,421	5.51%	Walnut Grove	\$65,642	\$59,866	9.65%
Pope	\$64,747	\$68,085	-4.90%	Walthall	\$34,098	\$38,337	-11.06%
Poplarville	\$1,248,479	\$1,107,996	12.68%	Water Valley	\$592,994	\$543,752	9.06%
Port Gibson	\$322,583	\$338,477	-4.70%	Waveland	\$3,211,683	\$3,088,708	3.98%
Potts Camp	\$78,533	\$75,545	3.96%	Waynesboro	\$2,437,391	\$2,283,582	6.74%
Prentiss	\$399,249	\$459,321	-13.08%	Webb	\$78,395	\$82,261	-4.70%
Puckett	\$128,649	\$119,912	7.29%	Weir	\$30,038	\$30,350	-1.03%
Purvis	\$1,193,459	\$1,147,022	4.05%	Wesson	\$30,038 \$215,804	\$185,005	16.65%
				West			
Quitman	\$608,281 \$257,260	\$639,967 \$240,886	-4.95% 2.95%		\$12,688 \$2,642,461	\$9,287 \$2,605,375	36.62%
Raleigh	\$257,260	\$249,886	2.95%	West Point	\$2,642,461	\$2,605,375	1.42%
Raymond	\$257,615	\$256,241	0.54%	Wiggins	\$2,501,416	\$2,379,274	5.13%
Renova	\$72,668	\$67,246	8.06%	Winona	\$1,142,122	\$1,036,498	10.19%
Richland	\$6,924,050	\$6,798,303	1.85%	Winstonville	\$3,129	\$4,913	-36.31%
Richton	\$398,239	\$388,299	2.56%	Woodland	\$131,945	\$139,364	-5.32%
Ridgeland	\$16,774,754	\$14,668,101	14.36%	Woodville	\$341,468	\$325,058	5.05%
				Yazoo City	\$2,367,878	\$2,372,559	-0.20%
				Totals	\$537,774,353	\$497,467,581	8.10%

City Utility Tax Payments Fiscal Year 2022

City	Amount City		Amount	City	Amount	
Abbeville	\$536	Hattiesburg	\$29,647	Picayune	\$10,080	
Biloxi	\$55,543	Hollandale	\$4,159	Puckett	\$266	
Centreville	\$1,382	Lake	\$735	Richton	\$1,680	
Clinton	\$15,381	Laurel	\$17,011	Ridgeland	\$37,443	
Coffeeville	\$899	Liberty	\$1,892	Shelby	\$1,992	
Coldwater	\$1,517	McComb	\$13,106	Starkville	\$26,787	
Columbus	\$29,704	Natchez	\$21,235	Sunflower	\$546	
Ellisville	\$3,719	New Augusta	\$10	Tupelo	\$17,417	
Forest	\$7,720	Newton	\$5,254	Waynesboro	\$6,880	
Grenada	\$11,025	Oxford	\$29,273	Total Payments	\$352,839	

[&]quot;... there is hereby levied upon... all telephone or communication utilities as defined by Section 77-3-1 ... an additional tax of two per cent of the gross amount of revenue made and collected on local business from customers within the corporate limits of any municipality..." MCA § 21-33-203

Motor Vehicle Rental Tax Diversions Fiscal Year 2022

County	Amount	County	Amount	County	Amount
Adams	*	Jackson	*	Panola	*
Alcorn	*	Jones	\$168,804	Pearl River	*
Bolivar	*	Lafayette	\$187,745	Pike	*
Chickasaw	*	Lamar	*	Pontotoc	*
Coahoma	*	Lauderdale	\$318,876	Prentiss	*
Covington	*	Lee	\$455,636	Rankin	\$1,962,695
Desoto	\$657,175	Leflore	*	Sunflower	*
Forrest	\$306,872	Lincoln	*	Tate	*
George	*	Lowndes	\$262,207	Tippah	*
Grenada	\$77,946	Madison	*	Warren	*
Hancock	*	Marion	*	Washington	\$126,707
Harrison	\$1,703,497	Neshoba	*	Winston	*
Hinds	\$957,649	Oktibbeha	*		
*All Other Payme	ents			Total Payments	\$7,185,809
The amounts paid together in order	to counties where there and to protect the confidential	re three or less taxpayers a ity of each taxpayer's fina	nre grouped ncial information.	All Other Payments *	\$2,321,816
-	•	,	•	Total Payments	\$9,507,625

[&]quot;...In addition to the sales tax ... levied upon ...the business of renting motor vehicles under rental agreements with a term of not more than thirty (30) continuous days each, a tax at the rate of six percent (6%) of the gross proceeds ...derived from the rental of motor vehicles..." MCA § 27-65-231

Sales and Tax by Industry Group Fiscal Year Ending June 30, 2022

	Number of	Gross Tax	Gross Sales
Industry Type	Taxpayers	Collections	Reported
Assignations Forester, Fishing and Hunting			
Agriculture, Forestry, Fishing, and Hunting Aquaculture	11	52,614	805,099
Cattle Ranching and Farming	25	118,153	1,687,897
Fishing	9	4,121	58,873
Fruit and Tree Nut Farming	7	12,691	181,303
Greenhouse, Nursery, and Floriculture Production	, 91	569,217	8,131,677
Hunting and Trapping	11	15,917	227,388
Logging	14	38,853	555,044
Oilseed and Grain Farming	60	149,591	2,137,012
Other Animal Production	46	101,038	1,443,399
Other Crop Farming	49	116,566	1,679,756
Support Activities for Animal Production	17	254,925	3,641,790
Support Activities for Crop Production	36	856,177	17,606,957
Support Activities for Forestry	17	22,165	316,638
Timber Tract Operations	7	16,254	232,197
Vegetable and Melon Farming	16	12,527	178,957
Total Assisulture, Facastas, Fishing, and Husting	44.6	¢2.240.808	¢20 002 007
Total Agriculture, Forestry, Fishing, and Hunting	416	\$2,340,808	\$38,883,987
Mining, Quarrying, and Oil and Gas Extraction			
Metal Ore Mining	9	1,815	25,927
Nonmetallic Mineral Mining and Quarrying	163	3,408,008	63,108,886
Oil and Gas Extraction	65	1,274,724	23,893,956
Support Activities for Mining	375	7,138,766	102,248,360
Total Mining, Quarrying, and Oil and Gas Extraction	612	\$11,823,313	\$189,277,128
Utilities			
Electric Power Generation, Transmission and Distribution	133	69,794,220	997,171,947
Natural Gas Distribution	47	8,947,283	127,818,329
Water, Sewage and Other Systems	562	6,493,592	92,766,120
water, sewage and other systems	302	0,473,372	72,700,120
Total Utilities	742	\$85,235,095	\$1,217,756,396
Construction			
Building Equipment Contractors	3,441	74,085,688	1,303,108,047
Building Finishing Contractors	441	8,375,868	129,374,188
Foundation, Structure, and Building Exterior Contractors	812	14,298,173	243,979,784
Highway, Street, and Bridge Construction	173	28,450,623	791,145,360
Land Subdivision	609	596,760	10,892,329
Nonresidential Building Construction	2,144	93,087,336	2,582,958,321
Other Heavy and Civil Engineering Construction	1,293	19,960,671	489,984,067
Other Specialty Trade Contractors	1,350	23,805,519	456,763,418
Residential Building Construction	630	9,420,528	223,910,422
Utility System Construction	383	20,670,097	544,553,572
Total Construction	44.077	\$202.754.242	\$4.774.440.F04
Total Construction	11,276	\$292,751,263	\$6,776,669,506

Sales and Tax by Industry Group

Manufacturing15641,8689Aerospace Product and Parts Manufacturing15641,8689Agriculture, Construction, and Mining Machinery Manufacturing752,766,954128Animal Food Manufacturing1740,781	355,261 ,216,919 582,591 ,030,738 ,684,370 95,462 ,191,552 ,279,620
Aerospace Product and Parts Manufacturing 15 641,868 9 Agriculture, Construction, and Mining Machinery Manufacturing 75 2,766,954 128 Animal Food Manufacturing 17 40,781	216,919 582,591 ,030,738 ,684,370 95,462 ,191,552
Agriculture, Construction, and Mining Machinery Manufacturing 75 2,766,954 128 Animal Food Manufacturing 17 40,781	216,919 582,591 ,030,738 ,684,370 95,462 ,191,552
Animal Food Manufacturing 17 40,781	582,591 ,030,738 ,684,370 95,462 ,191,552
· · · · · · · · · · · · · · · · · · ·	,030,738 ,684,370 95,462 ,191,552
Animal Slaughtering and Processing 70 772.152 11	,684,370 95,462 ,191,552
	95,462 ,191,552
Apparel Accessories and Other Apparel Manufacturing 66 187,906 2	,191,552
Apparel Knitting Mills 9 6,682	
	,279,620
Audio and Video Equipment Manufacturing 25 159,573 2	
Bakeries and Tortilla Manufacturing 329 3,034,290 43	,347,002
Basic Chemical Manufacturing 37 1,253,947 17	,913,533
Beverage Manufacturing 100 750,483 10	,643,581
Boiler, Tank, and Shipping Container Manufacturing 24 23,691	338,450
Cement and Concrete Product Manufacturing 118 10,385,362 148	,362,660
Clay Product and Refractory Manufacturing 48 788,291 11	,261,302
Coating, Engraving, Heat Treating, and Allied Activities 32 13,239	300,599
Commercial and Service Industry Machinery Manufacturing 71 395,445 6	,140,654
Communications Equipment Manufacturing 41 1,486,904 21	,241,480
Computer and Peripheral Equipment Manufacturing 41 1,240,792 17	,725,599
Converted Paper Product Manufacturing 32 513,318 7	,333,117
Cut and Sew Apparel Manufacturing 188 348,822 4	,991,565
Cutlery and Handtool Manufacturing 29 74,526 1	,064,657
Dairy Product Manufacturing 61 515,647 7	366,382
Electric Lighting Equipment Manufacturing 21 98,366 1	,405,229
Electrical Equipment Manufacturing 23 435,170 17	,591,557
Engine, Turbine, and Power Transmission Equipment Manufacturing 21 294,746 5	,505,520
Fabric Mills 18 7,410	105,859
Fiber, Yarn, and Thread Mills 5 7,988	114,108
Forging and Stamping 9 21,274	303,919
Fruit and Vegetable Preserving and Specialty Food Manufacturing 26 34,430	491,863
	,089,388
Grain and Oilseed Milling 8 38,514	550,201
Hardware Manufacturing 11 22,771	325,305
	,827,401
Household Appliance Manufacturing 8 37,738	539,109
	,622,890
	,677,606
	497,682
	746,718
	,282,058
	,043,080
	,244,275
	768,816
· · · · · · · · · · · · · · · · · · ·	369,495
·	,515,306
	,981,268
	,809,613
	,910,397
	,917,654
	727,942
·	,610,619
	,026,337
· · · · · · · · · · · · · · · · · · ·	270,128
	,621,619
	,919,441
	,020,127
Other Transportation Equipment Manufacturing 17 267,191 3 Mississippi Department of Revenue Annual Report Fiscal Y	,835,399

Sales and Tax by Industry Group Fiscal Year Ending June 30, 2022

	Number of	Gross Tax	Gross Sales
Industry Type	Taxpayers	Collections	Reported
Manufacturing, continued			
Other Wood Product Manufacturing	280	2,949,362	42,987,169
Paint, Coating, and Adhesive Manufacturing	17	39,970	571,001
Pesticide, Fertilizer, and Other Agricultural Chemical Manufacturing	16	141,196	2,017,091
Petroleum and Coal Products Manufacturing	58	748,946	10,892,045
Pharmaceutical and Medicine Manufacturing	36 77	166,834	2,383,342
Plastics Product Manufacturing Printing and Related Support Activities	693	465,500 5,818,684	6,650,000 83,211,215
Pulp, Paper, and Paperboard Mills	10	436	6,228
Resin, Synthetic Rubber, and Artificial Synthetic Fibers and Filaments Manufacturing	20	68,583	983,104
Rubber Product Manufacturing	42	6,428,860	92,073,738
Sawmills and Wood Preservation	75	1,312,360	20,796,593
Seafood Product Preparation and Packaging	6	43,982	628,308
Semiconductor and Other Electronic Component Manufacturing	20	94,476	1,349,657
Ship and Boat Building	70	1,407,206	20,102,943
Soap, Cleaning Compound, and Toilet Preparation Manufacturing	77	437,860	6,255,142
Spring and Wire Product Manufacturing	13	127,766	1,831,214
Steel Product Manufacturing from Purchased Steel	13	203,687	2,909,813
Sugar and Confectionery Product Manufacturing	13	97,528	1,393,252
Textile and Fabric Finishing and Fabric Coating Mills	19	25,878	369,681
Textile Furnishings Mills	23	249,534	3,564,768
Tobacco Manufacturing	10	2,458	35,114
Veneer, Plywood, and Engineered Wood Product Manufacturing	16	75,613	1,080,789
Ventilation, Heating, Air-Conditioning, and Commercial Refrigeration Equip. Mfg.	81	1,051,846	15,264,033
Total Manufacturing	5,755	\$76,364,631	\$1,241,091,263
Retail Trade			
Automobile Dealers	2,951	253,235,426	5,077,458,334
Automotive Parts, Accessories, and Tire Stores	1,428	68,076,538	986,610,166
Beer, Wine, and Liquor Stores	901	39,383,053	562,615,043
Book Stores and News Dealers	95	530,143	7,573,471
Building Material and Supplies Dealers	1,439	244,592,020	3,501,286,962
Clothing Stores	4,129	75,456,285	1,078,311,375
Department Stores	442	434,605,226	6,208,646,091
Direct Selling Establishments	685	14,013,651	206,963,561
Electronic Shopping and Mail-Order Houses	1,060	6,052,006	86,704,670
Electronics and Appliance Stores	1,164	68,482,054	978,706,344
Florists	608	6,099,224	87,131,777
Furniture Stores	839	44,874,719	642,751,408
Gasoline Stations	2,046	104,156,774	1,488,732,181
Grocery Stores	2,266	283,220,674	4,046,201,876
Health and Personal Care Stores	1,722	50,134,377	716,205,392
Home Furnishings Stores	447	6,899,350	98,562,144
Jewelry, Luggage, and Leather Goods Stores	303	11,695,543	167,079,186
Lawn and Garden Equipment and Supplies Stores	493	22,252,965	362,878,136
Office Supplies, Stationery, and Gift Stores	1,357	21,202,863	303,024,564
Other General Merchandise Stores Other Miscellaneous Store Retailers	1,530	143,798,983	2,058,184,110
Other Miscettaneous store Retailers Other Motor Vehicle Dealers	6,476 525	146,054,363	2,223,570,342
Shoe Stores	525 235	29,359,510 12,597,964	505,452,751 179,970,914
Specialty Food Stores	769	20,893,512	298,478,749
Sporting Goods, Hobby, and Musical Instrument Stores	1,053	39,392,387	563,331,623
Used Merchandise Stores	1,074	10,428,687	149,869,580
Vending Machine Operators	278	4,620,148	60,423,340
Total Retail Trade	36,315	\$2,162,108,448	\$32,646,724,091
Mississippi Department of Revenue Annual Report Fiscal Year 2022	-,	, , , , , , , , , , , , , , , , , , , ,	27

Sales and Tax by Industry Group

Industry Type	Number of	Gross Tax	Gross Sales
Industry Type Wholesale Trade	Taxpayers	Collections	Reported
Agricultural supplies merchant wholesalers	12	110,570	1,630,383
Apparel, Piece Goods, and Notions Merchant Wholesalers	173	540,610	7,723,002
Beer, Wine, and Distilled Alcoholic Beverage Merchant Wholesalers	44	42,771,533	611,021,898
Beverage merchant wholesalers	35	37,119,022	529,906,698
Business-to-business electronic markets, and agents and brokers	16	5,282	94,897
Chemical and Allied Products Merchant Wholesalers	88	2,508,804	36,452,077
Cigarette and tobacco product merchant wholesalers	29	148,215	2,117,357
Computer and communications equipment and supplies merchant wholesalers	16	64,659	923,698
Construction, forestry, mining, and industrial machinery, equipment and supplies merchant	123	2,960,917	42,670,329
Drugs and Druggists' Sundries Merchant Wholesalers	44	1,512,699	21,609,984
Electrical, plumbing, heating and air-conditioning equipment and supplies merchant	394	17,890,420	262,822,712
Farm product merchant wholesalers	11	12,135	173,362
Farm Product Raw Material Merchant Wholesalers	20	19,196	296,828
Farm, lawn and garden machinery and equipment merchant wholesalers	168	27,994,510	554,494,389
Food merchant wholesalers	60	175,722	2,510,321
Furniture and Home Furnishing Merchant Wholesalers	110	1,147,036	16,389,413
Grocery and Related Product Merchant Wholesalers	237	8,427,167	120,393,935
Hardware, and Plumbing and Heating Equipment and Supplies Merchant Wholesalers	120	3,801,472	54,329,270
Home furnishings merchant wholesalers	53	134,147	1,916,385
Household Appliances and Electrical and Electronic Goods Merchant Wholesalers	321	11,211,008	210,060,997
Lumber and Other Construction Materials Merchant Wholesalers	146	7,727,257	110,450,853
Lumber, millwork, hardware and other building supplies merchant wholesalers	100	3,875,804	55,372,930
Machinery, Equipment, and Supplies Merchant Wholesalers	854	43,683,850	1,002,961,758
Metal and Mineral (except Petroleum) Merchant Wholesalers	31	964,417	14,117,989
Miscellaneous Durable Goods Merchant Wholesalers	587	7,053,976	102,675,470
Miscellaneous Nondurable Goods Merchant Wholesalers	429	5,878,351	90,343,767
Motor Vehicle and Motor Vehicle Parts and Supplies Merchant Wholesalers	2,285	19,754,007	557,943,977
Motor vehicle merchant wholesalers	261	4,204,707	71,525,290
New motor vehicle parts and accessories merchant wholesalers	58	437,567	6,282,339
Other machinery, equipment and supplies merchant wholesalers	128	3,199,206	49,623,542
Other miscellaneous merchant wholesalers	27	269,566	7,087,901
Paper and Paper Product Merchant Wholesalers	46	2,155,805	30,825,965
Paper, paper product and disposable plastic product merchant wholesalers	32	1,484,445	21,308,512
Personal goods merchant wholesalers	22	50,946	727,804
Petroleum and petroleum products merchant wholesalers	13	194,775	3,189,204
Petroleum and Petroleum Products Merchant Wholesalers	165	3,706,900	57,988,557
Pharmaceuticals, toiletries, cosmetics and sundries merchant wholesalers	56	226,439	3,234,850
Professional and Commercial Equipment and Supplies Merchant Wholesalers	1,147	25,441,827	364,581,070
Recyclable material merchant wholesalers	12	27,977	399,665
Textile, clothing and footwear merchant wholesalers	151	423,849	6,054,984
Used motor vehicle parts and accessories merchant wholesalers	51	516,735	7,510,825
Wholesale Electronic Markets and Agents and Brokers	123	1,426,999	24,439,847
Total Wholesale Trade	8,798	\$291,260,528	\$5,066,185,036
Real Estate and Rental and Leasing			
Activities Related to Real Estate	77	1,779,461	25,516,153
Automotive Equipment Rental and Leasing	461	14,261,804	258,063,867
Commercial and Industrial Machinery and Equipment Rental and Leasing	467	29,077,903	489,566,675
Consumer Goods Rental	693	47,583,132	683,272,875
General Rental Centers	77	1,010,515	14,439,302
Lessors of Nonfinancial Intangible Assets (except Copyrighted Works)	4	25,321	361,733
Lessors of Real Estate	427	5,524,306	78,949,633
Offices of Real Estate Agents and Brokers	32	154,492	2,207,034
Total Real Estate and Rental and Leasing	2,238	\$99,416,935	\$1,552,377,272

Sales and Tax by Industry Group Fiscal Year Ending June 30, 2022

	Number of	Gross Tax	Gross Sales
Industry Type	Taxpayers	Collections	Reported
Information			
Cable and Other Subscription Programming	31	11,787,078	168,386,828
Data Processing, Hosting, and Related Services	80	8,729,315	124,834,834
Motion Picture and Video Industries	64	3,921,227	56,017,766
Newspaper, Periodical, Book, and Directory Publishers	98	218,123	3,116,040
Other Information Services	45	12,874,938	183,927,690
Other Telecommunications	249	6,459,058	92,272,252
Radio and Television Broadcasting	5	527	7,522
Satellite Telecommunications	21	112,367	1,605,249
Software Publishers	116	2,149,788	30,711,263
Sound Recording Industries	18	17,636	251,936
Wired Telecommunications Carriers	208	99,467,380	1,421,753,782
Wireless Telecommunications Carriers (except Satellite)	179	51,919,293	741,704,184
	1,114	\$197,656,729	\$2,824,589,347
Professional, Scientific, and Technical Services			
Accounting, Tax Preparation, Bookkeeping, and Payroll Services	37	424,262	6,938,420
Advertising, Public Relations, and Related Services	131	1,259,860	18,001,513
Architectural, Engineering, and Related Services	182	996,433	14,407,761
Computer Systems Design and Related Services	546	7,096,949	102,158,329
Management, Scientific, and Technical Consulting Services	177	676,949	9,670,703
Other Professional, Scientific, and Technical Services	700	3,170,032	45,360,284
Scientific Research and Development Services	28	1,843,294	26,332,766
Specialized Design Services	471	1,756,069	25,089,631
Total Professional, Scientific, and Technical Services	2,272	\$17,223,848	\$247,959,408
Management of Companies and Enterprises			
Management of Companies and Enterprises Management of Companies and Enterprises	32	203,107	2,922,809
Total Management of Companies and Enterprises	32	\$203,107	\$2,922,809
Administrative, Support, Waste Management and Remediation Services			
Business Support Services	97	1,680,632	24,009,025
Employment Services	14	102,139	1,459,129
Facilities Support Services	44	1,300,792	18,582,740
Investigation and Security Services	325	11,213,509	160,367,415
Office Administrative Services	17	93,520	1,336,001
Other Support Services	79	681,300	14,113,998
Remediation and Other Waste Management Services	114	1,241,102	18,991,588
Services to Buildings and Dwellings	1,175	18,249,557	262,438,398
Travel Arrangement and Reservation Services	62	7,323,927	104,627,525
Waste Collection	46	502,611	7,180,892
Waste Treatment and Disposal	21	215,722	3,081,747
Total Administrative, Support, Waste Management, Remediation Services	1,994	\$42,604,811	\$616,188,457
Educational Consists			
Educational Services Business Schools and Computer and Management Training	17	0	0
	59	87	
Colleges, Universities, and Professional Schools Educational Support Services	22	0	1,246 0
Elementary and Secondary Schools	17 15	0	0
Flight Training		0	0
Junior Colleges	33	10.070	154 942
Other Schools and Instruction	114	10,979	156,842
Total Educational Services	277	\$11,066	\$158,087
Mississippi Department of Revenue Annual Report Fiscal Year 2022			29

Sales and Tax by Industry Group

	Number of	Gross Tax	Gross Sales
Industry Type	Taxpayers	Collections	Reported
Health Care and Social Assistance			
Child Day Care Services	7	0	0
Community Food and Housing, and Emergency and Other Relief Services	19	0	0
Continuing Care Retirement Communities and Assisted Living Facilities for the Elderly	9	0	0
General Medical and Surgical Hospitals	38	17,725	253,217
Home Health Care Services	28	0	0
Individual and Family Services	29	0	0
Medical and Diagnostic Laboratories	17	149,101	2,130,018
Nursing Care Facilities (Skilled Nursing Facilities)	36	0	0
Offices of Dentists	13	0	0
Offices of Other Health Practitioners	330	15,213	227,267
Offices of Physicians	115	78,656	1,123,657
Other Ambulatory Health Care Services	8	0	0
Outpatient Care Centers	10	2,794	40,226
Residential Intellectual and Developmental Disability, Mental Health, and Substance Abuse Facilites	8	4,050	57,858
Vocational Rehabilitation Services	18	0	0
Total Health Care and Social Assistance	685	\$267,540	\$3,832,243
Arts, Entertainment, and Recreation			
Amusement Parks and Arcades	106	1,527,600	21,846,801
Gambling Industries	32	952,550	13,607,863
Independent Artists, Writers, and Performers	257	340,335	4,877,083
Museums, Historical Sites, and Similar Institutions	60	157,479	2,249,705
Other Amusement and Recreation Industries	649	8,205,645	117,223,505
Performing Arts Companies	51	28,577	408,238
Promoters of Performing Arts, Sports, and Similar Events	955	765,097	11,515,894
Spectator Sports	42	187,908	2,685,842
Total Arts, Entertainment, and Recreation	2,152	\$12,165,191	\$174,414,930
Accommodation and Food Services			
Drinking Places (Alcoholic Beverages)	800	5,332,542	76,179,166
Restaurants and Other Eating Places	7,785	385,346,709	5,506,668,380
RV (Recreational Vehicle) Parks and Recreational Camps	76	1,165,450	16,649,288
Special Food Services	1,221	5,861,764	83,739,490
Traveler Accommodation	1,273	81,540,433	1,164,864,386
Total Accommodation and Food Services	11,155	\$479,246,897	\$6,848,100,710
Other Services			
Automotive Repair and Maintenance	3,517	118,120,341	1,693,804,526
Business, Professional, Labor, Political, and Similar Organizations	90	292,767	4,207,113
Civic and Social Organizations	66	0	0
Commercial and Industrial Machinery and Equipment (except Automotive and Electronic) Repair and Main	366	6,543,400	104,575,088
Death Care Services	61	191,575	2,736,789
Drycleaning and Laundry Services	302	5,443,837	77,815,999
Electronic and Precision Equipment Repair and Maintenance	291	3,153,481	45,761,533
Grantmaking and Giving Services	13	31	436
Other Personal Services	274	2,448,023	35,087,912
Personal and Household Goods Repair and Maintenance	795	7,925,724	126,015,340
Personal Care Services	705	1,126,582	16,105,562
Religious Organizations	54	0	0
Social Advocacy Organizations	21	2,328	116,965
Total Other Services (except Public Administration)	6,555	\$145,248,089	\$2,106,227,262
	•	ent of Revenue Annual Re	

30

Sales and Tax by Industry Group Fiscal Year Ending June 30, 2022

	Number of	Gross Tax	Gross Sales
Industry Type	Taxpayers	Collections	Reported
Public Administration			
Administration of Conservation Programs	31	0	0
Administration of Economic Programs	61	1,398,416	20,287,063
Executive, Legislative, and Other General Government Support	37	228,402	3,262,882
Fire Protection	34	0	0
Municipal protective services	8	444,878	6,355,398
Other local, municipal and regional public administration	60	2,503,033	36,471,663
Total Public Administration	231	\$4,574,728	\$66,377,007
Finance and Insurance			
Activities Related to Credit Intermediation	24	1,046,687	15,102,918
Agencies, Brokerages, and Other Insurance Related Activities	17	130,635	1,866,213
Depository Credit Intermediation	26	941,239	14,405,096
Insurance Carriers	12	51,140	730,576
Monetary Authorities-Central Bank	27	331,323	4,734,105
Nondepository Credit Intermediation	271	5,057,902	74,533,252
Other Financial Investment Activities	20	252,589	3,878,503
Other Investment Pools and Funds	10	1,179,667	16,881,772
Securities and Commodity Contracts Intermediation and Brokerage	5	273,802	4,043,180
Total Finance and Insurance	412	\$9,264,984	\$136,175,615
Transportation and Warehousing			
Freight Transportation Arrangement	7	5,136	73,368
General Freight Trucking	72	623,307	8,914,096
Local Messengers and Local Delivery	11	150,124	2,144,626
Nonscheduled Air Transportation	15	15,040	214,852
Other Pipeline Transportation	4	22,657	323,674
Other Support Activities for Transportation	24	474,748	11,398,293
Other Transit and Ground Passenger Transportation	7	224,114	3,310,570
Rail Transportation	9	98,828	1,418,989
Scenic and Sightseeing Transportation, Land	11	23,495	335,645
Scheduled Air Transportation	9	21,116	652,534
Specialized Freight Trucking	67	501,692	7,170,704
Support Activities for Air Transportation	50	244,824	3,497,482
Support Activities for Rail Transportation	11	42,878	1,088,871
Support Activities for Road Transportation	166	1,283,077	18,329,676
Support Activities for Water Transportation	8	294,512	4,207,317
Taxi and Limousine Service	6	3,939	56,279
Warehousing and Storage	98	1,320,475	18,912,778
Total Transportation and Warehousing	575	\$5,349,964	\$82,049,754
	Number of	Gross Tax	Gross Sales
	Taxpayers	Collections	Reported
	ianpayers	2022110113	
TOTAL	93,606	\$3,935,117,978	\$61,837,960,309
Total of industry groups having less than four taxpayers*	126	\$457,089	\$6,557,170
GRAND TOTAL	93,732	\$3,935,575,067	\$61,844,517,479

 $^{^*}$ Industry groups with less than four taxpayers are not published in order to protect confidentiality of taxpayer information.

Sales and Tax by Industry Group and City

Fiscal Year 2022		Agriculture,	Mining,							
	Total for	Forestry, Fishing,	Quarrying,	Utilities	Construction	Manufacturing	Wholesale Trade	Retail Trade	Transportation &	Information
	City	and Hunting	Oil & Gas Extraction			·	Trade		Warehousing	
Abbeville	,									
Number of Taxpayers	15							11		
Gross Tax	278,301							219,763		
Gross Sales	3,971,968							3,135,722		
Aberdeen	0,011,000							0,100,122		
Number of Taxpayers	193				15	6	8	100		
Gross Tax	4,454,140				286,472		42,613			
Gross Sales	64,609,501				4,092,461		646,591	39,694,792		
Ackerman	04,009,301				4,092,401	1,207,309	040,591	39,094,792		
Number of Taxpayers	74				4		4	36		
Gross Tax					28,061					
Gross Tax Gross Sales	1,569,037 22,822,346				400,869		8,885 126,932			
	22,022,340				400,809		120,932	14,907,307		
Alcorn State University										
Number of Taxpayers										
Gross Tax										
Gross Sales										
Algoma										
Number of Taxpayers	7									
Gross Tax	296,657									
Gross Sales	4,237,958									
Alligator										
Number of Taxpayers	4									
Gross Tax	11,982									
Gross Sales	171,175									
Amory										
Number of Taxpayers	290				16	24	18	128		
Gross Tax	13,763,180				277,465	278,493	185,509	10,166,799		
Gross Sales	203,393,367				3,963,788	4,005,409	2,858,901	151,777,724		
Anguilla										
Number of Taxpayers	14							7		
Gross Tax	118,219							68,168		
Gross Sales	1,688,845							973,834		
Arcola										
Number of Taxpayers	17						4	4		
Gross Tax	68,532						181	31,276		
Gross Sales	980,006						2,586			
Artesia	222,222						_,	,		
Number of Taxpayers	9									
Gross Tax	143,895									
Gross Sales	2,055,642									
Ashland	2,033,042									
Number of Taxpayers	34							24		
Gross Tax	792,378							670,355		
Gross Sales	11,320,290							9,576,496		
Baldwyn	!									
Number of Taxpayers	123				4			72		
Gross Tax	2,886,937				2,468			1,846,588		
Gross Sales	42,232,203				35,261	1,371,795		27,222,816		
Bassfield										
Number of Taxpayers	36				4			20		
Gross Tax	849,931				26,952			655,927		
Gross Sales	12,285,791				385,029			9,370,384		
Batesville										
Number of Taxpayers	439				29	15	29	217	5	
Gross Tax	30,840,608				357,283	302,473	3,090,487	21,052,042	44,459	805,4
Gross Sales	461,984,024				5,104,048	4,321,040	44,628,819	321,668,358	635,135	11,506,8
Bay Springs										
Day Opinigs										
Number of Taxpayers	114				8	8		54		
	114 4,738,287				8 219,037			54 3,296,163		

Sales and Tax by Industry Group and City

	Real Estate,	Professional,	_	Administrative Support,		Health Care &	Arts,				Fiscal Year 2022
Finance &	Rental &	Scientific, &	Companies &	Waste Management,	Educational	Social	Entertainment,	Accommodations	Other	Public	
nsurance	Leasing	Technical Services	Enterprises	& Remediation Services	Services	Assistance	& Recreation	& Food Services	Services	Administration	1
											Abbevi
											Number of Taxpayers
											Gross Tax
											Gross Sales
											Aberde
							4	1 34	1	4	Number of Taxpayers
							1,063	535,806	156,31	6	Gross Tax
							15,191	7,654,366	2,255,24	6	Gross Sales
											Ackerma
								10		9	Number of Taxpayers
								195,399	87,67	4	Gross Tax
								2,791,411	1,272,64	6	Gross Sales
											Alcorn State Univers
											Number of Taxpayers
											Gross Tax
											Gross Sales
											Algo
											Number of Taxpayers
											Gross Tax
											Gross Sales
											Alliga
											Number of Taxpayers
											Gross Tax
											Gross Sales
											Amo
	7			4		9			2	0	Number of Taxpayers
	72,818	4,669		11,731		(0 26,210	1,702,338	344,11	8	Gross Tax
	1,040,264	66,705		167,590		(0 374,431	24,319,115	4,918,79	0	Gross Sales
											Angui
											Number of Taxpayers
											Gross Tax
											Gross Sales
											Arco
											Number of Taxpayers
											Gross Tax
											Gross Sales
											Arte
								5			Number of Taxpayers
								846			Gross Tax
								12,086			Gross Sales
											Ashla
											Number of Taxpayers
											Gross Tax
											Gross Sales
											Baldw
								17	4	1	Number of Taxpayers
								570,677	119,68		Gross Tax
								8,152,524	1,714,30	12	Gross Sales
											Bassfi
								4			Number of Taxpayers
								73,503			Gross Tax
								1,050,042			Gross Sales
											Batesv
	7	6		8			8	3 67	3	8	Number of Taxpayers
	275,273	3 29,302		74,795			27,379	3,419,095	723,73	11	Gross Tax
	3,932,467	418,604		1,068,499			391,125	48,844,220	10,339,01	8	Gross Sales
											Bay Sprin
								16	1	3	Number of Taxpayers
								398,475	325,47	'4	Gross Tax

Sales and Tax by Industry Group and City

Fiscal Year 2022		Agriculture,	Mining,							
	Total for	Forestry, Fishing,	Quarrying,	Utilities	Construction	Manufacturing	Wholesale Trade	Retail Trade	Transportation &	Information
	City	and Hunting	Oil & Gas Extraction			· ·	Trade		Warehousing	
Bay St. Louis	,	_								
Number of Taxpayers	399				23	17	16	136		
Gross Tax	11,968,226									
					440,815		8,650	4,928,946		
Gross Sales	171,505,432				6,299,568	2,100,172	123,569	70,943,573		
Beaumont										
Number of Taxpayers	25							15		
Gross Tax	536,164							449,847		
Gross Sales	7,659,482							6,426,386		
Beauregard										
Number of Taxpayers										
Gross Tax										
Gross Sales										
Belmont										
Number of Taxpayers	77					4	8	45		
Gross Tax	2,319,153					6,353	62,468	1,525,516		
Gross Sales	33,346,657					113,351	904,991	21,973,794		
Belzoni						.,	,,,,	,, -		
Number of Taxpayers	103				6	4	6	54		
Gross Tax	2,194,711						101,643	54 1,352,217		
					69,380					
Gross Sales	34,176,568				991,149	155,748	3,611,652	19,886,235		
Benoit										
Number of Taxpayers	11							4		
Gross Tax	78,308							55,222		
Gross Sales	1,320,841							991,051		
Bentonia										
Number of Taxpayers	24					4		10		
Gross Tax	609,887					25,423		258,931		
Gross Sales	8,724,347					371,931		3,700,887		
Beulah										
Number of Taxpayers										
Gross Tax										
Gross Sales										
Big Creek										
Number of Taxpayers										
Gross Tax										
Gross Sales										
Biloxi										
Number of Taxpayers	1,390			5	85		79	577		11
Gross Tax	78,623,135			2,631,280	1,437,018	1,205,848	2,231,277	32,825,486	128,015	2,736,824
Gross Sales	1,138,946,067			37,589,720	20,528,831	17,505,030	39,115,537	475,216,944	1,832,466	39,097,479
Blue Mountain										
Number of Taxpayers	29				4			10		
Gross Tax	826,796				9,159			740,225		
Gross Sales	12,135,025				130,842			10,898,289		
Blue Springs										
Number of Taxpayers	15							8		
Gross Tax	258,285							211,408		
Gross Sales	3,680,245							3,010,570		
Bolton	2,000,240							3,0.0,010		
Number of Taxpayers	32						6	10		
Gross Tax	969,880						206,159	448,438		
Gross Sales	17,043,273						6,128,893	6,410,331		
Booneville										
Number of Taxpayers	342				17		9	189		
Gross Tax	12,714,852				343,139	117,216	14,984	9,106,936		
Gross Sales	182,904,550				4,905,967	1,684,013	237,959	130,808,119		
Boyle										
Number of Taxpayers	44				5		8	18		
Gross Tax	1,397,656				102,479		531,590	434,370		
Gross Sales	40,536,333				1,463,993		26,401,760	6,482,757		

	Real Estate,	Professional,	Management of	Administrative Support,		Health Care &	Art	ts				Fiscal Year 2022
Finance &	Rental &	Scientific, &	Companies &	Waste Management,	Educational	Social			Accommodations	Other	Public	1.000.100.2022
Insurance	Leasing	Technical Services	Enterprises	& Remediation Services		Assistance			& Food Services	Services	Administration	1
												Bay St. Lou
	22	2 11		g)		4	18	102		30	Number of Taxpayers
	105,770	98,559		286,627	7		0	44,134	4,255,123	371,5	15	Gross Tax
	1,510,995			4,094,674			0	630,487	60,785,972	5,307,3		Gross Sales
												Beaumo
									4			Number of Taxpayers
									6,962			Gross Tax
									99,458			Gross Sales
												Beaurega
												Number of Taxpayers
												Gross Tax
												Gross Sales
												Belmo
									14			Number of Taxpayers
									489,083			Gross Tax
									6,986,904			Gross Sales
												Belzo
									22			Number of Taxpayers
									284,270			Gross Tax
									4,060,995			Gross Sales
									1,000,000			Bend
												Number of Taxpayers
												Gross Tax
												Gross Sales
												Bentor
												Number of Taxpayers
												Gross Tax
												Gross Sales
												Beula
												Number of Taxpayers
												Gross Tax
												Gross Sales
												Big Cree
												Number of Taxpayers
												Gross Tax
												Gross Sales
												Bild
4	66	5 21		18	3	1	3	59	302		31	Number of Taxpayers
9,763	1,488,086			888,480				996,572	29,525,546	2,232,0		Gross Tax
139,465	21,258,373			14,647,438				236,742	421,793,169	31,886,5		Gross Sales
,				, ,			,	,-	121,700,700	,,-	•	Blue Mounta
									4			Number of Taxpayers
									5,572			Gross Tax
									79,606			Gross Sales
									,- 30			Blue Sprin
												Number of Taxpayers
												Gross Tax
												Gross Sales
												Bolt
									5			Number of Taxpayers
									38,495			Gross Tax
									549,934			Gross Sales
									J+3,3J4			Boonev
	8	3		5	5			4	57		22	Number of Taxpayers
	17,395									779,1		Gross Tax
				11,623				8,063	1,598,671			Gross Tax Gross Sales
	255,324	•		166,045	,			115,189	22,838,154	11,331,0	JU	
									ا		6	Boy Number of Taypayors
									147.756	105 -	6	Number of Taxpayers
									147,756	105,7		Gross Tax
									2,110,807	2,995,3	Ja	Gross Sales

Fiscal Year 2022		Agriculture,	Mining,				Whelest			
	Total for	Forestry, Fishing,	Quarrying,	Utilities	Construction	Manufacturing	Wholesale Trade	Retail Trade	Transportation &	Information
<u> </u>	City	and Hunting	Oil & Gas Extraction						Warehousing	
Brandon	240	_				47	0.4			
Number of Taxpayers	813	7			81		81	329		0.045.00
Gross Tax	47,135,009	133,733			2,006,703		1,573,559			2,315,63
Gross Sales	768,382,630	1,910,478			29,561,844	5,396,078	32,605,008	524,801,223		33,080,50
Braxton										
Number of Taxpayers	6									
Gross Tax	64,504									
Gross Sales	921,484									
Brookhaven	500		-				07			
Number of Taxpayers	563		5		29		27	266		
Gross Tax	37,546,627		15,813		826,865		969,166			
Gross Sales	579,710,718		225,905		11,812,351	5,514,942	22,002,571	409,018,507		
Brooksville						_				
Number of Taxpayers	34					6		17		
Gross Tax	595,946					31,710		386,027		
Gross Sales	8,604,713					453,005		5,598,093		
Bruce										
Number of Taxpayers	93					6	7			
Gross Tax	2,896,804					14,671	134,445	2,401,867		
Gross Sales	45,590,164					209,588	5,745,210	34,666,296		
Bude										
Number of Taxpayers	25							12		
Gross Tax	882,206							731,889		
Gross Sales	12,620,370							10,472,983		
Burnsville										
Number of Taxpayers	47					4	5	26		
Gross Tax	987,201					2,925	28,252	700,948		
Gross Sales	14,102,865					41,786	403,602	10,013,545		
Byhalia										
Number of Taxpayers	193				20	18	11	83	4	
Gross Tax	6,068,334				589,249	247,928	192,905	3,513,544	56,381	
Gross Sales	87,312,902				8,417,841	3,627,996	2,755,780	50,728,244	805,447	
Byram										
Number of Taxpayers	310				19	22	34	134		
Gross Tax	18,573,560				687,937		428,375			
Gross Sales	276,140,123				9,827,669		6,812,652	175,532,688		
Caledonia	-, -, -					.,,	.,. ,	.,,		
Number of Taxpayers	36							16		
Gross Tax	1,230,725							689,693		
Gross Sales	17,592,271							9,863,255		
Calhoun City	11,002,211							0,000,200		
Number of Taxpayers	71				4			46		
Gross Tax	1,555,538				6,319			1,203,622		
Gross Sales	25,025,404				90,278			19,998,039		
Canton	23,023,404				90,270	•		19,990,039		
	470					40	00	007	4	
Number of Taxpayers	473				452,000		62		20.007	
Gross Tax	21,373,242				153,009		1,458,300	14,694,913	28,867	
Gross Sales	321,909,092				2,185,842	2,123,218	31,465,239	215,862,309	422,092	
Carrollton										
Number of Taxpayers	26							14		
Gross Tax	324,874							281,015		
Gross Sales	4,642,339							4,014,506		
Carthage										
Number of Taxpayers	205				4	6	9			
Gross Tax	10,730,916				11,885	183,083	460,797	7,789,916		
Gross Sales	162,396,363				169,779	2,615,471	12,162,338	114,796,004		
Cary										
Number of Taxpayers	6									
Gross Tax	51,279									
Gross Sales	753,298									

	Real Estate,	Professional,	Management of	Administrative Support,		Health Care &	Arts,				Fiscal Year 2022
Finance &	Rental &	Scientific, &	Companies &	Waste Management,	Educational	Social	Entertainment	, Accommodations	Other	Public	
Insurance	Leasing	Technical Services	Enterprises	& Remediation Services	Services	Assistance	& Recreation	& Food Services	Services	Administration	n
											Brando
	11			32			8 1		66		Number of Taxpayers
	11,694			256,261			0 425,51		3,229,346		Gross Tax
	167,059	2,260,338		3,660,871		'	0 6,078,72	1 73,917,023	46,138,611	I	Gross Sales
											Braxto
											Number of Taxpayers
											Gross Tax
											Gross Sales
	12	! 14		7	. 6		4 1	1 84	53	.	Brookhave Number of Taxpayers
	259,854			143,469			0 33,32		2,438,933		Gross Tax
	3,712,202			2,049,706			0 477,58		35,056,189		Gross Sales
	0,1 12,202	. 100,010		2,010,100	70,012			20,002,000	00,000,100		Brooksvi
								5			Number of Taxpayers
								103,598			Gross Tax
								1,479,967			Gross Sales
											Brue
								11	6	3	Number of Taxpayers
								165,129	20,339		Gross Tax
								2,358,982	319,326		Gross Sales
								7			Bud
								4			Number of Taxpayers
								43,024			Gross Tax
								614,630			Gross Sales
											Burnsvi
								5			Number of Taxpayers
								97,422			Gross Tax
								1,391,741			Gross Sales
											Byha
								34	15	5	Number of Taxpayers
								469,698	570,422	2	Gross Tax
								6,709,972	8,148,889)	Gross Sales
											Byra
	6	5						4 49	30)	Number of Taxpayers
	95,164						16,32	3 3,301,282	890,463	3	Gross Tax
	1,532,183	•					233,18	4 47,161,170	12,723,350)	Gross Sales
											Caledor
								5	4		Number of Taxpayers
								151,112	17,156		Gross Tax
								2,158,742	245,090)	Gross Sales
											Calhoun C
								11	Ę		Number of Taxpayers
								143,818	15,865		Gross Tax
								2,054,546	226,647	<i>(</i>	Gross Sales
				_			_	_			Canto
	9			6				5 68	200.044		Number of Taxpayers
	54,775			21,648			0 18,75		388,940		Gross Tax Gross Sales
	782,503	963,527		309,253	1	'	0 267,89	9 40,219,002	5,556,288	3	
											Carrollto
											Number of Taxpayers
											Gross Tax
											Gross Sales
								40		,	Cartha
		4 576						1 430 047	260 616		Number of Taxpayers
		4,576						1,430,047	260,616		Gross Tax
		65,373						20,429,238	3,729,637	,	Gross Sales
											Ca Number of Taxpayers
											Gross Tax
											Gross Tax Gross Sales
				iscal Year 2022		1					37

Fiscal Year 2022	Total fa	Agriculture,	Mining,	Henri	Constant	Manufert	Wholesale	Detail To 1	Transcriter	Info
	Total for City	Forestry, Fishing, and Hunting	Quarrying, Oil & Gas Extraction	Utilities	Construction	Manufacturing	Trade	Retail Trade	Transportation &	Information
Centreville	Спу	and Hunting	Oil & Gas Extraction						Warehousing	
Number of Taxpayers	35							19	1	
Gross Tax	1,098,347							887,929		
Gross Sales										
	16,282,637							12,929,861		
Charleston	400						•			
Number of Taxpayers	100				4		8	46		
Gross Tax	1,863,984				7,395		182,117	1,216,090		
Gross Sales	27,164,810				105,645	335,030	2,961,410	17,535,386	i	
Chunky										
Number of Taxpayers	9									
Gross Tax	34,979									
Gross Sales	499,698									
Clarksdale										
Number of Taxpayers	488				8	3 23	29	228	4	(
Gross Tax	15,859,650				22,086	259,773	1,158,854	9,434,220	162,797	888,38
Gross Sales	262,224,734				315,520	10,447,540	36,915,363	143,278,869	2,325,666	12,691,24
Cleveland										
Number of Taxpayers	507				23	3 27	38	245	i	
Gross Tax	24,797,062				862,317		444,679	15,859,418		
Gross Sales	385,154,647				12,318,810		18,255,915	243,861,273		
Clinton	230, 104,041				.2,310,010	.0,000,010	.5,250,010	0,501,270		
Number of Taxpayers	596				44	31	68	247		,
										4 004 404
Gross Tax	29,220,597				523,059		558,372	18,237,951		1,684,136
Gross Sales	417,779,703				7,476,556	5,474,994	7,979,009	260,859,621		24,059,092
Coahoma										
Number of Taxpayers	8							4		
Gross Tax	23,516							9,969)	
Gross Sales	345,313							151,788	3	
Coahoma Community College										
Number of Taxpayers										
Gross Tax										
Gross Sales										
Coffeeville										
Number of Taxpayers	35							24		
Gross Tax	568,889							459,562	2	
Gross Sales	8,126,985							6,565,173		
Coldwater	2,2,.22							-,,,,,,,		
Number of Taxpayers	101				6	5 9	4	37		
Gross Tax	1,999,282				16,394		47,698	1,094,779		
Gross Sales	30,711,154				234,203	3 2,978,689	1,217,540	17,248,090	1	
Collins										
Number of Taxpayers	179				4		9	100		
Gross Tax	10,233,193				46,399		255,495			
Gross Sales	165,393,132				662,847	1,273,830	6,231,080	121,157,166	i	
Columbia										
Number of Taxpayers	368		6		18	3 24	27	162		
Gross Tax	20,269,112		116,370		385,985	785,241	1,731,328	12,624,899)	
Gross Sales	302,614,285		1,662,434		5,523,856	13,365,235	34,637,939	181,291,477		
Columbus										
Number of Taxpayers	1,084				59	9 46	69	519	9	
Gross Tax	61,063,188				1,133,827		3,263,273	40,291,451		2,004,40
Gross Sales	923,751,455				16,199,462		61,397,287	610,914,934		28,634,33
Como	,. 5 ., .50				, , , , , , , ,	2, .3., .00	,,	2.2,3.1,004	200,.00	
Number of Taxpayers	74				5	5 4	6	30	1	
Gross Tax	1,529,817				33,360		516,260			
Gross Sales	31,911,912				476,576	182,866	17,368,273	6,026,490	1	
Corinth										
Number of Taxpayers	650				33		46			
Gross Tax	41,222,004				505,033		1,984,906			
Gross Sales	616,545,284				7,340,438	6,999,709	37,815,003	438,661,189	<u> </u>	

	Real Estate,	Professional,	Management of	Administrative Support,		Health Care &	Arts,				Fiscal Year 2022
Finance &	Rental &	Scientific, &	Companies &	-	Educational	Social		Accommodations	Other	Public	
nsurance	Leasing	Technical Services	Enterprises	& Remediation Services	Services	Assistance	& Recreation	& Food Services	Services	Administration	
								4			Centrev Number of Taxpayers
								9,271			Gross Tax
								132,449			Gross Sales
							_				Charlest
							5		1.		Number of Taxpayers
							2,392		64,19		Gross Tax
							34,170	2,466,106	917,069	9	Gross Sales
											Chur
											Number of Taxpayers
											Gross Tax
											Gross Sales
											Clarksd
	10	11		7			12	99	45	5	Number of Taxpayers
	221,333	13,979		177,818	}		23,062	2,347,180	597,26	5	Gross Tax
	3,161,950	199,693		2,540,262			329,461	33,531,138	8,589,496	6	Gross Sales
											Clevela
	7	7		5	i	7	19	84	3.	1	Number of Taxpayers
	227,804	46,324		189,921		7,658		3,816,027	652,734	4	Gross Tax
	3,255,529			2,713,151		109,395		54,514,669	9,451,290		Gross Sales
				, .,			- ,		,		Clin
	9	29		15	i 6	5	8	90	32	>	Number of Taxpayers
	255,602			240,872		20,343		5,407,697	1,028,662		Gross Tax
	3,651,456			3,441,033		290,620		77,252,815	14,695,176		Gross Sales
	3,031,430	1,307,032		3,441,033	0	230,020	040,123	11,232,013	14,033,170	,	
											Coaho
											Number of Taxpayers
											Gross Tax
											Gross Sales Coahoma Commur
											Colle
											Number of Taxpayers
											Gross Tax
											Gross Sales
											Coffee
											Number of Taxpayers
											Gross Tax
											Gross Sales
											Coldwa
								10	24	1	Number of Taxpayers
								80,790	197,144	4	Gross Tax
								1,154,139	2,821,070)	Gross Sales
											Col
							5	32	9	9	Number of Taxpayers
							143,442		658,49		Gross Tax
							2,049,176	16,392,104	9,452,890		Gross Sales
							2,040,170	10,032,104	0,702,030	-	Colum
	_						_			_	
4	110 791			74.240			84 967		35		Number of Taxpayers
1	110,781			74,210			84,867	2,255,065	844,59		Gross Tax
20	1,590,648			1,060,222			1,212,389	32,215,219	12,115,224	+	Gross Sales
											Colum
	19			14		13			87		Number of Taxpayers
	660,834			314,876		0			2,639,240		Gross Tax
	9,501,863	2,349,224		4,498,224		0	1,081,494	125,326,015	37,715,51	5	Gross Sales
											Co
				7				18			Number of Taxpayers
				10,110				383,344			Gross Tax
				144,429)			5,476,337			Gross Sales
				,.							
6	13	7			i	5	14	102	54	5	Cori
6 4,698	13 297,224			8 140,200		5		102 5,316,055	58 988,26		Cori Number of Taxpayers Gross Tax

Fiscal Year 2022		Agriculture,	Mining,							
	Total for	Forestry, Fishing,	Quarrying,	Utilities	Construction	Manufacturing	Wholesale Trade	Retail Trade	Transportation &	Information
	City	and Hunting	Oil & Gas Extraction			· ·	Trade		Warehousing	
Courtland	,	unumung	On a dua Extraction						- Transmousing	
Number of Taxpayers										
Gross Tax										
Gross Sales										
Crawford										
Number of Taxpayers	11							4		
Gross Tax	77,396							47,545		
Gross Sales	1,105,660							679,211		
Crenshaw										
Number of Taxpayers	24							14		
Gross Tax	293,272							207,182		
Gross Sales	4,359,948							3,130,094		
Crosby										
Number of Taxpayers	6							4		
Gross Tax	46,448							12,220		
Gross Sales	663,548							174,575		
Crowder	000,040							174,070		
								_		
Number of Taxpayers	10							5		
Gross Tax	164,855							86,882		
Gross Sales	2,360,427							1,246,530		
Cruger										
Number of Taxpayers										
Gross Tax										
Gross Sales										
Crystal Springs										
Number of Taxpayers	149				8	7	9	66		
Gross Tax	4,975,911				138,302	16,537	269,356	3,305,615		
Gross Sales	74,500,317				1,975,747	286,892	4,064,400	50,371,845		
Decatur										
Number of Taxpayers	55							32		
Gross Tax	1,132,336							842,795		
Gross Sales	16,812,575							12,669,898		
	10,012,575							12,009,090		
DeKalb	50						_			
Number of Taxpayers	52					8	5	28		
Gross Tax	1,142,541					11,147	72,099	856,845		
Gross Sales	19,313,180					159,236	3,239,340	12,922,382		
Derma										
Number of Taxpayers	16							8		
Gross Tax	587,995							535,116		
Gross Sales	8,757,285							7,644,510		
Diamondhead										
Number of Taxpayers	154				16	9	7	51		
Gross Tax	5,189,840				121,431	53,420	2,154	2,460,226		
Gross Sales	74,140,567				1,734,733		30,764	35,146,089		
D'Iberville										
Number of Taxpayers	502				29	22	20	221		
Gross Tax	60,094,392				251,770		544,170	43,883,816		1,572,91
Gross Sales							7,998,568			
	921,558,464				3,596,709	12,149,540	7,998,088	689,754,089		22,470,27
D'Lo	_							l .		
Number of Taxpayers	9							4		
Gross Tax	53,198							19,758		
Gross Sales	759,978							282,263		
Doddsville										
Number of Taxpayers	6									
Gross Tax	35,214									
Gross Sales	503,569									
Drew										
Number of Taxpayers	27							13		
Gross Tax	384,238							188,448		
Gross Sales	5,606,325							2,809,321		
GIUSS SAIRS	5,000,325						artment of D			

	Real Estate,	Professional,		Administrative Support,		Health Care &	Arts,				Fiscal Year 2022
Finance &	Rental &	Scientific, &	Companies &	Waste Management,	Educational	Social	Entertainment	Accommodations	Other	Public	
Insurance	Leasing	Technical Services	Enterprises	& Remediation Services	Services	Assistance	& Recreation	& Food Services	Services	Administration	
											Courtlar
											Number of Taxpayers
											Gross Tax
											Gross Sales
											Crawfo
											Number of Taxpayers
											Gross Tax
											Gross Sales
											Crensha
								4			Number of Taxpayers
								24,574			Gross Tax
								351,060			Gross Sales
											Cros
											Number of Taxpayers
											Gross Tax
											Gross Sales
											Crowd
											Number of Taxpayers
											Gross Tax
											Gross Sales
											Crug
											Number of Taxpayers
											Gross Tax
											Gross Sales
											Crystal Sprin
				4		4	1	23	•	11	Number of Taxpayers
				2,539		()	639,029	92,64	18	Gross Tax
				36,275		()	9,128,981	1,323,54	15	Gross Sales
											Decat
								10		4	Number of Taxpayers
								151,653	6,09	99	Gross Tax
								2,166,466	87,12	27	Gross Sales
											DeKa
								6			Number of Taxpayers
								54,206			Gross Tax
								774,373			Gross Sales
								77.1,070			Derr
											Number of Taxpayers
											Gross Tax
											Gross Sales
		-		=		_	,			7	Diamondhe
		5 4		6		7				7	Number of Taxpayers
	3,81			61,161		(142,39		Gross Tax
	54,42	2 37,141		873,722		(885,11	7 18,414,806	2,034,25	59	Gross Sales
											D'Iberv
		5 8	:	4			14	111		50	Number of Taxpayers
	113,01	6 24,967		113,886			335,60	9,077,221	2,564,6	10	Gross Tax
	1,614,51	8 356,670		1,626,941			4,794,400	129,674,584	36,637,29	92	Gross Sales
											D,
											Number of Taxpayers
											Gross Tax
											Gross Sales
											Doddsvi
											Number of Taxpayers
											Gross Tax
											Gross Sales
											Dr
								4			Number of Taxpayers
								4,005			Gross Tax
								57,216			Gross Sales

Fiscal Year 2022		Agriculture,	Mining,							
1 100000 10000 10000	Total for	Forestry, Fishing,	Quarrying,	Utilities	Construction	Manufacturing	Wholesale	Retail Trade	Transportation &	Information
	City	and Hunting	Oil & Gas Extraction	Otinico	Gonsti dettori	munuluotumig	Trade	Retail Trade	Warehousing	mormation
Duck Hill	Oity	and Hunting	Oli & Gas Extraction						valenousing	
Number of Taxpayers	14							8		
Gross Tax	202,802							146,136		
Gross Sales	2,904,517							2,095,003		
Dumas	2,304,317							2,033,003		
Number of Taxpayers	6									
·										
Gross Tax	182,593									
Gross Sales	2,748,752									
Duncan								_		
Number of Taxpayers	12							7		
Gross Tax	42,119							14,709		
Gross Sales	601,706							210,135		
Durant										
Number of Taxpayers	57					5	6	32		
Gross Tax	2,250,034					116,883	59,079	1,313,359		
Gross Sales	33,653,046					1,669,756	849,590	19,574,339		
East Mississippi CC										
Number of Taxpayers										
Gross Tax										
Gross Sales										
Ecru										
Number of Taxpayers	68					4		38		
Gross Tax	1,312,760					70,104		869,742		
Gross Sales	18,876,845					1,017,195		12,532,304		
Eden										
Number of Taxpayers										
Gross Tax										
Gross Sales										
Edwards										
Number of Taxpayers	29							9		
Gross Tax	369,743							277,235		
Gross Sales	5,282,043							3,960,495		
Ellisville	3,202,043							3,900,493		
Number of Taxpayers	154		4		6	6	7	70		
Gross Tax	6,738,186		163,154		9,374	116,986	35,941	4,371,582		
Gross Sales	100,013,350		2,330,773		133,908	1,671,235	889,987	65,763,769		
Enterprise								_		
Number of Taxpayers	20							8		
Gross Tax	368,548							221,736		
Gross Sales	5,264,974							3,167,656		
Ethel										
Number of Taxpayers	9							5		
Gross Tax	154,576							130,923		
Gross Sales	2,208,232							1,870,322		
Eupora										
Number of Taxpayers	96					5	6			
Gross Tax	2,912,293					113,931	27,739	1,822,135		
Gross Sales	42,121,030					1,627,592	406,214	26,421,541		
Falcon										
Number of Taxpayers										
Gross Tax										
Gross Sales										
Falkner										
Number of Taxpayers	18							6		
Gross Tax	386,836							320,533		
Gross Sales	5,818,846							4,775,257		
Farmington	,							,		
Number of Taxpayers	22							8		
Gross Tax	359,839							194,244		
Gross Sales	5,186,014							2,819,106		
	5,.50,014	<u> </u>						2,515,100		

	Real Estate,	Professional,	Management of	Administrative Support,		Health Care &	Arts,				Fiscal Year 2022
Finance &	Rental &	Scientific, &	Companies &	Waste Management,	Educational	Social	Entertainment,	Accommodations	Other	Public	
Insurance	Leasing	Technical Services	Enterprises	& Remediation Services	Services	Assistance	& Recreation	& Food Services	Services	Administration	1
											Duck I
											Number of Taxpayers
											Gross Tax
											Gross Sales
											Dum
											Number of Taxpayers
											Gross Tax
											Gross Sales
											Dunc
											Number of Taxpayers
											Gross Tax
											Gross Sales
										-	Dura
								6		5	Number of Taxpayers
								30,268	582,48		Gross Tax
								432,400	8,321,25	0	Gross Sales
											East Mississippi
											Number of Taxpayers
											Gross Tax
											Gross Sales
											Ed
								12		5	Number of Taxpayers
								178,718	9,21	2	Gross Tax
								2,553,119	131,59	4	Gross Sales
											Ed
											Number of Taxpayers
											Gross Tax
											Gross Sales
											Edwar
								7		-	
								7		5	Number of Taxpayers
								9,183	16,16		Gross Tax
								131,179	230,98	8	Gross Sales
											Ellisv
					4			31	14	4	Number of Taxpayers
					0			1,168,677	401,57	3	Gross Tax
					0			16,695,380	5,801,17	3	Gross Sales
											Enterpri
											Number of Taxpayers
											Gross Tax
											Gross Sales
											Et
											Number of Taxpayers
											Gross Tax
											Gross Sales
											Eupo
								17	,	8	Number of Taxpayers
								462,344			Gross Tax
									25,07		
								6,604,921	474,10	U	Gross Sales
											Falo
											Number of Taxpayers
											Gross Tax
											Gross Sales
											Falk
		4									Number of Taxpayers
	4,63										Gross Tax
	66,14										Gross Sales
	00,14	•									
											Farmingt
											Number of Taxpayers
											Gross Tax
											Gross Sales

Fiscal Year 2022		Agriculture,	Mining,							
	Total for	Forestry, Fishing,	Quarrying,	Utilities	Construction	Manufacturing	Wholesale Trade	Retail Trade	Transportation &	Information
	City	and Hunting	Oil & Gas Extraction						Warehousing	
Fayette	00					4		40		
Number of Taxpayers	60					4		40		
Gross Tax	858,435					3,647		638,182		
Gross Sales	12,566,851					52,093		9,420,374		
Flora										
Number of Taxpayers	103				8			43		
Gross Tax	2,542,864				75,105	55,573		1,614,361		
Gross Sales	36,660,166				1,072,929	793,907		23,383,598		
Florence										
Number of Taxpayers	170				12	7	15	72		
Gross Tax	5,369,060				102,850	216,495	110,395	2,475,453		
Gross Sales	79,078,578				1,469,293	3,092,790	1,577,075	37,734,243		
Flowood										
Number of Taxpayers	929				72	47	79	360	10	1
Gross Tax	78,612,703				1,138,646	1,582,120	4,506,931	49,723,367	185,783	1,977,26
Gross Sales	1,168,508,190				16,277,909	22,647,411	78,603,652	740,851,744	2,654,037	28,246,70
Forest										
Number of Taxpayers	271				11	7	14	147	4	
Gross Tax	14,042,200				156,793		397,957	10,106,055		
Gross Sales	213,744,564				2,240,406		8,659,601	154,465,477		
French Camp	210,711,001				2,210,100	2, 110,000	0,000,001	101,100,111	210,110	
Number of Taxpayers	8							4		
Gross Tax	246,447							212,965		
Gross Sales	3,520,667							3,042,363		
Friars Point										
Number of Taxpayers	13							9		
Gross Tax	135,040							32,294		
Gross Sales	1,929,136							461,346		
Fulton										
Number of Taxpayers	225				9	20	14	103		
Gross Tax	10,411,950				165,352	32,646	360,593	7,413,311		
Gross Sales	154,851,816				2,368,523	581,176	5,811,330	110,881,588		
Gattman										
Number of Taxpayers										
Gross Tax										
Gross Sales										
Gautier										
Number of Taxpayers	311				21	20	15	154		
Gross Tax	15,326,699				651,372		250,411	10,645,227		
Gross Sales	225,575,487				9,305,309		3,577,303	158,697,303		
Georgetown					1,000,000	1,2.2,22	2,211,222	,,		
Number of Taxpayers	10							6		
Gross Tax	214,743							191,821		
Gross Sales	3,067,754							2,740,302		
	3,001,134							2,140,302		
Glen								_		
Number of Taxpayers	11							7		
Gross Tax	394,971							255,115		
Gross Sales	5,646,297							3,648,357		
Glendora										
Number of Taxpayers	4									
Gross Tax	19,331									
Gross Sales	276,154									
Gloster										
Number of Taxpayers	40							21		
Gross Tax	1,013,982							892,531		
Gross Sales	14,573,377							12,838,364		
Gluckstadt	,,							,,		
Number of Taxpayers	229				26	16	20	84		
Gross Tax	15,903,796				728,084		1,146,490	7,914,148		
Gross Sales	241,090,992				10,401,199		16,378,433	125,833,539		
GIUSS SAIRS	241,090,992				10,401,199				Papart Fiscal Va	

	Real Estate,	Professional,	Management of	Administrative Support,		Health Care &	Arts,				Fiscal Year 2022
Finance &	Rental &	Scientific, &	Companies &	Waste Management,	Educational	Social	Entertainment,	Accommodations	Other	Public	
Insurance	Leasing	Technical Services	Enterprises	& Remediation Services	Services	Assistance	& Recreation	& Food Services	Services	Administration	1
											Faye
								11			Number of Taxpayers
								52,786			Gross Tax
								754,090			Gross Sales
											Flo
	5							20	,	7	Number of Taxpayers
	12,578							481,593	78,60	1	Gross Tax
	191,945							6,879,907	1,122,91)	Gross Sales
											Florer
	5							22	2	3	Number of Taxpayers
	1,535							1,259,523	388,90		Gross Tax
	26,689							17,993,184	5,558,11		Gross Sales
	20,009							17,993,104	3,330,11	J	
	0.4	00						457			Flower
4	24			28		20			6		Number of Taxpayers
3,157	950,850			881,469		83,771			1,854,72		Gross Tax
45,101	14,229,830	6,221,048		12,621,642		1,196,731	1,040,489	197,710,628	26,496,00	5	Gross Sales
											Fo
								48	2	5	Number of Taxpayers
								1,882,963	560,25	3	Gross Tax
								26,899,470	8,003,61	3	Gross Sales
											French Ca
											Number of Taxpayers
											Gross Tax
											Gross Sales
											Friars P
											Number of Taxpayers
											Gross Tax
											Gross Sales
											Ful
							4	44	2		Number of Taxpayers
							60,051		277,15		Gross Tax
							857,868	22,157,991	3,959,78	9	Gross Sales
											Gattr
											Number of Taxpayers
											Gross Tax
											Gross Sales
											Gau
	12	9		4			7	49	1:	5	Number of Taxpayers
	25,228	11,303		157,724			84,507	1,800,909	249,73	3	Gross Tax
	360,400	161,471		2,253,196			1,207,248	25,727,265	3,567,61	9	Gross Sales
											Georget
											Number of Taxpayers
											Gross Tax
											Gross Sales
											G
											Number of Taxpayers
											Gross Tax
											Gross Sales
											Glend
											Number of Taxpayers
											Gross Tax
											Gross Sales
											Glo
								9		4	Number of Taxpayers
								4,688)	Gross Tax
								66,973)	Gross Sales
								00,973	· '	•	Glucks
	•	_		•				22	_		
	9			9				20	2		Number of Taxpayers
	186,976			222,718				1,092,094	2,607,83		Gross Tax
	2,756,445	1,697,492	I	3,181,690				15,601,341	37,254,73	1	Gross Sales

Fiscal Year 2022		Agriculture,	Mining,				Wholesale		_	
	Total for	Forestry, Fishing,	Quarrying,	Utilities	Construction	Manufacturing	Trade	Retail Trade	Transportation &	Information
	City	and Hunting	Oil & Gas Extraction						Warehousing	
Golden										
Number of Taxpayers	22					4		10		
Gross Tax	313,228					1,480		217,247	•	
Gross Sales	4,592,274					21,145		3,221,122		
Goodman										
Number of Taxpayers	23							17		
Gross Tax	201,889							146,758	i	
Gross Sales	2,884,154							2,096,571		
Greenville										
Number of Taxpayers	925	5			38	47	83	434	9	
Gross Tax	35,887,866	60,525			798,045		861,192	24,276,808		1,362,85
Gross Sales	528,507,393	865,018			11,400,640		13,496,693	359,535,142		19,469,34
Greenwood	020,007,000	000,010			11,400,040	0,000,200	10,400,000	000,000,142	2,217,000	10,400,0
	615				26	31	43	306	4	
Number of Taxpayers										
Gross Tax	30,688,059				346,716		2,784,455	18,914,967		
Gross Sales	510,631,574				5,125,062	9,122,395	75,432,635	303,484,586	1,604,375	
Grenada										
Number of Taxpayers	536				25		38	250		
Gross Tax	30,143,797				387,484	259,792	1,059,870	20,702,470		797,27
Gross Sales	471,764,409				5,535,489	4,064,483	29,033,873	322,593,684		11,389,66
Gulfport										
Number of Taxpayers	2,430		4	4	199	130	161	1,038	24	1
Gross Tax	168,733,657		18,657	4,275,403	4,011,307	3,458,589	14,907,034	99,923,687	542,572	4,892,67
Gross Sales	2,498,761,564		266,525	61,077,192	57,306,576	49,633,960	219,021,133	1,506,265,703	7,858,254	69,895,36
Gunnison										
Number of Taxpayers	13							5	i	
Gross Tax	47,882							22,313	i	
Gross Sales	684,027							318,757		
Guntown	001,021							0.0,707		
Number of Taxpayers	40					5		20		
Gross Tax	1,207,003					1,280		895,438		
Gross Sales	17,354,182					18,281		12,903,262		
Hatley										
Number of Taxpayers	6							4		
Gross Tax	219,765							197,608		
Gross Sales	3,139,498							2,822,978		
Hattiesburg										
Number of Taxpayers	2,011	6	4		75	94	116	963	13	1
Gross Tax	152,574,473	12,650	46,092		1,239,649	2,515,117	8,670,711	98,045,435	42,409	5,025,38
Gross Sales	2,307,176,161	180,715	658,456		17,734,512	35,930,237	153,927,054	1,488,693,147	605,850	71,791,23
Hazlehurst										
Number of Taxpayers	182				5	5	9	88	ı	
Gross Tax	8,585,060				249,983		328,919			270,93
Gross Sales	123,602,601				3,571,183		4,702,511	88,366,548		3,870,49
Heidelberg	0,002,001				0,071,100	000,010	7,102,011	55,500,540		0,070,48
	24						۔			
Number of Taxpayers	31						474.000	16		
Gross Tax	937,713						174,080	503,719		
Gross Sales	13,397,930						2,486,860	7,198,013	i	
Hernando										
Number of Taxpayers	520			4	55	36	44	228		
Gross Tax	29,221,900			531,017	1,937,343	518,223	1,028,182	18,870,483	i	
Gross Sales	438,453,948			7,585,963	27,676,335	7,403,188	23,849,738	281,415,133	i	
Hickory										
Number of Taxpayers	20							11		
	948,913							458,205	i	
Gross Tax								17,317,646		
	24.328.269							17.017.040		
Gross Sales	24,328,269							17,317,040	'	
Gross Sales Hickory Flat										
Gross Sales	24,328,269 17 423,934							8 286,920	ı	

	Real Estate,	Professional,	1	Administrative Support,		Health Care &	Arts,				Fiscal Year 2022
Finance &	Rental &	Scientific, &	Companies &	- ·	Educational	Social	Entertainment,	Accommodations	Other	Public	
Insurance	Leasing	Technical Services	Enterprises	& Remediation Services	Services	Assistance	& Recreation	& Food Services	Services	Administration	
											Gold
											Number of Taxpayers
											Gross Tax
											Gross Sales
											Goodm
											Number of Taxpayers
											Gross Tax
											Gross Sales
											Greenv
	7	12		12		11	19	152	88	3	Number of Taxpayers
	177,024			291,910		32			1,394,832		Gross Tax
	2,528,909			4,172,738		462			20,863,060		Gross Sales
	2,020,000	000,100		1,112,100		.02	702,002	00,707,022	20,000,000	•	Greenwe
	7	. 8		9		4	. 22	101	41	ı	Number of Taxpayers
	606,857			46,804		922			1,442,125		Gross Tax
	10,033,918	723,956		668,624		13,175	70,386	50,182,354	20,601,779	,	Gross Sales
											Grena
	6			7		4			56		Number of Taxpayers
	816,496	2,932		219,221		0	43,623	3,805,880	1,378,667	,	Gross Tax
	11,664,229	41,884		3,131,725		0	623,181	54,369,717	19,743,834	<u> </u>	Gross Sales
											Gulfp
7	76	43		42	4	27	57	385	208	3 4	Number of Taxpayers
13,816	3,359,541	319,439		1,893,475	0	19,449	638,307	23,543,086	6,916,608	3 0	Gross Tax
197,366	50,980,257	4,563,416		27,058,376	0	277,839	9,118,673	336,329,804	98,910,991	0	Gross Sales
											Gunni
								6			Number of Taxpayers
								1,466			Gross Tax
								20,941			Gross Sales
								-,-			Gunto
								6			Number of Taxpayers
											Gross Tax
								134,425			
								1,920,360			Gross Sales
											Ha
											Number of Taxpayers
											Gross Tax
											Gross Sales
											Hattiesb
14	41	36		39	18	26	51	376	117	4	Number of Taxpayers
41,356	2,363,945	507,269		1,114,872	0	10,049	369,375	23,892,289	5,369,814	318,203	Gross Tax
590,801	43,163,456	7,246,698		15,927,472	0	143,557	5,276,784	341,318,414	76,729,840	4,545,760	Gross Sales
											Hazleh
								42	20)	Number of Taxpayers
								1,117,324	205,940)	Gross Tax
								15,961,770	2,941,995	5	Gross Sales
											Heidelb
								4			Number of Taxpayers
								72,217			Gross Tax
								1,031,667			Gross Sales
								1,051,007			
										ı	Herna
	8			6		4	. 13		41		Number of Taxpayers
	17,938			66,835		0			1,097,230		Gross Tax
	256,254	429,013		954,783		0	225,947	57,852,189	15,674,717	,	Gross Sales
											Hic
											Number of Taxpayers
											Gross Tax
											Gross Sales
											Hickory
											Number of Taxpayers
											Gross Tax
											Gross Sales

Fiscal Year 2022		Agriculture,	Mining,							
	Total for	Forestry, Fishing,	Quarrying,	Utilities	Construction	Manufacturing	Wholesale Trade	Retail Trade	Transportation &	Information
	City	and Hunting	Oil & Gas Extraction				Tiuuc		Warehousing	
Hinds Community College										
Number of Taxpayers	5									
Gross Tax	40,759									
Gross Sales	582,268									
Hollandale										
Number of Taxpayers	60						4	20	1	
Gross Tax	1,172,535						947	640,336	i	
Gross Sales	18,113,237						21,846	9,415,395	i	
Holly Springs										
Number of Taxpayers	256				14	18	9	138	1	
Gross Tax	8,664,569				50,186	90,490	8,388	6,691,070	1	
Gross Sales	124,950,019				716,946	1,321,434	119,830	96,728,453	i	
Horn Lake										
Number of Taxpayers	514				31	34	51	215	4	(
Gross Tax	39,767,338				1,215,802	910,323	2,064,642	25,550,445	3,456	1,072,10
Gross Sales	569,696,002				17,374,937	13,004,610	30,179,914	365,761,498	51,082	15,315,72
Houlka										
Number of Taxpayers	26							14		
Gross Tax	583,628							492,202		
Gross Sales	8,898,536							7,592,453		
Houston	.,,							,,,,,,		
Number of Taxpayers	199				8	8	14	104		
Gross Tax	7,013,772				52,252		125,158	5,176,970		278,079
Gross Sales	109,754,456				746,462		2,360,786	78,846,450		3,972,55
Indianola	100,704,400				740,402	017,010	2,000,700	70,040,400		0,072,00
Number of Taxpayers	265				10	6	24	129	ı	
Gross Tax	10,789,620				119,779		717,258	7,250,903		
Gross Sales										
Inverness	176,452,235				1,711,125	2,798,045	25,515,783	109,421,510	'	
	24							1.1		
Number of Taxpayers	24							11		
Gross Tax	343,494							150,392		
Gross Sales	5,329,985							2,257,673	i	
Isola								_		
Number of Taxpayers	11							5		
Gross Tax	109,857							53,480		
Gross Sales	1,594,931							789,547	'	
Itta Bena										
Number of Taxpayers	46							21		
Gross Tax	743,668							478,382		
Gross Sales	11,195,539							6,888,408		
luka										
Number of Taxpayers	168				9		12	73		4
Gross Tax	6,100,810				25,087		53,596	4,180,304		241,14
Gross Sales	93,031,393				358,387	4,381,229	766,693	62,268,671		3,444,91
Jackson										
Number of Taxpayers	4,880	8	19	4	253	208	851	1,935	26	33
Gross Tax	187,735,656	839	371,352	10,627,468	3,874,947	2,912,282	14,657,076	103,289,026	25,744	9,419,968
Gross Sales	2,889,103,481	11,979	5,305,031	151,820,978	56,126,519	41,739,319	238,270,069	1,649,841,588	367,768	134,570,966
Jonestown										
Number of Taxpayers	18							11		
Gross Tax	196,133							72,058	i	
Gross Sales	2,801,906							1,029,403	i	
Jumpertown										
Number of Taxpayers	6									
Gross Tax	147,956									
Gross Sales	2,126,711									
Kilmichael										
	13							10	ı	
Number of Taxpayers										
Number of Taxpayers Gross Tax	359,471							306,183	1	

	Real Estate,	Professional,		Administrative Support,		Health Care &	Arts,				Fiscal Year 2022
Finance &	Rental &	Scientific, &	Companies &	- ·	Educational	Social		Accommodations	Other	Public	
Insurance	Leasing	Technical Services	Enterprises	& Remediation Services	Services	Assistance	& Recreation	& Food Services	Services	Administration	
											Hinds Community Colleg
											Number of Taxpayers
											Gross Tax
											Gross Sales
											Hollanda
								18	9		Number of Taxpayers
								27,945	57,964		Gross Tax
								399,219	1,369,971		Gross Sales
											Holly Spring
						4	4	45	10		Number of Taxpayers
						3,400	1,224	1,075,698	22,465		Gross Tax
						48,572	17,486	15,367,114	320,934		Gross Sales
											Horn La
	8	8		12			6	82	49		Number of Taxpayers
	216,594	28,877		70,224			120,808	6,522,618	1,250,243		Gross Tax
	3,237,145	412,522		1,003,196			1,725,830	93,180,251	17,860,620		Gross Sales
											Houlk
											Number of Taxpayers
											Gross Tax
											Gross Sales
											Housto
	4							29	14		Number of Taxpayers
	22,904							831,509	335,718		Gross Tax
	327,198							11,878,702	8,749,283		Gross Sales
											Indiano
		5					6	49	19		Number of Taxpayers
		5,349					6,407	1,421,410	146,097		Gross Tax
		76,412					91,524	20,305,858	2,213,819		Gross Sales
								,,,,,,,,			Invernes
											Number of Taxpayers
											Gross Tax
											Gross Sales
											Iso
											Number of Taxpayers
											Gross Tax
											Gross Sales
											Itta Be
								10			Number of Taxpayers
								66,248			Gross Tax
								946,407			Gross Sales
							_	2.	_		luk
	444.040						5		50.426		Number of Taxpayers
	111,240						111,765		50,439		Gross Tax
	4,276,570						1,596,646	12,852,596	720,963		Gross Sales
											Jacks
12	68			84	25	30			378		Number of Taxpayers
180,214	2,790,409			1,399,949	751	9,342			9,168,539		Gross Tax
2,574,491	41,195,467	15,078,879		19,999,273	10,723	133,450	7,940,343	380,515,842	132,163,327	11,437,468	Gross Sales
											Jonesto
											Number of Taxpayers
											Gross Tax
											Gross Sales
											Jumperto
											Number of Taxpayers
											Gross Tax
											Gross Sales
											Kilmicha
			I .			1					
											Number of Taxpayers
											Number of Taxpayers Gross Tax

Fiscal Year 2022		Agriculture,	Mining,							
	Total for	Forestry, Fishing,	Quarrying,	Utilities	Construction	Manufacturing	Wholesale Trade	Retail Trade	Transportation &	Information
	City	and Hunting	Oil & Gas Extraction				Traue		Warehousing	
Kosciusko										
Number of Taxpayers	292				21	12	19	150)	
Gross Tax	13,550,074				221,441		290,886			
Gross Sales	198,833,882				3,163,445		4,684,466	142,609,103		
Kossuth	,,				,,,,,,,,,,,,,,,,,,,,,,,,,,,,,,,,,,,,,,,	-,,	,,,,,,,,,,,,,,,,,,,,,,,,,,,,,,,,,,,,,,,			
Number of Taxpayers	9							4	ı	
Gross Tax	279,000							247,165		
Gross Sales										
	4,015,029							3,560,248	•	
Lake	20									
Number of Taxpayers	23							12		
Gross Tax	1,087,797							842,689		
Gross Sales	15,540,004							12,038,416	6	
Lambert										
Number of Taxpayers	23							11		
Gross Tax	135,660							70,450)	
Gross Sales	1,938,003							1,006,422	2	
Laurel										
Number of Taxpayers	856		15		38	47	68	410) 4	1
Gross Tax	59,500,559		2,091,844		812,254	1,620,159	4,962,312	36,038,033	15,271	2,081,27
Gross Sales	908,432,587		29,886,829		11,703,104	31,821,031	79,688,631	555,563,109	218,155	29,732,424
Leakesville										
Number of Taxpayers	73						4	35	5	
Gross Tax	2,605,152						2,509	1,927,494	ļ.	
Gross Sales	37,318,369						35,843	27,637,540		
Learned										
Number of Taxpayers										
Gross Tax										
Gross Sales										
Leland										
	122					7	10	53	•	
Number of Taxpayers							12			
Gross Tax	2,855,898					5,849	699,656			
Gross Sales	59,484,691					83,557	24,700,256	16,441,312	1	
Lena										
Number of Taxpayers	12							6		
Gross Tax	123,120							70,270		
Gross Sales	1,758,857							1,003,861		
Lexington										
Number of Taxpayers	98					5		59)	
Gross Tax	2,001,959					14,389		1,447,182	2	
Gross Sales	31,410,803					205,562		20,727,514	l .	
Liberty										
Number of Taxpayers	49					4		29)	
Gross Tax	1,744,212					30,564		1,026,925	5	
Gross Sales	25,513,109					436,624		14,729,054	ļ	
Long Beach										
Number of Taxpayers	391				50	18	18	137	,	
Gross Tax	10,403,777				325,591		26,928			
Gross Sales	150,745,669				4,651,295		384,689			
Louin	22,. 10,000				.,50.,200	. 20,100	231,000	,555,566		
Number of Taxpayers	8							5	5	
Gross Tax	187,774							162,804		
Gross Sales	2,682,481							2,325,766	,	
Louise										
Number of Taxpayers	11									
Gross Tax	107,096									
Gross Sales	1,530,994									
Louisville										
Number of Taxpayers	261				14	20	13	132	2	
Gross Tax	11,771,374				237,527	292,446	368,060	8,148,740)	
Gross Sales	175,212,931				3,393,244	4,638,221	5,591,154	122,558,879)	

iscal Year 2022	!				Arts,	Health Care &		Administrative Support,	Management of	Professional,	Real Estate,	
	Public		Other	Accommodations	Entertainment,	Social	Educational	Waste Management,	Companies &	Scientific, &	Rental &	Finance &
	Administration	s A	Services	& Food Services	& Recreation	Assistance	Services	& Remediation Services	Enterprises	Technical Services	Leasing	Insurance
Kosciu												
Number of Taxpayers		23		43				4		4		
Gross Tax		6,125	726,	1,616,795				12,092		2	88,35	
Gross Sales		7,084	10,437,	23,097,069				172,742		9	1,262,169	
Kos												
Number of Taxpayers												
Gross Tax												
Gross Sales												
L												
Number of Taxpayers												
Gross Tax												
Gross Sales												
Lam				_								
Number of Taxpayers				7								
Gross Tax				2,527								
Gross Sales				36,100								
La												
Number of Taxpayers		51		142	25	6		9		1 11	1	
Gross Tax		1,575	2,541,	7,465,962	69,963	C		126,419		55,726	238,72	
Gross Sales		1,553	36,421,	106,656,594	999,473	C		1,805,980		796,088	3,410,37	
Leakes												
Number of Taxpayers		12		11								
Gross Tax		4,404	194,	195,113								
Gross Sales		7,193	2,777,	2,787,334								
Lear												
Number of Taxpayers												
Gross Tax												
Gross Sales												
Lei												
Number of Taxpayers		11		18	8			4				
Gross Tax		5,878	155	268,047	208			141,152				
Gross Sales												
		0,024	2,226,	3,829,238	2,976			2,016,453				
L												
Number of Taxpayers												
Gross Tax												
Gross Sales												
Lexing												
Number of Taxpayers		6		17								
Gross Tax		1,146	21,	230,322								
Gross Sales		2,091	302,	3,290,317								
Lib												
Number of Taxpayers				5								
Gross Tax				160,207								
Gross Sales				2,288,675								
Long Be												
Number of Taxpayers		31		71	9			9		4 11	24	
Gross Tax		0,850	690,	2,211,952	5,730			496,636		4 5,760	184,35	
Gross Sales			9,903,	31,599,312	81,852			7,094,793			2,633,62	
L				,,,,,								
Number of Taxpayers												
Gross Tax												
Gross Tax Gross Sales												
Lo												
Number of Taxpayers												
Gross Tax												
Gross Sales												
Louis												
Number of Taxpayers		19		43						4 6		
									1			
Gross Tax		2,785	472,	1,431,499						5 15,391	226,66	

Fiscal Year 2022		Agriculture,	Mining,							
	Total for City	Forestry, Fishing,	Quarrying, Oil & Gas Extraction	Utilities	Construction	Manufacturing	Wholesale Trade	Retail Trade	Transportation & Warehousing	Information
Lucedale	Only .	und Hunting	Oil & Out Extraction						warenousing	
Number of Taxpayers	217				6	11	10	117		
Gross Tax	16,183,978				11,384		800,713	12,045,703		
Gross Sales	249,776,737				162,632		18,046,191	184,051,083		
Lula										
Number of Taxpayers	6									
Gross Tax	35,850									
Gross Sales	512,149									
Lumberton										
Number of Taxpayers	51					6		28	i	
Gross Tax	1,093,263					6,610		845,951		
Gross Sales	15,618,039					94,423		12,085,015		
Lyon										
Number of Taxpayers	10							6	i	
Gross Tax	182,317							89,526		
Gross Sales	2,604,526							1,278,947		
Maben	2,004,020							1,270,547		
Number of Taxpayers	30					4		15		
	30					0				
Gross Tax	485,606							325,299		
Gross Sales	7,015,415					0		4,725,325	· · · · · · · · · · · · · · · · · · ·	
Macon							_			
Number of Taxpayers	118					11	5	59		
Gross Tax	3,372,443					32,944	12,691	2,422,636		
Gross Sales	48,876,818					513,184	321,010	35,051,024		
Madison										
Number of Taxpayers	757				79		72	288		
Gross Tax	54,242,960				1,061,350		290,043	39,328,638		2,837,284
Gross Sales	780,439,580				15,177,974	9,063,335	4,253,773	561,835,779	223,161	40,532,634
Magee										
Number of Taxpayers	238				13		12	121		
Gross Tax	14,026,677				125,618		757,122	9,456,400		
Gross Sales	203,885,021				1,794,547	308,341	13,865,868	135,545,517		
Magnolia										
Number of Taxpayers	70						5	39	l	
Gross Tax	2,416,119						542,729	1,218,711		
Gross Sales	45,741,963						18,973,791	17,411,814		
Mantachie										
Number of Taxpayers	57					6		26	i	
Gross Tax	1,434,366					35,550		1,054,366	i	
Gross Sales	20,672,338					671,169		15,062,993	<u> </u>	
Mantee										
Number of Taxpayers	6									
Gross Tax	151,442									
Gross Sales	2,226,786									
Marietta										
Number of Taxpayers	10							5	i	
Gross Tax	291,123							208,507		
Gross Sales	4,158,893							2,978,665	i	
Marion										
Number of Taxpayers	56							29	1	
Gross Tax	1,599,542							812,677		
Gross Sales	22,891,647							11,618,639	1	
Marks										
Number of Taxpayers	84						5	44		
Gross Tax	1,184,031						15,948	813,927		
Gross Sales	17,977,523						704,836	12,212,597		
Mathiston										
Number of Taxpayers	42				5			20	ı	
Gross Tax	1,394,318				4,117			1,117,180		
Gross Sales	19,954,329				58,814			15,969,881		
1	.,,	I.			1,			.,,,,,,,,,,,,,,,,,,,,,,,,,,,,,,,,,,,,,,		

	Real Estate,	Professional,	Management of	Administrative Support,		Health Care &	Arts,				Fiscal Year 2022
Finance &	Rental &	Scientific, &	Companies &	Waste Management,	Educational	Social	Entertainmer	nt, Accommodations	Other	Public	
Insurance	Leasing	Technical Services	Enterprises	& Remediation Services	Services	Assistance	& Recreation	n & Food Services	Services	Administration	1
											Luceda
						4	4	38	1	9	Number of Taxpayers
)	1,917,297	460,92	2	Gross Tax
)	27,389,955	6,584,59	8	Gross Sales
											Lu
											Number of Taxpayers
											Gross Tax
											Gross Sales
											Lumbert
								7		4	Number of Taxpayers
								75,089	5,55	9	Gross Tax
								1,072,699	79,41	2	Gross Sales
											Ly
											Number of Taxpayers
											Gross Tax
											Gross Sales
											Mab
										5	Number of Taxpayers
									50,05	6	Gross Tax
									715,07	9	Gross Sales
											Mac
								22	1	2	Number of Taxpayers
								425,621	172,06		Gross Tax
								6,080,295	2,532,90	2	Gross Sales
											Madis
	8			21				22 92		1	Number of Taxpayers
	177,554	310,591		135,568	0	(257,8	59 8,577,520	246,90	15	Gross Tax
	3,242,127	4,437,014		1,936,682	0	(3,683,7	01 122,535,994	3,527,21	4	Gross Sales
											Mage
	6			4				47		6	Number of Taxpayers
	201,064			19,396				2,371,057	255,90		Gross Tax
	2,872,345	5		277,091				33,872,245	3,655,77	0	Gross Sales
											Magno
								11			Number of Taxpayers
								315,724			Gross Tax
								4,510,338			Gross Sales
											Mantach
								10			Number of Taxpayers
								197,296			Gross Tax
								2,818,521			Gross Sales
											Mante
											Number of Taxpayers
											Gross Tax
											Gross Sales
											Marie
											Number of Taxpayers
											Gross Tax
											Gross Sales
										-	Mari
								8		7	Number of Taxpayers
								150,577	279,58		Gross Tax
								2,151,098	3,994,08	6	Gross Sales
											Mai
								23		7	Number of Taxpayers
								194,710	26,11	5	Gross Tax
								2,781,566	373,79	11	Gross Sales
											Mathist
								6		5	Number of Taxpayers
								107,795	20,59	18	Gross Tax
			1			I .					

Post	Fiscal Year 2022		Agriculture,	Mining,							
Companies		Total for			Utilities	Construction	Manufacturing		Retail Trade	Transportation &	Information
Marshord Tacopyon							·	rade			
Martine of Diagrams 6	Maversville	,									
Gross Tate 40,000 Forest State 10,000 Forest State		4									
Gener Schee 93.220 Notice 1											
Michael Sugar Suga											
Marter of Transports Genes Tax Genes Sales 519,255,437 Marter of Transports Genes Tax Genes Genes Marter of Transports Genes Gene		303,223									
Close Tax		EAG				20		24	279		2
Come Seles \$18,339,451 12,899,64 1											
ACCIDENT MUNICATE PLANSAGES STATE OF TRANSAGES											
Number of Transpayers 1,000 11,727,200 12,779,000		516,338,431				6,122,703	2,372,495	33,000,062	355,454,219)	12,699,946
Gross Tax Gross State											
Giose Sales Mathericol Tarageyers 6 Giose Sales Mathericol Tarageyers 7 10 17,244 Giose Sales Mathericol Tarageyers 8 113,72305 Monthericol Tarageyers 10 10 10 10 10 10 10 10 10 10 10 10 10 1	Number of Taxpayers										
Maraber of Tauguyers	Gross Tax										
Namented Tapogova	Gross Sales										
Cross Tax	McLain										
Genes Calacle	Number of Taxpayers	8							5	i	
Manche of Targayers 31 (19	Gross Tax	317,844							266,261		
Number of Targayers 31 (Cross Tark 794,725 (Cr	Gross Sales	4,540,635							3,803,728	1	
Goos Tax 1744.725	Meadville										
Goos Tax 1744.725		31							19	1	
## Arrivation 1,372,335 7,760,003 7,											
Mumber of Toxpayers 142											
Number of Tarpayren		11,012,000							7,700,000	•	
Gross Tax		140						4	70		
Coros Sales 80,235,069 15,438,719 1,084,229 6,269,316 46,515,421 46,5											
Mumber of Taxpayers											
Number of Taxpayers 1,402 2,005.500 1,277.416 1,867.81 8,460.005 56,583.256 157.115 2,2003.05 Gross Sales 1,378.960,713 29,996.428 18,287.449 28,487.312 130,965.080 56,833.256 157.115 2,2003.05 Gross Sales 1,378.960,713 29,996.428 18,287.449 28,487.312 130,965.080 56,833.690 2,244.504 32,996.97 February 1,378.960,713 29,996.428 18,287.449 28,487.312 130,965.080 560,833.690 2,244.504 32,996.97 February 1,378.960,713 29,996.428 18,287.449 28,487.312 130,965.080 560,833.690 2,244.504 32,996.97 February 1,378.960,713 29,996.780 481.480 481.		80,235,069				15,438,719	1,084,229	6,266,318	45,515,421		
Gross Tax 91,164,124 2,095,550 1,277,416 1,867,581 6,466,096 55,853,255 157,115 2,209,36 Gross Sales 1,773,960,713 28,936,428 18,287,464 28,487,312 130,965,080 55,853,255 157,115 2,209,36 Filter (Company)											
Circles Sales 1,375,960,715 29,336,428 18,287,464 28,467,312 130,955,880 650,823,959 2,244,504 32,980.07	Number of Taxpayers	1,402					61	88	624	9	12
Mumber of Taxpayers 16 8 481 488 6,882,401	Gross Tax	91,164,124			2,095,550	1,277,416	1,867,581	8,466,095	55,853,255	157,115	2,309,368
Number of Taxpayers 16 Gross Tax 624.452	Gross Sales	1,373,960,713			29,936,428	18,287,464	28,487,312	130,965,080	850,823,959	2,244,504	32,990,972
Gross Tax 624,452 Gross Sales 8,325,031 Number of Taxpayers 6 Gross Tax 51,437 Gross Sales Nesissippi Guff Coast CC Number of Taxpayers Gross Sales Resissippi State University Number of Taxpayers Gross Sales S734,207 Number of Taxpayers Gross Tax 2,650,262 Gross Tax 3,742,740 ISV Valley State University Number of Taxpayers Gross Tax Gross Sales Number of Taxpayers Gross Tax Gross Tax Gross Tax Gross Tax A50,861 A7 Gross Sales A7 Gross Sales A7	Merigold										
Cross Sales 8,925,031 6,882,401	Number of Taxpayers	16							8	1	
Meteralic Number of Taxpayers 6 Gross Tax 51,437 Gross Sales 734,800	Gross Tax	624,452							481,468	3	
Number of Taxpayers 6 Gross Tax 51,437 Gross Sales 734,809 filesiassippi Gulf Coast CC Number of Taxpayers Gross Tax Gross Tax Gross Tax Sales ***Institution** **Institution** **Institution	Gross Sales	8,925,031							6,882,401		
Gross Tax 51,437 Gross Sales 734,809 filesissippi Gulf Coast C Number of Taxpayers Gross Tax Gross Sales Mississippi State University Number of Taxpayers 27 Gross Tax 2,620,292 Gross Sales 37,432,740 MS Valley State University Number of Taxpayers Gross Tax Gross Sales Mize Number of Taxpayers Gross Tax Gross Sales Mize Number of Taxpayers 16 Gross Tax 450,801 Gross Sales 6,534,428 Monticello Number of Taxpayers 112 Gross Tax 2,943,041 Gross Sales 42,263,366 Monticello Number of Taxpayers 112 Gross Sales 42,263,366 Monticello Number of Taxpayers 113 Gross Sales 42,263,366 Monticello Number of Taxpayers Gross Tax 2,943,041 Gross Sales 42,263,366 Monticello Number of Taxpayers Gross Tax 2,943,041 Gross Sales 42,263,366 Monticello Number of Taxpayers Gross Tax Number of Taxpayers Gross Tax Quality Gross Sales Additional Sales Ad	Metcalfe										
Gross Sales 734,808	Number of Taxpayers	6									
Gross Sales 734,808	Gross Tax	51,437									
### Additional Control											
Number of Taxpayers Gross Tax Gross Sales Alssissispip State University Number of Taxpayers 27 Gross Tax 2,620,292 Gross Sales 37,432,740 Als Valley State University Number of Taxpayers Gross Sales 6,7634,728 Also Tax 450,801 Gross Tax 450,801 Annuber of Taxpayers 16 Gross Tax 450,801 Gross Sales Annuber of Taxpayers 17 Gross Sales Annuber of Taxpayers 18 Gross Tax 450,801 Gross Sales Annuber of Taxpayers 19 Gross Sales Annuber of Taxpayers 19 Gross Sales Annuber of Taxpayers 19 Gross Sales Annuber of Taxpayers 112 Annuber of Taxpayers 115 Gross Sales Also Annuber of Taxpayers 116 Gross Sales Also Annuber of Taxpayers 117 Gross Sales Also Annuber of Taxpayers 118 Gross Tax Also Annuber of Taxpayers Annuber		,									
Gross Tax Gross Sales // Mississippi State University Number of Taxpayers Gross Tax 2,620,292 Gross Sales 37,432,740 // SValley State University Number of Taxpayers Gross Tax Gross Tax Gross Tax Gross Sales // Companyers Gross Tax Gross Sales // Companyers Gross Tax Ato,801 Gross Sales // Companyers Atomoticello Number of Taxpayers 112 Atomoticello Number of Taxpayers 112 Atomoticello Number of Taxpayers 112 Atomoticello Number of Taxpayers 113 Atomoticello Number of Taxpayers 114 Atomoticello Number of Taxpayers 115 Atomoticello Number of Taxpayers 116 Atomoticello Number of Taxpayers 117 Atomoticello Number of Taxpayers 118 Atomoticello Number of Taxpayers 119 Atomoticello Number of Taxpayers Atomoticello											
Gross Sales Number of Taxpayers 27 Gross Tax 2,620,292 Gross Sales 37,432,740 AS Valley State University Number of Taxpayers Gross Tax Gross Tax Gross Sales Alize Number of Taxpayers 16 Gross Tax 450,801 Gross Sales 6,534,428 Aonticello Number of Taxpayers 112 Gross Tax 2,943,041 Gross Sales 42,428,366 Aonticello Number of Taxpayers 112 Gross Tax 2,943,041 Gross Sales 42,428,366 Aonticello Number of Taxpayers 112 Gross Tax 3,943,041 Gross Sales 42,428,366 Aonticello Number of Taxpayers 112 Gross Tax 3,943,041 Gross Sales 42,428,366 Aonticello Number of Taxpayers Gross Tax 3,943,041 Gross Sales 42,428,366 Aonticello Number of Taxpayers Gross Tax 4,943,041 Gross Sales 42,428,366 Aonticello Number of Taxpayers Gross Tax											
Alssissippi State University Number of Taxpayers 27 Gross Tax 2,620,292 Gross Sales 37,432,740 AS Valley State University Number of Taxpayers Gross Tax Gross Tax Gross Sales Alize Number of Taxpayers 16 Gross Tax 450,801 Gross Sales 6,534,428 Aonticello Number of Taxpayers 112 Gross Tax 2,943,041 Gross Sales 42,428,366 Aontrose Number of Taxpayers 112 Ary Taxpayers 156 Aontrose Number of Taxpayers 16 Ary Taxpayers 170 Ary											
Number of Taxpayers 27 Gross Tax 2,620,292 Gross Sales 37,432,740 AS Valley State University Number of Taxpayers Gross Tax Gross Tax Gross Sales Alize Number of Taxpayers 16 Gross Tax 450,801 Gross Sales 6,534,428 Alonticello Number of Taxpayers 112 Gross Tax 2,943,041 Gross Sales 42,28,366 Aontrose Number of Taxpayers 112 Gross Tax 2,943,041 Gross Sales 42,428,366 Aontrose Number of Taxpayers 112 Arrive Taxpayers Arri											
Gross Tax 2,620,292 Gross Sales 37,432,740 ## A Valley State University Number of Taxpayers Gross Tax Gross Sales ### A Valley State University Number of Taxpayers Gross Tax Gross Sales ### A Valley State University Number of Taxpayers ### A Valley State University ###	· ·										
Gross Sales 37,432,740 MS Valley State University Number of Taxpayers Gross Tax Gross Sales Mize Number of Taxpayers 16 Gross Tax 450,801 Gross Sales 6,534,428 Monticello Number of Taxpayers 112 Gross Tax 2,943,041 Gross Tax 2,943,041 Gross Sales 42,428,366 Montirose Number of Taxpayers Gross Tax 2,943,041 Gross Sales 42,428,366 Montirose Number of Taxpayers Gross Tax 2,943,041 Gross Sales 42,428,366 Montirose Number of Taxpayers Gross Tax											
AS Valley State University Number of Taxpayers Gross Tax Gross Sales Alize Number of Taxpayers 16 Gross Tax 450,801 Gross Sales 6,534,428 Anniticello Number of Taxpayers 112 Gross Tax 2,943,041 Gross Sales 42,428,366 Annitrose Number of Taxpayers Gross Tax 12,002,677 341,713 639,049 28,743,766											
Number of Taxpayers Gross Tax Gross Sales Alize Number of Taxpayers 16 Gross Tax 450,801 Gross Sales 6,534,428 Anniticello Number of Taxpayers 112 Gross Tax 2,943,041 Gross Sales 42,428,366 Annitrose Number of Taxpayers Gross Tax	Gross Sales	37,432,740									
Gross Tax Gross Sales Alize Number of Taxpayers 16 Gross Tax 450,801 Gross Sales 6,534,428 Annticello Number of Taxpayers 112 Gross Tax 2,943,041 Gross Sales 42,428,366 Annticose Number of Taxpayers Gross Tax 2,943,041 Gross Sales 42,428,366 Annticose Number of Taxpayers Gross Tax	MS Valley State University										
Gross Sales Alize Number of Taxpayers 16 Gross Tax 450,801 Gross Sales 6,534,428 Annicello Number of Taxpayers 112 Gross Tax 2,943,041 Gross Sales 42,428,366 Annitrose Number of Taxpayers Gross Tax Corpose Sales Authoritose Number of Taxpayers Gross Tax Number of Taxpayers Gross Tax Number of Taxpayers Gross Tax	Number of Taxpayers										
Number of Taxpayers 16 Gross Tax 450,801 Gross Sales 6,534,428 Monticello Number of Taxpayers 112 Gross Tax 2,943,041 Gross Sales 42,428,366 Montrose Number of Taxpayers Gross Tax Number of Taxpayers Montrose Number of Taxpayers Gross Tax	Gross Tax										
Number of Taxpayers 16 Gross Tax 450,801 Gross Sales 6,534,428 Annticello Number of Taxpayers 112 Gross Tax 2,943,041 Gross Sales 42,428,366 Number of Taxpayers Number of Taxpayers Gross Tax Number of Taxpayers Gross Tax	Gross Sales										
Gross Tax 450,801 Gross Sales 6,534,428 Monticello Number of Taxpayers 112 Gross Tax 2,943,041 Gross Sales 42,428,366 Montrose Number of Taxpayers Gross Tax Number of Taxpayers Gross Tax	Mize										
Gross Tax 450,801 Gross Sales 6,534,428 Monticello Number of Taxpayers 112 Gross Tax 2,943,041 Gross Sales 42,428,366 Montrose Number of Taxpayers Gross Tax Number of Taxpayers Gross Tax	Number of Taxpayers	16							7		
Gross Sales 6,534,428 Monticello Number of Taxpayers 112 Gross Tax 2,943,041 Gross Sales 42,428,366 Montrose Number of Taxpayers Gross Tax Gross Tax Official (1)											
Monticello Number of Taxpayers 112 Gross Tax 2,943,041 Gross Sales 42,428,366 Montrose Number of Taxpayers Gross Tax Gross Tax											
Number of Taxpayers 112 Gross Tax 2,943,041 Gross Sales 42,428,366 Number of Taxpayers Gross Tax Gross Tax Gross Tax Number of Taxpayers Gross Tax		2,201,120							.,_55,526		
Gross Tax 2,943,041 Gross Sales 42,428,366 Anntrose Number of Taxpayers Gross Tax		110					e	4	F.C.		
Gross Sales 42,428,366 Anntrose Number of Taxpayers Gross Tax								•			
Montrose Number of Taxpayers Gross Tax											
Number of Taxpayers Gross Tax		42,428,366					341,713	639,049	28,743,766	i	
Gross Tax	Montrose										
	Number of Taxpayers										
Gross Sales	Gross Tax										
	Gross Sales										

	Real Estate,	Professional,	Management of	Administrative Support,		Health Care &	Arts,				Fiscal Year 2022
Finance &	Rental &	Scientific, &	Companies &	Waste Management,	Educational	Social		Accommodations	Other	Public	
Insurance	Leasing	Technical Services	Enterprises	& Remediation Services	Services	Assistance	& Recreation	& Food Services	Services	Administration	
											Mayersvi
											Number of Taxpayers
											Gross Tax
											Gross Sales
											McCor
	9			10			9 5			l5 	Number of Taxpayers
	321,697			153,271			0 19,112		1,042,50		Gross Tax
	4,598,229	,		2,189,582	2		0 273,031	74,880,418	14,892,95	01	Gross Sales
											McCo
											Number of Taxpayers Gross Tax
											Gross Sales
											McL:
											Number of Taxpayers
											Gross Tax
											Gross Sales
											Meadv
								4			Number of Taxpayers
								46,431			Gross Tax
								663,294			Gross Sales
								333,23			Mendent
							4	. 19	1	9	Number of Taxpayers
							898		218,57		Gross Tax
							12,832		3,122,46		Gross Sales
											Merid
11	29) 29		22	2 8	3	1 41	255	9	9	Number of Taxpayers
29,603	1,231,459	107,928		566,829	9 0	12,02	3 135,389	13,734,811	3,296,97	' 9	Gross Tax
422,893	24,376,876	1,541,826		8,097,557	7 0	171,75	2 1,934,122	196,211,585	47,143,76	60	Gross Sales
											Merigo
											Number of Taxpayers
											Gross Tax
											Gross Sales
											Metca
											Number of Taxpayers
											Gross Tax
											Gross Sales
											Mississippi Gulf Coast
											Number of Taxpayers
											Gross Tax
											Gross Sales
											Mississippi State Univers
					13			7			Number of Taxpayers
					87			755,199			Gross Tax
					1,246			10,788,563			Gross Sales
											MS Valley State University
											Number of Taxpayers
											Gross Tax
											Gross Sales
											M
								4			Number of Taxpayers
								101,911			Gross Tax
								1,455,875			Gross Sales
										_	Montic
							5			7	Number of Taxpayers
							6,017		148,74		Gross Tax
							85,957	7,368,861	2,171,26	51	Gross Sales
											Montro
											Number of Taxpayers
											Gross Tax Gross Sales

Fiscal Year 2022		Agriculture,	Mining,							
	Total for	Forestry, Fishing,	Quarrying,	Utilities	Construction	Manufacturing	Wholesale	Retail Trade	Transportation &	Information
	City	and Hunting	Oil & Gas Extraction				Trade		Warehousing	
Moorhead	,									
Number of Taxpayers	29						4	15		
Gross Tax	449,286						89	352,674		
Gross Sales	6,737,492						1,266			
Morgan City	0,757,452						1,200	5,557,529		
Number of Taxpayers										
Gross Tax										
Gross Sales										
Morton										
Number of Taxpayers	106				5	5	4	55		
Gross Tax	2,928,788				31,046	134,729	9,624	1,920,741		
Gross Sales	46,741,549				443,513	6,268,899	137,487	27,996,674		
Moss Point										
Number of Taxpayers	349				25	20	21	147	5	
Gross Tax	12,503,328				562,258	149,116	383,172	7,166,686	15,871	
Gross Sales	193,756,932				8,032,251	2,130,235	5,608,239	117,384,841	226,733	
Mound Bayou										
Number of Taxpayers	23							9		
Gross Tax	362,146							126,288		
Gross Sales	5,173,521							1,804,109		
Mt. Olive	0,170,021							1,004,100		
	45				4		5	21		
Number of Taxpayers	45									
Gross Tax	563,371				15,177		6,863	411,816		
Gross Sales	8,307,282				216,811		98,049	5,897,055		
Myrtle										
Number of Taxpayers	22							12		
Gross Tax	241,869							177,137		
Gross Sales	3,458,303							2,533,564		
Natchez										
Number of Taxpayers	820	5	19)	33	39	40	335	5	
Gross Tax	32,545,670	3,401	133,737	•	492,879	1,195,979	1,321,430	20,462,597	10,239	1,216,23
Gross Sales	487,196,567	48,590	1,910,533	}	7,044,523	17,086,234	19,945,229	309,750,977	146,277	17,374,79
Nettleton										
Number of Taxpayers	77				5	8		36		
Gross Tax	2,915,568				120,715	39,047		1,817,265		
Gross Sales	48,011,882				1,724,494			26,380,107		
New Albany	,				1,121,121					
Number of Taxpayers	438				25	20	20	213		
Gross Tax					419,826		2,044,980			
	24,276,603									
Gross Sales	364,184,073				5,997,513	9,587,665	30,557,892	241,871,926		
New Augusta										
Number of Taxpayers	17							8		
Gross Tax	688,520							498,393		
Gross Sales	9,874,861							7,158,759		
New Hebron										
Number of Taxpayers	18							10		
Gross Tax	502,873							405,349		
Gross Sales	7,183,900							5,790,701		
Newton										
Number of Taxpayers	141				6	11		76		
Gross Tax	6,123,908				21,448			4,495,337		
Gross Sales	87,927,445				306,396			64,598,949		
North Carrollton	. , ,				300,000	,, 01		1,,500,040		
Number of Taxpayers	23							10		
Gross Tax	197,681							40,111		
Gross Sales	3,196,496							573,011		
Noxapater										
· .										
Number of Taxpayers	23							16		
	23 532,846							16 404,915		

al Year 2022	Fis					Arts,	Health Care &		f Administrative Support,	Management of	Professional,	Real Estate,	
		Public		Other	Accommodations	Entertainment,	Social	Educational	Waste Management,	Companies &	Scientific, &	Rental &	Finance &
	n	Administration	es A	Services	& Food Services	& Recreation	Assistance	Services	& Remediation Services	Enterprises	Technical Services	Leasing	Insurance
Moorhea													
mber of Taxpayers	N				8								
oss Tax					30,820								
oss Sales	G				440,291								
Morgan Ci													
mber of Taxpayers													
oss Tax													
oss Sales	G												
Morto													
mber of Taxpayers			12	00	19								
oss Tax			0,283		507,954								
oss Sales	G		2,621	432	7,256,493								
Moss Poi mber of Taxpayers			28		72	9			5		9		
oss Tax					72								
oss Tax oss Sales			8,627		2,560,186 36,574,085	23,359 333,697			32,241 460,587		16,507 235,816		
Mound Bayo			0,303	3,960	30,374,003	333,097			400,307	'	255,610		
mber of Taxpayers			4		5								
oss Tax			0,962		3,722								
oss Sales			9,455		53,177								
Mt. Oliv			0,400	200	50,177								
mber of Taxpayers	١				6								
oss Tax					20,646								
oss Sales					294,950								
Myrt													
mber of Taxpayers	١												
oss Tax	C												
oss Sales	¢												
Natche													
mber of Taxpayers	N		53		204	16	8)	20	5	2 16	1:	
oss Tax	C		3,844	833	5,196,460	194,731	1,898	3	235,853		39,614	466,07	
oss Sales	G		3,145	12,373	74,235,140	2,781,865	27,109	5	3,369,326		565,914	9,955,43	
Nettleto													
mber of Taxpayers	N		8		12								
oss Tax	G		4,856	124	344,742								
oss Sales	G		3,660	1,783	4,924,884								
New Albar													
mber of Taxpayers			38		67	14	5		4		7 10		7
oss Tax			7,474		3,540,185	5,805	C		78,703			65,73	77,555
oss Sales	G		1,053	8,821	50,574,069	82,934	C		1,124,324	'	7 795,767	957,63	1,107,926
New Augus													
mber of Taxpayers					4								
oss Tax					131,268								
oss Sales	G				1,875,254								
New Hebro													
mber of Taxpayers					25.005								
					35,065								
oss Sales	G				500,934								
Newto mber of Taxpayers			8		10			,	9				
mber of Taxpayers oss Tax			8,322	400	19 855,060				2,461				
oss Tax oss Sales				2,727	12,215,146				35,154				
North Carrollto			, 174	2,121	12,210,140				55,154				
mber of Taxpayers	N				7								
oss Tax					56,159								
ss Sales					802 274					T. Control of the Con			
oss Sales Noxapat					802,274								
Noxapat					802,274								
	N				802,274								

Fiscal Year 2022		Agriculture,	Mining,							
	Total for City	Forestry, Fishing,	Quarrying, Oil & Gas Extraction	Utilities	Construction	Manufacturing	Wholesale Trade	Retail Trade	Transportation & Warehousing	Information
Oakland	,									
Number of Taxpayers	28							13		
Gross Tax	388,198							318,290		
Gross Sales	5,545,686							4,546,994		
Ocean Springs										_
Number of Taxpayers	865				58		29	335		7
Gross Tax	36,926,132				712,077	437,717	234,706	23,591,907	984	1,701,758
Gross Sales	531,639,689				10,179,437	6,253,099	3,352,946	341,143,848	14,052	24,310,822
Okolona										
Number of Taxpayers	82					6		52		
Gross Tax	1,752,264					14,207		1,282,746	i	
Gross Sales	25,243,760					202,961		18,536,352		
Olive Branch										
Number of Taxpayers	1,190				99	93	128	466	13	g
	88,290,929									
Gross Tax					2,752,881		5,807,473	53,571,708		2,314,425
Gross Sales	1,301,596,014				40,032,758	16,866,163	88,041,819	799,808,598	765,904	33,063,211
Osyka										
Number of Taxpayers	20							8	1	
Gross Tax	290,041							164,238	:	
Gross Sales	4,143,442							2,346,251		
Oxford										
Number of Taxpayers	1,093				76	43	35	453	4	10
Gross Tax	71,110,031				955,168		1,335,761	44,076,578		3,699,076
Gross Sales	1,043,034,662				13,645,255	5,020,351	20,236,605	655,687,378	546,028	52,843,939
Pace										
Number of Taxpayers	10							4		
Gross Tax	31,533							13,194		
Gross Sales	450,474							188,481		
Pachuta										
Number of Taxpayers	13							6	i	
Gross Tax	251,008							207,324		
Gross Sales	3,585,834							2,961,766		
Paden	0,000,001							2,001,100		
Number of Taxpayers										
Gross Tax										
Gross Sales										
Pascagoula										
Number of Taxpayers	668				46	39	45	304		9
Gross Tax	34,638,376				310,254	433,504	986,858	22,889,174		2,043,603
Gross Sales	510,737,400				4,432,202	6,200,074	14,116,216	342,866,255	i	29,194,332
Pass Christian										
Number of Taxpayers	186				20	12	13	53		
Gross Tax								7,142,270		
	10,127,549				587,649		55,352			
Gross Sales	149,170,761				12,881,621	3,595,745	790,739	102,037,297		
Paulding										
Number of Taxpayers										
Gross Tax										
Gross Sales										
Pearl										
Number of Taxpayers	980				67	64	109	411	7	8
Gross Tax	80,532,636				1,808,771		7,968,518	48,229,842		2,122,267
Gross Sales	1,186,010,475				25,839,591		125,350,253	712,169,691		30,318,096
	., .55,510,475				25,000,001	5.,575,530	.20,000,200	2,100,001	1,0-1,020	55,010,000
Pelahatchie							_			
Number of Taxpayers	66				5		8	32		
Gross Tax	2,560,530				310,799)	41,278	1,532,951		
Gross Sales	40,120,760				4,439,990)	605,432	25,326,879	ı	
Petal										
Number of Taxpayers	349				19	24	20	161		5
Gross Tax	18,637,791				317,823		272,140			1,006,857
Gross Sales	267,154,145				4,540,324		3,887,715	188,019,752		14,383,675
OLOSS SAIES	201,134,145				4,340,324	3,434,000	3,001,115	100,019,752		14,505,075

	Real Estate,	Professional,	Management of	Administrative Support,		Health Care &	Arts,				Fiscal Year 2022
Finance &	Rental &	Scientific, &	Companies &	Waste Management,	Educational	Social	Entertainment,	Accommodations	Other	Public	
Insurance	Leasing	Technical Services	Enterprises	& Remediation Services	Services	Assistance	& Recreation	& Food Services	Services	Administration	n
											Oakla
								4			Number of Taxpayers
								32,318			Gross Tax
								461,679			Gross Sales
											Ocean Sprir
	34	24		20	4	12	26	202	5	9	Number of Taxpayers
	396,885	63,434		232,219	0	774	71,023	7,847,778	1,013,86	2	Gross Tax
	5,669,781	906,193		3,317,413	0	11,051	1,014,617	112,111,111	14,483,73	9	Gross Sales
											Okolo
								10		7	Number of Taxpayers
								101,247	36,93	9	Gross Tax
								1,446,388	527,70	4	Gross Sales
											Olive Bran
	29	21		25	5	7	26	172	8	9	Number of Taxpayers
	2,852,865	83,184		355,564	0	c	401,765	12,876,726	3,234,88	1	Gross Tax
	40,755,216	1,188,347		5,079,489	0	c	5,739,498	183,953,226	46,227,32	6	Gross Sales
											Osy
								4		5	Number of Taxpayers
								37,958	40,10		Gross Tax
								542,261	572,86		Gross Sales
								342,201	372,00	•	Oxfo
8	22	52		24		16	34	238	7	4	Number of Taxpayers
1,350	206,606			758,361		17,452			2,062,37		Gross Tax
19,280	2,951,509	9,982,621		10,833,722		249,314	5,192,373	215,333,987	29,462,42	4	Gross Sales
											Pa
											Number of Taxpayers
											Gross Tax
											Gross Sales
											Pach
											Number of Taxpayers
											Gross Tax
											Gross Sales
											Pac
											Number of Taxpayers
											Gross Tax
											Gross Sales
											Pascago
	13	7		8			21	110	5	4	Number of Taxpayers
	273,210	19,090		304,339			210,988	4,627,006	1,526,51	9	Gross Tax
	3,902,996	272,713		4,347,707			3,014,108	66,100,082	21,807,40	8	Gross Sales
											Pass Christ
	12	5		5			11	41		7	Number of Taxpayers
	11,469	7,993		82,914			109,144	1,050,409	254,05	7	Gross Tax
	163,844			1,184,489			1,559,206		3,629,39		Gross Sales
											Pauld
											Number of Taxpayers
											Gross Tax
											Gross Sales
											Pe
5	30	17		22	4		21	124	8	4	Number of Taxpayers
134,846	1,298,726			4,356,177			199,231		o 3,207,11		Gross Tax
	18,823,367			4,356,177 62,231,104			2,846,162		46,129,34		Gross Tax Gross Sales
1,926,367	10,023,307	129,522		02,231,104	U		∠,040,102	107,718,025	40,129,34	J	
								,_			Pelahato
								10			Number of Taxpayers
								163,498	219,64		0 Gross Tax
								2,335,680	3,137,76	9	0 Gross Sales
											P
		12		8			7	45	3	6	Number of Taxpayers
		177,042		39,714			41,723	2,640,022	507,33	0	Gross Tax
		2,532,687		567,341			596,046	37,714,604	7,248,93	9	Gross Sales

Fiscal Year 2022		Agriculture,	Mining,				Wholesale		_	
	Total for	Forestry, Fishing,	Quarrying,	Utilities	Construction	Manufacturing	Wholesale Trade	Retail Trade	Transportation &	Information
Delladalatia	City	and Hunting	Oil & Gas Extraction						Warehousing	
Philadelphia Number of Taxpayers	425				23	21	26	215		
									01	606.46
Gross Tax	27,133,745				152,090		2,626,384	18,683,795	81	606,46
Gross Sales	443,434,795				2,172,718	5,042,702	57,415,078	299,903,702	1,153	8,663,70
Picayune										
Number of Taxpayers	565				23		45			
Gross Tax	32,572,697	31,016			225,237		1,598,037	22,943,532		849,42
Gross Sales	479,319,865	443,087			3,217,673	4,281,145	24,557,304	340,013,963		12,134,64
Pickens										
Number of Taxpayers	28							22		
Gross Tax	877,386							527,544		
Gross Sales	12,534,089							7,536,349		
Pittsboro										
Number of Taxpayers	7									
Gross Tax	156,089									
Gross Sales	2,229,848									
Plantersville										
Number of Taxpayers	18							10		
Gross Tax	331,664							200,865		
Gross Sales	4,745,651							2,877,102		
Polkville	1,7 10,001							2,017,102		
Number of Taxpayers										
Gross Tax										
Gross Sales										
Pontotoc										
Number of Taxpayers	387				10	29	20			
Gross Tax	19,934,276				143,687	193,864	901,015	15,023,491		
Gross Sales	303,573,617				2,052,665	2,769,480	25,291,509	220,724,868		
Pope										
Number of Taxpayers	11							5		
Gross Tax	338,520							246,610		
Gross Sales	4,835,997							3,523,002		
Poplarville										
Number of Taxpayers	160				7	9	12	77		
Gross Tax	6,200,830				33,018	45,424	1,169,699	3,697,260		
Gross Sales	113,882,350				471,686	648,908	41,825,901	53,001,155		
Port Gibson										
Number of Taxpayers	82					4		36		
Gross Tax	1,706,847					328		1,094,023		
Gross Sales	24,389,280							15,634,661		
	۷۳,۵0۵,۷۵0					4,687		13,034,001		
Potts Camp								40		
Number of Taxpayers	24							12		
Gross Tax	425,929							299,122		
Gross Sales	6,084,694							4,273,178		
Prentiss										
Number of Taxpayers	94							50		
Gross Tax	2,101,409							1,536,371		
Gross Sales	30,396,467							22,324,502		
Puckett										
Number of Taxpayers	18							12		
Gross Tax	752,219							581,347		
Gross Sales	11,799,907							9,358,890		
Purvis										
Number of Taxpayers	134				13	7	8	61		
Gross Tax	6,495,197				250,575		43,213			
Gross Sales	104,601,109				3,579,643		617,463			
Quitman	104,001,109				3,379,043	1,400,434	017,403	00,000,101		
	100					_	_			
Number of Taxpayers	103					6	6			
Gross Tax	3,202,641					82,550	15,927	2,104,627		
Gross Sales	45,931,734					1,179,291	296,093	30,177,258		

	Real Estate,	Professional,	Management of	Administrative Support,		Health Care &	Arts,				Fiscal Year 2022
Finance &	Rental &	Scientific, &	Companies &	Waste Management,	Educational	Social	Entertainment,	Accommodations	Other	Public	
Insurance	Leasing	Technical Services	Enterprises	& Remediation Services	Services	Assistance	& Recreation	& Food Services	Services	Administration	1
											Philadelph
5	8	9				4	4	72	3	35	Number of Taxpayers
183,284	237,794	36,976				(0	3,238,577	516,16	35	Gross Tax
2,750,066	5,438,962	528,232				(0	46,265,383	7,373,78	34	Gross Sales
											Picayun
7	5	5		7		(6 17	7 90		51	Number of Taxpayers
75,612	135,631	45,367		136,594		(0 28,799	9 4,236,523	1,289,03	36	Gross Tax
1,080,172	1,937,580	648,106		1,951,348			0 411,414	4 60,521,757	18,414,79	97	Gross Sales
											Picker
								4			Number of Taxpayers
								5,107			Gross Tax
								72,953			Gross Sales
								,			Pittsbo
											Number of Taxpayers
											Gross Tax
											Gross Sales
											Plantersvil
											Number of Taxpayers
											Gross Tax
											Gross Sales
											Polkvil
											Number of Taxpayers
											Gross Tax
											Gross Sales
											Pontote
	8									14	Number of Taxpayers
	64,467						13,867	7 2,033,493	539,32	27	Gross Tax
	920,960	291,903					198,096	29,049,900	7,979,48	33	Gross Sales
											Pop
											Number of Taxpayers
											Gross Tax
											Gross Sales
											Poplarvil
		4			4			31		8	Number of Taxpayers
		2,007			0			811,357	89,96	61	Gross Tax
		28,665			0			11,590,813	1,285,15	59	Gross Sales
											Port Gibso
								25		4	Number of Taxpayers
								211,417	45,16	63	Gross Tax
								3,020,237	645,18	30	Gross Sales
											Potts Carr
								5			Number of Taxpayers
								10,887			Gross Tax
								155,534			Gross Sales
											Prentis
								20	1	11	Number of Taxpayers
								279,770	32,52		Gross Tax
								3,996,713	464,64		Gross Sales
											Pucke
											Number of Taxpayers
											Gross Tax
											Gross Sales
										0	Pun
								24		9	Number of Taxpayers
								958,856	917,28		Gross Tax
								13,697,950	13,107,72	21	Gross Sales
											Quitma
								22		9	Number of Taxpayers
								531,106	114,43		Gross Tax
			1					7,587,228	1,634,79	94	Gross Sales

Fiscal Year 2022		Agriculture,	Mining,							
	Total for City	Forestry, Fishing, and Hunting	Quarrying, Oil & Gas Extraction	Utilities	Construction	Manufacturing	Wholesale Trade	Retail Trade	Transportation & Warehousing	Information
Raleigh	Oity	and ridining	Oil & Gas Extraction						Wateriousing	
Number of Taxpayers	46							27	,	
Gross Tax	1,300,382							933,417		
Gross Sales	18,866,501							13,624,146		
Raymond	10,000,001							10,021,110		
Number of Taxpayers	45							26	:	
Gross Tax	1,332,983							904,071		
Gross Sales	19,067,657							12,936,575		
Renova	19,007,037							12,930,373	•	
Number of Taxpayers	12							4		
Gross Tax	370,747							179,265		
Gross Sales										
	5,422,729							2,560,935	•	
Richland										
Number of Taxpayers	376				35		62	118		
Gross Tax	45,340,146				1,413,719		16,887,471	14,159,335		
Gross Sales	689,883,650				20,195,993	24,377,232	264,830,147	204,136,520	678,947	
Richton										
Number of Taxpayers	64					8		35		
Gross Tax	2,062,377					56,782		1,474,419)	
Gross Sales	29,563,156					811,169		21,121,728	!	
Ridgeland										
Number of Taxpayers	1,487		5		98	67	134	676	i	24
Gross Tax	96,682,089		597,248		2,242,690	1,216,109	5,036,793	57,593,837	•	2,779,972
Gross Sales	1,454,651,962		8,532,111		32,133,378	30,562,022	72,104,603	882,753,727	•	39,713,888
Rienzi										
Number of Taxpayers	7									
Gross Tax	210,660									
Gross Sales	3,009,434									
Ripley										
Number of Taxpayers	277				12	17	13	148	,	
Gross Tax	9,447,398				143,336	45,939	337,153	6,652,944	ŀ	
Gross Sales	143,720,642				2,048,016	656,272	7,015,314	101,180,424	ŀ	
Rolling Fork										
Number of Taxpayers	65						4	35	j	
Gross Tax	2,611,318						695,927	1,426,614		
Gross Sales	66,976,556						38,815,224	20,645,766		
Rosedale										
Number of Taxpayers	35							16	i	
Gross Tax	555,014							455,554		
Gross Sales	8,128,367							6,707,501		
Roxie	2,120,221							-,,,,,,,,,,,,,,,,,,,,,,,,,,,,,,,,,,,,,,		
Number of Taxpayers	9									
Gross Tax	200,907									
Gross Sales	2,870,099									
Ruleville	2,010,033									
	60					,		33	1	
Number of Taxpayers Gross Tax	66 1,456,242					4 7,689	6 92 841	860,304		
Gross Tax Gross Sales							92,841			
	21,497,208					109,844	1,578,712	12,731,399	•	
Sallis										
Number of Taxpayers										
Gross Tax										
Gross Sales										
Saltillo										
Number of Taxpayers	151				9		6	76		
Gross Tax	7,529,330				35,605		183,508	5,040,754		
Gross Sales	131,722,515				508,637	6,835,708	2,690,947	92,369,892	!	
Sandersville										
Number of Taxpayers	39		5					14		
Gross Tax	1,561,279		264,952					820,744		
Gross Sales	22,351,590		3,785,035					11,724,909)	

	Real Estate,	Professional,	Management of	Administrative Support,		Health Care &	Arts,				Fiscal Year 2022
Finance &	Rental &	Scientific, &	Companies &	Waste Management,	Educational	Social	Entertainment,	Accommodations	Other	Public	
Insurance	Leasing	Technical Services	Enterprises	& Remediation Services	Services	Assistance	& Recreation	& Food Services	Services	Administration	n
											Rale
								7			Number of Taxpayers
								118,827			Gross Tax
								1,697,532			Gross Sales
											Raymo
								12			Number of Taxpayers
								238,547			Gross Tax
								3,407,813			Gross Sales
											Reno
											Number of Taxpayers
											Gross Tax
											Gross Sales
											Richla
	24	. 4		8				46	3	7	Number of Taxpayers
	2,497,810	4,566		898,123				1,953,889	5,015,17	8	Gross Tax
	45,534,448			12,909,757				27,912,695			Gross Sales
	-,,			,,,,,				,- ,	,,		Richt
								6			Number of Taxpayers
								134,336			Gross Tax
								1,919,084			Gross Sales
_											Ridgela
7	18			27							Number of Taxpayers
41,125	4,269,390			915,783							Gross Tax
587,500	60,991,288	6,636,947		13,082,618	0	17,69	3 2,822,120	212,492,971	66,721,47	5	Gross Sales
											Rie
											Number of Taxpayers
											Gross Tax
											Gross Sales
											Rip
							4	7 45	2	0	Number of Taxpayers
							0 17,560	1,337,538	355,89	5	Gross Tax
							0 250,859	19,107,689	5,102,01	0	Gross Sales
											Rolling F
								11			Number of Taxpayers
								198,381			Gross Tax
								2,834,015			Gross Sales
											Rosed
								9			Number of Taxpayers
								10,080			Gross Tax
								143,994			Gross Sales
											Ro
											Number of Taxpayers
											Gross Tax
											Gross Sales
											Rulev
								13		5	Number of Taxpayers
								154,562			Gross Tax
								2,208,024	2,605,93		Gross Sales
								_,_00,024	_,500,00		Sa Sa
											Number of Taxpayers
											Gross Tax
											Gross Sales
										•	Sal
	4							21		9	Number of Taxpayers
	453,754							678,968			Gross Tax
	9,975,274							9,699,540	2,318,27	6	Gross Sales
											Sandersv
								5			Number of Taxpayers
								256,702			Gross Tax

Part	Fiscal Year 2022		Agriculture,	Mining,							
Marked Taylogy Marked		Total for	_		Utilities	Construction	Manufacturing	Wholesale	Retail Trade	Transportation &	Information
Martiner of Tocopies 18					Otilities	Construction	Manadataning	Trade	retuii rruuc		illiorillation
Martiner Timpow 10	01:-	City	and numing	Oli & Gas Extraction						warenousing	
Concer 1882-29 28.050		0.4					4	7			
Marche of Hangework											
State Count To County To C											
Mamber of Taupayes Green Tau Green Spites Finance of Taupayes 5 Green Tau Green Spites Green Tau Green Spites Green Tau Green Spites Green Tau G		26,496,493					368,979	524,717	16,952,367		
Color To	Satartia										
Control Total Part Control	Number of Taxpayers										
### Annew of Europeys	Gross Tax										
Mumber of Transpers	Gross Sales										
Grace Tax	Schlater										
Conce Delayer S60,948 S60,949 S60,979	Number of Taxpayers	9							7		
Marchet of Tapageyes 18	Gross Tax	62,158							39,319)	
Number of Taxopyers 18 (Gross Tairs 370.045 (Gross Tairs 6.282.0554 (Gross States 6.282.073 (Gross States 6.282.0	Gross Sales	889,948							563,676	;	
Gross Eac	Scooba										
Gross Eac		18							7		
Comes Sales S.286.356 S.											
Number of Tapogees 4 1											
Number of Tapogvers 4 (19.891.75)		0,200,004							4,104,510		
Gross Tax		4.4					-		0.4		
Gross States 19,801,257											
Number of Taxpayers											
Number of Tarpayers 37 Gross Tax 1,013,483 Gross Tax 1,013,483 I1,550,599 I10 11 11 10 154 Gross Tax 15,00,599 I10 11 11 10 154 Gross Tax 15,00,709 Number of Tarpayers 3,06 Gross Tax 15,00,709 Number of Tarpayers 3,07 Gross Tax 5,00,709 Gross Tax 5,00,709 Number of Tarpayers 4,00,709 Number of Tarpayers 3,00,709 Number of Tarpayers 3,00,709 Number of Tarpayers 4,00,709 Number of Tarpayers 4,00,709 Number of Tarpayers 5,00,709 Number of Tarpayers 1,00,709 Number of Tarpayers 1,000 N		19,691,257					486,348		16,575,126	i	
Gross Tax 1.013.483 14.505.090 14	Seminary										
Gross Sake 14,850,996 totalubia to analytic property of the pr	Number of Taxpayers	37					5		22		
Number of Taxpayers 300	Gross Tax	1,013,483					11,353		840,184	ļ.	
Number of Tarpayers 306 Gross Tax 16,367,484 Gross Sake 237,196,225 Ammont Number of Tarpayers 67 Gross Sake 78,019,426 Ammont Number of Tarpayers 33 Gross Tax 393,206 Gross Sake 5,562,773 Ambor of Tarpayers 45 Gross Sake 8,426,536 Number of Tarpayers 44 Gross Sake 8,426,536 Number of Tarpayers 44 Gross Sake 8,426,536 Number of Tarpayers 44 Gross Tax 167,033 Gross Sake 8,426,536 Number of Tarpayers 44 Gross Tax 167,033 Gross Sake 8,426,536 Number of Tarpayers 44 Gross Tax 167,033 Gross Sake 8,426,536 Number of Tarpayers 44 Gross Tax 167,033 Gross Sake 8,426,536 Number of Tarpayers 44 Gross Tax 167,033 Gross Sake 8,426,536 Number of Tarpayers 44 Gross Tax 167,033 Gross Sake 8,426,536 Number of Tarpayers 44 Gross Tax 167,033 Gross Sake 8,426,536 Number of Tarpayers 44 Gross Sake 8,426,536 Number of Tarpayers 44 Gross Tax 467,033 Gross Sake 8,426,536 Gross Tax 467,033 Gross Sake 8,426,536 Gross Sake	Gross Sales	14,550,999					162,190		12,075,290)	
Gross Tax 16,367,464 73,270 27,405 1,521,249 11,116,986 472,844 Gross Sales 237,196,225 10,467,15 391,506 21,869,784 16,265,1471 6,755,14 14,741 14,7	Senatobia										
Gress Sales 237,186,225	Number of Taxpayers	306				10	0 11	18	154		
Namber of Taxpayers 67	Gross Tax	16,367,484				73,270	27,405	1,521,249	11,116,986	i	472,86
Number of Taxpayers 67 Gross Tax 5,407,827 Gross Sales 78,019,426 110,077 955,250 67,722,400 10,077 955,250 67,722,400 10,077 955,250 67,722,400 110,077 955,250 67,722,400 110,077 955,250 67,722,400 110,077 955,250 67,722,400 18 Gross Tax 393,206 Gross Tax 393,206 Gross Tax 540,184 Number of Taxpayers 55 Gross Tax 3,221,254 Gross Sales 50,188,272 Gross Sales 50,188,272 Gross Tax 540,184 Number of Taxpayers 11 Gross Tax 540,184 Number of Taxpayers 14 Gross Tax 540,184 Number of Taxpayers 14 Gross Tax 540,035 Gross Sales 2,500,235 Gross Sales 164,040 Number of Taxpayers 14 Gross Tax 167,03 Gross Tax 167,03 Gross Sales 164,040 Number of Taxpayers 17 Gross Tax 167,03 Gross Sales 164,040 Number of Taxpayers 164 Number of	Gross Sales	237,196,225				1,046,715	5 391,506	21,869,784	162,051,471		6,755,14
Gross Tax 5,407,827 7,005 15,415 4,740,606 506,863 78,019,426 110,077 955,250 67,722,940 7,283,479 heav Number of Taxpayers 33 Gross Tax 393,206 296,513 296,513 4,547,441 heav Number of Taxpayers 45 6 18 Gross Tax 540,184 409,387 Gross Sales 8,426,508 110,407 840,408 110,407 840,408 110,407 840,408 110,407 840,408 110,407 840,408 110,407 840,408 110,407 840,408 110,407 840,408 110,407 840,408 110,407 840,408 110,407 840,408 110,407 840,408 110,407 840,408 110,407 840,408 110,407 840,408 110,407 840,408 110,407 840,408 110,407 840,408 11	Shannon										
Gross Sales 78,019,426 110,077 955,250 67,722,940 7,263,479 140,070 955,250 67,722,940 7,263,479 140,070 955,250 67,722,940 7,263,479 140,070 955,250 67,722,940 7,263,479 140,070 955,250 67,722,940 7,263,479 140,070 955,250 67,722,940 7,263,479 140,070 955,250 67,722,940 7,263,479 140,070 955,250 67,722,940 7,263,479 140,070 955,250 67,722,940 7,263,479 140,070 955,250 67,722,940 7,263,479 140,070 955,250 67,722,940 7,263,479 140,070 955,250 67,722,940 7,263,479 140,070 955,250 955	Number of Taxpayers	67					4 10	8	32		
Gross Sales 78,019,426 110,077 955,250 67,722,940 7,263,479 140,070 955,250 67,722,940 7,263,479 140,070 955,250 67,722,940 7,263,479 140,070 955,250 67,722,940 7,263,479 140,070 955,250 67,722,940 7,263,479 140,070 955,250 67,722,940 7,263,479 140,070 955,250 67,722,940 7,263,479 140,070 955,250 67,722,940 7,263,479 140,070 955,250 67,722,940 7,263,479 140,070 955,250 67,722,940 7,263,479 140,070 955,250 67,722,940 7,263,479 140,070 955,250 67,722,940 7,263,479 140,070 955,250 955	Gross Tax	5.407.827				7.70	5 15.415	4.740.606	506.363	3	
Number of Taxpayers 33 Gross Tax 393,206 Gross Sales 5,928,773 helby Number of Taxpayers 45 Gross Sales 8,425,508 herman Number of Taxpayers 35 Gross Tax 3,221,254 Gross Sales 5,188,272 herman Number of Taxpayers 35 Gross Tax 3,221,254 Gross Sales 50,188,272 hubuta Number of Taxpayers 11 Gross Sales 50,188,272 hubuta Number of Taxpayers 11 Cross Sales 3,314,268 Number of Taxpayers 11 Cross Sales 3,314,268 Number of Taxpayers 15 Gross Tax 167,033 Gross Tax 167,033 Gross Sales 2,500,235 Hore of Taxpayers 14 Cross Tax 167,033 Gross Sales 3,314,268 Number of Taxpayers 14 Number of Taxpayers 14 Number of Taxpayers 15 Number of Taxpayers 16 Number of Taxpayers 16 Number of Taxpayers 17 Number of Taxpayers 18 Number of Taxpayers 19 Number of Taxpayer											
Number of Taxpayers 33 Gross Tax 393,206 Gross Sales 5,928,773 helby Number of Taxpayers 45 Gross Tax 540,184 Gross Tax 540,184 Herman Number of Taxpayers 35 Gross Sales 6,928,908 herman Number of Taxpayers 35 Gross Tax 3,221,254 Gross Tax 2,1827 Hubuta Number of Taxpayers 11 Gross Tax 2,1827 Gross Tax 2,1827 Gross Tax 2,1827 Gross Tax 3,314,268 Number of Taxpayers 14 Gross Tax 167,033 Gross Sales 2,500,235 Gross Sales 2,500,235 Gross Sales 3,314,268 Number of Taxpayers 14 Number of Taxpayers 15 Gross Tax 167,033 Gross Sales 2,500,235 Gross Sales 3,342,868 Number of Taxpayers 14 Number of Taxpayers 15 Gross Tax 167,033 Gross Sales 2,500,235 Gross Sales 3,500,235 Gross Sales 3,500,235 Gross Sales 4,500,235 Gross Tax 167,033 Gross Sales 4,500,235 Gross Tax 167,033 Gross Sales 5,500,235 Gross Tax 167,033 Gross Sales 6,500,235 Gross Tax 167,033 Gross Sales 8,500,235 Gross Tax 167,033 Gross Tax 167,034 Gross Ta		7 0,0 10, 120				,	. 000,200	01,122,010	7,200,170		
Gross Tax 393,206 Gross Sales 5,928,773 herby Number of Taxpayers 45 Gross Tax 540,194 Gross Sales 8,426,508 11,544 409,387 Herman Number of Taxpayers 35 Gross Tax 3,221,254 Gross Sales 50,188,272 hubuta Number of Taxpayers 11 Gross Tax 231,827 Gross Sales 3,314,288 Huqualak Number of Taxpayers 17 Gross Sales 3,314,288 Huqualak Number of Taxpayers 14 Gross Tax 231,827 Gross Sales 3,314,288 Huqualak Number of Taxpayers 14 Gross Tax 167,033 Gross Sales 2,500,235 Gross Tax 167,033 Gross Sales 3,500,235 Huqualak Number of Taxpayers 14 Gross Tax 167,033 Gross Sales 2,500,235 Huqualak Number of Taxpayers 14 Gross Tax 167,033 Gross Sales 3,500,235 Huqualak Number of Taxpayers Gross Sales 4,500,235 Huqualak Number of Taxpayers Gross Sales Huqualak Number of Taxpayers Gross Sales Huqualak Number of Taxpayers Gross Sales Gross Sales Huqualak Number of Taxpayers Gross Sales Huqualak Number of Taxpayers Gross Sales Huqualak Number of Taxpayers Gross Tax Gross Sales Huqualak Number of Taxpayers Gross Tax Gross Sales Huqualak Number of Taxpayers Gross Tax		33							1.9		
Gross Sales 5,928,773 Number of Taxpayers 45 Gross Tax 540,184 Gross Sales 8,426,508 Number of Taxpayers 35 Gross Tax 3,221,284 Gross Sales 50,188,272 Number of Taxpayers 11 Gross Tax 231,827 Gross Sales 3,314,268 Number of Taxpayers 11 Gross Tax 21,827 Gross Sales 3,314,268 Number of Taxpayers 14 Number of Taxpayers 15 Gross Tax 167,033 Gross Sales 2,550,235 Gross Tax 167,033 Gross Sales 2,550,235 Gross Tax 167,033 Gross Sales 3,314,268 Number of Taxpayers 14 Number of Taxpayers 15 Gross Tax 167,033 Gross Sales 167,033 Gross Sales 167,033 Gross Sales 167,033 Gross Sales 167,033 Gross Tax 167,033 Gross Tax 167,033 Gross Tax 167,034 Gross Sales Number of Taxpayers Gross Tax Gross Tax Gross Sales Number of Taxpayers Gross Tax Gross Tax Gross Tax Gross Tax Gross Tax Gross Tax Gross Sales Number of Taxpayers Gross Tax											
Number of Taxpayers 45 Gross Tax 540,184 Gross Sales 8,426,508 herman Number of Taxpayers 35 Gross Tax 3,221,254 Gross Sales 50,188,272 hubuta Number of Taxpayers 11 Gross Tax 231,227 Gross Sales 3,314,268 Number of Taxpayers 11 Gross Tax 231,227 Gross Sales 3,314,268 Number of Taxpayers 14 Gross Tax 167,033 Gross Sales 2,500,235 Gross Sales 2,500,235 Gross Sales 3,314,268 Number of Taxpayers 14 Gross Tax 167,033 Gross Sales 3,504,268 Number of Taxpayers 14 Gross Tax 167,033 Gross Sales 3,504,268 Number of Taxpayers 14 Gross Tax 167,033 Gross Sales 2,500,235 Gross Sales 3,504,268 Number of Taxpayers Gross Tax											
Number of Taxpayers 45 Gross Tax 540,184 Gross Sales 8,426,508 11,544 409,387 Annual 409,387 Ann		5,928,773							4,547,441		
Gross Tax 540,184 Gross Sales 8,426,508 164,914 6,557,987 herman Number of Taxpayers 35 Gross Tax 3,221,254 Gross Tax 231,827 Number of Taxpayers 11 Gross Tax 231,827 Gross Sales 3,314,268 Number of Taxpayers 14 Gross Tax 167,033 Gross Sales 2,500,235 Houte of Taxpayers 14 Gross Tax 167,033 Gross Sales 2,500,235 Gross Tax 167,033 Gross Sales 3,314,268 Number of Taxpayers 14 Gross Tax 167,033 Gross Sales 2,500,235 Gross Sales 3,500,235 Houte of Taxpayers 14 Gross Tax 167,033 Gross Sales 2,500,235 Houte of Taxpayers 14 Gross Tax 167,033 Gross Sales 2,500,235 Houte of Taxpayers 14 Gross Tax 167,033 Gross Sales 2,500,235 Houte of Taxpayers 14 Gross Tax 167,033 Gross Sales 2,500,235 Houte of Taxpayers 14 Houte of Taxpaye											
Gross Sales 8,426,508 164,914 6,557,997 herman Number of Taxpayers 35 20 Gross Tax 3,221,254 973,803 Gross Sales 50,188,272 15,100,407 hubuta 8 8 Number of Taxpayers 11 8 Gross Tax 231,827 134,944 Gross Sales 3,314,268 1,927,777 huqualak 7 7 Number of Taxpayers 14 7 Gross Tax 167,033 129,904 Gross Tax 1,966,301 Idon Number of Taxpayers 1 Gross Tax Gross Tax 1,966,301 Wire City Number of Taxpayers 1 Gross Tax 1 1 Wire City Number of Taxpayers 1 Gross Tax 1 1											
Number of Taxpayers 35 Gross Tax 3.221,254 Gross Sales 50,188,272 hubuta Number of Taxpayers 11 Gross Tax 231,827 Gross Sales 3,314,268 huqualak Number of Taxpayers 14 Gross Tax 167,033 Gross Sales 2,500,235 iddon Number of Taxpayers Gross Tax Gross Sales 3,314,268 huqualak Number of Taxpayers 14 Gross Tax 167,033 Gross Sales 2,500,235 iddon Number of Taxpayers Gross Tax	Gross Tax	540,184						11,544	409,387	•	
Number of Taxpayers 35 Gross Tax 3,221,254 Gross Sales 50,188,272 hubuta Number of Taxpayers 11 Gross Tax 231,827 Gross Sales 3,314,268 huqualak Number of Taxpayers 14 Gross Tax 167,033 Gross Sales 2,500,235 iddon Number of Taxpayers Gross Tax Gross Sales 2,500,235 iddon Number of Taxpayers Gross Tax Gross Sales Gross Tax Gross Sales Gross Tax	Gross Sales	8,426,508						164,914	6,557,987	•	
Gross Tax 3,221,254 Gross Sales 50,188,272 hubuta Number of Taxpayers 11 Gross Tax 231,827 Gross Sales 3,314,268 huqualak Number of Taxpayers 14 Gross Tax 167,033 Gross Sales 2,500,235 idon Number of Taxpayers Gross Tax Gross Tax Gross Sales ilver City Number of Taxpayers Gross Tax	Sherman										
Gross Sales 50,188,272 hubuta Number of Taxpayers 11 Gross Tax 231,827 Gross Sales 3,314,268 hutuqualak Number of Taxpayers 14 Gross Tax 167,033 Gross Sales 2,500,235 don Number of Taxpayers Gross Tax Gross Tax Gross Sales Gross Sales Gross Sales Gross Sales Gross Tax	Number of Taxpayers	35							20	1	
Number of Taxpayers 11 Gross Tax 231,827 Gross Sales 3,314,268 Number of Taxpayers 14 Gross Tax 167,033 Gross Sales 2,500,235 idon Number of Taxpayers Gross Tax	Gross Tax	3,221,254							973,803	3	
Number of Taxpayers 11 Gross Tax 231,827 Gross Sales 3,314,268 huqualak Number of Taxpayers 14 Gross Tax 167,033 Gross Sales 2,500,235 idon Number of Taxpayers Gross Tax Gross Tax Gross Tax Gross Tax Gross Tax Gross Tax Gross Sales iliver City Number of Taxpayers Gross Tax Gross Tax	Gross Sales	50,188,272							15,100,407		
Gross Tax 231,827 Gross Sales 3,314,268 huqualak Number of Taxpayers 14 Gross Sales 2,500,235 idon Number of Taxpayers Gross Tax Gross Sales Gross Sales Gross Sales Gross Sales Gross Sales Gross Sales Gross Tax Gross Sales Gross Tax Gross Sales Gross Tax	Shubuta										
Gross Tax 231,827 Gross Sales 3,314,268 huqualak Number of Taxpayers 14 Gross Sales 2,500,235 idon Number of Taxpayers Gross Tax Gross Sales Gross Sales Gross Sales Gross Sales Gross Sales Gross Tax Gross Sales Gross Tax Gross Sales Gross Tax Gross Sales Gross Tax	Number of Taxpayers	11							8	;	
Gross Sales 3,314,268 huqualak Number of Taxpayers 14 Gross Tax 167,033 Gross Sales 2,500,235 idon Number of Taxpayers Gross Tax Gross Sales iliver City Number of Taxpayers Gross Tax Gross Tax Gross Tax											
huqualak 7 Number of Taxpayers 14 Gross Tax 167,033 Gross Sales 2,500,235 idon 1,966,301 Number of Taxpayers Gross Tax Gross Sales Gross Tax ilver City Number of Taxpayers Gross Tax Gross Tax	Gross Sales										
Number of Taxpayers 14 Gross Tax 167,033 Gross Sales 2,500,235 idon 1,966,301 Number of Taxpayers 6 Gross Tax 6 Gross Sales 6 idver City Number of Taxpayers Gross Tax 6	Shuqualak										
Gross Tax 167,033 Gross Sales 2,500,235 idon Number of Taxpayers Gross Tax Gross Sales iliver City Number of Taxpayers Gross Tax Gross Tax		14							7		
Gross Sales 2,500,235 idon Number of Taxpayers Gross Tax Gross Sales idiver City Number of Taxpayers Gross Tax											
Number of Taxpayers Gross Tax Gross Sales iliver City Number of Taxpayers Gross Tax											
Number of Taxpayers Gross Tax Gross Sales ilver City Number of Taxpayers Gross Tax		2,500,235							1,900,307		
Gross Tax Gross Sales ilver City Number of Taxpayers Gross Tax	Sidon										
Gross Sales ilver City Number of Taxpayers Gross Tax											
Number of Taxpayers Gross Tax											
Number of Taxpayers Gross Tax											
Gross Tax	Silver City										
	Number of Taxpayers										
Gross Sales	Gross Tax										
	Gross Sales										

	Real Estate,	Professional,	Management of	Administrative Support,		Health Care &	Arts,				Fiscal Year 2022
Finance &	Rental &	Scientific, &	Companies &	Waste Management,	Educational	Social	Entertainment,	Accommodations	Other	Public	
Insurance	Leasing	Technical Services	Enterprises	& Remediation Services	Services	Assistance	& Recreation	& Food Services	Services	Administration	1
											Sarc
								16		6	Number of Taxpayers
								298,556	4,96		Gross Tax
								4,265,085	70,90	0	Gross Sales
											Satari
											Number of Taxpayers
											Gross Tax
											Gross Sales
											Schlat
											Number of Taxpayers
											Gross Tax
											Gross Sales
											Scoo
								4			Number of Taxpayers
								42,152			Gross Tax
								602,178			Gross Sales
											Sebastop
								6		5	Number of Taxpayers
								109,766	14,64		Gross Tax
								1,568,086	209,63	1	Gross Sales
											Semina
								4			Number of Taxpayers
								18,828			Gross Tax
								268,973			Gross Sales
							_			_	Senatol
		4					7		2		Number of Taxpayers
		3,363					5,834		470,53		Gross Tax
		48,036					83,340	33,019,920	6,721,89	5	Gross Sales
											Shanno
								5		4	Number of Taxpayers
								23,214	6,01		Gross Tax
								331,633	85,87	6	Gross Sales
											Sha
								6			Number of Taxpayers
								4,232			Gross Tax
								60,463			Gross Sales Shel
								14		4	
								14 12,434	4,12	4	Number of Taxpayers Gross Tax
								177,634	58,96		Gross Sales
								177,034	30,90	3	Sherm
								4			Number of Taxpayers
								81,381			Gross Tax
								1,162,580			Gross Sales
								1,102,300			Shubu
											Number of Taxpayers
											Gross Tax
											Gross Sales
											Shuqual
											Number of Taxpayers
											Gross Tax
											Gross Sales
											Sid
											Number of Taxpayers
											Gross Tax
											Gross Sales
											Silver C
											Number of Taxpayers
											Gross Tax
											Gross Sales

Fiscal Year 2022		Agriculture,	Mining,				Wholesale			
	Total for	Forestry, Fishing,	Quarrying, Oil & Gas Extraction	Utilities	Construction	Manufacturing	Wholesale Trade	Retail Trade	Transportation &	Information
0:h 0h	City	and Hunting	Oil & Gas Extraction						Warehousing	
Silver Creek Number of Taxpayers	9									
Gross Tax	141,255									
Gross Sales	2,042,879									
Slate Springs										
Number of Taxpayers										
Gross Tax										
Gross Sales										
Sledge										
Number of Taxpayers	6							4		
Gross Tax	93,581							71,581		
Gross Sales	1,336,870							1,022,580)	
Smithville										
Number of Taxpayers	17							8	}	
Gross Tax	337,861							227,834	ļ.	
Gross Sales	4,826,583							3,254,767	•	
Snow Lake Shores										
Number of Taxpayers										
Gross Tax										
Gross Sales										
Soso										
Number of Taxpayers	23				5	;		14		
Gross Tax	552,029				163,950)		305,328	3	
Gross Sales	7,908,548				2,342,139			4,384,240		
Southaven	,,-				, , , ,			,		
Number of Taxpayers	1,540	6			74	75	201	675	, 8	1
Gross Tax	107,897,390	21,900			1,522,183		2,181,555	70,786,181		3,420,74
Gross Sales	1,580,743,578	312,862			21,745,465		38,690,195	1,042,201,463		48,867,77
Southwest Mississippi CC	1,360,743,376	312,002			21,745,400	10,724,300	30,090,193	1,042,201,400	194,213	40,007,77
Number of Taxpayers										
Gross Tax										
Gross Sales										
Starkville										
Number of Taxpayers	792	4			35		34	345		1
Gross Tax	47,900,091	374			633,149	452,531	1,657,408	29,148,345		1,932,65
Gross Sales	691,004,097	19,687			9,045,471	6,464,996	24,150,457	422,633,730)	27,609,32
State Line										
Number of Taxpayers	20							14		
Gross Tax	577,160							456,685	i .	
Gross Sales	8,949,617							6,524,072	!	
Stonewall										
Number of Taxpayers	16							6	i	
Gross Tax	341,259							266,669)	
Gross Sales	4,961,523							3,895,951		
Sturgis										
Number of Taxpayers	18							10	1	
Gross Tax	149,703							86,494	ı	
Gross Sales	2,138,611							1,235,629)	
Summit										
Number of Taxpayers	107				6	7	4	60	1	
Gross Tax	3,752,939				72,074		1,413,287	1,630,329		
Gross Sales	63,926,372				1,032,559		28,861,851	24,928,412		
Sumner	00,020,072				.,502,000	331,001	_0,001,001	2.,520,712		
Number of Taxpayers	12							6	:	
Gross Tax	169,146							32,989		
Gross Sales	5,277,621							470,459	,	
Sumrall										
Number of Taxpayers	103				5		6	61		
Gross Tax	5,437,020				28,735		35,321	4,772,545		
Gross Sales	78,485,739				410,499	142,908	895,495	68,600,783	}	

Einanaa 9	Real Estate,	Professional,	Management of	Administrative Support,		Health Care &	Arts,				Fiscal Year 2022
Finance &	Rental &	Scientific, &	Companies &		Educational	Social		Accommodations	Other	Public	
nsurance	Leasing	Technical Services	Enterprises	& Remediation Services	Services	Assistance	& Recreation	& Food Services	Services	Administration	
											Silver Cre
											Number of Taxpayers
											Gross Tax
											Gross Sales
											Slate Sprin
											Number of Taxpayers
											Gross Tax
											Gross Sales
											Sled
											Number of Taxpayers
											Gross Tax
											Gross Sales
											Smithv
								4			Number of Taxpayers
								60,940			Gross Tax
								870,578			Gross Sales
											Snow Lake Shor
											Number of Taxpayers
											Gross Tax
											Gross Sales
											So
											Number of Taxpayers
											Gross Tax
											Gross Sales
											Southav
6	28	28		26	6	16	32	239	10	0 4	Number of Taxpayers
48,819	825,933	182,183		1,126,004	0	(437,745	19,806,606	4,073,08	0 119,672	Gross Tax
697,420	12,653,423	2,602,614		16,085,775	0	(6,253,497	282,951,520	58,186,86	3 1,709,595	Gross Sales
											Southwest Mississippi (
											Number of Taxpayers
											Gross Tax
											Gross Sales
-	45	40		40	-	4,		470	-	0	Starkv
5	15			16	5	13			5		Number of Taxpayers
41,079	512,641			544,819	0	(1,100,67		Gross Tax
586,846	7,323,440	1,740,843		7,783,128	0	(487,960	152,062,734	15,723,94	7	Gross Sales
											State Li
											Number of Taxpayers
											Gross Tax
											Gross Sales
											Stonew
										4	Number of Taxpayers
									8,10	3	Gross Tax
										2	Gross Sales
									115,75		
									115,75		Stur
									115,75		
									115,75		Number of Taxpayers
									115,75		Number of Taxpayers Gross Tax
									115,75		Number of Taxpayers Gross Tax Gross Sales
								,.			Number of Taxpayers Gross Tax Gross Sales Sum
								11		9	Number of Taxpayers Gross Tax Gross Sales Sum Number of Taxpayers
								114,986	234,47	9	Number of Taxpayers Gross Tax Gross Sales Sumi Number of Taxpayers Gross Tax
										9	Number of Taxpayers Gross Tax Gross Sales Sum Number of Taxpayers
								114,986	234,47	9	Number of Taxpayers Gross Tax Gross Sales Sum Number of Taxpayers Gross Tax Gross Sales
								114,986	234,47	9	Number of Taxpayers Gross Tax Gross Sales Sum Number of Taxpayers Gross Tax Gross Sales
								114,986	234,47	9	Number of Taxpayers Gross Tax Gross Sales Sumi Number of Taxpayers Gross Tax Gross Sales Sumi
								114,986	234,47	9	Number of Taxpayers Gross Sales Sum Number of Taxpayers Gross Tax Gross Sales Sum Number of Taxpayers
								114,986	234,47	9	Gross Tax Gross Sales Sumi Number of Taxpayers Gross Tax Gross Sales Sumi Number of Taxpayers Gross Tax Gross Sales Sumi Number of Taxpayers Gross Tax
								114,986	234,47 3,349,61	9	Number of Taxpayers Gross Tax Gross Sales Sum Number of Taxpayers Gross Tax Gross Sales Sumi Number of Taxpayers Gross Tax Gross Tax Gross Tax Gross Sales
								114,986 1,642,664	234,47 3,349,61	9 3 3	Number of Taxpayers Gross Tax Gross Sales Sumi Number of Taxpayers Gross Tax Gross Sales Sumi Number of Taxpayers Gross Tax Gross Tax Gross Sales Gross Tax Gross Sales

Fiscal Year 2022		Agriculture,	Mining,							
	Total for	Forestry, Fishing,	Quarrying,	Utilities	Construction	Manufacturing	Wholesale	Retail Trade	Transportation &	Information
	City	and Hunting	Oil & Gas Extraction	Otilities	Construction	Manadadanig	Trade	retail frauc	Warehousing	mormation
0 4	City	and numing	Oil & Gas Extraction						warenousing	
Sunflower	00							40		
Number of Taxpayers	22							13		
Gross Tax	183,271							144,631		
Gross Sales	2,688,522							2,066,163		
Sylvarena										
Number of Taxpayers										
Gross Tax										
Gross Sales										
Taylor										
Number of Taxpayers	17							5		
Gross Tax	182,910							53,439		
Gross Sales	2,612,994							763,411		
Taylorsville										
Number of Taxpayers	58					5		28		
Gross Tax	1,799,343					32,440		1,303,887		
Gross Sales	32,423,515					463,423		24,473,367		
	32,423,313					403,423		24,473,307		
Tchula										
Number of Taxpayers	28							16		
Gross Tax	375,413							279,944		
Gross Sales	5,519,685							4,133,244		
Terry										
Number of Taxpayers	72				5	8	9	30		
Gross Tax	1,410,246				10,101	6,234	54	1,010,055		
Gross Sales	22,287,631				144,297	89,063	772	16,570,621		
Thaxton										
Number of Taxpayers	11							5		
Gross Tax	242,357							176,594		
Gross Sales	3,462,244							2,522,776		
The Univ. of Mississippi										
Number of Taxpayers	25									
Gross Tax	1,942,082									
Gross Sales	27,744,023									
Tishomingo	21,111,020									
Number of Taxpayers	31							19		
Gross Tax	1,428,745							1,269,839		
Gross Sales	20,506,202							18,236,123		
Toccopola										
Number of Taxpayers	4									
Gross Tax	45,156									
Gross Sales	645,088									
Tremont										
Number of Taxpayers	14							5		
Gross Tax	162,937							126,098		
Gross Sales	2,343,976							1,816,217		
Tunica										
Number of Taxpayers	98				5	6		57		
Gross Tax	2,121,884				88,517			1,567,105		
Gross Sales	31,054,680				1,264,530			22,981,436		
Tupelo	,. 5 ,,000				,,_5,,,,,,,,,,,,,,,,,,,,,,,,,,,,,,,,,,,	,		,50.,.00		
Number of Taxpayers	1,930				98	118	153	832	11	1
Gross Tax	138,294,372				1,872,650		9,044,659	90,291,708		4,751,90
Gross Sales	2,119,559,837				26,753,671	30,958,788	171,138,601	1,379,201,066	278,491	67,884,37
Tutwiler										
Number of Taxpayers	14							8		
Gross Tax	369,621							275,848		
Gross Sales	5,339,444							3,962,965		
Tylertown										
Number of Taxpayers	134					10	5	64		
Gross Tax	4,406,388					27,416	278,279	3,119,482		
GIOSS TAX	, ,					27,410	210,219	3,119,402		

	Real Estate,	Professional,	Management of	Administrative Support,		Health Care &	Arts,				Fiscal Year 2022
Finance &	Rental &	Scientific, &	Companies &	Waste Management,	Educational	Social	Entertainment,	Accommodations	Other	Public	
Insurance	Leasing	Technical Services	Enterprises	& Remediation Services	Services	Assistance	& Recreation	& Food Services	Services	Administration	ı
											Sunflow
											Number of Taxpayers
											Gross Tax
											Gross Sales
											Sylvarer
											Number of Taxpayers
											Gross Tax
											Gross Sales
											Tayl
								6			Number of Taxpayers
								56,639			Gross Tax
								809,122			Gross Sales
											Taylorsvi
								9		6	Number of Taxpayers
								160,258	141,04	7	Gross Tax
								2,289,396	2,835,73	3	Gross Sales
											Tchu
								7			Number of Taxpayers
								24,914			Gross Tax
								355,907			Gross Sales
											Ter
								9		4	Number of Taxpayers
								31,425	79,43	0	Gross Tax
								448,924	1,134,71		Gross Sales
								,	.,,.		Thaxt
											Number of Taxpayers
											Gross Tax
											Gross Sales
											The Univ. of Mississip
		5						5			Number of Taxpayers
		1,442,464						332,595			Gross Tax
		20,606,633						4,751,354			Gross Sales
											Tishomin
								4			Number of Taxpayers
								24,665			Gross Tax
								352,358			Gross Sales
											Тоссоро
											Number of Taxpayers
											Gross Tax
											Gross Sales
											Tremo
								4			Number of Taxpayers
								8,925			Gross Tax
								127,504			Gross Sales
								127,304			
										•	Tuni
								15		6	Number of Taxpayers
								248,653	5,84		Gross Tax
								3,552,185	127,92	2	Gross Sales
											Tup
15	4	6 49		29	9	2	7 49	326	14	3	Number of Taxpayers
222,140	2,058,66	6 319,594		808,237	0	2,30	7 302,469	18,447,685	5,767,17	6	Gross Tax
3,216,319	36,000,27	6 4,565,627		11,546,245	0	32,95	4,320,979	263,538,354	87,225,14	2	Gross Sales
											Tutwi
								5			Number of Taxpayers
								4,415			Gross Tax
								63,071			Gross Sales
								03,071			Tylerto
										0	
		4					5			3	Number of Taxpayers
		2,232					2,114		86,89		Gross Tax
		31,889					30,202	7,819,322	1,241,33		Gross Sales

Fiscal Year 2022		Agriculture,	Mining,							
	Total for	Forestry, Fishing,	Quarrying,	Utilities	Construction	Manufacturing	Wholesale Trade	Retail Trade	Transportation &	Information
	City	and Hunting	Oil & Gas Extraction				Haue		Warehousing	
Union										
Number of Taxpayers	60					6		28		
Gross Tax	1,601,498					11,217		1,152,246		
Gross Sales	22,878,538					160,247		16,460,659		
Utica										
Number of Taxpayers	32							13		
Gross Tax	448,151							331,667		
Gross Sales	6,628,489							4,964,422		
Vaiden	0,020,100							1,001,122		
Number of Taxpayers	36							17		
Gross Tax	533,166							434,045		
Gross Sales								6,202,548		
	7,618,548							6,202,546		
Vardaman	20									
Number of Taxpayers	32							20		
Gross Tax	839,087							700,951		
Gross Sales	12,832,121							10,579,064		
Verona										
Number of Taxpayers	64				7		6			
Gross Tax	1,402,616				39,555		140,922	933,154		
Gross Sales	20,196,528				565,070	100,690	2,068,052	13,435,051		
Vicksburg										
Number of Taxpayers	878	4	4		50	51	59	401		
Gross Tax	46,223,777	0	73,336		648,972	353,014	864,322	29,543,609		
Gross Sales	691,604,935	0	1,047,659		9,277,593	5,043,055	17,450,560	447,985,415		
Walls										
Number of Taxpayers	35							17		
Gross Tax	653,408							446,140		
Gross Sales	9,338,109							6,377,139		
Walnut										
Number of Taxpayers	46							30		
Gross Tax	1,670,329							1,332,676		
Gross Sales	23,897,787							19,055,993		
Walnut Grove	20,001,101							10,000,000		
Number of Taxpayers	18							11		
Gross Tax	333,709							222,582		
Gross Sales	4,949,422							3,361,890		
	4,949,422							3,361,690		
Walthall										
Number of Taxpayers	4									
Gross Tax	185,790									
Gross Sales	2,654,136									
Water Valley										
Number of Taxpayers	133				6			72		
Gross Tax	3,197,255				27,374			2,368,366		
Gross Sales	45,914,737				391,060	455,287		33,934,324		
Waveland										
Number of Taxpayers	253				31	19	13	97		
Gross Tax	17,708,621				229,067	120,657	97,439	14,764,923		
Gross Sales	258,154,017				3,294,109	1,723,671	1,391,984	215,868,237		
Waynesboro										
Number of Taxpayers	311				13	3 20	21	161		
Gross Tax	13,144,822				154,682	2 70,373	332,364	9,217,111		
Gross Sales	197,850,517				2,209,740	1,109,490	9,005,555	137,377,725		
Webb										
Number of Taxpayers	17							9		
Gross Tax	413,249							293,585		
Gross Sales	7,994,461							4,693,389		
Weir	1,004,40 I							7,033,309		
	^									
Number of Taxpayers	6							440.050		
Gross Tax	163,576							118,359		
Gross Sales	2,336,804							1,690,838		

	Real Estate,	Professional,	Management of	Administrative Support,		Health Care &	Arts,				Fiscal Year 2022
Finance &	Rental &	Scientific, &	Companies &	Waste Management,	Educational	Social	Entertainment,	Accommodations	Other	Public	
Insurance	Leasing	Technical Services	Enterprises	& Remediation Services	Services	Assistance	& Recreation	& Food Services	Services	Administration	n
											Uni
								6		7	Number of Taxpayers
								132,591	76,06	5	Gross Tax
								1,894,154	1,086,64	9	Gross Sales
											Ut
								8			Number of Taxpayers
								14,494			Gross Tax
								207,052			Gross Sales
											Vaid
								13			Number of Taxpayers
								31,354			Gross Tax
								447,919	137,61	4	Gross Sales
											Vardam
								5			Number of Taxpayers
								69,075			Gross Tax
								986,792			Gross Sales
											Verd
								6		6	Number of Taxpayers
								45,455			Gross Tax
								649,356	538,08	2	Gross Sales
											Vicksb
6	11			10			7 16				Number of Taxpayers
80,685	293,769			140,221		158			1,570,88		Gross Tax
1,152,649	4,418,435	5 597,245		2,003,154		2,26	1 2,159,486	134,744,670	22,441,18	9	Gross Sales
											Wa
								5			Number of Taxpayers
								5,444			Gross Tax
								77,777			Gross Sales
											Wali
								8			Number of Taxpayers
								171,046			Gross Tax
								2,443,516			Gross Sales
											Walnut Gro
											Number of Taxpayers
											Gross Tax
											Gross Sales
											Walti
											Number of Taxpayers
											Gross Tax
											Gross Sales
								24	10	n	Water Val Number of Taxpayers
							141				Gross Tax
							2,02				Gross Tax Gross Sales
							2,02	J,2J8,UJJ	1, 131,01	-	Wavela
	11	. 5					6	i 44	11	a	Number of Taxpayers
	129,073						1,660				Gross Tax
	2,055,129						23,716				Gross Sales
	2,000,129	, 190,039					23,710	. 21,007,490	3,709,395	•	Waynesb
				4				40	20	8	Number of Taxpayers
								1 660 020			
				102,818				1,660,029			Gross Tax Gross Sales
				1,468,827				23,714,705	5,489,14	J	
											Number of Taypayors
								4 220			Number of Taxpayers
								4,336			Gross Tax
								61,941			Gross Sales
											N of Townson
											Number of Taxpayers
											Gross Tax
											Gross Sales

Fiscal Year 2022		Agriculture,	Mining,							
	Total for	Forestry, Fishing,	Quarrying,	Utilities	Construction	Manufacturing	Wholesale	Retail Trade	Transportation &	Information
	City	and Hunting	Oil & Gas Extraction			3	Trade		Warehousing	
Wesson	,	_								
Number of Taxpayers	53						6	26	i	
Gross Tax	1,142,532						35,948	804,780		
Gross Sales	16,501,647						513,549	11,540,358		
West	10,501,047						313,349	11,540,550	'	
Number of Taxpayers	_									
. ,	50,000									
Gross Tax	52,900									
Gross Sales	755,714									
West Point										
Number of Taxpayers	346				18	19	18	145	i	
Gross Tax	14,367,123				247,946	149,897	142,380	9,547,033	i	
Gross Sales	211,828,579				3,542,089	2,141,385	2,040,507	142,831,796	i	
Wiggins										
Number of Taxpayers	221				14	11	8	108	i	
Gross Tax	13,906,420				247,772	145,872	213,005	10,456,098	1	
Gross Sales	209,172,292				3,539,594	4,132,402	3,239,844	157,636,551		
Winona										
Number of Taxpayers	169				9	12	10	72		
Gross Tax	5,860,671				44,878	134,659	370,029	3,037,801		
Gross Sales	96,099,510				641,113		8,088,891	44,089,726		
Winstonville						,- ,, -	7,117,11	,,,,,		
Number of Taxpayers	5									
Gross Tax	20,243									
Gross Sales	289,185									
Woodland	209,100									
								ـ		
Number of Taxpayers	700.070							5		
Gross Tax	703,870							404,622		
Gross Sales	14,186,147							9,910,643	i	
Woodville										
Number of Taxpayers	67				4	4		41		
Gross Tax	1,886,765				9,752	9,647		1,342,341		
Gross Sales	29,686,530				139,316	137,812		21,244,204		
Yazoo City										
Number of Taxpayers	367				23	17	25	165	i	
Gross Tax	12,987,748				78,067	156,473	831,141	8,551,747		
Gross Sales	215,402,458				1,261,473	2,970,691	31,748,407	131,242,051		
Total For Cities										
Number of Taxpayers	56,525	152	143	237	3,199	2,980	4,391	25,476	321	413
Gross Tax	\$3,029,903,308	\$1,258,244	\$4,826,683	\$69,905,433	\$57,005,776	\$46,606,690	\$172,943,720	\$1,908,719,131	\$2,843,204	\$110,627,410
Gross Sales	\$45,614,590,888	\$22,512,441	\$68,955,952	\$998,741,321	\$822,088,561	\$741,331,553	\$3,089,827,937	\$28,801,552,187	\$41,216,027	\$1,580,391,812
Non City										
Number of Taxpayers	37,081	264	469	505	8,077	2,775	4,407	10,839	254	701
Gross Tax	\$905,214,671	\$1,082,564	\$6,996,631	\$15,329,662	\$235,745,487	\$29,757,941	\$118,316,808	\$253,389,317		\$87,029,319
Gross Sales	\$16,223,369,422	\$16,371,546	\$120,321,177	\$219,015,075			\$1,976,357,099	\$3,845,171,904		\$1,244,197,534
Total For State	ψ10,220,000, 1 22	ψ10,571,540	Ψ120,021,177	ψ <u>ε</u> 10,010,010	ψο,οο - ,οοο,σ 4 ο	ψ-00,100,100	ψ1,010,001,000	ψο,ο-το, 17 1,904	ψ-τυ,000,727	ψ1,277,101,00 4
	02 600	440	040	740	14 070	E 7FF	0.700	20.045	F7F	4 444
Number of Taxpayers	93,606	416	612	742	11,276		8,798	36,315		1,114
Gross Tax	\$3,935,117,978	\$2,340,808	\$11,823,313	\$85,235,095	\$292,751,263		\$291,260,528	\$2,162,108,448		\$197,656,729
Gross Sales	\$61,837,960,309	\$38,883,987	\$189,277,128	\$1,217,756,396	\$6,776,669,506	\$1,241,091,263	\$5,066,185,036	\$32,646,724,091	\$82,049,754	\$2,824,589,347

	Real Estate,	Professional,	Management of	Administrative Support,		Health Care &	Arts,				Fiscal Year 2022
Finance &	Rental &	Scientific, &	Companies &	Waste Management,	Educational	Social	Entertainment,	Accommodations	Other	Public	
Insurance	Leasing	Technical Services	Enterprises	& Remediation Services	Services	Assistance	& Recreation	& Food Services	Services	Administration	
											Wesso
								8	7		Number of Taxpayers
								42,776	35,220		Gross Tax
								611,087	503,139		Gross Sales
											Wes
											Number of Taxpayers
											Gross Tax
											Gross Sales
											West Poi
		6		6		4	. 7	68	39		Number of Taxpayers
		1,963		49,391							Gross Tax
		28,049		705,592		0					Gross Sales
		20,010		7 00,002			011,010	01,001,000	0,011,200		Wiggir
	9	6						32	25		Number of Taxpayers
	82,163							1,581,839			Gross Tax
	1,173,764	61,373						22,597,704	6,002,625		Gross Sales
	_										Winon
	5			4				34	13		Number of Taxpayers
	448,168			32,251				919,219			Gross Tax
	15,174,536			460,722				13,131,695	5,690,041		Gross Sales
											Winstonvill
											Number of Taxpayers
											Gross Tax
											Gross Sales
											Woodlan
											Number of Taxpayers
											Gross Tax
											Gross Sales
											Woodvil
								8	4		Number of Taxpayers
								130,102	76,078		Gross Tax
								1,858,604	1,244,314		Gross Sales
											Yazoo Cit
	4					4	. 6	80	27		Number of Taxpayers
	102,831					c	6,711	1,757,645	173,996		Gross Tax
	1,469,007					c	95,865	25,109,208	2,518,067		Gross Sales
											Total For Citie
252	1,042	1,141	20	904	205	535	1,206	9,466	4,305	137	Number of Taxpayers
\$2,879,414	\$38,670,882	\$8,459,895	\$146,018	\$23,896,892	\$6,413	\$193,572	\$8,489,806	\$450,023,368	\$118,012,819	\$4,387,938	Gross Tax
\$41,458,376	\$616,829,923					\$2,765,307					Gross Sales
					•						Non Ci
160	1,196	1,131	12	1,090	72	150	946	1,689	2,250	94	Number of Taxpayers
\$6,385,570	\$60,746,053										Gross Tax
\$94,717,240	\$935,547,349		\$815,552								Gross Sales
+5.,,E+0	\$000,0T7,0T0	Ç.27,004,400	\$0.10,002	Ψ212,117,230	400,4 10	\$ 1,000,000	Ψ02,000,000	ψσ,200,000	ψ.00,010,400	ψ <u>2</u> ,000,70 <u>2</u>	Total For Sta
412	2,238	2,272	32	1,994	277	685	2,152	11155	6,555	224	Number of Taxpayers
\$9,264,984	\$99,416,935				\$11,066				\$145,248,089		Gross Tax
130,175,615	\$1,552,377,272	\$247,959,408	\$2,922,809	\$616,188,457	\$158,087	\$3,832,243	\$174,414,930	\$0,848,100,710	\$2,106,227,262	100,377,007	Gross Sales

Fiscal Year 2022		Agriculture,	Mining,							
1.000.100.2022	Total for	Forestry, Fishing,	Quarrying,	Utilities	Construction	Manufacturing	Wholesale Trade	Retail Trade	Transportation &	Information
	County	and Hunting	Oil & Gas Extraction						Warehousing	
Adams		3								
Number of Taxpayers	1,107	10	43		67	53	64	436	7	,
Gross Tax	39,250,749		402,281		2,597,175	1,338,689		22,640,965		1,216,236
Gross Sales	611,118,598		5,818,215		59,447,597	19,128,397		345,190,209		17,374,79
Alcorn	011,110,000	100,400	0,010,210		00,141,001	10,120,007	27,174,001	040, 100,200	002,000	17,074,70
Number of Taxpayers	951			7	67	63	76	442	6	
Gross Tax	46,988,874			1,068,001	3,063,759			31,297,829		1,126,31
Gross Sales						697,759				
	735,147,022			15,257,155	77,620,125	10,016,405	42,320,650	465,901,145	875,868	16,090,17
Amite	0.40	_		-		45	40	404		
Number of Taxpayers	242			7	31	15		104		
Gross Tax	4,504,864	7,449		124,532	442,568	52,849		2,739,938		
Gross Sales	69,653,303	106,414		1,779,025	9,982,246	814,439	5,712,605	39,540,839		
Attala										
Number of Taxpayers	459			10		24		208		
Gross Tax	15,609,469			320,664	1,281,167	234,670		10,283,643		
Gross Sales	243,615,318			4,580,915	31,213,665	3,402,915	5,851,444	151,808,617	109,493	
Benton										
Number of Taxpayers	123				9	12	11	72		
Gross Tax	1,705,933				207,420	40,811	555	1,153,243		
Gross Sales	26,291,865				4,771,663	583,609	7,932	16,503,598		
Bolivar										
Number of Taxpayers	1,039	4		12	73	49	130	439		7
Gross Tax	32,446,437	76,281		722,888	2,576,434	1,257,474	1,076,400	19,154,379		1,412,808
Gross Sales	542,998,672	1,428,170		10,326,974	57,813,987	21,889,004	47,517,515	293,293,227		20,182,977
Calhoun										
Number of Taxpayers	318	5		10	18	14	15	175		4
Gross Tax	7,424,502	29,794		184,158	549,670	114,806	492,683	5,158,766		284,862
Gross Sales	129,598,266	425,627		2,631,340	11,798,877	1,786,223	22,448,886	77,479,168		4,069,454
Carroll										
Number of Taxpayers	216			6	34	11	14	83		
Gross Tax	2,561,300			42,661	927,991	103,923		1,011,789		
Gross Sales	49,105,141			609,446	25,037,917	1,484,610		14,565,244		
Chickasaw	.,,				.,,.	, - , -		,,,,,		
Number of Taxpayers	448	4		10	34	27	35	222		
Gross Tax	11,851,692			454,706		57,784		7,704,803		466,275
Gross Sales	198,126,613	168		6,495,804	29,717,967	1,062,666		119,887,344		6,661,071
Choctaw	190, 120,013	100		0,433,004	29,717,907	1,002,000	0,000,000	119,007,344		0,001,07
	160			8	15	6	8	74		
Number of Taxpayers	163									
Gross Tax Gross Sales	3,157,609			71,860	811,561	10,611		1,543,020		
	55,435,113			1,026,577	21,465,770	152,534	289,901	22,432,568		
Claiborne	474					•		22		
Number of Taxpayers	174			4	10	6		4 244 777		
Gross Tax	3,101,554			65,353	865,291	807		1,344,777	11,072	
Gross Sales	56,001,466			933,614	24,037,398	11,529	220	19,228,550	158,177	
Clarke										
Number of Taxpayers	317	4	9	7	23			143		
Gross Tax	6,178,836		13,314	234,793		97,288		3,377,809		
Gross Sales	92,845,070	129,769	190,203	3,354,180	7,441,176	1,891,459	1,185,191	48,657,615		
Clay										
Number of Taxpayers	483	4			30	30		199		
Gross Tax	16,631,965				1,257,937	232,272		10,394,291		
Gross Sales	256,695,435	415,989			30,441,982	3,355,660	2,043,621	154,938,499		
Coahoma										
[·	635			13	24	30	42	287	8	6
Number of Taxpayers				565,978	1,174,120	289,799	1,272,299	9,909,353	163,007	991,746
	18,397,157			303,870	.,,.20					
Number of Taxpayers	18,397,157 315,580,549			8,085,393	32,133,667	10,889,343	39,977,330	150,095,975		14,167,796
Number of Taxpayers Gross Tax						10,889,343	39,977,330	150,095,975		14,167,796
Number of Taxpayers Gross Tax Gross Sales			5			10,889,343 35		150,095,975 270	2,328,678	14,167,796
Number of Taxpayers Gross Tax Gross Sales Copiah	315,580,549		5 36,047	8,085,393	32,133,667 64		33		2,328,678	14,167,796 6 633,562

	Real Estate,	Professional,	Management of	Administrative Support,		Health Care &	Arts,				Fiscal Year 2022
Finance &	Rental &	Scientific, &	Companies &	Waste Management,	Educational			Accomodations	Other	Public	
nsurance	Leasing	Technical Services	Enterprises	& Remediation Services	Services	Assistance	& Recreation	& Food Services	Services	Administration	
											Adar
	20			27		11		231	80		Number of Taxpayers
	632,543			281,614		1,898		5,929,424	1,359,642		Gross Tax
	12,975,173	736,175		4,023,059		27,109	3,029,716	84,706,063	19,884,541		Gross Sales
											Alco
6	18			15		8		120	88		Number of Taxpayers
4,698	440,274			182,213		0		5,462,534	1,264,948		Gross Tax
67,121	7,062,576	440,254		2,603,043		0	657,127	78,036,202	18,134,348	3	Gross Sales
							_				Am
		4		6			5		22		Number of Taxpayers
		10,492		5,367			1,617	214,063	242,367		Gross Tax
		149,880		76,671			23,099	3,058,049	3,462,388	3	Gross Sales
	_										Atta
	7			10			6		34		Number of Taxpayers
	97,539			112,293			1,764	1,730,696	761,780		Gross Tax
	1,393,418	109,742		3,111,212			25,204	24,724,235	10,946,445	5	Gross Sales
											Bent
								6	7		Number of Taxpayers
								67,854	83,580)	Gross Tax
								969,346	1,194,007	•	Gross Sales
											Boliv
4	9	13		10	4	8	37	164	68	3	Number of Taxpayers
161,737	282,461	92,791		205,070	0	7,658	91,437	4,304,002	1,015,580)	Gross Tax
2,310,525	4,326,376	1,325,582		2,929,568	0	109,395	1,306,245	61,485,739	16,613,262	2	Gross Sales
											Calho
		4						41	22	2	Number of Taxpayers
		679						436,046	146,470)	Gross Tax
		9,706						6,229,229	2,267,348	3	Gross Sales
											Carr
		5		6				29	19)	Number of Taxpayers
		11,931		97,473				114,318	107,048	3	Gross Tax
		170,447		1,392,472				1,633,115	1,914,524	ŀ	Gross Sales
											Chickasa
	10	4					4	43	37	•	Number of Taxpayers
	26,279	5,554					139	939,218	559,797	,	Gross Tax
	425,419	79,344					1,983	13,417,394	13,101,733	3	Gross Sales
											Chocta
								15	18	3	Number of Taxpayers
								215,722	160,237	,	Gross Tax
								3,081,749	2,311,699)	Gross Sales
											Claibon
				7			6	48	11		Number of Taxpayers
				72,927			182	427,657	67,203	3	Gross Tax
				1,041,813			2,593	6,109,391	960,050)	Gross Sales
											Clar
	4	6		5			4	38	35	i	Number of Taxpayers
	1,600	714,634		8,090			27,854	748,049	253,904	ļ	Gross Tax
	22,853	11,086,586		115,566			397,919	10,686,421	3,627,207	,	Gross Sales
											CI
	4	8		9		5	11	98	45	;	Number of Taxpayers
	11,305	2,174		90,337		0		2,333,006	724,090		Gross Tax
	161,502			1,290,523		0		33,328,650	10,476,005		Gross Sales
											Coahor
	12	12		8			22	111	53	3	Number of Taxpayers
	248,923			198,782			119,149		637,621		Gross Tax
	3,708,433			2,839,740			1,702,132		9,262,194		Gross Sales
	0,700,400	199,093		2,000,740			1,102,102	50,575,014	5,202,194		Copi
4	5	10		11		6	5	92	68	, .	Number of Taxpayers
608	70,329			22,013		0	923	1,983,814	464,099		2 Gross Tax
						0					Gross Tax Gross Sales
8,683	1,004,697	734,458		314,470		1 0	13,186	28,340,194	6,629,979	, 19,100	, 01000 Odleb

Fiscal Year 2022		Agriculture,	Mining,							
	Total for	Forestry, Fishing,	Quarrying,	Utilities	Construction	Manufacturing	Wholesale Trade	Retail Trade	Transportation &	Information
	County	and Hunting	Oil & Gas Extraction						Warehousing	
Covington	-									
Number of Taxpayers	486	6	5	4	48	32	29	234	4	
Gross Tax	15,166,048	4,921	19,031	118,640	1,011,501	131,190	481,179	9,980,669	93,174	
Gross Sales	249,975,151	70,301	271,875	1,694,855	24,182,584	2,119,304	11,784,083	160,745,706	1,331,063	
Desoto										
Number of Taxpayers	4,526	15	5	11	365	306	562	1,832	35	43
Gross Tax	289,254,983	118,263	102,605	6,849,408	20,943,242	3,509,062	11,858,201	174,137,997	111,433	8,152,534
Gross Sales	4,418,370,962	1,689,478	1,465,781	97,848,690	480,376,708	50,185,366	192,428,511	2,566,752,418	1,593,619	116,464,765
Forrest										
Number of Taxpayers	2,349	12	5	12	195	134	158	1,035	19	14
Gross Tax	120,116,746	36,859	209,473	3,512,451	10,113,942	2,822,914	11,009,071	61,924,309	57,639	5,510,471
Gross Sales	1,964,984,369	526,564	3,634,319	50,177,874	248,729,286	40,562,738	210,458,707	973,515,132	823,415	78,721,020
Franklin										
Number of Taxpayers	154	4	4		21	5	7	66	5	4
Gross Tax	3,150,179	5,437	35,312		385,570	3,616	6,904	1,877,966	37,301	522,179
Gross Sales	48,346,737	77,673	522,613		8,795,872	51,662	98,636	26,866,367	532,869	7,459,702
George										
Number of Taxpayers	521	10		6	48	42	29	230		4
Gross Tax	23,952,326	38,000		1,035,355	1,985,320	352,762		15,587,349		537,733
Gross Sales	385,164,253			14,790,787	49,249,800	5,051,807	24,211,202	235,261,781		7,681,895
Greene										
Number of Taxpayers	186	5		5	23	11	12	78		
Gross Tax	4.468.922			116,190		76,216		2,833,545		
Gross Sales	72,298,961	421		1,659,854	16,500,417	2,499,008	481,763	40,581,671		
Grenada	-,,			,,,,,,,,,,,,,,,,,,,,,,,,,,,,,,,,,,,,,,,	,	_,,	,	,		
Number of Taxpayers	721			5	58	48	55	312	4	4
Gross Tax	33,526,696			605,394	1,504,583	335,190		22,343,058		797,276
Gross Sales	537,320,587			8,648,491	34,190,216	5,141,599		347,274,003		11,389,662
Hancock	001,020,001			0,010,101	01,100,210	5, 1 1 1,000	00,000,010	011,211,000	200,000	11,000,002
Number of Taxpayers	1,217	8		7	133	73	57	428	15	6
Gross Tax	48,722,619			1,756,453		458,893		25,603,333		1,436,372
Gross Sales	782,504,229			25,092,187	167,666,125	6,582,956		373,280,238		20,591,605
Harrison					,,	5,555,555	_,,,,,,,_	,	,,.	
Number of Taxpayers	5,766	10	15	15	551	278	335	2,339	53	38
Gross Tax	363,381,314	798	292,697	8,151,071	23,293,003	6,638,443		199,540,141	763,263	10,446,055
Gross Sales	5,608,800,146		4,456,530	116,443,875		105,486,575		3,014,596,717		149,229,358
Hinds	0,000,000,140	11,400	4,400,000	110,440,070	000,200,002	100,400,070	000,000,011	0,014,000,717	11,014,000	140,220,000
Number of Taxpayers	6,838	13	21	16	481	324	1,157	2,623	30	56
Gross Tax	324,603,374		542,526	13,699,579		3,769,648		141,534,240		32,112,246
Gross Sales	5,104,975,435		10,122,671	195,708,275		54,656,295	803,332,371	2,221,483,387		458,746,378
Holmes	0,104,070,400	214,000	10,122,011	100,700,270	010,004,000	04,000,200	000,002,071	2,221,400,007	2,007,104	400,740,070
Number of Taxpayers	389	5	4	13	23	14	25	195		
Gross Tax	7,115,388		91,521	160,782		189,085		4,220,479		
Gross Sales	115,586,283		2,023,404	2,296,890		2,701,217	5,332,356	61,396,147		
	113,360,263	72,525	2,023,404	2,290,090	17,900,713	2,701,217	3,332,330	01,390,147		
Humphreys	242			4	16	11	12	00		4
Number of Taxpayers Gross Tax	212 3,316,676			79,472	16 481,827	11 16,043		1 942 606		305,557
Gross Tax Gross Sales								1,842,606		
	55,680,769			1,135,321	11,665,932	310,942	3,856,201	27,297,177		4,365,107
Issaquena	17						_	0		
Number of Taxpayers	17						5 070	24 000		
Gross Tax	229,076						5,072	31,800		
Gross Sales	5,817,371						212,847	454,290		
Itawamba				_			22	0.0	_	
Number of Taxpayers	514			8		42		216		
Gross Tax	15,996,093			260,852		205,237	442,912	9,676,451		
Gross Sales	264,070,284			3,726,458	61,869,633	3,316,462	7,226,448	144,112,853	682,848	
Jackson										
Number of Taxpayers	3,197		5	9		178		1,369		21
Gross Tax	131,891,076		84,476	2,388,991	12,533,436	1,614,429		78,945,954	58,069	5,349,787
Gross Sales	2,058,639,951	1,134,443	1,956,125	34,128,438	304,414,082	23,114,926	36,903,504	1,173,159,790	829,563	76,425,522

	Real Estate,	Professional,	Management of	Administrative Support,		Health Care &	Arts,				Fiscal Year 2022
Finance &	Rental &	Scientific, &	Companies &	Waste Management,	Educational	Social	Entertainment,	Accomodations	Other	Public	
Insurance	Leasing	Technical Services	Enterprises	& Remediation Services	Services	Assistance	& Recreation	& Food Services	Services	Administration	
											Covingtor
	8			4			10	58	33	3	Number of Taxpayers
	122,065			35,026			179,638	1,536,197	1,007,220)	Gross Tax
	1,743,779			500,377			2,566,252	21,945,671	14,634,443	3	Gross Sales
											Desoto
13	87	96		100	17	32	86	587	327	7 5	Number of Taxpayers
82,221	4,308,841	531,510		2,282,140	0	o	1,111,920	44,220,386	10,435,071	499,183	Gross Tax
1,174,584	64,296,782	7,592,995		32,602,006	0	a	15,884,575	631,719,804	149,149,914	7,131,186	Gross Sales
											Forres
15	45	51		46	15	21	62	347	156	6	Number of Taxpayers
48,295	1,910,383			1,014,649	0				5,295,942		Gross Tax
689,931	28,914,895			14,496,103	0	l a			75,868,761		Gross Sales
											Franklir
							4	14	10)	Number of Taxpayers
							564		39,516		Gross Tax
							8,052		564,516		Gross Sales
							0,002	1,031,328	304,310	,	
	4.4	4		•			_	00	40	1	George
	14			8		4			49		Number of Taxpayers
	20,018			28,722		0			1,019,659		Gross Tax
	285,975	131,184		410,318		0	67,112	32,686,805	14,705,695	5	Gross Sales
											Greene
		5					4		18		Number of Taxpayers
		5,556					86,311		198,204		Gross Tax
		79,368					1,233,012	3,010,054	2,831,490)	Gross Sales
											Grenada
	11	9		11		5	15		70)	Number of Taxpayers
	886,722	15,655		239,958		C	47,282	3,876,852	1,495,304	1	Gross Tax
	13,018,899	223,641		3,427,977		ď	675,463	55,383,607	21,442,257	7	Gross Sales
											Hancock
	51	29		32		13	39	234	81	1 5	Number of Taxpayers
	265,357	177,343		493,524		C	109,125	9,427,304	1,006,795	68,148	Gross Tax
	4,030,003	2,536,985		7,050,350		C	1,558,934	134,671,674	14,461,831	973,546	Gross Sales
											Harrison
17	227	106		106	9	49	165	980	460	10	Number of Taxpayers
403,209	6,588,652	449,449		3,737,232	0	19,449	2,460,729	66,478,620	13,937,630	227,203	Gross Tax
5,760,128	103,543,682	6,420,705		55,352,631	0	277,839	35,153,268	949,694,229	199,318,869	3,245,761	Gross Sales
											Hinds
18	108	187		140	38	40	127	933	507	7 16	Number of Taxpayers
180,815	4,956,116	1,223,426		2,144,863	751	29,685	814,161	36,179,383	11,649,823	805,182	Gross Tax
2,583,076	82,603,374	17,477,511		30,640,895	10,723	424,070	12,210,665	516,841,784	167,648,048	11,505,448	Gross Sales
											Holmes
		6						63	27	7	Number of Taxpayers
		5,596						361,196	639,758		Gross Tax
		79,937						5,159,938	9,205,554		Gross Sales
		70,007						3,100,000	0,200,00		Humphreys
							5	38	10	,	Number of Taxpayers
							1,868		70,309		Gross Tax
							26,687	4,645,856	1,084,868	3	Gross Sales
											Issaquena
											Number of Taxpayers
											Gross Tax
											Gross Sales
											Itawamba
	4	11		8			7	74	49)	Number of Taxpayers
	11,783	54,615		88,256			72,803	1,960,818	412,828	3	Gross Tax
	168,325	780,217		1,260,797			1,040,047	28,011,688	5,909,629)	Gross Sales
											Jackson
9	95	73		69	7	24	86	554	222	2	Number of Taxpayers
140,855	1,049,347	182,111		1,337,733	0	4,824	527,685	20,817,255	4,112,147	7	Gross Tax
		2,601,584	I	20,366,371	0	68,909	7,538,357	297,389,352	58,744,958		Gross Sales

Fiscal Year 2022		Agriculture,	Mining,							
	Total for	Forestry, Fishing,	Quarrying,	Utilities	Construction	Manufacturing	Wholesale Trade	Retail Trade	Transportation &	Information
	County	and Hunting	Oil & Gas Extraction						Warehousing	
Jasper										
Number of Taxpayers	288		7	10	38	19	17	125	i	
Gross Tax	8,372,213		29,112	158,954	1,564,077	513,570	208,322	4,283,265	i	
Gross Sales	140,566,566		415,881	2,270,776	39,516,875	7,878,677	3,424,378	63,406,400	1	
Jefferson										
Number of Taxpayers	137			4	5	10	5	68	i	
Gross Tax	2,006,740			553,549	283,368	9,662	39,058	876,287		
Gross Sales	32,893,071			7,907,843	7,934,500	138,033	557,974	12,824,564		
Jefferson Davis										
Number of Taxpayers	224			5	19	11	11	109	1	
Gross Tax	4,119,456			93,760	916,613	8,270	99,699	2,377,399	1	
Gross Sales	69,236,158			1,339,432	22,912,506	118,150	1,568,195	34,346,645	i	
Jones										
Number of Taxpayers	1,807	8	54	24	193	119	137	748	13	15
Gross Tax	82,763,594	104,547	3,441,650	2,226,889	5,750,400	2,205,855	5,747,735	45,947,101	104,922	2,508,851
Gross Sales	1,303,125,850	1,493,528	50,490,679	31,812,704	129,657,898	40,561,263	94,359,341	705,989,697	1,498,881	35,840,735
Kemper										
Number of Taxpayers	138			4	14	11	10	61		
Gross Tax	2,609,173			64,336	701,630	17,512	72,754	1,460,744		
Gross Sales	50,485,815			919,092	18,876,569	250,176	3,248,700	22,916,986	i	
Lafayette										
Number of Taxpayers	1,561	6		10				583		16
Gross Tax	88,482,923			1,896,750				47,117,577		3,807,793
Gross Sales	1,399,518,519	41,133		27,096,436	251,329,400	13,892,660	21,403,515	701,354,398	546,028	54,397,042
Lamar										
Number of Taxpayers	1,677		8	12				753		15
Gross Tax	101,095,320	7,468	113,849	289,845	4,839,963	1,078,378	1,254,699	72,436,352	66,394	1,070,113
Gross Sales	1,553,314,697	106,688	1,626,417	4,140,650	118,422,862	15,477,583	20,145,626	1,081,680,300	948,479	15,287,322
Lauderdale										
Number of Taxpayers	2,085		4	17				889		18
Gross Tax	108,018,534		22,724	2,579,290				62,488,550		3,588,708
Gross Sales	1,682,886,206		324,623	36,847,006	156,909,587	31,390,042	136,782,242	946,995,880	2,289,441	51,267,256
Lawrence										
Number of Taxpayers	292			6				126		
Gross Tax	5,278,536			106,915				3,083,533		
Gross Sales	82,465,900			1,527,358	16,816,500	640,869	1,716,679	44,243,723	i	
Leake										_
Number of Taxpayers	399			10				184		5
Gross Tax	13,704,985			693,801	753,218			8,928,818		337,769
Gross Sales	211,139,577			9,911,437	16,243,063	2,896,203	13,097,661	131,646,719	<u> </u>	4,825,269
Lee	2.016	10		10	200	201	220	1 220	24	22
Number of Taxpayers	3,016			12				1,330		7.740.004
Gross Tax Gross Sales	178,858,952 2,807,242,523			3,038,591 43,408,442	7,256,642 163,365,330			109,357,633		7,740,884
	2,607,242,523	4,053,663		43,400,442	103,303,330	45,345,246	259,553,311	1,689,523,610	1,000,604	110,584,062
Leflore	870	5		5	55	46	71	407	10	
Number of Taxpayers Gross Tax	35,290,925			1,078,666				20,342,308		
Gross Sales	602,918,208			15,409,509				325,216,917		
Lincoln	002,810,200	007,012		10,409,009	46,730,318	15,132,980	1 3,002,200	323,210,817	2,100,190	
Number of Taxpayers	951	7	11	5	102	65	53	400	4	
Gross Tax	47,838,556		351,593	627,298				29,031,329		
Gross Tax Gross Sales	774,219,908		5,022,758	8,961,407				452,402,160		
Lowndes	,213,300	30,003	5,022,130	3,551,407	70,001,021	-0,100, - 00	00,001,134	702,702,100	10,410	
Number of Taxpayers	1,705	13	4	10	153	95	116	717	16	12
Gross Tax	77,804,327		60,512	2,389,878				45,498,248		2,143,978
Gross Sales	1,245,746,918		864,451	34,141,109				689,300,441		30,628,259
Madison	1,270,170,310	01,109	004,401	0-1, 1-1 1, 109	120,000,040	10,032,497	120,000,027	303,300,441	1,525,124	50,020,238
Number of Taxpayers	3,692	15	10	8	398	185	383	1,505	16	42
Gross Tax	204,359,381		808,578	o 3,115,232				123,020,129		6,867,686
Gross Sales	3,152,022,643		11,562,128	44,503,315			133,178,233	1,836,665,000		98,109,795
UIU33 Jaies	0,102,022,043	122,009	11,302,128	++,503,315	510,404,019	05,551,771	100,170,200	1,000,000,000	866, 100	30,109,790

	Real Estate,	Professional,	Management of	Administrative Support,		Health Care &	Arts,				Fiscal Year 2022
Finance &	Rental &	Scientific, &	Companies &	Waste Management,	Educational	Social		Accomodations	Other	Public	
Insurance	Leasing	Technical Services	Enterprises	& Remediation Services	Services	Assistance	& Recreation	& Food Services	Services	Administration	
							_				Jaspe
							5		22		Number of Taxpayers
							4,426		360,470		Gross Tax
							63,222	7,403,976	5,732,957		Gross Sales
								24	15	:	Jefferso Number of Taxpayers
								90,920	24,294		Gross Tax
								1,298,859	347,053		Gross Sales
								1,290,039	347,033	,	Jefferson Dav
								34	25	;	Number of Taxpayers
								361,878	69,513		Gross Tax
								5,169,687	1,034,072		Gross Sales
								,,	,,.		Jone
4	28	29		28	6	11	36	221	128	5 5	Number of Taxpayers
10,060	510,266			401,893					4,202,049		
143,721	7,944,800	925,447		5,746,605					60,423,858		Gross Sales
											Kempe
								17	14	ļ	Number of Taxpayers
								105,037	102,531		Gross Tax
								1,500,524	1,564,787	,	Gross Sales
											Lafayett
11	28	82		43	7	18	3 40	270	115	5	Number of Taxpayers
15,235	417,426	2,220,489		1,015,512	. 0	17,452	365,319	15,990,490	2,668,259)	Gross Tax
217,648	6,950,545	31,721,278		14,507,319	0	249,314	5,218,844	228,435,576	38,128,971		Gross Sales
											Lama
4	34	41		48	7	19	25	212	114	4	Number of Taxpayers
2,108	1,202,837	228,464		811,487	0	46,697	283,893	13,503,630	3,858,045	1,099	Gross Tax
30,121	27,744,342	3,263,773		11,672,938	0	667,094	4,055,612	192,908,995	55,120,191	15,704	Gross Sales
											Lauderdal
13	46	41		44	9	33	59	307	175	5	Number of Taxpayers
175,571	1,739,271	163,782		831,153	0	12,023	175,611	14,157,206	4,558,751		Gross Tax
2,508,155	33,263,250	2,339,741		11,873,618	0	171,752	2,508,735	202,245,794	65,169,084	ŀ	Gross Sales
											Lawrence
				7			6	36	30)	Number of Taxpayers
				79,970			6,364	593,696	303,946	5	Gross Tax
				1,142,426			90,919	8,481,373	4,542,762	2	Gross Sales
											Leak
	6	5		6				55	35	5	Number of Taxpayers
	78,138	5,238		30,857				1,702,708	432,619)	Gross Tax
	1,116,250	74,828		440,813	i			24,324,402	6,186,825	i	Gross Sales
											Le
18	67			43		33	66		221		Number of Taxpayers
266,626	3,066,619			940,335					6,979,510		Gross Tax
3,851,837	55,816,966	12,751,189		13,433,351	0	32,954	5,215,804	293,567,062	104,551,276	173,462	Gross Sales
											Leflor
	12			11		6			57		Number of Taxpayers
	691,362	57,472		71,343		922			1,580,147	,	Gross Tax
	11,668,693	821,022		1,019,193		13,175	172,835	53,793,094	22,592,540)	Gross Sales
											Linco
	17			21					103		Number of Taxpayers
	400,458			184,776					3,180,605		Gross Tax
	6,475,713	748,902		2,639,813	79,642	C	540,928	68,240,503	46,493,507	,	Gross Sales
											Lownde
	35			32					149		Number of Taxpayers
	1,150,375			644,327					3,260,838		Gross Tax
	17,402,255	3,277,922		9,204,670	0	C	1,802,404	136,569,705	46,600,701		Gross Sales
											Madiso
12	59			83					231		Number of Taxpayers
78,063	5,241,215			1,513,767					8,188,735		Gross Tax
1,115,190	77,470,663	15,292,530		21,628,785	0	17,693	7,637,201	400,511,865	117,007,863	3,896,985	Gross Sales

Fiscal Year 2022		Agriculture,	Mining,							
1.000.100.2022	Total for	Forestry, Fishing,	Quarrying,	Utilities	Construction	Manufacturing	Wholesale Trade	Retail Trade	Transportation &	Information
	County	and Hunting	Oil & Gas Extraction						Warehousing	
Marion	- County	una naming	on a out Extraordin						- Transmous	
Number of Taxpayers	676	7	22	12	53	53	46	288	4	
Gross Tax	27,281,088		444,015	1,519,466		1,195,261	1,802,770	15,439,663		
Gross Sales	432,810,143		6,343,071	21,706,653		19,343,625		232,357,873		
Marshall	402,010,140	333,401	0,043,071	21,700,000	40,203,300	10,040,020	33,077,031	202,007,070	1,000,200	
Number of Taxpayers	810	11		4	86	56	61	364	13	
Gross Tax	28,097,245			613,759		552,470		12,959,701	78,694	
Gross Sales	528,455,967	352,763		8,767,987	255,316,528	10,550,530	8,599,939	188,308,420	1,124,200	
Monroe	044		•					077		_
Number of Taxpayers	844		6	6		51		377		
Gross Tax	25,234,918		10,001	467,650		496,434		15,768,765		613,064
Gross Sales	394,770,248		142,874	6,680,709	49,048,032	7,679,463	16,943,088	234,100,511		8,758,299
Montgomery										
Number of Taxpayers	274			8	36	12	21	110		
Gross Tax	8,700,941			177,877	1,709,496	158,031		3,661,173		
Gross Sales	161,691,785			2,541,105	45,060,046	3,481,773	12,013,360	53,071,315		
Neshoba										
Number of Taxpayers	656	5			63	33	42	305		
Gross Tax	32,168,257	145			2,340,391	324,936	2,673,726	20,810,303		
Gross Sales	545,161,948	2,066			61,695,791	5,915,849	58,093,439	330,827,470		
Newton										
Number of Taxpayers	450			8	46	32	19	214		
Gross Tax	11,856,009			231,544	952,588	102,549	185,030	7,796,943		
Gross Sales	189,599,781			3,307,767	21,744,629	1,466,138	2,709,752	123,372,453		
Noxubee										
Number of Taxpayers	287	5		7	24	27	18	125		
Gross Tax	5,655,798	13,482		109,736	692,653	274,265	126,791	3,198,552		
Gross Sales	92,172,575	246,082		1,567,652	16,175,260	7,373,164	1,960,984	46,376,797		
Oktibbeha										
Number of Taxpayers	1,132	7		11	88	55	53	461	5	13
Gross Tax	58,081,585			1,073,455		556,350		32,871,332		2,019,414
Gross Sales	892,417,215			15,335,074	119,164,625	7,948,125		479,592,208		28,848,770
Panola		., .		.,,		,,	, ,,,,,,	.,,		-,,
Number of Taxpayers	914	4	5	8	79	42	74	416	5	5
Gross Tax	40,522,526		33,406	829,670		479,930		24,800,319		1,096,493
Gross Sales	649,716,527	2,142	477,225	11,852,434	53,000,753	7,219,353		378,133,455		15,664,181
Pearl River	049,710,327	2,142	477,220	11,032,434	33,000,733	7,219,000	33,270,130	370, 133,433	030,103	13,004,101
	1 215	13	11	8	127	90	114	E74	4	7
Number of Taxpayers Gross Tax	1,315					649 224		574		1 042 514
	47,721,019		177,444	814,097		618,321		31,004,767	26,100	1,042,514
Gross Sales	744,351,200	1,468,858	2,534,913	11,629,961	49,565,003	8,887,382	67,939,204	463,127,126	372,857	14,893,057
Perry										
Number of Taxpayers	208				34	17		96		
Gross Tax	4,481,599				696,275	69,190		2,727,640		
Gross Sales	70,776,856				16,171,039	988,424	290,227	39,146,384		
Pike										
Number of Taxpayers	1,150		8	10	99	60	74	542	4	5
Gross Tax	51,611,785	975	140,006	1,326,758	2,508,109	416,087	6,732,143	29,754,420	17,953	1,317,967
Gross Sales	807,998,238	13,921	2,000,086	18,953,691	57,678,527	8,029,340	125,591,796	439,987,300	256,473	18,828,102
Pontotoc										
Number of Taxpayers	782			13	64	60	35	364		
Gross Tax	28,002,737			864,270	2,256,613	288,976	1,243,460	17,409,470		
Gross Sales	448,176,748			12,346,710	56,939,763	4,811,962	31,327,060	255,747,353		
Prentiss										
Number of Taxpayers	597			13	49	30	21	303		
Gross Tax	17,300,497			305,807	1,641,150	127,878	16,335	11,422,425		
Gross Sales	267,409,401			4,374,652	39,191,070	1,970,425	265,889	166,947,140		
Quitman										
Number of Taxpayers	161			8	5		14	81		
Gross Tax	1,921,798			66,527	343,235		31,961	1,084,555		
Gross Sales	32,784,986			950,386			954,177	16,188,958		
on Gross Sales	32,104,900			500,366	5,040,471		954,177			

	Real Estate,	Professional,	Management of	Administrative Support,		Health Care &	Arts,				Fiscal Year 2022
inance &	Rental &	Scientific, &	Companies &	Waste Management,	Educational	Social	Entertainment,	Accomodations	Other	Public	
nsurance	Leasing	Technical Services	Enterprises	& Remediation Services	Services	Assistance	& Recreation	& Food Services	Services	Administration	
		_									Mario
5	12			11			12		63		Number of Taxpayers
1	277,665			102,779			86,843		1,193,686		Gross Tax
20	4,026,936	426,445		1,468,351			1,240,617	35,343,829	17,496,453	1	Gross Sales
											Marsha
		6		15		6	15		55		Number of Taxpayers
		6,197		196,852		3,400	38,039		969,576		Gross Tax
		88,528		2,812,175		48,572	543,407	28,665,453	13,877,862		Gross Sales
	40			40				440	07		Monro
	12			13		12	14		67		Number of Taxpayers
	90,097			126,350		0	27,804	2,632,063	1,541,485		Gross Tax
	1,287,103	1,970,399		1,805,002		0	397,201	39,328,265	22,083,203	4,119,755	Gross Sales
	_			-		_		40			Montgome
	5			5		4		42	20		Number of Taxpayers
	448,168			33,612		0		924,037	605,724		Gross Tax
	15,174,536	i		480,166		0		13,200,524	8,715,825	i	Gross Sales
											Neshol
5	11			6		5	7		59		Number of Taxpayers
183,284	329,187			37,644		0	55,477	3,290,814	794,714		Gross Tax
2,750,066	7,199,402	533,592	!	537,898		0	792,530	47,011,625	11,369,592	. 0	Gross Sales
											Newto
	8			18			7		31		Number of Taxpayers
	119,610			20,330			67,986		777,455		Gross Tax
	1,708,718	28,513		290,422			971,229	17,787,563	11,143,323	;	Gross Sales
											Noxube
								39	29)	Number of Taxpayers
								574,627	350,490)	Gross Tax
								8,208,964	5,760,776	i	Gross Sales
											Oktibbeh
5	24	29	1	25	19	14	28	198	92	4	Number of Taxpayers
41,079	696,307	132,451		640,341	87	0	174,796	11,598,402	1,632,407	0	
586,846	10,877,421	1,892,162		9,147,726	1,246	0	2,497,084	165,690,857	23,355,849	0	Gross Sales
											Pano
	19	10	1	23			17	124	73		Number of Taxpayers
	395,682	35,667		179,501			115,204	4,207,105	968,563	214,249	Gross Tax
	7,735,784	509,525		2,564,300			1,645,771	60,101,504	13,844,121	3,060,706	Gross Sales
											Pearl Riv
8	16	23		20	4	8	27	147	111		Number of Taxpayers
79,958	346,743	65,969		278,795	0	0	43,779	5,279,153	2,529,289	1	Gross Tax
1,142,261	5,435,710	942,407		3,982,783	0	0	625,416	75,416,477	36,383,298	!	Gross Sales
											Per
								19	17	•	Number of Taxpayers
								317,434	145,617	•	Gross Tax
								4,534,766	2,080,245	i	Gross Sales
											Pil
4	18	9	1	26		13	15	161	92	!	Number of Taxpayers
11,542	483,297	99,369	1	290,990		21	28,887	6,153,134	2,277,394		Gross Tax
164,883	7,521,178	1,419,554		4,157,004		300	412,673	87,901,919	34,328,153	1	Gross Sales
											Pontoto
	14	16		11			12	99	77	•	Number of Taxpayers
	1,199,598	76,261		178,425			21,501	2,456,694	1,241,320)	Gross Tax
	18,917,497	1,089,444	.	2,548,931			313,313	35,095,623	18,094,113	;	Gross Sales
											Prenti
	10	5		13			11	73	52	!	Number of Taxpayers
	28,944	100,422	!	59,769			66,295	2,068,341	991,777		Gross Tax
							0.47.074	29,547,731	44 440 007		Gross Sales
	420,309	1,434,606	i	853,846			947,071	28,547,731	14,413,327		GIUSS Gales
	420,309	1,434,606		853,846			947,071	29,347,731	14,413,327		
	420,309	1,434,606		853,846			947,071	29,547,731	14,413,327		
	420,309	1,434,606		853,846			947,071			ı	Quitma

Fiscal Year 2022		Agriculture,	Mining,							
	Total for	Forestry, Fishing,	Quarrying,	Utilities	Construction	Manufacturing	Wholesale Trade	Retail Trade	Transportation &	Information
D 11	County	and Hunting	Oil & Gas Extraction						Warehousing	
Rankin	4.700	40	40	20	500	000	525	4 700	25	46
Number of Taxpayers	4,706		12	28	523	288		1,739		43
Gross Tax	297,984,036		356,919	3,976,175	19,440,464	7,125,993		159,327,719		10,185,099
Gross Sales	4,646,606,779	2,111,902	8,787,566	56,894,766	418,681,781	108,076,343	516,374,828	2,434,662,076	4,970,751	145,501,412
Scott									_	
Number of Taxpayers	648			11	62			302		
Gross Tax	21,722,039			315,773	1,576,195	366,277		14,463,351	81,547	
Gross Sales	343,583,210			4,511,041	33,950,057	9,955,896	10,902,105	220,415,748	1,164,953	
Sharkey										
Number of Taxpayers	121				12	5	13	53		
Gross Tax	2,993,819				183,350	6,601	711,585	1,514,260		
Gross Sales	75,018,814				4,976,385	94,303	39,128,999	21,943,984		
Simpson										
Number of Taxpayers	657	6	5	11	79	27	45	282		
Gross Tax	22,320,711	32,590	132,641	360,171	2,399,728	146,550	1,007,652	13,580,954		
Gross Sales	339,158,232	465,578	2,826,197	5,145,301	43,233,001	2,639,276	20,626,155	197,583,654		
Smith										
Number of Taxpayers	235			12	38	14	11	96		
Gross Tax	6,271,101			1,349,376	811,381	43,409		2,834,672		
Gross Sales	107,480,009			19,276,797	20,498,934	620,131		46,728,344		
Stone	107,100,000			10,210,101	20,100,001	020,101	100,001	10,720,011		
Number of Taxpayers	416			4	55	25	21	179		
Gross Tax				•						
	16,317,375			250,630	1,013,832	198,367		11,621,383		
Gross Sales	253,450,215			3,580,434	23,738,396	4,901,887	4,005,246	174,415,873		
Sunflower										
Number of Taxpayers	563			6	47	19		247	5	4
Gross Tax	16,595,953			493,986	2,246,015	257,563	1,186,964	9,134,151	11,214	813,758
Gross Sales	295,360,628			7,056,946	61,054,310	6,208,550	35,963,573	137,333,802	160,195	11,625,117
Tallahatchie										
Number of Taxpayers	229	5		6	19	13	15	105		
Gross Tax	4,228,992	2,575		131,651	992,796	100,262	306,910	1,959,891		
Gross Sales	80,257,676	36,780		1,880,729	27,730,609	4,294,375	6,087,650	29,253,873		
Tate										
Number of Taxpayers	646			8	54	38	52	277	6	8
Gross Tax	22,458,009			397,606	2,812,861	271,422	1,662,749	13,131,680	26,740	611,481
Gross Sales	354,341,277			5,680,086	67,526,956	3,922,484	24,519,164	192,737,395	381,993	8,735,448
Tippah										
Number of Taxpayers	548		4	7	40	40	25	261	5	5
Gross Tax	14,359,154		97	465,016	973,498	68,262		9,549,632	25,036	332,590
Gross Sales	226,077,208		1,390	6,643,084	24,132,998	1,115,450		143,979,560		4,751,290
Tishomingo			.,,,,,	-,,		1,110,100	5,155,555	, ,		
Number of Taxpayers	565	4		10	34	52	44	248	8	e
Gross Tax	14,896,275			437,027	1,271,013	373,781		8,652,812		385,943
Gross Sales	234,086,865									
	234,080,865	10,471		6,243,249	31,193,727	6,006,206	9,245,652	126,692,757	617,455	5,513,477
Tunica	_						_			
Number of Taxpayers	318			4	12			138		
Gross Tax	9,316,851	63,535		118,376	876,636	146,357		2,867,722		
Gross Sales	158,411,777	907,636		1,691,086	23,143,664	5,622,945	12,625,496	43,082,690		
Union										
Number of Taxpayers	754			7	71	46	38	340	4	5
Gross Tax	27,884,360			15,234	1,280,970	371,939	2,195,448	17,663,921	27,148	438,645
Gross Sales	426,542,093			217,636	27,157,091	10,052,853	33,844,356	264,430,737	387,826	6,266,361
Walthall										
Number of Taxpayers	305		5	4	26	29	16	137		
Gross Tax	6,060,252		7,398	86,229	512,394	56,935	282,960	3,939,563		
Gross Sales	94,476,578		105,689	1,231,838	10,209,307	983,518	4,072,679	61,087,690		
Warren										
Number of Taxpayers	1,204	5	7	5	119	69	87	520	8	6
Gross Tax	55,241,127		83,862	1,605,471	4,769,064	370,351		32,105,598		1,535,076
Gross Sales	872,943,336		1,198,024	22,935,294	118,868,302	5,326,020		484,649,921	472,878	21,929,653
Orous Gales	012,040,000	32,035	1,150,024	22,000,294	1 10,000,002	0,020,020	01,214,002	707,043,321	712,010	21,028,000

	Real Estate,	Professional,	Management of	Administrative Support,		Health Care &	Arts,				Fiscal Year 2022
inance &	Rental &	Scientific, &	Companies &	Waste Management,	Educational	Social	Entertainment,	Accomodations	Other	Public	
nsurance	Leasing	Technical Services	Enterprises	& Remediation Services	Services	Assistance	& Recreation	& Food Services	Services	Administration	
											Rank
15	131	148		161	14	35	84	527	362	7	Number of Taxpayers
152,574	7,576,099	857,456		7,376,507			1,299,310	32,793,996	14,945,275	37,736	Gross Tax
2,328,903	126,113,911	12,272,050		105,562,129	0	1,198,250	18,561,566	468,485,651	215,483,802	539,091	Gross Sales
											Sco
	9							83	67		Number of Taxpayers
	170,803							2,611,781	864,871		Gross Tax
	2,440,045	303,810						37,311,159	12,635,586	329,205	Gross Sales
											Sharke
								17	8		Number of Taxpayers
								217,125	77,188		Gross Tax
								3,101,789	1,714,853		Gross Sales
	40	-		40			_				Simpso
	18			12			7		69		Number of Taxpayers
	274,241	681		32,378			43,986		721,088		Gross Tax
	3,922,501	9,723		462,537			628,377	40,471,001	10,358,072		Gross Sales
								95	04		Smi
								25 400,613	21 306,434		Number of Taxpayers Gross Tax
								5,723,050	5,400,575		Gross Sales
	11	11		12			7	46	37		Stor Number of Taxpayers
	83,100			89,145			6,261		539,400		Gross Tax
	1,187,146			1,358,587			89,436		7,705,715		Gross Sales
	1,107,140	194,511		1,000,007			09,430	20,291,207	7,700,710		Sunflow
	6	8		7			12	86	38	4	Number of Taxpayers
	91,674			48,459			29,402		399,087		Gross Tax
	1,309,630			692,274			420,035		5,926,913		Gross Sales
	1,309,030	70,555		032,214			420,033	23,001,122	3,320,313	200,402	Tallahatch
				4			5	32	22		Number of Taxpayers
				110,601			2,392		142,670		Gross Tax
				1,594,066			34,170		2,467,680		Gross Sales
								,,,,,			Ta
	5	11		10		4	14	77	72		Number of Taxpayers
	45,433	15,500		251,516		0	52,258		725,214		Gross Tax
	861,089	221,435		3,593,086		0	746,545	34,923,023	10,364,921		Gross Sales
											Tippa
	12	4		5		5	9	67	51	4	Number of Taxpayers
	120,836	174		108,379		0	26,146	1,616,207	569,592	71,586	Gross Tax
	2,128,672	2,488		1,548,267		0	373,510	23,088,672	8,175,487	1,022,663	Gross Sales
											Tishoming
	17	6		6			13	69	40		Number of Taxpayers
	231,324	14,883		122,573			536,579	1,642,033	609,086	i	Gross Tax
	5,992,060	212,613		1,751,038			7,665,413	23,457,613	8,847,680		Gross Sales
											Tunio
	7			5			9	70	20		Number of Taxpayers
	3,715			105,530			83,520	4,609,888	37,858		Gross Tax
	53,073			1,507,573			1,193,140	65,855,540	643,503		Gross Sales
											Unio
7	9	21		11		5	19	88	75	5	Number of Taxpayers
77,555	66,389	59,454		314,495		0	10,829	3,805,420	897,952	631,065	Gross Tax
1,107,926	967,000	849,350		4,492,784		0	154,694	54,363,141	12,836,602	9,015,209	Gross Sales
											Walth
	4	5					6	40	25		Number of Taxpayers
	16,997	2,232					2,362	817,006	173,346	i	Gross Tax
	242,818	31,889					33,744	11,671,519	2,479,764		Gross Sales
											Warr
6	16	15		15		7	19	208	88		Number of Taxpayers
80,685	851,991	42,989		190,673		158	174,091	9,889,109	1,746,443		Gross Tax
1,152,649	13,066,847	614,131		2,723,902		2,261	2,487,021	141,272,979	24,958,803		Gross Sales

Fiscal Year 2022		Agriculture,	Mining,							
	Total for	Forestry, Fishing,	Quarrying,	Utilities	Construction	Manufacturing	Wholesale Trade	Retail Trade	Transportation &	Information
	County	and Hunting	Oil & Gas Extraction						Warehousing	
Washington										
Number of Taxpayers	1,422	10		6	90	69	171	603	14	6
Gross Tax	47,187,400	277,419		1,288,658	2,401,761	604,988	3,902,380	28,198,670	163,602	1,719,160
Gross Sales	755,656,689	8,141,029		18,409,402	54,963,263	11,948,538	91,616,266	418,257,373	2,337,166	24,559,427
Wayne										
Number of Taxpayers	491	6	11	5	40	28	32	225	i	
Gross Tax	17,078,828	60,909	468,532	260,705	1,338,265	244,775	714,811	10,792,538	;	
Gross Sales	265,066,897	870,125	6,693,309	3,724,354	29,350,275	3,646,899	15,187,535	159,895,891		
Webster										
Number of Taxpayers	252			5	33	16	16	113	;	
Gross Tax	5,529,018			97,994	769,669	143,815	94,331	3,240,884	ŀ	
Gross Sales	86,155,903			1,399,919	17,124,738	2,258,930	1,435,250	46,775,107	•	
Wilkinson										
Number of Taxpayers	185			6	14	15	8	90)	
Gross Tax	3,588,335			101,676	325,902	26,837	396,693	2,219,863	;	
Gross Sales	62,369,595			1,452,518	8,196,482	383,388	10,480,362	34,235,509)	
Winston										
Number of Taxpayers	433			7	33	40	22	206	i	5
Gross Tax	14,125,310			20,659	1,094,153	481,590	391,174	8,919,642	!	529,358
Gross Sales	216,969,606			295,123	23,213,229	7,739,194	5,921,355	133,713,103	•	7,562,259
Yalobusha										
Number of Taxpayers	312			8	26	18	10	149)	
Gross Tax	5,404,174			122,174	766,547	43,135	4,663	3,513,809)	
Gross Sales	87,158,323			1,745,336	20,229,962	736,504	85,475	50,310,975	;	
Yazoo										
Number of Taxpayers	632	9	5	8	89	42	42	247	8	
Gross Tax	16,214,077	64,412	25,260	533,386	1,655,331	288,594	931,307	9,481,945	25,234	
Gross Sales	282,347,146	1,016,276	646,020	7,619,794	40,713,771	5,047,985	36,069,158	144,643,954	360,480	
Total For Counties										
Number of Taxpayers	79,146	403	374	660	7,060	4,553	6,521	33,466	530	569
Gross Tax	\$3,608,790,082	\$2,304,621	\$9,966,676	\$84,734,242	\$272,830,211	\$59,893,023	\$237,715,845	\$2,064,536,803	\$4,686,391	\$137,944,061
Gross Sales	\$56,942,476,224	\$38,367,030	\$162,742,994	\$1,210,587,939	\$6,471,380,710	\$975,188,342	\$4,200,250,800	\$31,201,463,527	\$72,348,388	\$1,970,701,682
Out Of State										
Number of Taxpayers	14,460	13	238	82	4,216	1,202	2,277	2,849	45	545
Gross Tax	\$326,327,896	\$36,187	\$1,856,637	\$500,854	\$19,921,053	\$16,471,608	\$53,544,683	\$97,571,646	\$663,573	\$59,712,668
Gross Sales	\$4,895,484,085	\$516,957	\$26,534,134	\$7,168,457	\$305,288,797	\$265,902,921	\$865,934,237	\$1,445,260,563	\$9,701,366	\$853,887,665
Total For State										
Number of Taxpayers	93,606	416	612	742	11,276	5,755	8,798	36,315	575	1,114
Gross Tax	\$3,935,117,978	\$2,340,808	\$11,823,313	\$85,235,095	\$292,751,263	\$76,364,631	\$291,260,528	\$2,162,108,448	\$5,349,964	\$197,656,729
Gross Sales	\$61,837,960,309	\$38,883,987	\$189,277,128	\$1,217,756,396	\$6,776,669,506	\$1,241,091,263	\$5,066,185,036	\$32,646,724,091	\$82,049,754	\$2,824,589,347

Fiscal Year 2022				Arts,	Health Care &		Administrative Support,	Management of	Professional,	Real Estate,	
	Public	Other	Accomodations	Entertainment,	Social	Educational	Waste Management,	Companies &	Scientific, &	Rental &	Finance &
	Administration	Services	& Food Services	& Recreation	Assistance	Services	& Remediation Services	Enterprises	Technical Services	Leasing	Insurance
Washingto											
Number of Taxpayers	5	136	216	33	12		21		17	10	
Gross Tax	125,904	1,987,813	5,434,387	214,413	32		486,508		74,202	269,574	
Gross Sales	1,798,622	29,966,034	77,634,099	3,063,037	462		6,952,698		1,106,397	4,342,862	
Wayr											
Number of Taxpayers		47	62				11		6	7	
Gross Tax		524,809	1,847,200				168,656		4,106	77,158	
Gross Sales		7,505,869	26,388,574				2,409,377		58,657	1,102,251	
Webst											
Number of Taxpayers		22	28				4		5		
Gross Tax		236,467	612,471				64,672		13,166		
Gross Sales		3,579,568	8,749,580				930,660		188,086		
Wilkinso											
Number of Taxpayers		12	28								
Gross Tax		159,947	200,544								
Gross Sales		2,442,453	2,864,909								
Winsto											
Number of Taxpayers		34	55						6	6	
Gross Tax		614,729	1,503,989						15,391	294,999	
Gross Sales		8,788,127	21,485,554						219,873	4,312,583	
Yalobush											
Number of Taxpayers		32	39	7			5			4	
Gross Tax		126,481	462,881	1,450			85,669			6,346	
Gross Sales		1,806,871	6,612,585	20,714			1,223,849			90,661	
Yazo											
Number of Taxpayers		44	97	11	5		7		4	8	
Gross Tax		258,254	1,852,960	7,301	0		75,676		5,260	102,974	
Gross Sales		4,081,788	26,470,862	104,302	0		1,081,090		75,141	1,471,050	
Total For Countie											
Number of Taxpayers	214	6,231	11,121	1,590	613	244	1,529	26	1,635	1,531	276
Gross Tax	\$4,574,728	\$141,658,584	\$478,430,867	\$11,669,292	\$234,397	\$6,413	\$31,390,442	\$147,048	\$11,203,162	\$51,709,051	\$3,154,227
Gross Sales	\$66,377,007	\$2,053,508,035	\$6,836,443,132	\$167,306,709	\$3,348,522	\$91,611	\$453,543,941	\$2,121,967	\$161,021,864	\$850,297,755	\$45,384,270
Out Of Sta											
Number of Taxpayers	17	324	34	562	72	33	465	6	637	707	136
Gross Tax	\$0	\$3,589,505	\$816,030	\$495,900	\$33,144	\$4,653	\$11,214,368	\$56,059	\$6,020,686	\$47,707,884	\$6,110,758
Gross Sales	\$0	\$52,719,227	\$11,657,579	\$7,108,221	\$483,721	\$66,476	\$162,644,516	\$800,842	\$86,937,544	\$702,079,517	\$90,791,346
Total For Sta											
Number of Taxpayers	231	6,555	11,155	2,152	685	277	1,994	32	2,272	2,238	412
Gross Tax	\$4,574,728	\$145,248,089	\$479,246,897	\$12,165,191	\$267,540	\$11,066	\$42,604,811	\$203,107	\$17,223,848	\$99,416,935	\$9,264,984
Gross Sales	\$66,377,007	\$2,106,227,262	\$6,848,100,710	\$174,414,930	\$3,832,243	\$158,087	\$616,188,457	\$2,922,809	\$247,959,408	\$1,552,377,272	\$136,175,615

Use Tax

Use Tax Summary page 87

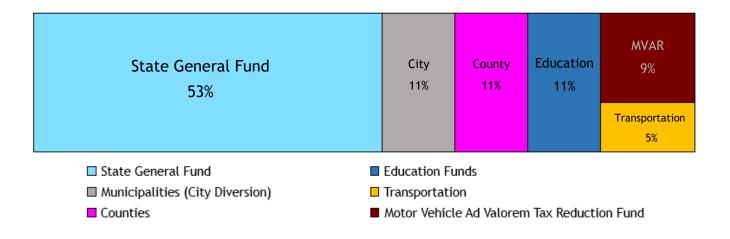
Diversions to Municipalities & Counties page 88

Use Tax Supports the General Fund, Education, Municipalities, and Special Funds

All purchases of tangible personal property and specified digital products purchased outside of Mississippi and used, stored or consumed in the state are subject to use tax. Use tax is due at the same rates as sales tax.

Each month, the DOR distributes and transfers the use tax collected during the prior month to various Treasury Funds with the exception of the municipal and county distribution. Highlighted in this section is the diversion to municipalities and counties pursuant to the Mississippi Infrastructure Modernization Act of 2018 which is diverted monthly to special funds for cities and counties. The special funds are then disbursed bi-annually in July and January of each fiscal year. The bi-annually disbursed funds are from use tax collections diverted to the funds and accumulated fund interest.

Use Tax Transfers	FY 2022	FY 2021	Change
ConstEnd	£ 420, 057, 7.40	ć 400 77 7 204	4.0.40/
General Fund	\$428,957,748	\$408,776,281	4.94%
Motor Vehicle Ad Valorem Tag Reduction Fund	\$74,756,366	\$68,255,126	9.52%
School Ad Valorem	\$4,000,000	\$4,000,000	0.00%
Education Enhancement	\$85,230,002	\$72,322,532	17.85%
Local Bridge Replacement & Rehabilitation Fund	\$41,746,693	\$27,535,709	51.61%
Modernization Use Tax County Fund	\$89,240,079	\$49,293,758	81.04%
Modernization Use Tax City Fund Cash	\$89,240,079	\$49,293,758	81.04%
Total Use Tax Transfers	\$813,170,968	\$679,477,162	19.68%



Diversions To Cities and Counties from Use Tax Collections FY 2022

City	FY2022	City	FY2022	City	FY2022
Abbeville	\$14,560	Ellisville	\$215,744	Mantee	\$28,868
Aberdeen	\$200,994	Enterprise	\$34,700	Marietta	\$26,970
Ackerman	\$78,892	Ethel	\$32,589	Marion	\$69,965
Alligator	\$25,352	Eupora	\$92,017	Marks	\$64,070
Amory	\$351,140	Falkner	\$34,125	Mathiston	\$52,759
Anguilla	\$19,830	Farmington	\$42,459	Mayersville	\$13,619
Arcola	\$23,771	Fayette	\$16,369	McComb	\$446,161
Artesia	\$32,071	Flora	\$77,433	McCool	\$18,502
Ashland	\$45,332	Florence	\$183,510	Meadville	\$42,496
Baldwyn	\$133,197	Flowood	\$1,125,888	Mendenhall	\$135,256
Bassfield	\$37,786	Forest	\$328,161	Meridian	\$1,979,495
Batesville	\$570,539	French Camp	\$30,261	Merigold	\$16,585
Bay Springs	\$82,536	Friars Point	\$45,236	Metcalfe	\$34,770
Bay St. Louis	\$373,762	Fulton	\$242,224	Mize	\$35,396
Beaumont	\$26,555	Gattman	\$11,074	Monticello	\$93,858
Beauregard	\$13,104	Gautier	\$643,758	Montrose	\$11,628
Belmont	\$93,998	Georgetown	\$30,886	Moorhead	\$77,999
Belzoni Benoit	\$95,065 \$29,930	Glendora Gloster	\$40,408 \$22,992	Morgan City Morton	\$10,464 \$140,080
Beulah	\$13,588	Golden	\$25,184	Moss Point	\$288,366
Biloxi	\$1,971,297	Goodman	\$52,551	Mound Bayou	\$24,446
Blue Mountain	\$54,231	Greenville	\$1,231,926	Mt. Olive	\$50,233
Blue Springs	\$33,236	Greenwood	\$656,237	Myrtle	\$36,774
Booneville	\$235,001	Grenada	\$685,209	Natchez	\$686,341
Boyle	\$50,732	Gulfport	\$3,553,822	Nettleton	\$102,312
Brandon	\$1,069,617	Gunnison	\$30,581	New Albany	\$481,832
Braxton	\$26,889	Guntown	\$91,102	New Augusta	\$43,557
Brookhaven	\$733,693	Hatley	\$35.872	New Hebron	\$37,412
Brooksville	\$54,061	Hattiesburg	\$2,904,555	Newton	\$176,460
Bruce	\$103,164	Hazlehurst	\$203,586	North Carrollton	\$34,345
Bude	\$33,043	Heidelberg	\$43,362	Noxapater	\$38,189
Burnsville	\$55,029	Hernando	\$738,452	Oakland	\$35,027
Byhalia	\$120,283	Hickory	\$42,385	Ocean Springs	\$872,149
Byram	\$537,905	Hickory Flat	\$26,494	Okolona	\$103,253
Caledonia	\$61,933	Hollandale	\$84,419	Olive Branch	\$1,850,985
Calhoun City	\$78,225	Holly Springs	\$295,507	Osyka	\$33,789
Canton	\$545,164	Horn Lake	\$1,116,750	Oxford	\$1,282,923
Carrollton	\$13,389	Houston	\$200,993	Pace	\$24,735
Carthage	\$276,684	Indianola	\$399,599	Pachuta	\$30,524
Cary	\$27,631	Inverness	\$42,520	Paden	\$24,349
Centreville	\$67,408	Isola	\$38,348	Pascagoula	\$768,718
Charlston	\$50,003	Itta Bena	\$73,947	Pass Christian	\$272,999
Chunky	\$20,338	luka	\$167,280	Pearl	\$1,519,556
Clarksdale	\$601,774	Jackson	\$5,851,216	Pelahatchie	\$83,658
Cleveland	\$562,079	Jonestown	\$50,036	Petal	\$490,958
Clinton	\$1,035,306	Jumpertown	\$34,339	Philadelphia	\$449,547
Coahoma	\$27,467	Kilmichael	\$42,609	Picayune	\$683,272
Coffeeville	\$49,579	Kosciusko	\$362,608	Pickens	\$44,634
Coldwater	\$56,999	Kossuth	\$16,063	Pittsboro	\$22,239
Collins	\$199,518	Lake	\$17,449	Plantersville	\$49,991
Columbia	\$390,858	Lambert	\$54,595	Polkville	\$38,737
Columbus	\$1,328,107	Laurel Leakesville	\$1,134,118	Pontotoc	\$401,419
Como Corinth	\$64,885 \$856,450	Leakesville	\$112,932 \$23,999	Pope	\$32,433 \$159,367
Crawford	\$34,434	Leland	\$23,999 \$140,349	Poplarville Port Gibson	\$77,321
Crenshaw	\$42,206	Lena	\$12,059	Potts Camp	\$37,603
Crosby	\$6,529	Lexington	\$84,973	Prentiss	\$37,603 \$71,211
Crowder	\$37,948	Liberty	\$51,828	Puckett	\$38,017
Cruger	\$28,414	Long Beach	\$532,084	Purvis	\$147,863
Crystal Springs	\$195,347	Louin	\$9,080	Quitman	\$147,302
D'Iberville	\$979,165	Louise	\$16,543	Raleigh	\$61,917
D'Lo	\$31,655	Louisville	\$285,690	Raymond	\$81,731
Decatur	\$51,706	Lucedale	\$287,262	Renova	\$41,124
Dekalb	\$36,529	Lula	\$19,420	Richland	\$672,532
Derma	\$51,990	Lumberton	\$76,686	Richton	\$61,013
Diamondhead	\$294,111	Lyon	\$16,869	Ridgeland	\$1,648,790
Drew	\$52,246	Maben	\$17,773	Rienzi	\$10,753
Duck Hill	\$33,731	Macon	\$111,645	Ripley	\$268,097
Duncan	\$21,060	Madison	\$1,357,708	Rolling Fork	\$93,641
Durant	\$106,286	Magee	\$265,848	Rosedale	\$59,636
Ecru	\$54,526	Magnolia	\$32,479	Roxie	\$35,806
Edwards	\$50,006	Mantachie	\$45,197	Ruleville	\$101,078
	•		•		

Diversions To Cities and Counties from Use Tax Collections FY 2022

City	FY2022	County	FY2022	County	FY2022
Sallis	\$11,608	Adams	\$737,216	Lincoln	\$1,166,887
Saltillo	\$210,429	Alcorn	\$926,739	Lowndes	\$1,149,906
Sandersville	\$46,335	Amite	\$848,847	Madison	\$1,216,253
Sardis	\$87,204	Attala	\$902,008	Marion	\$982,296
Scooba	\$43,158	Benton	\$620,321	Marshall	\$1,138,923
Sebastopol	\$27,579	Bolivar	\$966,197	Monroe	\$1,078,766
Seminary	\$42,220	Calhoun	\$710,527	Montgomery	\$558,924
Senatobia	\$400,368	Carroll	\$762,654	Neshoba	\$973,385
Shannon	\$68,585	Chickasaw	\$724,324	Newton	\$875,117
	·	Choctaw		Noxubee	
Shaw	\$65,497 \$74,735		\$672,613		\$676,780
Shelby	\$71,725	Claiborne	\$593,255	Oktibbeha	\$894,330
Sherman	\$76,458	Clarke	\$828,110	Panola	\$1,117,079
Shubuta	\$34,668	Clay	\$653,961	Pearl River	\$1,396,647
Shuqualak	\$34,389	Coahoma	\$602,048	Perry	\$733,354
Silver City	\$12,124	Copiah	\$991,416	Pike	\$1,050,546
Silver Creek	\$28,828	Covington	\$881,059	Pontotoc	\$973,993
Slate Springs	\$23,161	Desoto	\$1,186,153	Prentiss	\$823,637
Sledge	\$15,194	Forrest	\$969,625	Quitman	\$599,138
Smithville	\$40,174	Franklin	\$670,536	Rankin	\$2,066,009
Snow Lake Shores	\$29,110	George	\$903,584	Scott	\$932,831
Southaven	\$2,440,881	Greene	\$787,763	Sharkey	\$486,708
Starkville	\$1,150,420	Grenada	\$625,555	Simpson	\$1,020,120
State Line	\$38,039	Hancock	\$887,047	Smith	\$832,190
Stonewall	\$48,317	Harrison	\$1,405,749	Stone	\$747,879
Sturgis	\$20,555	Hinds	\$1,277,474	Sunflower	\$864,835
Summit	\$95,227	Holmes	\$838,791	Tallahatchie	\$756,320
Sumner	\$31,040	Humphreys	\$628,766	Tate	\$884,094
Sumrall	\$118,390	Issaquena	\$402,955	Tippah	\$846,680
Sunflower	\$49,295	Itawamba	\$962,289	Tishomingo	\$826,991
Taylor	\$22,321	Jackson	\$1,186,227	Tunica	\$655,371
Taylorsville	\$66,367	Jasper	\$859,654	Union	\$885,946
Tchula	\$24,259	Jefferson	\$595,963	Walthall	\$873,376
Terry	\$67,100	Jefferson Davis	\$798,888	Warren	\$932,624
Tishomingo	\$44,597	Jones	\$1,595,508	Washington	\$842,015
Tremont	\$32,276	Kemper	\$770,861	Wayne	\$943,476
Tunica	\$74,132	Lafayette	\$1,064,193	Webster	\$648,047
Tupelo	\$2,565,869	Lamar	\$1,316,996	Wilkinson	\$622,084
Tutwiler	\$93,561	Lauderdale	\$1,299,665	Winston	\$835,978
Tylertown	\$70,929	Lawrence	\$728,894	Yalobusha	\$678,736
Union	\$87,747	Leake	\$920,194	Yazoo	\$989,332
Utica	\$39,566	Lee	\$1,231,982	14200	<i>\$707,552</i>
Vaiden	\$47,438	Leflore	\$837,510	Total	\$73,751,721
Vardaman	\$58,806	Lenore	\$657,510	Total	\$75,751,721
Verona	\$106,742				
Vicksburg	\$1,112,246				
-					
Walls	\$61,067				
Walnut	\$59,088				
Walnut Grove	\$49,191				
Walthall	\$9,845				
Water Valley	\$96,325				
Waveland	\$405,583				
Waynesboro	\$293,188				
Webb	\$37,131				
Weir	\$34,411				
Wesson	\$78,232				
West	\$8,982	Note:			
West Point	\$448,957	Hote.			
Wiggins	\$176,845	Revenue diverted	d from use tax to munic	cipalities and counties in	cludes collections
Winona	\$200,395			iterest portion of use ta	
Winstonville	\$21,398	reflected in DOR			
Woodland	\$34,487				
Woodville	\$53,161				
Yazoo City	\$439,675				
		I			

\$73,398,632

Total

Income Tax

Income Tax Summary	page 91
Who Pays Income Tax?	page 92
Individual Check-Offs & Offsets	page 93
Individual Income by County	page 94
Corporate & Franchise by Industry	page 95
Corporate Tax Credits	page 95
Corporate & Franchise by County	page 96

Income Taxes Support the State General Fund

Mississippi enacted the state's first income tax in 1912. At that time, the tax rate was ½ of 1% imposed on all net income in excess of \$2,500. Over 100 years later, the laws have been amended numerous times providing exemptions, deductions, exclusions, inclusions and various filing status classifications. Income tax is imposed on the net taxable income of individuals, corporations, estates and trusts.

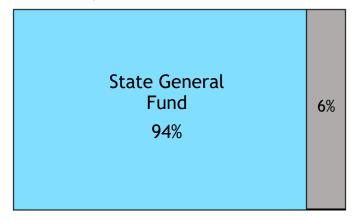
The chart below provides the amounts transferred to the State's General Fund and which revenues are utilized by other agencies to provide services to the citizens of Mississippi, such as education and public safety.

Individual Income Tax	FY 2022	FY 2021	Change
General Fund	\$2,499,590,104	\$2,226,159,994	12.28%
Income Tax Withheld Job Incentive / Advantage	\$15,486,656	\$12,039,690	28.63%
Income Tax Production Company Rebate	\$6,931,708	\$1,559,092	344.60%
Income Tax SMART Business Incentive	\$1,274,828	\$0	0.00%
MS Major Economic Impact Authority Rebate Fund	\$5,158,742	\$5,677,153	-9.13%
Tax Refunds	\$376,140,729	\$340,459,840	10.48%
Income Tax Withheld Collection Fee	\$478,969	\$372,362	28.63%
Total Individual Income Tax Transfers	\$2,905,061,736	\$2,586,268,131	12.33%
Corporate and Franchise Tax	FY 2022	FY 2021	
General Fund	\$854,566,109	\$845,133,396	1.12%
Economic Redevelopment Incentive Corporate Fund	\$93,216	\$301,877	-69.12%
Tax Refunds	\$50,846,970	\$100,046,571	-49.18%
Total Corporate Tax Transfers	\$905,506,295	\$945,481,844	-4.23%

Individual Income Transfers

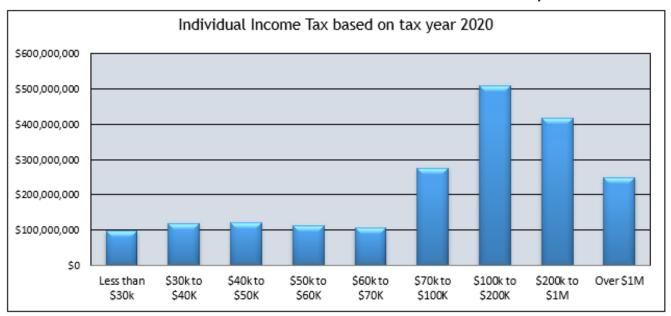
State General Tax Fund Refunds 13%

Corporate and Franchise Transfers



■ General Fund ■ Other Transfers ■ Tax Refunds

Who Pays Income Tax?



Individual Income Tax based on tax year 2020

Income Level of			Number of	
Taxpayers	Tax Paid	%	Taxpayers	%
Less than \$30k	\$96,974,693	4.84%	810,892	48.14%
\$30k to \$40K	\$118,034,128	5.89%	172,490	10.24%
\$40k to \$50K	\$119,625,521	5.96%	124,205	7.37%
\$50k to \$60K	\$112,880,633	5.63%	94,444	5.61%
\$60k to \$70K	\$105,098,129	5.24%	76,540	4.54%
\$70k to \$100K	\$276,083,307	13.77%	163,419	9.70%
\$100k to \$200K	\$509,959,850	25.43%	185,382	11.00%
\$200k to \$1M	\$418,265,669	20.86%	53,730	3.19%
Over \$1M	\$248,536,777	12.39%	3,489	0.21%
	\$2,005,458,707	100%	1,684,591	100%

82% of Individual Income tax is paid by those making over \$50,000 annually. They represent 42% of the total number of taxpayers.

55% of the tax is paid by those making over \$100,000 annually. They represent 17% of the total number of taxpayers.

445,888 taxpayers (36.08%) reported income of less than \$30,000 annually. Together they paid 6.23% of the total tax.

Individual Income

Voluntary Check Offs

An Individual Income Taxpayer may designate a portion of an income tax refund to authorized organizations.

Organization	FY 2022	FY 2021
Wildlife Heritage Fund	\$14,725	\$11,818
Educational Trust Fund	\$20,001	\$16,196
Commission for Volunteer Service Fund	\$7,007	\$4,922
MS Burn Care Fund	\$18,341	\$16,773
Military Family Relief Fund	\$45,050	\$35,577
MS Wildlife, Fisheries and Parks Foundation	\$29,608	\$23,393
MS Bicentennial Celebration Fund	\$0	\$0
Total Checkoffs	\$134,732	\$108,679

Offsets

An Individual Income Tax refund may be offset or reduced by a taxpayer's delinquent debt due to state agencies or universities.

Organization	FY 2022	FY 2021
Department of Human Services	\$2,607,684	\$2,491,580
Institute of Higher Learning	\$92,259	\$97,748
Medicaid	\$8,751	\$9,314
MS Association of Supervisors	\$36,026	\$3,219
MS Department of Employment Security	\$4,299,099	\$1,442,536
MS Library Commission	\$120	\$94
MS Municipal League	\$101,284	\$17,556
Municipal Intercept Company	\$84,327	
Jackson State University	\$2,225	\$2,029
University of Mississippi	\$181,424	\$165,782
Copiah Lincoln Community College	\$162,383	\$176,419
East MS Community College	\$164,870	\$177,504
Hinds Community College	\$42,765	\$86,322
Holmes Community College	\$402,909	\$410,518
Itawamba Community College	\$414,002	\$419,483
Jones County Junior College	\$147,107	\$248,386
Meridian Community College	\$262,399	\$395,252
MS Delta Community College	\$148,301	\$164,280
MS Gulf Coast Community College	\$548,618	\$210,444
Northeast MS Community College	\$214,667	\$219,500
Northwest MS Community College	\$0	\$0
Southwest MS Community College	\$2,522	\$28,551
Collection Fee (DOR)	\$981,931	\$788,217
Total Offsets	\$10,905,673	\$7,554,732

Refunds

Refunds for Tax year 2020 filed in calendar year 2021

Individual Tax Refunds Issued: 766,378

Returned to Mississippi Taxpayers: \$375,127,442

Individual Income Tax by County Tax Year 2020

	Returns				Returns		
County	Filed	Gross Income Tax	Net Taxable Income	County	Filed	Gross Income Tax	Net Taxable Income
Adams	10,840	\$16,842,630	\$377,685,698	Marshall	13,562	\$16,570,386	\$387,303,769
Alcorn	12,646	\$18,639,692	\$427,433,859	Monroe	12,907	\$17,742,273	\$412,044,135
Amite	3,906	\$5,386,508	\$123,008,784	Montgomery	3,926	\$4,423,881	\$104,039,573
Attala	6,936	\$9,033,156	\$208,157,434	Neshoba	10,144	\$14,218,762	\$324,641,496
Benton	3,017	\$3,065,805	\$73,209,203	Newton	7,769	\$9,807,666	\$228,888,083
Bolivar	11,839	\$15,869,765	\$363,402,693	Noxubee	3,746	\$4,037,063	\$94,960,185
Calhoun	5,345	\$6,281,681	\$147,663,791	Oktibbeha	17,048	\$26,916,057	\$611,081,532
Carroll	3,180	\$5,099,880	\$115,403,967	Panola	13,195	\$16,887,249	\$390,890,942
Chickasaw	6,876	\$7,596,874	\$180,280,265	Pearl River	19,653	\$26,872,358	\$618,387,768
Choctaw	2,850	\$3,553,553	\$83,017,237	Perry	4,089	\$4,654,280	\$110,001,058
Claiborne	2,770	\$2,360,856	\$57,300,449	Pike	14,862	\$16,355,602	\$383,048,308
Clarke	5,688	\$7,593,394	\$175,587,239	Pontotoc	11,631	\$15,641,775	\$367,320,392
Clay	7,610	\$9,299,430	\$216,784,707	Prentiss	9,382	\$10,706,882	\$255,388,783
Coahoma	7,825	\$8,511,670	\$199,094,851	Quitman	2,382	\$1,979,353	\$48,332,058
Copiah	10,512	\$11,987,266	\$281,579,763	Rankin	60,491	\$128,021,891	\$2,852,821,741
Covington	7,415	\$9,531,392	\$220,746,449	Scott	10,210	\$11,977,395	\$282,019,005
Desoto	75,792	\$146,367,640	\$3,278,320,172	Sharkey	1,458	\$1,650,972	\$38,439,038
Forrest	31,201	\$57,591,084	\$1,283,114,921	Simpson	9,543	\$12,316,793	\$285,641,474
Franklin	2,842	\$3,674,460	\$85,092,116	Smith	5,233	\$7,438,865	\$171,211,582
George	9,181	\$14,445,005	\$328,620,334	Stone	6,429	\$8,681,525	\$201,130,677
Greene	3,453	\$4,468,079	\$103,755,618	Sunflower	7,791	\$11,010,071	\$248,631,317
Grenada	8,846	\$11,584,046	\$267,460,672	Tallahatchie	4,116	\$3,686,539	\$88,704,189
Hancock	16,509	\$25,998,208	\$588,819,032	Tate	10,306	\$15,396,713	\$353,348,717
Harrison	77,979	\$116,590,013	\$2,659,540,026	Tippah	8,152	\$11,261,281	\$261,400,613
Hinds	89,996	\$138,427,930	\$3,130,971,567	Tishomingo	6,961	\$9,263,897	\$217,320,181
Holmes	6,206	\$6,046,565	\$143,847,247	Tunica	3,674	\$3,475,457	\$83,663,353
Humphreys	2,942	\$3,140,537	\$73,375,341	Union	10,951	\$14,803,276	\$344,947,500
Issaquena	405	\$579,213	\$13,268,028	Walthall	4,900	\$5,224,085	\$123,075,614
Itawamba	8,396	\$11,872,064	\$277,139,271	Warren	17,167	\$27,547,098	\$623,362,694
Jackson	54,429	\$88,847,228	\$2,014,608,984	Washington	16,559	\$21,914,643	\$500,770,984
Jasper	6,174	\$7,324,413	\$171,663,786	Wayne	7,467	\$10,625,342	\$241,774,148
Jefferson	2,437	\$2,069,537	\$50,209,652	Webster	3,610	\$4,938,503	\$114,831,388
Jefferson Davis	4,157	\$3,629,685	\$87,638,165	Wilkinson	2,550	\$2,381,903	\$56,436,578
Jones	24,308	\$34,113,942	\$784,508,423	Winston	6,525	\$8,496,883	\$196,294,510
Kemper	3,005	\$2,697,227	\$65,628,986	Yalobusha	5,285	\$6,075,222	\$142,241,550
Lafayette	19,523	\$45,583,596	\$998,367,149	Yazoo	8,405	\$10,330,894	\$239,848,306
Lamar	22,082	\$46,862,814	\$1,038,821,910				
Lauderdale	27,655	\$48,608,341	\$1,085,636,815	Total For Counties	1,116,166	\$1,803,684,001	\$40,816,016,889
Lawrence	4,866	\$6,256,142	\$144,517,451				
Leake	7,771	\$8,924,300	\$209,550,283	Total Out-Of-State	136,357	\$174,161,228	\$3,901,499,879
Lee	36,741	\$67,923,095	\$1,523,667,649				
Leflore	9,920	\$15,858,841	\$355,045,567	GRAND TOTAL	1,252,523	\$1,977,845,229	\$44,717,516,768
Lincoln	12,471	\$19,888,652	\$450,554,384				
Lowndes	21,668	\$33,642,488	\$764,046,252				
Madison	44,629	\$154,971,466	\$3,312,682,088				
Marion	9,248	\$11,711,003	\$270,945,367				

Corporate Income and Franchise By Industry Group Fiscal Year 2022

Industry Group	Number of			Taxes Before		Taxes After
	Taxpayers	Income Tax	Franchise Tax	Credits	Tax Credits	Credits
Agricultural	3,142	\$2,895,952	\$3,406,306	\$6,302,258	\$170,445	\$6,131,813
Mining	800	\$1,047,107	\$3,764,260	\$4,811,367	\$32,050	\$4,779,317
Construction	6,431	\$11,931,885	\$6,729,383	\$18,661,267	\$501,374	\$18,159,893
Manufacturing	6,098	\$169,343,702	\$76,341,767	\$245,685,469	\$34,722,251	\$210,963,218
Public Utilities	1,925	\$27,313,821	\$23,330,330	\$50,644,151	\$8,702,224	\$41,941,927
Wholesale & Retail Trade	8,254	\$86,150,584	\$45,852,670	\$132,003,255	\$19,282,651	\$112,720,604
Finance, Insurance & Real Estate	9,377	\$68,150,897	\$45,228,973	\$113,379,870	\$13,693,370	\$99,686,500
Services	20,369	\$112,006,061	\$57,606,159	\$169,612,220	\$25,328,710	\$144,283,510
Miscellaneous	14,389	\$13,181,964	\$9,908,365	\$23,090,329	\$370,447	\$22,719,882
	70,785	\$492,021,973	\$272,168,214	\$764 100 187	\$102,803,522	\$661,386,665
Totals	70,765	J472,UZ1,773	3212,100,214	₹70 4 ,170,167	3102,003,322	2001,200,003

Corporate Income Tax Credits

Type of Credit	FY 2022	# Accounts	FY 2021	# Accounts	FY 2020	# Accounts
Finance Company Privilege	\$2,059,214	44	\$1,349,856	39	\$1,192,052	44
Jobs Tax	\$3,908,741	24	\$7,036,765	23	\$7,380,666	22
Ad Valorem	\$39,704,684	643	\$31,260,033	579	\$23,857,578	562
Gaming	\$2,603,896	3	\$9,914,215	7	\$7,934,511	6
Manufacturing Investment	\$3,684,390	25	\$1,782,419	16	\$3,907,138	23
Bank Share	\$143,201	7	\$168,107	8	\$215,058	8
Rural Economic Development (RED)	\$13,109,060	25	\$11,144,203	24	\$13,867,617	22
Broadband Technology	\$23,742,147	38	\$47,137,951	58	\$9,294,008	37
New Market	\$4,600,995	9	\$5,046,007	7	\$2,523,908	8
* All Other Credits	\$9,247,194	49	\$3,509,722	37	\$5,104,610	20
Total Corporate Credits	\$102,803,522	867	\$118,349,278	798	\$75,277,146	752

*All Other Credits

The amounts of credits taken by three or less taxpayers are grouped together in order to protect the confidentiality of each taxpayer's financial information. The below listing provides the remaining Corporate Tax Credits available of which nine have been utilized at least once in the past three years.

Airport Cargo Charges Credit	Financial Institution New Jobs Tax Credit	Prekindergarten Credit
Brownfield	Historical Rehab Credit	Premium Retaliatory Insurance Credit
Pusing a Contribution Charitable Tour	los as arts Consults	Overlift in a Chapitable Contails of an Contil
Business Contributions Charitable Tax	Import Credit	Qualifying Charitable Contribution Credit
Employer Dependent Care	Insurance Guaranty Fund	R & D Skills
Endowment Fund Charitable Credit	Job Training Credit	Reforestation
Export Credit	Land Donation	TANF Credit
	National Headquarters Credit	

The above statistics are based on the Tax Year as reported.

Corporate Income and Franchise Tax by County Fiscal Year 2022

	Number of			Taxes Before		Taxes After
County	Taxpayers	Income Tax	Franchise Tax	Credits	Tax Credits	Credits
Adams	400	\$215,407	\$311,168	\$526,575	\$102,625	\$423,950
Alcorn	500	\$132,245	\$383,962	\$516,207	\$52,330	\$463,877
Amite	100	\$33,644		\$71,170	\$3,072	\$68,098
Attala	169	\$32,202	\$119,176	\$151,378	\$2,109	\$149,269
Benton	44	\$12,771	\$8,496	\$21,266	\$8,557	\$12,709
Bolivar	699	\$655,557	\$422,255	\$1,077,812	\$69,335	\$1,008,477
Calhoun	208	\$181,766	\$121,635	\$303,402	\$9,803	\$293,599
arroll	70	\$42,535	\$11,570	\$54,105	\$0	\$54,105
hickasaw	293	\$99,397	\$239,013	\$338,410	\$18,137	\$320,273
hoctaw	64	\$12,445	\$23,976	\$36,422	\$0	\$36,422
laiborne	78	\$20,077	\$14,909	\$34,986	\$0	\$34,986
larke	86	\$57,092	\$24,026	\$81,118	\$31,420	\$49,698
lay	159	\$211,192	\$190,417	\$401,609	\$9,092	\$392,517
oahoma	614	\$481,926	\$459,787	\$941,712	\$41,762	\$899,950
opiah	294	\$253,949	\$96,335	\$350,284	\$46,725	\$303,559
ovington	221	\$170,375	\$253,060	\$423,435	\$0	\$423,435
esoto	1,245	\$2,018,705	\$832,422	\$2,851,127	\$25,008	\$2,826,119
orrest	959	\$1,411,119		\$3,069,142	\$1,207,708	\$1,861,434
ranklin	77	\$172,316	\$98,656	\$270,972	\$66,432	\$204,540
eorge	183	\$193,204	\$113,824	\$307,028	\$144,145	\$162,883
reene	87	\$12,461	\$31,689	\$44,150	\$0	\$44,150
renada	260	\$532,541	\$255,771	\$788,311	\$120,913	\$667,398
ancock	419	\$685,440	\$269,346	\$954,786	\$605,375	\$349,411
arrison	2,309	\$216,093	\$5,120,756	\$5,336,849	\$120,865	\$5,215,984
inds	3,428	\$18,711,972	\$9,746,239	\$28,458,210	\$5,337,836	\$23,120,374
olmes	125	\$55,461	\$109,408	\$164,869	\$4,432	\$160,437
umphreys	126	\$12,047	\$71,132	\$83,178	\$0	\$83,178
saquena	27	\$14,208	\$11,285	\$25,493	\$0	\$25,493
awamba	237	\$88,219	\$234,913	\$323,132	\$1,833	\$321,299
ackson	1,373	\$1,656,716		\$2,689,056	\$233,941	\$2,455,115
asper	150 28	\$256,197	\$189,710	\$445,907 \$12,045	\$71,188	\$374,719 \$12,045
efferson efferson Davis		\$3,281	\$8,764	\$12,045 \$54,680	\$0 \$0	\$12,045 \$54,680
efferson Davis	71 659	\$23,035	\$31,645 \$1,729,909	\$54,680 \$4,547,127	\$0 \$3,387,988	\$54,680 \$1,150,140
ones		\$2,817,228		\$4,547,137		\$1,159,149
emper	54 780	\$394,745	\$24,252	\$418,997	\$22	\$418,975
afayette	789	\$878,501	\$479,061	\$1,357,562	\$61,020	\$1,296,542
amar	836	\$438,410	\$420,010	\$858,420	\$4,977	\$853,443
auderdale	892	\$1,369,084	\$1,207,614	\$2,576,697	\$224,261	\$2,352,436
awrence	93	\$86,145	\$42,534	\$128,679	\$74,143	\$54,536
eake	147	\$35,624	\$42,632	\$78,256	\$6,721	\$71,535
ee	1,492	\$8,381,395	\$5,610,957	\$13,992,352	\$3,390,023	\$10,602,329
eflore	522	\$1,354,461	\$831,773	\$2,186,235	\$731,753	\$1,454,482
incoln	502	\$427,679	\$277,908	\$705,587	\$197,933	\$507,654
owndes	743	\$1,095,694	\$833,518	\$1,929,212	\$761,899	\$1,167,313
ladison	2,882	\$36,702,305	\$3,784,052	\$40,486,357	\$16,004,687	\$24,481,670
larion	371	\$119,256	\$351,394	\$470,650	\$0	\$470,650

Corporate Income and Franchise Tax by County Fiscal Year 2022

	Number of			Taxes Before	-	Taxes After
County	Taxpayers	Income Tax	Franchise Tax	Credits	Tax Credits	Credits
Marshall	155	\$82,507	\$382,740	\$465,247	\$0	\$465,247
Monroe	319	\$403,247	\$252,034	\$655,280	\$86,551	\$568,729
Montgomery	81	\$21,588	\$87,704	\$109,292	\$0	\$109,292
Neshoba	238	\$2,166,847	\$724,532	\$2,891,379	\$265,392	\$2,625,987
Newton	148	\$101,410	\$67,561	\$168,971	\$42,004	\$126,967
Noxubee	77	\$53,976	\$247,682	\$301,658	\$3,013	\$298,645
Oktibbeha	434	\$2,232,468	\$263,601	\$2,496,070	\$42,385	\$2,453,685
Panola	273	\$1,289,730	\$507,555	\$1,797,284	\$31,458	\$1,765,826
Pearl River	502	\$628,167	\$357,648	\$985,815	\$21,343	\$964,472
Perry	60	\$35,052		\$72,283	\$0	\$72,283
Pike	504	\$514,887	\$392,365	\$907,252	\$255,196	\$652,056
Pontotoc	302	\$1,034,723		\$1,441,851	\$788,564	\$653,287
Prentiss	312	\$38,061	\$64,443	\$102,504	\$0	\$102,504
Quitman	90	\$18,317		\$74,257	\$0	\$74,257
Rankin	3,108	\$4,446,273		\$7,016,877	\$582,493	\$6,434,384
Scott	283	\$205,578	\$272,044	\$477,622	\$27,031	\$450,591
Sharkey	227	\$92,321	\$97,986	\$190,308	\$0	\$190,308
Simpson Smith	268 100	\$43,755 \$20,651	\$331,151 \$58,979	\$374,906 \$79,630	\$3,390 \$14,930	\$371,516 \$64,700
Stone	202	\$122,367	\$188,188	\$310,554	\$17,077	\$293,477
Sunflower	491	\$787,843		\$1,341,132	\$499,321	\$841,811
Tallahatchie	129	\$439,307	\$85,828	\$525,135	\$58,049	\$467,086
Tate	138	\$263,844		\$456,468	\$70,197	\$386,271
Tippah	252	\$739,901	\$413,866	\$1,153,767	\$467,320	\$686,447
Tishomingo	232	\$61,776	\$115,690	\$177,465	\$12,666	\$164,799
Tunica	283	\$213,599	\$249,259	\$462,858	\$19,036	\$443,822
Union	257	\$1,317,237		\$1,712,400	\$885,250	\$827,150
Walthall	124	\$10,751	\$31,651	\$42,402	\$2,456	\$39,946
Warren	602	\$370,043		\$1,029,517	\$44,894	\$984,623
Washington	927	\$937,581	\$651,605	\$1,589,185	\$124,763	\$1,464,422
Wayne	226	\$537,180	\$484,427	\$1,021,608	\$58,007	\$963,601
Webster	105	\$8,537	\$37,684	\$46,221	\$0	\$46,221
Wilkinson	61	\$15,823	\$21,723	\$37,547	\$0	\$37,547
Winston	199	\$224,884	\$594,514	\$819,398	\$156,943	\$662,455
Yalobusha	99	\$260,017	\$93,148	\$353,165	\$0	\$353,165
Yazoo	281	\$383,332	\$295,513	\$678,845	\$0	\$678,845
Total For Counties	37,174	\$102,899,701	\$50,411,419	\$153,311,120	\$37,759,799	\$115,551,321
Total Out-Of-State	33,611	\$389,122,272	\$221,756,794	\$610,879,067	\$65,043,723	\$545,835,344
Grand Total	70,785	\$492,021,973	\$272,168,214	\$764,190,187	\$102,803,522	\$661,386,665

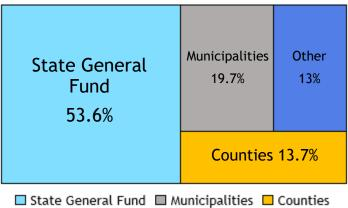
Gaming and Severance

Gaming Tax Summary	page 99
Severance Tax Summary	page 100
Severance Distributions to Counties	page 101

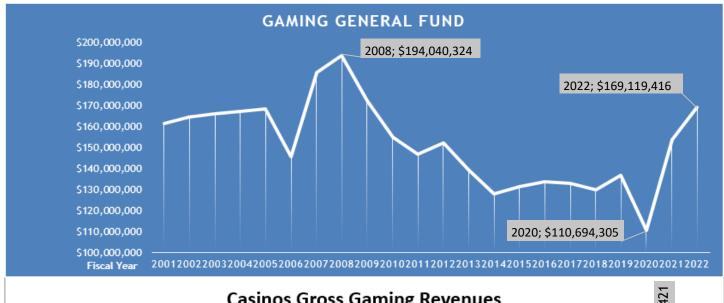
Gaming Taxes

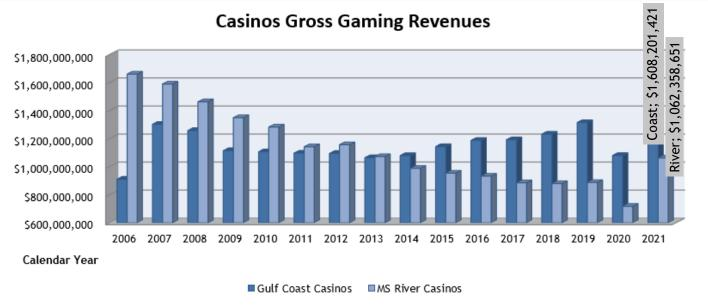
All legal gaming conducted in Mississippi is subject to taxation. All establishments where gaming is conducted and where gambling devices are operated, and manufacturers, sellers and distributors of certain gambling devices and equipment are subject to tax.

Transfers from Gaming Tax Collections	FY 2022	
State General Fund	\$169,119,416	
Highway Construction Bond Sinking Fund	\$36,000,000	
Gaming State Highway Fund	\$4,981,058	
Municipalities	\$62,137,346	
Counties	\$43,342,444	
Total Transfers	\$315,580,265	



Highway Construction Bond and Other Funds





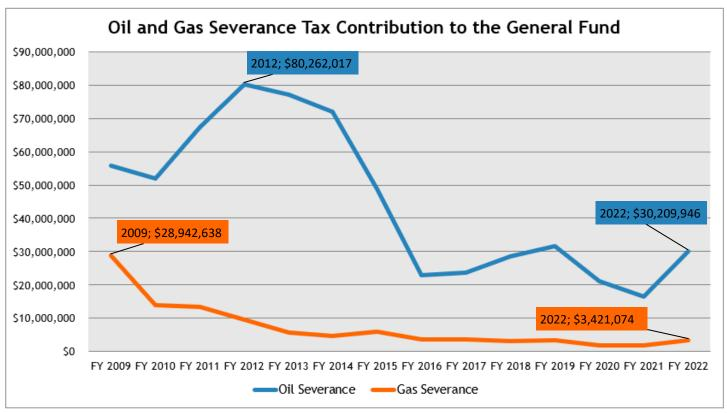
The Covid-19 Pandemic impacted all casinos in the State, and the casinos were closed to the public from March 17, 2020 until the end of May 2020. The Mississippi River Flood occurred during 2011 and impacted most river casinos. The economic recession impacted 2008, 2009, and 2010. Hurricane Katrina, August 29, 2005 impacted all Coast casinos.

Severance Taxes

Severance Taxes are imposed on persons who remove or extract certain natural resources from within the soil or waters of Mississippi. Oil and Gas are taxed at 6% of the value determined at the point of production. The tax rates for Timber Severance are determined upon type, quantity or weight of timber products produced and vary by the type of product.

FY 2022 Transfers with Comparison to Prior Year

Timber Severance Tax	FY 2022	FY 2021	Change	Forest Resources
General Fund	\$12,952		226.19%	80%
Counties	\$792,142	\$805,869		
Forest Resources	\$3,142,646	\$3,203,923	-1.91%	
Timber Severance Tax Transfers	\$3,947,740	\$4,013,762	-1.64%	
Oil Severance Tax	.	*** · · · · ===	0.4.000/	State General Fund 27%
General Fund	\$30,209,946	\$16,416,775	84.02%	73%
Counties	\$11,394,542	\$6,240,653	82.59%	
Oil Severance Tax Transfers	\$41,604,488	\$22,657,429	83.62%	
Gas Severance Tax				State General Fund 32%
General Fund	\$3,421,074	\$1,766,228	93.69%	68%
Counties	\$1,610,865	\$859,778	87.36%	
Gas Severance Tax Transfers	\$5,031,939	\$2,626,006	91.62%	☐ State General Fund ☐ Counties ☐ Forest Resources



Severance Tax Distributions to Counties Fiscal Year 2022

County	Gas Severance	Oil Severance	Timber Severance	Total Payments	County	Gas Severance	Oil Severance	Timber Severance	Total Payments
Adams		\$551,047	\$5,002	\$556,049	Leflore		\$16,271	\$	\$16,279
Alcorn		-	\$3,153	\$3,153	Lincoln		\$564,436	\$17,830	\$582,267
Amite	\$708	\$698,338	\$31,124	\$730,169	Lowndes	\$8,059	\$10,806	\$2,167	\$21,032
Attala			\$23,717	\$23,717	Madison		\$22,526	\$15,276	\$37,802
Benton			\$940	\$940	Marion	\$125,239	\$43,988	\$10,064	\$179,291
Bolivar			\$285	\$285	Marshall			\$1,699	\$1,699
Calhoun			\$13,347	\$13,347	Monroe	\$52,086	\$14,687	\$8,635	\$75,409
Carroll			\$9,260	\$9,260	Montgomery			\$8,378	\$8,378
Chickasaw	\$8,148	\$2,973	\$10,191	\$21,313	Neshoba			\$19,608	\$19,608
Choctaw			\$12,370	\$12,370	Newton			\$19,377	\$19,377
Claiborne			\$6,897	\$6,897	Noxubee			\$11,508	\$11,508
Clarke		\$357,304	\$22,453	\$379,757	Oktibbeha	\$157,356		\$3,610	\$160,966
Clay	\$11,067	\$1,162	\$4,852	\$17,082	Panola			\$3,833	\$3,833
Coahoma			\$191	\$191	Pearl River	\$5,820	\$13,143	\$14,542	\$33,505
Copiah			\$22,105	\$22,105	Perry	\$1,885	\$165,881	\$15,664	\$183,430
Covington	\$168,545	\$324,609	\$11,747	\$504,901	Pike	\$47	\$297,501	\$6,976	\$304,524
Desoto			\$751	\$751	Pontotoc	\$2,470		\$7,148	\$9,619
Forrest	\$7,426	\$11,053	\$4,661	\$23,141	Prentiss			\$6,921	\$6,921
Franklin	\$979	\$241,940	\$16,545	\$259,465	Quitman				0\$
George			\$4,330	\$4,330	Rankin		\$6,120	\$18,099	\$24,219
Greene	\$67	\$63,879	\$27,953	\$91,899	Scott			\$11,448	\$11,448
Grenada			\$7,202	\$7,202	Sharkey			\$419	\$419
Hancock			606\$	606\$	Simpson	\$148	\$199,809	\$16,351	\$216,308
Harrison			\$4,570	\$4,570	Smith	\$148,627	\$722,068	\$15,066	\$885,761
Hinds	\$2,588	\$200,352	\$8,586	\$214,526	Stone			\$7,945	\$7,945
Holmes		\$2,557	\$8,449	\$11,007	Sunflower			\$\$	9\$
Humphreys			\$\$	\$\$	Tallahatchie			\$1,724	\$1,724
Issaquena			\$911	\$911	Tate			\$60	\$60
Itawamba	\$39		\$11,392	\$11,430	Tippah			\$6,285	\$6,285
Jackson			\$2,123	\$2,123	Tishomingo			\$7,848	\$7,848
Jasper	\$96,990	\$1,699,099	\$21,964	\$1,818,053	Tunica				\$0
Jefferson	\$5,609	\$83,154	\$13,878	\$102,641	Union	\$90,135		\$2,609	\$92,744
Jefferson Davis	\$277,527	\$126,783	\$9,846	\$414,157	Walthall	\$15,849	\$6,994	\$10,730	\$33,573
Jones	\$107,596	\$1,655,451	\$13,901	\$1,776,949	Warren	\$4,508	\$828	\$4,640	46,977
Kemper	\$14,227		\$25,951	\$40,179	Washington			\$624	\$624
Lafayette			\$6,718	\$6,718	Wayne	\$6,317	\$1,581,364	\$22,361	\$1,610,042
Lamar	\$183,796	\$296,710	\$10,240	\$490,746	Webster			\$12,833	\$12,833
Lauderdale			\$23,506	\$23,506	Wilkinson	\$1,286	\$393,921	\$15,444	\$410,651
Lawrence	\$13,214	\$44,745	\$16,014	\$73,973	Winston			\$14,067	\$14,067
Leake			\$19,859	\$19,859	Yalobusha			\$6,719	\$6,719
Lee	\$3,423		\$2,577	\$6,000	Yazoo	\$86,083	\$973,040	\$3,140	\$1,062,263

\$792,142 \$13,797,549

\$11,394,542

\$1,610,865

Alcoholic Beverages

ABC Collections and Transfers	page 103
Revolving Fund Statement of Operations	page 104
Breakdown of Cost on Average Purchase	page 105
Product Sales and Collections by County	page 106
Permit Fees Distributed to Counties and Municipalities	page 108
Collections and Volume Sales Since 1967	page 109
Wet Dry Map for Alcoholic Beverages	page 110

ABC Collections and Transfers

The Mississippi Alcoholic Beverage Control was created for the purpose of enforcing the liquor laws and for the distribution of alcohol products in this state. Along with 17 other states, Mississippi is a control state meaning it exercises complete control over the wholesale distribution of alcoholic beverages. All legal alcohol entering Mississippi from manufacturers must be shipped directly to the ABC's Liquor Distribution Center from which ABC sells the products to licensed retailers for ultimate sale to the public.

An alcoholic beverage is either a distilled spirit or a wine product that contains more than 5% alcohol by weight. Beer and light wine products are not included and are not distributed by the ABC. The excise tax on sparkling wine and champagne is \$1.00 per gallon, other wines are 35 cents per gallon, and distilled spirits are \$2.50 per gallon. Additionally, all alcoholic beverage products are subject to an additional 27%% markup on the wholesale purchase of alcoholic beverages. A permit is required to sell alcohol in this state.

The below collections result from the operations of the Liquor Distribution Center and the licensing of retail businesses.

Collections and Source		Fiscal Year 2022	Fiscal Year 2021
conections and source	Statutory Markup	\$103,229,840	\$101,726,765
	Excise Tax	\$15,754,460	\$16,277,521
	Permit Filing Fees	\$110,414	\$86,978
	Permit License Fees	\$4,884,267	\$4,449,406
	Sales Tax	\$36,089,986	\$35,525,009
	Permit Fines	\$1,500	\$5,500
	Fingerprint Fees	, , , , , ,	1-,
	Total Collections	\$160,070,467	\$158,071,179
Transfers			
	General Fund (portion of markup)	\$91,737,994	\$90,902,219
	Excise Tax	\$15,765,505	\$16,388,372
	Permit Fees	\$1,425,450	\$1,346,946
	Permit Fines	\$4,500	\$4,500
	Fingerprint Fees	\$96	
	Transferred to General Fund	\$108,933,546	\$108,642,038
	Cities and Counties (Permit Fees)	\$3,541,150	\$3,061,833
	Department of Mental Health (Alcohol Abuse)	\$11,215,220	\$11,132,115
	Department of Revenue (Sales Tax)	\$35,910,809	\$35,640,058
	Transfers to Other Funds	\$50,667,178	\$49,834,006
	Grand Total Transfers	\$159,600,724	\$158,476,044

Collections are transferred the month following collection. June 2021 collections were transferred in July 2021, which is the first month of Fiscal Year 2022.

[&]quot;...It shall specifically be the duty of the Commissioner of Revenue, and he shall have power and authority...to administer and enforce the "Local Option Alcoholic Beverage Control Law," being Section 67-1-1 et seq..." MCA § 27-3-31

Revolving Fund Statement of Operations For Fiscal Year Ending June 30, 2022 With Comparative Figures For 2021

	2022	2021
Sales - Alcoholic Beverages	\$538,288,849	\$527,886,409
Cost of Goods Sold:		
Beginning Inventory	\$747,726	\$808,081
Purchases	\$423,548,125	\$416,802,795
Freight In		\$8,777
Cost of Goods Available for Sale	\$424,295,851	\$417,619,654
Less: Ending Inventory	<u>\$685,891</u>	<u>\$747,726</u>
Cost of Goods Sold	\$423,609,961	\$416,871,928
Gross Profit From Sales	\$114,678,889	\$111,014,481
Less Expenditures:		
Freight Out	\$22,717,617	\$20,386,274
Net Profit from Sales	\$91,961,272	\$90,628,207
Non-Operating Income:		
Miscellaneous	\$0	\$0
Refund of Prior Year Warrant	\$0	\$0
Permit Fines	<u>\$1,500</u>	\$5,500
Net Profit for the Year	\$91,962,772	\$90,633,707

Breakdown of Cost Based on Product Type FY 2022

Spirits Average Cost for a 750 ml bottle of distilled spirits

Wine Average Cost for a 750 ml bottle of wine

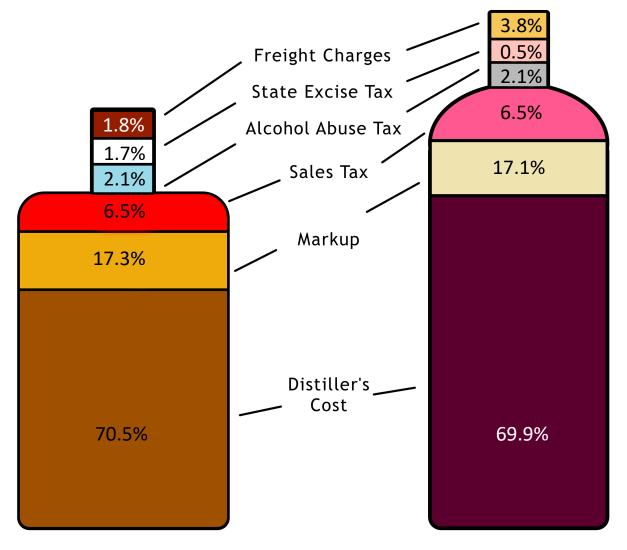
\$13.80

\$9.65 \$2.36 \$0.29 \$0.07 \$0.53

\$12.90 \$0.90 \$13.80

c	2	O		•	O
- 2	2	O	_	O	O

Distiller's Cost	\$20.22	Vintner's Cost
Mark Up	\$4.95	Mark Up
Alcohol Abuse Tax	\$0.61	Alcohol Abuse Tax
State Excise Tax	\$0.50	State Excise Tax
Freight Charges	\$0.53	Freight Charges
Average Cost	\$26.80	Average Cost
Sales Tax	<u>\$1.88</u>	Sales Tax
Total Average Cost	\$28.68	Total Average Cost



ABC Product Sales and Tax Collections by County

Taxes Collected by ABC from the Sale of Product for Fiscal Year 2022

Total Sales	Total	Sales	
-------------	-------	-------	--

Number of		and Tax			Alcohol	
County	Permits	Sales	7% Sales Tax	Collections	Excise Tax	Abuse Tax
Adams	53	\$5,453,730	\$381,761	\$5,835,491	\$162,836	\$118,950
Alcorn	22	\$4,153,192	\$290,724	\$4,443,915	\$151,880	\$89,465
Amite	4	\$310,162	\$21,711	\$331,873	\$13,721	\$6,606
Attala	10	\$2,418,743	\$169,313	\$2,588,056	\$79,279	\$52,507
Bolivar	31	\$6,737,007	\$471,591	\$7,208,598	\$207,511	\$146,892
Calhoun	2	\$659,134	\$46,139	\$705,273	\$30,350	\$13,973
Carroll	4	\$461,431	\$32,300	\$493,731	\$18,431	\$9,907
Chickasaw	9	\$2,185,623	\$152,994	\$2,338,617	\$82,914	\$47,148
Claiborne	3	\$755,616	\$52,893	\$808,509	\$26,141	\$16,362
Clarke	3	\$518,677	\$36,307	\$554,984	\$23,173	\$11,026
Clay	14	\$2,893,826	\$202,568	\$3,096,394	\$92,291	\$62,942
Coahoma	28	\$3,902,102	\$273,148	\$4,175,250	\$136,376	\$84,343
Copiah	12	\$3,033,615	\$212,353	\$3,245,968	\$104,270	\$65,736
Covington	6	\$2,125,474	\$148,783	\$2,274,257	\$74,397	\$46,039
DeSoto	131	\$45,315,255	\$3,172,073	\$48,487,328	\$1,321,588	\$993,458
Forrest	90	\$22,919,255	\$1,601,710	\$24,520,965	\$634,432	\$502,807
Grenada	18	\$4,718,131	\$330,270	\$5,048,401	\$152,969	\$102,593
Hancock	66	\$9,427,250	\$654,678	\$10,081,929	\$297,467	\$204,511
Harrison	308	\$50,834,536	\$3,505,507	\$54,340,043	\$1,532,273	\$1,108,017
Hinds	196	\$63,936,990	\$4,475,597	\$68,412,586	\$1,809,112	\$1,399,745
Holmes	8	\$1,382,841	\$96,799	\$1,479,640	\$54,720	\$29,669
Humphreys	3	\$808,655	\$56,606	\$865,261	\$28,142	\$17,518
Issaquena	1	\$0	\$0	\$0	\$0	\$0
Itawamba	10	\$1,285,636	\$89,995	\$1,375,631	\$46,864	\$27,775
Jackson	150	\$28,843,091	\$2,019,016	\$30,862,107	\$870,834	\$629,344
Jasper	6	\$1,362,632	\$95,385	\$1,458,016	\$45,999	\$29,704
Jefferson	6	\$781,167	\$54,682	\$835,849	\$28,118	\$16,908
Jefferson Davis	5	\$1,069,092	\$74,836	\$1,143,929	\$39,319	\$23,145
Jones	34	\$8,218,341	\$575,285	\$8,793,626	\$287,408	\$177,547
Kemper	2	\$376,615	\$26,363	\$402,979	\$17,365	\$8,012
Lafayette	104	\$19,467,584	\$1,362,731	\$20,830,315	\$507,411	\$427,670
Lamar	52	\$8,637,077	\$604,595	\$9,241,672	\$239,027	\$188,652
Lauderdale	62	\$13,171,711	\$914,592	\$14,086,303	\$439,713	\$285,489
Lawrence	4	\$768,890	\$53,823	\$822,713	\$29,243	\$16,523
Lee	102	\$22,546,397	\$1,578,249	\$24,124,646	\$680,433	\$491,689
Leflore	24	\$5,863,308	\$410,433	\$6,273,741	\$195,490	\$127,028
Lincoln	17	\$3,679,252	\$257,548	\$3,936,800	\$124,184	\$79,664
Lowndes	45	\$12,319,798	\$853,924	\$13,173,722	\$354,612	\$269,560
Madison	145	\$47,512,832	\$3,325,901	\$50,838,734	\$1,145,514	\$1,045,491
Marion	9	\$2,516,444	\$176,151	\$2,692,595	\$90,126	\$54,294
Marshall	10	\$3,586,857	\$251,080	\$3,837,937	\$129,743	\$77,563
Monroe	11	\$2,777,567	\$194,430	\$2,971,997	\$102,648	\$59,803
Montgomery	6	\$939,665	\$65,777	\$1,005,442	\$35,928	\$20,287
Neshoba	16	\$4,706,209	\$329,435	\$5,035,644	\$165,780	\$102,095
Newton	2	\$1,191,326	\$83,393	\$1,274,719	\$42,566	\$25,723
Noxubee	5	\$1,230,824	\$86,158	\$1,316,982	\$46,360	\$26,532
Oktibbeha	56	\$11,761,458	\$823,303	\$12,584,761	\$359,513	\$256,552
106	30	\$11,701,130	Ţ0 <u>2</u> 3,303	· ·	rtment of Revenue Annual R	

ABC Product Sales and Tax Collections by County

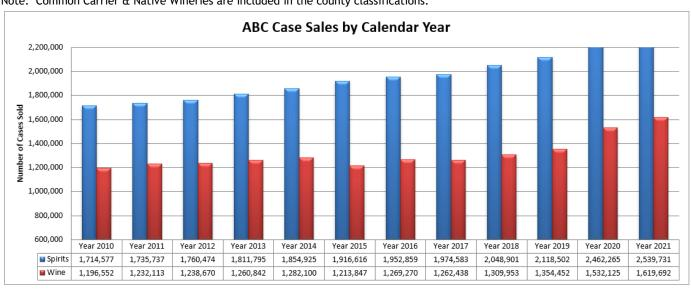
Taxes Collected by ABC from the Sale of Product for Fiscal Year 2022

	Number of			Total Sales and Tax		Alcohol
County	Permits	Sales	7% Sales Tax	Collections	Excise Tax	Abuse Tax
Panola	26	\$5,743,957	\$402,078	\$6,146,034	\$203,616	\$124,191
Pearl River	17	\$98,213	\$6,875	\$105,088	\$4,412	\$2,090
Perry	2	\$443,815	\$31,067	\$474,882	\$19,546	\$9,434
Pike	34	\$6,827,677	\$477,939	\$7,305,616	\$225,664	\$148,073
Pontotoc	6	\$2,326,131	\$162,829	\$2,488,961	\$84,575	\$50,336
Prentiss	6	\$1,194,100	\$83,587	\$1,277,687	\$48,667	\$25,541
Quitman	3	\$676,951	\$47,387	\$724,338	\$22,800	\$14,747
Rankin	89	\$8,819,358	\$602,815	\$9,422,173	\$238,515	\$192,821
Scott	3	\$7,705	\$539	\$8,244	\$595	\$155
Sharkey	1	\$416,177	\$29,132	\$445,310	\$17,859	\$8,887
Simpson	10	\$2,846,794	\$199,276	\$3,046,070	\$101,892	\$61,453
Smith	2	\$529,470	\$37,063	\$566,533	\$18,346	\$11,507
Stone	6	\$2,000,219	\$140,015	\$2,140,235	\$68,779	\$43,292
Sunflower	21	\$4,257,111	\$297,999	\$4,555,110	\$138,964	\$92,505
Tallahatchie	6	\$775,555	\$54,289	\$829,844	\$29,269	\$16,653
Tate	8	\$2,898,006	\$202,861	\$3,100,866	\$97,567	\$69,234
Tippah	9	\$1,466,573	\$102,660	\$1,569,234	\$55,787	\$35,092
Tishomingo	9	\$1,592,560	\$111,479	\$1,704,039	\$63,870	\$34,254
Tunica	27	\$3,239,944	\$226,796	\$3,466,740	\$121,411	\$69,803
Union	11	\$2,590,451	\$181,332	\$2,771,783	\$95,000	\$55,828
Walthall	3	\$771,256	\$53,988	\$825,244	\$26,740	\$16,697
Warren	51	\$9,397,696	\$657,839	\$10,055,535	\$309,419	\$203,873
Washington	36	\$9,064,049	\$634,485	\$9,698,534	\$313,717	\$196,357
Wayne	10	\$1,986,257	\$139,038	\$2,125,295	\$80,779	\$42,623
Webster	1	\$0	\$0	\$0	\$0	\$0
Wilkinson	4	\$519,079	\$36,336	\$555,415	\$21,073	\$11,134
Winston	12	\$2,348,338	\$164,384	\$2,512,722	\$87,258	\$50,460
Yalobusha	8	\$916,355	\$64,145	\$980,500	\$34,938	\$19,685

Note: Common Carrier & Native Wineries are included in the county classifications.

\$3,946,405

\$517,265,218



\$276,249

\$36,117,394

\$4,222,654

\$553,382,612

\$133,309

\$15,722,840

2,335

Yazoo

Totals

\$85,545

\$11,289,536

ABC Permit Fees Distributed to Counties and Municipalities For Fiscal Year 2022

Counties

Municipalities

Total Counties	\$293,122					Total Municipalities	\$3,248,027
		Goodinaii	٠١,٥٥٥	r ass Christian	720,230		
		Goodman	\$1,800	Pass Christian	\$20,250		
		Gluckstadt	\$2,925	Pascagoula	\$22,713		
		Gloster	\$900	Oxford	\$203,875		
		Georgetown	\$900	Olive Branch	\$43,588	razoo City	JU, 7 JU
		Gautier	\$4,500 \$19,575	Okolona	\$2,250	Yazoo City	\$6,750
		Fulton	\$900 \$4,500	Ocean Springs	\$900 \$104,325	Woodville	\$900 \$900
		Friars Point	\$1,125 \$900	Noxapater Oakland	\$900 \$900	Winstonville	\$4,275 \$900
		Flowood Forest	\$51,675 \$1,125	North Carrollton	\$450 \$900	Wiggins Winona	\$4,500 \$4,275
		Florence	\$1,350	Newton	\$225	West Point	\$14,783
		Flora	\$4,725 \$4,725	New Albany	\$13,425	West Point	\$900
		Fayette	\$2,700 \$4,725	Nettleton	\$2,250 \$12,425	Waynesboro	\$8,477
		Eupora	\$450 \$2,700	Natchez	\$48,700	Waveshore	\$13,950 \$2,477
		Enterprise	\$450 \$450	Mound Bayou	\$900 \$48,700	Water Valley	\$4,050 \$12,050
						•	
ו מנטטעטוומ	2443	Durant	\$2,700 \$1,800	Moss Point	\$13,500	Vicksburg	\$1,600 \$51,675
Yalobusha	\$225	Drew	\$2,700	Moorhead	\$900	Valuen	\$1,800
Wilkinson	\$1,350	D'Iberville	\$81,225	Monticello	\$3,600	Vaiden	\$1,800
Wayne	\$450	Diamondhead	\$22,050	Merigold	\$900	Tylertown	\$2,475
Washington	\$4,050	DeKalb	\$1,800	Meridian	\$48,683	Tutwiler	\$900
Warren	\$2,025	Decatur	\$1,800	Mendenhall	\$1,350	Tupelo	\$64,275
Tunica	\$81,675	Crystal Springs	\$2,250	McComb	\$25,650	Tunica	\$2,700
Tippah	\$675	Crenshaw	\$900	Marks	\$1,800	Tishomingo	\$450
Tate	\$225	Crawford	\$900	Marion	\$2,700	Terry	\$1,575
Tallahatchie	\$225	Corinth	\$21,150	Magnolia	\$2,700	Tchula	\$900
Sunflower	\$450	Como	\$7,650	Magee	\$7,200	Taylor	\$1,950
Rankin	\$25,500	Columbus	\$56,400	Madison	\$48,197	Sunflower	\$1,800
Pike	\$3,600	Columbia	\$6,000	Macon	\$3,150	Sumner	\$900
Pearl River	\$1,185	Collins	\$4,050	Maben	\$900	Summit	\$1,800
Panola	\$900	Clinton	\$12,600	Lucedale	\$450	Starkville	\$78,900
Okitibbeha	\$675	Cleveland	\$28,500	Louisville	\$9,450	Southaven	\$112,407
Neshoba	\$26,400	Clarksdale	\$17,100	Long Beach	\$27,825	Soso	\$1,800
Monroe	\$60	Charleston	\$2,700	Liberty	\$2,025	Shelby	\$1,800
Marshall	\$900	Centreville	\$900	Lexington	\$1,350	Shaw	\$900
Madison	\$11,700	Carrollton	\$900	Leland	\$5,400	Senatobia	\$6,750
Lowndes	\$1,110	Canton	\$18,225	Laurel	\$28,125	Sardis	\$2,025
Leflore	\$2,025	Caledonia	\$900	Lambert	\$900	Saltillo	\$3,150
Lee	\$2,885	Byram	\$11,025	Kosciusko	\$6,675	Ruleville	\$1,125
Lauderdale	\$1,500	Byhalia	\$2,700	Jonestown	\$900	Rosedale	\$900
Lamar	\$7,622	Burnsville	\$1,800	Jackson	\$330,548	Rolling Fork	\$900
Lafayette	\$8,325	Brooksville	\$1,800	luka	\$2,250	Ripley	\$5,400
Jefferson	\$1,350	Brookhaven	\$15,300	Itta Bena	\$900	Ridgeland	\$165,750
Jasper	\$2,250	Brandon	\$13,725	Inverness	\$900	Richton	\$900
Jackson	\$23,850	Boyle	\$2,250	Indianola	\$9,900	Raymond	\$900
Itawamba	\$60	Booneville	\$4,050	Houston	\$5,850	Raleigh	\$2,250
Issaquena	\$450	Biloxi	\$497,425	Horn Lake	\$21,825	Quitman	\$2,250
Humphreys	\$675	Bentonia	\$900	Holly Springs	\$3,600	Prentiss	\$2,475
Hinds	\$7,000	Belzoni	\$1,800	Hollandale	\$1,350	Potts Camp	\$900
Harrison	\$16,075	Belmont	\$1,350	Hernando	\$21,150	Port Gibson	\$2,700
Hancock	\$41,755	Beaumont	\$900	Heidelberg	\$900	Pope	\$900
Forrest	\$1,275	Bay St. Louis	\$68,850	Hazlehurst	\$8,100	Pontotoc	\$5,400
Desoto	\$3,375	Bay Springs	\$1,800	Hattiesburg	\$156,750	Pittsboro	\$1,350
Coahoma	\$4,035	Batesville	\$14,400	Guntown	\$2,250	Pickens	\$1,800
Clay	\$675	Bassfield	\$1,350	Gulfport	\$211,582	Picayune	\$9,225
Bolivar	\$450	Baldwyn	\$2,475	Grenada	\$14,625	Philadelphia	\$6,525
Amite	\$675	Amory	\$3,825	Greenwood	\$27,525	Petal	\$11,700
Adams	\$3,435	Aberdeen	\$4,050	Greenville	\$38,250	Pearl	\$17,325
Adams	\$3.435	Aberdeen	\$4.050	Greenville	\$38.250	Pearl	\$17.325

ABC Gross Revenue Collections and Volume Sales Since 1967

-	W . 5					Other		
Fiscal	Net Proceeds	Dawwit Face	Fusias Tau		Alcohol	Charges	Total Davisson	Number of
Year	from Sales	Permit Fees	Excise Tax	Sales Tax	Abuse Tax	and Fees	Total Revenue	Cases Sold
1967	\$4,828,867	\$1,181,755	\$4,087,917	\$1,147,824	\$0	\$0	\$11,246,363	759,373
1968	\$5,567,423							898,832
1969	\$6,681,861	\$1,221,605		. , ,	\$0			1,061,396
1970	\$7,520,372	\$1,218,174			\$0			1,191,768
1971	\$8,153,146	\$1,333,466						1,313,110
1972	\$9,267,250	\$1,464,780						1,534,748
1973	\$9,919,741	\$1,540,525						1,627,104
1974	\$10,423,278							1,640,151
1975	\$11,679,390			. , ,	\$0			1,781,558
1976	\$12,160,826							1,955,566
1977	\$12,619,518	\$1,817,905						1,954,092
1978	\$13,479,476	\$1,936,290			\$1,947,635			2,059,957
1979	\$16,060,508	\$2,061,910			\$2,348,279			2,104,817
1980	\$15,720,582				\$2,451,836			2,185,019
1981	\$16,965,131	\$2,388,305	\$10,467,578			\$177,378		2,188,206
1982	\$17,539,451	\$2,486,980	\$10,329,876	\$6,120,166	\$2,672,414	\$1,224,341	\$40,373,228	2,193,343
1983	\$17,712,639	\$2,557,675			\$2,704,710	\$1,250,285	\$40,646,750	2,184,785
1984	\$17,194,627	\$2,575,197			\$2,642,476	\$1,269,684		2,125,978
1985	\$17,952,681	\$2,528,245	\$9,695,175			\$1,269,816		2,113,954
1986	\$23,203,708	\$2,518,270		\$7,514,385	\$2,636,743	\$1,307,152	\$46,277,591	2,015,335
1987	\$22,733,279	\$2,401,495	\$8,704,561	\$7,327,801	\$2,570,149	\$1,243,386	\$44,980,671	1,935,543
1988	\$22,502,020	\$2,293,890	\$8,540,257	\$7,264,074		\$754,951		1,864,543
1989	\$22,912,245	\$2,335,140	\$8,468,491	\$7,328,730	\$2,567,762	\$29,250	\$43,641,618	1,855,216
1990	\$22,624,694	\$2,296,915	\$8,305,621	\$7,352,475			\$43,213,944	1,823,924
1991	\$23,143,192	\$2,304,200	\$8,252,943	\$7,580,569	\$2,693,982	\$35	\$43,974,921	1,797,456
1992	\$23,961,678	\$2,284,835	\$8,415,656	\$8,105,931	\$2,876,451	\$0	\$45,644,551	1,840,891
1993	\$24,319,717	\$2,515,710	\$8,425,356			\$0	\$47,582,371	1,813,367
1994	\$25,405,327	\$3,075,220	\$8,656,031	\$9,822,289	\$3,030,606	\$0	\$49,989,473	1,846,528
1995	\$25,769,780	\$3,103,240	\$8,683,665	\$9,965,060	\$3,075,087	\$68,424	\$50,665,256	1,859,154
1996	\$26,275,852	\$3,121,990	\$8,551,722	\$10,170,602	\$3,151,923	\$33,469	\$51,305,558	1,875,436
1997	\$28,047,282	\$3,290,370	\$8,693,618	\$10,736,535	\$3,342,457	\$32,178	\$54,142,440	1,924,249
1998	\$29,146,204							1,948,881
1999	\$30,766,800	\$3,786,555						2,003,085
2000	\$30,899,501	\$3,996,505						2,056,408
2001	\$32,219,412							2,039,630
2002	\$33,495,664							2,099,398
2003	\$35,012,545	\$4,326,205						2,187,477
2004	\$36,073,189	\$4,580,100			\$4,521,670			2,267,301
2005	\$38,297,220	\$4,731,015			\$4,707,201	\$365		2,328,683
2006	\$41,870,269	\$4,673,904			\$5,130,088			2,430,038
2007	\$44,105,211	\$5,404,315			\$5,440,523	\$11,028		2,519,164
2008	\$47,247,985	\$5,696,650			\$5,728,320			2,620,971
2009	\$50,035,263	\$5,446,140			\$5,895,659			2,698,421
2010	\$49,633,831	\$5,453,000			\$5,889,787			2,743,597
2011	\$49,973,915	\$5,492,395			\$6,031,743			2,815,972
2012	\$51,892,197				\$6,194,862			2,847,005
2013	\$55,213,167				\$6,442,912			2,888,914
2014	\$60,319,567				\$6,691,056			2,961,424
2015	\$56,685,955	\$5,965,585			\$7,157,153			3,089,226
2016	\$58,758,806	\$3,930,466			\$7,371,914			3,170,735
2017	\$62,054,742 \$63,858,304				\$7,599,823 \$7,838,701			3,197,406 3,275,143
2018 2019	\$63,858,394 \$66,717,012	\$4,400,570 \$4,567,933			\$7,828,701 \$8,169,599	\$8,500		3,275,143
2019	\$66,717,912 \$75,614,679	\$4,275,674 \$4,275,674			\$8,169,599			3,380,218 3,742,949
2020	\$90,628,207				\$9,261,436			3,742,949 4,181,867
2021	\$90,626,207		\$15,754,460		\$11,098,558			4,087,887
LULL	J71,701,272	,,,, ,,,,,,,,,,,,,,,,,,,,,,,,,,,,,,,,,	, , , , , , , , , , , , , , , , , , , 	730,007,700	711,200,300	0,500	Ç100,070, 4 07	-r,007,007
Totals	\$1,804,827,448	\$185,609,713	\$545,924,691	\$684,924,778	\$209,813,198	\$8,887,795	\$3,439,987,622	124,907,199

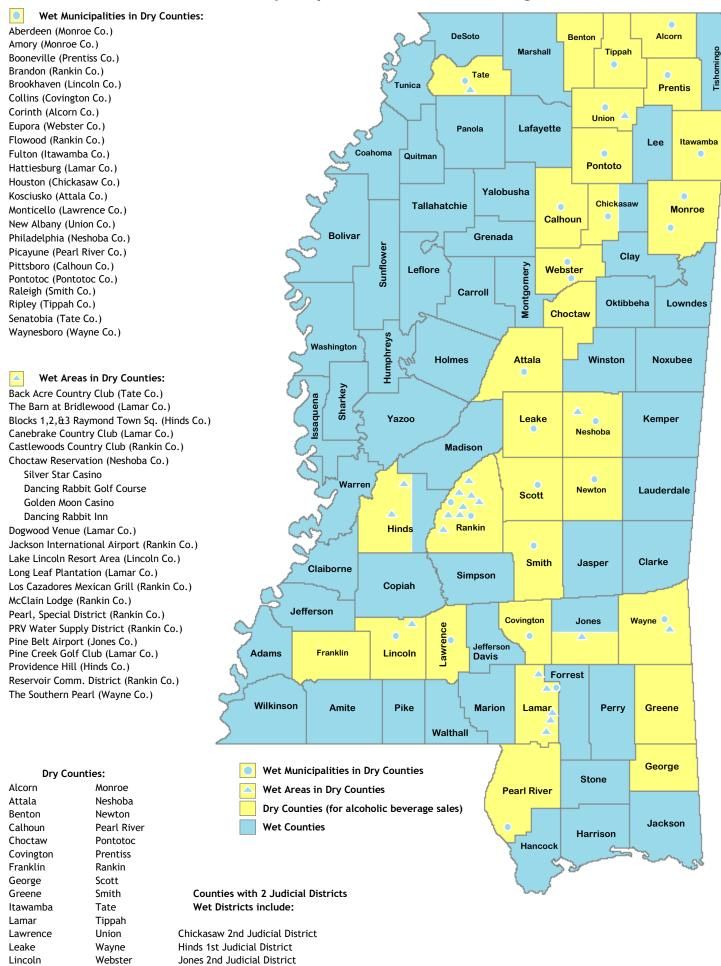
Sales Tax rate was 5% 1967 through November, 1983; 6% December, 1983 through May, 1992; and 7% June 1992 to present date.

Warehouse Surcharge was repealed February 1, 1988 when the loan for construction of the Liquor Distribution Center was paid in full.

Beginning March 3, 1999, ABC no longer required employee ID cards and discontinued permittee ID fees.

Prior to FY 2007, Miscellaneous and Permit Fines are included in the Net Proceeds of Sales.

Wet Dry Map for Alcoholic Beverages



Petroleum Tax

Transfers	page 113
Distributions to Municipalities	page 114
Distributions to Counties	page 116
Quantities and Collections by Fuel Type	page 118
International Fuel Tax Agreement	page 121



Grammy Museum Mississippi

Petroleum Transfers

Fiscal Year 2022

Mississippi Department of Transportation (MDOT) State Aid Road Program		\$319,182,810 \$57,158,943
Harrison County Road Protection	\$2,037,475	
Hancock County Road Protection	\$432,031	
Jackson County Road Protection	\$1,360,519	
Total Coastal Road Protection		\$3,830,024
Municipal Aid		\$1,602,824
County Distribution 5/14ths - Motor Fuel Tax		\$45,317,019
Harrison County Seawall	\$3,622,372	
Hancock County Seawall	\$768,095	
Jackson County Seawall	\$2,418,833	
Total Seawall Tax		\$6,809,300
Mississippi Aeronautics Commission		\$1,268,120
Department of Marine Resources		\$3,050,000
Department of Environmental Quality		\$7,802,005
MS Propane Education		\$133,347
Penalty Dyed-Diesel Fuel		\$2,741
Fire Marshall's Office		\$0
General Fund (Natural Gas)		\$958,614
Collection Fees Compressed Gas		\$345,459
Department of Wildlife, Fisheries and Parks		\$5,750,000
Locomotive Fuel Railroad Revitalization Fund		\$168,061
Total Transfers		\$453,379,268

Petroleum Tax Distributions to Municipalities From The Municipal Aid Fund

The municipal aid fund receives gasoline and special fuel taxes from the 5/14ths and 9/14ths share.

Municipality	FY 2022	FY 2021	Municipality	FY 2022	FY 2021	Municipality	FY 2022	FY 2021
Abbeville	\$1,222	\$1,283	Coahoma	\$922	\$1,107	Gluckstadt	\$928	
Aberdeen	\$4,788	\$4,873	Coffeeville	\$2,630	\$2,772	Golden	\$586	\$585
Ackerman	\$4,735	\$4,624	Coldwater	\$4,747	\$5,136	Goodman	\$3,990	\$4,158
Algoma	\$1,921	\$1,770	Collins	\$7,599	\$7,920	Greenville	\$24,884	\$25,568
Alligator	\$483	\$598	Columbia	\$6,404	\$6,538	Greenwood	\$13,212	\$13,202
Amory	\$6,287	\$6,352	Columbus	\$22,398	\$22,003	Grenada	\$13,038	\$13,004
Anguilla	\$1,922	\$2,223	Como	\$3,626	\$3,837	Gulfport	\$41,948	\$41,948
Arcola	\$944	\$1,015	Corinth	\$13,743	\$13,564	Gunnison	\$1,103	\$1,300
Artesia	\$1,142	\$1,320	Courtland	\$1,479	\$1,533	Guntown	\$6,528	\$6,119
Ashland	\$1,719	\$1,743	Crawford	\$1,626	\$1,923	Hatley	\$1,432	\$1,416
Baldwyn	\$3,521	\$3,102	Crenshaw	\$2,655	\$2,655	Hattiesburg	\$43,320	\$37,992
Bassfield	\$697	\$778	Crosby	\$974	\$974	Hazlehurst	\$3,413	\$3,481
Batesville	\$7,048	\$6,946	Crowder	\$2,136	\$2,136	Heidelberg	\$2,093	\$2,199
Bay Springs	\$5,317	\$5,470	Cruger	\$1,003	\$1,158	Hernando	\$15,035	\$13,995
Bay St. Louis	\$9,309	\$9,198	Crystal Springs	\$4,384	\$4,380	Hickory	\$1,463	\$1,623
Beaumont	\$2,542	\$2,912	D Iberville	\$7,298	\$6,458	Hickory Flat	\$1,703	\$1,841
Beauregard	\$909	\$958	D Lo	\$1,281	\$1,384	Hollandale	\$7,126	\$7,599
Belmont	\$5,977	\$6,189	Decatur	\$5,775	\$5,638	Holly Springs	\$7,523	\$7,647
Belzoni	\$6,455	\$6,845	DeKalb	\$3,115	\$3,492	Horn Lake	\$26,378	\$25,890
Benoit	\$1,231	\$1,371	Derma	\$2,986	\$3,075	Houston	\$3,690	\$3,599
Bentonia	\$1,141	\$1,293	Doddsville	\$252	\$288	Indianola	\$9,161	\$9,276
Beulah	\$868	\$1,001	Drew	\$5,567	\$5,661	Inverness	\$2,805	\$2,993
Big Creek	\$434	\$462	Duck Hill	\$2,093	\$2,242	Isola	\$2,085	\$2,184
Biloxi	\$31,711	\$29,990	Dumas	\$1,441	\$1,439	Itta Bena	\$5,556	\$6,019
Blue Mountain	\$2,854	\$2,818	Duncan	\$1,032	\$1,216	luka	\$3,074	\$3,008
Blue Springs	\$957	\$684	Durant	\$7,439	\$8,019	Jackson	\$46,884	\$46,884
Bolton	\$1,331	\$1,488	Ecru	\$2,693	\$2,685	Jonestown	\$3,393	\$3,813
Booneville	\$8,894	\$8,684	Eden	\$340	\$303	Jumpertown	\$1,398	\$1,470
Boyle	\$1,721	\$1,869	Edwards	\$2,665	\$2,714	Kilmichael	\$2,062	\$2,141
Brandon	\$20,083	\$18,846	Ellisville	\$3,402	\$3,306	Kosciusko	\$6,890	\$6,889
Braxton	\$564	\$560	Enterprise	\$1,572	\$1,611	Kossuth	\$563	\$627
Brookhaven	\$11,545	\$11,647	Ethel	\$1,162	\$1,254	Lake	\$992	\$992
Brooksville	\$3,265	\$3,669	Eupora	\$6,493	\$6,728	Lambert	\$4,435	\$4,914
Bruce	\$5,513	\$5,817	Falcon	\$434	\$501	Laurel	\$13,677	\$13,780
Bude	\$2,884	\$3,255	Falkner	\$1,473	\$1,574	Leakesville	\$2,663	\$2,750
Burnsville	\$2,777	\$2,867	Farmington	\$6,386	\$6,558	Learned	\$199	\$247
Byhalia	\$4,036	\$3,987	Fayette	\$4,721	\$4,943	Leland	\$3,269	\$3,331
Byram	\$6,782	\$6,385	Flora	\$5,226	\$5,540	Lena	\$456	\$444
Caledonia	\$3,246	\$3,123	Florence	\$3,767	\$3,595	Lexington	\$5,024	\$5,193
Calhoun City	\$5,006	\$5,322	Flowood	\$7,569	\$6,792	Liberty	\$2,009	\$2,230
Canton	\$10,952	\$11,451	Forest	\$5,636	\$5,646	Long Beach	\$10,687	\$10,070
Carrollton	\$888	\$582	French Camp	\$641	\$533	Louin	\$846	\$848
Carthage	\$4,731	\$4,724	Friars Point	\$3,145	\$3,525	Louise	\$582	\$609
Cary	\$864	\$959	Fulton	\$4,147	\$3,934	Louisville	\$6,500	\$6,586
Centreville	\$5,157	\$5,157	Gattman	\$248	\$264	Lucedale	\$8,881	\$8,952
Charleston	\$6,173	\$6,579	Gautier	\$15,277	\$14,965	Lula	\$758	\$875
Chunky	\$928	\$998	Georgetown	\$796	\$840	Lumberton	\$5,808	\$6,387
Clarksdale	\$15,105	\$15,596	Glen	\$1,197	\$1,236	Lyon	\$961	\$1,028
Cleveland	\$9,820	\$9,938	Glendora	\$457	\$453	Maben	\$2,667	\$2,667
Clinton	\$14,953	\$14,014	Gloster	\$2,857	\$2,940	Macon	\$8,060	\$8,304
114	,	•		,		ppi Department of Revenue A		

Petroleum Tax Distributions to Municipalities From The Municipal Aid Fund

The municipal aid fund receives gasoline and special fuel taxes from the 5/14ths and 9/14ths share.

Municipality	FY 2022	FY 2021	Municipality	FY 2022	FY 2021	Municipality	FY 2022	FY 2021
Madison	\$22,281	\$20,968	Petal	\$8,668	\$8,423	Snow Lake Shores	\$960	\$977
Magee	\$4,307	\$4,378	Philadelphia	\$7,407	\$7,427	Soso	\$1,160	\$1,148
Magnolia	\$6,555	\$7,260	Picayune	\$10,539	\$10,125	Southaven	\$50,843	\$48,652
Mantachie	\$3,473	\$3,504	Pickens	\$3,160	\$3,471	Starkville	\$24,133	\$23,727
Mantee	\$717	\$711	Pittsboro	\$547	\$606	State Line	\$1,925	\$1,730
Marietta	\$708	\$784	Plantersville	\$3,034	\$3,393	Stonewall	\$3,058	\$3,332
Marion	\$4,500	\$4,160	Polkville	\$2,177	\$2,499	Sturgis	\$716	\$778
Marks	\$4,823	\$5,205	Pontotoc	\$5,303	\$5,236	Summit	\$4,852	\$5,115
Mathiston	\$3,155	\$2,138	Pope	\$715	\$645	Sumner	\$898	\$948
Mayersville	\$1,526	\$1,675	Poplarville	\$8,602	\$8,682	Sumrall	\$4,803	\$4,352
McComb	\$11,940	\$11,904	Port Gibson	\$4,408	\$4,799	Sunflower	\$3,161	\$3,405
McCool	\$363	\$405	Potts Camp	\$1,461	\$1,602	Sylvarena	\$303	\$336
McLain	\$1,183	\$1,351	Prentiss	\$3,173	\$3,311	Taylor	\$1,029	\$986
Meadville	\$1,374	\$1,375	Puckett	\$962	\$928	Taylorsville	\$3,790	\$4,059
Mendenhall	\$7,268	\$7,669	Purvis	\$6,312	\$6,661	Tchula	\$5,705	\$6,288
Meridian	\$29,667	\$30,584	Quitman	\$6,770		Terry	\$3,092	\$2,790
Merigold	\$1,187		Raleigh	\$3,903		Thaxton	\$1,993	\$1,929
Metcalfe	\$2,687		Raymond	\$5,108		Tishomingo	\$1,079	\$1,038
Mize	\$990		Renova	\$1,919	\$1,921	Toccopola	\$791	\$738
Monticello	\$4,641	\$4,811	Richland	\$6,145		Tremont	\$1,427	\$1,424
Montrose	\$382		Richton	\$3,077		Tunica	\$3,149	\$3,154
Moorhead	\$6,480	\$7,065	Ridgeland	\$21,235		Tupelo	\$31,150	\$29,995
Morgan City	\$689		Rienzi	\$904		Tutwiler	\$5,568	\$3,304
Morton	\$3,550	\$3,439	Ripley	\$5,439		Tylertown	\$4,804	\$4,928
Moss Point	\$10,844	. ,	Rolling Fork	\$6,222		Union	\$6,088	\$6,088
Mound Bayou	\$4,409		Rosedale	\$5,024		Utica	\$1,923	\$2,153
Mt. Olive	\$2,893		Roxie	\$1,485		Vaiden	\$2,475	\$2,248
Myrtle	\$1,462		Ruleville	\$5,266		Vardaman	\$3,678	\$3,948
Natchez	\$13,522		Sallis	\$398		Verona	\$5,453	\$2,610
Nettleton	\$4,060		Saltillo	\$4,218		Vicksburg	\$20,465	\$20,713
New Albany	\$7,450		Sandersville	\$1,596	\$2,056	Walls	\$3,807	\$3,559
New Augusta	\$1,854		Sardis	\$5,168		Walnut	\$2,273	\$2,361
New Hebron	\$1,289		Satartia	\$144		Walnut Grove	\$3,894	\$5,733
New Houlka	\$2,012		Schlater	\$818		Walthall	\$404	\$441
Newton	\$3,337		Scooba	\$2,212		Water Valley	\$3,404	\$3,369
No. Carrollton	\$1,359		Sebastopol	\$825		Waveland	\$6,688	\$6,392
Noxapater	\$1,338		Seminary	\$950		Waynesboro	\$4,928	\$5,009
Oakland	\$1,529		Senatobia	\$8,257		Webb	\$1,499	\$1,695
Ocean Springs	\$14,475		Shannon	\$4,828		Weir	\$1,382	\$1,406
Okolona	\$8,009		Shaw	\$5,002		Wesson	\$4,190	\$5,656
Olive Branch	\$35,437		Shelby	\$6,148		West	\$513	\$555
Osyka	\$1,243		Sherman	\$2,686		West Point	\$11,011	\$11,231
Oxford	\$20,882		Shubuta	\$1,305		Wiggins	\$4,376	\$4,360
Pace	\$674		Shuqualak	\$1,369		Winona	\$4,910	\$5,009
Pachuta	\$728		Sidon	\$1,248		Winstonville	\$502	\$549
Paden	\$340		Silver City	\$882		Woodland	\$363	\$383
Pascagoula	\$18,209		Silver Creek	\$597		Woodville	\$3,136	\$3,357
Pass Christian	\$3,436		Slate Springs	\$323		Yazoo City	\$9,783	\$9,901
Pearl	\$22,655		Sledge	\$1,403			+7,	T:) (V)
Pelahatchie	\$3,837		Smithville	\$2,226		Total	\$1,602,824	\$1,598,864
Mississippi Departm				72,220	72,,01		T.,002,027	115

Petroleum Tax Distributions to Counties

Fiscal Year 2022

Fiscal Year 2021

County	County Share Percentage of \$190,000	Surplus	Total	County Share Percentage of \$190,000	Surplus	Total
Adams	\$183,648	\$332,797	\$516,445	\$183,091	\$305,614	\$505,822
Alcorn	\$181,250	\$335,575	\$516,825	\$181,152	\$308,165	\$506,576
Amite	\$188,995	\$325,177	\$514,171	\$188,865	\$298,616	\$504,206
Attala	\$186,152	\$348,132	\$534,284	\$185,956	\$319,697	\$523,557
Benton	\$189,239	\$240,534	\$429,773	\$189,162	\$220,887	\$422,420
Bolivar	\$182,124	\$428,270	\$610,393	\$180,984	\$393,288	\$596,299
Calhoun	\$187,149	\$300,505	\$487,654	\$186,740	\$275,960	\$478,156
Carroll	\$189,214	\$294,615	\$483,829	\$189,214	\$270,551	\$474,918
Chickasaw	\$186,025	\$290,522	\$476,548	\$186,025	\$266,792	\$467,760
Choctaw	\$188,244	\$242,403	\$430,647	\$188,763	\$222,603	\$423,834
Claiborne	\$189,286	\$260,909	\$450,195	\$189,119	\$239,598	\$442,136
Clarke	\$187,722	\$329,137	\$516,860	\$187,391	\$302,253	\$506,572
Clay	\$184,316	\$281,816	\$466,132	\$183,640	\$258,797	\$456,931
Coahoma	\$182,348	\$331,256	\$513,604	\$180,600	\$304,198	\$501,836
Copiah	\$185,251	\$390,891	\$576,142	\$184,942	\$358,963	\$564,009
Covington	\$188,008	\$278,985	\$466,993	\$187,816	\$256,197	\$458,363
Desoto	\$120,372	\$774,856	\$895,228	\$120,372	\$711,565	\$871,790
Forrest	\$170,705	\$478,819	\$649,524	\$170,705	\$439,709	\$635,040
Franklin	\$189,045	\$272,294	\$461,339	\$188,870	\$250,053	\$452,927
George	\$188,386	\$303,213	\$491,599	\$188,356	\$278,447	\$482,397
Greene	\$189,076	\$325,764	\$514,840	\$189,076	\$299,155	\$504,986
Grenada	\$182,856	\$288,738	\$471,594	\$182,636	\$265,153	\$462,640
Hancock	\$181,172	\$374,847	\$556,018	\$181,172	\$344,229	\$544,680
Harrison	\$153,431	\$883,955	\$1,037,386	\$154,816	\$811,753	\$1,012,033
Hinds	\$162,619	\$1,145,745	\$1,308,364	\$163,112	\$1,052,159	\$1,274,200
Holmes	\$185,958	\$351,563	\$537,521	\$185,193	\$322,847	\$526,122
Humphreys	\$188,325	\$245,289	\$433,615	\$188,040	\$225,254	\$425,910
Issaquena	\$189,756	\$216,983	\$406,739	\$189,692	\$199,260	\$400,112
Itawamba	\$186,867	\$317,661	\$504,527	\$186,867	\$291,714	\$494,919
Jackson	\$163,146	\$754,461	\$917,607	\$162,959	\$692,836	\$894,599
Jasper	\$188,489	\$326,964	\$515,454	\$188,357	\$300,258	\$505,431
Jefferson	\$189,187	\$261,517	\$450,704	\$189,092	\$240,156	\$442,699
Jefferson Davis	\$189,343	\$253,722	\$443,065	\$189,249	\$232,998	\$435,296
Jones	\$182,939	\$503,594	\$686,534	\$182,460	\$462,460	\$670,822
Kemper	\$189,190	\$323,837	\$513,027	\$189,052	\$297,386	\$503,094
Lafayette	\$178,943	\$420,512	\$599,455	\$178,943	\$386,164	\$586,735
Lamar	\$184,013	\$419,804	\$603,817	\$184,013	\$385,514	\$591,119
Lauderdale	\$178,499	\$548,059	\$726,558	\$176,679	\$503,293	\$708,160
Lawrence	\$188,874	\$260,013	\$448,887	\$188,747	\$238,775	\$440,895
Leake	\$187,216	\$329,848	\$517,064	\$186,433	\$302,906	\$506,303
Lee	\$168,328	\$502,455	\$670,782	\$168,328	\$461,414	\$655,584
Leflore	\$182,596	\$360,886	\$543,482	\$181,982	\$331,408	\$531,951
Lincoln	\$183,730	\$368,193	\$551,923	\$183,730	\$338,119	\$540,786
Lowndes	\$177,119	\$435,656	\$612,775	\$177,119	\$400,071	\$599,597
Madison	\$162,047	\$601,280	\$763,327	\$162,047	\$552,167	\$745,140
Marion	\$186,702	\$332,280	\$518,981	\$186,298	\$305,139	\$508,527
Marshall	\$185,093	\$401,794	\$586,887	\$184,643	\$368,975	\$574,283
Monroe	\$183,939	\$413,949	\$597,888	\$183,180	\$380,137	\$584,608
Montgomery	\$186,758	\$248,089	\$434,847	\$186,358	\$227,825	\$426,943
Neshoba	\$185,706	\$347,070	\$532,776	\$185,504	\$318,721	\$522,076
Newton	\$185,891	\$321,693	\$507,584	\$185,750	\$295,417	\$497,713
Noxubee	\$188,052	\$312,248	\$500,300	\$187,754	\$286,744	\$490,557
Oktibbeha	\$176,097	\$384,240	\$560,337	\$176,097	\$352,855	\$548,714
Panola	\$183,947	\$388,963	\$572,910	\$183,925	\$357,192	\$561,123
Pearl River	\$183,100	\$487,973	\$671,073	\$183,100	\$448,115	\$656,313
Perry	\$188,795	\$304,337	\$493,131	\$188,502	\$279,478	\$483,633
Pike	\$181,909	\$348,906	\$530,815	\$181,323	\$320,407	\$519,675
				Mississippi Do	partment of Poveni	ue Annual Report Fi

Mississippi Department of Revenue Annual Report Fiscal Year 2022

Petroleum Tax Distributions to Counties

Fiscal Year 2021

	i iscai i eai 20	LL		i iscal Teal 2021				
County	County Share	Surplus	Total	County Share	Surplus	Total		
	Percentage of \$190,000			Percentage of \$190,000				
	\$40F 74F	6000 404	65.10.101	\$405.745	4205.07 2	¢=00 40=		
Pontotoc	\$185,765	\$332,426	\$518,191	\$185,765	\$305,273	\$508,135		
Prentiss	\$183,593	\$298,677	\$482,270	\$183,593	\$274,281	\$473,236		
Quitman	\$188,091	\$238,464	\$426,554	\$187,649	\$218,986	\$418,899		
Rankin	\$160,546	\$772,454	\$932,999	\$160,546	\$709,359	\$909,634		
Scott	\$184,534	\$350,670	\$535,204	\$184,527	\$322,027	\$524,591		
Sharkey	\$188,526	\$232,955	\$421,481	\$188,210	\$213,927	\$414,118		
Simpson	\$186,205	\$343,766	\$529,971	\$185,755	\$315,687	\$519,123		
Smith	\$188,383	\$316,409	\$504,792	\$187,950	\$290,565	\$494,788		
Stone	\$187,597	\$279,743	\$467,340	\$187,531	\$256,893	\$458,812		
Sunflower	\$182,132	\$373,778	\$555,910	\$181,117	\$343,248	\$543,589		
Tallahatchie	\$187,396	\$314,566	\$501,962	\$186,613	\$288,872	\$491,663		
Tate	\$184,524	\$308,769	\$493,293	\$184,464	\$283,549	\$483,893		
Tippah	\$185,488	\$297,537	\$483,025	\$185,461	\$273,234	\$473,998		
Tishomingo	\$186,326	\$281,322	\$467,648	\$186,270	\$258,344	\$459,083		
Tunica	\$189,423	\$257,857	\$447,280	\$189,421	\$236,795	\$439,478		
Union	\$185,644	\$305,137	\$490,781	\$185,541	\$280,214	\$481,448		
Walthall	\$189,148	\$262,818	\$451,966	\$189,095	\$241,351	\$443,963		
Warren	\$180,562	\$416,050	\$596,612	\$179,563	\$382,066	\$583,028		
Washington	\$178,406	\$453,435	\$631,841	\$176,559	\$416,399	\$616,279		
Wayne	\$187,284	\$368,476	\$555,760	\$187,017	\$338,378	\$544,347		
Webster	\$188,139	\$248,806	\$436,945	\$188,025	\$228,484	\$429,306		
Wilkinson	\$188,538	\$302,905	\$491,443	\$188,443	\$278,164	\$482,186		
Winston	\$186,365	\$319,382	\$505,747	\$186,005	\$293,295	\$495,726		
Yalobusha	\$187,391	\$267,010	\$454,400	\$187,287	\$245,200	\$446,220		

This schedule is based on month of collection.

\$602,825

\$184,750

\$14.981.137

\$383,448

\$27,838,447

Section 27-5-101 sets forth the distribution of the taxes to the counties from gasoline and special fuels. The counties share is derived from the "base" rate of tax. For gasoline, the base tax is the first 7 cents per gallon, and for un-dyed diesel, the base rate is the first 10 cents per gallon. After specified transfers are made from the base tax collections, 5/14ths of the remainder is distributed to the counties. The law provides that a portion of the counties share is shared with the municipalities within that county.

The following is the distribution of 5/14ths between the counties:

Yazoo

Total

- 1. Pay each county \$190,000 annually. The municipalities share is paid from the \$190,000 and is paid from the municipal aid fund.
- 2. Annually, the remainder is divided according to the following formula (This split is listed as "surplus" in the above chart):
 - 1/3 share split evenly among all the counties;
 - 1/3 share split based upon the population of each county;

\$185,271

\$417,554

\$15,002,458 \$30,314,561 \$45,317,019

Fiscal Year 2022

• 1/3 share split based on the square miles of each county.

The 9/14ths share provides a monthly transfer of \$83,333.33 to the Municipal Aid Fund; 50% of the tax on gasoline collected in the three coastal counties is returned to those counties for Road Protection; amounts specified to retire the bond sinking funds; and the remainder for the benefit of the State Highway Fund.

The additional tax **is 11 cents** a gallon on gas and **8 cents a gallon** on diesel. The amount of tax collections from the first 2 cents per gallon of the additional tax is used exclusively for the construction, reconstruction and maintenance of highways or the payment of interest and principal on bonds. Of the remaining additional tax:

- 23 1/4% is for the State Aid Road Fund
- The remainder to the State Highway Fund

\$589,673

\$44,378,742

All motor fuels including gasoline, diesel, kerosene, fuel oil, compressed gas, natural gas and lubricating oil, are subject to Petroleum Excise Taxes. These taxes are collected from petroleum product distributors, interstate motor carriers, and persons using petroleum products.

The Gross Gallons, Exempt Sales, 2% Allowance, Net Taxable Gallons, Government Exemptions, and Tax Due (Total Tax) reflect the return totals for the return period. Collections reflects the total collected during the fiscal year.

Automotive Gasoline

Fiscal Year 2022

Gross Gallons Exempt Sales Net Taxable Gallons	4,481,618,877 2,728,643,472 1,752,975,405	Government Exemption	\$1,698,940
2% Allowance (gal.)	35,059,561	Tax (including Penalty and Credit)	\$308,013,316
	Total Collections	\$307.523.903	

Special Fuels

	Fiscal Year 2022	2	
	Gallons	Tax	
Dyed Diesel & Kerosene	109,264,352	\$6,318,812	5.75 cents
Fuel Oil	122,499	\$7,044	5.75 cents
Undyed Diesel Fuel	685,471,222	\$123,614,580	18 cents (road use)
Jet Fuel	25,760,560	\$1,352,430	5.25 cents
Subtotal		\$131,292,865	
Government Exemptions		\$1,148,076	
Authorized Credits		\$541,777	
Total Tax		\$129,603,012	
Total Collections		\$131 <i>44</i> 2 549	
Total Collections		\$131,442,549	

Special Fuel Contractor's Direct Pay Permits

Fiscal Year 2022

	Gallons	Tax	
Dyed Diesel & Kerosene	521,038	\$29,960	5.75 cents
Fuel Oil	3,600	\$207	5.75 cents
Fuel Oil	0	\$0	12.25 cents
Undyed Diesel Fuel	658,270	\$118,489	18 cents (road use)
Dyed Diesel Fuel	1,255,969	\$153,856	12.25 cents
Total Tax		\$302,512	
Total Collections		\$374,952	

Aviation Gasoline

Fiscal Year 2022

Gross Gallons	2,492,041		
Exempt Sales	910,612	Government Exemption	\$3,337
Net Taxable Gallons	1,581,429		
2% Allowance	31,627	Tax (including Penalty and Credit)	\$95,850
	Total Collection	s \$96,272	

Environmental Protection Fee

Fiscal Year 2022

Type of Fuel	Gallons	Fees	
Auto Gasoline Gallons	1,758,765,184	\$7,035,061	Section 49-17-407 (2a) & (2b) imposes an additional fee of 4/10ths of 1 cent on gasoline and special fuel for the
Aviation Gasoline Gallons	4,590,319	\$18,361	support of the MS Groundwater Trust Fund. The law
Diesel & Kerosene Gallons	773,968,917	\$3,095,876	provides that when the balance in the Trust Fund ex-
	, ,	. , ,	ceeds \$10 million, then the fee is deposited into the
Fuel Oil Gallons	20,972,013	\$86,285	State Highway Fund until the balance in the MS Ground-
Jet Fuel Gallons	24,079,814	\$96,319	water Trust Fund falls below \$6 million.
Total Tax		\$10,331,902	

Total Collections \$10,451,444

Compressed Gas

	Fiscal Year 2022	_	
	Gallons	Tax	
Compressed Gas	138,033,363	\$483,117	.35 cents
Highway Use Compressed Gas	28,835	\$4,830	16.75 cents
Natural Gas	2,945,534	\$530,196	18 cents (road use)
Subtotal		\$1,018,143	
Government Exemptions		\$271	
Total Tax		\$1,017,072	
Compressed Gas Decal Fees		\$46,123	
Total Collections		\$1,026,031	

Natural Gas, Compressed Gas & Locomotive Fuel Collections

Fiscal Year 2022

Quantity Tax		
27,644,074	\$829,322	3 cents per MCF
979,875	\$117,585	12 cents per MCF
114,087	\$570	1/2 cents per MCF
70,317	\$1,406	2 cents per MCF
21,657,086	\$162,428	3/4 cents per gallon
	\$1,111,312	
	¢4 424 004	
	27,644,074 979,875 114,087 70,317	27,644,074 \$829,322 979,875 \$117,585 114,087 \$570 70,317 \$1,406 21,657,086 \$162,428

Crankcase Lubricating Oil (Motor Oil)

Fiscal Year 2022

The tax on lubricating oil is 2 cents per quart, or 8 cents	Net Taxable Gallons	10,113,952
per gallon. The revenue is designated for the State		
Highway Fund to construct or reconstruct highways under	Tax	\$809,116
the Four Lane Highway Program Section 27-57-1 & 37	Total Collections	\$965,033

Seawall Tax Collections

Section 65-33-47 imposes an additional tax on gasoline in Harrison, Hancock and Jackson Counties for the support and maintenance of the Seawall. The tax is 3 cents per gallon and is only imposed on gasoline.

Fiscal Year 2022

	Gallons	Tax
Harrison County	116,690,921	\$3,500,550
Jackson County	78,930,860	\$2,367,926
Hancock County	24,749,068	\$740,397
Total Tax		\$6,608,872
Total Collections		\$6,837,788

International Fuel Tax Agreement (IFTA)

Fiscal Year 2022

Mississippi Fuel Purchases by	A - Taxable Fuel	B - Tax Paid Fuel	Net Tax Fuel Gallons	*Excess MS Excise Tax
Mississippi Based Carriers	(Gallons used in MS)	(Gallons purchased in MS)	(A - B)	(interest included)
Diesel / Gasoline / CNG	77,998,984	99,745,028	(21,746,044)	(\$3,904,169)

IFTA Non Clearinghouse payments	(\$341)
IFTA Clearinghouse payments	\$10,918,414

^{*} Excess MS Excise Tax is used to make IFTA Clearinghouse payments.

IFTA is a compact of the 48 contiguous States, the IRS, the 10 Canadian provinces, and the federal government of Canada.

A motor carrier licensed under IFTA reports to its home state all miles traveled in all jurisdictions, total fuel consumed, and the total fuel purchased. IFTA apportions tax collections among the states based on miles traveled and the fuel used by carriers within each state according to each state's tax rates.

The DOR collects the taxes from Mississippi based licensees on behalf of all member jurisdictions and makes a payment to IFTA for taxes collected for those jurisdictions. Likewise, the DOR receives payments from other states who collect Mississippi taxes from their licensees.

Mississippi is a payout state. That means carriers purchase more fuel in the State than they consume and why the amount "collected" is a negative. The offset to the payout is the amounts collected in the other fuel categories: Automotive, Special Fuels, Compressed Gas, and Natural Gas, Compressed Gas & Locomotive Fuels.



Mississippi Museum of Art

Privilege Taxes and Titles

Privilege Tax Disbursements	page 124
Organizations Receiving Payments	page 124
Registrations Issued by the Counties	page 126
Vehicle Registrations by County	page 127
Vehicle Fees and Tax Receipts	page 128
Additional Privilege Tax	page 129
Titles	page 129

Privilege Tax Disbursements FY2022

Disbursements

Department of Transportation	\$68,099,001
Four Lane Highway Project	\$18,673,670
Highway Department Hybrid/Electric	\$1,309,733
State Aid Roads Hybrid/Electric	\$240,710
Counties	\$38,538,824
Road Protection - Coast Counties	\$19,752
General Fund	\$8,560,564
Mississippi Department Of Revenue	\$154,224
Mississippi Burn Center	\$1,077,014
Mississippi Dept Of Archives And History	\$709,101
Mississippi Trauma Care Fund	\$12,117,193
Organizations For Specialty Plates	\$7,202,632
License Tag Acquisition Cost	\$4,175,108
Mailing Expenses	\$1,055,799

Total Disbursements

Beginning in fiscal year 2018, the reports for Privilege Tax changed to reflect reporting from the MS Automated Registration Vehicle Information Network (MARVIN). The interstate and intrastate receipts will be reported for collection months within the fiscal year, with the exception of Additional Privilege by County, will be based on transfer (disbursement) month.

Motor Vehicle Privilege Tax processing operates on a three month cycle: registration month, collection month and diversion month. This section reports values for the collection month in the fiscal year and registration statistics for the respective months beginning in June preceding the fiscal year.

Organizations Receiving Payments from Specialty License Plates Total: \$7,202,632

\$161,933,328

Organization	Amount	Organization	Amount
4-H Foundation of MS	\$3,504	Fannie Lou Hamer Cancer Foundation	\$37,992
Alpha Kappa Alpha Sorority	\$9,384	Forestry Association	\$22,008
Andrew Jackson Boy Scouts of America	\$9,384	Friends of Children's Hospital	\$392,420
Animal Care Fund	\$67,850	Gentry High School	\$696
Athletic Commission Fund	\$3,312	George County School District	\$4,632
Baptist Memorial Hospital DeSoto	\$22,836	Germantown High School	\$4,656
Barnett Reservoir Foundation	\$30,288	Grand Lodge of MS	\$29,520
Bayou Bengal Booster Club of MS	\$126,720	Gulf Coast Regional Tourism Partnership	\$15,048
Bicycle Advocacy Group of Mississippi	\$15,984	Gulfport School District	\$11,520
Biloxi Public School District	\$17,784	Habitat for Humanity	\$34,540
Blues Heritage Fund	\$27,696	Hattiesburg Public School District Foundation	\$4,392
Board of Contractors Fund	\$9,480	Infinity Science Center, Inc	\$235,400
Booneville School District	\$2,712	Institute for Marine Mammal Studies	\$115,752
Catch-A-Dream Foundation	\$9,696	Jackson Alumni Chapter of Kappa Alpha Psi Fraternity, Inc.	\$13,320
Central MS Down Syndrome Society	\$8,472	Jackson County Animal Shelter	\$6,504
Children's Advocacy Centers of MS	\$7,560	Jackson Zoological Society, Inc.	\$5,184
Choose Life	\$136,080	John L. Webb Grand High Court,	
City of Natchez	\$7,416	Heroines of Jericho, Prince Hall Affiliated	\$6,144
Coastal Conservation Association	\$23,064	Knights of Columbus of MS	\$4,536
Columbia School District	\$4,656	Lafayette Endowment Fund for Education	\$8,424
Columbus School District	\$48	Lanier High School National Alumni Association	\$14,952
Commission for Volunteer Services Fund	\$1,300	Laurel School District	\$1,896
Delta Waterfowl	\$16,968	Law Enforcement and Fire Fighters Death Benefit Trust	\$24,552
Dept of Education - Support Teachers Fund	\$49,128	Le Bonheur Foundation	\$35,160
Diabetic Family Member/Diabetes Foundation of MS, Inc.	\$792	Madison Central Booster Club	\$4,320
Ducks Unlimited	\$57,504	Maurice F. Lucas, Sr. Grand Chapter of the Eastern Star	\$1,488
Dynamic Dyslexia Design (3-D School)	\$10,824	Meridian Public Schools	\$1,440
East Central Attendance Center	\$9,888	Methodist Healthcare Foundation	\$22,836
Education Advancement Fund	\$34,536	Military: State Veteran Affairs Board (Memorial	
Electric Power Associations of Mississippi Foundation	\$77,112	Cemetery and Nursing Home)	\$1,848
Enterprise School District	\$3,384	Military: State Veterans Affair Board	\$65,016
Fair Commission	\$2,760	Military: Veteran's Nursing Homes	\$453,142

Privilege Tax Disbursements FY2022

Organizations Receiving Payments from Specialty License Plates (continued from previous page)

Organization	Amount	Organization	Amount
MS Academy of Family Physicians Foundation	\$8,784	Rankin County School District	\$2,784
MS Afterschool Alliance	\$360	Ridgeland School District	\$1,560
MS Alpha Network Education &	4.55	Rotary District	\$3,696
Leadership Foundation Inc.	\$9,384	Seafood Fund	\$21,760
MS Band of Choctaw Indians	\$13,536	Soil & Water Conservation Fund	\$10,900
MS Blood Service	\$3,840	Sons of Confederate Veterans	\$16,392
MS Cattlemen's Fund	\$45,580	South Panola School District	\$5,448
MS Children's Museum	\$11,176	St. Jude Children's Hospital	\$102,648
MS Dental Hygienist Association	\$12,552	St. Martin High School	\$10,848
MS Dept. of Wildlife, Fisheries, and Parks (State Parks)	\$14,324	St. Patrick High School	\$4,824
MS Emergency Services Assn	\$37,056	Starkville Oktibbeha Football Booster Club	\$4,848
MS Farm Bureau Foundation and Relief Fund, Inc	\$86,592	Stennis Flag	\$34,848
MS Firefighters Association Fund	\$91,176	Stone County School District	\$5,664
MS Fish & Wildlife Foundation	\$48	Sunflower Consolidated School	. ,
MS Golf Association	\$10,416	Preservation Commission, Inc	\$31,392
MS Highway Retired Troopers Association	\$7,176	Sunflower County Ministerial Alliance Counseling Services	\$7,464
MS Law Enforcement Officers Association	\$37,488	Susan G Komen Breast Cancer Foundation	
MS Loggers Association Inc.	\$16,656	National Chapter	\$149,016
MS Moto Step	\$9,408	Together Enhancing Autism Awareness in MS	\$57,528
MS Organ Recovery Agency	\$17,088	Tupelo Elvis Presley Fan Club	\$39,648
MS Public Broadcasting	\$19,896	Tupelo Public Schools	\$7,728
MS Realtor's Disaster Relief	\$39,744	Alcorn State University	\$77,448
MS State Equine Association	\$20,520	Belhaven University	\$7,151
MS State Natl Turkey Federation	\$38,616	Delta State University	\$25,675
MS Tennis Association	\$9,720	Holmes Community College - MAGIC Interface	\$2,340
MS Toughest Kids Foundation	\$7,344	Jackson State University	\$144,430
MS Wildlife Federation	\$18,936	Millsaps College	\$11,088
MS Wing of the Civil Air Patrol	\$840	Mississippi College	\$13,199
MS Youth Soccer Association	\$4,320	Mississippi State University	\$858,878
MW Stringer Grand Lodge,		Mississippi University for Women	\$13,748
Free and Accepted Masons Prince Hall Affiliated	\$27,552	Mississippi Valley State University	\$39,293
National Rifle Association	\$12,216	Rust College	\$5,135
Navy-Marine Corps Relief Society	\$30,576	Tougaloo College	\$22,271
Nurses Foundation	\$573,276	University of Mississippi	\$610,643
Oak Grove High School Parent Teacher Association	\$6,552	University of Southern Mississippi	\$200,460
Ocean Springs Athletic Fund	\$30,048	William Carey University	\$15,246
Ole Miss (Welcome Home)	\$29,568	University of Mississippi (Amiie Ewing	
Olive Branch High School	\$1,272	School of Pharmacy Memorial Endowment Fund)	\$8,040
Omega Psi Phi Fraternity	\$17,160	University of MS Medical Center for	
Oxford Alumnae Chapter of Delta Sigma Theta	\$43,680	fund 70x2020 Colorectal Cancer Screening	\$8,040
Oxford School District	\$18,744	Vancleave Home Run Club	\$9,192
Pearl School District	\$7,032	West Jones High School Band Program	\$2,148
Petal School District	\$16,176	West Jones High School Basketball Team	\$2,148
Phi Beta Sigma Fraternity	\$9,768	West Lauderdale Touch Down Club	\$4,296
Police Athletic League of Gulfport Inc.	\$768	Wildlife Enforcement Officers' Association	\$5,632
Professional Firefighters Association of Mississippi	\$63,000	Wildlife Heritage Fund	\$568,160
Professional Hair Designers	\$19,728	Zeta Phi Beta Sorority	\$20,664
Race Plate Marketing, LLC	\$121,164		

Total

\$7,202,632

Registrations (License Plates and/or Decals) Issued by Mississippi Counties Fiscal Year 2022

Motorcycles	49,707
Regular Passenger	1,525,814
Pickups	539,899
Trailers	253,241
Specialty Plates	694,568

Total County Issued Tags 3,063,229

Specialty, Military, University or Personalized Plates Issued Total: 701,932

4-H Club Foundation	152	Gulf Coast Regional Tourism Partnership	629	National Wild Turkey Federation	1,664
Active Forces Reserves	640	Gulfport Police	35	Navy & Marine Corp	70
Afghanistan Veteran	885	Gulfport School District	472	New Orleans Saints	5,442
Air Medal	384	Hattiesburg School District	185	Oak Grove High School	273
AKA	1,885	Hearing Impaired	66	Ocean Springs Atheletic Association	1,265
Alpha Phi Alpha	397	Hearse	585	Olive Branch School	51
Amateur Radio	762	Heroines of Jericho	255	Omega Psi Phi	750
Ambulance	468	Historic Natchez	314	Oxford School District	788
American Legion	11	Historical	100	Pearl Harbor	2
Antique	30,948	Honoring Fallen Officers	1,041	Pearl River Valley	1,308
Autism Awareness	2,482	Honoring Veterans	1,251	Pearl School District	300
B-10 Property Carriers 10,000 LBS	96,154	I Care for Animals	2,760	Petal School District	708
Band of Choctaws	861	Institute for Marine Mammal Studies	2,760	Phi Beta Sigma	418
Bicycle Advocacy	675	Iraq Veteran	1,890	Profession of Pharmacy	354
Biloxi Indians	725	Jackson Zoo	217	Professional Fire Fighters	2,716
Blair E. Batson Children's Hospital	4,924	Juvenile Diabetes	94		837
·				Professional Hair Designers, Inc.	745
Board of Contractors	399	Kappa Alpha Psi	565	Purple Heart	
Booneville School District	114	Kemp's Ridley Sea Turtle	2,085	Rankin County School District	114
Boy Scouts of America	401	Killed in Action Surving Spouse	10	Realtor's Association	1,714
Breast Cancer Awareness	6,300	Knights of Columbus MS	198	Retired Armed Forces:	. 200
Bronze Star	918	Lafayette County Schools	348	Air Force	6,280
Catch A Dream	413	Lanier High School	645	Army	7,446
Cattleman's Foundation	2,322	Laurel School District	78	Coast Guard	388
Children's Advocacy	319	Law Enforcement:		Marine	871
Choose Life	5,784	Police	793	Merchant Marine	4
Church Bus	4,806	Sheriff	600	Navy	4,490
Civil Air Patrol	41	State	339	National Guard	2,584
Coastal Conservation	989	LeBonheur Hospital	1,511	Retired Armed Forces Reserve	408
Colon Cancer Prevention	350	Legislative:		Retired Law Enforcement	772
Columbia School District	215	House of Representatives-MS	51	Retired Troopers	302
Columbus Municipal School District	8	House of Representatives-US	3	Ridgeland High School	73
Combat Veteran	949	Senate-US	0	Rotary District	157
Defense Freedom Medal	2	Senate-MS	17	School Bus	1,357
Delta Sigma Theta	1,841	Lt. Govenor/Governor & Ex Gov/Lt. Gov	0	Sigma Gamma Rho Sorority	49
Delta Waterfowl	731	Madison Jaguars	194	Silver Star	3
Dental Hygenist	532	Marine Corps	1,324	Soil Conservation	451
Diabetics Foundation	1,165	Medal of Honor	244	Sons of Confederate Veteran	711
Disabled	115,163	Meridian Public School	61	South Panola School District	224
Disabled Veteran	19,770	Mixed Martial Arts	135	St. Jude Children's Research Hospital	4,361
Disabled Veteran less 100%	1,048	MS Afterschool Alliance	14	St. Martins Yellow Jackets	465
Distinguished Flying Cross	83	MS Association of Emergency Services	1,612	St Patrick High School	205
Dixie National	46	MS Blood Services	157	Starkville Oktibbeha Football	211
Down Syndrome Awareness	353	MS Blues Foundation	1,183	State Flag	1,514
Ducks Unlimited	2,465	MS Children's Museum	257	State Parks	653
Dyslexia Awareness	458	MS Family Physicians	385	Stone County School District	217
East Central Attendance Center	428	MS Fish and Wildlife Foundation	9	Street Rod	32
Electric Power Association	3,263	MS Golf Association	453	Sunflower County Ministerial	44
Enterprise School District	155	MS Law Enforcement Officers Association	843	Sunflower Schools	1,329
Ex-Prisoner of War	4	MS Loggers Association	708	Support Teachers	2,099
F-10 Farm Property Carrier	9,605	MS MOTO Steps	393	Taxi	296
Fannie Lou Hamer Fund	1,620	MS Nurses Foundation	13,309	Tupelo Elvis Fan Club	1,687
Farm Families	3,690	MS Organ Donor	730	Tupelo School District	332
Fire Fighter	2,267	MS Public Broadcasting	841	Universities and Colleges: In State	332
Fleet	7,533	MS State Equine Association	870	Alcorn State University	2,430
Fleet Rental Trailer	2,131	MS Tennis Association	423	Belhaven College	240
Forestry Association	949	MS Toughest Kids	317	Delta State University	803
Friends of Jackson County Animal Shelter	267		1,187	Holmes Community College	79
		M W Stringer Lodge	1,107	, ,	
Gentry High School District	33	NASCAR:	2 442	Jackson State University	4,580
George County School District	193	Generic	2,412	Millsaps College	365
Germantown High School	236	Drivers	11,556	Mississippi College	430
Gold Star	97	Robert Burroughs	13	Mississippi State University	27,319
Governor	0	National Guard	5,645	Mississippi University for Women	438
Grand Lodge	1,271	National Rifle	523	Mississippi Valley State University	1,227

Registrations (License Plates and/or Decals) Issued by Mississippi Counties Fiscal Year 2022

Specialty, Military, University or Personalized Plates Issued (continued)

Universities and Colleges: In State (continued)		Wildlife:		Wildlife Enforcement	277
Rust College	171	Bass	2,879	Wildlife Federation	815
Tougaloo College	714	Butterfly	5,008	Youth Soccer Association	184
University of Mississippi	19,403	Deer	6,800	Zeta Phi Beta	877
University of Southern Mississippi	6,334	Eagle	94		
Welcome Home Ole Miss	1,311	Hummingbird	3,812		
William Carey College	499	Lab	5,827		
Universities and Colleges: Out of State		Mallard	1,830		
Auburn University	812	Rabbit	717		
Louisiana State University	2,994	Speckled Trout	1,097		
University of Alabama	4,214	Turkey	2,191		
University of Memphis	1,082				
Vancleave School District	384				
Vanity	111,311				
Veteran	11,262				
Veteran of Foreign Wars	22				
Vietnam Veteran	1,197				
Volunteer Services	52				
West Jones High School	180				
West Lauderdale Knights	181				

Specialty, Military, University or Personalized Plates Issued Total: 701,932

Motor Vehicle Registrations by County Fiscal Year 2022

County	Number	County	Number	County	Number	County	Number
Adams	30,243	Grenada	23,987	Leflore	24,865	Scott	30,303
Alcorn	36,800	Hancock	55,051	Lincoln	39,338	Sharkey	4,223
Amite	17,631	Harrison	210,397	Lowndes	61,173	Simpson	28,845
Attala	21,071	Hinds	209,255	Madison	129,394	Smith	18,354
Benton	10,106	Holmes	16,893	Marion	30,282	Stone	21,283
Bolivar	29,246	Humphreys	7,140	Marshall	43,088	Sunflower	20,265
Calhoun	16,250	Issaquena	1,946	Monroe	37,608	Tallahatchie	11,707
Carroll	12,784	Itawamba	24,208	Montgomery	11,980	Tate	31,717
Chickasaw	17,893	Jackson	158,338	Neshoba	30,167	Tippah	23,049
Choctaw	9,654	Jasper	18,533	Newton	22,037	Tishomingo	22,839
Claiborne	8,764	Jefferson	7,712	Noxubee	10,091	Tunica	9,355
Clarke	18,594	Jefferson Davis	13,590	Oktibbeha	37,650	Union	30,407
Clay	20,442	Jones	71,232	Panola	35,992	Walthall	16,276
Coahoma	18,836	Kemper	9,536	Pearl River	67,077	Warren	46,059
Copiah	30,895	Lafayette	49,329	Perry	14,841	Washington	38,979
Covington	23,149	Lamar	64,358	Pike	41,194	Wayne	23,075
Desoto	207,072	Lauderdale	66,941	Pontotoc	34,790	Webster	11,490
Forrest	66,932	Lawrence	14,285	Prentiss	24,658	Wilkinson	8,428
Franklin	9,941	Leake	21,817	Quitman	6,313	Winston	19,347
George	28,227	Lee	89,842	Rankin	180,522	Yalobusha	13,873
Greene	12,844					Yazoo	22,758

Total: 3,117,456

Vehicle Fees and Tax Receipts Collected by Department of Revenue

Interstate Vehicle Fee and Tax Receipts for Apportioned Trucks, Trailers and Buses

The number of plate counts is the total of registered power units and additional permanent trailers registered in FY 2022. Decals are no longer issued.

	Classification	Number of Plates	Plate Fees	Privilege Tax	Total Collections
Carriers based in M	S				
	Privilege Tax			\$13,250,446	\$13,250,446
	Additional Privilege			\$5,668,161	\$5,668,161
	Penalties			\$37,737	\$37,737
	Trauma Care Fund		\$223,127		\$223,127
	Fees: Decal / Plate / Permanent Trailer	41,918	\$794,294		\$794,294
	Mailing Fees		\$106,346		\$106,346
	Total Carriers in MS	41,918	\$1,123,767	\$18,956,345	\$20,080,112
Carriers based outs	side MS				
	Privilege Tax			\$39,539,184	\$39,539,184
	Additional Privilege			\$16,945,356	\$16,945,356
	Total Carriers outside MS			\$56,484,540	\$56,484,540
Total Interstate		41,918	\$1,123,767	\$75,440,885	\$76,564,652

Intrastate Vehicle Fee and Tax Receipts

		Number of			
	6 1 .6	Decals and	Decal and	5 · · · · -	T . I C II
	Classification	Plates	Plate Fees	Privilege Tax	Total Collections
State Issued Tags					
	Privilege Tax	76,039	\$960,880	\$17,239,758	\$18,200,638
	Additional Privilege			\$11,260,139	\$11,260,139
	Trauma Care Fund		\$321,980		\$321,980
	Mailing Fees		\$410,505		\$410,505
	Miscellaneous Expense		<u>\$0</u>		\$0
	Sub Total	76,039	\$1,693,365	\$28,499,897	\$30,193,263
	Government Tags	2,751	\$27,176		\$27,176
	Sheriff Office Tags	190	\$2,387		\$2,387
	Dealer Tags	6,722	\$57,817	\$288,161	\$345,977
	Dealer Permits	2,775		\$272,808	\$272,808
	Temporary Tags	43,560		\$201,344	\$201,344
	In Transit Tags	5,600		\$10,216	\$10,216
	Sub Total	61,598	\$87,380	\$772,529	\$859,909
	Total State Issued Plates	137,637	\$1,780,745	\$29,272,427	\$31,053,171
County Issued Tag	gs				
	Regular Tags	2,293,041	\$38,625,402		\$38,625,402
	Special Fee Tags	702,670	\$18,459,139		\$18,459,139
	Total County Issued Plates	2,995,711	\$57,084,541		\$57,084,541
Total Intrastate		3,133,348	\$58,865,286	\$29,272,427	\$88,137,712
128			Mississippi Dep	artment of Revenue Annu	al Report Fiscal Year 2022

Additional Privilege Tax Collected on Vehicles in Excess of 10,000 Pounds Fiscal Year 2022

County	Amount	County	Amount	County	Amount	County	Amount
Adams	\$626,420	Grenada	\$200,241	Leflore	\$353,740	Scott	\$314,120
Alcorn	\$487,320	Hancock	\$200,586	Lincoln	\$422,581	Sharkey	\$56,090
Amite	\$195,586	Harrison	\$1,711,224	Lowndes	\$500,056	Simpson	\$207,747
Attala	\$238,890	Hinds	\$2,110,761	Madison	\$533,375	Smith	\$206,338
Benton	\$74,546	Holmes	\$124,451	Marion	\$1,367,792	Stone	\$392,336
Bolivar	\$282,653	Humphreys	\$70,205	Marshall	\$570,753	Sunflower	\$191,766
Calhoun	\$255,586	Issaquena	\$33,962	Monroe	\$308,010	Tallahatchie	\$135,104
Carroll	\$101,554	Itawamba	\$205,508	Montgomery	\$133,507	Tate	\$338,934
Chickasaw	\$198,293	Jackson	\$1,339,113	Neshoba	\$287,513	Tippah	\$439,310
Choctaw	\$60,278	Jasper	\$239,535	Newton	\$242,507	Tishomingo	\$230,752
Claiborne	\$59,347	Jefferson	\$38,862	Noxubee	\$145,847	Tunica	\$72,047
Clarke	\$155,967	Jefferson Davis	\$133,009	Oktibbeha	\$156,891	Union	\$396,006
Clay	\$246,044	Jones	\$1,293,317	Panola	\$572,398	Walthall	\$251,742
Coahoma	\$214,364	Kemper	\$53,037	Pearl River	\$399,417	Warren	\$354,586
Copiah	\$176,664	Lafayette	\$275,220	Perry	\$217,141	Washington	\$378,291
Covington	\$290,325	Lamar	\$577,710	Pike	\$394,330	Wayne	\$256,172
Desoto	\$1,545,243	Lauderdale	\$543,061	Pontotoc	\$425,985	Webster	\$88,615
Forrest	\$962,920	Lawrence	\$82,545	Prentiss	\$240,479	Wilkinson	\$97,477
Franklin	\$108,648	Leake	\$265,864	Quitman	\$73,010	Winston	\$155,980
George	\$445,974	Lee	\$833,539	Rankin	\$4,423,836	Yalobusha	\$131,067
Greene	\$167,342					Yazoo	\$184,850

Total: \$33,874,211

Titles

Fiscal Year 2022

Title Fees Transfers

\$9,937,837

Number of Motor Vehicle Titles Issued

880,361



Mississippi Automated Registration Vehicle Information Network

[&]quot;...The Department of Revenue shall have charge of all the affairs of administering the laws of the state relative to vehicle registration and titling and manufactured housing titling..." MCA §63-21-3

Property Tax

Homestead Exemption

Applications by County & School Districts	page 131
Reimbursements by County & School Districts	page 132
Exempt Assessed Value by County & School Districts	page 133
Tax Loss County & Municipal Schools	page 134
Tax Loss Municipalities	page 135

In Lieu

TVA Diversions to Counties & Municipalities	page 136
TVA Diversions to School Districts	page 137
Rail Car In Lieu Distributions by County	page 138
Grand Gulf Nuclear In Lieu Distributions	page 139

Ad Valorem Assessments

Ad Valorem Assessments, Total Mississippi	page 140
Public Utilities Assessments by Class	page 141
Assessment of Personal Property by Category	page 142
Assessment of Real Property by Category	page 144
Ad Valorem Assessments, All Counties	page 146
Public Service and Transportation Assessments	page 148
Total All Counties	page 154

Homestead Exemption Applications

Number of applications filed for regular Homestead Exemption and the number of applications filed for those over 65 and/or disabled. Elderly and Disabled are NOT included in the Totals for Regular Applicants.

By County					By Separate School	ol District		
	Regular	Elderly &	-	Regular	Elderly &	Separate School	Regular	Elderly &
County	Applicants	Disabled	County	Applicants	Disabled	District	Applicants	Disabled
Adams	3,033	3,749	Lincoln	4,453	3,901	Aberdeen	867	1,213
Alcorn	4,167	4,460	Lowndes	6,673	5,987	Amory	1,196	1,244
Amite	1,582	1,642	Madison	18,778	8,942	Baldwyn	601	641
Attala	2,301	2,407	Marion	2,731	3,099	Bay St Louis	1,922	1,790
Benton	1,018	1,282	Marshall	4,472	4,179	Biloxi	2,956	2,981
Bolivar	2,946	3,249	Monroe	4,630	4,730	Booneville	603	579
Calhoun	1,739	1,947	Montgomery	1,241	1,489	Brookhaven	2,146	2,047
Carroll	1,407	1,538	Neshoba	3,175	2,873	Canton	1,819	1,711
Chickasaw	1,859	2,177	Newton	2,685	2,591	Chickasaw	1,460	1,570
Choctaw	1,033	1,091	Noxubee	938	1,269	Clarksdale	944	1,229
Claiborne	789	928	Oktibbeha	4,828	3,197	Clinton	4,948	2,646
Clarke	2,031	2,117	Panola	3,760	3,925	Columbia	1,022	1,085
Clay	2,018	2,316	Pearl River	6,681	7,038	Columbus	2,489	2,968
Coahoma	1,794	2,091	Perry	1,371	1,454	Corinth	1,337	1,565
Copiah	3,064	3,386	Pike	4,016	4,577	Forest	715	696
Covington	2,344	2,007	Pontotoc	4,300	3,326	Greenville	1,908	2,826
Desoto	27,576	14,933	Prentiss	3,232	3,320	Grenada	2,388	2,820
				622	930		•	
Forrest Franklin	7,628	6,606	Quitman			Gulfport	3,086	3,356
	938	1,042	Rankin	25,720	14,731	Hattiesburg	2,349	2,316
George	3,237	2,645	Scott	2,979	2,517	Hazlehurst	1,010	1,245
Greene	1,498	1,388	Sharkey	336	475	Holly Springs	1,158	1,200
Grenada	2,388	2,742	Simpson	3,128	2,901	Holmes	1,321	2,017
Hancock	6,115	5,683	Smith	2,093	1,977	Jackson	15,674	9,582
Harrison	22,087	18,619	Stone	2,209	2,069	Kosciusko	1,337	1,348
Hinds	28,934	16,174	Sunflower	2,016	2,274	Laurel	1,292	1,601
Holmes	1,321	2,017	Tallahatchie	1,041	1,487	Leflore	2,395	2,579
Humphreys	699	986	Tate .	3,616	3,337	Long beach	2,163	2,033
Issaquena	98	125	Tippah	2,863	2,823	Louisville	2,208	2,452
Itawamba	3,379	2,982	Tishomingo	2,652	2,867	McComb	1,389	1,807
Jackson	18,624	15,416	Tunica	579	517	Meridian	3,203	3,313
Jasper	1,996	2,164	Union	3,701	3,113	Moss Point	1,736	3,050
Jefferson	673	912	Walthall	1,702	2,121	New Albany	1,246	1,166
Jefferson Davis	1,318	1,749	Warren	5,465	4,879	Ocean Springs	5,169	3,283
Jones	7,205	7,297	Washington	3,837	4,988	Okolona	449	678
Kemper	885	1,268	Wayne	2,455	2,212	Oktibbeha	4,828	3,197
Lafayette	6,627	4,197	Webster	1,405	1,279	Oxford	3,691	2,194
Lamar	9,056	5,000	Wilkinson	740	970	Pascagoula	4,229	3,726
Lauderdale	8,547	7,599	Winston	2,208	2,452	Pass Christian	1,548	1,521
Lawrence	1,575	1,710	Yalobusha	1,484	1,979	Pearl	2,632	1,966
Leake	2,408	2,322	Yazoo	2,289	2,499	Petal	3,224	2,064
Lee	11,728	8,697				Philadelphia	693	713
Leflore	2,395	2,579	Totals	365,164	304,425	Picayune	2,319	2,752
						Pont City	1,668	1,322
						Richton	410	455
						Senatobia	1,127	887
	Ca	lendar Y	'ear 2021			Sunflower	2,015	2,275
						Tupelo	5,359	3,998
* Drow CCD - Co	ncolidated into	o Sunflower Co	ınty School District	July 1 2012		West Point	2,018	2,316
			•	•	det luk 4 204	Winona-Montgomery	1,240	1,490
			County Consolidate			Yazoo City	890	1,007
^ Starkville SSD	 consolidated 	i into Uktibbeha	Consolidated Scho	ol District July	/ 1, ZU15			

Starkville SSD - consolidated into Oktibbeha Consolidated School District July 1, 2015

^{*} Clay County School - consolidated into West Point Consolidated School District on July 1, 2015 Totals 114,397 104,442

^{*} Durant school district - consolidated into Holmes County School District on July 1, 2018, Holmes County Consolidated School District.

^{*} Winona school district - consolidated into Montgomery County School District on July 1, 2018, Winona-Montgomery County School District.

^{*} Greenwood School District - consolidated into Lefore County School District on July 1, 2019, Lefore County Consoldated School District.

^{*} Houston Municipal Separate School District - consolidated into Chickasaw County School District on July 1, 2021. Mississippi Department of Revenue Annual Report Fiscal Year 2022

Homestead Exemption Reimbursements

By County

By Separate School District

			by County			by Separate Scii	DISTIFICE
County	County A Regular Applicants	Municipality Elderly & Disabled	County	County Regular Applicants	Municipality Elderly & Disabled	Separate School District	Combined Regular, Elderly & Disabled
Adama	¢400 912	¢204 779	Lincoln	ČEE 4 026	¢202_024	Abardaan	¢04 724
Adams	\$600,812	\$291,778	Lincoln Lowndes	\$554,936		Aberdeen	\$91,726
Alcorn Amite	\$638,474 \$285,720	\$300,957 \$33,178	Madison	\$880,295		Amory Baldwyn	\$107,833 \$54,875
		\$33,176	Marion	\$2,300,500		Bay St Louis	
Attala	\$298,675			\$424,277	\$87,165	Biloxi	\$164,268
Benton	\$203,375	\$25,123 \$371,773	Marshall	\$662,345 \$626,469	\$130,873	Booneville	\$274,707
Bolivar	\$548,910		Monroe		\$280,958	Brookhaven	\$56,456
Calhoun	\$326,700	\$91,929	Montgomery Neshoba	\$120,884		Canton	\$207,510
Carroll	\$261,032	\$26,350		\$473,505	\$74,398 \$101,046		\$156,568
Chickasaw	\$178,682	\$111,508	Newton	\$467,371	\$101,946	Chickasaw	\$134,210
Choctaw	\$194,154	\$34,999	Noxubee	\$195,505	\$74,419	Clarksdale	\$125,848
Claiborne	\$152,089	\$21,211	Oktibbeha	\$355,457		Clinton	\$336,528
Clarke	\$367,486	\$96,107	Panola	\$680,648		Columbia	\$92,922
Clay	\$192,039	\$202,452	Pearl River	\$997,300		Columbus	\$297,991
Coahoma	\$285,666	\$277,491	Perry	\$212,058		Corinth	\$128,178
Copiah	\$472,129	\$174,054	Pike	\$621,459	\$254,824	Forest	\$70,117
Covington	\$386,096	\$33,429	Pontotoc	\$543,465	\$17,701	Greenville	\$265,449
Desoto	\$3,768,265	\$387,182	Prentiss	\$490,260		Grenada	\$227,328
Forrest	\$833,205	\$626,542	Quitman	\$137,473		Gulfport	\$341,414
Franklin	\$175,280	\$24,567	Rankin	\$3,381,657		Hattiesburg	\$241,914
George	\$521,083	\$26,849	Scott	\$424,917		Hazlehurst	\$99,521
Greene	\$255,631	\$23,068	Sharkey	\$71,873	\$49,808	Holly Springs	\$104,236
Grenada	\$227,328	\$230,109	Simpson	\$534,031	\$83,800	Holmes	\$147,874
Hancock	\$874,483	\$479,948	Smith	\$360,288		Jackson	\$1,788,940
Harrison	\$2,739,164	\$2,147,708	Stone	\$378,830		Kosciusko	\$118,570
Hinds	\$2,541,815	\$2,604,451	Sunflower	\$380,120		Laurel	\$169,261
Holmes	\$147,874	\$109,049	Tallahatchie	\$223,997		Leflore	\$220,350
Humphreys	\$149,275	\$64,421	Tate	\$526,909	\$93,350	Long Beach	\$197,772
Issaquena	\$19,644	\$2,875	Tippah	\$503,684	\$47,012	Louisville	\$206,307
Itawamba	\$563,773	\$56,685	Tishomingo	\$489,277	\$69,828	McComb	\$174,956
Jackson	\$2,078,020	\$1,124,631	Tunica	\$97,037		Meridian	\$378,696
Jasper	\$368,675	\$33,542	Union	\$497,664	\$41,873	Moss Point	\$284,479
Jefferson	\$140,262	\$28,194	Walthall	\$338,820		New Albany	\$106,414
Jefferson Davis	\$272,125	\$26,883	Warren	\$979,983	\$319,045	Ocean Springs	\$374,594
Jones	\$1,157,231	\$322,378	Washington	\$572,367	\$646,532	Okolona	\$49,908
Kemper	\$190,525	\$21,740	Wayne	\$413,542	\$70,682	Oktibbeha	\$355,657
Lafayette	\$698,769	\$211,464	Webster	\$237,667		Oxford	\$260,666
Lamar	\$1,233,202	\$123,897	Wilkinson	\$151,412	\$33,309	Pascagoula	\$425,502
Lauderdale	\$1,142,443	\$543,891	Winston	\$206,307		Pass Christian	\$135,679
Lawrence	\$291,128	\$35,154	Yalobusha	\$306,919		Pearl	\$227,702
Leake	\$419,081	\$54,957	Yazoo	\$340,477	\$147,906	Petal	\$234,191
Lee	\$1,370,922	\$750,335				Philadelphia	\$62,259
Leflore	\$222,730	\$241,736	Totals	\$49,955,961	\$18,380,104	Picayune	\$224,297
						Pontotoc City	\$131,805
						Richton	\$38,086
						Senatobia	\$89,255
		alendar	Year 202.	1		Sunflower	\$190,060.14
	C	aichidal	1001 202.	_		Tupelo	\$414,237
						West Point	\$192,039
						Winona-Montgomery	\$120,884
						Yazoo City	\$83,857

Totals \$10,983,896

 $^{^{\}star}$ Note: See "Homestead Exemption Applications" report in this section for consolidation notices.

Exempt Assessed Values Homestead Exemption

By County

By Separate School District

2, 334			by Separate Sene			
	Exempt Assessed		Exempt Assessed		Exempt Assessed	
County	Value	County	Value	Separate School District	Value	
	Č.14. 10.4. 14.1		ĆE 4 E 4 E 204	1	644 022 402	
Adams	\$41,184,444	Lincoln	\$54,565,281	Aberdeen	\$11,032,109	
Alcorn	\$50,472,354	Lowndes	\$80,441,860	Amory	\$14,269,252	
Amite	\$19,311,256	Madison	\$202,078,424	Baldwyn	\$7,790,782	
Attala	\$27,300,802	Marion	\$35,358,536	Bay St Louis	\$27,214,368	
Benton	\$11,588,987	Marshall	\$61,264,905	Biloxi	\$46,150,508	
Bolivar	\$37,096,286	Monroe	\$53,011,758	Booneville	\$7,038,268	
Calhoun	\$20,847,836	Montgomery	\$14,789,257	Brookhaven	\$28,011,321	
Carroll	\$16,888,009	Neshoba	\$37,858,170	Canton	\$22,003,419	
Chickasaw	\$20,927,049	Newton	\$29,946,950	Chickasaw	\$15,919,317	
Choctaw	\$12,702,834	Noxubee	\$10,635,795	Clarksdale	\$10,654,566	
Claiborne	\$8,397,499	Oktibbeha	\$55,006,930	Clinton	\$53,784,299	
Clarke	\$24,197,157	Panola	\$43,116,310	Columbia	\$13,389,227	
Clay	\$27,788,365	Pearl River	\$88,037,928	Columbus	\$32,867,816	
Coahoma	\$20,239,944	Perry	\$16,363,419	Corinth	\$18,043,395	
Copiah	\$36,666,163	Pike	\$48,424,305	Forest	\$7,926,996	
Covington	\$25,265,489	Pontotoc	\$44,689,688	Greenville	\$23,880,694	
Desoto	\$315,957,532	Prentiss	\$37,715,975	Grenada	\$32,131,482	
Forrest	\$92,947,042	Quitman	\$6,398,418	Gulfport	\$46,071,457	
Franklin	\$11,364,174	Rankin	\$302,217,323	Hattiesburg	\$29,506,743	
George	\$37,575,837	Scott	\$30,571,651	Hazlehurst	\$12,232,128	
Greene	\$16,946,913	Sharkey	\$4,406,658	Holly Springs	\$16,506,850	
Grenada	\$32,131,482	Simpson	\$35,374,790	Holmes	\$13,734,470	
Hancock	\$85,150,246	Smith	\$25,348,425	Jackson	\$150,359,566	
Harrison	\$305,258,366	Stone	\$26,656,650	Kosciusko	\$16,438,451	
Hinds	\$284,424,752	Sunflower	\$23,332,056	Laurel	\$17,330,743	
Holmes	\$13,734,470	Tallahatchie	\$12,280,891	Leflore	\$28,952,422	
Humphreys	\$9,138,273	Tate	\$45,876,886	Long Beach	\$31,965,624	
Issaquena	\$1,229,461	Tippah	\$30,502,165	Louisville	\$28,119,180	
Itawamba	\$36,581,535	Tishomingo	\$32,775,522	McComb	\$18,233,775	
Jackson	\$230,604,907	Tunica	\$5,863,786	Meridian	\$38,922,476	
Jasper	\$25,415,831	Union	\$40,243,915	Moss Point	\$26,922,390	
Jefferson	\$7,781,572	Walthall	\$22,510,147	New Albany	\$14,952,865	
Jefferson Davis	\$17,031,987	Warren	\$67,661,098	Ocean Springs	\$62,989,071	
Jones	\$90,908,612	Washington	\$46,700,827	Okolona	\$5,607,047	
Kemper	\$12,089,189	Wayne	\$29,259,381	Oktibbeha	\$55,006,930	
Lafayette	\$76,895,329	Webster	\$16,834,869	Oxford	\$44,628,740	
Lamar	\$100,221,117	Wilkinson	\$8,922,122	Pascagoula	\$51,551,614	
Lauderdale	\$104,897,783	Winston	\$28,119,180	Pass Christian	\$23,482,123	
Lawrence	\$20,123,079	Yalobusha	\$18,696,010	Pearl	\$31,836,989	
Leake	\$27,021,408	Yazoo	\$27,677,606	Petal	\$36,093,473	
Lee	\$146,386,575			Philadelphia	\$9,056,858	
Leflore	\$28,952,422	Totals	\$4,333,180,235	Picayune	\$32,258,740	
				Pontotoc	\$18,145,120	
				Richton	\$5,105,350	
				Senatobia	\$14,559,691	
				Sunflower	\$23,332,056	
	Calanda	r Voar 202	1	Tupelo	\$70,939,828	
	caieriaa	r Year 202	L	West Point	\$27,788,365	
				Winona-Montgomery	\$14,789,257	
				Yazoo City	\$10,199,928	
				Totals	\$1,399,728,139	

^{*} Note: See "Homestead Exemption Applications" report in this section for consolidation notices. Mississippi Department of Revenue Annual Report Fiscal Year 2022

Homestead Exemption Actual Tax Loss Combined County and Municipal School Districts Calendar Year 2021

County	Regular	Elderly & Disabled	County	Regular	Elderly & Disabled
Adams	\$705,688	\$2,612,021	Lincoln	\$1,125,899	\$2,970,628
Alcorn	\$996,736	\$3,050,352	Lowndes	\$1,728,772	\$3,713,058
Amite	\$371,843	\$826,913	Madison	\$5,421,350	\$6,132,571
Attala	\$543,768	\$1,453,935	Marion	\$649,987	\$2,735,004
Benton	\$205,833	\$793,421	Marshall	\$1,186,559	\$4,186,475
Bolivar	\$737,263	\$2,227,101	Monroe	\$1,071,638	\$3,003,815
Calhoun	\$396,606	\$1,287,546	Montgomery	\$278,400	\$1,007,886
Carroll	\$328,392	\$917,367	Neshoba	\$787,423	\$2,077,692
Chickasaw	\$397,826	\$1,459,794	Newton	\$618,520	\$1,725,342
Choctaw	\$249,288	\$527,123	Noxubee	\$192,600	\$681,556
Claiborne	\$148,842	\$518,502	Oktibbeha	\$1,339,116	\$2,690,764
Clarke	\$473,370	\$1,365,591	Panola	\$882,210	\$2,787,091
Clay	\$524,802	\$1,644,695	Pearl River	\$1,729,199	\$5,309,732
Coahoma	\$390,036	\$1,246,161	Perry	\$322,364	\$898,758
Copiah	\$705,023	\$2,176,154	Pike	\$931,839	\$3,213,977
Covington	\$548,656	\$992,969	Pontotoc	\$1,012,053	\$2,525,321
Desoto	\$8,096,748	\$11,372,493	Prentiss	\$755,574	\$2,354,970
Forrest	\$2,018,663	\$5,420,811	Quitman	\$108,990	\$561,085
Franklin	\$217,502	\$692,370	Rankin	\$7,274,184	\$11,625,545
George	\$822,357	\$2,092,903	Scott	\$671,637	\$1,685,037
Greene	\$354,726	\$1,054,641	Sharkey	\$74,813	\$297,990
Grenada	\$621,504	\$1,666,286	Simpson	\$728,730	\$1,866,999
Hancock	\$1,755,492	\$3,714,950	Smith	\$505,903	\$1,299,538
Harrison	\$6,196,589	\$14,012,191	Stone	\$538,806	\$1,678,990
Hinds	\$6,496,743	\$14,869,425	Sunflower	\$453,744	\$1,404,351
Holmes	\$222,264	\$1,086,750	Tallahatchie	\$208,476	\$833,060
Humphreys	\$148,791	\$868,980	Tate	\$991,164	\$2,965,053
Issaquena	\$22,158	\$63,796	Tippah	\$625,010	\$1,738,009
Itawamba	\$791,625	\$2,195,245	Tishomingo	\$624,185	\$1,728,583
Jackson	\$5,117,702	\$11,087,703	Tunica	\$125,586	\$335,187
Jasper	\$481,072	\$1,433,705	Union	\$885,926	\$2,212,296
Jefferson	\$130,031	\$486,105	Walthall	\$400,438	\$1,571,445
Jefferson Davis	\$280,869	\$1,312,724	Warren	\$1,447,850	\$5,817,221
Jones	\$1,829,289	\$5,867,476	Washington	\$872,157	\$3,081,259
Kemper	\$197,298	\$488,513	Wayne	\$606,077	\$1,390,472
Lafayette	\$1,848,226	\$3,097,412	Webster	\$357,270	\$883,412
Lamar	\$2,535,506	\$6,870,400	Wilkinson	\$155,345	\$636,744
Lauderdale	\$2,190,982	\$5,991,401	Winston	\$537,420	\$1,574,613
Lawrence	\$387,793	\$1,256,876	Yalobusha	\$319,242	\$1,372,740
Leake	\$551,575	\$1,556,239	Yazoo	\$532,583	\$1,707,803
Lee	\$3,287,712	\$6,551,666			
Leflore	\$588,330	\$1,608,895	Total	\$93,994,558	\$226,101,672

Homestead Exemption Actual Tax Loss Municipalities CY 2021: \$39,204,187

		•		•			
Municipality	Amount	Municipality	Amount	Municipality	Amount	Municipality	Amount
Abbeville	\$2,307	Duncan	\$8,191	Maben (Webster Cnty)	\$5,746	Rosedale	\$80,924
Aberdeen	\$231,705	Durant	\$47,149	Macon	\$93,286	Roxie	\$7,840
Ackerman	\$50,972	Ecru	\$18,581	Madison	\$603,479	Ruleville	\$113,907
Alligator	\$938	Eden	\$0	Magee	\$47,652	Sallis	\$1,556
Amory	\$268,388	Edwards	\$21,677	Magnolia	\$48,985	Saltillo	\$85,972
Anguilla	\$23,745	Ellisville	\$69,335	Mantachie	\$0	Sandersville	\$15,400
Arcola	\$7,926	Enterprise	\$18,097	Mantee	\$0	Sardis	\$45,186
Artesia	\$4,790	Ethel	\$5,812	Marietta	\$3,013	Satartia	\$0
Ashland	\$11,424	Eupora	\$39,778	Marion	\$28,295	Schlater	\$0
Baldwyn (Lee Cnty)	\$41,082	Falcon	\$1,163	Marks	\$59,262	Scooba	\$10,218
Baldwyn (Prentiss Cnty)	\$37,928	Falkner	\$0	Mathiston (Choctaw Cnty)	\$1,599	Sebastapol	\$2,041
• •	\$1,700		\$80,787	Mathiston (Webster Cnty)	\$10,601	Seminary	\$2,970
Bassfield		Farmington				•	
Batesville	\$180,650	Fayette	\$50,440	Mayersville	\$5,698	Senatobia	\$145,458
Bay Springs	\$30,229	Flora	\$31,603	Mccomb	\$297,385	Shannon	\$27,183
Bay St Louis	\$237,503	Florence	\$81,826	Mccool	\$1,221	Shaw (Bolivar Cnty)	\$69,345
Beaumont	\$21,274	Flowood	\$126,309	Mclain	\$8,821	Shaw (Sunflower Cnty)	\$2,286
Beauregard	\$1,588	Forest	\$28,454	Meadville	\$8,976	Shelby	\$74,334
Belmont	\$32,631	Friars Point	\$39,979	Mendenhall	\$52,141	Sherman (Lee Cnty)	\$0
Belzoni	\$138,392	Fulton	\$71,372	Meridian	\$1,029,906	Sherman (Pontotoc Cnty)	\$8,261
Benoit	\$5,603	Gattman	\$652		\$31,210	, , , , , , , , , , , , , , , , , , , ,	\$4,847
				Merigold		Sherman (Union Cnty)	
Bentonia	\$3,719	Gautier	\$513,313	Metcalfe	\$16,071	Shubuta	\$13,778
Beulah	\$7,087	Georgetown	\$6,015	Mize	\$6,077	Shuqulak	\$14,758
Big Creek	\$2,331	Glen	\$0	Monticello	\$54,408	Sidon	\$0
Biloxi	\$944,264	Glendora	\$3,559	Montrose	\$863	Silver Creek	\$2,748
Blue Mountain	\$8,294	Gloster	\$23,647	Moorehead	\$63,380	Silver City	\$4,645
Blue Springs	\$2,170	Gluckstadt	\$18,513	Morgan City	\$0	Slate Springs	\$1,371
Bolton	\$9,508	Golden	\$5,235	Morton	\$59,423	Sledge	\$13,415
						Smithville	
Booneville	\$233,745	Goodman	\$8,246	Moss Point	\$579,468		\$18,060
Boyle	\$9,188	Greenville	\$1,221,303	Mound Bayou	\$45,759	Snow Lake Shores	\$11,956
Brandon	\$802,324	Greenwood	\$408,841	Mt. Olive	\$19,621	Soso	\$0
Braxton	\$1,579	Grenada	\$572,728	Myrtle	\$8,238	Southaven	\$1,465,167
Brookhaven	\$338,560	Gulfport	\$1,584,277	N Carrollton	\$10,089	Starkville	\$313,336
Brooksville	\$43,962	Gunnison	\$11,055	Natchez	\$570,877	State line (Greene Cnty)	\$3,843
Bruce	\$30,023	Guntown	\$34,322	Nettleton (Lee Cnty)	\$23,012	State line (Wayne Cnty)	\$5,557
Bude	\$13,189	Hatley	\$11,708	Nettleton (Monroe Cnty)	\$22,768	Stonewall	\$33,575
Burnsville	\$11,845	Hattiesburg (Forrest Cnty)	\$930,319	New Albany	\$56,111	Sturgis	\$8,255
Byhalia	\$20,657	Hattiesburg (Lamar Cnty)	\$114,383	New Augusta	\$12,372	Summit	\$43,793
Byram	\$212,645	Hazlehurst	\$109,965	New Hebron	\$9,508	Sumner	\$23,916
Caledonia	\$4,682	Heidelberg	\$15,239	Newton	\$70,137	Sumrall	\$32,552
Calhoun City	\$42,389	Hernando	\$453,626	Noxapater	\$7,226	Sunflower	\$23,741
Canton	\$269,595	Hickory	\$4,520	Oakland	\$10,942	Sylvarena	\$0
Carrollton	\$12,280	Hickory Flat	\$7,355	Ocean Springs	\$445,135	Taylor	\$3,910
Carthage	\$67,065	Hollandale	\$108,052	Okolona	\$78,267	Taylorsville	\$41,656
				Olive Branch		•	\$18,224
Cary	\$9,711	Holly Springs	\$176,255		\$1,215,913	Tchula -	
Centreville (Amite Cnty)	\$4,167	Horn Lake	\$522,310	Osyka	\$10,068	Terry	\$27,896
Centreville (Wilkinson Cnty)	\$27,109	Houlka	\$9,991	Oxford	\$353,543	Thaxton	\$0
Charleston	\$90,836	Houston	\$79,044	Pace	\$17,156	Tishomingo	\$6,701
Chunky	\$4,003	Indianola	\$278,453	Pachuta	\$5,210	Toccopola	\$0
Clarksdale	\$646,668	Inverness	\$45,868	Paden	\$802	Tremont	\$0
Cleveland	\$376,196	Isola	\$29,188	Pascagoula	\$653,590	Tunica	\$17,729
Clinton	\$802,559	Itta Bena	\$43,245	Pass Christian	\$317,618	Tupelo	\$965,750
Coahoma	\$4,081	luka	\$42,719	Paulding	\$0	Tutwiler	\$21,347
				_			
Coffeeville	\$27,008	Jackson (Hinds Cnty)	\$4,690,561	Pearl	\$513,123	Tylertown	\$76,460
Coldwater	\$33,704	Jackson (Madison Cnty)	\$1,406	Pelahatchie	\$21,899	Union (Neshoba Cnty)	\$8,525
Collins	\$17,209	Jonestown	\$30,999	Petal	\$343,397	Union (Newton Cnty)	\$26,268
Columbia	\$115,914	Jumpertown	\$4,956	Philidelphia	\$96,406	Union (Pontotoc Cnty)	\$0
Columbus	\$721,021	Kilmichael	\$30,084	Picayune	\$386,107	Utica	\$15,637
Como	\$29,226	Kosciusko	\$149,556	Pickens	\$21,645	Vaiden	\$18,442
Corinth	\$901,194	Kossuth	\$0	Pittsboro	\$1,933	Vardaman	\$19,646
Courtland	\$2,468	Lake (Newton)	\$1,004	Plantersville	\$30,150	Verona	\$46,167
Crawford	\$9,889	Lake (Scott)	\$3,021	Polkville	\$0	Vicksburg	\$449,757
Crenshaw (Panola Cnty)	\$8,896	Lambert	\$49,431	Pontotoc	\$0	Walls	\$15,046
Crenshaw (Quitman Cnty)	\$1,438	Laurel	\$428,772	Pope	\$2,148	Walnut	\$3,729
Crosby (Amite Cnty)	\$2,105	Leakesville	\$19,963	Poplarville	\$75,526	Walnut Grove	\$3,663
Crosby (Wilkinson Cnty)	\$3,968	Learned	\$1,314	Port Gibson	\$29,949	Walthall	\$981
Crowder (Panola Cnty)	\$4,948	Leland	\$101,751	Potts Camp	\$15,129	Water Valley	\$99,152
Crowder (Quitman Cnty)	\$8,184	Lena	\$1,113	Prentiss	\$45,205	Waveland	\$189,293
Cruger	\$5,318	Lexington	\$51,278	Puckett	\$15,205	Waynesboro	\$80,796
Crystal Springs	\$135,334	Liberty	\$14,334	Purvis	\$59,581	Webb	\$17,693
		· ·					
D Lo	\$4,025	Long Beach	\$773,385	Quitman	\$70,926	Weir	\$5,836
Decatur	\$30,977	Louin	\$1,535	Raleigh	\$27,302	Wesson (Copiah Cnty)	\$32,957
Dekalb	\$21,066	Louise	\$7,021	Raymond	\$21,594	Wesson (Lincoln Cnty)	\$1,310
Derma	\$15,805	Louisville	\$123,747	Renova	\$17,444	West	\$4,420
Diamondhead	\$384,283	Lucedale	\$30,453	Richland	\$77,665	West Point	\$288,068
D'Iberville	\$210,481	Lula	\$4,304	Richton	\$23,955	Wiggins	\$60,814
Doddsville	\$4,457	Lumberton (Lamar Cnty)	\$54,378	Ridgeland	\$277,284	Winona	\$152,885
				_			
Drew	\$57,860 \$30,478	Lumberton (Pearl River Cnty)	\$0	Rienzi	\$17,644	Winstonville	\$14,418
Duck Hill	\$29,678	Lyon	\$26,293	Ripley	\$43,862	Woodland	\$0
Dumas	\$0	Maben (Oktibbeha Cnty)	\$9,385	Rolling Fork	\$103,321	Woodville	\$29,111
						V2700	C20E 27E
						Yazoo	\$385,375
Mississinni Denartment of	Revenue Annu	al Report Fiscal Vear 2022					135

Tennessee Valley Authority Payments to Counties and Municipalities Fiscal Year 2022

County	Amount	Municipality	Amount	Municipality	Amount
Alcorn	\$270,529	Abbeville	\$3,056	Macon	\$23,117
Attalla	\$19,987	Aberdeen	\$138,663	Mantachie	\$9,827
Benton		Ackerman	\$9,316	Mantee	\$1,254
Calhoun	\$56,960	Algoma	\$4,731	Marietta	\$3,646
Chickasaw	\$80,731	Amory	\$95,761	Mathiston	\$4,422
Choctaw		Artesia	\$2,023	Myrtle	\$3,722
Clay	\$129,261	Ashland	\$4,568	Nettleton	\$15,829
Desoto	. ,	Baldwyn	\$44,029	New Albany	\$91,233
Grenada	\$543,560	Batesville	\$169,322	New Houlka	\$5,563
Itawamba	\$119,184	Belmont	\$21,419	Noxapater	\$3,970
Kemper	\$76,816	Big Creek	\$894	Oakland	\$68
Lafayette	\$320,210	Blue Mountain	\$8,628	Okolona	\$14,608
Leake	\$150,568	Blue Springs	\$2,918	Olive Branch	\$566,627
Lee	\$355,489	Booneville	\$119,363	Oxford	\$277,070
Lowndes	\$2,474,810	Brooksville	\$4,121	Paden	\$565
Marshall	\$196,926	Bruce	\$41,006	Philadelphia	\$115,412
Monroe	\$435,819	Burnsville	\$9,996	Pittsboro	\$1,683
Neshoba	\$185,284	Byhalia	\$31,262	Plantersville	\$8,323
Newton	\$30,466	Caledonia	\$9,252	Pontotoc	\$77,462
Noxubee	\$105,349	Calhoun City	\$13,754	Pope	\$454
Oktibbeha	\$145,488	Carthage	\$1,564	Potts Camp	\$3,292
Panola	\$124,326	Coffeeville	\$7,186	Rienzi	\$2,021
Pontotoc	\$139,082	Collegate	\$276,313	Ripley	\$56,123
Prentiss	\$78,252	Corinth	\$152,045	Saltillo	\$43,596
Quitman	\$2,104	Courtland	\$132,043	Scooba	\$5,992
Rankin	\$2,104 \$132,617	Crawford	\$1,621	Sebastopol	\$4,383
Scott		Crowder	\$3,854	Shannon	\$4,383 \$12,533
	\$84,135				\$6,513
Tallahatchie	\$32,638	Dekalb	\$10,904 \$4,910	Sherman	\$6,513 \$1,929
Tate	\$50,013	Derma		Shuqualak	
Tippah	\$143,167	Dumas	\$2,217	Slate Springs	\$774
Tishomingo	\$2,302,736	Ecru	\$26,431	Smithville	\$5,606
Tunica	\$191	Eupora	\$27,973	Snow Lake Shores	Ć42.000
Union	\$190,745	Falkner	\$2,286	Southaven	\$13,998
Webster	\$38,205	Farmington	\$11,747	Starkville	\$330,137
Winston	\$70,377	Flowood	\$5,913	Sturgis	\$1,594
Yalobusha	\$73,841	Forest	\$5,125	Taylor	\$2,706
	40.450.045	French Camp	\$2,042	Thaxton	\$3,784
Total	\$9,159,865	Fulton	\$81,893	Tishomingo	\$3,530
		Gattman	\$618	Toccopola	\$1,188
		Glen	\$2,412	Tremont	\$3,180
		Golden	\$3,467	Tupelo	\$592,698
		Grenada	\$12,967	Union	\$575
		Guntown	\$15,792	Vardaman	\$12,488
		Hatley	\$3,497	Verona	\$17,680
		Hickory Flat	\$4,594	Walnut	\$3,948
		Holly Springs	\$67,827	Walnut Grove	\$18,106
		Houston	\$50,329	Walthall	\$1,054
		luka	\$35,164	Water Valley	\$46,793
		Jumpertown	\$2,898	Weir	\$1,867
		Kosciusko	\$306	West Point	\$82,839
		Kossuth	\$2,947	Woodland	\$1,159
		Lake	\$5,828		
		Louisville	\$95,545		
		Maben	\$3,448	Total	\$4,172,717

Note: Beginning in fiscal year 2016 the Department of Revenue remits an annual payment in December from TVA collections instead of prior fiscal years bi-annual payments in June and December.

Tennessee Valley Authority Payments to School Districts Fiscal Year 2022

		I	
Aberdeen School District	\$47,461	New Albany School District	\$43,695
Alcorn County Schools	\$86,976	Newton County Schools	\$5,269
Amory School District	\$65,576	Newton Municipal Schools	\$3,034
Attala County Schools	\$2,231	Newton Union Public Schools	\$11,257
Baldwyn School District	\$17,154	North Panola County Schools	\$24,973
Benton County Schools	\$3,054	North Tippah County Schools	\$23,694
Booneville School District	\$22,268	Noxubee County Schools	\$45,005
Calhoun County Schools	\$44,157	Okolona School District	\$12,778
Chickasaw County Schools	\$8,930	Oktibbeha Consolidated School District	\$160,790
Choctaw County Schools	\$5,731	Oxford School District	\$118,569
Coffeeville Schools	\$12,631	Pearl School District	\$8,559
Columbus School District	\$339,945	Philadelphia School District	\$21,695
Corinth School District	\$61,657	Pontotoc City School District	\$33,363
Desoto County Schools	\$193,542	Pontotoc County Schools	\$51,768
East Tallahatchie County Schools	\$6,610	Prentiss County Schools	\$49,490
Forest School District	\$9,323	Quitman County Schools	\$1,572
Grenada School District	\$185,509	Rankin County Schools	\$37,618
Holly Springs School District	\$30,599	Scott County Schools	\$23,834
Houston School District	\$32,335	Senatobia School District	\$7,140
Itawamba County Schools	\$71,414	South Panola County Schools	\$73,485
Kemper County Schools	\$31,237	South Tippah County Schools	\$53,291
Kosciusko School District	\$4,534	Tate County Schools	\$9,531
Lafayette County Schools	\$82,445	Tishomingo County Schools	\$793,114
Leake County Schools	\$52,027	Tunica County Schools	\$64
Lee County Schools	\$160,691	Tupelo School District	\$165,426
Louisville School District	\$57,119	Union County Schools	\$53,645
Lowndes County Schools	\$599,361	Water Valley Schools	\$30,001
Marshall County Schools	\$69,186	Webster County Schools	\$23,480
Monroe County Schools	\$97,466	West Point Consolidated School District	\$72,020
Neshoba County Schools	\$69,660	West Tallahatchie County Schools	\$4,269
Nettleton Line Schools	\$37,866		

Fotal \$4,471,121

Note: Beginning in fiscal year 2016 the Department of Revenue remits an annual payment in December from TVA collections instead of prior fiscal years bi-annual payments in June and December.

Rail Car In Lieu Distributions to Counties Fiscal Year 2022

County	Distribution	County	Distribution
Adams	\$52,994	Leflore	\$210,529
Alcorn	\$264,417	Lincoln	\$216,657
Amite	\$0	Lowndes	\$386,764
Attala	\$0	Madison	\$106,619
Benton	\$56,754	Marion	\$84,290
Bolivar	\$0	Marshall	\$169,291
Calhoun	\$0	Monroe	\$322,855
Carroll	\$91,497	Montgomery	\$126,081
Chickasaw	\$45,603	Neshoba	\$112,642
Choctaw	\$55,150	Newton	\$185,991
Claiborne	\$0	Noxubee	\$77,189
Clarke	\$145,227	Oktibbeha	\$82,686
Clay	\$116,218	Panola	\$101,595
Coahoma	\$120,189	Pearl River	\$132,235
Copiah	\$92,917	Perry	\$62,278
Covington	\$76,585	Pike	\$154,668
Desoto	\$145,280	Pontotoc	\$6,706
Forrest	\$253,056	Prentiss	\$54,967
Franklin	\$107,355	Quitman	\$91,076
George	\$111,353	Rankin	\$264,207
Greene	\$29,140	Scott	\$92,391
Grenada	\$58,675	Sharkey	\$0
Hancock	\$103,410	Simpson	\$96,862
Harrison	\$231,200	Smith	\$37,688
Hinds	\$354,230	Stone	\$48,839
Holmes	\$223,916	Sunflower	\$69,037
Humphreys	\$0	Tallahatchie	\$126,107
Issaquena	\$0	Tate	\$52,232
Itawamba	\$37,425	Tippah	\$40,501
Jackson	\$270,913	Tishomingo	\$165,662
Jasper	\$149,724	Tunica	\$49,917
Jefferson	\$0	Union	\$107,908
Jeff Davis	\$2,709	Walthall	\$0
Jones	\$144,359	Warren	\$238,196
Kemper	\$79,004	Washington	\$101,044
Lafayette	\$32,611	Wayne	\$40,764
Lamar	\$75,848	Webster	\$67,301
Lauderdale	\$426,424	Wilkinson	\$0
Lawrence	\$114,404	Winston	\$80,793
Leake	\$0	Yalobusha	\$72,666
Lee	\$190,409	Yazoo	\$158,088

Total County Disbursements \$8,854,319
3% Administration Fee \$272,608
Total Collections \$9,126,927

Grand Gulf Nuclear In Lieu Disbursements Fiscal Year 2022

County	Amount		Municipality	Amount	Municipality	Amount
Adams	\$92,828	I	Alligator	\$975	Louise	\$2,118
Amite	\$31,320		Anguilla	\$3,912	Lula	\$1,950
Attala	\$84,983		Arcola	\$2,603	Lyon	\$144
Bolivar	\$94,286		Beauregard	\$1,895	Madison	\$264,713
Calhoun	\$79		Belzoni	\$18,232	Magee	\$42,624
Carroll	\$6,998		Benoit	\$2,762	Magnolia	\$68,444
Choctaw	\$775		Bentonia	\$2,397	Marks	\$11,223
Claiborne	\$7,949,920		Beulah	\$1,608	McComb	\$149,495
Coahoma	\$21,841		Bolton	\$6,265	McCool	\$828
Copiah	\$117,092		Boyle	\$4,607	Meadville	\$7,827
Covington	\$1,397		Brandon	\$158,685	Mendenhall	\$24,791
Desoto	\$268,537		Braxton	\$968	Merigold	\$4,457
Franklin	\$15,366		Brookhaven	\$173,901	Metcalfe	\$579
Grenada	\$83,679		Bude	\$9,690	Mize	\$3,210
Hinds	\$286,707		Byram	\$82,000	Monticello	\$16,926
Holmes	\$28,800		Canton	\$55,000	Moorhead	\$12,925
Humphreys	\$15,164		Carrollton	\$2,320	Morgan City	\$966
Issaquena	\$10,786		Carthage	\$44,459	Morton	\$60,032
Jefferson	\$7,863		Cary	\$2,062	Mound Bayou	\$10,165
Jefferson Davis	\$232		Centreville	\$14,041	Mt. Olive	\$7,171
Lawrence	\$5,231		Charleston	\$19,575	Natchez	\$168,241
Leake	\$9,684		Clarksdale	\$11,785	New Hebron	\$3,849
Leflore	\$20,796		Cleveland	\$116,475	North Carrollton	\$4,327
Lincoln	\$145,769		Clinton	\$187,507	Oakland	\$2,647 \$4,374
Madison	\$503,763 \$14,845		Coahoma Coldwater	\$1,610 \$13,046	Osyka Pace	\$4,371 \$2,345
Montgomery Panola	\$62,865		Como	\$9,579	Pace Pearl	\$2,345 \$198,096
Pike	\$157,355		Courtland	\$2,792	Pelahatchie	\$27,464
Quitman	\$21,969		Crenshaw	\$5,267	Pickens	\$14,680
Rankin	\$387,748		Crosby	\$1,774	Pope	\$2,310
Scott	\$5,119		Cruger	\$1,884	Port Gibson	\$176,243
Sharkey	\$5,202		Crystal Springs	\$44,815	Prentiss	\$13,437
Simpson	\$44,299		D'Lo	\$2,814	Raleigh	\$12,775
Smith	\$5,415		Doddsville	\$833	Raymond	\$17,086
Sunflower	\$61,603		Drew	\$10,622	Renova	\$2,918
Tallahatchie	\$28,049		Duck Hill	\$4,140	Richland	\$120,987
Tate	\$99,268		Duncan	\$2,400	Ridgeland	\$335,306
Tunica	\$162,524		Durant	\$2,014	Rolling Fork	\$19,280
Walthall	\$12,214		Eden	\$737	Rosedale	\$11,099
Warren	\$224,391		Edwards	\$4,578	Roxie	\$2,122
Washington	\$63,328		Ethel	\$2,628	Ruleville	\$22,010
Webster	\$3,105		Falcon	\$636	Sallis	\$2,145
Wilkinson	\$27,335		Fayette	\$14,433	Sardis	\$15,564
Yalobusha	\$4,651		Flora	\$14,234	Schlater	\$2,115
Yazoo	\$14,571		Florence	\$27,131	Senatobia	\$107,785
	.		Flowood	\$460,760	Shaw	\$9,488
Total Counties	\$11,209,750		Friars Point	\$6,953	Shelby	\$12,427
			Georgetown	\$2,712	Sidon	\$2,100
			Glendora	\$1,081	Silver City	\$1,483
			Gloster	\$87,754	Silver Creek	\$1,642
			Gluckstadt Goodman	\$105,532	Sledge Southaven	\$2,954 \$554,502
			Greenville	\$8,105 \$310,533	Summit	\$554,592 \$27,443
			Greenwood	\$3,149	Sumner	\$3,015
			Grenada	\$157,637	Sunflower	\$4,158
			Gunnison	\$3,666	Tchula	\$11,267
			Hazlehurst	\$58,338	Terry	\$8,695
			Hernando	\$134,629	Tunica	\$14,495
			Hollandale	\$9,962	Tutwiler	\$5,805
			Horn Lake	\$176,447	Tylertown	\$18,689
			Indianola	\$85,070	Utica	\$3,363
			Inverness	\$7,014	Vaiden	\$4,446
			Isola	\$4,022	Vicksburg	\$472,114
Tatal Downson' T. C	_4!	£44 200 750	Jackson	\$1,583,311	Walls	\$8,346
Total Payments To Cou	nties	\$11,209,750	Jonestown	\$17,179	Webb	\$4,274
Total Payments To Mun	icipalities	\$7,590,250	Kilmichael	\$5,106	Wesson	\$16,598
Total Payments To Gen	•	\$1,200,000	Kosciusko	\$8,943	West	\$1,839
TOLAL FAYINGINGS TO GEN	cı alı ullu		Lambert	\$6,280	Winona	\$29,573
Total Disbursements		\$20,000,000	Learned	\$730	Winstonville	\$1,653 \$13,707
			Leland	\$1,684	Woodville	\$13,797 \$11,462
			Lexington	\$17,283 \$9,174	Yazoo City	\$11,463
			Liberty	27,174	Tatal Muni-t litt-	Ć7 F00 3F0
					Total Municipalities	\$7,590,250

Ad Valorem Assessment Calendar Year 2021

Personal Property					
		Percentage of	Assessed Value Subject Only to	Percentage of	Sum of Values
Species	Assessed Value	Assessed Value	§ 27-39-329 & School Tax	Assessed Value	Including § 27-39-329 & School Tax
Class III & V Properties					
A. Automobiles	\$4,506,401,258	47.07%			
B. Mobile Homes	\$135,882,676	1.42%			
1. Furniture & Fixtures	\$1,032,397,832	10.78%			
2. Machinery & Equipment	\$1,661,222,180	17.35%			
3. Leased Equipment	\$208,248,021	2.18%			
4. Inventories	\$1,133,913,024	11.84%			
5. Banks	\$1,729,553	0.02%			
6. In Lieu	\$475,859,754	4.97%			
7. Miscellaneous	\$417,759,453	4.36%			
C: Total Assessed Value	\$9,573,413,751	100.00%	\$857,083,319	8.22%	\$10,430,497,070
D: Personal Property Value as a Per	centage of Total Assessment:			29.24%	

Real Property						
			Assessed Value			
Species	Assessed Value	Percentage of Assessed Value	Subject Only to § 27-39-329 & School Tax	Percentage of Assessed Value	Sum of Values Including § 27-39-329 & School Tax	
Class I & II Properties						
1. Class I Lands	\$1,344,056,176	7.06%				
2. Class I Improvements	\$6,813,862,358	35.77%				
3. Cultivatable Land	\$1,129,034,726	5.93%				
4. Building & Improvements County Lands	\$2,121,090,871	11.13%				
5. Uncultivatable Land	\$590,500,279	3.10%				
6. Real Estate In Cities, Towns & Villages	\$1,757,690,637	9.23%				
7. Building & Improvements thereon	\$5,070,946,277	26.62%				
8. In Lieu (§ 27-31-104)	\$221,907,171	1.16%				
A. Total	\$19,049,088,495	100.00%	\$376,399,404	1.94%	\$19,425,487,899	
B: Real Property Value as a Percentage of Total Assessment: 58.19%						

Public Utilitites					
Species	Assessed Value	Percentage of Assessed Value	Assessed Value Subject Only to § 27-39-329 & School Tax	Percentage of Assessed Value	Sum of Values Including § 27-39-329 & School Tax
Class IV Properties					
1. Electric*	\$2,243,080,000	54.53%			
2. Oil & Gas	\$1,416,068,200	34.43%			
3. Telephone	\$166,583,000	4.05%			
4. Transportation**	\$287,409,603	6.99%			
5. Total	\$4,113,140,803	100.00%			\$4,113,140,803
6. Public Utility Value as a Perce		12.56%	6		

Summary	
Total Assessed Values (Excluding Assessed Value Subject Only to 27-39-329 & School Taxes)	\$32,735,643,049
Total Assessed Values (Subject Only To 27-39-329 And School Tax):	\$1,233,482,723
Grand Total Assessment (Sum Of Values Subject To All Taxes)	\$33.969.125.772

^{*} Includes \$471,100,000 assessed value subject to in-lieu tax only.

The information provided above is a compilation of data from numerous outside sources and correct to extent of its source documents.

^{**} Includes \$67,015,373 assessed value subject to in-lieu tax only.

Assessment of Public Utilities by Class for Calendar Year 2021

		•			
County	Electric	Oil & Gas	Telephone	Transportation	Total
Adams	\$13,510,358	\$5,265,862	\$1,847,404	\$106,243	\$20,729,867
Alcorn	\$4 300 307	\$7,939,840 \$7,101,707	\$1,726,417	\$4,063,198	\$13,729,455
Amite Attala	\$6,300,207 \$43,680,857	\$7,191,797 \$41,387,414	\$805,382 \$1,099,624		\$14,297,386
Benton	\$43,060,637	\$4,980,863	\$605,207	\$1,471,053	\$86,167,895 \$7,057,123
Bolivar	\$13,253,297	\$15,233,436	\$1,529,608	71,471,000	\$30,016,341
Calhoun	\$13,233,277	\$6,370,144	\$424		\$6,381,688
Carroll	\$1,233,780	\$1,726,322	\$653,282	\$437,589	\$4,050,973
Chickasaw	* 1,=55,155	\$1,928,416	\$731,178	\$749,641	\$3,409,235
Choctaw	\$74,819,163	\$5,018,075	\$1,140,305	\$1,025,623	\$82,003,166
Claiborne	\$7,816,024	\$9,658,570	\$837,037		\$18,311,631
Clarke	\$9,197,520	\$63,410,743	\$1,279,080	\$2,817,365	\$76,704,708
Clay	\$594	\$8,728,635	\$663,823	\$1,406,728	\$10,799,780
Coahoma	\$4,622,091	\$20,570,456	\$1,337,198		\$26,529,745
Copiah	\$7,538,053	\$40,755,474	\$1,789,441	\$6,127,764	\$56,210,732
Covington	\$3,808,781	\$88,227,431	\$1,410,262	\$3,730,464	\$97,176,938
Desoto Forrest	\$39,355,420 \$31,013,720	\$13,999,091	\$3,504,420 \$4,956,872	\$2,661,286 \$5,758,188	\$59,520,217
Franklin	\$10,225,912	\$29,921,373 \$5,139,813	\$2,007,376	\$209,958	\$71,650,153 \$17,583,059
George	\$5,033,630	\$37,024,674	\$2,155,859	\$3,626,285	\$47,840,448
Greene	\$2,318,560	\$25,341,191	\$193,741	\$1,245,895	\$29,099,387
Grenada	\$11,607,075	\$14,383,340	\$1,329,359	\$310,304	\$27,630,078
Hancock	\$16,254,460	\$30,701,763	\$3,602,400	\$3,069,165	\$53,627,788
Harrison	\$185,912,702	\$15,203,586	\$13,837,684	\$9,388,254	\$224,342,226
Hinds	\$181,341,013	\$70,265,233	\$24,783,727	\$11,562,476	\$287,952,449
Holmes	\$8,313,923	\$16,673,858	\$1,159,447	\$6,664,548	\$32,811,776
Humphreys	\$2,486,741	\$24,729,639	\$706,403		\$27,922,783
Issaquena	\$201,552	\$6,429,737	\$163,076		\$6,794,365
Itawamba		\$5,711,760	\$73,283	\$479	\$5,785,522
Jackson	\$379,108,216	\$82,137,670	\$5,880,083	\$7,552,491	\$474,678,460
Jasper	\$8,884,990	\$51,827,670	\$338,558	\$2,860,540	\$63,911,758
Jefferson Jefferson Davis	\$3,383,653 \$1,736,741	\$4,536,794	\$420,518	¢42.2E2	\$8,340,965
Jones	\$23,275,130	\$35,712,115 \$30,338,594	\$174,433 \$2,360,389	\$12,253 \$4,800,247	\$37,635,542 \$60,774,360
Kemper	\$285,000,000	\$6,875,538	\$823,639	\$1,424,564	\$294,123,741
Lafayette	\$203,000,000	\$5,649,398	\$2,731,403	\$40,770	\$8,421,571
Lamar	\$11,731,150	\$16,894,491	\$2,084,576	\$2,963,162	\$33,673,379
Lauderdale	\$43,607,092	\$26,005,598	\$4,346,124	\$9,600,808	\$83,559,622
Lawrence	\$2,140,190	\$10,672,770	\$719,898	\$781,344	\$14,314,202
Leake	\$2,783,152	\$2,906,301	\$1,110,982	\$907	\$6,801,342
Lee		\$8,130,355	\$3,962,675	\$5,303,363	\$17,396,393
Leflore	\$4,121,988	\$7,756,524	\$2,718,678	\$8,907,909	\$23,505,099
Lincoln	\$12,344,707	\$2,326,416	\$1,777,489	\$6,915,263	\$23,363,875
Lowndes	\$20 F20 (00	\$21,720,934	\$3,049,590	\$7,397,846	\$32,168,370
Madison	\$39,539,602	\$13,271,778	\$5,570,830	\$2,513,562	\$60,895,772
Marion Marshall	\$4,036,440	\$14,181,131 \$10,219,482	\$1,126,190 \$1,433,170	\$385,072 \$5,186,365	\$19,728,833 \$16,839,017
Monroe		\$50,204,782	\$3,644,160	\$8,276,626	\$62,125,568
Montgomery	\$3,330,803	\$634,200	\$798,969	\$604,675	\$5,368,647
Neshoba	\$311,820	\$628,555	\$1,180,712	\$1,976,972	\$4,098,059
Newton	\$7,817,770	\$672,236	\$1,158,282	\$3,041,197	\$12,689,485
Noxubee		\$12,082,861	\$688,247	\$1,400,862	\$14,171,970
Oktibbeha		\$4,377,216	\$1,895,086	\$1,517,886	\$7,790,188
Panola	\$6,487,606	\$28,880,343	\$1,617,321	\$1,682,113	\$38,667,383
Pearl River	\$12,492,280	\$13,011,418	\$2,997,554	\$5,200,263	\$33,701,515
Perry	\$3,921,290	\$29,259,168	\$1,306,185	\$1,055,334	\$35,541,977
Pike	\$11,647,339	\$12,461,586	\$2,129,056	\$6,565,142	\$32,803,123
Prontice		\$1,051,528 \$344,409	\$1,098,017	\$321,087	\$2,470,632
Prentiss Quitman	\$2,451,517	\$344,409 \$17,577,097	\$846,248 \$325,982	\$969,810 \$6,497,276	\$2,160,467 \$26,851,872
Rankin	\$33,956,840	\$24,680,286	\$7,157,005	\$9,275,095	\$75,069,226
Scott	\$7,759,579	\$922,421	\$1,412,694	\$1,573,237	\$11,667,931
Sharkey	\$3,147,929	\$7,830,037	\$478,834	T:,=:0;=0.	\$11,456,800
Simpson	\$7,007,905	\$36,718,506	\$1,698,044	\$3,694,443	\$49,118,898
Smith	\$4,262,760	\$19,161,882	\$462,436	\$161,956	\$24,049,034
Stone	\$6,630,100	\$1,841,892	\$1,733,235	\$906,420	\$11,111,647
Sunflower	\$11,157,636	\$15,322,269	\$1,003,673	\$775,591	\$28,259,169
Tallahatchie	\$3,724,004	\$10,244,935	\$616,634	\$5,127,745	\$19,713,318
Tate	\$6,886,224	\$10,314,401	\$1,809,203	\$1,461,488	\$20,471,316
Tippah		\$2,728,420	\$997,842	\$83,213	\$3,809,475
Tishomingo	\$6,979,568	\$281,386 \$3,746,085	\$699,787 \$721,503	\$2,294,081 \$3,769,245	\$3,275,254
Tunica Union	865,۲/۲,۵۶	\$3,746,085 \$12,201,310	\$721,593 \$858,060	\$3,769,245 \$4,014,456	\$15,216,491 \$17,073,826
Walthall	\$5,324,452	\$12,201,310	\$774,579	J+,U14,4J0	\$26,094,893
Warren	\$51,714,682	\$15,530,074	\$2,800,624	\$3,089,418	\$73,134,798
Washington	\$58,050,314	\$49,136,710	\$1,973,645	\$1,974,472	\$111,135,141
Wayne	\$4,966,870	\$8,632,433	\$827,946	\$59,369	\$14,486,618
Webster	\$181,898	\$1,042,886	\$462,942	\$398,070	\$2,085,796
Wilkinson	\$2,876,841	\$1,718,982	\$734,824		\$5,330,647
Winston	4	\$10,293,413	\$894,616	\$1,306,428	\$12,494,457
Yalobusha	\$2,524,590	\$3,702,641	\$699,340	\$244,551	\$7,171,122
Yazoo	\$4,817,779	\$13,753,875	\$1,521,081	\$7,996,737	\$28,089,472
*Subject To In Lieu Tax	\$471,100,000			\$67,015,373	\$538,115,373
-		•	•		
Total	\$2,243,080,000	\$1,416,068,200	\$166,583,000	\$287,409,603	\$4,113,140,803

Assessment of Personal Property by Category Calendar Year 2021

County	Automobiles	Mobile Homes	Furniture & Fixtures	Machinery & Equipment	Leased Equipment	Inventories	Banks	In Lieu
Adams	\$43,474,174	\$1,260,711	\$12,068,289	\$13,543,681	\$6,064,068	\$9,321,338	\$0	\$21,308,329
Alcorn	\$43,547,529	\$786,326	\$24,446,951	\$16,045,470	\$1,313,818	\$24,008,923	\$0	\$0
Amite	\$25,044,052 \$27,430,952	\$1,920,487	\$982,440 \$3,395,529	\$12,189,190 \$2,209,541	\$1,170,750 \$622,816	\$1,231,200 \$3,161,202	\$0 \$0	\$0 \$0
Attala Benton	\$27,430,952 \$10,635,976	\$1,070,813 \$380,309	\$3,395,529 \$1,122,484	\$2,209,541 \$162,288	\$63,247	\$3,161,202	\$0 \$0	\$0 \$0
Bolivar	\$46,755,984	\$625,908	\$11,406,853	\$6,635,514	\$2,096,971	\$15,318,255	\$643,122	\$0 \$0 \$0 \$0 \$0 \$0 \$0 \$0 \$0 \$0
Calhoun	\$20,845,598	\$524,965	\$2,278,975	\$2,494,290	\$624,474	\$2,941,467	\$0 \$104.305	\$0 60
Carroll Chickasaw	\$21,586,618 \$20,091,486	\$544,506 \$1,334,601	\$1,148,253 \$1,752,862	\$624,738 \$5,321,184	\$359,804 \$1,469,856	\$599,771 \$6,986,389	\$194,205 \$0	\$0 \$0
Choctaw	\$13,185,588	\$771,763	\$1,160,197	\$72,920,113	\$13,623	\$5,933,375	\$0	\$0
Claiborne	\$11,500,885	\$1,526,256	\$551,706	\$2,929,141	\$504,677	\$9,184,000	\$0	\$0
Clarke Clay	\$27,926,032 \$28,141,774	\$1,479,431 \$1,736,830	\$1,830,674 \$4,493,210	\$5,979,417 \$1,716,818	\$330,443 \$736,791	\$2,568,043 \$9,363,899	\$0 \$0	\$0 \$0
Coahoma	\$26,832,331	\$576,931	\$8,005,841	\$3,191,838	\$4,560,981	\$6,762,147	\$0 \$0	\$0 \$0
Copiah	\$39,948,461	\$2,718,223	\$5,421,085	\$12,915,711	\$2,688,420	\$8,514,120	\$0	\$0
Covington Desoto	\$33,972,503	\$2,169,246	\$8,953,852	\$34,082,367 \$72,326,042	\$1,735,405 \$605	\$30,523,624	\$0 \$0	\$0 \$36,629,498
Forrest	\$352,991,912 \$101,391,804	\$829,908 \$2,736,890	\$95,458,856 \$33,446,608	\$32,556,703	\$6,879,653	\$83,243,841 \$36,951,186	\$86,104	\$30,029,490
Franklin	\$14,037,920	\$1,394,270	\$553,480	\$1,532,020	\$1,129,570	\$528,360	\$0	\$0
George	\$37,209,656	\$1,759,061	\$2,299,590	\$558,320	\$1,582,770	\$2,535,710	\$0	\$0
Greene Grenada	\$17,511,759 \$37,263,199	\$1,069,519 \$539,778	\$1,831,290 \$14,742,261	\$20,115,740 \$5,860,637	\$463,520 \$2,637,279	\$7,796,520 \$5,829,325	\$0 \$0	\$0 \$0
Hancock	\$81,864,141	\$1,202,553	\$16,478,528	\$43,171,926	\$2,019,248	\$9,513,191	\$0 \$0	\$0 \$0
Harrison	\$315,340,004	\$3,683,057	\$111,063,714	\$51,438,378	\$18,930,758	\$56,882,547	\$0	\$0
Hinds	\$262,670,794	\$2,838,042	\$74,908,802	\$47,432,290	\$19,065,727	\$69,756,423	\$0	\$12,745,217
Holmes Humphreys	\$18,481,195 \$9,075,574	\$1,515,603 \$332,726	\$2,724,386 \$1,423,532	\$1,623,296 \$936,869	\$456,713 \$223,417	\$2,062,342 \$727,232	\$0 \$0	\$0 \$0
Issaquena	\$2,471,114	\$193,225	\$36,320	\$445,860	\$192,300	\$9,280	\$0 \$0	\$0
ltawamba	\$33,054,578	\$836,680	\$2,817,655	\$7,283,461	\$249,490	\$3,636,264	\$0	\$0 \$0 \$0
Jackson	\$164,941,473	\$2,638,403	\$13,466,123	\$352,585,438	\$11,347,466	\$32,986,222	\$0 \$0	\$0 \$0
Jasper Jefferson	\$26,104,885 \$9,018,539	\$2,399,605 \$1,574,499	\$1,348,219 \$241,750	\$14,738,764 \$263,100	\$2,071,738 \$706,850	\$2,796,560 \$230,470	\$0 \$37,190	\$0 \$0
Jefferson Davis	\$14,417,396	\$1,374,468	\$3,597,184	\$158,766	\$788,958	\$610,092	\$0	\$669
Jones	\$100,895,578	\$6,148,995	\$12,650,390	\$37,758,330	\$3,622,600	\$36,550,860	\$0	\$0
Kemper Lafayette	\$7,999,524 \$97,441,355	\$105,260 \$11,642,787	\$649,070 \$12,258,300	\$1,786,090 \$19,069,444	\$406,670 \$6,424,989	\$1,644,330 \$10,064,198	\$0 \$0	\$0 \$0
Lamar	\$117,381,995	\$2,667,363	\$25,083,985	\$392,831	\$3,122,439	\$17,007,537	\$0 \$0	\$25,907,097
Lauderdale	\$99,329,992	\$2,251,231	\$35,769,029	\$4,318,033	\$2,523,421	\$31,032,154	\$0	\$9,779,898
Lawrence	\$19,553,864	\$989,847	\$1,422,868	\$33,193,712	\$1,363,686	\$5,143,080	\$0	\$3,425,143
Leake Lee	\$28,797,427 \$149,052,257	\$1,404,207 \$2,491,292	\$1,963,982 \$30,494,885	\$2,423,723 \$47,063,365	\$1,794,905 \$13,620,502	\$8,769,145 \$59,208,150	\$143,348 \$0	\$0 \$27,293,871
Leflore	\$40,785,791	\$327,487	\$9,960,353	\$8,762,337	\$837,244	\$8,996,493	\$0	\$0
Lincoln	\$64,967,555	\$3,291,985	\$35,280,095	\$969,604	\$2,103,362	\$22,657,568	\$785	\$0
Lowndes Madison	\$87,871,180 \$300,967,993	\$2,725,875 \$1,649,417	\$53,247,367 \$67,734,530	\$208,431,265 \$52,985,400	\$2,468,064 \$8,004,730	\$61,349,724 \$50,068,830	\$0 \$0	\$122,568,094 \$49,440,890
Marion	\$36,142,535	\$2,233,566	\$4,909,333	\$3,071,473	\$911,610	\$5,099,409	\$0 \$0	\$49,440,890
Marshall	\$42,829,871	\$1,676,014	\$11,947,285	\$10,675,422	\$1,660,777	\$13,579,066	\$83	\$15,822,272
Monroe	\$54,233,227	\$2,550,508	\$4,249,468	\$24,388,743	\$3,075,442	\$27,595,484	\$0 \$0	\$0 \$0
Montgomery Neshoba	\$15,025,165 \$40,981,500	\$255,084 \$1,036,450	\$1,345,329 \$4,035,971	\$615,669 \$3,087,364	\$285,994 \$2,572,110	\$1,448,213 \$9,554,637	\$0 \$0	\$0 \$0
Newton	\$30,502,283	\$1,400,140	\$2,244,213	\$10,886,187	\$1,222,143	\$2,867,568	\$0	\$13,228,937
Noxubee	\$12,054,758	\$1,236,675	\$1,024,003	\$5,096,653	\$535,074	\$3,068,670	\$1	\$0
Oktibbeha Panola	\$36,578,669 \$45,972,827	\$790,742 \$1,371,953	\$14,487,498 \$7,814,612	\$4,778,691 \$12,602,971	\$5,578,573 \$1,712,434	\$14,923,112 \$11,640,251	\$0 \$0	\$0 \$6,909,286
Pearl River	\$85,654,422	\$3,233,381	\$9,314,838	\$9,179,104	\$1,330,099	\$7,569,631	\$0 \$0	\$0
Perry	\$18,140,714	\$1,766,251	\$4,255,660	\$30,876,710	\$1,620,590	\$1,604,560	\$0	\$0
Pike Pontotoc	\$56,128,249 \$46,139,573	\$3,702,829 \$1,746,322	\$23,578,754 \$2,663,153	\$9,763,334 \$5,421,664	\$2,762,059 \$2,193,023	\$11,509,769 \$10,725,222	\$0 \$0	\$0 \$0
Prentiss	\$8,365,541	\$177,632	\$2,256,436	\$6,812,178	\$862,245	\$6,021,232	\$0 \$0	\$0 \$0
Quitman	\$6,721,395	\$147,944	\$403,835	\$706,552	\$368,877	\$902,320	\$424,056	\$0
Rankin	\$312,377,806	\$5,658,604	\$54,321,773	\$50,264,959	\$10,239,841	\$74,661,929	\$0 \$0	\$0 \$19,872,470
Scott Sharkey	\$35,952,347 \$6,967,677	\$3,230,998 \$320,832	\$12,729,630 \$656,353	\$8,971,760 \$112,514	\$2,230,460 \$150,904	\$6,354,700 \$1,811,119	\$0 \$0	\$19,872,470
Simpson	\$36,998,224	\$2,528,273	\$14,436,284	\$15,630	\$990,025	\$11,283,909	\$0	\$21,207,874
Smith	\$27,516,293	\$1,871,676	\$1,166,360	\$17,036,880	\$1,558,890	\$10,388,140	\$0	\$7,179,630
Stone Sunflower	\$26,555,102 \$32,599,029	\$746,004 \$226,017	\$2,294,360 \$4,562,622	\$5,275,400 \$5,001,320	\$1,682,160 \$1,178,756	\$3,051,800 \$12,625,868	\$0 \$0	\$0 \$0
Tallahatchie	\$16,475,629	\$634,965	\$1,132,455	\$1,056,409	\$660,980	\$1,219,491	\$0 \$0	\$0 \$0
Tate	\$39,400,536	\$297,092	\$3,526,415	\$5,851,639	\$878,620	\$3,995,365	\$4,196	\$0 \$0
Tippah Tishomingo	\$24,645,185 \$26,813,337	\$901,977 \$523,767	\$4,624,703 \$3,617,692	\$9,736,750 \$16,811,261	\$1,383,037 \$1,675,129	\$6,977,790 \$12,066,394	\$10,291 \$186,144	\$50 \$0
Tunica	\$13,957,369	\$373,945	\$23,166,094	\$2,276,729	\$1,101,989	\$3,697,100	\$100,144	\$13,102,813
Union	\$39,477,020	\$2,000,959	\$5,515,553	\$3,496,614	\$2,684,357	\$12,825,518	\$0	\$53,318,497
Walthall	\$21,270,227	\$1,790,615	\$2,402,643	\$676,669	\$345,237	\$1,278,073	\$0	\$0
Warren Washington	\$77,241,387 \$58,044,910	\$1,706,670 \$1,055,517	\$26,206,776 \$8,208,762	\$85,868,250 \$17,797,369	\$3,887,712 \$3,390,877	\$24,056,711 \$26,157,770	\$0 \$0	\$7,621,201 \$0
Wayne	\$37,216,349	\$2,549,706	\$1,995,073	\$8,882,432	\$2,257,648	\$4,647,076	\$28	\$0 \$0
Webster	\$16,927,661	\$774,278	\$1,479,700	\$942,417	\$367,073	\$1,787,860	\$0	\$0
Wilkinson	\$11,024,543	\$1,401,637	\$754,970 \$1,070,760	\$749,994	\$1,078,672	\$892,774	\$0 \$0	\$0 \$8.406.075
Winston Yalobusha	\$29,249,021 \$16,820,186	\$1,345,710 \$388,186	\$1,979,760 \$714,417	\$3,936,112 \$4,509,614	\$1,756,331 \$128,675	\$10,484,498 \$3,209,202	\$0 \$0	\$8,496,075 \$0
Yazoo	\$9,590,294	\$188,418	\$10,402,696	\$10,845,698	\$2,534,780	\$5,692,330	\$0	\$0
Total	\$4,506,401,258	\$135,882,676	\$1,032,397,832	\$1,661,222,180	\$208,248,021	\$1,133,913,024	\$1,729,553	\$475,859,754
142					Mississippi De	epartment of Revenue	e Annual Report	riscal Year 2022

Assessment of Personal Property by Category Calendar Year 2021

					Personal		
Miscellaneous	Sec. §27-39-329 & School Tax	Total Assessed Value	Total True Value	Number of Parcels	Excluding Auto & Mobile Home	Average Value Per Parcel	County
\$86	\$3,839,108	\$110,879,784	\$594,284,642	1,207	\$62,305,791	\$51,620	Adams
\$46,118	\$9,710,353	\$119,905,488	\$651,590,119	1,184	\$65,861,280	\$55,626	Alcorn
\$0 \$77,440	\$10,177,210	\$52,715,329	\$200,106,293	368	\$15,573,580	\$42,320	Amite
\$77,419 \$0	\$3,461,173 \$0	\$41,429,445 \$13,997,380	\$184,759,487 \$57,862,607	710 212	\$9,466,507 \$2,981,095	\$13,333 \$14,062	Attala Benton
\$2,168	\$9,034,932	\$92,519,707	\$460,945,229	1,265	\$36,102,883	\$28,540	Bolivar
\$284,059	\$5,533,125	\$35,526,953	\$167,360,771	542	\$8,623,265	\$15,910	Calhoun
\$2,035	\$235,189	\$25,295,119	\$96,678,618	251	\$2,928,806	\$11,669	Carroll
\$0 \$85,301	\$1,259,916 \$0	\$38,216,294 \$94,069,960	\$187,803,633 \$583,181,002	797 269	\$15,530,291 \$80,112,609	\$19,486 \$297,816	Chickasaw Choctaw
\$623	\$0 \$0	\$26,197,288	\$136,312,199	362	\$13,170,147	\$36,382	Claiborne
\$9,645	\$1,872,757	\$41,996,442	\$186,873,104	700	\$10,718,222	\$15,312	Clarke
\$214,492	\$239,909	\$46,643,723	\$440,568,508	681	\$16,525,210	\$24,266	Clay
\$241,183	\$3,404,493	\$53,575,745	\$267,730,235	913	\$22,761,990	\$24,931	Coahoma
\$0 \$0	\$4,021,154 \$0	\$76,227,174 \$111,436,997	\$375,019,460 \$629,671,571	998 747	\$29,539,336 \$75,295,248	\$29,599 \$100,797	Copiah Covington
\$2,456,209	\$39,827,737	\$683,764,608	\$3,291,349,266	4,800	\$290,115,051	\$60,441	Desoto
\$2,125	\$41,491,568	\$255,544,584	\$1,365,657,459	2,688	\$109,924,322	\$40,894	Forrest
\$0	\$0	\$19,175,620	\$81,042,885	290	\$3,743,430	\$12,908	Franklin
\$430 \$50	\$0 \$29,110	\$45,945,537 \$48,817,508	\$182,268,371 \$267,074,122	550 342	\$6,976,820 \$30,207,120	\$12,685 \$88,325	George Greene
\$630,035	\$11,138,902	\$78,641,416	\$400,065,082	901	\$29,699,537	\$32,963	Greenada
\$947,849	\$3,478,992	\$158,676,428	\$784,961,980	1,184	\$72,130,742	\$60,921	Hancock
\$0	\$5,637,126	\$562,975,584	\$2,702,037,213	6,531	\$238,315,397	\$36,490	Harrison
\$3,650,978	\$16,703,806	\$509,772,079	\$2,522,886,383	7,404	\$227,559,437	\$30,735	Hinds
\$310,588	\$12,643 \$83,534	\$27,186,766 \$12,802,884	\$119,640,727 \$55,100,566	491 303	\$7,177,325	\$14,618 \$10,928	Holmes Humphreys
\$0 \$0	\$84,762	\$3,432,861	\$14,648,260	303 117	\$3,311,050 \$683,760	\$5,844	Issaguena
\$0	\$17,768,273	\$65,646,401	\$327,460,462	632	\$13,986,870	\$22,131	Itawamba
\$660,568	\$280,718,649	\$859,344,342	\$5,179,157,370	3,607	\$411,045,817	\$113,958	Jackson
\$63,807,552	\$9,204,531	\$122,471,854	\$516,770,753	743	\$84,762,833	\$114,082	Jasper
\$0 \$0	\$0 \$1,532,698	\$12,072,398 \$22,480,231	\$50,417,252 \$101,810,200	252 383	\$1,479,360 \$5,155,669	\$5,870 \$13,461	Jefferson Jefferson Davis
\$581,750	\$15,189,250	\$213,397,753	\$1,086,320,879	2,267	\$91,163,930	\$40,213	Jones
\$293,178,190	\$0	\$305,769,134	\$1,034,533,809	329	\$297,664,350	\$904,755	Kemper
\$0	\$5,315,160	\$162,216,233	\$680,764,727	1,708	\$47,816,931	\$27,996	Lafayette
\$60,120	\$0 \$2,694,985	\$191,623,367	\$886,215,596	2,179	\$71,574,009	\$32,847	Lamar
\$0 \$0	\$1,077,357	\$187,698,743 \$66,169,557	\$918,812,163 \$375,950,873	3,213 429	\$83,422,535 \$44,548,489	\$25,964 \$103,843	Lauderdale Lawrence
\$0	\$6,038,128	\$51,334,865	\$225,575,636	679	\$15,095,103	\$22,231	Leake
\$0	\$49,042,173	\$378,266,495	\$2,024,935,117	3,878	\$177,680,773	\$45,818	Lee
\$302,037	\$14,398,306	\$84,370,048	\$426,513,885	1,195	\$28,858,464	\$24,149	Leflore
\$0 \$13,202,862	\$8,521,011 \$16,458,840	\$137,791,965 \$568,323,271	\$702,054,595 \$3,495,917,873	1,171 2,045	\$61,011,414 \$461,267,376	\$52,102 \$225,559	Lincoln Lowndes
\$13,202,802	\$14,372,720	\$545,236,720	\$2,631,662,861	4,542	\$228,246,590	\$50,252	Madison
\$10,579	\$2,079,859	\$54,458,364	\$242,580,671	852	\$14,002,404	\$16,435	Marion
\$230	\$17,912,224	\$116,103,244	\$631,455,395	889	\$53,685,135	\$60,388	Marshall
\$0	\$28,083,966	\$144,176,838	\$780,401,184	1,652 458	\$59,309,137	\$35,901	Monroe
\$386,197 \$41	\$0 \$6,959,466	\$19,361,651 \$68,227,539	\$78,993,553 \$318,245,068	821	\$4,081,402 \$19,250,123	\$8,911 \$23,447	Montgomery Neshoba
\$0	\$0,737,100	\$62,351,471	\$312,976,057	680	\$30,449,048	\$44,778	Newton
\$13,973,523	\$434,337	\$37,423,694	\$162,738,766	552	\$23,697,924	\$42,931	Noxubee
\$0	\$526,279	\$77,663,564	\$395,827,939	1,663	\$39,767,874	\$23,913	Oktibbeha
\$1,004,589 \$12,219	\$3,317,831 \$633,572	\$92,346,754 \$116,927,266	\$462,401,806 \$494,001,299	1,055 1,367	\$41,684,143 \$27,405,891	\$39,511 \$20,048	Panola Pearl River
\$12,217	\$033,372	\$58,264,485	\$327,959,434	352	\$38,357,520	\$108,970	Perry
\$23	\$7,212,830	\$114,657,847	\$577,291,260	1,590	\$47,613,939	\$29,946	Pike
\$510	\$10,137,910	\$79,027,377	\$373,055,806	785	\$21,003,572	\$26,756	Pontotoc
\$1,968,608	\$14,954,114 \$13,803	\$41,417,986	\$241,899,295	971 263	\$17,920,699	\$18,456	Prentiss
\$82,590 \$0	\$18,908,159	\$9,771,372 \$526,433,071	\$42,737,564 \$2,468,294,026	5,074	\$2,888,230 \$189,488,502	\$10,982 \$37,345	Quitman Rankin
\$10,615,670	\$25,239,400	\$125,197,435	\$679,416,844	1,101	\$60,774,690	\$55,200	Scott
\$221,615	\$0	\$10,241,014	\$45,047,787	265	\$2,952,505	\$11,142	Sharkey
\$5,584	\$2,675,097	\$90,140,900	\$477,611,762	789	\$47,939,306	\$60,760	Simpson
\$0 \$0	\$0 \$2,139,230	\$66,717,869 \$41,744,056	\$353,062,693 \$189,774,633	468 525	\$37,329,900 \$12,303,720	\$79,765 \$23,436	Smith Stone
\$791,240	\$4,834,823	\$61,819,675	\$303,467,218	902	\$24,159,806	\$26,785	Sunflower
\$118,468	\$0	\$21,298,397	\$87,070,264	391	\$4,187,803	\$10,710	Tallahatchie
\$217,039	\$7,738,555	\$61,909,457	\$281,394,263	536	\$14,473,274	\$27,002	Tate
\$859,245	\$8,507,355	\$57,646,383	\$302,158,442	1,006	\$23,591,866	\$23,451	Tippah
\$0 \$265,648	\$17,585,315 \$6,173,937	\$79,279,039 \$64,115,624	\$439,147,988 \$380,912,745	610 433	\$34,356,620 \$43,610,373	\$56,322 \$100,717	Tishomingo Tunica
\$263,646	\$9,286,288	\$128,604,806	\$725,775,126	1,067	\$77,840,539	\$72,953	Union
\$367	\$0	\$27,763,831	\$114,191,418	389	\$4,702,989	\$12,090	Walthall
\$1,240,279	\$0	\$227,828,986	\$1,261,388,613	1,461	\$148,880,929	\$101,903	Warren
\$531,710	\$9,831,234	\$125,018,149	\$639,971,022	1,994	\$56,086,488	\$28,128	Washington
\$30,445 \$219,943	\$4,694,937 \$1,039,022	\$62,273,694 \$23,537,954	\$291,103,344 \$100,494,001	1,052 359	\$17,812,702 \$4,796,993	\$16,932 \$13,362	Wayne Webster
\$4,275,740	\$1,039,022	\$20,178,330	\$83,521,253	367	\$7,752,150	\$21,123	Wilkinson
\$155,592	\$27,010	\$57,430,109	\$285,370,365	678	\$26,808,368	\$39,540	Winston
\$5,077	\$15,207,564	\$40,982,921	\$217,151,816	459	\$8,566,985	\$18,664	Yalobusha
\$0 \$417,759,453	\$17,319,622 \$857,083,319	\$56,573,838 \$10,430,497,070	\$345,191,203 \$53,186,435,766	726 100,661	\$29,475,504 \$4,931,129,817	\$40,600 \$48,987	Yazoo Tota l
7117,137,733	4007,000,017	¥10,130,771,010	755,100,755,700	100,001	¥ 1,73 1,127,017	₽ -1 0,707	iotal

Assessment of Real Property by Category Calendar Year 2021

				Building &			
County	Class I Land	Class I Improvements	Cultivatable Land	Improvements on County Lands	Uncultivatible Lands	Urban Real Estate	Urban Improvements
Adams	\$9,381,218	\$62,877,610	\$8,176,165	\$36,662,773	\$6,215,480	\$12,135,959	\$51,573,727
Alcorn	\$4,586,472	\$66,475,640	\$4,058,745	\$20,383,143	\$4,252,940	\$9,158,210	\$38,475,004
Amite	\$2,232,494 \$4,603,983	\$24,531,728 \$34,740,363	\$5,365,846 \$4,580,250	\$17,524,101 \$10,912,234	\$12,596,137 \$11,269,011	\$1,044,363 \$4,821,771	\$5,343,667 \$16,070,664
Attala Benton	\$1,067,368	\$12,442,313	\$4,560,250 \$4,242,749	\$6,451,340	\$3,616,251	\$4,621,771	\$3,217,673
Bolivar	\$10,040,512	\$56,514,518	\$53,097,944	\$30,349,683	\$2,946,311	\$18,248,242	\$53,103,494
Calhoun	\$2,026,950	\$25,734,488	\$4,759,507	\$11,279,368	\$7,007,852	\$2,154,127	\$12,634,415
Carroll Chickasaw	\$2,806,799 \$2,414,878	\$23,065,526 \$24,584,303	\$11,751,557 \$5,215,246	\$11,284,468 \$7,516,781	\$8,460,079 \$4,997,572	\$432,216 \$2,558,621	\$2,398,689 \$15,245,844
Choctaw	\$1,778,337	\$14,984,938	\$2,202,611	\$7,042,379	\$6,457,563	\$908,090	\$3,510,943
Claiborne	\$1,163,578	\$9,191,384	\$3,494,158	\$6,595,229	\$8,448,169	\$724,836	\$4,112,773
Clarke Clay	\$3,433,685 \$6,450,526	\$30,248,252 \$38,074,553	\$4,271,306 \$5,774,331	\$11,467,729 \$10,814,082	\$10,436,724 \$4,521,035	\$2,675,100 \$11,637,058	\$10,044,509 \$34,011,808
Coahoma	\$4,063,565	\$25,244,821	\$46,068,120	\$15,953,668	\$1,561,373	\$9,085,371	\$34,870,460
Copiah	\$5,274,186	\$45,736,461	\$6,756,970	\$17,549,241	\$13,038,323	\$4,087,482	\$18,684,777
Covington	\$3,026,497	\$34,126,653	\$3,795,249	\$15,767,616	\$6,379,143	\$1,679,356	\$18,460,539
Desoto Forrest	\$149,738,107 \$27,961,175	\$655,174,089 \$136,011,123	\$23,750,741 \$8,489,596	\$15,541,709 \$28,900,453	\$1,503,799 \$6,502,228	\$152,117,450 \$50,556,377	\$448,151,708 \$153,685,912
Franklin	\$1,204,844	\$13,196,310	\$2,318,003	\$7,226,793	\$7,260,023	\$757,308	\$3,708,544
George	\$4,621,184	\$52,307,781	\$4,936,945	\$21,364,113	\$6,295,058	\$2,200,126	\$9,137,538
Greene Grenada	\$1,917,808 \$8,415,412	\$20,050,871 \$49,916,965	\$2,064,888 \$5,692,215	\$15,672,371 \$13,585,839	\$11,908,035 \$3,956,186	\$651,493 \$9,641,205	\$3,239,413 \$37,469,051
Hancock	\$32,569,482	\$145,253,550	\$25,240,865	\$72,166,846	\$5,015,684	\$76,689,172	\$113,128,235
Harrison	\$140,001,806	\$466,064,061	\$51,851,611	\$88,913,320	\$3,336,663	\$267,289,638	\$675,826,449
Hinds	\$121,303,658	\$383,245,053	\$19,856,996	\$32,400,749	\$12,781,044	\$190,194,353	\$472,681,270
Holmes Humphreys	\$1,670,159 \$1,209,666	\$14,082,220 \$10,735,631	\$22,457,563 \$17,868,065	\$9,751,007 \$8,841,402	\$8,671,560 \$1,259,785	\$1,983,258 \$1,126,719	\$7,975,701 \$4,799,584
Issaquena	\$155,796	\$1,295,923	\$10,268,519	\$4,382,945	\$3,274,250	\$117,673	\$443,186
Itawamba	\$4,145,368	\$44,159,847	\$5,142,238	\$10,542,331	\$5,971,849	\$2,476,898	\$16,967,011
Jackson Jasper	\$80,217,210 \$3,118,658	\$383,733,258 \$31,379,275	\$28,888,403 \$4,881,122	\$117,667,525 \$16,907,324	\$42,493,522 \$10,608,401	\$76,225,069 \$2,178,312	\$230,913,294 \$10,667,725
Jefferson	\$760,736	\$8,848,187	\$3,184,419	\$8,373,358	\$9,621,247	\$456,622	\$2,574,508
Jefferson Davis	\$1,541,148	\$18,651,480	\$2,968,039	\$10,564,596	\$8,195,572	\$1,111,052	\$5,190,075
Jones	\$16,113,581	\$129,973,752	\$10,042,673	\$45,887,430	\$9,694,664	\$18,871,569	\$85,083,059
Kemper Lafayette	\$742,150 \$43,887,722	\$13,522,419 \$178,741,502	\$2,164,029 \$15,894,460	\$7,459,728 \$58,520,251	\$11,729,232 \$10,592,490	\$351,299 \$91,826,905	\$2,958,298 \$232,507,214
Lamar	\$33,069,214	\$190,186,535	\$26,632,383	\$68,427,673	\$7,869,052	\$31,473,578	\$85,171,331
Lauderdale	\$31,641,198	\$166,789,394	\$17,264,549	\$40,930,070	\$8,648,486	\$38,584,691	\$128,970,792
Lawrence Leake	\$1,794,424 \$3,535,714	\$23,302,370 \$31,697,579	\$3,274,727 \$3,857,408	\$16,273,762 \$16,980,545	\$7,131,971 \$8,251,529	\$1,065,547 \$4,691,921	\$5,580,960 \$12,057,613
Lee	\$51,982,179	\$249,415,103	\$13,150,355	\$66,561,800	\$5,958,210	\$80,756,039	\$212,672,244
Leflore	\$7,670,179	\$42,056,145	\$45,970,312	\$24,611,679	\$2,158,021	\$12,298,323	\$44,498,094
Lincoln	\$9,500,114	\$75,273,096	\$6,696,684	\$23,933,706	\$8,954,133	\$14,010,429	\$45,429,005
Lowndes Madison	\$21,204,033 \$129,617,290	\$123,531,791 \$522,165,961	\$16,981,624 \$43,832,134	\$103,256,246 \$85,112,011	\$4,213,561 \$9,349,923	\$26,488,611 \$127,460,308	\$77,314,987 \$352,922,621
Marion	\$5,269,804	\$45,777,311	\$6,308,068	\$18,792,281	\$8,552,121	\$7,953,214	\$19,874,599
Marshall	\$14,030,138	\$84,859,761	\$26,516,854	\$54,243,251	\$6,309,477	\$6,998,468	\$37,550,269
Monroe Montgomery	\$10,050,619 \$1,904,259	\$67,396,254 \$18,239,685	\$8,565,907 \$3,156,312	\$17,157,146 \$5,821,400	\$8,681,959 \$5,949,118	\$8,099,866 \$2,428,698	\$28,021,693 \$10,004,606
Neshoba	\$5,969,689	\$51,261,616	\$4,081,627	\$19,097,256	\$6,995,892	\$8,051,845	\$26,831,182
Newton	\$3,375,213	\$38,251,215	\$3,823,361	\$11,533,477	\$6,973,815	\$2,822,560	\$18,976,573
Noxubee	\$1,366,733	\$11,633,406	\$6,914,861	\$9,127,868	\$7,234,174	\$1,453,745	\$5,608,769
Oktibbeha Panola	\$26,444,721 \$11,046,993	\$104,931,605 \$56,600,296	\$12,759,552 \$21,517,986	\$53,071,936 \$18,437,321	\$5,130,286 \$6,242,335	\$39,521,790 \$9,565,025	\$115,566,059 \$40,112,751
Pearl River	\$18,953,767	\$123,599,651	\$19,248,170	\$50,507,057	\$11,621,106	\$14,083,620	\$48,992,257
Perry	\$1,756,380	\$20,096,902	\$1,996,154	\$7,563,126	\$6,153,402	\$1,441,083	\$4,301,377
Pike	\$13,460,449	\$60,059,125	\$6,092,070	\$29,496,606	\$12,072,904	\$18,785,448	\$50,156,429 \$26,745,129
Pontotoc Prentiss	\$9,035,666 \$3,583,530	\$52,470,295 \$43,913,665	\$8,217,827 \$3,679,962	\$17,145,801 \$8,736,200	\$4,372,508 \$5,286,515	\$5,182,494 \$4,863,139	\$26,743,129
Quitman	\$921,293	\$6,354,689	\$23,469,731	\$4,116,392	\$1,324,645	\$1,061,261	\$3,544,711
Rankin	\$115,537,446	\$550,130,892	\$47,939,865	\$90,178,876	\$7,902,567	\$139,903,894	\$337,966,911
Scott Sharkey	\$3,786,834 \$585,689	\$38,283,842 \$5,175,589	\$5,424,597 \$17,445,094	\$22,872,085 \$3,670,867	\$5,667,079 \$1,089,088	\$5,849,646 \$869,201	\$29,358,484 \$4,007,988
Simpson	\$4,920,796	\$44,476,019	\$5,255,935	\$32,278,576	\$9,066,034	\$6,498,185	\$23,716,549
Smith	\$2,470,917	\$33,107,763	\$2,949,992	\$15,708,955	\$7,954,343	\$1,477,909	\$6,679,485
Stone Sunflower	\$4,356,557	\$33,826,401 \$28,550,608	\$3,773,629	\$13,139,382	\$5,409,410	\$4,749,132	\$15,491,337
Tallahatchie	\$3,384,718 \$1,451,102	\$13,479,071	\$47,716,911 \$38,856,364	\$10,659,291 \$9,194,775	\$1,594,995 \$4,876,017	\$8,069,503 \$1,272,662	\$31,527,814 \$21,964,688
Tate	\$17,817,896	\$69,565,022	\$11,722,413	\$5,091,752	\$2,783,405	\$5,697,926	\$19,232,845
Tippah	\$3,428,090	\$35,697,267	\$3,745,152	\$12,178,946	\$5,266,431	\$3,464,412	\$14,804,343
Tishomingo Tunica	\$6,673,250 \$1,759,569	\$38,512,160 \$10,555,826	\$13,663,205 \$37,267,406	\$30,269,748 \$66,385,322	\$6,114,328 \$1,495,220	\$3,271,177 \$547,301	\$14,967,923 \$2,644,703
Union	\$4,155,167	\$56,143,029	\$5,038,779	\$55,746,784	\$5,186,931	\$4,891,376	\$32,771,720
Walthall	\$2,717,691	\$26,932,812	\$3,611,355	\$14,415,566	\$5,550,524	\$1,145,741	\$5,063,736
Warren Washington	\$20,191,915	\$104,398,976	\$17,673,113	\$43,410,261	\$9,497,726	\$34,625,697	\$97,329,270
Washington Wayne	\$8,305,603 \$3,691,235	\$64,240,037 \$40,476,348	\$40,007,042 \$3,897,792	\$20,843,409 \$17,354,834	\$1,835,242 \$10,746,476	\$16,333,078 \$5,962,465	\$73,764,065 \$17,027,485
Webster	\$2,183,272	\$21,816,812	\$3,210,860	\$6,616,358	\$6,214,745	\$1,376,885	\$9,168,581
Wilkinson	\$1,238,000	\$10,394,694	\$4,097,544	\$11,157,584	\$11,107,998	\$1,124,532	\$3,836,559
Winston	\$3,831,018	\$37,329,107	\$3,832,630	\$11,711,296	\$7,435,480 \$4,646,101	\$4,434,827 \$1,505,195	\$17,961,592
Yalobusha Yazoo	\$3,079,208 \$5,659,886	\$21,330,471 \$34,659,314	\$4,311,882 \$32,012,404	\$8,928,473 \$16,119,196	\$4,646,191 \$10,749,651	\$1,505,185 \$6,458,333	\$6,617,023 \$18,353,933
Total	\$1,344,056,176	\$6,813,862,358	\$1,129,034,726	\$2,121,090,871	\$590,500,279	\$1,757,690,637	\$5,070,946,277
1			•			of Rovenue Annual	Report Fiscal Year 20

Assessment of Real Property by Category Calendar Year 2021

					Total Acreage	
1. 11.	Sec. §27-39-329 &	Total Assessed	T W.L.	Number of	Subject to	6
In Lieu \$1,645,423	School Tax \$894,585	Value of Realty \$189,562,940	True Value \$1,504,595,652	Parcels 17,855	Taxation 231,357	County Adams
\$1,043,423	\$3,270,557	\$150,660,711	\$1,241,278,440	22,108	236,985	Alcorn
\$0	\$0	\$68,638,336	\$546,788,164	16,962	419,234	Amite
\$0	\$340,336	\$87,338,612	\$713,397,537	16,919	451,438	_Attala
\$31,811,481 \$0	\$0 \$3,838,097	\$63,695,742 \$228,138,801	\$469,649,303	8,941 24,115	200,908 512,648	Benton Bolivar
\$0 \$0	\$2,839,723	\$68,436,430	\$1,742,737,206 \$548,772,760	13,940	351,283	Calhoun
\$0	\$219,429	\$60,418,763	\$489,027,326	10,745	393,943	Carroll
\$0	\$503,936	\$63,037,181	\$510,221,564	13,539	279,707	Chickasaw
\$78,502,169	\$0	\$115,387,030	\$825,119,530	9,415	242,578	Choctaw
\$0 \$0	\$0 \$2,895,944	\$33,730,127 \$75,473,249	\$259,366,890 \$615,395,500	8,363 16,517	295,160 414,013	Claiborne Clarke
\$0 \$0	\$2,895,944 \$0	\$111,283,393	\$1,007,869,180	13,121	251,930	Clarke
\$612,670	\$0	\$137,460,048	\$1,014,089,161	16,065	326,771	Coahoma
\$0	\$1,359,818	\$112,487,258	\$919,901,740	22,801	463,192	Copiah
\$0	\$0	\$83,235,053	\$678,700,961	16,861	255,419	Covington
\$33,478,148 \$0	\$123,035,079 \$13,366,159	\$1,602,490,830 \$425,473,023	\$13,366,278,414 \$3,382,990,713	77,034 41,902	244,651 204,038	Desoto Forrest
\$0 \$0	\$13,300,137	\$35,671,825	\$285,792,320	9,503	262,235	Franklin
\$0	\$0	\$100,862,745	\$862,138,480	18,931	260,934	George
\$0	\$249,376	\$55,754,255	\$444,889,287	13,279	409,510	Greene
\$0	\$2,467,704	\$131,144,577	\$1,068,731,585	15,954	203,783	Grenada
\$0 \$0	\$10,592,867 \$26,994,900	\$480,656,701 \$1,720,278,448	\$3,797,099,697 \$13,488,742,544	52,144 107,975	227,581 214,482	Hancock Harrison
\$8,040,728	\$580,057	\$1,241,083,908	\$9,951,736,964	116,166	522,432	Hinds
\$0	\$528,513	\$67,119,981	\$499,965,440	15,817	448,150	Holmes
\$0	\$0	\$45,840,852	\$345,409,650	8,939	262,082	Humphreys
\$0	\$0	\$19,938,292	\$137,754,538	2,985	229,868	Issaquena
\$0 \$0	\$4,402,021 \$21,160,368	\$93,807,563 \$981,298,649	\$786,368,838 \$8,089,819,670	16,524 86,727	308,521 306,458	Itawamba Jackson
\$0 \$0	\$21,100,300	\$80,654,990	\$652,654,815	19,367	402,043	Jasper
\$0	\$0	\$33,819,077	\$257,471,700	8,282	318,919	Jefferson
\$0	\$0	\$48,221,962	\$388,756,590	14,515	254,144	Jefferson Davis
\$0	\$2,826,550	\$318,493,278	\$2,610,145,268	40,945	382,633	Jones
\$0 \$0	\$63,656 \$4,440,848	\$38,990,811 \$636,411,392	\$307,482,882 \$4,984,801,480	12,279 31,037	462,016 307,308	Kemper Lafayette
\$0 \$0	\$1,509,672	\$444,339,438	\$3,706,390,400	34,394	289,431	Lamar
\$334,471	\$1,216,502	\$434,380,153	\$3,557,246,280	46,474	393,607	Lauderdale
\$399,684	\$0	\$58,823,445	\$475,804,644	12,887	271,454	Lawrence
\$0 60	\$437,637	\$81,509,946	\$660,803,533	16,733	353,076	Leake
\$0 \$0	\$13,529,881 \$3,380,283	\$694,025,811 \$182,643,036	\$5,631,451,447 \$1,383,364,991	43,040 16,979	248,676 359,401	Lee Leflore
\$0 \$0	\$1,440,117	\$185,237,284	\$1,517,492,594	25,496	352,213	Lincoln
\$10,510,620	\$838,153	\$384,339,626	\$3,044,716,921	31,514	276,926	Lowndes
\$10,016,044	\$7,342,055	\$1,287,818,347	\$10,758,010,453	55,663	402,267	Madison
\$0	\$244,209	\$112,771,607	\$921,919,940	20,143	326,464	Marion
\$22,958,085 \$775,910	\$54,260,760 \$2,060,949	\$307,727,063 \$150,810,303	\$2,381,146,741 \$1,263,520,295	25,412 28,431	392,006 433,726	Marshall Monroe
\$0	\$2,000,747	\$47,504,078	\$383,832,079	10,647	251,985	Montgomery
\$0	\$1,213,057	\$123,502,164	\$1,014,070,990	19,853	319,524	Neshoba
\$2,373,125	\$0	\$88,129,339	\$726,250,323	17,573	346,705	Newton
\$0 60	\$686,936	\$44,026,492	\$336,819,128	10,181	420,018	Noxubee
\$0 \$160,734	\$3,535,774 \$2,620,287	\$360,961,723 \$166,303,728	\$2,844,299,742 \$1,334,167,968	24,042 24,381	241,461 396,983	Oktibbeha Panola
\$100,754	\$2,020,207	\$287,005,628	\$2,388,457,103	44,603	468,982	Pearl River
\$0	\$0	\$43,308,424	\$361,538,590	11,387	232,641	Perry
\$0	\$151,152	\$190,274,183	\$1,513,529,294	27,840	241,369	Pike
\$0 \$0	\$3,065,123	\$126,234,843 \$97,520,473	\$1,046,563,506	20,010	302,501	Pontotoc
\$0 \$0	\$539,031 \$30,747	\$40,823,469	\$808,426,919 \$296,406,495	17,989 8,308	249,756 242,210	Prentiss Quitman
\$0 \$0	\$17,799,887	\$1,307,360,338	\$10,934,562,126	78,475	427,941	Rankin
\$0	\$2,046,102	\$113,288,669	\$895,445,359	21,236	280,937	Scott
\$0	\$192,570	\$33,036,086	\$239,437,487	4,941	200,849	Sharkey
\$6,851,250	\$0	\$133,063,344	\$1,051,702,279	21,192	351,042	Simpson
\$2,338,967 \$0	\$195,024 \$13,660	\$72,883,355 \$80,759,508	\$604,442,564 \$665,666,507	16,836 13,684	326,093 210,003	Smith Stone
\$0	\$977,792	\$132,481,632	\$989,655,834	16,489	412,273	Sunflower
\$0	\$63,734	\$91,158,413	\$657,486,121	11,408	391,612	Tallahatchie
\$0	\$7,525,983	\$139,437,242	\$1,220,849,478	16,971	234,213	Tate
\$0 \$0	\$2,642,415	\$81,227,056	\$671,890,037	17,269	272,303	Tippah
\$0 \$1,556,954	\$2,583,050 \$4,724,447	\$116,054,841 \$126,936,748	\$924,297,640 \$887,360,629	16,965 6,442	231,735 272,619	Tishomingo Tunica
\$1,827,931	\$5,428,184	\$171,189,901	\$1,342,222,089	19,823	243,584	Union
\$0	\$0	\$59,437,425	\$495,045,112	14,637	249,182	Walthall
\$662,381	\$0	\$327,789,339	\$2,600,565,220	26,834	339,625	Warren
\$0 \$0	\$2,033,639	\$227,362,115	\$1,715,216,822	30,958	403,577	Washington
\$0 \$0	\$102,886 \$1,052,232	\$99,259,521 \$51,639,745	\$808,908,960 \$424,261,279	17,131 9,894	412,536 261,334	Wayne Webster
\$0 \$0	\$1,032,232	\$42,956,911	\$325,155,054	10,720	405,100	Wilkinson
\$7,050,396	\$0	\$93,586,346	\$761,102,484	16,324	325,756	Winston
\$0	\$2,793,370	\$53,211,803	\$436,106,081	12,639	231,077	Yalobusha
\$0 \$221 007 171	\$337,408	\$124,350,125	\$963,354,419	20,043	514,510	Yazoo
\$221,907,171	\$376,399,404 Annual Report Fiscal Ye	\$19,425,487,899 ar 2022	\$156,766,905,746	1,973,463	26,369,634	Total

Ad Valorem Assessments for All Counties Calendar Year 2021

Total	Assessment	\$321,172,591	\$284,295,654	\$135,651,051	\$214,935,952	\$84,750,245	\$350,674,849	\$110,345,071	\$89,764,855	\$104,662,710	\$291,460,156	\$78,239,046	\$194,174,399	\$168,726,896	\$217,565,538	\$244,925,164	\$291,848,988	\$2,345,775,655	\$752,667,760	\$72,430,504	\$194,648,730	\$133,671,150	\$237,416,071	\$692,960,917	\$2,507,596,258	\$2,038,808,436	\$127,118,523	\$86,566,519	\$30,165,518	\$165,239,486	\$2,315,321,451	\$267,038,602	\$54,232,440	\$108,337,735	\$592,665,391	\$638,883,686	\$807,049,196	\$669,636,184	\$705,638,518	\$139,307,204	\$139,646,153	\$1,089,688,699	C200 E10 102
Total § 27-39-329 &	school lax	\$4,733,693	\$12,980,910	\$10,177,210	\$3,801,509	\$0	\$12,873,029	\$8,372,848	\$454,618	\$1,763,852	\$0	\$0	\$4,768,701	\$239,909	\$3,404,493	\$5,380,972	\$0	\$162,862,816	\$54,857,727	\$0	\$0	\$278,486	\$13,606,606	\$14,071,859	\$32,632,026	\$17,283,863	\$541,156	\$83,534	\$84,762	\$22,170,294	\$301,879,017	\$10,118,704	\$0	\$1,532,698	\$18,015,800	\$63,656	\$9,756,008	\$1,509,672	\$3,911,487	\$1,077,357	\$6,475,765	\$62,572,054	C17 770 F90
E B	school Lax	\$316,438,898	\$271,314,744	\$125,473,841	\$211,134,443	\$84,750,245	\$337,801,820	\$101,972,223	\$89,310,237	\$102,898,858	\$291,460,156	\$78,239,046	\$189,405,698	\$168,486,987	\$214,161,045	\$239,544,192	\$291,848,988	\$2,182,912,839	\$697,810,033	\$72,430,504	\$194,648,730	\$133,392,664	\$223,809,465	\$678,889,058	\$2,474,964,232	\$2,021,524,573	\$126,577,367	\$86,482,985	\$30,080,756	\$143,069,192	\$2,013,442,434	\$256,919,898	\$54,232,440	\$106,805,037	\$574,649,591	\$638,820,030	\$797,293,188	\$668,126,512	\$701,727,031	\$138,229,847	\$133,170,388	\$1.027,116,645	6777 720 604
ice	Class IV	\$20,729,867	\$13,729,455	\$14,297,386	\$86,167,895	\$7,057,123	\$30,016,341	\$6,381,688	\$4,050,973	\$3,409,235	\$82,003,166	\$18,311,631	\$76,704,708	\$10,799,780	\$26,529,745	\$56,210,732	\$97,176,938	\$59,520,217	\$71,650,153	\$17,583,059	\$47,840,448	\$29,099,387	\$27,630,078	\$53,627,788	\$224,342,226	\$287,952,449	\$32,811,776	\$27,922,783	\$6,794,365	\$5,785,522	\$474,678,460	\$63,911,758	\$8,340,965	\$37,635,542	\$60,774,360	\$294,123,741	\$8,421,571	\$33,673,379	\$83,559,622	\$14,314,202	\$6,801,342	\$17,396.393	C22 FOE 000
<u>></u> #	School Lax	\$894,585	\$3,270,557	\$0	\$340,336	\$0	\$3,838,097	\$2,839,723	\$219,429	\$503,936	\$0	\$0	\$2,895,944	\$0	\$0	\$1,359,818	\$	\$123,035,079	\$13,366,159	\$0	\$0	\$249,376	\$2,467,704	\$10,592,867	\$26,994,900	\$580,057	\$528,513	\$0	\$0	\$4,402,021	\$21,160,368	\$914,173	\$0	\$	\$2,826,550	\$63,656	\$4,440,848	\$1,509,672	\$1,216,502	80	\$437,637	\$13,529,881	¢2 200 202
Real Property	Class II	\$116,409,527	\$76,328,042	\$41,874,114	\$47,653,930	\$50,186,061	\$157,745,674	\$37,835,269	\$34,327,009	\$35,534,064	\$98,623,755	\$23,375,165	\$38,895,368	\$66,758,314	\$108,151,662	\$60,116,793	\$46,081,903	\$674,543,555	\$248,134,566	\$21,270,671	\$43,933,780	\$33,536,200	\$70,344,496	\$292,240,802	\$1,087,217,681	\$735,955,140	\$50,839,089	\$33,895,555	\$18,486,573	\$41,100,327	\$496,187,813	\$45,242,884	\$24,210,154	\$28,029,334	\$169,579,395	\$24,662,586	\$409,341,320	\$219,574,017	\$234,733,059	\$33,726,651	\$45,839,016	\$379,098,648	C420 E24 A20
Real Property	Class I	\$72,258,828	\$71,062,112	\$26,764,222	\$39,344,346	\$13,509,681	\$66,555,030	\$27,761,438	\$25,872,325	\$26,999,181	\$16,763,275	\$10,354,962	\$33,681,937	\$44,525,079	\$29,308,386	\$51,010,647	\$37,153,150	\$804,912,196	\$163,972,298	\$14,401,154	\$56,928,965	\$21,968,679	\$58,332,377	\$177,823,032	\$606,065,867	\$504,548,711	\$15,752,379	\$11,945,297	\$1,451,719	\$48,305,215	\$463,950,468	\$34,497,933	\$9,608,923	\$20,192,628	\$146,087,333	\$14,264,569	\$222,629,224	\$223,255,749	\$198,430,592	\$25,096,794	\$35,233,293	\$301,397,282	C 407 073
e G	School Lax	\$3,839,108	\$9,710,353	\$10,177,210	\$3,461,173	\$0	\$9,034,932	\$5,533,125	\$235,189	\$1,259,916	\$0	\$0	\$1,872,757	\$239,909	\$3,404,493	\$4,021,154	S	\$39,827,737	\$41,491,568	\$0	\$	\$29,110	\$11,138,902	\$3,478,992	\$5,637,126	\$16,703,806	\$12,643	\$83,534	\$84,762	\$17,768,273	\$280,718,649	\$9,204,531	\$	\$1,532,698	\$15,189,250	\$	\$5,315,160	\$	\$2,694,985	\$1,077,357	\$6,038,128	\$49,042,173	614 200 204
	Class III and V	\$107,040,676	\$110,195,135	\$42,538,119	\$37,968,272	\$13,997,380	\$83,484,775	\$29,993,828	\$25,059,930	\$36,956,378	\$94,069,960	\$26,197,288	\$40,123,685	\$46,403,814	\$50,171,252	\$72,206,020	\$111,436,997	\$643,936,871	\$214,053,016	\$19,175,620	\$45,945,537	\$48,788,398	\$67,502,514	\$155,197,436	\$557,338,458	\$493,068,273	\$27,174,123	\$12,719,350	\$3,348,099	\$47,878,128	\$578,625,693	\$113,267,323	\$12,072,398	\$20,947,533	\$198,208,503	\$305,769,134	\$156,901,073	\$191,623,367	\$185,003,758	\$65,092,200	\$45,296,737	\$329,224,322	CKO 074 742
46	County	Adams	Alcorn	Amite	Attala	Benton	Bolivar	Calhoun	Carroll	Chickasaw	Choctaw	Claiborne	Clarke	Clay	Coahoma	Copiah	Covington	Desoto	Forrest	Franklin	George	Greene	Grenada	Hancock	Harrison	Spu Hinds	Rolmes	ਹੁੰ Humphreys	od Issaquena	ltawamba	em Jackson	ج Jasper	Jefferson ج	Jefferson Davis	oue Jones	y Kemper		aa Lamar	g Lauderdale	Hawrence	ss Leake		

Ad Valorem Assessments for All Counties Calendar Year 2021

	Personal	Personal Property § 27-39-329 &	Real Property	Real Property	Real Property § 27-39-329 &	Public Service	Total Excluding § 27-39-329 &	Total § 27-39-329 &	Total
County	Class III and V	School Tax	Class I		School Tax	Class IV	School Tax		Assessment
Lincoln	\$129,270,954	\$8,521,011	\$84,773,210	\$99,023,957	\$1,440,117	\$23,363,875	\$336,431,996	\$9,961,128	\$346,393,124
Lowndes	\$551,864,431	\$16,458,840	\$144,735,824	\$238,765,649	\$838,153	\$32,168,370	\$967,534,274	\$17,296,993	\$984,831,267
Madison	\$530,864,000	\$14,372,720	\$651,783,251	\$628,693,041	\$7,342,055	\$60,895,772	\$1,872,236,064	\$21,714,775	\$1,893,950,839
Marion	\$52,378,505	\$2,079,859	\$51,047,115	\$61,480,283	\$244,209	\$19,728,833	\$184,634,736	\$2,324,068	\$186,958,804
Marshall	598,191,020	\$17,912,224	598,889,899	5154,576,404	\$54,260,760	\$16,839,017	\$368,496,340	\$72,172,984	5440,669,324
Montgomery	\$116,092,872 \$19.361.651	\$28,083,980 \$0	\$77,446,873	\$71,302,481	\$2,000,949 \$0	\$62,123,368	\$320,907,794	530, 144, 915 \$0	\$35/,112,709 \$72_234_376
Meshoba	\$61.268.073	\$6.959.466	\$57.231.305	\$65,057,802	\$1.213.057	\$4,098,059	\$187,655,239	\$8.172.523	\$195,827,762
Newton	\$62,351,471	\$0\$	\$41,626,428	\$46,502,911	\$0	\$12,689,485	\$163,170,295	\$0	\$163,170,295
Noxubee	\$36,989,357	\$434,337	\$13,000,139	\$30,339,417	\$686,936	\$14,171,970	\$94,500,883	\$1,121,273	\$95,622,156
Oktibbeha	\$77,137,285	\$526,279	\$131,376,326	\$226,049,623	\$3,535,774	\$7,790,188	\$442,353,422	\$4,062,053	\$446,415,475
Panola	\$89,028,923	\$3,317,831	\$67,647,289	\$96,036,152	\$2,620,287	\$38,667,383	\$291,379,747	\$5,938,118	\$297,317,865
Pearl River	\$116,293,694	\$633,572	\$142,553,418	\$144,452,210	\$0	\$33,701,515	\$437,000,837	\$633,572	\$437,634,409
Perry	\$58,264,485	\$0\$	\$21,853,282	\$21,455,142	\$0	\$35,541,977	\$137,114,886	\$0	\$137,114,886
Pike	\$107,445,017	\$7,212,830	\$73,519,574	\$116,603,457	\$151,152	\$32,803,123	\$330,371,171	\$7,363,982	\$337,735,153
Pontotoc	\$68,889,467	\$10,137,910	\$61,505,961	\$61,663,759	\$3,065,123	\$2,470,632	\$194,529,819	\$13,203,033	\$207,732,852
Prentiss	\$26,463,872	\$14,954,114	\$47,497,195	\$49,484,247	\$539,031	\$2,160,467	\$125,605,781	\$15,493,145	\$141,098,926
Quitman	\$9,757,569	\$13,803	\$7,275,982	\$33,516,740	\$30,747	\$26,851,872	\$77,402,163	\$44,550	\$77,446,713
Rankin	\$507,524,912	\$18,908,159	\$665,668,338	\$623,892,113	\$17,799,887	\$75,069,226	\$1,872,154,589	\$36,708,046	\$1,908,862,635
Scott	\$99,958,035	\$25,239,400	\$42,070,676	\$69,171,891	\$2,046,102	\$11,667,931	\$222,868,533	\$27,285,502	\$250,154,035
Sharkey	\$10,241,014	\$0	\$5,761,278	\$27,082,238	\$192,570	\$11,456,800	\$54,541,330	\$192,570	\$54,733,900
Simpson	\$87,465,803	\$2,675,097	\$49,396,815	\$83,666,529	\$0	\$49,118,898	\$269,648,045	\$2,675,097	\$272,323,142
Smith	\$66,717,869	\$0	\$35,578,680	\$37,109,651	\$195,024	\$24,049,034	\$163,455,234	\$195,024	\$163,650,258
Stone	\$39,604,826	\$2,139,230	\$38,182,958	\$42,562,890	\$13,660	\$11,111,647	\$131,462,321	\$2,152,890	\$133,615,211
Sunflower	\$56,984,852	\$4,834,823	\$31,935,326	\$99,568,514	\$977,792	\$28,259,169	\$216,747,861	\$5,812,615	\$222,560,476
Tallahatchie	\$21,298,397	\$0	\$14,930,173	\$76,164,506	\$63,734	\$19,713,318	\$132,106,394	\$63,734	\$132,170,128
Tate	\$54,170,902	\$7,738,555	\$87,382,918	\$44,528,341	\$7,525,983	\$20,471,316	\$206,553,477	\$15,264,538	\$221,818,015
Tippah	\$49,139,028	\$8,507,355	\$39,125,357	\$39,459,284	\$2,642,415	\$3,809,475	\$131,533,144	\$11,149,770	\$142,682,914
Tishomingo	\$61,693,724	\$17,585,315	\$45,185,410	\$68,286,381	\$2,583,050	\$3,275,254	\$178,440,769	\$20,168,365	\$198,609,134
Tunica	\$57,941,687	\$6,173,937	\$12,315,395	\$109,896,906	\$4,724,447	\$15,216,491	\$195,370,479	\$10,898,384	\$206,268,863
Union	\$119,318,518	\$9,286,288	\$60,298,196	\$105,463,521	\$5,428,184	\$17,073,826	\$302,154,061	\$14,714,472	\$316,868,533
Walthall	\$27,763,831	\$0	\$29,650,503	\$29,786,922	\$0	\$26,094,893	\$113,296,149	\$0	\$113,296,149
Warren	\$227,828,986	\$0	\$124,590,891	\$203,198,448	\$0	\$73,134,798	\$628,753,123	\$0	\$628,753,123
Washington	\$115,186,915	\$9,831,234	\$72,545,640	\$152,782,836	\$2,033,639	\$111,135,141	\$451,650,532	\$11,864,873	\$463,515,405
Wayne	\$57,578,757	\$4,694,937	\$44,167,583	\$54,989,052	\$102,886	\$14,486,618	\$171,222,010	\$4,797,823	\$176,019,833
Webster	\$22,498,932	\$1,039,022	\$24,000,084	\$26,587,429	\$1,052,232	\$2,085,796	\$75,172,241	\$2,091,254	\$77,263,495
Wilkinson	\$20,178,330	\$0	\$11,632,694	\$31,324,217	\$0	\$5,330,647	\$68,465,888	\$0	\$68,465,888
Winston	\$57,403,099	\$27,010	\$41,160,125	\$52,426,221	\$0	\$12,494,457	\$163,483,902	\$27,010	\$163,510,912
Yalobusha	\$25,775,357	\$15,207,564	\$24,409,679	\$26,008,754	\$2,793,370	\$7,171,122	\$83,364,912	\$18,000,934	\$101,365,846
Yazoo	\$39,254,216	\$17,319,622	\$40,319,200	\$83,693,517	\$337,408	\$28,089,472	\$191,356,405	\$17,657,030	\$209,013,435
Total	\$9,573,413,751	•	\$8,157,918,534		\$376,399,404	o,	\$32,197,527,676	v	\$33,431,010,399
		\$857,083,319		\$10,891,169,961		\$3,575,025,430		\$1,233,482,723	
47									

Telephone Companies	2021	2020	2019	2018	2017
AT&T Communications	\$6,800,000	\$6,300,000	\$6,200,000	\$5,600,000	\$4,400,000
Bellsouth Telecommunications, Inc.	\$136,500,000	\$151,400,000	\$164,500,000	\$178,300,000	\$204,800,000
Centurylink Commnications, Llc (Fka Centurytel Fiber Company II, LLC)	\$11,400,000	\$12,200,000	\$13,300,000	\$13,300,000	\$1,680,000
Delta Telephone Company					\$1,460,000
Franklin Telephone Company	\$7,000,000	\$6,600,000	\$6,400,000	\$6,200,000	\$4,540,000
Level 3 Communications, Inc.					\$7,800,000
MCI Metro Access Transmission Services, LLC	\$1,090,000	\$1,100,000	\$1,050,000	\$1,030,000	\$870,000
MCI Worldcom Network Services, Inc. (MCICS)	\$1,800,000	\$1,560,000	\$1,400,000	\$1,300,000	\$1,290,000
Network Telephone Corporation	\$33,000	\$120,000	\$120,000	\$130,000	\$270,000
Qwest Communications, Inc.					
Sprint Communications	\$580,000	\$540,000	\$540,000	\$540,000	\$760,000
Windstream-Kentucky Data Link	\$1,380,000	\$1,610,000	\$1,660,000	\$1,640,000	\$1,760,000
Total Telephone	\$166,583,000	\$181,430,000	\$195,170,000	\$208,040,000	\$229,630,000
Electric Companies	2021	2020	2019	2018	2017
Entergy Mississippi, Inc. (Fka MP&L)	\$717,900,000	\$639,300,000	\$549,100,000	\$555,510,000	\$558,000,000
Gulf Power Company	\$109,040,000	\$113,000,000	\$115,100,000	\$116,900,000	\$121,100,000
Mississippi Power Company	\$945,040,000	\$945,845,490	\$888,710,953	\$873,097,432	\$769,946,214
System Energy Resources, Inc Grand Gulf	\$471,100,000	\$464,900,000	\$459,500,000	\$459,500,000	\$486,000,000
Total Electric	\$2,243,080,000	\$2,163,045,490	\$2,012,410,953	\$2,005,007,432	\$1,935,046,214
Airlines	2021	2020	2019	2018	2017
Air Wisconsin Airlines	\$2,430	\$26,960	\$62,880	\$6,330	\$43,580
Allegiant Air LLC	\$35,140	\$56,900	\$27,030	\$14,750	
Airtran Airways					
Allegiant Air LLC					
Envoy Air, Inc. (Fka American Eagle)	\$627,670	\$32,460	\$36,800	\$538,300	\$262,760
Atlantic Southeast Airline					
Boutique Air, Inc.	\$971,500	\$968,860	\$1,421,880	\$113,270	\$57,450
Chautauqua Airlines					
Colgan Air Inc					
Comair					
Express Jet Airlines (Continental Express)		\$108,170	\$105,760	\$338,710	\$1,264,280
Delta Airlines Inc.	\$209,870	\$978,320	\$402,970	\$811,210	\$896,700
Endeavor Air Inc. Fka Pinnacle Airlines (Northwest Airlink) (Express Airlines I)	\$1,569,770	\$636,530	\$258,800	\$5,140	\$21,360
Fedex Express (Fka Federal Express Corporation)					
Frontier Airlines, Inc.		\$196,100	\$47,470		
Martinaire, Inc.	\$40,810	\$39,540	\$41,560	\$43,340	\$20,610
Mesa Airlines (U.S. Air Exp.) (Air Midwest)	\$500,930	\$1,594,250	\$1,621,720	\$1,014,690	\$836,670
Mesaba Airlines					
Minnesota Airlines, LLC Dba Sun Country Airlines	\$645,370	\$597,150	\$1,361,460	\$1,155,410	\$1,011,900
Piedmont Airlines, Inc.	\$1,470	\$1,620			
PSA Airlines	\$1,284,180	\$1,429,740	\$1,220,130	\$1,711,920	\$1,333,500
Republic Airline, Inc.					\$750

2016	2015	2014	2013	2012	Telephone Companies
\$4,400,000	\$5,200,000	\$5,400,000	\$5,400,000	\$5,600,000	AT&T Communications
\$231,700,000	\$259,600,000	\$282,900,000	\$267,000,000	\$282,000,000	Bellsouth Telecommunications, Inc.
\$1,740,000	\$1,940,000	\$690,000	\$640,000	\$610,000	Centurylink Commnications, Llc (Fka Centurytel Fiber Company II, LLC)
\$1,490,000	\$1,540,000	\$1,470,000	\$1,500,000	\$1,520,000	Delta Telephone Company
\$4,670,000	\$4,500,000	\$5,000,000	\$5,000,000	\$4,900,000	Franklin Telephone Company
\$7,100,000	\$6,700,000	\$4,200,000	\$4,100,000	\$4,200,000	Level 3 Communications, Inc.
\$800,000	\$800,000	\$600,000	\$500,000		MCI Metro Access Transmission Services, LLC
\$1,800,000	\$2,400,000	\$2,600,000	\$2,500,000	\$2,800,000	MCI Worldcom Network Services, Inc. (MCICS)
\$400,000	\$530,000	\$560,000	\$370,000	\$390,000	Network Telephone Corporation
		\$1,280,000	\$1,240,000	\$1,260,000	Qwest Communications, Inc.
\$900,000	\$1,000,000	\$1,400,000	\$2,200,000	\$2,200,000	Sprint Communications
\$1,810,000	\$1,720,000	\$1,760,000	\$1,610,000	\$610,000	Windstream-Kentucky Data Link
\$256,810,000	\$285,930,000	\$307,860,000	\$292,060,000	\$306,090,000	Total Telephone
2016	2015	2014	2013	2012	Electric Companies
\$526,000,000	\$509,000,000	\$486,000,000	\$479,000,000	\$435,800,000	Entergy Mississippi, Inc. (Fka MP&L)
\$119,100,000	\$78,600,000	\$66,800,000	\$54,400,000	\$46,800,000	Gulf Power Company
\$738,042,767	\$603,134,397	\$608,084,039	\$526,418,200	\$450,124,378	Mississippi Power Company
\$504,000,000	\$512,000,000	\$480,000,000	\$471,000,000	\$449,000,000	System Energy Resources, Inc Grand Gulf
\$1,887,142,767	\$1,702,734,397	\$1,640,884,039	\$1,530,818,200	\$1,381,724,378	Total Electric
2016	2015	2014	2013	2012	Airlines
\$135,360	\$403,200	\$430,560	\$364,030		Air Wisconsin Airlines Allegiant Air LLC
					Airtran Airways
		\$1,630	\$128,500	\$170,720	Allegiant Air LLC
\$527,090	\$1,059,970	\$1,250,060	\$1,031,980	\$1,044,520	Envoy Air, Inc. (Fka American Eagle)
				\$3,597,650	Atlantic Southeast Airline
\$16,990					Boutique Air, Inc.
		\$390	\$21,500		Chautauqua Airlines
				\$526,180	Colgan Air Inc
				\$101,650	Comair
\$1,463,200	\$2,177,560	\$3,170,950	\$3,298,310	\$1,083,340	Express Jet Airlines (Continental Express)
\$1,425,960	\$1,253,520	\$813,960	\$1,134,420	\$756,850	Delta Airlines Inc.
		\$31,110	\$906,400	\$797,710	Endeavor Air Inc. Fka Pinnacle Airlines (Northwest Airlink) (Express Airlines I)
\$90	\$110		\$160	\$150	Fedex Express (Fka Federal Express Corporation)
					Martinaire, Inc.
	\$350	\$4,230			Mesa Airlines (U.S. Air Exp.) (Air Midwest)
				\$1,374,430	Mesaba Airlines
\$1,821,440					Minnesota Airlines, LLC Dba Sun Country Airlines
					Piedmont Airlines, Inc.
\$1,580,370	\$1,328,690	\$1,314,020	\$1,269,090	\$1,300,140	PSA Airlines
	\$638,820	\$1,004,690	\$484,490		Republic Airline, Inc.

Airlines continued	2021	2020	2019	2018	2017
Silver Airways					
Skywest, Inc.	\$314,490	\$186,530	\$4,530	\$128,970	
Southwest Airlines Company					
Songbird Airway					
United Parcel Service Company	\$1,053,500	\$1,002,980	\$1,015,120	\$967,400	\$1,076,180
United Airlines, Inc. (Fka United Continental Holdings, Inc.)	\$5,100	\$6,850	\$3,200	\$7,810	\$3,350
Xtra Airways (TEM Enterprises)				\$11,230	\$56,880
Total Airline	\$7,262,230	\$7,862,960	\$7,631,310	\$6,868,480	\$6,885,970
Railroads	2021	2020	2019	2018	2017
Burlington Northern Santa Fe Railway	\$23,900,000	\$23,200,000	\$21,800,000	\$21,300,000	\$20,000,000
CSX Transportation,Inc.	\$13,400,000	\$11,800,000	\$10,300,000	\$9,000,000	\$8,770,000
Grand Trunk Railroad (CN/LCR)	\$90,600,000	\$93,900,000	\$92,950,000	\$90,890,000	\$91,100,000
Kansas City Southern Railway	\$39,600,000	\$38,200,000	\$39,000,000	\$37,500,000	\$36,500,000
Norfolk Southern Corp.	\$30,000,000	\$30,200,000	\$27,850,000	\$28,100,000	\$27,800,000
Alabama & Gulf Coast Railroad	\$1,230,000	\$730,000	\$668,000	\$650,000	\$571,000
Alabama Southern Railroad, Inc.	\$310,000	\$270,000	\$198,000	\$199,000	\$139,000
Columbus & Greenville Railway	\$6,500,000	\$6,450,000	\$6,000,000	\$5,400,000	\$5,700,000
Gloster Southern RR					
Grenada Railway, LLC	\$2,110,000	\$2,340,000	\$4,250,000	\$6,450,000	\$2,025,000
M & B Railroad, LLC	\$808,000	\$796,000	\$774,000	\$760,000	\$745,000
Meridian Southern Railway LLC	\$190,000	\$140,000	\$130,000	\$128,000	\$120,000
Mississippi Central RR	\$181,000	\$178,000	\$159,000	\$152,000	\$163,000
Mississippi Export RR	\$2,950,000	\$2,700,000	\$2,233,000	\$2,080,000	\$2,067,000
Mississippi & Skuna Valley RR (Donated To County)					
Mississippi Southern Railroad, Inc.	\$330,000	\$150,000	\$140,000	\$118,000	\$71,030
Ripley & New Albany Railroad (Fka MS & TN RR)	\$480,000	\$217,000	\$167,000	\$157,000	\$119,000
Natchez Railway, LLC	\$173,000	\$435,000	\$420,000	\$480,000	\$534,000
Redmont Railway Company, Inc.					
Vicksburg Southern Railroad	\$370,000	\$390,000	\$270,000	\$251,000	\$217,500
Private Rail Car Assessment	\$67,015,373	\$70,146,145	\$67,848,878	\$68,350,603	\$67,346,306
Total Railroad	\$280,147,373	\$282,242,145	\$275,157,878	\$271,965,603	\$263,987,836

2016	2015	2014	2013	2012	Airlines Continued
	\$122,890	\$94,750	\$94,750		Silver Airways
					Skywest, Inc.
		\$1,320,120	\$2,209,170	\$1,528,190	Southwest Airlines Company
\$1,750					Songbird Airway
\$2,075,390	\$2,163,480	\$2,193,780	\$2,119,770	\$2,008,600	United Parcel Service Company
\$15,270	\$11,770				United Airlines, Inc. (Fka United Continental Holdings, Inc.)
\$19,570	\$3,650				Xtra Airways (TEM Enterprises)
\$9,082,480	\$9,164,010	\$11,630,250	\$13,062,570	\$14,290,130	Total Airline
2016	2015	2014	2013	2012	Railroads
\$18,500,000	\$17,100,000	\$16,500,000	\$15,500,000	\$12,700,000	Burlington Northern Santa Fe Railway
\$9,020,000	\$8,600,000	\$8,400,000	\$8,400,000	\$8,500,000	CSX Transportation, Inc.
\$91,920,000	\$88,800,000	\$81,200,000	\$77,700,000	\$72,500,000	Grand Trunk Railroad (CN/LCR)
\$35,410,000	\$33,400,000	\$29,900,000	\$26,500,000	\$23,200,000	Kansas City Southern Railway
\$26,700,000	\$27,100,000	\$26,800,000	\$26,300,000	\$24,700,000	Norfolk Southern Corp.
\$475,000	\$480,000	\$460,000	\$460,000	\$450,000	Alabama & Gulf Coast Railroad
\$101,000	\$84,000	\$52,000	\$46,000	\$46,000	Alabama Southern Railroad, Inc.
\$5,415,000	\$5,700,000	\$5,500,000	\$4,500,000	\$3,150,000	Columbus & Greenville Railway
				\$108,000	Gloster Southern RR
\$1,740,000	\$1,500,000	\$1,580,000	\$1,670,000	\$1,730,000	Grenada Railway, LLC
\$734,000	\$710,000	\$700,000	\$710,000	\$710,000	M & B Railroad, LLC
\$108,000	\$99,000	\$92,000	\$101,000	\$101,000	Meridian Southern Railway LLC
\$152,000	\$174,000	\$183,000	\$170,000	\$184,000	Mississippi Central RR
\$2,180,000	\$2,300,000	\$2,200,000	\$2,600,000	\$2,900,000	Mississippi Export RR
					Mississippi & Skuna Valley RR (Donated To County)
\$65,250	\$61,000	\$93,000	\$95,000	\$107,000	Mississippi Southern Railroad, Inc.
\$119,000	\$109,000	\$109,000	\$99,000	\$105,000	Ripley & New Albany Railroad (Fka MS & TN RR)
\$534,000	\$620,000	\$640,000	\$620,000	\$680,000	Natchez Railway, LLC
			\$40,000	\$50,000	Redmont Railway Company, Inc.
\$156,000	\$97,000	\$88,800	\$75,600	\$67,500	Vicksburg Southern Railroad
\$55,061,458	\$52,437,421	\$47,118,681	\$40,758,554	\$33,223,336	Private Rail Car Assessment
\$248,390,708	\$239,371,421	\$221,616,481	\$206,345,154	\$185,211,836	Total Railroad

Oil & Gas Companies	2021	2020	2019	2018	2017
Gas Distribution Companies					
Atmos Energy (Fka Mississippi Valley Gas Company)	\$112,110,000	\$106,403,196	\$95,577,255	\$87,130,000	\$76,000,000
Centerpoint Energy - Entex (Fka Reliant Energy-Entex)	\$28,700,000	\$25,900,000	\$20,400,000	\$17,100,000	\$16,400,000
Mississippi River Gas, LLC	\$270,000	\$290,000	\$270,000	\$250,000	\$280,000
Willmut Gas & Oil Company	\$5,060,000	\$4,300,000	\$3,300,000	\$3,100,000	\$3,200,000
Total Gas Distribution	\$146,140,000	\$136,893,196	\$119,547,255	\$107,580,000	\$95,880,000
Gas Transmission Companies					
American Midstream (Alatenn) (Fka Midcoast)	\$850,000	\$280,000	\$170,000	\$173,000	\$169,000
American Midstream (MIDLA)	\$710,000	\$900,000	\$1,130,000	\$1,260,000	\$780,000
ANR Pipeline Company	\$26,800,000	\$23,200,000	\$19,300,000	\$13,800,000	\$12,500,000
Chandeleur Pipe Line, LLC	\$463,000	\$470,000	\$550,000	\$690,000	\$690,000
Columbia Gulf Transmission Company	\$44,700,000	\$39,300,000	\$32,300,000	\$23,200,000	\$21,600,000
Destin Pipeline Company, LLC	\$42,500,000	\$23,200,000	\$22,600,000	\$27,400,000	\$30,537,359
Enable Gas Transmission (Fka Centerpoint Energy Transmission)	\$45,200	\$44,900	\$43,100	\$42,900	\$44,700
Fayetteville Express Pipeline LLC	\$17,700,000	\$22,700,000	\$25,600,000	\$28,200,000	\$28,200,000
Florida Gas Transmission Company	\$22,300,000	\$22,400,000	\$22,200,000	\$22,900,000	\$23,100,000
Gulf South Pipeline Company (Fka Koch Gateway)	\$144,000,000	\$151,000,000	\$151,000,000	\$164,000,000	\$175,100,000
Gulfstream Natural Gas System	\$12,600,000	\$13,000,000	\$12,900,000	\$12,600,000	\$12,900,000
Midcontinent Express Pipeline	\$45,100,000	\$53,700,000	\$63,600,000	\$66,800,000	\$74,100,000
Petal Gas Storage, LLC					
Southcross Energy (Crosstex Energy) (Aim Pipeline Company) (Mississippi Fuel)			\$3,400,000	\$7,600,000	\$7,600,000
Southeast Supply Header	\$140,800,000	\$157,400,000	\$161,500,000	\$173,500,000	\$179,800,000
Southern Natural Gas Company	\$137,100,000	\$133,200,000	\$132,200,000	\$130,000,000	\$133,500,000
Tennessee Gas Pipeline Company	\$129,800,000	\$122,200,000	\$113,500,000	\$111,000,000	\$106,900,000
Texas Eastern Transmission Corporation	\$88,600,000	\$83,400,000	\$80,200,000	\$73,800,000	\$71,400,000
Texas Gas Transmission Corporation	\$91,000,000	\$97,800,000	\$104,100,000	\$101,300,000	\$95,400,000
Transco Gas Pipeline	\$59,600,000	\$49,700,000	\$46,000,000	\$41,200,000	\$41,300,000
Trunkline Gas Company	\$9,300,000	\$8,900,000	\$8,400,000	\$8,400,000	\$7,600,000
Total Gas Transmission	\$1,013,968,200	\$1,002,794,900	\$1,000,693,100	\$1,007,865,900	\$1,023,221,059
Liquid Pipeline Companies					
Cal-KY Pipeline	\$12,800,000	\$13,200,000	\$12,300,000	\$12,500,000	\$13,200,000
Capline System	\$12,930,000	\$13,000,000	\$10,400,000	\$11,300,000	\$11,100,000
Centennial Pipeline LLC	\$1,380,000	\$1,390,000	\$1,390,000	\$1,390,000	\$1,390,000
Chunchula Pipeline Company, LLC (EPC)					
Colonial Pipeline Company	\$87,100,000	\$87,900,000	\$88,400,000	\$83,800,000	\$80,600,000
Dixie Pipeline Company	\$3,650,000	\$3,250,000	\$3,150,000	\$3,180,000	\$2,680,000
Energy Transfer Crude Oil Company, LLC	\$29,100,000	\$29,500,000	\$29,500,000	\$23,800,000	
Genesis Crude Oil LP (Fka Howell Pipeline)	\$1,800,000	\$2,100,000	\$2,100,000	\$2,100,000	\$2,400,000
Mid-Valley Pipeline Company	\$5,900,000	\$7,300,000	\$7,100,000	\$7,300,000	\$7,300,000
Parkway Pipeline LLC	\$15,600,000	\$15,000,000	\$15,500,000	\$16,400,000	\$17,000,000
Plains Pipeline	\$27,900,000	\$26,100,000	\$22,800,000	\$19,500,000	\$17,900,000
Plantation Pipeline Company	\$28,300,000	\$30,000,000	\$26,600,000	\$24,400,000	\$22,400,000
Tri-States NGL Pipeline, LLC	\$29,500,000	\$28,400,000	\$21,900,000	\$18,200,000	\$16,500,000
Total Liquid Pipeline	\$255,960,000	\$257,140,000	\$241,140,000	\$223,870,000	\$192,470,000
Total Oil & Gas	\$1,416,068,200	\$1,396,828,096	\$1,361,380,355	\$1,339,315,900	\$1,311,571,059
Total Public Service & Transportation Assessments (Including Grand Gulf) 152	\$4,113,140,803	\$4,031,408,691 Mississippi	\$3,851,750,496 Department of Reve	\$3,831,197,415 enue Annual Report F	\$3,747,121,079 Fiscal Year 2022

2016	2015	2014	2013	2012	Oil & Gas Companies
					Gas Distribution Companies
\$73,790,000	\$70,630,000	\$65,020,000	\$61,450,000	\$58,590,000	Atmos Energy (Fka Mississippi Valley Gas Company)
\$15,500,000	\$12,800,000	\$11,700,000	\$11,700,000	\$11,600,000	Centerpoint Energy - Entex (Fka Reliant Energy-Entex)
\$292,000	\$215,000	\$209,000	\$209,000	\$238,000	Mississippi River Gas, LLC
\$3,330,000	\$3,350,000	\$3,320,000	\$3,240,000	\$3,160,000	Willmut Gas & Oil Company
\$92,912,000	\$86,995,000	\$80,249,000	\$76,599,000	\$73,588,000	Total Gas Distribution
					Gas Transmission Companies
\$169,000	\$169,000	\$173,000	\$170,000	\$169,000	American Midstream (Alatenn) (Fka Midcoast)
\$500,000	\$480,000	\$540,000	\$540,000	\$540,000	American Midstream (MIDLA)
\$10,700,000	\$9,900,000	\$10,100,000	\$10,400,000	\$11,100,000	ANR Pipeline Company
\$690,000	\$690,000	\$690,000	\$690,000	\$690,000	Chandeleur Pipe Line, LLC
\$21,600,000	\$18,300,000	\$18,000,000	\$16,700,000	\$15,800,000	Columbia Gulf Transmission Company
\$37,700,000	\$37,370,000	\$29,945,000	\$30,605,000	\$38,500,000	Destin Pipeline Company, LLC
\$41,300	\$36,900	\$39,000	\$45,900	\$48,300	Enable Gas Transmission (Fka Centerpoint Energy Transmission)
\$29,300,000	\$34,100,000	\$33,800,000	\$32,800,000	\$29,600,000	Fayetteville Express Pipeline LLC
\$23,300,000	\$22,800,000	\$22,600,000	\$24,000,000	\$24,600,000	Florida Gas Transmission Company
\$182,300,000	\$184,600,000	\$153,800,000	\$154,700,000	\$153,200,000	Gulf South Pipeline Company (Fka Koch Gateway)
\$13,200,000	\$13,200,000	\$13,100,000	\$13,100,000	\$12,800,000	Gulfstream Natural Gas System
\$87,000,000	\$89,300,000	\$92,000,000	\$94,000,000	\$97,400,000	Midcontinent Express Pipeline
		\$23,600,000	\$25,900,000	\$26,400,000	Petal Gas Storage, LLC
\$7,600,000	\$8,400,000	\$9,100,000	\$9,400,000	\$10,500,000	Southcross Energy (Crosstex Energy) (Aim Pipeline Company) (Mississippi Fuel)
\$185,300,000	\$185,900,000	\$179,000,000	\$179,500,000	\$172,700,000	Southeast Supply Header
\$133,300,000	\$137,700,000	\$132,800,000	\$127,800,000	\$121,400,000	Southern Natural Gas Company
\$97,800,000	\$85,500,000	\$78,800,000	\$67,800,000	\$62,500,000	Tennessee Gas Pipeline Company
\$65,400,000	\$55,800,000	\$46,500,000	\$44,400,000	\$43,800,000	Texas Eastern Transmission Corporation
\$98,500,000	\$100,500,000	\$97,300,000	\$101,200,000	\$100,500,000	Texas Gas Transmission Corporation
\$38,600,000	\$38,600,000	\$41,400,000	\$46,700,000	\$48,400,000	Transco Gas Pipeline
\$7,790,000	\$9,240,000	\$9,410,000	\$9,120,000	\$8,950,000	Trunkline Gas Company
\$1,040,790,300	\$1,032,585,900	\$992,697,000	\$989,570,900	\$979,597,300	Total Gas Transmission
					Liquid Pipeline Companies
\$13,100,000	\$14,100,000	\$10,200,000			Cal-KY Pipeline
\$10,400,000	\$11,500,000	\$12,000,000	\$11,900,000	\$15,300,000	Capline System
\$1,390,000	\$2,800,000	\$2,700,000	\$2,900,000	\$3,500,000	Centennial Pipeline LLC
	\$510,000	\$460,000	\$460,000	\$470,000	Chunchula Pipeline Company, LLC (EPC)
\$83,600,000	\$81,000,000	\$78,400,000	\$72,700,000	\$66,100,000	Colonial Pipeline Company
\$2,650,000	\$2,700,000	\$2,500,000	\$2,500,000	\$3,300,000	Dixie Pipeline Company
					Energy Transfer Crude Oil Company, LLC
\$2,600,000	\$3,600,000	\$4,200,000	\$3,400,000	\$3,100,000	Genesis Crude Oil LP (Fka Howell Pipeline)
\$6,800,000	\$7,500,000	\$8,700,000	\$7,700,000	\$7,600,000	Mid-Valley Pipeline Company
\$17,200,000	\$17,900,000	\$19,100,000			Parkway Pipeline LLC
\$21,500,000	\$23,100,000	\$18,500,000	\$5,700,000	\$5,300,000	Plains Pipeline
\$21,600,000	\$21,600,000	\$20,500,000	\$18,800,000	\$16,900,000	Plantation Pipeline Company
\$15,500,000	\$15,800,000	\$15,300,000	\$16,100,000	\$20,500,000	Tri-States NGL Pipeline, LLC
\$196,340,000	\$202,110,000	\$192,560,000	\$142,160,000	\$142,070,000	Total Liquid Pipeline
\$1,330,042,300	\$1,321,690,900	\$1,265,506,000	\$1,208,329,900	\$1,195,255,300	Total Oil & Gas
\$3,731,468,255 Mississippi Depart	\$3,558,890,728 tment of Revenue Ar	\$3,558,890,728 nnual Report Fiscal Y	\$3,447,496,770 ear 2022	\$3,250,615,824	Total Public Service & Transportation Assessments (Including Grand Gulf) 153

Total Assessments for all Counties Calendar Years 2013 through 2021

2021	\$321,172,591	\$135,651.051	\$214,935,952	\$84,750,245	\$350,674,849	\$110,345,071	\$89,764,855	\$104,662,710	\$291,460,156	\$78,239,046	\$194,174,399	\$168,726,896	\$217,565,538	\$244,925,164	\$291,848,988	\$2,345,775,655	\$752,667,760	\$72,430,504	\$194,648,730	\$133,671,150	\$237,416,071	\$692,960,917	\$2,507,596,258	\$2,038,808,436	\$127,118,523	\$86,566,519	\$30,165,518	\$165,239,486	\$2,315,321,451	\$267,038,602	\$54,232,440	\$108,337,735	\$592,665,391	\$638,883,686	\$807,049,196	\$669,636,184	\$705,638,518	\$139,307,204	\$139,646,153	\$1,089,688,699	\$290,518,183	
70								_								٠.								•						٠,								_		•		
2020	\$311,758,922	\$136,655,898	\$210,019,868	\$83,405,083	\$344,795,336	\$109,564,100	\$89,381,341	\$103,182,777	\$289,128,308	\$77,322,269	\$191,834,601	\$162,943,790	\$219,406,985	\$238,251,894	\$278,240,005	\$2,095,642,735	\$718,993,440	\$70,379,448	\$192,561,349	\$128,352,472	\$222,572,839	\$629,720,158	\$2,336,707,245	\$1,952,392,826	\$130,277,374	\$85,679,453	\$30,540,790	\$161,911,472	\$2,198,691,354	\$274,934,427	\$60,483,688	\$107,453,201	\$580,419,240	\$495,765,010	\$773,345,853	\$654,408,762	\$709,089,156	\$137,588,227	\$137,185,004	\$1,075,428,895	\$285,839,018	
2019	\$304,983,848	\$138,378,972	\$205,821,879	\$82,447,865	\$346,463,188	\$108,184,217	\$89,705,338	\$102,397,989	\$300,952,434	\$79,871,968	\$197,237,861	\$161,727,117	\$222,830,517	\$239,306,841	\$267,414,949	\$2,011,901,491	\$700,675,713	\$68,323,809	\$185,762,416	\$125,640,168	\$210,200,966	\$617,809,650	\$2,289,592,720	\$1,991,071,115	\$132,300,107	\$85,527,974	\$29,599,080	\$158,006,574	\$2,183,085,615	\$270,244,235	\$52,811,451	\$108,738,806	\$555,754,581	\$480,933,248	\$751,419,675	\$634,554,557	\$678,397,428	\$138,617,004	\$128,690,248	\$1,018,587,088	\$279,321,461	
2018	\$298,843,310	\$120,861.068	\$205,624,280	\$80,975,747	\$343,578,916	\$101,956,629	\$88,940,850	\$99,779,401	\$297,903,492	\$76,880,094	\$194,839,827	\$211,273,813	\$218,774,133	\$236,608,015	\$253,208,545	\$1,928,969,257	\$704,098,492	\$67,798,206	\$183,484,298	\$119,360,737	\$199,726,271	\$599,593,575	\$2,229,609,723	\$1,959,283,137	\$129,566,287	\$85,058,360	\$29,497,685	\$156,405,921	\$2,166,675,445	\$269,062,946	\$52,403,904	\$107,447,395	\$545,233,058	\$342,316,169	\$721,316,915	\$595,564,773	\$670,985,082	\$137,796,467	\$128,421,021	\$1,014,194,660	\$273,770,594	
2017	\$301,937,555	\$118,538,664	\$199,158,230	\$78,635,327	\$330,440,220	\$101,541,271	\$85,234,104	\$97,715,080	\$275,025,959	\$78,055,796	\$195,252,584	\$198,247,725	\$218,577,050	\$233,932,094	\$237,118,335	\$1,800,616,136	\$689,563,435	\$67,423,783	\$182,201,437	\$121,645,954	\$214,254,439	\$584,333,283	\$2,186,228,880	\$1,945,187,490	\$128,374,119	\$82,795,525	\$29,417,675	\$157,922,546	\$2,152,764,338	\$273,022,373	\$52,351,770	\$109,001,798	\$542,330,061	\$275,173,068	\$680,098,032	\$553,659,210	\$661,387,898	\$139,465,057	\$122,265,556	\$971,261,717	\$271,544,965	
2016	\$273,098,225	\$117,812,476	\$196,690,140	\$75,239,160	\$318,731,884	\$98,254,370	\$82,386,622	\$95,527,116	\$290,276,259	\$74,054,275	\$198,057,307	\$144,383,857	\$218,641,020	\$227,629,217	\$228,884,888	\$1,725,776,950	\$663,368,356	\$65,694,895	\$179,540,403	\$119,691,823	\$336,734,235	\$575,572,731	\$2,193,247,996	\$1,932,921,835	\$125,938,538	\$81,632,535	\$27,620,692	\$149,528,070	\$2,188,574,187	\$207,950,790	\$49,338,032	\$106,712,762	\$534,165,011	\$265,930,868	\$614,289,962	\$543,242,572	\$656,461,551	\$137,550,940	\$121,199,650	\$961,308,995	\$262,191,325	
2015	\$272,930,499	\$102.798.441	\$192,336,888	\$73,355,695	\$307,076,710	\$94,244,251	\$79,662,511	\$92,043,251	\$277,925,833	\$76,956,471	\$824,190,415	\$142,691,395	\$212,911,086	\$216,930,536	\$226,969,461	\$1,659,899,515	\$661,449,806	\$61,790,585	\$177,332,576	\$122,763,848	\$199,932,501	\$554,661,140	\$2,033,616,836	\$1,901,775,729	\$124,313,244	\$79,157,431	\$26,767,888	\$139,761,028	\$2,098,730,424	\$203,707,753	\$47,658,126	\$106,828,566	\$529,881,787	\$191,148,432	\$580,511,559	\$523,854,842	\$626,865,895	\$135,412,493	\$119,308,435	\$902,338,630	\$256,357,932	
2014	\$254,986,415	\$98.229.325	\$185,714,916	\$72,379,977	\$298,373,053	\$85,219,371	\$75,806,786	\$91,160,481	\$288,942,305	\$71,667,399	\$188,566,291	\$139,891,730	\$208,688,029	\$212,858,337	\$225,593,477	\$1,612,629,468	\$644,502,157	\$59,753,377	\$162,761,903	\$110,144,501	\$194,287,752	\$553,798,741	\$2,013,589,745	\$1,897,073,303	\$117,911,109	\$77,883,649	\$25,544,201	\$134,825,156	\$1,742,170,912	\$203,703,739	\$42,067,241	\$99,974,385	\$525,526,763	\$205,031,962	\$551,159,441	\$510,623,312	\$620,275,710	\$133,021,618	\$118,901,043	\$888,320,220	\$251,638,590	
2013	\$247,482,300	\$94,502,527	\$185,946,019	\$70,982,341	\$321,272,272	\$83,205,582	\$74,132,079	\$92,901,759	\$257,934,325	\$72,176,335	\$183,548,696	\$138,784,290	\$205,997,825	\$208,037,674	\$222,105,648	\$1,643,505,682	\$637,774,611	\$58,540,862	\$160,797,910	\$105,798,931	\$216,330,081	\$540,343,114	\$2,015,020,294	\$1,890,989,151	\$116,602,478	\$78,894,648	\$24,789,702	\$129,855,924	\$1,657,296,431	\$198,642,994	\$43,440,860	\$97,553,724	\$517,167,208	\$134,499,038	\$525,198,695	\$521,957,700	\$610,797,876	\$131,013,282	\$119,494,241	\$834,344,437	\$248,275,884	
County	Adams	Amite	Attala	Benton	Bolivar	Calhoun	Carroll	Chickasaw	Choctaw	Claiborne	Clarke	Clay	Coahoma	Copiah	Covington	Desoto	Forrest	Franklin	George	Greene	Grenada	Hancock	Harrison	Hinds	Holmes	g Humphreys	j Issaquena	g Itawamba	Jackson	a Jasper	ے Jefferson	ے Jefferson Davis	Jones	e Kemper		e Lamar	न्न Lauderdale	Lawrence	ii Leake	ee Iscal	ر المالية المالية	ar 202

Mississippi Department of Revenue Annual Report Fiscal Year 2022

Total Assessments for all Counties Calendar Years 2013 through 2021

2021	\$346,393,124	\$984,831,26/ 61 803 050 830	5186,958,804	\$440,669,324	\$357,112,709	\$72,234,376	\$195,827,762	\$163,170,295	\$95,622,156	\$446,415,475	\$297,317,865	\$437,634,409	\$137,114,886	\$337,735,153	\$207,732,852	\$141,098,926	\$77,446,713	51,908,862,635	\$250,154,035	\$54,733,900	\$272,323,142	\$163,650,258	117,010,551¢	\$222,360,476	\$721,818,015	\$142,682,914	\$198,609,134	\$206,268,863	\$316,868,533	\$113,296,149	\$628,753,123	\$463,515,405	\$176,019,833	\$77,263,495	\$68,465,888	\$163,510,912	\$101,365,846	\$209,013,435	\$33,431,010,399	
2020	\$320,096,656	\$974,608,305 \$1,872,351,041	\$1,642,331,041	\$395, 322, 571	\$349,993,859	\$71,164,637	\$193,242,523	\$162,164,913	\$91,559,524	\$433,343,740	\$290,260,347	\$437,474,021	\$130,773,473	\$328,960,705	\$204,765,469	\$134,970,381	\$81,400,456	\$1,882,543,697	\$222,829,129	\$54,504,832	\$268,657,723	\$160,202,720	\$123, 191,774	\$210,399,040 \$132,169,591	5210 333 448	\$138,071,905	\$189,591,042	\$210,530,971	\$317,568,205	\$109,427,014	\$614,488,648	\$466,037,301	\$171,370,305	\$75,506,497	\$66,326,197	\$157,611,364	\$100,380,482	\$263,768,859	\$3	\$32,145,345,277
2019	\$315,396,951	5995, 287, 900	\$1,805,817,200	\$350,584,611	\$355,708,431	\$69,416,449	\$188,127,920	\$154,348,409	\$76,449,967	\$448,339,217	\$281,557,390	\$429,013,886	\$125,664,583	\$322,360,979	\$198,612,0/5	\$151,131,862	\$83,184,132	\$1,715,544,309	\$222,726,047	\$53,114,384	\$271,342,698	\$165,480,835	\$125,135,715	\$210,797,666	\$198,538,479	\$137,330,618	\$189,699,811	\$229,653,148	\$293,010,537	\$108,219,451	\$628,265,593	\$455,222,756	\$171,395,150	\$74,148,904	\$65,030,514	\$156,289,902	\$99,638,311	\$234,404,869	\$31,471,821,533	
2018	\$315,064,367	\$931,947,435	\$175.349.477	\$334,735,477	\$346,905,278	\$68,581,400	\$187,002,174	\$137,885,900	\$75,644,725	\$432,654,008	\$275,892,604	\$419,213,755	\$124,436,881	\$316,3/4,320	\$189,691,665	\$127,791,195	\$81,457,798	\$1,671,540,354	\$215,092,340	\$51,659,495	\$266,522,186	\$155,994,111	\$171,333,774	\$410,333,610	\$195,440,102	\$135,006,107	\$180,166,786	\$236,601,666	\$286,058,037	\$108,161,360	\$630,029,286	\$447,948,261	\$166,252,450	\$72,946,101	\$64,720,873	\$153,386,120	\$96,827,511	\$231,724,158	\$	\$30,645,300,089
2017	\$296,335,382	5930,672,905	5174,634.174	\$299,962,515	\$345,088,761	\$67,917,368	\$181,195,547	\$145,189,287	\$74,922,496	\$402,450,135	\$270,116,186	\$407,406,179	\$120,343,435	\$313,888,510	\$187,535,641	\$140,308,271	\$77,435,449	\$1,642,462,918	\$198,323,780	\$51,161,046	\$268,314,988	\$158,483,983	\$121,133,334	\$199,666,473	\$186,464,108	\$132,138,833	\$176,314,456	\$232,571,310	\$285,647,417	\$105,095,419	\$627,729,970	\$438,133,439	\$164,979,033	\$69,710,252	\$64,188,121	\$136,094,004	\$94,353,434	\$228,639,825	\$29,841,701,434	
2016	\$281,683,798	\$1,002,935,931	5169.297.890	\$497,434,049	\$336,288,799	\$66,537,370	\$179,464,943	\$129,503,681	\$73,427,040	\$386,373,281	\$270,588,888	\$401,020,310	\$118,921,674	\$307,834,073	\$180,014,635	\$141,385,333	\$75,303,039	\$1,591,967,687	\$195,152,985	\$49,216,205	\$253,327,158	\$150,427,831	\$113,704,449	\$193,746,132	\$176,612,120	\$133,109,504	\$174,146,497	\$237,090,161	\$287,815,877	\$102,769,491	\$620,767,287	\$430,268,124	\$162,322,261	\$68,375,415	\$67,031,806	\$134,255,483	\$88,035,259	\$210,550,019	V	\$29,515,605,604
2015	\$285,042,691	\$1,034,806,884 \$1,566,456,640	\$166,323,428	\$275,893,497	\$338,891,161	\$63,919,578	\$168,702,973	\$123,459,480	\$68,116,840	\$370,425,404	\$272,185,679	\$368,834,621	\$116,701,217	\$296,017,167	\$1/5,494,/3/	\$121,567,340	\$75,818,702	\$1,557,346,235	\$187,653,168	\$47,374,295	\$255,188,060	\$148,739,649	\$113,900,473	\$100,929,330	\$178.039.347	\$126,412,480	\$160,591,830	\$259,988,076	\$287,148,213	\$101,776,409	\$611,676,662	\$415,568,333	\$159,202,890	\$66,404,797	\$62,202,256	\$125,369,537	\$86,813,222	\$205,396,131	\$28,847,108,992	
2014	\$268,888,330	\$1,018,755,514	5168.037.939	\$240,672,399	\$321,115,746	\$63,136,281	\$169,896,274	\$121,615,678	\$68,228,914	\$357,979,085	\$260,566,502	\$361,345,896	\$105,879,535	\$291,135,793	\$1/4,638,058	\$133,910,807	\$73,090,483	\$1,531,136,493	\$1/8,549,052	\$45,517,791	\$239,937,208	\$145,722,929	\$112,002,130	\$101,146,037	5169 240 468	\$119,926,180	\$157,451,664	\$261,892,238	\$279,892,737	\$100,625,124	\$598,386,674	\$414,706,947	\$155,426,140	\$91,724,828	\$56,826,360	\$120,687,017	\$81,588,369	\$193,817,258		\$27,278,254,745
2013	\$271,938,608	\$1,009,533,390	\$157,582,816	\$236,964,780	\$315,289,829	\$62,519,532	\$164,163,057	\$115,439,513	\$66,837,187	\$342,468,610	\$251,600,781	\$366,106,027	\$104,449,025	\$285,961,329	\$1/0,246,843	\$131,806,367	\$70,343,765	\$1,490,206,167	\$1/6,402,6/3	544,113,162	\$240,007,908	\$137,580,602	\$111,107,470	\$176,310,321 \$108 044 759	\$162,036,786	\$119,881,841	\$153,144,530	\$255,867,526	\$273,127,870	\$95,342,772	\$599,869,379	\$409,336,027	\$153,120,993	\$62,403,445	\$56,606,711	\$124,899,704	\$78,865,064	\$190,749,480	\$26,730,160,346	⋄
Conuty		nem Madison			Monroe	Montgomery	_{nn} Neshoba						ar 20		Pontotoc	Prentiss	Quitman	Rankin	Scott	Sharkey 6:	Simpson	Smith	Stone	Sumitower Tallahatchie	Tate	Tippah	Tishomingo	Tunica	Union	Walthall	Warren	Washington	Wayne	Webster	Wilkinson	Winston	Yalobusha	Yazoo	Grand	Totals



Mississippi Armed Forces Museum

Photo credit: Woodlot

Contact and Mailing Information

Mailing Addresses

Income Tax (for refund)
P.O. Box 23058
Jackson, MS 39225-3058

Other Tax Returns P.O. Box 23050 Jackson, MS 39225-3050

Review BoardP.O. Box 22828
Jackson, MS 39225
Fax: 601-923-7844

Correspondence P.O. Box 1033 Jackson, MS 39215-1033

Motor Vehicle Licensing P.O. Box 1140 Jackson, MS 39215-1140

TitlesP.O. Box 1383
Jackson, MS 39215-1383

Frequently Called Phone Numbers

Call Center	601-923-7700
Bankruptcy	601-923-7393
Income Tax Refund	601-923-7801
Liens, collections	601-923-7391
Registration	601-923-7700
Review Board	601-923-7440
Titles (Motor Vehicles)	601-923-7200

Taxpayer Service Offices

Clinton Office
Mailing Address:

P.O.Box 1033 Jackson, MS 39215-1033

Physical Address:

500 Clinton Center Drive Clinton, MS 39056 **Phone:** (601)923-7300 **Fax:** (601)923-7318

Hattiesburg Office Mailing Address:

P.O.Box 1709 Hattiesburg, MS 39403-1709

Physical Address:

17 JM Tatum Industrial Dr. Ste 2 Hattiesburg, MS 39401

Phone: (601)545-1261 Fax: (601)584-4051

Gulf Coast Office Mailing Address:

1141 Bayview Avenue., Ste 400 Biloxi, MS 39530-1601

Physical Address:

1141 Bayview Avenue., Ste 400 Biloxi, MS 39530-1601

Phone: (228)436-0554 Fax: (228)436-0964

Hernando Office Mailing Address:

2631 McIngvale Road, Suite 116 Hernando, MS 38632

Physical Address:

2631 McIngvale Road, Suite 116 Hernando, MS 38632

Phone: (662)449-5150 Fax: (662)449-5163

Meridian Office Mailing Address:

P.O.Box 5794 Meridian, MS 39302

Physical Address:

900A Highway 19 South Meridian, MS 39301 **Phone:** (601)483-2273 **Fax:** (601)693-2473

Alcoholic Beverage Control

Physical AddressMailing Address1286 Gluckstadt RoadP.O. Box 540Madison, MS 39110Madison, MS 39130-0540

Phone: 601-856-1301 ABC Permit Bureau

Fax: 601-856-1390 601-923-7690



www.dor.ms.gov



@MSDeptofRevenue
@MSAlcoholicBeverageControl



@MSDeptofRevenue

Mississippi Department of Revenue P.O. Box 22828 Jackson, MS 39225 500 Clinton Center, Clinton, MS 39056

(601) 923-7700

www.dor.ms.gov

Date of Publication: January 2023

Annual Report Compiled by Aaron Robinson