# **Mississippi Department of Revenue**



# **Annual Report Fiscal Year 2021**

# Taxes and Fees Administered by the Department of Revenue

Sales Tax §27-65-13 Use Tax §27-67-5 Amusement or Admissions Tax §27-65-22 Contractor's Tax §21-65-21 Casual Auto Sales §27-65-201 City Utility Tax §21-33-201 Motor Vehicle Rental Tax §27-65-231 Occupancy Tax, various Tourism and Economic Development Taxes (78 Levies) Waste Tire Disposal Fee §17-17-423(1) Income Tax §27-7-5 S Corporations §27-8-7 Franchise \$27-13-5, \$27-13-7 Withholding §27-7-305 Estimate Payments §27-7-319 Withholding Gaming Winnings §27-7-901, §27-7-903 Estate Tax §27-9-5 Gasoline §27-55-11 Aviation Fuel §27-55-11 Un-dyed Diesel §27-55-519, §27-55-521 Dyed Diesel §27-55-519 Aircraft Fuel §27-55-519 Compressed Gas/Motor Fuel §27-59-11 Compressed Natural Gas /Motor Fuel §27-59-11 Lubricating Oil §27-57-11 Environmental Protection Fee §49-17-407(2) Propane Education \$75-57-119 Compressed Gas §27-59-307 Compressed Gas §27-59-49 Locomotive Fuel §27-59-307, §27-59-321 Sea Wall §65-33-47 Compressed Gas §27-59-11(3), §27-59-11(4) International Fuel Tax Agreement (IFTA) §27-61-20 Titles Motor Vehicles and Manufactured Homes §63-21-3 Statewide Privilege Tax Telephones §27-15-153 International Registration Plan (IRP) §27-19-143 Road and Bridge Privilege Tax §27-19-1 Private carrier of passengers \$27-19-5 \$27-19-5 Church or School Bus §27-19-9 Trailer Tags §27-19-17 Dealer Tags §27-19-309(7) Registration §27-19-43(3)(a) and (b)

Alcoholic Beverages Excise Tax §27-71-7 Alcoholic Beverages Permit Fees §27-7-5 Alcoholic Beverages Mark-up §27-7-11 Native Wine §67-5-13 Beer and Light Wine \$27-71-307 Beer Permits §27-71-303 Tobacco, Cigarettes §27-69-13(a) Other Tobacco Products §27-69-13(b) Non-Settling Tobacco Manufacturers §27-70-5 Insurance Premium §27-15-103 State Fire Academy Tax §45-11-5(1) County and Municipal Volunteer Fire Department Tax §45-11-5(3) Fireman and Police Tax §21-29-229 Gaming §75-76-183 License Fee (Gaming Manufacturer, Seller or Distributor) §75-76-79 License Fee Based on Number of Games §75-76-191 Gross Revenue Fee §75-76-177 Municipal/County Fee §75-76-195 City/County Gross Revenue Tax (14 local levies) Gas Severance §27-25-703 Oil Severance §27-25-503 Timber Severance §27-25-1 E-911 §19-5-357 Prepaid Wireless Charge §19-5-343 Fantasy Contest Act Fee §97-33-317 Amusement Rides §45-49-3 Hazardous Waste §17-17-53 Installment Loan (Finance Privilege) §27-21-3 Non hazardous Waste \$17-17-219 Municipal Gas Utility §77-11-201 Railroad Regulatory §77-9-493 Statewide Privilege Tax Railroad §27-15-157 Statewide Privilege Tax Pipeline §27-15-165 Statewide Privilege Tax Electrical Company §27-15-155 Utility Regulatory Tax \$77-3-87 Homestead Exemption §27-33-1 Industrial Exemptions §27-31-101 Nuclear in lieu Tax §27-35-309 Rail Car in Lieu §27-35-515 Legislative Tag Credit §27-51-101 TVA in lieu §27-37-303

Alcohol, Beer, Tobacco

Insurance

Gaming

Severance

Miscellaneous Taxes

Property

Sales and Use Taxes

# Mississippi Department of Revenue

### Table Of Contents

Letter from the Commissioner	3	Alcoholic Beverages Collections and Transfers	102
Agency Overview	4	Breakdown of Cost on Average Purchase	
Employee Honors		Product Sales and Collections by County	
Mission & Goals		Permit Fee Distributions	
Organization		Collections and Volume Sales Since 1967	
		Wet Dry Listing	
Receipts and Transfers Summary	13		
General Fund Transfers		Petroleum Taxes	111
Special Fund Transfers		Collections and Transfers	
		Distributions to Municipalities	
Sales Tax	19	Distributions to Counties	
Summary of Collections & Transfers		Quantities and Collections by Fuel Type	
Transfers to Municipalities			
Special Tax Transfers to Counties and Cities			
City Utility and Motor Vehicle Rental Tax Payments		Road and Bridge Privilege Taxes	123
Classification of Sales by Industry Groups		Receipts and Distributions	
Classification of Sales by City & County		Motor Vehicle Registrations	
		Special Plates	
Use Tax	86	Titles	
Summary of Receipts & Transfers			
Diversions to Municipalities & Counties		Property Taxes Homestead Exemption	130
Income Tax	90	In Lieu (TVA, Rail Car, Nuclear)	
Summary of Receipts & Transfers		Ad Valorem Assessments	
Individual Income and Coporate Statistics			
Individual Income Reported County			
Corporate and Franchise Reported by County		Contact Information	157
Gaming and Severance Taxes	98		
Gaming Receipts and Transfers			
Severance Taxes Receipts and Transfers			

Severance Tax Transfers to Counties



Historic Biloxi Lighthouse (built in 1848) Biloxi, MS



#### To the Governor, Legislature, and the People of Mississippi:

I am pleased to present this annual report of the Mississippi Department of Revenue for the Fiscal Year Ending June 30, 2021. This report provides a general overview of collections, transfers and statistical data for the taxes administered by the agency.

The dedicated employees of the Department remain focused on its mission to collect revenue and fairly administer the ad valorem, revenue, local option, and motor vehicle laws of Mississippi. The agency continues to implement best practices in agency processes and improve its technology platforms to provide long-term benefits for the citizens.

We continue to encourage taxpayers to manage their tax accounts on our electronic platform, TAP (Taxpayer Access Point) which is accessed via our web site at www.dor.ms.gov. Also, available is our social media portals and physical office locations to assist you with information and service needs.

We hope the Annual Report provides you with helpful information.

Sincerely,

11in Anha

Chris Graham Commissioner of Revenue



DEPARTMENT OF

# REVENUE

STATE OF MISSISSIPPI

# 2021

**Service Awards** 

Recognition

# Chris Graham

**Commissioner of Revenue** 

# Employee Service Awards 2021

We are pleased to present service awards to recognize our Employees of the Month and Employee of the Year. Also, with equal celebration we recognized employees for reaching years of service milestones.

# Employee of the Year



Tangynikia "Nikki" Wiggins

Nikki is recognized as employee of the year for 2021. She exemplifies and models professional and accurate customer service in her interactions with customers and coworkers.

When assisting Department of Revenue customers, she works to create a positive experience for everyone. Not only does she resolve common issues, but she also willingly steps in to assist with escalated calls if a manager is not available.

As a team member, she operates as a leader by training any coworkers who need help with learning procedures and processes. She is knowledgeable about every task and process that the Customer Service Department handles. She promotes schedule adherence and models positive employee standards through encouragement and stellar punctuality and attendance.

Nikki participates in all new projects assigned to Customer Service, and she is one of the few non-management staff members who assist with manual corrections, additions, and updates to TAP profiles.

When she observes and learns about any new requests that are needed for the success of the department, she immediately steps up to take on new responsibilities that will aid in this success.

Nikki's commitment and dedication to the success of the Department of Revenue and its customer service division is apparent in everything that she does. Her recognition as employee of the year is well deserved.

# Employees of the Month

Ambreka Campbell, Revenue Specialist October 2020

> Ronnie Lynch, Auditor November 2020

Melody Mitchell, Appraiser December 2020

OIT Network Services Team (team members recognized)

Penny Allen, Network Specialist Joe Cade, Network Specialist Carolyn Davis, Network Specialist Michael Dehaan, Systems Manager Derrick Everett, Systems Manager William Heaney, Sr. System Admin. Don Mullen, Sr. System Admin. John McDaniel, Network Specialist Leigh Weems, Sr. System Admin. January 2021 Michael Shore, Auditor February 2021

Katherine Evans, Revenue Specialist March 2021

Lakendra Moore, Branch Director April 2021

Tangynikia Wiggins, Revenue Specialist May 2021

> Chip Smith, Revenue Specialist June 2021

Ernest Kraft, Warehouse Operations Manager July 2021

Brittany Coleman, Revenue Specialist August 2021

Donika Burks, Revenue Specialist September 2021

DOR Employees Honored for Years of Service

30 Years of Service

Tonya Davis-Division Director

25 Years of Service

Paul Thompson, Branch Director

Geralline Wilkerson, Systems Manager

Lonia Key, Revenue Specialist

# DOR Employees Honored for Years of Service

# 20 Years of Service

Robin Simon, Revenue Officer

Sedrick Worthy, Warehouse Maintenance Tech

Christy McLeod, Revenue Officer

Sherry Blough, Revenue Specialist

Lakendra Moore, Branch Director

Sherrie Rawls, Auditor

Jeremy Sullivan, Office Director

Paulette Davis, Revenue Specialist

Kelvin Taylor, Revenue Specialist

# 15 Years of Service

Stevie Gee, Division Director Marie Drones, Revenue Specialist Laura Baxter, Bureau Director Diane Koontz, Auditor Jay Grimes, Office Director Deputy Shashidhar Surakanti, Auditor Shelisia Sutton, Revenue Specialist

Carolyn Skelton, Auditor

Nikeshia Agee, Branch Director

Jamie Eubanks, Office Director

Kisha Gibson, Property Officer

Tamikia Womack, Business Systems Analyst

Timothy Thompson, Office Director Deputy

Helen Pugh, Revenue Specialist

# **Department of Revenue**

### Mission, Vision, Philosophy, and Goals

The Department of Revenue is guided by our vision, philosophy and goals. Our objective is to ensure that revenue is available to fund government programs. The Department's statutory responsibilities include the following requirements:

Administer the Revenue Laws Administer the State's Motor Vehicle Registration and Title Laws Ensure Equalization of Property Values Administer Local Option Alcoholic Beverage Laws

The Mission of the Department of Revenue (DOR) is to foster compliance with Mississippi tax laws.

The Mississippi Department of Revenue works to have each employee committed to accomplishing the Mission with integrity; to instill public confidence in government; to continuously improve our performance; and to provide a positive and professional workplace for our taxpayers (customers) and each other.

The Department of Revenue is accountable to all in the collection of revenue according to the provisions of Mississippi law. We will not assess or collect any tax or fee that is not lawfully due. We strive to work with our taxpayers (customers) to achieve the highest level of voluntary compliance.

The Department of Revenue has four basic goals that connect our Mission to our Vision. • Improve voluntary compliance with all Mississippi tax laws, rules and regulations.

- Make the DOR the most innovative and efficient agency in the state.
- Hire and sustain a skilled, professional, and motivated work force.
- Provide the highest level of quality service to the citizens of Mississippi.

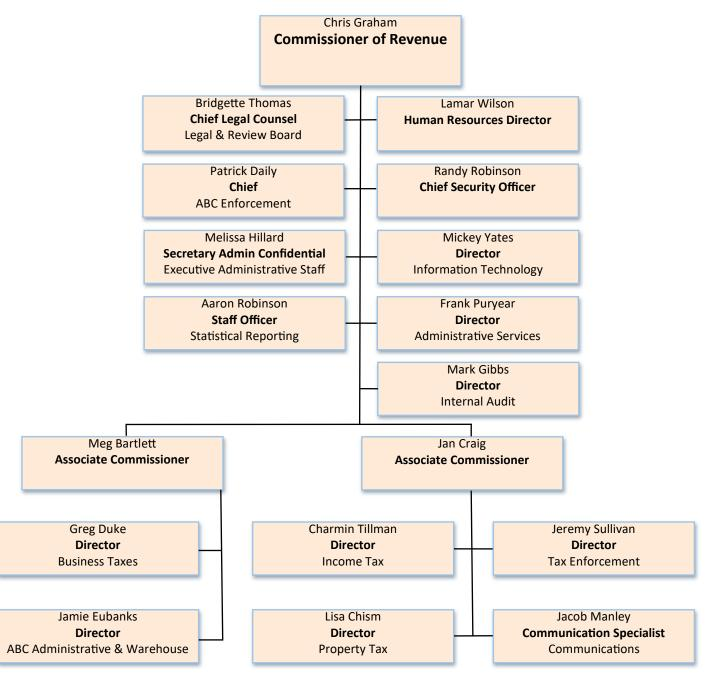
"There is hereby created a Department of Revenue the head of which shall be the Commissioner of Revenue" MCA § 27-3-1

# **Agency Organization**

The Commissioner of Revenue is the Executive Director of the Department. He is appointed by the Governor and confirmed by the Senate to serve a term of six years. Assisting the Commissioner includes the Associate Commissioner of Income and Property Tax, Associate Commissioner of Business Taxes and ABC, Chief Legal Counsel, Chief of ABC Enforcement, and the Human Resources Director.

The DOR accomplishes its mission through various programs focused on implementing tax laws, processing tax revenue, and providing services to state government and the general public. The agency is an interconnected organization dedicated to continuous improvement.

#### The following organization chart identifies the functional areas that complete the work of the agency:



### **Executive Staff Description of Duties**

**Meg Bartlett** serves as the Associate Commissioner for Business Taxes and ABC. She is responsible for the direction of the Office of Business Taxes and Transaction Tax Audit, Office of Alcoholic Beverage Control, and for oversight of the district offices located across the state.

**Office of Business Tax** administers Sales and Use Taxes, Beer and Tobacco, Special City and County Levies, Petroleum Taxes and similar taxes. The Office provides taxpayer service through performing error resolution and technical assistance functions. They are responsible for managing taxpayer accounts, developing forms and filing guidelines, and administering the International Fuel Tax Agreement (IFTA) and the International Registration Plan (IRP).

**Business and Transaction Tax Audit** is performed by field personnel located in district offices across the state. District auditors perform most of their work inside Mississippi, but also examine business taxes for taxpayers whose records are located outside the state.

**Alcoholic Beverage Control (ABC)** is responsible for the ensuring of an orderly system for the convenient distribution of alcoholic beverages through the state-controlled system. ABC includes; warehouse shipping and receiving, accounts receivable and payable, inventory management, liquor order processing, and customer service.

Jan Craig, CPA, serves as the Associate Commissioner for Income and Property Tax and is responsible for the direction of the Office of Income Tax, the Office of Property Tax, Motor Vehicle Services Bureau, Customer Service, and Enforcement.

**Office of Income Tax** administers Individual Income, Withholding, and Corporate and Franchise Taxes. The office provides taxpayer service through performing error resolution and technical assistance. They are responsible for managing taxpayer accounts, developing forms and filing guidelines, and issuing tax refunds.

**Income Tax Audit** is comprised of both Field Audit and Office Audit personnel. Field audit is performed outside Mississippi for Corporate Income and Franchise Taxes. Office audit includes examination and verification of income tax returns.

**Property Tax** ensures the fair and uniform property values for Mississippians. Property Tax Division is responsible for measuring county assessor performance for compliance and providing technical training. They administer the reimbursement to the counties for Homestead Reimbursement.

**Motor Vehicle Services Bureau** provides services used by nearly every citizen of the State. They are responsible for maintaining motor vehicle registration information, administering the motor vehicle network, and issuing titles. This bureau also administers license tags for all vehicles and licenses dealers.

**Customer Service** is responsible for providing customer assistance through the agency's Taxpayer Access Point (TAP) and responding to phones calls and written correspondence. Duties include; answering general questions, assisting with registration and licensing of new businesses, and assisting with online services.

**Enforcement** utilizes office staff and field personnel responsible for the collection of delinquent tax liabilities.

### **Executive Staff Description of Duties**

**Patrick Daily** serves as Chief of ABC Enforcement and is responsible for the direction of ABC Permit and ABC Enforcement.

**ABC Permit** serves to receive, review and process all applications for ABC Permits and applications submitted for managers of ABC licensed businesses. The permit department also processes annual renewals for the approximately 2,300 licensed ABC businesses.

**ABC Enforcement** serves to enforce the Local Option Alcoholic Beverage Control Laws/Regulations and Beer/Light Wine Laws. Enforcement includes a wide range of duties to ensure fair and equitable enforcement of laws and regulations on businesses that manufacture, import, distribute or sell alcoholic beverages and beer light/wine. These duties include; conducting criminal investigations, executing search warrants, making arrests, and testifying in criminal and civil court. These criminal investigations require Agents to maintain confidential informants and to work in undercover capacity to investigate activities of illicit manufacture, possession, transportation, and sale of alcoholic beverages and beer/light wine. Enforcement Agents also routinely assists local, state and federal law enforcement agencies.

**Mark Gibbs, CPA,** serves as the Director of Internal Audit. As director, Mark performs internal audit functions including financial and operational audits of DOR offices. He performs investigations and reviews as needed to evaluate and provide reasonable assurance that DOR systems are functioning as expected and enable the agency's objectives and goals to be achieved.

**Frank Puryear** serves as Director of Administrative Services. As director, Frank manages the office which provides support to the agency through return and payment processing, financial reporting and related support services for the agency.

**Accounting** manages the agency budget, provides efficient and accurate distribution of tax funds, and provides financial reporting of tax collections and disbursements.

**Purchasing** is responsible for procuring goods and services required by the DOR and coordinates building facility maintenance and security.

**Print Shop** is responsible for records management, mail services, and printing agency forms and publications.

**Processing** is responsible for opening, batching, scanning, imaging and processing tax returns and payments. They ensure a daily tax deposit of the funds received that day.

## **Executive Staff Description of Duties**

**Randall Robinson** serves as Chief Security Officer. He is responsible for direction of the agency's security program and planning, and for implementing efficient and innovative information security systems, policies, and procedures.

He coordinates response to internal and external threats, manages compliance with federal and state regulations, and works to implement best practices in agency security procedures and disaster recovery preparedness.

He advises the Commissioner and executive staff regarding security, integrity, and privacy, maintaining the public's trust and confidence in the agency.

**Bridgette Thomas, Esq**., serves as the Chief Legal Counsel for the Department. The Legal Division, Review Board, and Office of Tax Policy and Economic Development are under her direction.

**Legal Division** provides legal guidance, support and representation to the Department and the Commissioner. They represent the agency in administrative hearings and court proceedings. The Bankruptcy Section of the Legal Division is responsible for the administration of bankruptcy cases, claims, and payments for the Mississippi Department of Revenue.

**Review Board** provides the first level of administration review for taxpayer appeals on matters administered by the DOR. Its purpose is to resolve disputed tax matters in an informal and consistent manner by conducting hearings with taxpayers.

**Tax Policy and Economic Development** develops administrative tax policy and rules for the DOR. The section is responsible for monitoring response of letter rulings and declaratory opinions. This unit is also responsible for oversight of tax incentive programs.

**Lamar Wilson** serves as Director of the Office of Human Resources. As director, Lamar and his staff manage the entire employee life-cycle including: recruiting, onboarding, the provision of benefits, training and development, and career-long engagement.

**The Office of Human Resources** also provides strategic planning in the areas of staffing, succession planning and compensation. Human Resources at the DOR serves in a consultant role with management and leads the creation and communication of agency policy as it relates to our team of employees.

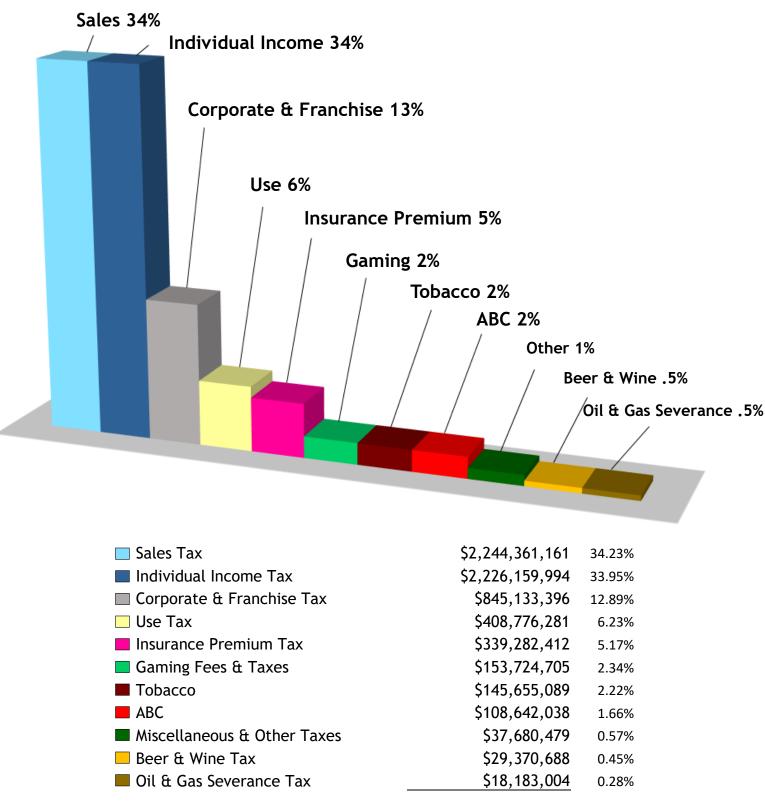
**Mickey Yates** serves as Director of Information and Technology. As director, Mickey manages the office of information and technology which serves and supports the technology foundation for the agency's functional units. Agency technology allows for timely, efficient and secure transfer of information to employees, taxpayers and other agencies. The Office provides application development and maintains various systems allowing DOR to meet the legislative mandates. They also provide technical services to the agency's end users, manage the agency network, and are responsible for oversight of DOR's technology infrastructure.

# **Receipts and Transfers Summary**

General Fund Receipts	page 14
Transfers & Disbursements by Tax	page 15
Selected Special Fund Transfers	page 18

# **General Fund Receipts**

Tax Revenues collected by the DOR provide support for state operations by funding programs and services that benefit all citizens of Mississippi. DOR collected 96% of the State's General Fund for Fiscal Year 2021.



#### Total General Fund Receipts Fiscal Year 2021 \$6,556,969,247

"All funds collected by the Commissioner of Revenue and by the Department of Revenue under the provisions of any law are designated as public funds of the State of Mississippi. All such funds shall be deposited in the State Treasury on the same day in which the funds are collected..." MCA § 27-3-57

### Total Transfers and Distributions of Agency Collections for Fiscal Year 2021

Тах Туре	Total Transfers	Transfers to General Fund	Transfers to Special Funds	Amounts to Spec	cial Funds
Sales Tax	\$3,438,578,755	\$2,244,361,161	\$1,194,217,594	\$19,999,992 \$497,467,326 \$6,945,994 \$18,493,615 \$42,000,000 \$347,945,691 \$134,767 \$224,548,156 \$461,049 \$5,446,872 \$390,731 \$8,964,663 \$994,163 \$8,324,837 \$7,299,737 \$1,800,000 \$3,000,000 \$1,194,217,594	Public School Building Municipalities Motor Vehicle Rental Sales Tax Four-Lane Construction School Ad Valorem Education Enhancement Fund MS Fair Commission MV Ad Valorem Reduction MS Dept. of Agriculture Telecommunications Airport Parking Capitol Complex Improvement Fund Incentive Fund, Economic Redevelopment Incentive Fund, Economic Redevelopment Incentive Fund -Tourism MS Dev. Authority Tourism Advertising Fund Job Training Grant, MDA State Aid Road
Use Tax	\$679,477,162	\$408,776,281	\$270,700,881	\$1,194,217,594 \$68,255,126 \$4,000,000 \$72,322,532 \$27,535,709 \$49,293,758 \$49,293,758 \$49,293,758 \$270,700,881	Total Special Funds MV Ad Valorem Reduction School Ad Valorem Education Enhancement Local Bridge Replacement & Rehabilitation Fund Modernization Use Tax County Fund Modernization Use Tax City Fund Total Special Funds
Individual Income	\$2,586,268,131	\$2,226,159,994	\$360,108,137	\$12,039,690 \$1,559,092 \$5,677,153 \$0 \$372,362 \$340,459,840 \$360,108,137	Advantage Job Incentive Production Company Rebate MMEIA Rebate Fund SMART Business Incentive Withheld Tax Collection Fee Refund Account Total Special Funds
Corporate & Franchise	\$945,481,844	\$845,133,396	\$100,348,448	\$301,877 \$100,046,571 \$100,348,448	Incentive Fund, Economic Redevelopment Refund Account Total Special Funds
Insurance Premium	\$358,086,206	\$339,282,412	\$18,803,794	\$9,244,767 \$9,244,767 \$314,260 \$18,803,794	Municipalities Counties City of Jackson Total Special Funds
Gaming Taxes	\$288,359,704	\$153,724,705	\$134,634,999 _	\$36,000,000 \$54,743,110 \$38,621,248 \$5,270,641 \$134,634,999	Highway Bond Sinking Fund Gaming Licenses and Taxes (Municipalities) Gaming Licenses and Taxes (Counties) Gaming State Highway Fund Total Special Funds
Tobacco Tax	\$145,655,089	\$145,655,089	\$0	\$0	
Beer & Light Wine	\$29,370,688	\$29,370,688	\$0	\$0	
Alcoholic Beverages	\$123,046,462	\$108,642,038	\$14,404,424	\$11,132,115 \$2,795,988 \$265,845 \$210,477 \$14,404,424	Department of Mental Health Municipalities Counties ABC Sales & Service Outside State Agencies Total Special Funds
Oil Severance	\$22,657,429	\$16,416,775	\$6,240,653	\$6,240,653	Counties
Gas Severance	\$2,626,006	\$1,766,228	\$859,778	\$859,778	Counties
Sub Totals this page	\$8,619,607,476	\$6,519,288,768	\$2,100,318,708		

## Total Transfers and Distributions of Agency Collections for Fiscal Year 2021

Тах Туре	Total Transfers	Transfers to General Fund	Transfers to Special Funds	Amounts to Spec	cial Funds
Finance Privilege	\$12,456,568	\$12,456,568	\$0	\$0	
Privilege	\$152,622,627	\$13,262,073	\$139,360,554	\$63,258,835 \$19,425,777 \$1,087,348 \$203,897 \$32,301,695 \$11,090 \$12,647,624 \$1,073,355	Dept. of Transportation Four-Lane Highway Project Highway Department Hybrid/Electric State Aid Roads Hybrid/Electric Counties Road Protection - Coast Counties Trauma Care Fund MS Burn Care Fund
			-	\$690,392 \$152,153 \$1,041,207 \$281,900 \$7,185,280 \$139,360,554	New Capitol R & R DOR Special Tag Fees Mailing Fees Apportioned Tags Distinctive License Tag Fee <b>Total Special Funds</b>
Nuclear In Lieu	\$20,000,000	\$1,200,000	\$18,800,000 —	\$11,268,456 \$7,531,544 \$18,800,000	Counties Municipalities Total Special Funds
Petroleum	\$448,299,842	\$1,161,857*	\$447,137,985	\$308,285,729 \$56,425,618 \$3,050,000 \$42,819,584 \$3,416,607 \$6,074,318 \$4,171,546 \$5,721,296 \$127,572 \$1,598,864 \$865,889 \$5,750,000 \$4,626	Dept. of Transportation State Aid Road Fund Dept. of Marine Resources Counties Road Protection Counties Sea Wall Coast Counties Department of Environmental Quality MDOT Miss. Groundwater Protection Trust Fd. Propane Education Fund Municipalities Aeronautics Commission Dept. of Wildlife Conservation DOR Collection Fee
TVA In Lieu	\$23,922,954	\$2,140,688*		\$160,754 \$8,665,583 \$447,137,985 \$11,244,843 \$5,071,527	Railroad Revitalization Fund IFTA <b>Total Special Funds</b> Counties Municipalities
			-	\$5,465,896	School Districts Total Special Funds
Statewide Privilege Timber Severance	\$646,244 \$4,013,762	\$646,244* \$3,971*	\$0 \$4,009,792 	\$0 \$3,203,923 \$805,869 \$4,009,792	Timber Resources Counties Total Special Funds
Interest on Deposit	\$0	\$0*	\$0	\$0	
Miscellaneous General Fund Fees	\$205,454	\$205,454*	\$0	\$0	
Public Utility Regulatory Fund	\$6,392,616	\$6,392,616*	\$0	\$0	
Municipal Gas Utility Regulation	\$25,086	\$25,086*	\$0	\$0	
Railroad Regulation	\$201,657	\$657*	\$201,000	\$201,000	Railroad Regulation
Fantasy Sports Sub Totals this page	\$185,266	\$185,266*	\$0 \$631,291,597	\$0	

### Total Transfers and Distributions of Agency Collections for Fiscal Year 2021

Tax Type	Total Transfers	Transfers to General Fund	Transfers to Special Funds	Amounts to Spec	ial Funds
Casual Auto Sales	\$8,642,009		\$8,642,009	\$8,642,009	MV Ad Valorem Tax Reduction
Titles	\$10,932,254		\$10,932,254	\$10,932,254	DOR Collection Fee
ATV and Motorcycle Sales	\$1,729,521		\$1,729,521	\$1,729,521	Trauma Care Fund
Prepaid Wireless	\$9,087,253		\$9,087,253	\$8,905,502 \$181,751	CMRS Board DOR Collection Fee
				\$9,087,253	Total Special Funds
E911 Minimum Standards	\$1,612,182		\$1,612,182	\$1,612,182	E911 Minimum Standards Service Charge
Railcar In Lieu	\$9,773,051		\$9,773,051	\$9,479,550 \$293,501	Counties DOR Collection Fee
			-	\$9,773,051	Total Special Funds
City Utility Tax	\$348,430		\$348,430	\$331,009	Gross City Utility Tax
			-	\$17,421 \$348,430	DOR Collection Fee Total Special Funds
Special Levy	\$119,150,947		\$119,150,947	\$114,740,578 \$634,889 \$528,447	Cities / Counties / Local Government Project Occupancy Mississippi Telecommunication Facility
			-	\$3,247,034 \$119,150,947	DOR Collection Fee Total Special Funds
Non-Hazardous Waste Tax	\$4,261,522		\$4,261,522	\$4,261,522	Environmental Protection Trust
Hazardous Waste Tax	\$37,001		\$37,001	\$25,901 \$11,100	MS Department of Environmental Quality Counties
				\$37,001	Total Special Funds
Waste Tire	\$3,160,456		\$3,160,456	\$3,002,435 \$158,021	Environmental Protection Trust DOR Collection Fee
				\$3,160,456	Total Special Funds
Other Collections and Transfers	\$15,886,178		\$18,936,532	\$15,886,178	Refund of Tax Collections
	\$130		\$10,750,55 <u>2</u>	\$130	Collection Fees
	\$800 \$2,290,414 \$759,011		_	\$800 \$2,290,414 \$759,011	Amusement Ride Fees Warrant Fees Sales and Services, outside
Sub Totals this page	\$187,671,160	\$0	\$187,671,160	\$18,936,532	Total Other Transfers
Sub Totals, page 18	\$8,619,607,476	\$6,519,288,768	\$2,100,318,708		
Sub Totals , page19	\$668,972,076	\$37,680,479	\$631,291,597		
Total Transfers	\$9,476,250,712	\$6,556,969,247	\$2,919,281,465		

Notes:

1. Amounts denoted with an asterisk (\*) are included as "miscellaneous" taxes on schedules A and B (not reported in this publication).

2. Finance Privilege Tax is also known as the Installment Loan Tax.

"...The Commissioner of Revenue shall determine amounts due all municipalities, counties and such special funds as provided by law and shall certify to the State Treasurer at the end of each month the amount due each municipality, county or special fund..." MCA § 27-3-57

### Selected Special Fund Transfers for Fiscal Year 2021

#### Transfers Made for Local Government Support

Transfers Made 10	r Local Government Support			
		FY2021	FY2020	
	Municipalities			
	ABC Permits	\$2,795,988	\$2,760,986	
	City Special Levies	\$87,360,134	\$82,710,295	
	City Utility Tax	\$331,009	\$386,949	
	Gaming Taxes and Permits	\$54,743,110	\$43,934,952	
	-			
	Hazardous Waste Tax	\$113	\$117	
	In Lieu Property Taxes	\$12,603,071	\$12,378,424	
	Insurance Premium (fire protection)	\$9,244,767	\$9,014,143	
	Sales Tax	\$497,467,326	\$447,361,249	
	Use Tax (road, bridge, water, sewer)	\$49,293,758	\$16,478,793	
	Total Transfers	\$713,839,276	\$615,025,908	
	Counties			
	ABC Permits	\$265,845	\$275,335	
	County Special Levies	\$28,015,333	\$25,748,255	
	Gaming Taxes and Permits	\$38,621,248	\$29,728,710	
	Gas Severance	\$859,778	\$947,426	
	Hazardous Waste Tax	\$10,987	\$15,433	
	In Lieu Property Taxes	\$31,992,849	\$31,070,284	
	Insurance Premium (fire protection)	\$9,244,767	\$9,014,143	
	License Tags (big trucks)	\$32,173,839	\$30,000,146	
	MV Rental Sales Tax	\$6,945,994	\$8,302,294	
	Oil Severance	\$6,240,653	\$9,498,671	
	Timber Severance	\$805,869	\$769,754	
	Use Tax (road, bridge, water, sewer)	\$49,293,758	\$16,478,793	
	Total Transfers	\$204,470,919	\$161,849,245	
Transfers Made to	Support Transportation			
Transfers Made to	Support Transportation	FY2021	FY2020	source
Transfers Made to	Support Transportation	FY2021	FY2020	source
Transfers Made to	Support Transportation Counties (designated road use)	FY2021 \$52,449,454	<b>FY2020</b> \$54,295,631	source Motor Fuel Taxes, Tag Fees
Transfers Made to	Counties (designated road use)	\$52,449,454	\$54,295,631	Motor Fuel Taxes, Tag Fees
Transfers Made to	Counties (designated road use) Dept. of Transportation	\$52,449,454 \$378,353,208	\$54,295,631 \$350,119,918	Motor Fuel Taxes, Tag Fees Motor Fuel Tax, Tag Fees
Transfers Made to	Counties (designated road use) Dept. of Transportation Four Lane Highway Project	\$52,449,454 \$378,353,208 \$37,919,392	\$54,295,631 \$350,119,918 \$31,818,466	Motor Fuel Taxes, Tag Fees Motor Fuel Tax, Tag Fees Tag Fees, Sales Tax
Transfers Made to	Counties (designated road use) Dept. of Transportation Four Lane Highway Project Municipalities (designated road use)	\$52,449,454 \$378,353,208 \$37,919,392 \$1,598,864	\$54,295,631 \$350,119,918 \$31,818,466 \$1,598,864	Motor Fuel Taxes, Tag Fees Motor Fuel Tax, Tag Fees Tag Fees, Sales Tax Motor Fuel Taxes
Transfers Made to	Counties (designated road use) Dept. of Transportation Four Lane Highway Project Municipalities (designated road use) Road Construction Bond Sinking Fund	\$52,449,454 \$378,353,208 \$37,919,392 \$1,598,864 \$36,000,000	\$54,295,631 \$350,119,918 \$31,818,466 \$1,598,864 \$31,196,265	Motor Fuel Taxes, Tag Fees Motor Fuel Tax, Tag Fees Tag Fees, Sales Tax Motor Fuel Taxes Gaming
Transfers Made to	Counties (designated road use) Dept. of Transportation Four Lane Highway Project Municipalities (designated road use) Road Construction Bond Sinking Fund State Aid Road	\$52,449,454 \$378,353,208 \$37,919,392 \$1,598,864 \$36,000,000 \$87,165,224	\$54,295,631 \$350,119,918 \$31,818,466 \$1,598,864 \$31,196,265 \$63,253,973	Motor Fuel Taxes, Tag Fees Motor Fuel Tax, Tag Fees Tag Fees, Sales Tax Motor Fuel Taxes Gaming Motor Fuel, Sales Tax, Tag Fees, Use Tax
Transfers Made to	Counties (designated road use) Dept. of Transportation Four Lane Highway Project Municipalities (designated road use) Road Construction Bond Sinking Fund State Aid Road State Highway Fund	\$52,449,454 \$378,353,208 \$37,919,392 \$1,598,864 \$36,000,000 \$87,165,224 \$5,270,641	\$54,295,631 \$350,119,918 \$31,818,466 \$1,598,864 \$31,196,265 \$63,253,973 \$3,054,047	Motor Fuel Taxes, Tag Fees Motor Fuel Tax, Tag Fees Tag Fees, Sales Tax Motor Fuel Taxes Gaming
Transfers Made to	Counties (designated road use) Dept. of Transportation Four Lane Highway Project Municipalities (designated road use) Road Construction Bond Sinking Fund State Aid Road	\$52,449,454 \$378,353,208 \$37,919,392 \$1,598,864 \$36,000,000 \$87,165,224	\$54,295,631 \$350,119,918 \$31,818,466 \$1,598,864 \$31,196,265 \$63,253,973	Motor Fuel Taxes, Tag Fees Motor Fuel Tax, Tag Fees Tag Fees, Sales Tax Motor Fuel Taxes Gaming Motor Fuel, Sales Tax, Tag Fees, Use Tax
	Counties (designated road use) Dept. of Transportation Four Lane Highway Project Municipalities (designated road use) Road Construction Bond Sinking Fund State Aid Road State Highway Fund <b>Total Transfers</b>	\$52,449,454 \$378,353,208 \$37,919,392 \$1,598,864 \$36,000,000 \$87,165,224 \$5,270,641	\$54,295,631 \$350,119,918 \$31,818,466 \$1,598,864 \$31,196,265 \$63,253,973 \$3,054,047	Motor Fuel Taxes, Tag Fees Motor Fuel Tax, Tag Fees Tag Fees, Sales Tax Motor Fuel Taxes Gaming Motor Fuel, Sales Tax, Tag Fees, Use Tax
	Counties (designated road use) Dept. of Transportation Four Lane Highway Project Municipalities (designated road use) Road Construction Bond Sinking Fund State Aid Road State Highway Fund	\$52,449,454 \$378,353,208 \$37,919,392 \$1,598,864 \$36,000,000 \$87,165,224 \$5,270,641 \$598,756,783	\$54,295,631 \$350,119,918 \$31,818,466 \$1,598,864 \$31,196,265 \$63,253,973 \$3,054,047	Motor Fuel Taxes, Tag Fees Motor Fuel Tax, Tag Fees Tag Fees, Sales Tax Motor Fuel Taxes Gaming Motor Fuel, Sales Tax, Tag Fees, Use Tax
	Counties (designated road use) Dept. of Transportation Four Lane Highway Project Municipalities (designated road use) Road Construction Bond Sinking Fund State Aid Road State Highway Fund <b>Total Transfers</b>	\$52,449,454 \$378,353,208 \$37,919,392 \$1,598,864 \$36,000,000 \$87,165,224 \$5,270,641	\$54,295,631 \$350,119,918 \$31,818,466 \$1,598,864 \$31,196,265 \$63,253,973 \$3,054,047	Motor Fuel Taxes, Tag Fees Motor Fuel Tax, Tag Fees Tag Fees, Sales Tax Motor Fuel Taxes Gaming Motor Fuel, Sales Tax, Tag Fees, Use Tax
	Counties (designated road use) Dept. of Transportation Four Lane Highway Project Municipalities (designated road use) Road Construction Bond Sinking Fund State Aid Road State Highway Fund <b>Total Transfers</b> Support Education	\$52,449,454 \$378,353,208 \$37,919,392 \$1,598,864 \$36,000,000 \$87,165,224 \$5,270,641 \$598,756,783	\$54,295,631 \$350,119,918 \$31,818,466 \$1,598,864 \$31,196,265 \$63,253,973 \$3,054,047 \$535,337,164	Motor Fuel Taxes, Tag Fees Motor Fuel Tax, Tag Fees Tag Fees, Sales Tax Motor Fuel Taxes Gaming Motor Fuel, Sales Tax, Tag Fees, Use Tax Gaming
	Counties (designated road use) Dept. of Transportation Four Lane Highway Project Municipalities (designated road use) Road Construction Bond Sinking Fund State Aid Road State Highway Fund <b>Total Transfers</b>	\$52,449,454 \$378,353,208 \$37,919,392 \$1,598,864 \$36,000,000 \$87,165,224 \$5,270,641 \$598,756,783	\$54,295,631 \$350,119,918 \$31,818,466 \$1,598,864 \$31,196,265 \$63,253,973 \$3,054,047 \$535,337,164	Motor Fuel Taxes, Tag Fees Motor Fuel Tax, Tag Fees Tag Fees, Sales Tax Motor Fuel Taxes Gaming Motor Fuel, Sales Tax, Tag Fees, Use Tax Gaming
	Counties (designated road use) Dept. of Transportation Four Lane Highway Project Municipalities (designated road use) Road Construction Bond Sinking Fund State Aid Road State Highway Fund <b>Total Transfers</b> Support Education	\$52,449,454 \$378,353,208 \$37,919,392 \$1,598,864 \$36,000,000 \$87,165,224 \$5,270,641 \$598,756,783 FY2021	\$54,295,631 \$350,119,918 \$31,818,466 \$1,598,864 \$31,196,265 \$63,253,973 \$3,054,047 \$535,337,164 FY2020	Motor Fuel Taxes, Tag Fees Motor Fuel Tax, Tag Fees Tag Fees, Sales Tax Motor Fuel Taxes Gaming Motor Fuel, Sales Tax, Tag Fees, Use Tax Gaming
	Counties (designated road use) Dept. of Transportation Four Lane Highway Project Municipalities (designated road use) Road Construction Bond Sinking Fund State Aid Road State Highway Fund <b>Total Transfers</b> <b>Support Education</b> Department of Education (Support Teachers) Education Enhancement	\$52,449,454 \$378,353,208 \$37,919,392 \$1,598,864 \$36,000,000 \$87,165,224 \$5,270,641 \$598,756,783 FY2021 \$48,720 \$420,268,223	\$54,295,631 \$350,119,918 \$31,818,466 \$1,598,864 \$31,196,265 \$63,253,973 \$3,054,047 \$535,337,164 FY2020 \$42,456 \$359,340,138	Motor Fuel Taxes, Tag Fees Motor Fuel Tax, Tag Fees Tag Fees, Sales Tax Motor Fuel Taxes Gaming Motor Fuel, Sales Tax, Tag Fees, Use Tax Gaming <b>source</b> Specialty Plate Sales Tax, Use Tax
	Counties (designated road use) Dept. of Transportation Four Lane Highway Project Municipalities (designated road use) Road Construction Bond Sinking Fund State Aid Road State Highway Fund <b>Total Transfers</b> Support Education Department of Education (Support Teachers) Education Enhancement Educational Trust	\$52,449,454 \$378,353,208 \$37,919,392 \$1,598,864 \$36,000,000 \$87,165,224 \$5,270,641 \$598,756,783 FY2021 \$48,720 \$420,268,223 \$16,196	\$54,295,631 \$350,119,918 \$31,818,466 \$1,598,864 \$31,196,265 \$63,253,973 \$3,054,047 \$535,337,164 FY2020 \$42,456 \$359,340,138 \$17,410	Motor Fuel Taxes, Tag Fees Motor Fuel Tax, Tag Fees Tag Fees, Sales Tax Motor Fuel Taxes Gaming Motor Fuel, Sales Tax, Tag Fees, Use Tax Gaming <b>source</b> Specialty Plate Sales Tax, Use Tax Individual Income Tax
	Counties (designated road use) Dept. of Transportation Four Lane Highway Project Municipalities (designated road use) Road Construction Bond Sinking Fund State Aid Road State Highway Fund <b>Total Transfers</b> <b>Support Education</b> Department of Education (Support Teachers) Education Enhancement Educational Trust Public School Building Fund	\$52,449,454 \$378,353,208 \$37,919,392 \$1,598,864 \$36,000,000 \$87,165,224 \$5,270,641 \$598,756,783 FY2021 \$48,720 \$420,268,223 \$16,196 \$19,999,992	\$54,295,631 \$350,119,918 \$31,818,466 \$1,598,864 \$31,196,265 \$63,253,973 \$3,054,047 \$535,337,164 <b>FY2020</b> \$42,456 \$359,340,138 \$17,410 \$19,999,992	Motor Fuel Taxes, Tag Fees Motor Fuel Tax, Tag Fees Tag Fees, Sales Tax Motor Fuel Taxes Gaming Motor Fuel, Sales Tax, Tag Fees, Use Tax Gaming <b>source</b> Specialty Plate Sales Tax, Use Tax Individual Income Tax Sales Tax
	Counties (designated road use) Dept. of Transportation Four Lane Highway Project Municipalities (designated road use) Road Construction Bond Sinking Fund State Aid Road State Highway Fund <b>Total Transfers</b> <b>Support Education</b> Department of Education (Support Teachers) Education Enhancement Educational Trust Public School Building Fund School Ad Valorem Reduction Fund	\$52,449,454 \$378,353,208 \$37,919,392 \$1,598,864 \$36,000,000 \$87,165,224 \$5,270,641 \$598,756,783 FY2021 \$48,720 \$420,268,223 \$16,196 \$19,999,992 \$46,000,000	\$54,295,631 \$350,119,918 \$31,818,466 \$1,598,864 \$31,196,265 \$63,253,973 \$3,054,047 \$535,337,164 <b>FY2020</b> \$42,456 \$359,340,138 \$17,410 \$19,999,992 \$46,000,000	Motor Fuel Taxes, Tag Fees Motor Fuel Tax, Tag Fees Tag Fees, Sales Tax Motor Fuel Taxes Gaming Motor Fuel, Sales Tax, Tag Fees, Use Tax Gaming source Specialty Plate Sales Tax, Use Tax Individual Income Tax Sales Tax Sales Tax, Use Tax
	Counties (designated road use) Dept. of Transportation Four Lane Highway Project Municipalities (designated road use) Road Construction Bond Sinking Fund State Aid Road State Highway Fund <b>Total Transfers</b> <b>Support Education</b> Department of Education (Support Teachers) Education Enhancement Educational Trust Public School Building Fund School Ad Valorem Reduction Fund TVA in Lieu Schools Allocation	\$52,449,454 \$378,353,208 \$37,919,392 \$1,598,864 \$36,000,000 \$87,165,224 \$5,270,641 \$598,756,783 FY2021 \$48,720 \$420,268,223 \$16,196 \$19,999,992 \$46,000,000 \$5,465,896	\$54,295,631 \$350,119,918 \$31,818,466 \$1,598,864 \$31,196,265 \$63,253,973 \$3,054,047 \$535,337,164 <b>FY2020</b> \$42,456 \$359,340,138 \$17,410 \$19,999,992 \$46,000,000 \$5,286,565	Motor Fuel Taxes, Tag Fees Motor Fuel Tax, Tag Fees Tag Fees, Sales Tax Motor Fuel Taxes Gaming Motor Fuel, Sales Tax, Tag Fees, Use Tax Gaming <b>source</b> Specialty Plate Sales Tax, Use Tax Individual Income Tax Sales Tax
	Counties (designated road use) Dept. of Transportation Four Lane Highway Project Municipalities (designated road use) Road Construction Bond Sinking Fund State Aid Road State Highway Fund <b>Total Transfers</b> <b>Support Education</b> Department of Education (Support Teachers) Education Enhancement Educational Trust Public School Building Fund School Ad Valorem Reduction Fund	\$52,449,454 \$378,353,208 \$37,919,392 \$1,598,864 \$36,000,000 \$87,165,224 \$5,270,641 \$598,756,783 FY2021 \$48,720 \$420,268,223 \$16,196 \$19,999,992 \$46,000,000	\$54,295,631 \$350,119,918 \$31,818,466 \$1,598,864 \$31,196,265 \$63,253,973 \$3,054,047 \$535,337,164 <b>FY2020</b> \$42,456 \$359,340,138 \$17,410 \$19,999,992 \$46,000,000	Motor Fuel Taxes, Tag Fees Motor Fuel Tax, Tag Fees Tag Fees, Sales Tax Motor Fuel Taxes Gaming Motor Fuel, Sales Tax, Tag Fees, Use Tax Gaming source Specialty Plate Sales Tax, Use Tax Individual Income Tax Sales Tax Sales Tax, Use Tax
	Counties (designated road use) Dept. of Transportation Four Lane Highway Project Municipalities (designated road use) Road Construction Bond Sinking Fund State Aid Road State Highway Fund <b>Total Transfers</b> <b>Support Education</b> Department of Education (Support Teachers) Education Enhancement Educational Trust Public School Building Fund School Ad Valorem Reduction Fund TVA in Lieu Schools Allocation	\$52,449,454 \$378,353,208 \$37,919,392 \$1,598,864 \$36,000,000 \$87,165,224 \$5,270,641 \$598,756,783 FY2021 \$48,720 \$420,268,223 \$16,196 \$19,999,992 \$46,000,000 \$5,465,896	\$54,295,631 \$350,119,918 \$31,818,466 \$1,598,864 \$31,196,265 \$63,253,973 \$3,054,047 \$535,337,164 <b>FY2020</b> \$42,456 \$359,340,138 \$17,410 \$19,999,992 \$46,000,000 \$5,286,565	Motor Fuel Taxes, Tag Fees Motor Fuel Tax, Tag Fees Tag Fees, Sales Tax Motor Fuel Taxes Gaming Motor Fuel, Sales Tax, Tag Fees, Use Tax Gaming source Specialty Plate Sales Tax, Use Tax Individual Income Tax Sales Tax Sales Tax, Use Tax
Transfers Made to	Counties (designated road use) Dept. of Transportation Four Lane Highway Project Municipalities (designated road use) Road Construction Bond Sinking Fund State Aid Road State Highway Fund <b>Total Transfers</b> <b>Support Education</b> Department of Education (Support Teachers) Education Enhancement Educational Trust Public School Building Fund School Ad Valorem Reduction Fund TVA in Lieu Schools Allocation <b>Total Transfers</b>	\$52,449,454 \$378,353,208 \$37,919,392 \$1,598,864 \$36,000,000 \$87,165,224 \$5,270,641 \$598,756,783 FY2021 \$48,720 \$420,268,223 \$16,196 \$19,999,992 \$46,000,000 \$5,465,896 \$491,799,027	\$54,295,631 \$350,119,918 \$31,818,466 \$1,598,864 \$31,196,265 \$63,253,973 \$3,054,047 \$535,337,164 <b>FY2020</b> \$42,456 \$359,340,138 \$17,410 \$19,999,992 \$46,000,000 \$5,286,565	Motor Fuel Taxes, Tag Fees Motor Fuel Tax, Tag Fees Tag Fees, Sales Tax Motor Fuel Taxes Gaming Motor Fuel, Sales Tax, Tag Fees, Use Tax Gaming source Specialty Plate Sales Tax, Use Tax Individual Income Tax Sales Tax Sales Tax, Use Tax
Transfers Made to	Counties (designated road use) Dept. of Transportation Four Lane Highway Project Municipalities (designated road use) Road Construction Bond Sinking Fund State Aid Road State Highway Fund <b>Total Transfers</b> <b>Support Education</b> Department of Education (Support Teachers) Education Enhancement Educational Trust Public School Building Fund School Ad Valorem Reduction Fund TVA in Lieu Schools Allocation	\$52,449,454 \$378,353,208 \$37,919,392 \$1,598,864 \$36,000,000 \$87,165,224 \$5,270,641 \$598,756,783 FY2021 \$48,720 \$420,268,223 \$16,196 \$19,999,992 \$46,000,000 \$5,465,896 \$491,799,027	\$54,295,631 \$350,119,918 \$31,818,466 \$1,598,864 \$31,196,265 \$63,253,973 \$3,054,047 \$535,337,164 <b>FY2020</b> \$42,456 \$359,340,138 \$17,410 \$19,999,992 \$46,000,000 \$5,286,565	Motor Fuel Taxes, Tag Fees Motor Fuel Tax, Tag Fees Tag Fees, Sales Tax Motor Fuel Taxes Gaming Motor Fuel, Sales Tax, Tag Fees, Use Tax Gaming source Specialty Plate Sales Tax, Use Tax Individual Income Tax Sales Tax Sales Tax, Use Tax
Transfers Made to	Counties (designated road use) Dept. of Transportation Four Lane Highway Project Municipalities (designated road use) Road Construction Bond Sinking Fund State Aid Road State Highway Fund <b>Total Transfers</b> <b>Support Education</b> Department of Education (Support Teachers) Education Enhancement Educational Trust Public School Building Fund School Ad Valorem Reduction Fund TVA in Lieu Schools Allocation <b>Total Transfers</b>	\$52,449,454 \$378,353,208 \$37,919,392 \$1,598,864 \$36,000,000 \$87,165,224 \$5,270,641 \$598,756,783 FY2021 \$48,720 \$420,268,223 \$16,196 \$19,999,992 \$46,000,000 \$5,465,896 \$491,799,027 it)	\$54,295,631 \$350,119,918 \$31,818,466 \$1,598,864 \$31,196,265 \$63,253,973 \$3,054,047 \$535,337,164 <b>FY2020</b> \$42,456 \$359,340,138 \$17,410 \$19,999,992 \$46,000,000 \$5,286,565 \$430,686,561	Motor Fuel Taxes, Tag Fees Motor Fuel Tax, Tag Fees Tag Fees, Sales Tax Motor Fuel Taxes Gaming Motor Fuel, Sales Tax, Tag Fees, Use Tax Gaming source Specialty Plate Sales Tax, Use Tax Individual Income Tax Sales Tax Sales Tax, Use Tax
Transfers Made to	Counties (designated road use) Dept. of Transportation Four Lane Highway Project Municipalities (designated road use) Road Construction Bond Sinking Fund State Aid Road State Highway Fund <b>Total Transfers</b> <b>Support Education</b> Department of Education (Support Teachers) Education Enhancement Educational Trust Public School Building Fund School Ad Valorem Reduction Fund TVA in Lieu Schools Allocation <b>Total Transfers</b>	\$52,449,454 \$378,353,208 \$37,919,392 \$1,598,864 \$36,000,000 \$87,165,224 \$5,270,641 \$598,756,783 FY2021 \$48,720 \$420,268,223 \$16,196 \$19,999,992 \$46,000,000 \$5,465,896 \$491,799,027	\$54,295,631 \$350,119,918 \$31,818,466 \$1,598,864 \$31,196,265 \$63,253,973 \$3,054,047 \$535,337,164 <b>FY2020</b> \$42,456 \$359,340,138 \$17,410 \$19,999,992 \$46,000,000 \$5,286,565	Motor Fuel Taxes, Tag Fees Motor Fuel Tax, Tag Fees Tag Fees, Sales Tax Motor Fuel Taxes Gaming Motor Fuel, Sales Tax, Tag Fees, Use Tax Gaming source Specialty Plate Sales Tax, Use Tax Individual Income Tax Sales Tax Sales Tax, Use Tax
Transfers Made to	Counties (designated road use) Dept. of Transportation Four Lane Highway Project Municipalities (designated road use) Road Construction Bond Sinking Fund State Aid Road State Highway Fund <b>Total Transfers</b> <b>Support Education</b> Department of Education (Support Teachers) Education Enhancement Educational Trust Public School Building Fund School Ad Valorem Reduction Fund TVA in Lieu Schools Allocation <b>Total Transfers</b>	\$52,449,454 \$378,353,208 \$37,919,392 \$1,598,864 \$36,000,000 \$87,165,224 \$5,270,641 \$598,756,783 FY2021 \$48,720 \$420,268,223 \$16,196 \$19,999,992 \$46,000,000 \$5,465,896 \$491,799,027 it)	\$54,295,631 \$350,119,918 \$31,818,466 \$1,598,864 \$31,196,265 \$63,253,973 \$3,054,047 \$535,337,164 <b>FY2020</b> \$42,456 \$359,340,138 \$17,410 \$19,999,992 \$46,000,000 \$5,286,565 \$430,686,561	Motor Fuel Taxes, Tag Fees Motor Fuel Tax, Tag Fees Tag Fees, Sales Tax Motor Fuel Taxes Gaming Motor Fuel, Sales Tax, Tag Fees, Use Tax Gaming <b>source</b> Specialty Plate Sales Tax, Use Tax Individual Income Tax Sales Tax Sales Tax, Use Tax Property Tax
Transfers Made to	Counties (designated road use) Dept. of Transportation Four Lane Highway Project Municipalities (designated road use) Road Construction Bond Sinking Fund State Aid Road State Highway Fund <b>Total Transfers</b> <b>Support Education</b> Department of Education (Support Teachers) Education Enhancement Educational Trust Public School Building Fund School Ad Valorem Reduction Fund TVA in Lieu Schools Allocation <b>Total Transfers</b>	\$52,449,454 \$378,353,208 \$37,919,392 \$1,598,864 \$36,000,000 \$87,165,224 \$5,270,641 \$598,756,783 FY2021 \$48,720 \$420,268,223 \$16,196 \$19,999,992 \$46,000,000 \$5,465,896 \$491,799,027 it)	\$54,295,631 \$350,119,918 \$31,818,466 \$1,598,864 \$31,196,265 \$63,253,973 \$3,054,047 \$535,337,164 <b>FY2020</b> \$42,456 \$359,340,138 \$17,410 \$19,999,992 \$46,000,000 \$5,286,565 \$430,686,561	Motor Fuel Taxes, Tag Fees Motor Fuel Tax, Tag Fees Tag Fees, Sales Tax Motor Fuel Taxes Gaming Motor Fuel, Sales Tax, Tag Fees, Use Tax Gaming <b>source</b> Specialty Plate Sales Tax, Use Tax Individual Income Tax Sales Tax Sales Tax, Use Tax Property Tax
Transfers Made to	Counties (designated road use) Dept. of Transportation Four Lane Highway Project Municipalities (designated road use) Road Construction Bond Sinking Fund State Aid Road State Aid Road State Highway Fund <b>Total Transfers</b> <b>Support Education</b> Department of Education (Support Teachers) Education Enhancement Educational Trust Public School Building Fund School Ad Valorem Reduction Fund TVA in Lieu Schools Allocation <b>Total Transfers</b> Ad Valorem Reduction Fund (Vehicle Tag Cred	\$52,449,454 \$378,353,208 \$37,919,392 \$1,598,864 \$36,000,000 \$87,165,224 \$5,270,641 \$598,756,783 FY2021 \$48,720 \$420,268,223 \$16,196 \$19,999,992 \$46,000,000 \$5,465,896 \$491,799,027 it) FY2021	\$54,295,631 \$350,119,918 \$31,818,466 \$1,598,864 \$31,196,265 \$63,253,973 \$3,054,047 \$535,337,164 <b>FY2020</b> \$42,456 \$359,340,138 \$17,410 \$19,999,992 \$46,000,000 \$5,286,565 \$430,686,561 <b>FY 2020</b>	Motor Fuel Taxes, Tag Fees Motor Fuel Tax, Tag Fees Tag Fees, Sales Tax Motor Fuel Taxes Gaming Motor Fuel, Sales Tax, Tag Fees, Use Tax Gaming <b>source</b> Specialty Plate Sales Tax, Use Tax Individual Income Tax Sales Tax Sales Tax Jases Tax, Use Tax Property Tax

Reimbursement Payments to Counties

Tag Credit Percentage

6.50%

\$260,637,097

\$227,971,701

5.0%

# Sales Tax

Sales Tax Summary	page 20
Special Tax Collections	page 21
Diversions/Transfers to Cities	page 22
City Utility Tax	page 24
Motor Vehicle Rental Tax	page 24
Classification of Sales by Industry Groups	page 25
Sales and Tax by Industry and City	page 32
Sales and Tax by Industry and County	page 74

#### Sales Tax Supports the General Fund, Education, Municipalities, and Special Funds

All sales of tangible personal property in the State of Mississippi are subject to the regular retail trade rate of sales tax (7%) unless law exempts the item or provides a reduced rate of tax for an item. The tax is based on gross proceeds of sales or gross income, depending on the type of business. Additionally, many services are subject to sales tax. Installation labor is taxable when connected to the sale of tangible personal property.

Each month, the DOR distributes and transfers the sales tax collected during the prior month to various Treasury Funds. The State General Fund receives the largest portion; however, Sales Tax is also an important revenue source for Municipal Governments and for Education in our state. Money transferred to the Motor Vehicle Ad Valorem Reduction Fund is used to reimburse the counties for the credit on motor vehicle license plates annually provided to each vehicle owner.

Sales Tax Transfers	FY 2021	FY 2020	Change
General Fund	\$2,244,361,161	\$2,156,122,116	4.09%
Municipalities	\$497,467,326	\$447,361,249	11.20%
Education Enhancement Fund	\$347,945,691	\$311,672,240	11.64%
MV Ad Valorem Reduction	\$224,548,156	\$194,179,899	15.64%
School Ad Valorem	\$42,000,000	\$42,000,000	0.00%
Public School Building	\$19,999,992	\$19,999,992	0.00%
State Aid Road	\$3,000,000	\$3,000,000	0.00%
Motor Vehicle Rental Sales Tax	\$6,945,994	\$8,302,294	-16.34%
Four-Lane Construction	\$18,493,615	\$14,132,449	30.86%
MS Fair Commission	\$134,767	\$549,882	-75.49%
MS Dept. of Agriculture	\$461,049	\$317,320	45.29%
Airport Parking	\$390,731	\$863,782	-54.77%
Capitol Complex Improvement Fund	\$8,964,663	\$5,505,621	62.83%
Telecommunications	\$5,446,872	\$6,422,657	-15.19%
Incentive Fund, Economic Development	\$994,163	\$1,053,822	-5.66%
Incentive Fund, MDA	\$0	\$0	0.00%
Incentive Fund -Tourism	\$8,324,837	\$7,677,228	8.44%
MS Development Authority Tourism Advertising Fund	\$7,299,737	\$3,190,393	128.80%
Job Training Grant, MDA	\$1,800,000	\$1,800,000	0.00%

#### **Total Sales Tax Transfers**

\$3,438,578,755 \$3,224,150,941

6.65%

State General Fund 65%	Municipalities (City Diversion) 14% MVAR 1% 7% 1%
<ul> <li>State General Fund</li> <li>Municipalities (City Diversion)</li> <li>Other Special Funds</li> </ul>	<ul> <li>Education Funds</li> <li>Transportation</li> <li>Motor Vehicle Ad Valorem Tax Reduction Fund</li> </ul>

"There is hereby levied and assessed, and shall be collected, privilege taxes for the privilege of engaging or continuing in business or doing business within this state to be determined by the application of rates against gross proceeds of sales or gross income or values..." MCA § 27-65-13

### **Transfer to Cities and Counties from Special Tax Collections**

Most Special Taxes are imposed on the gross receipts of hotels, motels, restaurants and/or bars within certain cities or counties; however, the cities of Jackson and Tupelo impose a tax on retail sales and services subject to the general rate of state sales tax with certain exceptions. Revenues are dedicated to certain purposes as authorized by the enacting legislation and the tax rates vary by location. All special taxes are in addition to the regular Sales Tax. More information about these taxes can be found by visiting our website.

City or County	FY 2021	FY 2020	Change	City or County	FY 2021	FY 2020	Change
Aberdeen Special Tax	\$86,855	\$77,055	12.72%	Magee Special Tax	\$318,741	\$295,210	7.97%
Adams County Convention	\$1,148,226	\$1,170,239	-1.88%	McComb Special Tax	\$259,897	\$227,560	14.21%
Baldwyn Special Tax	\$167,947	\$154,700	8.56%	Meridian Special Tax	\$2,975,871	\$2,779,298	7.07%
Batesville Tourism and Economic Dev.	\$1,341,583	\$1,241,230	8.08%	Montgomery County Coliseum & Tourism	\$135,136	\$123,466	9.45%
Bay Springs Special Tax	\$2,756	\$1,930	42.78%	Moss Point Special Tax	\$286,311	\$282,734	1.26%
Booneville Special Tax	\$449,568	\$397,729	13.03%	MS Gulf Coast Convention & Visitors Bur.	\$4,739,079	\$3,924,742	20.75%
Brandon Special Tax	\$1,339,392	\$1,216,261	10.12%	Natchez Special Tax (occupancy)	\$304,889	\$337,973	-9.79%
Brookhaven Special Tax	\$115,819	\$139,371	-16.90%	New Albany Special Tax	\$953,910	\$921,738	3.49%
Byhalia Tourism, Parks & Recreation	\$16,955	\$7,431	128.18%	Newton Special Tax (occupancy)	\$12,278	\$11,418	7.53%
Byram Special Tax	\$65,731	\$66,052	-0.49%	N. Carrollton Tourism, Parks & Econ. Dev. Tax	\$12,729	\$2,849	346.86%
Canton Tourist & Convention	\$742,441	\$589,273	25.99%	Ocean Springs Hotel Tax	\$70,996	\$50,934	39.39%
Carrollton Special Tax	\$3,343	\$4	n/a	Ocean Springs Restaurant Tax	\$1,666,951	\$1,404,074	18.72%
Carthage Special Tax	\$399,963	\$329,555	21.36%	Oxford Stadium Tax	\$3,226,293	\$3,078,392	4.80%
Charleston Special Tax	\$76,138	\$11	n/a	Oxford Tourism	\$308,084	\$396,536	-22.31%
Cleveland Special Tax	\$1,100,903	\$980,507	12.28%	Pascagoula Special Tax	\$1,240,961	\$1,327,008	-6.48%
Clinton Special Tax	\$271,161	\$311,322	-12.90%	Pearl Special Tax	\$2,141,655	\$2,392,271	-10.48%
Coahoma County Special Tax	\$365,023	\$394,601	-7.50%	Philadelphia Tourism	\$84,269	\$82,641	1.97%
Columbia Special Tax	\$941,536	\$652,062	44.39%	Picayune Special Tax	\$555,562	\$492,551	12.79%
Columbus Tourism	\$2,251,571	\$2,168,131	3.85%	Pontotoc Special Tax	\$537,349	\$469,402	14.48%
Como Special Tax	\$76,087	\$73,831	3.06%	Rankin County Special Tax	\$789,616	\$911,261	-13.35%
Como Special Tax (Occupancy)	\$246	\$453	-45.64%	Richland Special Tax	\$505,789	\$508,686	-0.57%
Corinth Tourism	\$1,373,192	\$1,353,736	1.44%	Ridgeland Special Tax	\$1,678,205	\$1,611,984	4.11%
Desoto County Special Tax	\$10,766,595	\$9,675,989	11.27%	Ripley Special Tax	\$361,707	\$328,274	10.18%
Florence Special Tax	\$330,128	\$333,944	-1.14%	Sardis Special Tax	\$144,010	\$126,081	14.22%
Flowood Special Tax	\$3,038,360	\$2,827,908	7.44%	Senatobia Special Tax	\$600,026	\$513,071	16.95%
Flowood Conference Center Tax	\$440,993	\$148,014	197.94%	Southaven Special Tax	\$2,356,311	\$2,135,478	10.34%
Fulton Special Tax	\$63,217	\$60,382	4.70%	Starkville Sp. Tx. Restaurant Parks & Rec.	\$1,127,888	\$709,540	58.96%
Greenwood Tourism Commission	\$532,321	\$511,593	4.05%	Starkville Sp. Tx. Hotel Parks & Recreation	\$102,629	\$117,241	-12.46%
Grenada Tourism	\$1,023,496	\$972,107	5.29%	Starkville Tourism and Convention Tax	\$2,224,373	\$2,074,303	7.23%
Harrison County Coliseum-Convention Ctr	\$4,612,996	\$3,971,356	16.16%	Starkville-Oktibbeha Tourism	\$194,004	\$318,338	-39.06%
Hattiesburg Special Tax	\$9,321,718	\$8,524,153	9.36%	Stone County Special Tax	\$529,080	\$442,892	19.46%
Hernando Tourism	\$33,250	\$35,293	-5.79%	Tishomingo County Promotion Tax	\$16,015	\$17,004	-5.82%
Holly Springs Tourism	\$325,428	\$320,149	1.65%	Tunica County Special Tax	\$1,111,379	\$1,411,419	-21.26%
Horn Lake Special Tax (occupancy)	\$317,476	\$305,896	3.79%	Tupelo Convention & Tourism Promotion	\$4,630,075	\$4,584,467	0.99%
Houston Special Tax	\$250,668	\$215,624	16.25%	Tupelo Water Facilities	\$3,891,906	\$3,576,545	8.82%
Indianola Tourism Commission	\$502,446	\$477,719	5.18%	Vaiden Special Tax	\$6,451	\$15,663	-58.82%
Jackson (city) Convention Center	\$3,974,563	\$4,252,549	-6.54%	Vicksburg Special Tax	\$2,225,089	\$2,325,188	-4.30%
Jackson (city) Infrastructure	\$15,414,899	\$14,550,921	5.94%	Warren County Tourism	\$1,210,016	\$1,228,143	-1.48%
Jackson (city) Tourism	\$3,139,838	\$3,365,530	-6.71%	Washington County Board of Sup.	\$224,178	\$241,793	-7.28%
Kosciusko Tourist Promotion	\$32,922	\$33,157	-0.71%	Washington County Tourist Promotion	\$759,955	\$693,482	9.59%
Lauderdale County Tourism	\$676,032	\$704,962	-4.10%	Waynesboro Special Tax	\$223,085	\$165,598	34.72%
Laurel Special Tax	\$1,966,311	\$1,825,272	7.73%	West Point Special Tax	\$316,024	\$294,452	7.33%
Lexington Special Tax	\$43,440	\$18,541	134.29%	West Point-Clay County Special Tax	\$316,022	\$294,450	7.33%
Louisville Special Tax	\$52,982	\$39,514	34.08%	Winona Special Tax	\$188,176	\$173,889	8.22%
Lowndes County Special Tax	\$25,883	\$24,630	5.09%	Yazoo County Special Tax	\$590,101	\$517,825	13.96%

Total Special Tax Transfers

\$115,375,467 \$108,458,551 6.38%

### Diversions To Cities from Sales Tax Collections FY 2021 Compared with FY 2020

Diversions	s to cities if	UIII Sale		ections FT 2021 C	ompareu w		120
City	FY2021	FY2020	Change	City	FY2021	FY2020	Change
Abbeville	\$62,595	\$53,270	17.50%	Duncan	\$7,745	\$5,269	46.99%
Aberdeen	\$871,048	\$840,387	3.65%	Durant	\$411,737	\$415,561	-0.92%
Ackerman	\$316,470	\$291,591	8.53%	East Mississippi CC	\$1,228	\$1,970	-37.63%
Alcorn State Univ.	\$4,360	\$3,561	22.45%	Ecru	\$171,403	\$164,398	4.26%
Algoma	\$53,926	\$50,054	7.74%	Eden	\$2,282	\$3,228	-29.30%
Alligator	\$2,109	\$2,090	0.90%	Edwards	\$76,957	\$73,532	4.66%
Amory	\$2,345,692	\$2,002,739	17.12%	Ellisville	\$1,235,156	\$1,048,724	17.78%
	\$2,345,072	\$20,054	-9.16%	Enterprise	\$70,191	\$66,848	5.00%
Anguilla			8.42%	Ethel	\$29,104		8.89%
Arcola	\$13,241	\$12,213				\$26,727	
Artesia	\$30,430	\$32,754	-7.10%	Eupora	\$469,751	\$404,778	16.05%
Ashland	\$153,133	\$153,311	-0.12%	Falcon	\$965	\$930	3.79%
Baldwyn	\$534,989	\$518,264	3.23%	Falkner	\$71,959	\$65,962	9.09%
Bassfield	\$161,575	\$149,484	8.09%	Farmington	\$62,101	\$69,032	-10.04%
Batesville	\$5,346,584	\$4,637,680	15.29%	Fayette	\$182,483	\$199,193	-8.39%
Bay Springs	\$791,627	\$709,164	11.63%	Flora	\$410,877	\$352,227	16.65%
Bay St. Louis	\$1,880,695	\$1,661,988	13.16%	Florence	\$833,177	\$791,349	5.29%
Beaumont	\$107,837	\$109,201	-1.25%	Flowood	\$12,948,741	\$11,955,210	8.31%
Beauregard	\$4,540	\$3,784	19.98%	Forest	\$2,506,182	\$2,319,871	8.03%
Belmont	\$394,711	\$345,587	14.21%	French Camp	\$44,851	\$25,333	77.05%
Belzoni	\$420,125	\$393,761	6.70%	Friars Point	\$31,849	\$26,627	19.61%
Benoit	\$26,288	\$23,486	11.93%	Fulton	\$1,780,870	\$1,587,368	12.19%
Bentonia	\$122,520	\$124,604	-1.67%	Gattman	\$1,013	\$1,112	-8.84%
Beulah	\$3,052	\$3,108	-1.80%	Gautier	\$2,668,313	\$2,305,941	15.71%
Big Creek	\$2,848	\$2,821	0.96%	Georgetown	\$44,824	\$43,574	2.87%
Biloxi	\$12,117,247	\$11,851,679	2.24%	Glen	\$61,882	\$50,668	22.13%
Blue Mountain	\$149,499	\$124,593	19.99%	Glendora	\$3,094	\$3,295	-6.11%
Blue Springs	\$42,431	\$24,388	73.99%	Gloster	\$191,481	\$167,462	14.34%
Bolton			-3.37%	Golden			-2.62%
	\$163,615	\$169,314			\$40,133	\$41,214	
Booneville	\$2,256,441	\$1,965,649	14.79%	Goodman	\$46,804	\$48,554	-3.61%
Boyle	\$263,529	\$244,890	7.61%	Greenville	\$6,642,265	\$5,922,404	12.15%
Brandon	\$6,880,645	\$5,920,629	16.21%	Greenwood	\$5,117,631	\$4,618,812	10.80%
Braxton	\$11,385	\$15,092	-24.56%	Grenada	\$5,114,236	\$4,651,194	9.96%
Brookhaven	\$6,558,680	\$5,821,327	12.67%	Gulfport	\$26,195,663	\$22,502,966	16.41%
Brooksville	\$122,322	\$113,332	7.93%	Gunnison	\$8,797	\$7,923	11.02%
Bruce	\$566,977	\$478,388	18.52%	Guntown	\$220,644	\$202,033	9.21%
Bude	\$167,480	\$133,576	25.38%	Hatley	\$36,938	\$23,994	53.95%
Burnsville	\$183,698	\$176,011	4.37%	Hattiesburg	\$24,677,423	\$22,197,028	11.17%
Byhalia	\$962,916	\$938,361	2.62%	Hazlehurst	\$1,597,413	\$1,432,330	11.53%
Byram	\$3,427,996	\$3,038,257	12.83%	Heidelberg	\$178,603	\$171,733	4.00%
Caledonia	\$202,410	\$176,220	14.86%	Hernando	\$4,746,378	\$4,049,504	17.21%
Calhoun City	\$272,552	\$260,740	4.53%	Hickory	\$142,567	\$116,826	22.03%
Canton	\$3,559,685	\$3,003,571	18.52%	Hickory Flat	\$90,205	\$80,821	11.61%
Carrollton	\$66,498	\$56,402	17.90%	Hinds Jr. College	\$6,731	\$8,430	-20.15%
Carthage	\$1,989,389	\$1,766,693	12.61%	Hollandale	\$177,870	\$173,175	2.71%
Cary	\$10,663	\$11,228	-5.03%	Holly Springs	\$1,509,783	\$1,335,815	13.02%
Centreville	\$214,714	\$203,774	5.37%	Horn Lake	\$6,630,173	\$5,735,334	15.60%
Charleston	\$364,908	\$339,319	7.54%	Houlka	\$99,037	\$100,503	-1.46%
Chunky	\$6,675	\$7,072	-5.61%	Houston	\$1,302,880	\$1,132,715	15.02%
Clarksdale	\$2,897,362	\$2,644,651	9.56%	Indianola	\$2,062,036	\$1,873,609	10.06%
Cleveland	\$4,284,321	\$3,953,818	8.36%	Inverness	\$65,233	\$59,788	9.11%
Clinton	\$5,341,084	\$4,866,723	9.75%	Isola	\$21,790	\$22,702	-4.02%
Coahoma	\$4,766	\$5,069	-5.96%	Itta Bena	\$143,586	\$137,606	4.35%
Coahoma CC	\$546	\$1,358	-59.82%	luka	\$1,023,519	\$896,189	14.21%
Coffeeville	\$115,740	\$126,922	-8.81%	Jackson	\$28,826,709	\$27,058,014	6.54%
Coldwater	\$267,459	\$241,727	10.64%	Jonestown	\$40,637	\$39,934	1.76%
Collins	\$1,792,405	\$1,748,292	2.52%	Jumpertown	\$31,019	\$23,448	32.29%
Columbia	\$3,681,532	\$3,308,980	11.26%	Kilmichael	\$74,929	\$70,384	6.46%
Columbus	\$10,457,341	\$9,579,190	9.17%	Kosciusko	\$2,432,375	\$2,185,225	11.31%
Como	\$218,083	\$217,133	0.44%	Kossuth	\$55,161	\$45,292	21.79%
Corinth	\$7,116,883	\$6,387,480	11.42%	Lake	\$289,157	\$292,549	-1.16%
Courtland	\$12,224	\$12,993	-5.92%	Lambert	\$27,250	\$24,576	10.88%
Crawford	\$16,874	\$16,146	4.51%	Laurel	\$9,882,250	\$9,157,135	7.92%
Crenshaw	\$66,586	\$61,965	7.46%	Leakesville	\$454,306	\$349,805	29.87%
Crosby	\$8,060	\$9,262	-12.99%	Learned	\$13,028	\$10,926	19.25%
Crowder	\$8,060 \$23,907	\$9,262 \$22,662	-12.99% 5.49%	Leland	\$13,028 \$565,591	\$10,926 \$544,981	3.78%
Cruger	\$4,227 \$828 636	\$4,004 \$784,079	5.57%	Lena	\$23,767 \$384 347	\$22,760 \$381,871	4.42%
Crystal Springs	\$828,636	\$784,079	5.68%	Lexington	\$384,347	\$381,871	0.65%
D'Iberville	\$9,484,047	\$8,081,310	17.36%	Liberty	\$264,684	\$253,581	4.38%
D'Lo	\$9,993	\$14,158	-29.42%	Long Beach	\$1,847,499	\$1,556,871	18.67%
Decatur	\$160,436	\$151,332	6.02%	Louin	\$39,314	\$38,702	1.58%
DeKalb	\$191,496	\$193,134	-0.85%	Louise	\$18,782	\$20,737	-9.43%
Derma	\$108,214	\$109,336	-1.03%	Louisville	\$1,995,117	\$1,789,308	11.50%
Diamondhead	\$805,484	\$718,247	12.15%	Lucedale	\$2,780,023	\$2,368,643	17.37%
Doddsville	\$5,197	\$5,952	-12.67%	Lula	\$8,676	\$10,363	-16.28%
Drew	\$77,787	\$69,875	11.32%	Lumberton	\$188,684	\$168,721	11.83%
Duck Hill	\$38,366	\$40,747	-5.84%	Lyon	\$20,931	\$20,245	3.39%
Dumas	\$34,292	\$27,186	26.14%	Maben	\$93,432	\$92,171	1.37%
	÷= ·,=· =	,			÷·-,·	,	

"...18-1/2% of the total sales tax revenue collected during the preceding month...shall be allocated...to the municipality..." MCA §27-65-75

#### Diversions To Cities from Sales Tax Collections FY 2021 Compared with FY 2020

				ollections FY 2021 (			
City	FY2021 \$646,383	FY2020 \$593,496	Change 8.91%	City Ripley	FY2021 \$1,682,095	FY2020 \$1,454,366	Change 15.66%
Macon Madison	\$9,955,126	\$9,188,939	8.34%	Rolling Fork	\$452,508	\$390,606	15.85%
Magee	\$2,624,829	\$2,342,807	12.04%	Rosedale	\$107,285	\$110,338	-2.77%
Magnolia	\$529,573	\$518,895	2.06%	Roxie	\$42,412	\$37,789	12.23%
Mantachie	\$271,144	\$221,970	22.15%	Ruleville	\$294,720	\$248,108	18.79%
Mantee	\$30,432	\$25,167	20.92%	Sallis	\$6,350	\$8,324	-23.71%
Marietta	\$59,924	\$54,433	10.09%	Saltillo	\$1,049,225	\$956,813	9.66%
Marion	\$287,464	\$238,704	20.43%	Sandersville	\$127,466	\$152,351	-16.33%
Marks	\$184,494	\$168,322	9.61%	Sardis	\$367,328	\$323,411	13.58%
Mathiston	\$237,654	\$213,505	11.31%	Satartia	\$1,185	\$1,120	5.81%
Mayersville	\$6,933	\$7,965	-12.96%	Schlater	\$21,926	\$14,461	51.62%
McComb	\$6,111,372	\$5,570,790	9.70%	Scooba	\$84,046	\$85,222	-1.38%
McCool	\$3,083	\$3,307	-6.76%	Sebastopol	\$238,416	\$198,636	20.03%
McLain	\$56,445	\$49,442	14.16%	Seminary	\$193,545	\$172,931	11.92%
Meadville	\$148,408	\$133,187	11.43%	Senatobia	\$2,643,080	\$2,338,264	13.04%
Mendenhall	\$857,227	\$716,618	19.62%	Shannon	\$136,354	\$127,198	7.20%
Meridian	\$15,515,243	\$13,799,096	12.44%	Shaw	\$82,186	\$57,265	43.52%
Merigold	\$104,157	\$87,146	19.52%	Shelby	\$119,517	\$125,263	-4.59%
Metcalfe	\$10,461	\$10,356	1.02%	Sherman	\$618,350	\$490,171	26.15%
MS Gulf Coast CC	\$2,996	\$4,246	-29.44%	Shubuta	\$45,180	\$46,389	-2.61%
MS State University	\$248,008	\$401,372	-38.21%	Shuqualak	\$36,023	\$29,154	23.56%
MS Valley State Univ.	\$2,365	\$6,541	-63.83%	Sidon	\$4,434	\$4,438	-0.10%
Mize	\$89,703	\$94,118	-4.69%	Silver City	\$3,554	\$3,246	9.50%
Monticello	\$545,937	\$502,955	8.55%	Silver Creek	\$24,240	\$24,104	0.56%
Montrose	\$6,771	\$6,769	0.02%	Slate Springs	\$2,228	\$2,170	2.66%
Moorhead	\$100,435	\$88,708	13.22%	Sledge	\$17,520	\$16,526	6.01%
Morgan City	\$5,740	\$5,234	9.67%	Smithville	\$72,890	\$68,204	6.87%
Morton	\$545,370	\$471,991	15.55%	Snow Lake Shores	\$1,310	\$1,491	-12.18%
Moss Point	\$2,062,208	\$2,044,687	0.86%	Soso	\$116,813	\$123,413	-5.35%
Mound Bayou	\$61,102	\$48,197	26.78%	Southaven	\$16,552,399	\$14,638,832	13.07%
Mt. Olive	\$106,216	\$104,731	1.42%	Southwest MS CC	\$968	\$898	7.84%
Myrtle	\$53,678	\$50,789	5.69%	Starkville	\$7,887,023	\$7,244,669	8.87%
Natchez	\$5,356,101	\$5,009,531	6.92%	State Line	\$111,627	\$107,767	3.58%
Nettleton	\$503,762	\$414,486	21.54%	Stonewall	\$68,485	\$67,053	2.14%
New Albany	\$3,989,420	\$3,533,623	12.90%	Sturgis	\$26,258	\$29,140	-9.89%
New Augusta	\$149,130	\$135,464	10.09%	Summit	\$531,653	\$505,226	5.23%
New Hebron	\$86,139	\$77,938	10.52%	Sumner	\$37,488	\$35,034	7.00%
Newton	\$1,116,846	\$1,026,646	8.79%	Sumrall Sunflower	\$821,300	\$603,453	36.10% 47.63%
No. Carrollton	\$36,078	\$43,910	-17.83%		\$45,972	\$31,141	47.63%
Noxapater Oakland	\$98,363 \$80,510	\$94,043 \$79,503	4.59% 1.27%	Sylvarena Taylor	\$1,852 \$25,504	\$2,000 \$23,489	-7.41% 8.58%
Ocean Springs	\$6,062,338	\$79,503 \$5,411,723	12.02%	Taylorsville	\$292,191		6.97%
Okolona	\$309,973	\$295,429	4.92%	Tchula	\$72,956	\$273,152 \$64,267	13.52%
Olive Branch	\$13,309,082	\$11,550,066	4.92% 15.23%	Terry	\$255,861	\$260,351	-1.72%
Osyka	\$63,335	\$62,185	1.85%	Thaxton	\$39,265	\$44,017	-10.79%
Oxford	\$10,060,342	\$9,467,743	6.26%	Tishomingo	\$202,003	\$171,477	17.80%
Pace	\$5,621	\$4,852	15.84%	Toccopola	\$7,833	\$7,887	-0.69%
Pachuta	\$51,285	\$46,094	11.26%	Tremont	\$28,043	\$25,584	9.61%
Paden	\$1,234	\$1,982	-37.77%	Tunica	\$416,753	\$344,835	20.86%
Pascagoula	\$6,158,455	\$5,520,713	11.55%	Tupelo	\$23,604,023	\$21,091,088	11.91%
Pass Christian	\$1,784,647	\$1,590,710	12.19%	Tutwiler	\$70,138	\$64,741	8.34%
Paulding	\$450	\$565	-20.51%	Tylertown	\$683,704	\$633,870	7.86%
Pearl	\$12,263,017	\$10,836,355	13.17%	Union	\$321,289	\$297,340	8.05%
Pelahatchie	\$475,907	\$359,763	32.28%	Univ. of Mississippi	\$600,971	\$369,118	62.81%
Petal	\$3,248,884	\$2,843,249	14.27%	Utica	\$46,046	\$85,124	-45.91%
Philadelphia	\$4,750,362	\$4,336,611	9.54%	Vaiden	\$92,996	\$107,880	-13.80%
Picayune	\$5,523,201	\$4,897,314	12.78%	Vardaman	\$152,890	\$134,617	13.57%
Pickens	\$107,344	\$67,077	60.03%	Verona	\$266,495	\$251,750	5.86%
Pittsboro	\$19,152	\$20,007	-4.27%	Vicksburg	\$8,028,245	\$7,706,890	4.17%
Plantersville	\$79,260	\$87,305	-9.21%	Walls	\$128,540	\$107,815	19.22%
Polkville	\$26,167	\$16,876	55.05%	Walnut	\$308,683	\$258,843	19.25%
Pontotoc	\$3,483,421	\$2,607,379	33.60%	Walnut Grove	\$59,866	\$55,813	7.26%
Pope	\$68,085	\$56,012	21.55%	Walthall	\$38,337	\$35,997	6.50%
Poplarville	\$1,107,996	\$992,718	11.61%	Water Valley	\$543,752	\$497,909	9.21%
Port Gibson	\$338,477	\$350,271	-3.37%	Waveland	\$3,088,708	\$2,637,200	17.12%
Potts Camp	\$75,545	\$80,206	-5.81%	Waynesboro	\$2,283,582	\$2,152,734	6.08%
Prentiss	\$459,321	\$381,244	20.48%	Webb	\$82,261	\$79,742	3.16%
Puckett	\$119,912	\$108,597	10.42%	Weir	\$30,350	\$39,573	-23.31%
Purvis	\$1,147,022	\$926,277	23.83%	Wesson	\$185,005	\$167,531	10.43%
Quitman	\$639,967	\$581,399	10.07%	West	\$9,287	\$9,730	-4.55%
Raleigh	\$249,886	\$219,999	13.58%	West Point	\$2,605,375	\$2,354,465	10.66%
Raymond	\$256,241	\$237,479	7.90%	Wiggins	\$2,379,274	\$2,026,781	17.39%
Renova	\$67,246	\$54,495	23.40%	Winona	\$1,036,498	\$903,556	14.71%
Richland	\$6,798,303	\$6,372,143	6.69%	Winstonville	\$4,913	\$3,088	59.11%
Richton	\$388,299	\$347,537	11.73%	Woodland	\$139,364	\$72,911	91.14%
Ridgeland	\$14,668,101	\$13,134,227	11.68%	Woodville	\$325,058	\$322,078	0.93%
Rienzi	\$46,100	\$43,911	4.98%	Yazoo City	\$2,372,559	\$2,065,806	14.85%
				<b>T</b> ( )		6 4 40 4E 4 0 - 0	10.07**

Totals

\$497,467,581

\$448,451,252

This report is based on the month the tax revenue is transferred to and received by the municipality. Mississippi Department of Revenue Annual Report Fiscal Year 2021 10.93%

### **City Utility Tax Payments** Fiscal Year 2021

City	Amount	City	Amount	City	Amount
Abbeville	\$515	Hattiesburg	\$8,207	Picayune	\$12,092
Biloxi	\$54,699	Hollandale	\$3,561	Puckett	\$298
Centreville	\$879	Lake	\$654	Richton	\$1,805
Clinton	\$17,290	Laurel	\$20,403	Ridgeland	\$25,928
Coffeeville	\$1,051	Liberty	\$468	Shelby	\$1,720
Coldwater	\$1,722	McComb	\$13,868	Starkville	\$25,372
Columbus	\$29,997	Natchez	\$23,098	Sunflower	\$1,151
Ellisville	\$2,998	New Augusta	\$20	Tupelo	\$17,600
Forest	\$7,931	Newton	\$6,129	Waynesboro	\$7,859
Grenada	12,538	Oxford	\$31,157	Total Payments	\$331,009

"... there is hereby levied upon... all telephone or communication utilities as defined by Section 77-3-1 ... an additional tax of two per cent of the gross amount of revenue made and collected on local business from customers within the corporate limits of any municipality..." MCA § 21-33-203

### Motor Vehicle Rental Tax Diversions Fiscal Year 2021

County	Amount	County	Amount	County	Amount
Adams	\$114,667	Jackson	\$203,771	Panola	*
Alcorn	*	Jones	\$176,161	Pearl River	\$82,824
Bolivar	*	Lafayette	\$162,505	Pike	\$46,936
Chickasaw	*	Lamar	*	Pontotoc	*
Coahoma	*	Lauderdale	\$296,478	Prentiss	*
Covington	*	Lee	\$379,157	Rankin	\$1,194,770
Desoto	\$491,910	Leflore	*	Scott	*
Forrest	\$260,162	Lincoln	*	Sunflower	*
George	*	Lowndes	\$183,785	Tate	*
Greene	*	Madison	*	Tippah	*
Grenada	\$48,013	Marion	*	Tishomingo	*
Hancock	*	Neshoba	*	Warren	\$67,679
Harrison	\$1,162,255	Oktibbeha	*	Washington	\$81,990
Hinds	\$715,954			Winston	*

\*All Other Payments The amounts paid to counties where there are three or less taxpayers are grouped together in order to protect the confidentiality of each taxpayer's financial information.

\$5,669,016 **Total Payments** All Other Payments \* \$1,276,978 **Total Payments** \$6,945,994

"...In addition to the sales tax ... levied upon ...the business of renting motor vehicles under rental agreements with a term of not more than thirty (30) continuous days each, a tax at the rate of six percent (6%) of the gross proceeds ... derived from the rental of motor vehicles..." MCA § 27-65-231

#### Sales and Tax by Industry Group Fiscal Year Ending June 30, 2021

	Number of	Gross Tax	Gross Sales
Industry Type	Taxpayers	Collections	Reported
Agriculture, Forestry, Fishing, and Hunting			
Aquaculture	11	47,025	706,784
Cattle Ranching and Farming	26	108,494	1,549,921
Fishing	11	1,757	25,096
Fruit and Tree Nut Farming	8	15,121	216,020
Greenhouse, Nursery, and Floriculture Production	76	417,392	5,962,748
Hunting and Trapping	10	52,062	743,741
Logging	13	36,594	522,768
Oilseed and Grain Farming	27	122,172	1,745,311
Other Animal Production	34	106,288	1,518,398
Other Crop Farming	44	102,477	1,491,675
Support Activities for Animal Production	11	206,024	2,943,201
Support Activities for Crop Production	35	601,157	9,599,903
Support Activities for Forestry	16	19,876	283,945
Timber Tract Operations	8	38,150	545,003
Vegetable and Melon Farming	17	12,077	172,530
Total Agriculture, Forestry, Fishing, and Hunting	347	\$1,886,667	\$28,027,042
Mining, Quarrying, and Oil and Gas Extraction			
Metal Ore Mining	8	1,823	26,039
Nonmetallic Mineral Mining and Quarrying	154	3,444,928	63,934,293
Oil and Gas Extraction	58	1,016,198	15,540,825
Support Activities for Mining	413	3,897,386	55,819,961
Total Mining, Quarrying, and Oil and Gas Extraction	633	\$8,360,334	\$135,321,118
Utilities			
Electric Power Generation, Transmission and Distribution	on 117	62,132,914	887,934,109
Natural Gas Distribution	55	6,987,212	99,817,315
Water, Sewage and Other Systems	582	6,267,987	89,543,047
Total Utilities	754	\$75,388,113	\$1,077,294,471
Construction			
Building Equipment Contractors	3,347	57,295,193	997,136,120
Building Finishing Contractors	409	6,756,025	111,213,204
Foundation, Structure, and Building Exterior Contracto	rs 772	12,208,999	208,465,593
Highway, Street, and Bridge Construction	162	26,476,374	741,277,606
Land Subdivision	617	400,910	6,083,586
Nonresidential Building Construction	2,193	92,934,832	2,586,218,276
Other Heavy and Civil Engineering Construction	1,383	18,219,317	452,997,601
Other Specialty Trade Contractors	1,354	19,290,395	376,912,083
Residential Building Construction	553	8,074,202	188,089,476
Utility System Construction	370	17,449,511	468,411,720
Total Construction	11,160	\$259,105,757	\$6,136,805,266

### Sales and Tax by Industry Group

	Number of	Gross Tax	Gross Sales
Industry Type	Taxpayers	Collections	Reported
Manufacturing			
Aerospace Product and Parts Manufacturing	13	481,940	6,884,857
Agriculture, Construction, and Mining Machinery Manufacturing	66	2,401,139	113,267,447
Animal Food Manufacturing	13	45,531	650,449
Animal Slaughtering and Processing	55	660,984	9,442,631
Apparel Accessories and Other Apparel Manufacturing	57	191,335	2,733,363
Apparel Knitting Mills	7	6,605	94,353
Architectural and Structural Metals Manufacturing	389	7,667,557	109,542,623
Audio and Video Equipment Manufacturing	19	65,695	938,497
Bakeries and Tortilla Manufacturing	271	2,829,992	40,428,460
Basic Chemical Manufacturing	34	1,323,600	18,908,568
Beverage Manufacturing	86	601,590	8,522,969
Boiler, Tank, and Shipping Container Manufacturing	28	22,473	321,046
Cement and Concrete Product Manufacturing	111	7,829,946	111,856,369
Clay Product and Refractory Manufacturing	44	1,094,349	15,633,558
Coating, Engraving, Heat Treating, and Allied Activities	25	3,925	160,391
Commercial and Service Industry Machinery Manufacturing	59	291,426	4,754,875
Communications Equipment Manufacturing	36	1,374,892	19,641,313
Computer and Peripheral Equipment Manufacturing	31	856,408	12,234,400
Converted Paper Product Manufacturing	31	542,495	7,749,922
Cut and Sew Apparel Manufacturing	159	339,523	4,852,374
Cutlery and Handtool Manufacturing	24	54,069	772,412
Dairy Product Manufacturing	50	353,134	5,044,775
Electric Lighting Equipment Manufacturing	18	68,001	971,437
Electrical Equipment Manufacturing	24	296,977	15,869,220
Engine, Turbine, and Power Transmission Equipment Manufacturing	14	238,385	4,358,660
Fabric Mills	14	2,421	34,592
Fiber, Yarn, and Thread Mills	7	8,292	118,452
Forging and Stamping	8	16,042	229,177
Fruit and Vegetable Preserving and Specialty Food Manufacturing	20	20,419	291,696
Glass and Glass Product Manufacturing	18	48,205	688,639
Grain and Oilseed Milling	8	5,296	75,661
Hardware Manufacturing	8	15,616	223,082
Household and Institutional Furniture and Kitchen Cabinet Manufacturing	164	1,320,606	18,865,800
Household Appliance Manufacturing	7	111,614	1,594,479
Industrial Machinery Manufacturing	43	649,107	30,591,204
Iron and Steel Mills and Ferroalloy Manufacturing	12	539,219	7,707,207
Machine Shops; Turned Product; and Screw, Nut, and Bolt Manufacturing	84	873,844	12,556,954
Manufacturing and Reproducing Magnetic and Optical Media	12	517,552	7,393,596
Medical Equipment and Supplies Manufacturing	130	1,311,037	18,729,095
Metalworking Machinery Manufacturing	28	186,412	7,199,323
Motor Vehicle Body and Trailer Manufacturing	29	343,578	5,476,121
Motor Vehicle Manufacturing	16	152,362	2,184,886
Motor Vehicle Parts Manufacturing	35	93,035	1,329,071
Navigational, Measuring, Electromedical, and Control Instruments Manufacturing	62	1,132,730	16,189,139
Office Furniture (including Fixtures) Manufacturing	57	233,556	3,336,517
Other Chemical Product and Preparation Manufacturing	51	173,827	2,483,245
Other Electrical Equipment and Component Manufacturing	23	1,006,523	14,624,305
Other Fabricated Metal Product Manufacturing	164	760,096	10,858,606
Other Food Manufacturing	129	474,847	6,783,526
Other Furniture Related Product Manufacturing	14	139,503	1,992,907
-	14	1,407,391	20,561,549
Other General Purpose Machinery Manufacturing Other Leather and Allied Product Manufacturing	113	28,644	410,603
-	438	4,016,631	
Other Miscellaneous Manufacturing			62,645,999
Other Nonmetallic Mineral Product Manufacturing	124	2,740,389	39,148,415
Other Textile Product Mills	54	129,762	1,853,738
Other Transportation Equipment Manufacturing	14 Mississippi Dopartmon	98,525 t of Revenue Annual Repo	1,408,365

#### Sales and Tax by Industry Group Fiscal Year Ending June 30, 2021

		Number of	Gross Tax	Gross Sales
11	Industry Type	Taxpayers	Collections	Reported
Manufactu	ring, continued	260	2 120 112	20 207 211
	Other Wood Product Manufacturing Paint, Coating, and Adhesive Manufacturing	12	2,120,112 67,909	30,287,311 970,127
	Pesticide, Fertilizer, and Other Agricultural Chemical Manufacturing	12	200,472	2,863,892
	Petroleum and Coal Products Manufacturing	46	677,728	10,082,582
	Pharmaceutical and Medicine Manufacturing	32	147,926	2,113,222
	Plastics Product Manufacturing	70	544,894	7,785,686
	Printing and Related Support Activities	694	5,337,699	76,333,377
	Pulp, Paper, and Paperboard Mills	6	270	3,851
	Resin, Synthetic Rubber, and Artificial Synthetic Fibers and Filaments Manufacturing	17	46,375	662,497
	Rubber Product Manufacturing	26	5,228,887	74,874,532
	Sawmills and Wood Preservation	75	1,231,142	18,758,627
	Seafood Product Preparation and Packaging	5	24,170	345,282
	Semiconductor and Other Electronic Component Manufacturing	20	97,338	1,390,542
	Ship and Boat Building	80	1,489,451	21,277,871
	Soap, Cleaning Compound, and Toilet Preparation Manufacturing	67	349,924	4,998,914
	Spring and Wire Product Manufacturing	12	106,602	1,524,695
	Steel Product Manufacturing from Purchased Steel	11	200,505	2,864,352
	Sugar and Confectionery Product Manufacturing	13	98,117	1,401,666
	Textile and Fabric Finishing and Fabric Coating Mills	22	23,243	332,039
	Textile Furnishings Mills	13	302,568	4,322,406
	Tobacco Manufacturing	10	1,482	21,169
	Veneer, Plywood, and Engineered Wood Product Manufacturing	13	100,991	1,443,326
	Ventilation, Heating, Air-Conditioning, and Commercial Refrigeration Equipment Man- ufacturing	67	929,023	13,357,448
	Total Manufacturing	5,151	\$67,525,877	\$1,091,236,328
Retail Tra	de			
	Automobile Dealers	2,985	267,679,505	5,363,205,710
	Automotive Parts, Accessories, and Tire Stores	1,468	65,571,318	951,690,889
	Beer, Wine, and Liquor Stores	861	38,703,306	552,904,376
	Book Stores and News Dealers	83	402,399	5,748,558
	Building Material and Supplies Dealers	1,569	225,519,846	3,228,679,306
	Clothing Stores	4,042	70,783,063	1,011,524,382
	Department Stores	523	418,417,911	5,977,398,725
	Direct Selling Establishments	689	14,090,566	207,810,598
	Electronic Shopping and Mail-Order Houses	955	5,820,445	83,479,850
	Electronics and Appliance Stores	1,286	67,594,096	965,956,323
	Florists	623	5,763,219	82,331,703
	Furniture Stores	938	45,176,735	647,277,304
	Gasoline Stations	1,896	97,406,375	1,392,182,845
	Grocery Stores	2,373	273,396,791	3,905,997,154
	Health and Personal Care Stores	1,641	45,770,145	653,859,220
	Home Furnishings Stores	338	6,677,104	95,388,612
	Jewelry, Luggage, and Leather Goods Stores	323	10,575,275	151,075,351
	Lawn and Garden Equipment and Supplies Stores	505	20,026,284	322,796,659
	Office Supplies, Stationery, and Gift Stores	1,450	20,523,145	293,373,730
	Other General Merchandise Stores	1,404	144,053,584	2,062,383,573
	Other Miscellaneous Store Retailers	6,919	134,808,215	2,034,661,283
	Other Motor Vehicle Dealers	559	27,643,484	469,163,826
	Shoe Stores	228	13,278,385	189,691,210
	Specialty Food Stores	812	21,440,543	306,293,467
	Sporting Goods, Hobby, and Musical Instrument Stores	1,055	40,631,025	580,865,792
	Used Merchandise Stores	1,117	10,382,813	149,062,841
	Vending Machine Operators	268	3,781,735	49,331,280
	Total Retail Trade	36,910	\$2,095,917,310	\$31,734,134,566
AA:	Department of Poyonus Appual Papart Fiscal Vear 2021			27

### Sales and Tax by Industry Group

		Number of	Gross Tax	Gross Sales
Wholesale	Industry Type Trade	Taxpayers	Collections	Reported
	Agricultural supplies merchant wholesalers	12	120,354	1,751,413
	Apparel, Piece Goods, and Notions Merchant Wholesalers	146	519,356	7,419,371
	Beer, Wine, and Distilled Alcoholic Beverage Merchant Wholesalers	43	41,732,479	596,178,275
	Beverage merchant wholesalers	30	36,424,081	520,048,307
	Business-to-business electronic markets, and agents and brokers	16	11,002	157,174
	Chemical and Allied Products Merchant Wholesalers	90	2,060,307	30,059,867
	Cigarette and tobacco product merchant wholesalers	15	4,856	69,375
	Computer and communications equipment and supplies merchant wholesalers	13	58,874	841,063
	Construction, forestry, mining, and industrial machinery, equipment and supplies merchani		2,132,912	30,915,974
	Drugs and Druggists' Sundries Merchant Wholesalers	45	1,199,054	17,129,347
	Electrical, plumbing, heating and air-conditioning equipment and supplies merchant	469	15,381,182	225,141,634
	Farm product merchant wholesalers	11	22,863	326,613
	Farm Product Raw Material Merchant Wholesalers	18	1,825	44,975
	Farm, lawn and garden machinery and equipment merchant wholesalers	201	26,456,220	535,072,695
	Food merchant wholesalers	60	161,725	2,311,689
	Furniture and Home Furnishing Merchant Wholesalers	103	1,095,582	15,651,737
	Grocery and Related Product Merchant Wholesalers	228	5,905,987	84,373,243
	Hardware, and Plumbing and Heating Equipment and Supplies Merchant Wholesalers	114	2,919,995	41,737,703
	Home furnishings merchant wholesalers	46	132,650	1,895,003
	Household Appliances and Electrical and Electronic Goods Merchant Wholesalers	327	9,268,884	168,565,821
	Lumber and Other Construction Materials Merchant Wholesalers	140	5,757,324	82,250,421
	Lumber, millwork, hardware and other building supplies merchant wholesalers	105	3,635,628	52,722,638
	Machinery, Equipment, and Supplies Merchant Wholesalers	876	40,076,781	908,970,073
	Metal and Mineral (except Petroleum) Merchant Wholesalers	32	583,600	8,463,407
	Miscellaneous Durable Goods Merchant Wholesalers	576	5,807,824	84,067,243
	Miscellaneous Nondurable Goods Merchant Wholesalers	388	4,856,048	75,346,199
	Motor Vehicle and Motor Vehicle Parts and Supplies Merchant Wholesalers	2,331	18,439,514	516,365,344
	Motor vehicle merchant wholesalers	227	4,145,127	71,582,679
	New motor vehicle parts and accessories merchant wholesalers	42	268,998	3,891,189
	Other machinery, equipment and supplies merchant wholesalers	131	2,597,673	40,751,978
	Other miscellaneous merchant wholesalers	26	65,223	1,441,175
	Paper and Paper Product Merchant Wholesalers	46	1,122,605	16,119,234
	Paper, paper product and disposable plastic product merchant wholesalers	38	1,861,408	26,717,042
	Personal goods merchant wholesalers	18	50,252	717,884
	Petroleum and petroleum products merchant wholesalers	8	78,874	1,339,679
	Petroleum and Petroleum Products Merchant Wholesalers	171	3,070,325	48,162,853
	Pharmaceuticals, toiletries, cosmetics and sundries merchant wholesalers	53	220,050	3,143,574
	Professional and Commercial Equipment and Supplies Merchant Wholesalers	1,254	24,526,906	351,664,138
	Recyclable material merchant wholesalers	12	16,555	236,495
	Textile, clothing and footwear merchant wholesalers	93	269,792	3,854,178
	Used motor vehicle parts and accessories merchant wholesalers	48	469,257	6,808,692
	Wholesale Electronic Markets and Agents and Brokers	115	1,186,614	20,611,701
	Total Wholesale Trade	8,856	\$264,716,567	\$4,604,919,096
Real Estate	e and Rental and Leasing			
	Activities Related to Real Estate	86	1,456,882	20,997,233
	Automotive Equipment Rental and Leasing	456	12,992,750	235,832,174
	Commercial and Industrial Machinery and Equipment Rental and Leasing	443	26,523,352	437,879,074
	Consumer Goods Rental	735	44,275,031	635,756,423
	General Rental Centers	63	845,459	12,077,982
	Lessors of Nonfinancial Intangible Assets (except Copyrighted Works)	5	21,845	312,070
	Lessors of Real Estate	401	4,716,621	67,423,093
	Offices of Real Estate Agents and Brokers	29	158,249	2,260,705
	Total Real Estate and Rental and Leasing	2,218	\$90,990,189	\$1,412,538,754
28			nt of Revenue Annual Re	

#### Sales and Tax by Industry Group Fiscal Year Ending June 30, 2021

	Number of	Gross Tax	Gross Sales
Industry Type	Taxpayers	Collections	Reported
Information			
Cable and Other Subscription Programming	37	12,179,702	173,995,743
Data Processing, Hosting, and Related Services	82	2,072,276	29,607,714
Motion Picture and Video Industries	71	956,010	13,657,290
Newspaper, Periodical, Book, and Directory Publishers	97	231,138	3,301,974
Other Information Services	44	10,733,760	153,339,426
Other Telecommunications	245	4,492,881	64,370,440
Radio and Television Broadcasting	7	2,476	35,375
Satellite Telecommunications	22	48,206	688,652
Software Publishers	106	2,004,642	28,642,198
Sound Recording Industries	19	14,292	204,175
Wired Telecommunications Carriers	220	99,750,042	1,425,000,602
Wireless Telecommunications Carriers (except Satellite)	173	52,621,575	751,736,780
	1,123	\$185,107,000	\$2,644,580,369
Professional, Scientific, and Technical Services			
Accounting, Tax Preparation, Bookkeeping, and Payroll Services	36	353,240	5,456,402
Advertising, Public Relations, and Related Services	139	1,132,106	16,173,392
Architectural, Engineering, and Related Services	170	1,029,112	14,716,110
Computer Systems Design and Related Services	514	5,938,141	84,886,586
Management, Scientific, and Technical Consulting Services	156	611,436	8,734,806
Other Professional, Scientific, and Technical Services	667	2,837,439	40,682,716
Scientific Research and Development Services	28	1,007,407	14,391,531
Specialized Design Services	396	1,547,588	22,109,680
Total Professional, Scientific, and Technical Services	2,106	\$14,456,470	\$207,151,223
Management of Companies and Enterprises			
Management of Companies and Enterprises	28	262,491	3,797,179
Total Management of Companies and Enterprises	28	\$262,491	\$3,797,179
Administrative, Support, Waste Management and Remediation Services			
Business Support Services	87	1,576,887	22,527,507
Employment Services	11	83,769	1,196,698
Facilities Support Services	39	1,102,808	15,762,779
Investigation and Security Services	320	10,278,399	146,981,139
Office Administrative Services	15	98,266	1,403,805
Other Support Services	66	426,526	7,584,736
Remediation and Other Waste Management Services	93	993,973	14,199,607
Services to Buildings and Dwellings	1,150	16,105,225	231,955,661
Travel Arrangement and Reservation Services	56	3,944,211	56,923,262
Waste Collection	42	455,108	6,502,576
Waste Treatment and Disposal	20	161,172	2,302,455
Total Administrative, Support, Waste Management, Remediation Services	1,899	\$35,226,344	\$507,340,225
Educational Services			
Business Schools and Computer and Management Training	15	0	0
Colleges, Universities, and Professional Schools	60	123	1,754
Educational Support Services	22	0	0
Elementary and Secondary Schools	15	0	0
Flight Training	15	0	0
Junior Colleges	30	0	0
Other Schools and Instruction	114	10,846	154,940
Total Educational Services	271	\$10,969	\$156,694
Mississippi Department of Revenue Annual Report Fiscal Year 2021	271	<i>,</i>	29

#### Sales and Tax by Industry Group

	Number of	Gross Tax	Gross Sales
Industry Type	Taxpayers	Collections	Reported
Health Care and Social Assistance			
Child Day Care Services	7	0	0
Community Food and Housing, and Emergency and Other Relief Services	18	0	0
Continuing Care Retirement Communities and Assisted Living Facilities for the Elderly	11	0	0
General Medical and Surgical Hospitals	38	14,235	203,362
Home Health Care Services	24	0	0
Individual and Family Services	26	0	0
Medical and Diagnostic Laboratories	17	160,625	2,294,650
Nursing Care Facilities (Skilled Nursing Facilities)	36	0	0
Offices of Dentists	17	0	0
Offices of Other Health Practitioners	349	40,789	583,706
Offices of Physicians	110	60,920	870,288
Other Ambulatory Health Care Services	8	0	0
Outpatient Care Centers	8	0	0
Residential Intellectual and Developmental Disability, Mental Health, and Substance Abuse Facilites	8	6,466	92,377
Vocational Rehabilitation Services	16	0	0
Total Health Care and Social Assistance	693	\$283,037	\$4,044,383
Arts, Entertainment, and Recreation	440		47.000 (50
Amusement Parks and Arcades	113	1,257,455	17,980,459
Gambling Industries	27	628,175	8,973,933
Independent Artists, Writers, and Performers	241	174,590	2,494,148
Museums, Historical Sites, and Similar Institutions	51	354,411	5,063,017
Other Amusement and Recreation Industries	641	7,042,592	100,608,452
Performing Arts Companies	46	36,494	521,348
Promoters of Performing Arts, Sports, and Similar Events	536 39	225,003	3,214,328 1,294,748
Spectator Sports	29	90,632	1,294,740
Total Arts, Entertainment, and Recreation	1,694	\$9,809,353	\$140,150,432
Accommodation and Food Services			
Drinking Places (Alcoholic Beverages)	740	4,616,416	65,948,901
Restaurants and Other Eating Places	7,582	370,938,024	5,300,252,479
RV (Recreational Vehicle) Parks and Recreational Camps	61	899,336	12,847,652
Special Food Services	962	4,020,960	57,442,287
Traveler Accommodation	1,244	63,117,736	901,681,943
Total Accommodation and Food Services	10,589	\$443,592,472	\$6,338,173,263
Other Services			
Automotive Repair and Maintenance	3,451	105,773,575	1,516,465,638
Business, Professional, Labor, Political, and Similar Organizations	77	266,368	3,805,253
Civic and Social Organizations	58	0	0
Commercial and Industrial Machinery and Equipment (except Automotive and Electronic) Repair and Main	349	6,070,706	95,007,943
Death Care Services	42	152,890	2,184,143
Drycleaning and Laundry Services	309	4,748,530	67,858,227
Electronic and Precision Equipment Repair and Maintenance	282	2,748,523	39,540,834
Grantmaking and Giving Services	11	48	687
Other Personal Services	247	1,795,603	25,712,108
Personal and Household Goods Repair and Maintenance	820	7,346,674	117,784,031
Personal Care Services	622	1,079,243	15,417,759
Religious Organizations	47	0	0
Social Advocacy Organizations	14	2,118	125,474
Social Advocacy organizations	14	2,110	125,4

#### Sales and Tax by Industry Group Fiscal Year Ending June 30, 2021

	Number of	Gross Tax	Gross Sales
Industry Type	Taxpayers	Collections	Reported
Public Administration			
Administration of Conservation Programs	32	0	0
Administration of Economic Programs	52	1,294,375	18,778,795
Executive, Legislative, and Other General Government Support	30	218,942	3,127,741
Fire Protection	26	0	0
Municipal protective services	7	402,540	5,750,576
Other local, municipal and regional public administration	55	2,026,992	29,586,770
		, ,	, ,
Total Public Administration	202	\$3,942,849	\$57,243,883
Finance and Insurance			
Activities Related to Credit Intermediation	22	643,274	9,345,984
Agencies, Brokerages, and Other Insurance Related Activities	13	149,231	2,131,867
Depository Credit Intermediation	23	1,183,689	18,574,784
Insurance Carriers	15	53,215	760,217
Monetary Authorities-Central Bank	34	274,296	3,918,886
Nondepository Credit Intermediation	255	4,615,999	69,547,108
Other Financial Investment Activities	16	300,504	4,767,461
Other Investment Pools and Funds	7	2,730	38,993
Total Finance and Insurance	385	\$7,222,937	\$109,085,300
Transportation and Warehousing			
Freight Transportation Arrangement	5	796	11,366
General Freight Trucking	68	513,218	7,354,837
Local Messengers and Local Delivery	7	179,921	2,570,307
Nonscheduled Air Transportation	11	16,894	241,340
Other Pipeline Transportation	4	24,493	349,895
Other Support Activities for Transportation	22	430,743	10,329,762
Other Transit and Ground Passenger Transportation	6	107,287	1,603,327
Rail Transportation	9	61,316	877,169
Scenic and Sightseeing Transportation, Land	4	1,667	23,819
Scheduled Air Transportation	10	18,252	571,892
Specialized Freight Trucking	59	364,345	5,494,744
Support Activities for Air Transportation	45	217,565	3,108,077
Support Activities for Rail Transportation	11	60,092	924,766
Support Activities for Road Transportation	146	1,017,795	14,539,927
Support Activities for Water Transportation	6	207,049	2,957,836
Taxi and Limousine Service	6	3,869	55,279
Warehousing and Storage	99	1,499,201	21,484,262
Total Transportation and Warehousing	518	\$4,724,503	\$72,498,605
	Number of Taxpayers	Gross Tax Collections	Gross Sales Reported
TOTAL	91,866	\$3,698,513,516	\$58,188,400,294
Total of industry groups having loss than four taxpayors*	110	\$638,112	\$9,289,637
Total of industry groups having less than four taxpayers*	110	۵۵۵۵,۱۱۲ مدمد	27,207,037
GRAND TOTAL	91,976	\$3,699,151,628	\$58,197,689,931

\*Industry groups with less than four taxpayers are not published in order to protect confidentiality of taxpayer information.

## Sales and Tax by Industry Group and City

Fiscal Year 2021	Total for City	Agriculture, Forestry, Fishing, and Hunting	Mining, Quarrying, Oil & Gas Extraction	Utilities	Construction	Manufacturing	Wholesale Trade	Retail Trade	Transportation & Warehousing	Information
Abbeville	Ony	and running	On & Gas Extraction						Watehousing	
Number of Taxpayers	11							g		
Gross Tax	313,654							269,480		
Gross Sales	4,479,438							3,848,380		
Aberdeen										
Number of Taxpayers	192				13			101		
Gross Tax	4,863,832				190,855	71,542	71,537	3,012,272		
Gross Sales	70,055,446				2,726,503	1,023,405	1,138,140	43,445,523	1	
Ackerman										
Number of Taxpayers	73							38	•	
Gross Tax	1,556,597							1,065,303	1	
Gross Sales	22,774,779							15,715,459	I Contraction of the second	
Alcorn State University										
Number of Taxpayers										
Gross Tax										
Gross Sales										
Algoma										
Number of Taxpayers										
	8									
Gross Tax	291,139									
Gross Sales	4,159,135									
Alligator										
Number of Taxpayers	4									
Gross Tax	10,926									
Gross Sales	156,081									
Amory										
Number of Taxpayers	285				15	16	19	137		
Gross Tax	13,726,456				207,857	250,987	165,168	10,113,686	i	
Gross Sales	205,166,629				2,969,388	3,628,986	2,498,634	153,371,446	i	
Anguilla										
Number of Taxpayers	15							8		
Gross Tax	101,119							52,143		
Gross Sales	1,444,560							744,898		
Arcola	, , ,							,		
Number of Taxpayers	17						4	4		
Gross Tax										
	74,688						76			
Gross Sales	1,085,885						1,083	558,373	i	
Artesia										
Number of Taxpayers	8									
Gross Tax	164,348									
Gross Sales	2,347,832									
Ashland										
Number of Taxpayers	33							22	1	
Gross Tax	781,954							697,265	i	
Gross Sales	11,171,376							9,960,929	I Contraction of the second	
Baldwyn										
Number of Taxpayers	126				5	8		73		
Gross Tax	2,898,536				2,813			1,864,083		
Gross Sales	42,709,146				40,182			27,889,899		
Bassfield	,. 50,110					.,				
Number of Taxpayers	32				4			19		
Gross Tax	831,689				17,943			656,286		
Gross Sales	12,007,164				256,334			9,375,516	•	
Batesville										
Number of Taxpayers	423				27			220		
Gross Tax	30,165,444				352,855	241,910	3,000,309	21,051,012	54,937	845,97
Gross Sales	452,797,487				5,040,783	3,455,858	43,403,725	322,049,157	784,816	12,085,30
Bay Springs										
Number of Taxpayers	110				8	4		54		
Gross Tax	4,719,081				122,512	61,657		3,135,630	I Contraction of the second	
								1		

## Sales and Tax by Industry Group and City

	Real Estate,	Professional,	-	Administrative Support,		Health Care &	Arts,				Fiscal Year 2021
Finance &	Rental &	Scientific, &	Companies &	<b>u</b> ,	Educational	Social		Accommodations	Other	Public	
Insurance	Leasing	Technical Services	Enterprises	& Remediation Services	Services	Assistance	& Recreation	& Food Services	Services	Administration	
											Abbev
											Number of Taxpayers
											Gross Tax
											Gross Sales
											Aberdee
								35	10	6	Number of Taxpayers
								910,807	158,84	8	Gross Tax
								13,011,522	2,309,503	3	Gross Sales
											Ackerma
								9	;	7	Number of Taxpayers
								182,751	61,72	1	Gross Tax
								2,610,722	922,55		Gross Sales
											Alcorn State Universi
											Number of Taxpayers
											Gross Tax
											Gross Sales
											Algon
											Number of Taxpayers
											Gross Tax
											Gross Sales
											Alligat
											Number of Taxpayers
											Gross Tax
											Gross Sales
											Amo
	7	,				٤	8 6	i 46	20	0	Number of Taxpayers
	56,196	;				(	0 23,850	1,970,272	295,304	4	Gross Tax
	802,802	2				(	0 340,712	28,146,746	4,218,870	D	Gross Sales
											Anguil
											Number of Taxpayers
											Gross Tax
											Gross Sales
											Arco
											Number of Taxpayers
											Gross Tax
											Gross Sales
											Artes
								_			
								5			Number of Taxpayers
								2,246			Gross Tax
								32,092			Gross Sales
											Ashlar
											Number of Taxpayers
											Gross Tax
											Gross Sales
											Baldwy
								17	1:	3	Number of Taxpayers
								569,165	129,654	4	Gross Tax
								8,130,934	1,865,622	2	Gross Sales
											Bassfie
											Number of Taxpayers
											Gross Tax
											Gross Sales
											Batesvi
	4	4		9			7	58	3	7	Number of Taxpayers
	284,801			50,965			, 18,751		661,482		Gross Tax
											Gross Sales
	4,068,584	53,307		728,073			267,869	43,226,921	9,449,73	I	
										2	Bay Spring
								14	1:		Number of Taxpayers
								762,513	208,63		Gross Tax
								10,893,045	2,992,623	3	Gross Sales

## Sales and Tax by Industry Group and City

Fiscal Year 2021	Total for City	Agriculture, Forestry, Fishing, and Hunting	Mining, Quarrying, Oil & Gas Extraction	Utilities	Construction	Manufacturing	Wholesale Trade	Retail Trade	Transportation & Warehousing	Information
Bay St. Lauia	Oily		On & Gas Extraction						wateriousing	
Bay St. Louis	200					40	45	440		
Number of Taxpayers	396				25					
Gross Tax	10,710,982				318,685		24,606	4,560,628		
Gross Sales	153,537,711				4,552,643	1,790,725	351,509	65,676,370		
Beaumont										
Number of Taxpayers	22							13		
Gross Tax	551,468							466,475		
Gross Sales	7,878,118							6,663,934		
Beauregard										
Number of Taxpayers										
Gross Tax										
Gross Sales										
Belmont										
Number of Taxpayers	73					4	7	46		
Gross Tax	2,132,481					5,929		1,459,768		
Gross Sales	30,679,196					92,884		21,056,841		
Belzoni	00,070,100					02,004	1,000,102	21,000,041		
					_		-			
Number of Taxpayers	99				5			52		
Gross Tax	2,149,651				52,917			1,332,266		
Gross Sales	33,725,096				755,951	74,422	3,351,591	20,094,962		
Benoit										
Number of Taxpayers	9							4		
Gross Tax	145,389							113,698		
Gross Sales	2,295,972							1,843,239		
Bentonia										
Number of Taxpayers	24				4			10		
Gross Tax	605,821				230,732	1		293,650		
Gross Sales	8,660,696				3,296,168			4,199,112		
Beulah	0,000,000				0,200,100			1,100,112		
Number of Taxpayers										
Gross Tax										
Gross Sales										
Big Creek										
Number of Taxpayers										
Gross Tax										
Gross Sales										
Biloxi										
Number of Taxpayers	1,405	5		5	83	44	83	583	14	1
Gross Tax	69,315,540	619		2,371,854	1,126,628	888,669	1,671,502	31,562,348	64,210	2,429,00
Gross Sales	1,001,145,854	8,837		33,883,623	16,094,683	12,854,250	25,164,803	459,043,231	917,285	34,700,11
Blue Mountain										
Number of Taxpayers	27							11		
Gross Tax	779,501							695,464		
Gross Sales	11,500,088							10,299,563		
Blue Springs	,2 50,000									
	45							7		
Number of Taxpayers	15									
Gross Tax	250,529							196,041		
Gross Sales	3,546,767							2,768,370		
Bolton										
Number of Taxpayers	31						6	10		
Gross Tax	910,957						190,864	428,271		
Gross Sales	15,575,699						5,287,732	6,119,074		
Booneville										
Number of Taxpayers	319				15	12	7	189		
Gross Tax	12,782,361				423,219			8,553,977		
Gross Sales	186,246,884				7,575,252			123,843,876		
	100,240,004				1,010,202	1,002,020	504,101	120,040,070		
Boyle							_			
Number of Taxpayers	46				6		8	19		
Gross Tax	1,385,594				92,516		514,527	520,070		
Gross Sales	39,506,859				1,321,657		25,985,260	7,691,031		

Sales and Tax by	Industry	Group	and	City
------------------	----------	-------	-----	------

	Real Estate,	Professional,	Management of	Administrative Support,		Health Care &		Arts,				Fiscal Year 2021
inance &	Rental &	Scientific, &	Companies &	Waste Management,	Educational	Social	Ente	ertainment,	Accommodations	Other	Public	
nsurance	Leasing	<b>Technical Services</b>	Enterprises	& Remediation Services	Services	Assistance	& R	ecreation	& Food Services	Services	Administration	
												Bay St.
	19	7		6		e	6	18	107	:	24	Number of Taxpayer
	100,500	46,785		162,138		(	0	34,366	3,852,886	322,5	53	Gross Tax
	1,435,716	668,353		2,316,260		(	0	490,943	55,040,369	4,607,9	01	Gross Sales
												Beau
									4			Number of Taxpayers
									14,741			Gross Tax
									210,592			Gross Sales
									210,392			
												Beaure
												Number of Taxpayer
												Gross Tax
												Gross Sales
												Bel
									11			Number of Taxpayers
									430,962			Gross Tax
									6,156,604			Gross Sales
												Be
									21			Number of Taxpayers
									314,163			Gross Tax
									4,488,037			Gross Sales
												В
												Number of Taxpayer
												Gross Tax
												Gross Sales
												Ben
												Number of Taxpayer
												Gross Tax
												Gross Sales
												Be
												Number of Taxpayers
												Gross Tax
												Gross Sales
												Big
												Number of Taxpayer
												Gross Tax
												Gross Sales
5	68	21		20		17	7	65	294		82	Number of Taxpayer
11,833	1,364,111	73,247		510,564		(	0	951,238	24,059,093	2,025,8	18	Gross Tax
169,036	19,487,302			8,567,084			0	13,589,109	343,700,967	28,993,4		Gross Sales
,	., . ,	,,.		-,,				-,,		-,,		Blue Mou
									4		4	Number of Taxpayer
									12,496	3,6		Gross Tax
									178,512	52,2	00	Gross Sales
												Blue Sp
												Number of Taxpayer
												Gross Tax
												Gross Sales
												E
									5			Number of Taxpayer
									21,601			Gross Tax
									308,582			Gross Sales
												Boor
	7			4					52		19	Number of Taxpayer
	15,770			7,603					2,168,852	753,9		Gross Tax
	233,471			108,609					30,983,607	10,912,3		Gross Sales
	200,471			100,009					00,000,007	10,012,0		Gloss Gales
									_		5	Number of Taxpayer
									5		5	number of raxpayer
									101,133	101,5	04	Gross Tax

Fiscal Year 2021		Agriculture,	Mining,							
	Total for City	Forestry, Fishing, and Hunting	Quarrying, Oil & Gas Extraction	Utilities	Construction	Manufacturing	Wholesale Trade	Retail Trade	Transportation & Warehousing	Information
Brandon	ony	una nanang							materiousing	
Number of Taxpayers	775	6			79	37	82	323		
Gross Tax	43,358,620	86,890			1,570,970			29,471,635		2,324,936
Gross Sales	711,390,440	1,241,292			23,327,900			505,648,576		33,213,36
Braxton	711,000,440	1,241,232			23,327,300	0,302,347	23,100,370	505,040,570		55,215,50
	c									
Number of Taxpayers	6									
Gross Tax	59,240									
Gross Sales	846,286									
Brookhaven										
Number of Taxpayers	556		5		31			275		
Gross Tax	36,602,257		12,972		874,101					
Gross Sales	563,759,147		185,308		12,488,335	4,163,885	15,261,614	407,312,002		
Brooksville										
Number of Taxpayers	27					4		15		
Gross Tax	630,063					37,664		420,348		
Gross Sales	9,117,817					538,056		6,106,393		
Bruce										
Number of Taxpayers	90					5	7	50		
Gross Tax	2,739,256					19,459	151,268	2,248,150		
Gross Sales	43,828,333					277,990		32,492,691		
Bude	.,					,200	.,,	. ,,		
Number of Taxpayers	26							13		
Gross Tax	825,556							687,449		
Gross Sales	11,811,266							9,838,297		
	11,011,200							9,030,297		
Burnsville	10									
Number of Taxpayers	48						6	27		
Gross Tax	941,486						32,757	704,257		
Gross Sales	13,449,796						467,959	10,060,821		
Byhalia										
Number of Taxpayers	171				18	14	9	77	4	
Gross Tax	5,343,655				593,495	87,474	128,048	3,143,738	28,798	
Gross Sales	76,993,303				8,478,496	1,358,864	1,836,682	45,449,253	411,396	
Byram										
Number of Taxpayers	305				16	18	31	140		
Gross Tax	18,090,148				488,047	146,376	495,513	11,573,764		
Gross Sales	266,848,473				6,972,104	2,091,092	8,131,669	172,289,034		
Caledonia										
Number of Taxpayers	40							18		
Gross Tax	1,151,865							683,096		
Gross Sales	16,470,639							9,773,944		
	10,470,000							3,773,344		
Calhoun City	00							40		
Number of Taxpayers	68				4			42		
Gross Tax	1,538,873				9,338			1,187,515		
Gross Sales	24,798,323				133,400	362,835		19,778,920		
Canton										
Number of Taxpayers	462				20			225		
Gross Tax	19,178,543				149,939	124,781	994,484	13,237,244	17,190	
Gross Sales	290,856,128				2,141,985	1,782,590	24,052,705	196,134,628	245,568	
Carrollton										
Number of Taxpayers	23							13		
Gross Tax	330,681							281,765		
Gross Sales	4,724,011							4,025,212		
Carthage										
Number of Taxpayers	204				5	5	11	110		
Gross Tax	10,649,595				47,038					
Gross Sales	162,664,358				671,967			114,469,640		
Cary	.52,004,000				011,007	2,040,170	12,7 10,200	114,400,040		
	~									
Number of Taxpayers	6									
Gross Tax	54,238									
Gross Sales	797,206									

Sales and Tax	k by In	dustry G	roup a	and City
---------------	---------	----------	--------	----------

	Real Estate,	Professional,	Management of	Administrative Support,		Health Care &	Art	ts,				Fiscal Year 2021
Finance &	Rental &	Scientific, &	Companies &	Waste Management,	Educational	Social	Entertai	inment,	Accommodations	Other	Public	
nsurance	Leasing	Technical Services	Enterprises	& Remediation Services	Services	Assistance	& Recr	reation	& Food Services	Services	Administration	
												Bran
	11	34		28		9	Э	17	78	5	8	Number of Taxpayers
	80,621	107,926		229,877		(	C	56,782	4,658,859	2,604,99	6	Gross Tax
	1,151,726	1,542,159		3,283,950		(	с с	811,175	66,555,123	37,214,22	3	Gross Sales
												Brax
												Number of Taxpayers
												Gross Tax
												Gross Sales
												Brookha
	17	10		6	5		4	11	81	5	3	Number of Taxpayers
	273,168	26,679		131,156	8,822	(	C	32,501	4,102,602	2,634,74	1	Gross Tax
	3,902,405			1,873,663	126,031	(	с	464,300	58,608,598	37,759,61		Gross Sales
												Brooks
												Number of Taxpayers
												Gross Tax
												Gross Sales
												Br
									13		7	Number of Taxpayers
										15,63		Gross Tax
									155,274			
									2,218,202	293,34	8	Gross Sales
												В
									4			Number of Taxpayers
									35,231			Gross Tax
									503,294			Gross Sales
												Burns
									6			Number of Taxpayers
									86,372			Gross Tax
									1,233,889			Gross Sales
												Byh
									26	1	4	Number of Taxpayers
									361,468	415,69	9	Gross Tax
									5,163,832	5,938,55	7	Gross Sales
												Ву
	6							4	47	3	1	Number of Taxpayers
	113,951							14,980	3,107,716	865,33	8	Gross Tax
	2,041,961						:	213,993	44,395,943	12,363,19	1	Gross Sales
												Caledo
									6		4	Number of Taxpayers
									132,523	15,67	3	Gross Tax
									1,893,183	223,90	4	Gross Sales
												Calhoun
									11		5	Number of Taxpayers
									157,425	14,92		Gross Tax
									2,248,931	213,22		Gross Sales
									2,270,001	210,22		Cal
	~			•			2	,	~	2	7	
	8 40,348			6 19,452		(		4 16,301	66 2,643,865			Number of Taxpayers Gross Tax
										421,06		
	576,393	1,150,745		277,887		(	J	232,868	37,769,494	6,015,15	ö	Gross Sales
												Carro
												Number of Taxpayers
												Gross Tax
												Gross Sales
												Carth
		5							32	2	3	Number of Taxpayers
		5,888							1,433,693	248,89	3	Gross Tax
		84,113							20,481,331	3,555,61	6	Gross Sales
												(
												( Number of Taxpayers Gross Tax

Fiscal Year 2021		Agriculture,	Mining,							
	Total for City	Forestry, Fishing, and Hunting	Quarrying, Oil & Gas Extraction	Utilities	Construction	Manufacturing	Wholesale Trade	Retail Trade	Transportation & Warehousing	Information
Centreville	City	and Hunting	Oil & Gas Extraction						warenousing	
Number of Taxpayers	36							20		
Gross Tax	1,095,451							904,205		
Gross Sales								13,242,399		
	16,112,137							13,242,399		
Charleston							-			
Number of Taxpayers	90				5			45		
Gross Tax	1,893,454				8,129					
Gross Sales	27,624,896				116,134	185,624	2,846,821	18,077,501		
Chunky										
Number of Taxpayers	9									
Gross Tax	40,884									
Gross Sales	584,054									
Clarksdale										
Number of Taxpayers	492				8	21	29	241		
Gross Tax	15,797,797				17,424	223,926	1,062,881	9,619,633		905,51
Gross Sales	258,774,978				248,918	9,128,519		145,593,232		12,935,94
Cleveland						-, -,	- , -,	- , , -		
Number of Taxpayers	488				20	20	41	253		
Gross Tax										
	24,595,061				808,303					
Gross Sales	382,416,639				11,547,189	13,878,913	18,413,239	242,970,166		
Clinton										
Number of Taxpayers	587				42	28	62	259		
Gross Tax	28,045,398				431,997	210,357	452,356	18,065,055		
Gross Sales	401,018,090				6,172,627	3,005,103	6,462,229	258,440,537		
Coahoma										
Number of Taxpayers	8							4		
Gross Tax	24,626							12,356		
Gross Sales	371,955							196,663		
Coahoma Community College										
Number of Taxpayers										
Gross Tax										
Gross Sales										
Coffeeville										
	20							00		
Number of Taxpayers	36							22		
Gross Tax	612,493							509,142		
Gross Sales	8,751,612							7,275,176		
Coldwater										
Number of Taxpayers	87				5	6		39		
Gross Tax	1,550,749				5,104	150,767		949,342		
Gross Sales	23,960,409				72,921	2,153,976		15,101,139		
Collins										
Number of Taxpayers	179				5	11	6	103		
Gross Tax	10,940,362				42,572	119,163	227,163	7,724,882		
Gross Sales	179,763,334				608,171	1,702,336	5,932,654	131,049,909		
Columbia										
Number of Taxpayers	342		5		15	19	28	162		
Gross Tax	19,722,242		36,729		286,623			12,535,235		
Gross Sales	295,829,728									
	295,029,720		524,694		4,106,110	10,745,105	31,883,561	181,743,480		
Columbus										
Number of Taxpayers	1,068				62			533	9	
Gross Tax	60,280,304				1,110,396				15,481	1,874,39
Gross Sales	917,840,211				15,863,290	11,449,774	56,439,570	617,649,913	221,160	26,777,13
Como										
Number of Taxpayers	71				4		5	30		
Gross Tax	1,411,811				44,276		400,796	449,381		
Gross Sales	27,959,073				632,511		13,483,072	6,452,658		
Corinth							,	2, .02,000		
	650					04		202		
Number of Taxpayers	650				32			337		
Gross Tax	39,361,354				396,022			28,688,999		
Gross Sales	587,832,963				5,802,528	7,194,047	33,377,779	427,571,177		

Re	eal Estate,	Professional,	Management of	Administrative Support,		Health Care &	Arts,				Fiscal Year 2021
inance & F	Rental &	Scientific, &	Companies &	Waste Management,	Educational	Social	Entertainment,	Accommodations	Other	Public	
surance	Leasing	Technical Services	Enterprises	& Remediation Services	Services	Assistance	& Recreation	& Food Services	Services	Administration	
											Centrevi
								4			Number of Taxpayers
								7,391			Gross Tax
								105,593			Gross Sales
											Charlesto
								16	ę	)	Number of Taxpayers
								182,384	69,642	2	Gross Tax
								2,605,491	994,892	2	Gross Sales
											Chun
											Number of Taxpayers
											Gross Tax
											Gross Sales
											Clarksda
	9	11		8			9	95	46	5	Number of Taxpayers
	217,900	14,975		172,680			18,820	2,153,907	556,596	5	Gross Tax
	3,113,441	213,930		2,466,858			268,857	30,770,104	8,008,606	;	Gross Sales
											Clevelar
	8	7		4		6	14	77	25	5	Number of Taxpayers
	232,512	41,615		142,800		5,286	46,243	3,886,121	614,643	}	Gross Tax
	3,324,958	594,497		2,039,999		75,509	660,609	55,516,012	8,923,637	,	Gross Sales
											Clinto
	7	26		14	6	6	9	88	30	)	Number of Taxpayers
	390,064	145,726		201,648	0	12,532	32,780	4,839,283	927,916	s (	Gross Tax
	5,572,341	2,081,806		2,880,686	0	179,026	468,280	69,132,616	13,255,944	, с	Gross Sales
											Coahon
											Number of Taxpayers
											Gross Tax
											Gross Sales
											Coahoma Communi
											Colleg Number of Taxpayers
											Gross Tax
											Gross Sales
											Coffeevil
								6			Number of Taxpayers
								23,361			Gross Tax
								333,733			Gross Sales
								,			Coldwate
								6	25	i	Number of Taxpayers
								75,296	159,766		Gross Tax
								1,075,659	2,292,286		Gross Sales
								.,	_,,	·	Collir
							4	31	ç	)	Number of Taxpayers
							98,462		665,020		Gross Tax
							1,406,604		9,570,779		Gross Sales
											Columb
4	7			5			6	53	26	5	Number of Taxpayers
780	110,518			78,439			40,882		738,739		Gross Tax
19,003	1,578,831			1,121,170			584,035		10,570,293		Gross Sales
,	.,,			.,,				,,	,,		Columbu
4	17	16		11		12	19	180	77	,	Number of Taxpayers
9,321	570,749			261,020		0			2,224,185		Gross Tax
9,321	8,153,558	2,249,263		3,728,858		0			31,795,333		Gross Sales
133,101	0,100,008	2,249,203		3,120,638		U	1,002,499	120,092,003	51,190,333	•	
				-							Cor
				7				18			Number of Taxpayers
				60,439				321,844			Gross Tax
				863,416				4,597,774			Gross Sales
											Corin
6	12			8		5			50		Number of Taxpayers
4,228	282,392			132,357		0			941,666		Gross Tax
60,399	4,108,955	431,636	1	1,890,819		0	505,684	68,785,975	13,452,369	1	Gross Sales

Fiscal Year 2021	Total for City	Agriculture, Forestry, Fishing, and Hunting	Mining, Quarrying, Oil & Gas Extraction	Utilities	Construction	Manufacturing V	Wholesale Trade	Retail Trade	Transportation & Warehousing	Information
Courtland	Oity	and hunting	On & Gas Extraction						Watehousing	
Number of Taxpayers										
Gross Tax										
Gross Sales										
Crawford										
Number of Taxpayers	11							7	,	
Gross Tax	84,428							51,871		
Gross Sales	1,206,115							741,010	)	
Crenshaw										
Number of Taxpayers	24							14	L	
Gross Tax								272,719		
	360,139									
Gross Sales	5,280,541							4,031,688	5	
Crosby										
Number of Taxpayers	6							4	ł	
Gross Tax	39,432							4,912	2	
Gross Sales	563,549							70,398	3	
Crowder										
Number of Taxpayers	7									
Gross Tax	130,406									
Gross Sales	1,862,939									
Cruger										
Number of Taxpayers										
Gross Tax										
Gross Sales										
Crystal Springs										
	153				7	0	8	65		
Number of Taxpayers										
Gross Tax	4,613,863				69,374	9,919	280,222	3,118,577		
Gross Sales	68,776,263				991,059	141,703	4,538,284	46,879,919	)	
Decatur										
Number of Taxpayers	49							27	,	
Gross Tax	892,462							641,362	2	
Gross Sales	13,204,576							9,611,312	2	
DeKalb										
Number of Taxpayers	47					4	4	28	,	
Gross Tax	1,027,222					1,578	82,254	761,451		
Gross Sales	17,523,759					22,549	3,289,864	11,574,814	Ļ	
Derma										
Number of Taxpayers	16							7	,	
Gross Tax	585,153							531,969	)	
Gross Sales	8,756,710							7,600,793	5	
Diamondhead	2,100,110							.,		
						-			,	
Number of Taxpayers	154				14		8	58		
Gross Tax	4,786,662				94,670	87,961	12,392			
Gross Sales	68,380,885				1,352,435	1,256,584	177,028	31,887,940	)	
D'Iberville										
Number of Taxpayers	484				28	24	19	214	Ļ	
Gross Tax	56,464,327				212,012	760,912	405,819	41,804,218	3	1,204,94
Gross Sales	864,792,628				3,028,744	10,870,174	5,900,269	655,259,630		17,213,54
	004,102,020				0,020,744	10,010,114	0,000,200	000,200,000		17,210,0
D'Lo								-		
Number of Taxpayers	11							5		
Gross Tax	42,409							10,725	i	
Gross Sales	645,246							192,617	,	
Doddsville										
Number of Taxpayers	6							4	Ļ	
Gross Tax	33,471							24,198		
Gross Sales	480,262							347,796	1	
Drew										
Number of Taxpayers	26							14	l -	
Gross Tax	404,059							220,777	,	
Gross Sales	5,936,559							3,318,239	)	

	Real Estate,	Professional,	Management of	Administrative Support,		Health Care &	Arts,				Fiscal Year 2021
Finance &	Rental &	Scientific, &	Companies &		Educational	Social		, Accommodations	Other	Public	
nsurance	Leasing	Technical Services	Enterprises	& Remediation Services	Services	Assistance	& Recreation	& Food Services	Services	Administration	
											Court
											Number of Taxpayers
											Gross Tax
											Gross Sales
											Craw
											Number of Taxpayers
											Gross Tax
											Gross Sales
											Crens
											Number of Taxpayers
											Gross Tax
											Gross Sales
											Cro
											Number of Taxpayers
											Gross Tax
											Gross Sales
											Crov
											Number of Taxpayers
											Gross Tax
											Gross Sales
											Cri
											Number of Taxpayers
											Gross Tax
											Gross Sales
				4			4	29	1	4	Crystal Spr Number of Taxpayers
				4			4	28	1		
				4,598			)	612,656	101,87		Gross Tax
				65,682			)	8,752,231	1,455,33	U	Gross Sales
								10		4	Dec
										4	Number of Taxpayers
								110,674 1,581,055	3,15		Gross Tax Gross Sales
								1,561,055	45,11	0	Gross Sales Del
								5			Number of Taxpayers
								31,291			Gross Tax
								447,009			Gross Sales
								447,009			De
											Number of Taxpayers
											Gross Tax
											Gross Sales
											Diamondh
	5	i				-	7	7 27		8	Number of Taxpayers
	3,874						D 50,75		122,49		Gross Tax
	55,346						) 725,03		1,749,88		Gross Sales
	00,010							21,110,112	1,1 10,00		D'Iber
	5	; 8					1	4 106	4	6	Number of Taxpayers
	128,137						313,15		2,254,51		Gross Tax
	1,830,532						4,473,66		32,207,34		Gross Sales
	.,,	,					.,,	,,	,,		
											Number of Taxpayers
											Gross Tax
											Gross Sales
											Dodds
											Number of Taxpayers
											Gross Tax
											Gross Sales
											Gross Sales
								4			L Number of Taxpayers
			1					4			mumber or raxpayers
								4,587			Gross Tax

Fiscal Year 2021	Total for City	Agriculture, Forestry, Fishing, and Hunting	Mining, Quarrying, Oil & Gas Extraction	Utilities	Construction	Manufacturing	Wholesale Trade	Retail Trade	Transportation & Warehousing	Informatior
Dudu USU	City	and Hunting	OII & Gas Extraction						warenousing	
Duck Hill Number of Taxpayers	10							-		
	12							7		
Gross Tax	206,918							148,122		
Gross Sales	2,959,032							2,119,090	)	
Dumas										
Number of Taxpayers	6									
Gross Tax	179,699									
Gross Sales	2,767,936									
Duncan										
Number of Taxpayers	13							8	3	
Gross Tax	39,082							13,541		
Gross Sales	558,317							193,448	3	
Durant										
Number of Taxpayers	55					6	6 7	31		
Gross Tax	2,152,369					80,642	2 57,379	1,346,675	5	
Gross Sales	32,049,674					1,152,024				
East Mississippi CC										
Number of Taxpayers										
Gross Tax										
Gross Sales										
Ecru										
Number of Taxpayers	68							40		
Gross Tax	951,129							660,900		
Gross Sales	13,687,942							9,485,166	5	
Eden										
Number of Taxpayers										
Gross Tax										
Gross Sales										
Edwards										
Number of Taxpayers	27							ε	3	
Gross Tax	379,816							287,095	5	
Gross Sales	5,425,936							4,101,350		
Ellisville	., .,							, - ,		
Number of Taxpayers	151		4		6	3	7 5	75		
Gross Tax	6,823,112		49,182		18,351			4,313,708		
Gross Sales	101,775,873		702,607		262,152	2 1,869,692	2 777,335	65,490,485	)	
Enterprise										
Number of Taxpayers	20							8		
Gross Tax	351,227							225,393		
Gross Sales	5,017,525							3,219,905	5	
Ethel										
Number of Taxpayers	7							4	Ļ	
Gross Tax	158,370							134,873	3	
Gross Sales	2,262,435							1,926,754	l .	
Eupora										
Number of Taxpayers	93				4	1	6	52	2	
Gross Tax	2,501,871						46,690	1,558,493		
Gross Sales	36,212,144						667,054	22,641,198		
Falcon										
Number of Taxpayers										
Gross Tax										
Gross Sales										
Falkner										
Number of Taxpayers	19							8		
Gross Tax	391,074							320,265		
Gross Sales	5,947,154							4,857,242	2	
Farmington										
Number of Taxpayers	21							8	3	
Gross Tax	327,841							170,581		
	4,707,592				1			2,461,019		

	Real Estate,	Professional,	-	Administrative Support,		Health Care &	Arts,		_		Fiscal Year 2021
Finance &	Rental &	Scientific, &	Companies &		Educational	Social		Accommodations	Other	Public	
nsurance	Leasing	Technical Services	Enterprises	& Remediation Services	Services	Assistance	& Recreation	& Food Services	Services	Administration	
											Duck
											Number of Taxpayers
											Gross Tax
											Gross Sales
											Dun
											Number of Taxpayers
											Gross Tax
											Gross Sales
											Number of Taxpayers
											Gross Tax
											Gross Sales
											Du
								5	5		Number of Taxpayers
								25,124	504,061		Gross Tax
								358,921	7,200,877		Gross Sales
								000,021	1,200,011		East Mississippi
											Number of Taxpayers
											Gross Tax
											Gross Sales
											E
								10	7		Number of Taxpayers
								149,074	10,439		Gross Tax
								2,129,625	149,125		Gross Sales
								2,120,020	110,120		E
											Number of Taxpayers
											Gross Tax
											Gross Sales
											Edwa
								7	4		Number of Taxpayers
								10,468	13,010		Gross Tax
								149,549	185,856		Gross Sales
								,	,		Ellis
					4			26	13	1	Number of Taxpayers
					0			1,457,940	372,801		Gross Tax
					0			20,827,708	5,357,870		Gross Sales
								-,- ,	-,,-		Enterp
											Number of Taxpayers
											Gross Tax
											Gross Sales
											E
											Number of Taxpayers
											Gross Tax
											Gross Sales
											Eup
								14	7		Number of Taxpayers
								468,703	25,266		Gross Tax
								6,695,755	455,010		Gross Sales
											Fal
											Number of Taxpayers
											Gross Tax
											Gross Sales
											Fall
	4	L.									Number of Taxpayers
	11,222										Gross Tax
	160,308										Gross Tax Gross Sales
	100,308										Gross Sales Farming
											Number of Taxpayers
											Gross Tax

Fiscal Year 2021	Total for	Agriculture, Forestry, Fishing,	Mining, Quarrying,	Utilities	Construction	Manufacturing	Wholesale Trade	Retail Trade	Transportation &	Information
	City	and Hunting	Oil & Gas Extraction						Warehousing	
Fayette										
Number of Taxpayers	58					5		37		
Gross Tax	889,569					1,905		674,371		
Gross Sales	12,821,621					27,213		9,747,361		
Flora					_	_				
Number of Taxpayers	92				7			40		
Gross Tax	2,148,093				44,122			1,451,571		
Gross Sales	31,050,467				630,319	113,489		21,051,112		
Florence										
Number of Taxpayers	162				11			71		
Gross Tax	4,937,142				102,453	197,245	62,091	2,327,296		
Gross Sales	72,577,127				1,463,612	2,817,792	887,013	35,264,040		
Flowood										
Number of Taxpayers	912				72	43	73	361	9	
Gross Tax	73,542,529				1,164,912	1,268,875	3,661,756	48,657,026	157,314	1,733,56
Gross Sales	1,096,582,107				18,009,292	18,187,951	65,425,845	726,257,682	2,247,347	24,765,2
Forest										
Number of Taxpayers	270				11	7	12	151	5	
Gross Tax	13,907,376				131,180	130,236	371,415	10,222,807	10,741	
Gross Sales	215,598,163				1,878,705	1,972,328	8,194,729	159,956,138	153,446	
French Camp										
Number of Taxpayers	6									
Gross Tax	234,458									
Gross Sales	3,349,400									
Friars Point										
Number of Taxpayers	14							10		
Gross Tax	227,834							52,090		
Gross Sales	3,254,766							744,140		
Fulton	0,20 1,1 00							,		
Number of Taxpayers	218				9	15	12	107		
Gross Tax	10,111,255				133,823			7,091,829		
Gross Sales	150,440,437				1,913,750		4,341,256	106,537,573		
Gattman	130,440,437				1,813,730	550,051	4,541,250	100,007,070		
Number of Taxpayers										
Gross Tax										
Gross Sales										
Gautier						-				
Number of Taxpayers	314				21			160		
Gross Tax	15,101,892				491,822			10,601,036		
Gross Sales	222,444,492				7,026,028	3,843,484	2,987,674	158,130,635		
Georgetown										
Number of Taxpayers	10							6		
Gross Tax	226,884							202,789		
Gross Sales	3,241,199							2,896,982		
Glen										
Number of Taxpayers	11							7		
Gross Tax	335,600							260,766		
Gross Sales	4,802,194							3,733,148		
Glendora										
Number of Taxpayers	6							4		
Gross Tax	20,357							10,777		
Gross Sales	290,814							153,963		
Gloster										
Number of Taxpayers	39							19		
Gross Tax	1,030,795							912,631		
Gross Sales	14,801,071							13,113,012		
Gluckstadt							I			
Gluckstadt	199				23	13	17	78		
	199 1,067,055				23 22,742			78 503,821		

	Real Estate,	Professional,	Management of Administrative Support,		Health Care &	Arts,				Fiscal Year 2021
inance &	Rental &	Scientific, &	Companies & Waste Management,	Educational	Social	Entertainment,	Accommodations	Other	Public	
surance	Leasing	Technical Services	Enterprises & Remediation Services	Services	Assistance	& Recreation	& Food Services	Services	Administration	1
										Fay
							11			Number of Taxpayers
							48,194			Gross Tax
							688,491			Gross Sales
										F
	6						16	7	,	Number of Taxpayers
	24,430						307,383	84,789	)	Gross Tax
	398,044						4,391,181	1,211,275	5	Gross Sales
										Flore
						4	19	24	Ļ	Number of Taxpayers
						148,774	1,075,556	356,658	}	Gross Tax
						2,125,341	15,365,081	5,097,779	)	Gross Sales
										Flow
4	21	40	25		22	7	156	59	)	Number of Taxpayers
4,754	899,712	396,317			93,821		11,771,349	1,579,980		Gross Tax
67,909	13,104,800	5,661,670			1,340,299		168,162,121	22,571,143		Gross Sales
07,303	13,104,000	3,001,070	12,000,100		1,040,200	730,731	100,102,121	22,071,140	,	Fo
								00		
							44	26		Number of Taxpayers
							1,675,373	509,250		Gross Tax
							23,933,907	7,275,006	i	Gross Sales
										French Ca
										Number of Taxpayers
										Gross Tax
										Gross Sales
										Friars P
										Number of Taxpayers
										Gross Tax
										Gross Sales
										Fu
						4	41	21		Number of Taxpayers
						25,942	1,755,923	259,509		Gross Tax
						370,605	25,084,607	3,707,271		Gross Sales
						010,000	20,004,007	0,707,271		Gatt
										Number of Taxpayers
										Gross Tax
										Gross Sales
										Gai
	12	9				6	43	18		Number of Taxpayers
	53,174	9,333				45,800	1,974,800	222,283		Gross Tax
	759,634	133,327	1,335,950			654,284	28,211,432	3,175,478	8	Gross Sales
										Georget
										Number of Taxpayers
										Gross Tax
										Gross Sales
										(
										Number of Taxpayers
										Gross Tax
										Gross Sales
										Glen
										Number of Taxpayers
										Gross Tax
										Gross Sales
										Glo
							9	4		Number of Taxpayers
							3,816	504	Ļ	Gross Tax
							54,517	7,203	3	Gross Sales
										Glucks
	7	7	8				16	18	3	Number of Taxpayers
	9,339	4,547	19,053				81,238	209,391		Gross Tax
		64,959					1,160,536	3,000,486		Gross Sales

Fiscal Year 2021	Tatal	Agriculture,	Mining,	14:12	Quert II	Manufact	W/h-1	Detell T	<b>T</b>	Inform 1
	Total for City	Forestry, Fishing, and Hunting	Quarrying, Oil & Gas Extraction	Utilities	Construction	Manufacturing	Wholesale Trade	Retail Trade	Transportation & Warehousing	Information
Golden	Oity	and hunding	On & Gas Extraction						Wateriousing	
Number of Taxpayers	18							9		
Gross Tax	237,736							160,429		
Gross Sales	3,562,725							2,436,616		
Goodman										
Number of Taxpayers	23							18		
Gross Tax	227,800							177,238		
Gross Sales	3,254,456							2,532,137		
Greenville										
Number of Taxpayers	919	5			34	46	83	446	9	
Gross Tax	36,945,934	54,569			711,495	593,561	782,772	25,245,830	135,808	1,294,11
Gross Sales	544,705,326	787,126			10,164,218	9,759,878	12,355,763	374,443,233		18,487,30
Greenwood										
Number of Taxpayers	607				25	25	45	319		
Gross Tax	30,424,187				286,883	495,949	2,835,556	19,055,673		
Gross Sales	506,011,686				4,275,771	9,074,300	75,293,811	305,517,013		
Grenada										
Number of Taxpayers	528				24	25	36	255		
Gross Tax	29,689,347				267,622		964,314	21,089,662		778,48
Gross Sales	466,661,970				3,823,167	3,619,178	24,512,682	332,665,387		11,121,15
Gulfport	100,001,010				0,020,101	0,010,110	2 1,0 12,002	002,000,001		
Number of Taxpayers	2,360		4	4	189	114	172	1,025	18	2
Gross Tax	158,704,923		17,766	3,841,226		3,014,203	12,888,791	96,621,161		4,700,89
Gross Sales	2,355,459,351		253,800	54,874,663	48,408,110	43,253,734	189,318,274	1,459,791,271		67,155,66
	2,333,439,331		255,800	34,074,003	40,400,110	43,233,734	109,310,274	1,439,791,271	5,270,951	07,135,00
Gunnison	10									
Number of Taxpayers	10									
Gross Tax	48,242									
Gross Sales	689,170									
Guntown										
Number of Taxpayers	48					6		26		
Gross Tax	1,156,750					5,600		860,400		
Gross Sales	16,601,693					79,997		12,368,125		
Hatley										
Number of Taxpayers	5									
Gross Tax	202,180									
Gross Sales	2,888,283									
Hattiesburg										
Number of Taxpayers	1,963	5			67	90	105	984	12	1
Gross Tax	143,860,325	10,092			1,063,401	2,352,922	7,412,763	95,545,305	31,196	4,733,50
Gross Sales	2,173,949,763	144,169			15,191,441	33,613,166	130,474,501	1,454,847,295	445,653	67,621,49
Hazlehurst										
Number of Taxpayers	160				5	5	9	76		
Gross Tax	8,327,172				238,054	25,236	315,424	5,930,084		279,44
Gross Sales	119,553,988				3,400,768	360,508	4,507,926	85,307,996		3,992,04
Heidelberg										
Number of Taxpayers	32						4	17		
Gross Tax	916,972						150,087	519,336		
Gross Sales	13,103,648						2,144,096	7,423,130		
Hernando										
Number of Taxpayers	501			4	47	37	46	220		
Gross Tax	26,996,367			418,656	1,471,639	463,497	976,331	17,725,518		
Gross Sales	406,142,379			5,980,803	21,023,413	6,621,381	23,712,803	263,936,454		
Hickory										
riloitory	19							11		
Number of Taxpayers								488,043		
	851,083									
Number of Taxpayers	851,083 22,281,444							17,079,717		
Number of Taxpayers Gross Tax Gross Sales								17,079,717		
Number of Taxpayers Gross Tax Gross Sales Hickory Flat	22,281,444									
Number of Taxpayers Gross Tax Gross Sales								17,079,717 8 291,182		

	Real Estate,	Professional,	-	Administrative Support,		Health Care &	Arts,				Fiscal Year 2021
Finance &	Rental &	Scientific, &	Companies &		Educational			Accommodations	Other	Public	
nsurance	Leasing	Technical Services	Enterprises	& Remediation Services	Services	Assistance	& Recreation	& Food Services	Services	Administration	
											Go
											Number of Taxpayers
											Gross Tax
											Gross Sales
											Goodi
											Number of Taxpayers
											Gross Tax
											Gross Sales
											Greer
	6	8		12		11	15	145	89	)	Number of Taxpayers
	256,658	33,010		249,830		1,965	40,231	5,155,873	1,383,187	,	Gross Tax
	3,666,538	471,566		3,569,003		28,070	574,725	73,655,326	20,416,237	7	Gross Sales
											Greenw
	7	6		10		6	10	100	41		Number of Taxpayers
	557,344	49,937		39,483		6,859	4,877	3,347,420	1,465,863	3	Gross Tax
	9,094,585	713,381		564,039		97,986	69,672	47,820,284	20,943,079	9	Gross Sales
											Grer
	7	6		6			12	83	60	)	Number of Taxpayers
	567,044			177,754			30,790		1,187,355		Gross Tax
	8,100,629			2,539,336			439,860		17,010,062		Gross Sales
	0,100,020			2,000,000			100,000	01,100,000	,010,002	-	Gult
6	85	39		44	5	28	48	358	191	<u>۸</u>	Number of Taxpayers
14,477	3,209,955			1,632,866					6,016,564		
206,810	48,978,353			23,326,663					86,039,826		Gross Sales
200,010	40,970,333	4,002,030		23,320,003	0	202,013	11,230,020	512,595,510	00,039,020		
								F			Gunr
								5			Number of Taxpayers
								833			Gross Tax
								11,903			Gross Sales
											Gunt
								6			Number of Taxpayers
								123,008			Gross Tax
								1,757,257			Gross Sales
											Ha
											Number of Taxpayers
											Gross Tax
											Gross Sales
											Hatties
14	35	36		39	16	25	33	368	110	)	Number of Taxpayers
52,690	1,788,247	678,339		1,030,248	0	17,416	306,349	21,814,356	3,913,683	3	Gross Tax
752,713	29,845,253	9,690,564		14,718,864	0	248,798	4,376,417	311,633,654	55,919,869	)	Gross Sales
											Hazleh
								37	18	3	Number of Taxpayers
								1,063,491	202,651		Gross Tax
								15,192,722	2,895,020	)	Gross Sales
											Heidell
											Number of Taxpayers
											Gross Tax
											Gross Sales
											Herna
	7	16		7			8	60	40	h	Number of Taxpayers
											Gross Tax
	15,020			53,560			16,155		897,395		
	214,569	411,930		765,148			230,780	55,279,757	12,819,934	ł	Gross Sales
											Hie
											Number of Taxpayers
											Gross Tax
											Gross Sales
											Hickory
											Number of Taxpayers
											Gross Tax
											Gross Sales

Fiscal Year 2021		Agriculture,	Mining,							
	Total for City	Forestry, Fishing, and Hunting	Quarrying, Oil & Gas Extraction	Utilities	Construction	Manufacturing	Wholesale Trade	Retail Trade	Transportation & Warehousing	Information
Hinds Community College	-									
Number of Taxpayers										
Gross Tax										
Gross Sales										
Hollandale										
Number of Taxpayers	63						4	21		
Gross Tax	1,161,240						806	612,751		
Gross Sales	17,525,813						18,166	9,004,533		
Holly Springs										
Number of Taxpayers	242				13	13	11	128		
Gross Tax	7,895,193				34,691	91,227	7,162	6,129,031		
Gross Sales	114,388,629				495,586	1,324,299	102,311	89,136,694		
Horn Lake										
Number of Taxpayers	492				31	30	52	199		
Gross Tax	36,328,421				881,968	557,531	1,725,673	23,638,342		1,068,98
Gross Sales	521,004,274				12,682,658		25,752,603	338,441,450		15,271,23
Houlka										
Number of Taxpayers	26							14		
Gross Tax	539,056							435,454		
Gross Sales	8,266,162							6,786,131		
Houston										
Number of Taxpayers	186				7	7	12	104		
Gross Tax	7,946,416				40,784		144,035	5,324,418		
Gross Sales	123,932,465				582,629		2,694,917	81,716,720		
Indianola							, <u>,</u> .	- , -, -		
Number of Taxpayers	255				9	5	20	137		
Gross Tax	11,206,893				85,963		565,152	7,530,622		
Gross Sales	178,842,673				1,228,049		19,740,090	113,407,226		
Inverness	170,042,075				1,220,043	2,000,000	13,740,030	110,407,220		
Number of Taxpayers	25							11		
Gross Tax	23 338,219							157,072		
Gross Sales	5,311,737							2,343,813		
Isola	5,511,757							2,545,615		
Number of Taxpayers	13							5		
Gross Tax	105,258							49,140		
Gross Sales	1,551,514							749,827		
Itta Bena										
Number of Taxpayers	45							22		
Gross Tax	724,810							477,231		
Gross Sales	11,217,739							6,899,467		
luka					_					
Number of Taxpayers	165				7		15	78		
Gross Tax	5,855,909				34,904		89,334	4,026,576		228,90
Gross Sales	88,430,788				498,623	4,804,002	2,390,368	59,998,040		3,270,02
Jackson		_								
Number of Taxpayers	4,913						854	2,043		3
Gross Tax	178,848,071	1,925					12,721,556	104,358,096		9,722,12
	2,762,040,781	27,500	3,077,190	128,830,925	48,655,894	31,177,782	205,631,720	1,670,918,990	367,070	138,887,50
Jonestown										
Number of Taxpayers	18							10		
Gross Tax	201,122							83,119		
Gross Sales	2,874,255							1,188,504		
Jumpertown										
Number of Taxpayers	6							4		
Gross Tax	144,395							134,600		
Gross Sales	2,084,031							1,944,102		
Kilmichael										
Number of Taxpayers	12							g		
Gross Tax	390,533							340,544		
Gross Sales	5,579,050							4,864,919		

	Real Estate,	Professional,		Administrative Suppo			Health Care &	Arts,				Fiscal Year 2021
Finance &	Rental &	Scientific, &	Companies &	Waste Management		ucational	Social		Accommodations	Other	Public	
isurance	Leasing	Technical Services	Enterprises	& Remediation Service	ces S	ervices	Assistance	& Recreation	& Food Services	Services	Administration	
												Hinds Community Collect
												Number of Taxpayers
												Gross Tax
												Gross Sales
												Hollanda
									18	g	)	Number of Taxpayers
									27,148	53,113	5	Gross Tax
									387,828	1,074,943	3	Gross Sales
												Holly Spring
							4	5	44	12	2	Number of Taxpayers
							3,269	1,011	1,043,227	33,950	)	Gross Tax
							46,702	14,449	14,903,237	484,998	3	Gross Sales
												Horn Lak
	10	9			12			5	82	47	,	Number of Taxpayers
	213,600	22,425		47,	788			66,304	6,368,158	1,152,568		Gross Tax
	3,144,159	320,361		682,				947,196		16,465,250		Gross Sales
	., ,	,						- ,		.,,		Houlk
										4	l.	Number of Taxpayers
										36,123		Gross Tax
												Gross Sales
										516,042	<u> </u>	
												Housto
									23	14		Number of Taxpayers
									1,584,993	351,149		Gross Tax
									22,642,758	9,026,743	}	Gross Sales
												Indiano
	4								47	18	3	Number of Taxpayers
	54,431								1,807,702	155,596	5	Gross Tax
	777,586								25,824,310	2,390,953	5	Gross Sales
												Invernes
									4			Number of Taxpayers
									30,972			Gross Tax
									442,452			Gross Sales
												Iso
												Number of Taxpayers
												Gross Tax
												Gross Sales
												Itta Ber
									8			Number of Taxpayers
									41,701			Gross Tax
									595,724			Gross Sales
												luk
									30	10	)	Number of Taxpayers
									892,103	59,304		Gross Tax
									12,744,324	847,207		Gross Sales
									12,744,524	047,207		
10		110				07					10	Jackso
13	64	116			84	27	27			381		Number of Taxpayers
138,440	2,004,797	665,942		1,263,		603	13,224			8,461,528		Gross Tax
1,977,719	30,037,388	9,513,461		18,060,5	241	8,614	188,920	5,035,431	339,678,726	121,981,601	7,984,104	Gross Sales
												Jonestow
												Number of Taxpayers
												Gross Tax
												Gross Sales
												Jumpertov
												Number of Taxpayers
												Gross Tax
												Gross Sales
												Kilmicha
												Number of Taxpayers
												ι απιροι Οι ταλμάγειδ
												Gross Tax

Fiscal Year 2021	Total for City	Agriculture, Forestry, Fishing, and Hunting	Mining, Quarrying, Oil & Gas Extraction	Utilities	Construction	Manufacturing	Wholesale Trade	Retail Trade	Transportation & Warehousing	Information
Kosciusko										
Number of Taxpayers	297				19	8	19	158		
Gross Tax	13,150,479				219,989	194,326	232,695	9,570,892		
Gross Sales	194,308,728				3,199,363	2,776,083	3,723,312	142,687,529		
Kossuth										
Number of Taxpayers	7									
Gross Tax	265,322									
Gross Sales	3,812,637									
Lake										
Number of Taxpayers	20							10		
Gross Tax	983,442							784,319		
Gross Sales	14,049,169							11,204,551		
Lambert										
Number of Taxpayers	19							10		
Gross Tax	156,369							77,807		
Gross Sales	2,233,842							1,111,531		
Laurel	2,200,042							1,111,001		
	842		15		42	45	67	410	4	
Number of Taxpayers Gross Tax					42			412		1
	56,531,679		993,459		767,593		3,933,693	35,911,589		2,022,93
Gross Sales	870,286,083		14,192,271		11,128,804	33,393,204	65,578,893	556,973,912	139,380	28,899,12
Leakesville										
Number of Taxpayers	72						4	38		
Gross Tax	2,507,724						9,226	1,908,124		
Gross Sales	35,896,672						131,803	27,330,962		
Learned										
Number of Taxpayers										
Gross Tax										
Gross Sales										
Leland										
Number of Taxpayers	120					6	14	51		
Gross Tax	2,861,816					3,987	694,978	1,379,191		
Gross Sales	61,212,268					56,955	26,121,731	23,838,430		
Lena										
Number of Taxpayers	11							5		
Gross Tax	114,725							69,806		
Gross Sales	1,638,935							997,226		
Lexington	,,									
Number of Taxpayers	98					5		58		
Gross Tax	2,000,127					6,029		1,465,903		
Gross Sales	30,900,432					86,127		21,016,378		
Liberty	00,000,402					00,127		21,010,010		
Number of Taxpayers	44					4		28		
Gross Tax						4 22,724				
	1,417,946							1,055,110		
Gross Sales	20,835,198					324,630		15,121,199		
Long Beach										
Number of Taxpayers	363				39			132		
Gross Tax	10,360,889				383,326			4,730,614		
Gross Sales	149,937,544				5,476,086	666,120	2,138,058	69,461,651		
Louin										
Number of Taxpayers	6							4		
Gross Tax	199,824							170,873		
Gross Sales	2,854,627							2,441,048		
Louise										
Number of Taxpayers	10									
Gross Tax	97,707									
Gross Sales	1,395,815									
Louisville										
	253				13	14	15	132		
Number of Taxpayers					10					
Number of Taxpayers Gross Tax	11,496,971				174,238					

	Real Estate,	Professional,	-	Administrative Support,		Health Care &	Arts,			<b>.</b>	Fiscal Year 2021
Finance &	Rental &	Scientific, &	Companies &	Waste Management,	Educational	Social		t, Accommodations	Other	Public	
nsurance	Leasing	Technical Services	Enterprises	& Remediation Services	Services	Assistance	& Recreation	& Food Services	Services	Administration	
	4							49		24	Kosci Number of Taxpayers
								48		24	
	125,722							1,535,471	636,40		Gross Tax
	1,796,029							21,935,299	9,119,99	91	Gross Sales
											Kos
											Number of Taxpayers
											Gross Tax
											Gross Sales
											Number of Taxpayers
											Gross Tax
											Gross Sales
											Lan
								5			Number of Taxpayers
								8,311			Gross Tax
								118,728			Gross Sales
											L
	12	14		10	)		6 1	11 135	5	50	Number of Taxpayers
	229,331	52,681		104,604			0 50,19		2,308,17		Gross Tax
	3,276,163	752,589		1,494,337			0 717,04		33,076,46		Gross Sales
	3,270,103	752,565		1,494,337			0 717,0-	104,030,230	33,070,40		
								10		10	Leake
								10		10	Number of Taxpayers
								187,728	190,76		Gross Tax
								2,681,825	2,725,23	37	Gross Sales
											Lea
											Number of Taxpayers
											Gross Tax
											Gross Sales
											Le
								4 19	1	2	Number of Taxpayers
								0 300,719	138,41	19	Gross Tax
								0 4,295,985	1,977,41	6	Gross Sales
											1
											Number of Taxpayers
											Gross Tax
											Gross Sales
											Lexin
								19		6	Number of Taxpayers
								241,262	26,04		Gross Tax
								3,446,601	372,05	8	Gross Sales
											Li
								5			Number of Taxpayers
								143,508			Gross Tax
								2,050,118			Gross Sales
											Long B
	23	11		g	9			7 66	3	31	Number of Taxpayers
	167,949	9,796		403,337	7		5,00	2,440,428	528,07	2	Gross Tax
	2,399,268	139,942		5,761,962	2		71,47	79 34,863,260	7,587,26	68	Gross Sales
											L
											Number of Taxpayers
											Gross Tax
											Gross Sales
											L
											Number of Taxpayers
											Gross Tax
											Gross Sales
											Louis
	4	8						41	1	6	Number of Taxpayers
	112,702	12,192						1,737,013	442,05	59	Gross Tax
	1,700,095	174,171	1					24,814,474	6,315,13	1	Gross Sales

Fiscal Year 2021	Total for City	Agriculture, Forestry, Fishing, and Hunting	Mining, Quarrying, Oil & Gas Extraction	Utilities	Construction	Manufacturing	Wholesale Trade	Retail Trade	Transportation & Warehousing	Information
Lucedale										
Number of Taxpayers	194				4	8	8	110		
Gross Tax	15,956,752				7,296	181,315	820,636	11,738,199		
Gross Sales	247,817,855				104,227	2,590,216	20,640,345	178,635,848		
Lula	<u>_</u>									
Number of Taxpayers	6									
Gross Tax Gross Sales	33,227 474,671									
Lumberton	474,071									
Number of Taxpayers	46					5		24		
Gross Tax	1,010,466					16,676		751,890		
Gross Sales	14,435,236					238,226		10,741,291		
Lyon										
Number of Taxpayers	11							7		
Gross Tax	145,015							65,453		
Gross Sales	2,071,640							935,049		
Maben										
Number of Taxpayers	25							13		
Gross Tax	483,775							334,370		
Gross Sales	6,992,937							4,858,575		
Macon										
Number of Taxpayers	109					8	4	55		
Gross Tax	3,294,113					25,370				
Gross Sales	47,464,417					419,614	174,042	34,543,746		
Madison										
Number of Taxpayers	782				79					9
Gross Tax	54,012,840				974,708					2,511,042
Gross Sales Magee	780,258,781				13,924,400	11,306,986	3,635,821	580,871,476		35,872,022
Number of Taxpayers	228				8	7	11	122		
Gross Tax	13,560,770				92,783			9,205,653		
Gross Sales	197,216,495				1,331,182					
Magnolia										
Number of Taxpayers	70						5	43		
Gross Tax	2,359,490						544,746	1,170,189		
Gross Sales	46,148,565						20,185,457	16,749,471		
Mantachie										
Number of Taxpayers	54					5		27		
Gross Tax	1,418,947					16,057		1,049,807		
Gross Sales	20,386,418					332,634		14,998,472		
Mantee										
Number of Taxpayers	6									
Gross Tax	166,812									
Gross Sales Marietta	2,422,605									
Number of Taxpayers	9							5		
Gross Tax	9 292,714							221,870		
Gross Sales	4,181,635							3,169,572		
Marion	1,101,000							0,100,012		
Number of Taxpayers	51						4	23		
Gross Tax	1,460,862						92,034			
Gross Sales	20,908,610						1,353,658			
Marks										
Number of Taxpayers	83						4	49		
Gross Tax	1,018,851						4,459	657,279		
Gross Sales	15,328,948						179,193	10,039,155		
Mathiston										
Number of Taxpayers	43				5			21		
Gross Tax	1,301,790				2,512			1,057,434		
Gross Sales	18,605,228				35,892			15,108,844		

Finance &	Real Estate, Rental &	Professional, Scientific, &	Management of Companies &	Administrative Support, Waste Management,	Educational	Health Care & Social	Arts, Entertainment,	Accommodations	Other	Public	Fiscal Year 2021
nsurance		Technical Services	Enterprises	& Remediation Services		Assistance		& Food Services	Services	Administration	ı
											Luce
								38	1	4	Number of Taxpayers
								2,081,151	312,52		Gross Tax
								29,730,725	4,464,60		Gross Sales
								20,700,720	1,101,00	•	
											Number of Taxpayers
											Gross Tax
											Gross Sales
											Lumbe
								8		4	Number of Taxpayers
								64,032	9,40		Gross Tax
								914,742	134,37	7	Gross Sales
											L
											Number of Taxpayers
											Gross Tax
											Gross Sales
											Ма
										4	Number of Taxpayers
									40,30	6	Gross Tax
									575,80		Gross Sales
									,		Ma
								21	1	1	Number of Taxpayers
								378,372	161,08		Gross Tax
											Gross Sales
								5,405,310	2,363,77	2	
					_						Madi
	8			21						1	Number of Taxpayers
	27,058			210,344					249,75		Gross Tax
	386,536	4,909,861		3,004,914	0	C	3,616,56	109,296,211	3,567,89	9	Gross Sales
											Ma
	6			4				45	1	4	Number of Taxpayers
	204,798			19,735				2,196,737	225,54	2	Gross Tax
	2,925,687			281,928				31,381,954	3,222,02	3	Gross Sales
											Magr
								11			Number of Taxpayers
								305,827			Gross Tax
								4,368,951			Gross Sales
											Manta
								7			Number of Taxpayers
								187,099			Gross Tax
								2,672,848			Gross Sales
								2,072,040			
											Mar
											Number of Taxpayers
											Gross Tax
											Gross Sales
											Mari
											Number of Taxpayers
											Gross Tax
											Gross Sales
											Ma
								9		7	Number of Taxpayers
								121,156	239,55	4	Gross Tax
								1,730,793	3,422,19		Gross Sales
											Μ
								19		6	Number of Taxpayers
											Gross Tax
								191,070	31,06		
								2,729,567	443,76	2	Gross Sales
										_	Mathi
			1					4		7	Number of Taxpayers
								78,525 1,121,783	15,18 216,92	5	Gross Tax Gross Sales

Fiscal Year 2021	Total for City	Agriculture, Forestry, Fishing, and Hunting	Mining, Quarrying, Oil & Gas Extraction	Utilities	Construction	Manufacturing	Wholesale Trade	Retail Trade	Transportation & Warehousing	Information
Mayersville	City	and Hunting	On & Gas Extraction						wateriousing	
Number of Taxpayers	4									
Gross Tax	- 38,106									
Gross Sales	544,376									
McComb	544,570									
Number of Taxpayers	540				10	17	07	202		
	542				19		27	293		
Gross Tax	33,616,232				330,893		1,773,859	23,769,736		873,36
Gross Sales	499,137,983				4,727,043	2,569,912	31,246,142	352,568,221		12,476,62
McCool										
Number of Taxpayers										
Gross Tax										
Gross Sales										
McLain										
Number of Taxpayers	8							5		
Gross Tax	282,132							260,433		
Gross Sales	4,030,457							3,720,465		
Meadville										
Number of Taxpayers	28							16		
Gross Tax	746,253							536,013		
Gross Sales	10,690,761							7,687,330		
Mendenhall	.,,	<u> </u>						.,		
Number of Taxpayers	137				9	7	5	75		
Gross Tax	4,584,826				585,269		193,808	3,028,487		
Gross Sales										
	69,486,856				8,360,984	606,132	5,574,731	44,447,403		
Meridian										
Number of Taxpayers	1,386			6	75		96	653		10
Gross Tax	88,270,282			1,919,650	1,069,109		7,091,919	55,463,180		2,217,05
	1,336,462,037			27,423,577	15,305,455	24,032,789	111,675,117	850,299,391	2,221,514	31,672,159
Merigold										
Number of Taxpayers	16							8		
Gross Tax	596,372							468,094		
Gross Sales	8,523,884							6,691,341		
Metcalfe										
Number of Taxpayers	8							5		
Gross Tax	54,128							27,072		
Gross Sales	773,252							386,748		
Mississippi Gulf Coast CC										
Number of Taxpayers										
Gross Tax										
Gross Sales										
Mississippi State University										
Number of Taxpayers	27									
Gross Tax	1,650,658									
Gross Tax Gross Sales	23,580,835									
	∠ა,ⴢი∪,ၓპ5									
MS Valley State University										
Number of Taxpayers										
Gross Tax										
Gross Sales										
Mize										
Number of Taxpayers	19							7		
Gross Tax	454,078							312,720		
Gross Sales	6,589,976							4,570,585		
Monticello										
Number of Taxpayers	105					4	4	57		
Gross Tax	2,765,031					3,591	75,863	1,896,159		
Gross Sales	39,720,840					147,805	1,083,761	27,211,877		
Montrose	,					.,	,,	,,		
Number of Taxpayers										
Gross Tax										
Gross Tax Gross Sales										
GIUSS GAIES										2024

	Real Estate,	Professional,	-	Administrative Support,		Health Care &	Arts,				Fiscal Year 2021
Finance &	Rental &	Scientific, &	Companies &	<b>u</b> ,	Educational	Social		Accommodations	Other	Public	
nsurance	Leasing	Technical Services	Enterprises	& Remediation Services	Services	Assistance	& Recreation	& Food Services	Services	Administration	
											Mayers Number of Taxpayers
											Gross Tax
											Gross Sales
											McCo
	8			8		g	9 5	94	4	7	Number of Taxpayers
	297,585			169,742					859,863		Gross Tax
	4,251,449			2,424,882					12,283,740		Gross Sales
	4,201,440			2,424,002			5 107,502	. 07,470,770	12,200,740	5	McC
											Number of Taxpayers
											Gross Tax
											Gross Sales
											Mcl
											Number of Taxpayers
											Gross Tax
											Gross Sales
											Mead
								4			Number of Taxpayers
								37,018			Gross Tax
								528,830			Gross Sales
											Menden
								19	14	4	Number of Taxpayers
								316,766	153,908		Gross Tax
								4,525,233	2,198,692		Gross Sales
								,- , - ,	, ,		Meri
9	27	28		21	8	27	7 28	247	94	4	Number of Taxpayers
46,895	1,097,166			454,263					3,353,236		Gross Tax
669,934	22,028,660			6,489,468					47,952,01		Gross Sales
											Merio
											Number of Taxpayers
											Gross Tax
											Gross Sales
											Meto
											Number of Taxpayers
											Gross Tax
											Gross Sales
											Mississippi Gulf Coast
											Number of Taxpayers
											Gross Tax
											Gross Sales
											Mississippi State Unive
					13			7			Number of Taxpayers
					123			467,970			Gross Tax
					1,754			6,685,281			Gross Sales
											MS Valley State Unive
											Number of Taxpayers
											Gross Tax
											Gross Sales
											1
								6			Number of Taxpayers
								82,944			Gross Tax
								1,184,908			Gross Sales
											Montie
								15	1:	3	Number of Taxpayers
								492,659	76,539	Э	Gross Tax
								7,037,985	1,093,408	3	Gross Sales
											Monte
											Number of Taxpayers
											Gross Tax
											Gross Sales

Fiscal Year 2021	Total for City	Agriculture, Forestry, Fishing, and Hunting	Mining, Quarrying, Oil & Gas Extraction	Utilities	Construction	Manufacturing \	Wholesale Trade	Retail Trade	Transportation & Warehousing	Information
Moorhead	,									
Number of Taxpayers	28						4	14		
Gross Tax	529,973						225	439,872		
Gross Sales	8,308,248						3,210	7,021,087		
Morgan City	-,,-						-,	.,		
Number of Taxpayers										
Gross Tax										
Gross Sales										
Morton										
Number of Taxpayers	110				5	5		62		
Gross Tax	2,847,292				40,005	113,740		1,927,491		
Gross Sales	44,987,145				571,494	5,072,690		28,399,307		
Moss Point										
Number of Taxpayers	352				25	20	21	152	4	
Gross Tax	12,204,596				353,550	134,934	402,201	6,923,815	12,328	
Gross Sales	189,921,842				5,050,708	1,927,632	6,207,057	114,020,542		
Mound Bayou						.,	2,251,001	,520,042		
	05							40		
Number of Taxpayers	25							12		
Gross Tax	339,340							128,846		
Gross Sales	4,847,717							1,840,654		
Mt. Olive										
Number of Taxpayers	42						6	19		
Gross Tax	530,675						12,706	394,824		
Gross Sales	7,642,279						181,517	5,701,551		
Myrtle										
Number of Taxpayers	19							10		
Gross Tax	269,267							209,622		
Gross Sales	3,854,066							3,002,000		
Natchez										
Number of Taxpayers	769		19		29	35	37	326	4	
Gross Tax	30,500,056		89,057		446,968	780,633	1,342,069	19,631,166	7,616	1,231,56
Gross Sales	455,730,925		1,272,243		6,385,253	11,152,367	20,230,723	295,591,226	108,804	17,594,10
Nettleton										
Number of Taxpayers	75				5	7		38		
Gross Tax	2,589,116				82,537	41,786		1,643,121		
Gross Sales	41,756,752				1,179,105	596,944		23,802,699		
New Albany										
Number of Taxpayers	406				24	15	20	207		
Gross Tax	23,045,083						1,792,993			302,89
					336,257	348,196		15,355,235		
Gross Sales	343,632,805				4,803,667	8,432,627	26,182,309	229,716,928		4,327,12
New Augusta										
Number of Taxpayers	15							9		
Gross Tax	715,605							536,040		
Gross Sales	10,390,331							7,825,119		
New Hebron										
Number of Taxpayers	18							10		
Gross Tax	471,511							359,801		
Gross Sales	6,735,873							5,140,015		
	0,755,675							5,140,015		
Newton										
Number of Taxpayers	143				4	11	4	79		
Gross Tax	6,229,911				18,527	50,099	39,196	4,257,883		
Gross Sales	89,438,208				264,675	715,696	613,479	61,192,630		
North Carrollton										
Number of Taxpayers	22							10		
Gross Tax	202,373							53,670		
Gross Sales	2,891,044							766,718		
	2,001,044							700,710		
Noxapater										
Number of Taxpayers	19							12		
Gross Tax	501,531							398,149		
Gross Sales	7,453,410				1			5,687,838		

	Real Estate,	Professional,	-	Administrative Support,		Health Care &	Arts,				Fiscal Year 2021
Finance &	Rental &	Scientific, &	Companies &	Waste Management,	Educational	Social		Accommodations	Other	Public	
nsurance	Leasing	Technical Services	Enterprises	& Remediation Services	Services	Assistance	& Recreation	& Food Services	Services	Administration	
											Moort
								8			Number of Taxpayers
								25,646			Gross Tax
								366,368			Gross Sales
											Morgan
											Number of Taxpayers
											Gross Tax
											Gross Sales
											Mo
								19	11		Number of Taxpayers
								468,602	21,457		Gross Tax
								6,694,309	306,534	1	Gross Sales
											Moss
		9		Ę	5			7 71	29	9	Number of Taxpayers
		12,061		32,583	3		20,97	2,769,607	352,623		Gross Tax
		172,306		465,474	1		299,59	1 39,565,818	5,037,466	5	Gross Sales
											Mound E
								5	4		Number of Taxpayers
								5,251	26,270	)	Gross Tax
								75,011	375,279	)	Gross Sales
											Mt.
								8			Number of Taxpayer
								20,425			Gross Tax
								291,785			Gross Sales
											r i
											Number of Taxpayer
											Gross Tax
											Gross Sales
											Na
	10			17		7			49		Number of Taxpayer
	514,530			172,475		3,865			779,529		Gross Tax
	10,788,698	580,601		2,463,924	1	55,214	1,797,280	66,566,288	11,508,633	3	Gross Sales
											Net
								11	7		Number of Taxpayer
								336,811	102,454		Gross Tax
								4,811,592	1,463,623	3	Gross Sales
_											New A
7	8					5			31		Number of Taxpayer
94,034	56,257					(			532,793		Gross Tax
1,343,342	836,844	900,309					) 41,939	9 52,115,057	7,612,539	)	Gross Sales
											New Au
											Number of Taxpayer
											Gross Tax
											Gross Sales
											New H
								4			Number of Taxpayer
								44,404			Gross Tax
								634,349			Gross Sales
											N
				8				19	10		Number of Taxpayer
				1,749				1,203,421	189,280		Gross Tax
				24,984	ł			17,191,725	2,724,213	3	Gross Sales
											North Car
								6			Number of Taxpayer
								51,471			Gross Tax
								735,302			Gross Sales
											Noxa
											Number of Taxpayer
											Gross Tax
											Gross Sales

Fiscal Year 2021	Total for City	Agriculture, Forestry, Fishing, and Hunting	Mining, Quarrying, Oil & Gas Extraction	Utilities	Construction	Manufacturing \	Wholesale Trade	Retail Trade	Transportation & Warehousing	Information
Dakland	ony	una rianang	on a das Extraction						Marchousing	
Number of Taxpayers	25							12		
Gross Tax	409,196							344,613		
Gross Sales	5,845,660							4,923,040		
Ocean Springs										
Number of Taxpayers	825				48	41	33	334		
Gross Tax	33,373,144				661,005	328,442	227,830	21,829,996		1,707,16
Gross Sales	480,507,684				9,442,922	4,692,030	3,254,721	315,605,572		24,388,1
Okolona										
Number of Taxpayers	75					4		48		
Gross Tax	1,705,894					17,416		1,210,256		
Gross Sales	24,618,625					248,798		17,533,175		
Dlive Branch										
Number of Taxpayers	1,148				96	81	131	479	9	
Gross Tax	81,570,318				1,983,329	1,188,747	5,442,043	50,691,813	45,517	1,953,7
Gross Sales	1,203,813,945				28,333,267	16,982,107	82,428,580	757,996,511	650,242	27,911,0
Dsyka	.,,,_						,,	,,	,	,,
Number of Taxpayers	10							7		
	19 210 150									
Gross Tax	319,150							179,437		
Gross Sales	4,559,710							2,563,812		
Dxford										
Number of Taxpayers	1,014				72	31	29	436		
Gross Tax	62,417,519				739,896	179,031	1,056,927	39,782,918		3,434,1
Gross Sales	920,847,847				10,569,942	2,582,848	16,122,292	596,447,367		49,059,1
ace										
Number of Taxpayers	9							4		
Gross Tax	30,763							13,488		
Gross Sales	439,465							192,691		
Pachuta										
Number of Taxpayers	11							5		
Gross Tax	259,260							219,538		
Gross Sales	3,703,712							3,136,250		
Paden	5,705,712							3,130,230		
Number of Taxpayers										
Gross Tax										
Gross Sales										
Pascagoula										
Number of Taxpayers	652				47	36	38	310		
Gross Tax	34,668,688				296,471	450,467	1,065,299	22,809,765		2,065,6
Gross Sales	513,047,935				4,347,384	6,437,560	15,300,120	343,438,791		29,509,9
Pass Christian										
Number of Taxpayers	184				18	12	13	55		
Gross Tax	9,466,963				387,879	219,234	62,156	6,953,324		
Gross Sales	139,060,420				9,297,134	3,131,919	887,936	99,395,284		
Paulding										
Number of Taxpayers										
Gross Tax										
Gross Sales										
Pearl	- · -								_	
N 1 6-	942				62		106	404	5	
Number of Taxpayers	72,155,798				1,290,845	1,954,142	5,702,097	45,626,343	847	1,855,6
Gross Tax					18,440,743	28,207,681	88,664,168	675,560,030	12,098	26,509,3
	1,062,788,745				1					
Gross Tax Gross Sales	1,062,788,745						I			
Gross Tax Gross Sales	1,062,788,745				6		6	34		
Gross Tax Gross Sales Pelahatchie					6 227,994		6 17,154	34 1,416,091		
Gross Tax Gross Sales Pelahatchie Number of Taxpayers	66									
Gross Tax Gross Sales Pelahatchie Number of Taxpayers Gross Tax Gross Sales	66 2,357,795				227,994		17,154	1,416,091		
Gross Tax Gross Sales Pelahatchie Number of Taxpayers Gross Tax Gross Sales Petal	66 2,357,795 36,993,807				227,994 3,257,052	20	17,154 245,054	1,416,091 23,497,398		
Gross Tax Gross Sales Pelahatchie Number of Taxpayers Gross Tax	66 2,357,795				227,994	20 165,922	17,154	1,416,091		1,013,3

10         10         15         13         100         16         13         100	Sance     Asiane     Asiane     Asiane     Asiane     Asiane     Asiane     Asiane     Call       1     1     1     1     1     1     1     1     1       1     1     1     1     1     1     1     1     1       10     1     1     1     1     1     1     1     1       207.73     1     1     1     1     1     1     1     1       207.73     1     1     1     1     1     1     1     1       207.73     1     1     1     1     1     1     1     1       207.73     1     1     1     1     1     1     1     1       207.73     1     1     1     1     1     1     1     1     1       207.73     1     1     1     1     1     1     1     1     1     1       207.74     1     1     1     1     1     1     1     1     1       207.75     1     1     1     1     1     1     1     1     1       207.75     1     1     1     1		Real Estate,	Professional,	Management of	Administrative Support,		Health Care &	Arts,				Fiscal Year 2021
32         32         32         32         32         32         33         34         15         15         15         10<	Image: second	Finance &	Rental &	Scientific, &	Companies &	Waste Management,	Educational	Social	Entertainment,	Accommodations	Other	Public	
32         24         15         15         537         68224           307.66         46.46         200.371         54         567         6.8221           4.305.650         683.540         2.676.735         8.969         497.100         94.60.001           4         277.803         7.89,460         2.676.735         6         2.00         16.29           4         2.79.300         3.3060         2.376.73         7.89,460         0         3.89,690         11.974.400           7         3.204.713         7.89,460         4.858.604         0         5.656.579         969.20160           7         3.204.713         7.89,460         2.4658.604         0         5.656.579         969.20160           1.601         122.339         555.531         5605.215         11.980         2.221.40         12.223.40           1.601         122.339         7.556.533         7.66.613         100.44         12.232.40         198.44         198.444.47           4         19         7         6         13         0.01         2.232.44         198.444.47           1.67.12         2.46.47         1.45.47.56         1.46.47.56         2.45.46.33         1.66.333         1.66.	1	nsurance	Leasing	<b>Technical Services</b>	Enterprises	& Remediation Services	Services	Assistance	& Recreation	& Food Services	Services	Administration	
32         24         16         15         507.66         64.44           307.66         64.44         200.371         574         50.57         6.522.44           4.366.60         603.540         2.276.73         8.160         637.100         94.60.001           4         2.254.300         53.665         2.376.73         6         2.0         565.571           4         2.254.300         53.665         335.962         0         0         365.699         10.2.24           1         2.254.300         53.665         335.962         0         0         365.699         10.2.24           1         2.253.30         753.665         355.6571         6         2.0         1.741.465           1.331         122.339         755.6571         8.003.075         11.850         2.241.44         12.263.633           2.73.44         19.223.59         7.354.673         8.003.075         11.850         2.273.482         140.444.74           1.31         12.75.053         1.96.673         6         13         0.00           1.31.41         2.40.646         7.45         6         13         0.00           1.31.521         2.40.646         7.446	18         15         3         605         Gross Tax           200,371         574         56,557         6,2214         757,160         Gross Tax           200,371         574         56,557         6,403,050         11,245,41         Gross Tax         Gross Tax           200,371         5,196         537,106         9         6         Mundro of Taxpayers           200,371         5,196         537,106         9,03,050         11,245,41         Gross Tax         Gross Tax           200,371         5,196         537,106         9,03,050         6         Mundro of Taxpayers           339,962         0         0         399,599         11,840,53         Gross Tax         Gross Tax           4,866,044         0         5,565,79         168,000,064         43,325,751         Gross Tax         Gross Tax           339,962         0         0         399,692         11,840,31         1,765,050         Gross Tax         Gross Tax           300,375         11,840         220,144         12,628,03         1,765,080         Gross Tax         Gross Tax           300,375         199,712         3,273,42         180,400,44         12,55,727         Gross Sales           44,3622 <td></td> <td>Oakla</td>												Oakla
32         24         16         15         13         109           377,66         46,46         200,371         574         58,57         68,022.14           4,956,669         663,540         2,970,735         68,100         887,100         98,000,00           4         27         19         330,662         0         300,669         11,97,400           4         22,91,713         759,669         330,062         0         5,669,979         168,000,606           7         32,294,713         759,669         4,859,604         0         0         5,669,979         168,000,606           7         32,294,713         759,669         24         17         30         221,66           1,931         112,2,569         565,831         660,215         11,98,00         229,144         12,26,669           27,589         1,760,553         7,909,600         8,001,075         169,712         3,27,142         164,490,44           44,421         2,466         174,15         310,578         177,303         4,544,57           144,121         2,468,00         12,47,40         12,468,40         12,458,40         10,404,44           147,713         8,622         16,57	407.579         Gross Sales         Corean Sprip           208.371         554         55.557         6.622.24         777.100         Gross Tax           2976.733         8.196         837.106         94.63.053         11.245.431         Gross Tax           2976.735         8.196         837.106         94.63.053         11.245.431         Gross Sales         Oute           2976.735         8.196         837.106         94.63.053         11.245.431         Gross Sales         Oute           2976.735         8.196         837.106         94.63.053         11.245.431         Gross Sales         Oute           20         5         6         20         18.820         Gross Sales         Oute         Oute         Gross Sales         Oute         Gross Sales         Oute         Oute         Gross Sales         Oute         Oute         Gross Sales         Oute         Gross Sales         Oute         Oute         Oute         Gross Sales         Gross Sales									5			Number of Taxpayers
32         24         18         15         13         193           307,066         44,448         203,371         674         58,697         69,222           4,355,650         985,540         2,972,735         8,198         637,108         144,362           1,42,362         1,42,362         1,42,362         1,42,362         1,42,362         1,44,362           1         2,254,300         53,065         339,862         0         95,563         1,862,00,000           1         2,224,300         53,065         339,862         0         0         95,563,99         186,000,000           1,001         122,539         555,531         550,215         11,860         222,144         12,228,633           1,1031         122,539         555,531         550,215         11,860         222,144         12,228,633           1,104         1,122,539         555,531         550,215         11,860         2,21,442         140,400,404           1,104         1,124,503         550,513         350,573         11,73,03         4,464,873           1,104,143         31,673         1,741,403         1,741,403         1,741,403         1,214,404         12,856,833           1,104,143	16         15         15         15         56         Number of Taxywes           205.71         574         55.97         5.022.47         Gross Tax           207.735         8.106         837.00         94.603.663         11.245.431         Gross Tax           2,776.735         8.106         837.00         94.603.663         11.245.431         Gross Tax           2,776.735         8.106         837.00         96.0         Number of Taxywes         Oto Taxywes           2,275.735         6.5         9.00         30.606         Gross Tax         Oto Taxywes           3,902         0         90.555.579         1156.000.066         43.925.751         Gross Tax           3,902         0         90.555.579         165.000.066         43.925.751         Gross Tax           4,856.504         0         0         5.55.579         165.000.066         43.925.751         Gross Tax           500.215         11.890         2.201.44         12.080.333         17.85.00         Gross Tax           630.3075         169.712         3.073.45         196.401.42         2.215.43         Gross Tax           630.3075         196.712         3.074.44         12.05.403         1.755.00         Gross T									28,501			Gross Tax
307,696         46,446         200,711         574         58,597         6,822,14           4,396,650         603,400         2,076,735         8,100         637,106         94,833,003           4         27         19         22         6         20         168,2214           1         2,254,330         53,695         339,982         0         365,680         11,751,406           7         32,204,713         758,466         4,856,604         0         365,680         11,751,406           1         2,254,330         53,695         339,982         0         365,680         11,751,406           1,831         12,2530         759,663         660,215         11,800         229,144         12,228,833           27,569         1,750,553         7,306,603         8003,075         196,712         3,273,42         190,409,44           4,171         20         2,237,42         190,409,44         12,228,833         199,409,44         12,228,833         199,409,44           3,121         2,40,446         17,745         310,079         17,7300         4,444,87           4,7742         3,440,659         2,49,780         4,438,622         2,532,84         70,841,402	18         15         13         98         56         Number of Tappyers           208,371         574         58,507         0,623,224         787,10         Gross Tax           2076,735         5,196         937,106         9,463,057         11,245,431         Gross Sees         Okol           2076,735         5,196         937,106         9,463,057         11,245,431         Gross Sees         Okol           22         5         5         5         3,000         Gross Sees         Okol           339,862         0         0         395,699         11,784,405         3,074,045         Gross Seles         Okol           339,862         0         0         3,950,699         108,020,666         43,925,751         Gross Seles         Okol           4,856,804         0         0         5,556,579         108,020,666         3,074,045         Gross Seles         Okol           24         17         730         2,657,51         Gross Seles         Okol         Okol           24         17         730         2,676,51         Gross Seles         Okol         Gross Tax           30,03,075         169,712         3,273,482         10,409,041         2,52,515,433									407,159			Gross Sales
307,696         46,446         200,711         574         58,597         6,822,14           4,396,650         603,400         2,076,735         8,100         637,106         94,833,003           4         27         19         22         6         20         168,2214           1         2,254,330         53,695         339,982         0         365,680         11,751,406           7         32,204,713         758,466         4,856,604         0         365,680         11,751,406           1         2,254,330         53,695         339,982         0         365,680         11,751,406           1,831         12,2530         759,663         660,215         11,800         229,144         12,228,833           27,569         1,750,553         7,306,603         8003,075         196,712         3,273,42         190,409,44           4,171         20         2,237,42         190,409,44         12,228,833         199,409,44         12,228,833         199,409,44           3,121         2,40,446         17,745         310,079         17,7300         4,444,87           4,7742         3,440,659         2,49,780         4,438,622         2,532,84         70,841,402	293.371         574         58.597         6.52.214         787,180         Gross Tax           2.976,735         8,196         837,105         9,60,000         11.245,431         Gross Sales           2.976,735         6,196         837,105         9,60         Number of Taxpayers           149,377         557,868         Gross Sales         Olve Brar           22         5         6         200         158         79         Number of Taxpayers           338,962         0         5,556,979         168,020,066         3,374,045         Gross Sales         Olve Brar           24         17         30         216         5         S         Number of Taxpayers           303,075         1199,712         3,273,482         180,409,044         25,215,433         Gross Sales         Ort           24         17         30         216         62         Number of Taxpayers         Gross Sales           303,075         1199,712         3,273,482         180,409,044         25,215,433         Gross Sales         Pach           303,075         199,712         3,273,482         180,440,044         1,275,727         Gross Tax           Gross Sales         Fach         1         1,27												Ocean Sprin
4.355.55       683.540       2.276.755       8.98       837.06       94.03.053         4       27       10       22       5       6       20       1.983.77         1       2.254.300       53.055       339.982       0       0       305.985       1.784.05         7       32.204.713       795.405       4.806.004       0       0       5.005.97       188.02.005         8       22       50       24       17       30       227.89       1.750.553       7.956.603       600.375       189.712       3.273.462       180.492.44         1.01       122.539       6.55.33       6.003.075       189.712       3.273.462       180.492.44         27.589       1.750.553       7.956.603       5.003.075       189.712       3.273.462       180.492.44         1.01       122.53.94       177.403       4.042.73       1.044.27       1.044.27       1.044.27         1.01       1.572.1       8.522       6       6       33       1.052.73       4.044.87         1.01       1.572.1       8.522       60.855.5       6       6       33       1.052.65.63         1.01.71       3.02.73       62.20.855.5       60.855.5	2,976,735         8,196         93,7106         94,803,063         11,245,431         Gross Sales         Color           2,976,735         6,196         7,196         6         Number of Taxpayers           3,00,02         0         3,05,089         11,751,408         3,070,405         Gross Sales           22         5         6         20         158         79         Number of Taxpayers           330,062         0         3,056,097         11,080,004         3,070,405         Gross Sales         Og           330,062         0         0         5,056,979         1180,000         43,925,751         Gross Sales         Og           4,455,004         0         0         5,056,979         168,020,05         5         Number of Taxpayers           4,455,004         10         2,057,10         Gross Tax         Gross Tax         Og           24         17         30         2,21         62         Number of Taxpayers           2,003,075         169,712         3,273,482         150,409,044         252,15,433         Gross Tax           3,003,075         169,712         3,273,482         150,409,044         Gross Tax         Gross Tax           4,003,022         169,713 <td></td> <td>32</td> <td>24</td> <td></td> <td>18</td> <td>3</td> <td>15</td> <td>i 13</td> <td>195</td> <td>5</td> <td>6</td> <td>Number of Taxpayers</td>		32	24		18	3	15	i 13	195	5	6	Number of Taxpayers
4         27         10         32         5         6         20         193           1         2.24.30         53.06         3.39.62         0         0         3.39.62         0         0         5.66.99         119.751.40           1         2.224.30         7.39.496         4.856.604         0         0         5.66.99         119.751.40           1         2.224.30         7.39.496         4.856.604         0         0         5.66.99         119.80.20           8         22         550.31         59.0215         111.951.22         57.60         48.333           27.999         1.750.553         7.996.603         8.003.075         149.712         3.273.482         180.404.04           4         16         7         6         11.757.33         4.044.87           4.742         3.40.659         2.46.70         4.435.822         2.52.244         70.941.04           4.742         3.40.659         2.46.70         6         3.33         8.99.261           15.772         6.8223         60.885         63.333         8.99.261         12.89.653           5         28         16         2.224.60         12.89.658         12.89.658	1         0         6         Number of Tapagyers           22         5         6         20         14.89.377         527.866         Gross Tax           339.962         0         0         355.869         11.751.405         3.074.045         Gross Tax           339.962         0         0         355.697         18.80.20.066         43.925.751         Gross Tax           4.855.604         0         0         5.555.979         18.80.20.066         43.925.751         Gross Sales           0         0         5.555.979         18.80.20.066         43.925.751         Gross Sales           0         0         5.955.979         18.80.20.066         43.925.751         Gross Sales           0         0         5.955.979         18.80.20.066         43.925.751         Gross Tax           680.30.75         11.99.712         3.273.482         180.409.044         25.215.433         Gross Tax           199.712         3.273.482         180.409.044         25.215.433         Gross Tax         Gross Tax           199.712         3.273.482         180.409.044         25.215.433         Gross Tax         Gross Tax           199.712         3.273.482         180.409.044         25.215.433		307,696	46,448		208,371		574	58,597	6,622,214	787,18	0	Gross Tax
4         2.27         19         2.22         5         6         2.00         3.39.962         0         3.39.962         0         0         3.39.969         11.78.168         2.79.99         11.78.168         2.79.99         11.78.168         2.79.99         11.78.168         2.79.99         11.78.168         2.79.99         11.78.168         2.79.99         11.78.168         2.79.99         11.78.168         2.79.99         11.78.168         2.79.99         11.78.168         2.79.99         11.78.168         2.29.144         11.28.168         2.79.99         11.78.168         2.29.144         11.28.069         2.29.144         11.28.069         2.29.144         11.28.069         2.29.144         11.28.069         2.29.144         11.28.069         2.29.144         11.28.069         2.29.144         11.28.069         2.29.144         11.28.069         2.29.144         11.28.069         2.29.144         11.28.069         2.29.144         11.28.069         11.28.069         11.28.069         11.28.069         11.28.069         11.28.069         11.28.069         11.28.069         12.29.069         12.29.069         12.29.069         12.29.069         12.29.069         12.29.069         12.29.069         12.29.069         12.29.069         12.29.069         12.29.069         12.29.069         <	6         Number of Taxpayers           22         5         6         20         14.93,977         327,968         Gross Sates           339,952         0         339,599         11,761,406         3,074,445         Gross Sates           339,950         0         3,395,909         11,761,406         3,307,445         Gross Sates           4,865,004         0         5,366,979         11,871,406         3,307,445         Gross Sates           6,007         1,862,009         168,202,06         3,325,209         Gross Sates         Option           4,865,004         0         5,506,979         168,070         Gross Sates         Option           24         1,7         30         2,16         62         Number of Taxpayers           8,003,075         169,712         3,273,462         180,490,44         25,215,433         Gross Sates           8,003,075         169,712         3,273,462         180,490,44         25,215,433         Gross Sates           8,003,075         169,712         3,273,462         180,490,44         25,215,433         Gross Sates           3,003,075         169,712         3,273,462         180,490,44         25,215,433         Gross Sates           3,003,075<		4,395,650	663,540		2,976,735	5	8,196	837,106	94,603,063	11,245,43	1	Gross Sales
4         2.27         19         2.22         5         6         2.00         3.39.962         0         3.39.962         0         0         3.39.969         11.78.168         2.79.99         11.78.168         2.79.99         11.78.168         2.79.99         11.78.168         2.79.99         11.78.168         2.79.99         11.78.168         2.79.99         11.78.168         2.79.99         11.78.168         2.79.99         11.78.168         2.79.99         11.78.168         2.79.99         11.78.168         2.29.144         11.28.168         2.79.99         11.78.168         2.29.144         11.28.069         2.29.144         11.28.069         2.29.144         11.28.069         2.29.144         11.28.069         2.29.144         11.28.069         2.29.144         11.28.069         2.29.144         11.28.069         2.29.144         11.28.069         2.29.144         11.28.069         2.29.144         11.28.069         2.29.144         11.28.069         11.28.069         11.28.069         11.28.069         11.28.069         11.28.069         11.28.069         11.28.069         12.29.069         12.29.069         12.29.069         12.29.069         12.29.069         12.29.069         12.29.069         12.29.069         12.29.069         12.29.069         12.29.069         12.29.069         <	22         5         6         20         158         79         Number of Taxpayers           339.962         0         0         5,95,999         11,751,405         3,074,405         Gross Tax           339.962         0         0         5,95,999         11,751,405         3,074,405         Gross Tax         Gross Sales           339.962         0         0         5,95,979         168,02,066         43,925,751         Gross Sales         Gross Tax           4,859,604         0         0         5,95,979         168,02,066         43,925,751         Gross Tax         Gross Tax           4,859,604         0         0         5,95,979         168,02,066         43,925,751         Gross Tax         Gross Tax           4,859,604         0         0         5,95,979         168,02,066         43,925,751         Gross Tax         Gross Tax           24         17         30         216         62         Number of Taxpayers         Gross Tax           5,900         119,712         3,273,492         180,490,044         25,215,433         Gross Tax           4,030,82         19,712         3,273,492         180,490,944         12,75,727         Gross Tax           100,756												Okolo
4         27         19         22         5         6         20         193           1         2.254,330         53,035         339,062         0         0         395,699         11,751,405           7         32,204,713         758,489         4,865,604         0         0         5,556,579         166,020,665           8         22         50         24         17         30         228,44         12,258,38         897,601           1         122,599         555,537         560,215         11,860         229,144         12,228,63         897,601           1         1,225,59         1,750,553         7,396,603         8,003,075         168,712         3,273,442         19,409,044           4         16         7         6         17,73,03         4,444,77           4,57,442         3,40,659         246,750         4,435,622         2,532,864         70,841,049           4,57,442         3,40,659         246,750         4,435,622         2,532,864         70,841,049           157,72         8,033         60,055         8,53,33         8,53,633         8,98,981           157,72         8,033         60,025         8,53,33         8,98,981<	22         5         6         20         1.489.377         527.868         Gross Sales           339.962         0         0         395.989         11.761.465         3.074.045         Gross Sales           339.962         0         0         5.656.979         168.020.066         43.925.751         Gross Sales           339.962         0         0         5.656.979         168.020.066         43.925.751         Gross Sales           4.856.604         0         0         5.656.979         168.020.066         43.925.751         Gross Sales           24         17         30         216         62         Number of Taxpayers           560.215         11.880         229.144         12.628.633         1.765.080         Gross Sales           6003.075         168.712         3.273.42         180.490.44         25.215.433         Gross Sales           7         Gross Sales									9		6	Number of Taxpayers
4         27         19         22         5         6         20         199,77           1         2,264,330         55,065         339,962         0         0         365,099         11,751,405           7         32,294,713         759,698         4,866,604         0         0         5,686,979         168,020,066           8         22         50         24         17         30         228,444         12,228,633         197,801           8         22         50         24         17         30         228,444         12,228,633         197,801           19,311         122,539         555,533         7,336,603         8,003,075         198,712         3,273,442         180,400,044           19,314         1,750,553         7,336,603         8,003,075         198,712         3,273,442         180,400,044           4         16         7         3         10,578         17,7,03         4,444,873           4,4174         3,40,559         246,759         4,436,622         258,294         70,841,043           15,721         8,823         6,085         6,533         8,533,33         6,93,653         1,219,049         12,850,533	22         5         6         20         1.489.377         527.868         Gross Sales           339.962         0         0         395.989         11.761.465         3.074.045         Gross Sales           339.962         0         0         5.656.979         168.020.066         43.925.751         Gross Sales           339.962         0         0         5.656.979         168.020.066         43.925.751         Gross Sales           4.856.604         0         0         5.656.979         168.020.066         43.925.751         Gross Sales           24         17         30         216         62         Number of Taxpayers           560.215         11.880         229.144         12.628.633         1.765.080         Gross Sales           6003.075         168.712         3.273.42         180.490.44         25.215.433         Gross Sales           7         Gross Sales									104,256	36,60	6	
4         27         19         22         5         6         20         198           1         2,264,30         53,065         33,9,852         0         0         5,656,079         168,020,065           7         32,204,713         758,486         4,866,604         0         0         5,656,079         168,020,065           8         22         50         24         17         30         227,667           1031         122,553         555,531         560,215         11,860         220,144         12,228,63           27,569         1,750,553         7,506,603         8,003,075         166,712         3,273,482         160,409,044           467,442         3,40,059         24,8750         4,456,822         2,538,84         7,041,043           467,442         3,40,059         248,750         4,456,822         2,538,84         7,041,043           15         5         7         6         33         89,863         85,333           15,721         8,923         6,923         869,785         1,279,049         12,856,853           5         28         15         72         6         38           15,728         6,827,865	2         5         6         20         155         79         Number of Taxpayers           339,962         0         395,898         117,761,405         307,405         Gross Tax         Op,           4,856,04         0         0.0         5,66,879         198,202,066         43,925,751         Gross Tax         Op,           4,656,10         0         5,66,879         198,202,066         43,925,751         Gross Tax         Op,           4,658,20         0         0.00,215         11,880         229,144         12,628,633         1,765,080         Gross Tax           8,003,075         1169,712         3,273,482         160,499,044         252,15,433         Gross Tax           8,003,075         1169,712         3,273,482         160,499,044         252,15,433         Gross Tax           8,003,075         169,712         3,273,482         160,499,044         252,15,433         Gross Tax           8,003,075         169,712         3,273,482         160,499,044         252,15,433         Gross Tax           6,003,075         169,712         3,273,482         160,499,044         252,15,433         Gross Tax           6,003,075         169,713         100         52         Mumber of Taxpayers <td></td>												
1         2.254,30         53.095         339.982         0         0         385.89         11,761,403           7         32.20,713         786.496         4.866,004         0         0         565,079         168,020,06           8         22         50         24         17         30         20,04         220,14         226,767           1         122,539         555,531         500,215         11,870         220,142         126,286,33           27,569         1,750,553         7,396,603         8,003,075         169,712         3,273,492         169,409,044           44         16         7         6         11,870         3,273,492         169,409,044           447,442         3,440,659         246,730         4,458,822         2,532,894         70,941,043           487,442         3,440,659         246,730         4,436,822         2,532,894         70,941,043           15,721         5,232         60,885         8,533         899,861         1,279,049         12,859,853           5         28         157,488         23,302         3,92,1381         0         2,224,660         12,859,853           5,92,09,776         17,196,323         322,897	22       5       6       20       139       79       Number of Taxpayers         339.962       0       0       365.969       11,761.465       3.074.045       Gross Tax         4,856,004       0       0       5,656,979       168,020.065       43,925.751       Gross Tax         0												Olive Bran
1         2.254,30         53.095         339.982         0         0         385.89         11,761,403           7         32.20,713         786.496         4.866,004         0         0         565,079         168,020,06           8         22         50         24         17         30         20,04         220,14         226,767           1         122,539         555,531         500,215         11,870         220,142         126,286,33           27,569         1,750,553         7,396,603         8,003,075         169,712         3,273,492         169,409,044           44         16         7         6         11,870         3,273,492         169,409,044           447,442         3,440,659         246,730         4,458,822         2,532,894         70,941,043           487,442         3,440,659         246,730         4,436,822         2,532,894         70,941,043           15,721         5,232         60,885         8,533         899,861         1,279,049         12,859,853           5         28         157,488         23,302         3,92,1381         0         2,224,660         12,859,853           5,92,09,776         17,196,323         322,897	333.962         0         395.969         11,761.465         3,074.045         Gross Tax           4,856.604         0         0         5,656.979         168.020.066         43,925,751         Gross Sales         Org           4,856.604         0         0         5,656.979         168.020.066         43,925,751         Gross Sales         Org           24         17         30         216         62         Number of Taxpayers           24         17         30         216         62         Number of Taxpayers           260,215         11,880         229,144         12,628,633         1,765,080         Gross Tax           8,003,075         169,712         3,273,482         180,400,044         25,215,433         Gross Sales           9,003,075         169,712         3,273,482         180,400,044         25,215,433         Gross Sales           9,003,075         169,712         3,273,482         180,400,044         25,215,433         Gross Sales         Pach           9,003,075         169,712         3,273,482         180,400,044         25,215,433         Gross Sales         Pach           9,003,075         169,712         3,273,482         180,400,044         12,75,727         Gross Sales </td <td>4</td> <td>27</td> <td>19</td> <td></td> <td>22</td> <td>2 5</td> <td>6</td> <td>20</td> <td>158</td> <td>7</td> <td>9</td> <td></td>	4	27	19		22	2 5	6	20	158	7	9	
7         32,204,713         758,498         4,856,604         0         0         5,666,979         168,020,066           8         22         50         24         17         30         2,20         48,333           1,331         122,398         566,531         560,215         11,880         2,20,144         12,28,833           2,7,599         1,750,553         7,398,003         8,003,075         199,712         3,273,482         100,400,44           4         16         7         6         11,800         2,373,482         100,400,44           3,121         240,446         17,415         310,578         117,730         4,444,87           467,442         3,440,659         246,790         4,436,822         2,552,894         70,641,043           15,721         8,523         60,0865         6,5333         899,961         12,79,049         12,856,533           5,726         127,468         330,27,81         0         2,24,809         12,856,533           5,192,778         17,196,323         332,897         56,020,068         2,24,809         12,84,269           2,199,278         17,196,323         332,897         56,020,068         2,224,680         91,84,269 <t< td=""><td>4,856,804         0         5,656,979         168,020,065         43,925,751         Gross Sales         Op           6         5         S         Number of Taxpayers         S         S         Number of Taxpayers           4,856,004         0         5,656,979         168,020,065         S         Number of Taxpayers           4,856,004         17         30         256,029         Gross Tax         Opt           8,003,075         1199,712         3,273,482         180,409,044         25,215,433         Gross Sales         Pach           8,003,075         169,712         3,273,482         180,409,044         25,215,433         Gross Sales         Pach           3,015,758         1,373         168,52</td><td></td><td></td><td></td><td></td><td></td><td></td><td></td><td></td><td></td><td></td><td></td><td></td></t<>	4,856,804         0         5,656,979         168,020,065         43,925,751         Gross Sales         Op           6         5         S         Number of Taxpayers         S         S         Number of Taxpayers           4,856,004         0         5,656,979         168,020,065         S         Number of Taxpayers           4,856,004         17         30         256,029         Gross Tax         Opt           8,003,075         1199,712         3,273,482         180,409,044         25,215,433         Gross Sales         Pach           8,003,075         169,712         3,273,482         180,409,044         25,215,433         Gross Sales         Pach           3,015,758         1,373         168,52												
4         16         7         6         13         100,000           1,331         122,530         565,531         560,215         11,840         220,144         12,628,033           27,589         1,750,553         7,336,803         8,003,075         168,712         3,273,482         180,409,044           4         16         7         6         17         3         100,409,044           34,121         240,046         17,415         310,576         169,712         3,273,482         180,409,044           487,442         3,40,059         2248,790         4,436,822         2,552,894         70,841,043           15         6         7         6         33         809,861         12,150,49         12,856,853           15,721         8,023         60,0865         89,786         12,19,049         12,856,853           5         28         15         22,46         18         12,856,853           5         28         15         22,6         18         12,856,853           2,199,278         17,196,323         332,887         56,020,088         2,224,680         91,824,203           2,199,278         17,196,323         332,887         56,020,088	1         1         031           48.832         35,029         Gross Tax           697.601         500,419         Gross Sales           500,215         11,800         228,144         12,828,633         1,765,080         Gross Tax           500,215         11,800         229,144         12,828,633         1,765,080         Gross Tax           500,215         1199,712         3,273,482         180,400,044         25,215,433         Gross Tax           500,3075         199,712         3,273,482         180,400,044         25,215,433         Gross Tax           6         199,712         3,273,482         180,400,044         17,7303         Gross Tax           100,075         199,712         3,273,482         180,400,044         17,7303         Gross Tax           100,075         199,712         3,273,482         180,400,044         18,246,71         Gross Tax           100,076         13         106         52         Number of Taxpayers         Gross Tax           110,078         177,303         4,944,873         1,275,727         Gross Tax           130,0578         1,219,049         12,256,583         3,044,062         Gross Sales           12,804         Gross Sales <td></td>												
8         22         50         24         17         30         216           1,531         122,539         555,531         560,215         11,880         228,144         12,828,833           27,589         1,750,553         7,356,503         8,003,075         169,712         3,273,482         180,409,044           4         18         7         6         17,33         4,444,97           447,442         240,846         177,153         4,944,973         310,576         177,303         4,944,973           487,442         3,440,659         246,790         4,435,822         2,532,894         70,841,043           5         28         15,721         8,923         60,885         869,766         2,532,894           5         28         15         127,488         869,766         12,190,49         12,856,593           5         28         15         127,488         869,766         55,333         899,961           15,721         8,923         23,923         80,9263         869,766         12,190,49         12,856,593           5         28         15         21,219,48         24,246         12,856,593         12,190,49         12,856,593	i         i         s         Number of Taxpayers           48,832         35,029         Gross Tax           697,801         500,419         Gross Sales           24         17         30         216         62         Number of Taxpayers           500,215         11,880         229,144         12,628,633         1,765,080         Gross Tax           8,003,075         169,712         3,273,482         180,409,044         25,215,433         Gross Tax           8,003,075         169,712         3,273,482         180,409,044         25,215,433         Gross Tax           6,003,075         169,712         3,273,482         180,409,044         25,215,433         Gross Tax           Gross Tax         Gross Tax         Gross Tax         Gross Tax         Gross Tax           Gross Tax         Gross Tax         Gross Tax         Gross Tax         Gross Tax           310,578         177,303         4,944,873         1,275,727         Gross Tax           60,885         85,333         899,961         213,084         Gross Tax           60,885         85,333         899,961         213,084         Gross Tax           60,885         85,333         899,961         213,084		02,201,110	100,100		1,000,001			0,000,010	100,020,000	10,020,10		
8         22         50         24         17         30         216           1,931         122,539         555,531         560,215         11,800         228,144         12,228,633           27,589         1,750,553         7,356,603         8,003,075         169,712         3,273,482         160,409,044           4         16         7         6         17,33         4,404,074           34,121         240,046         177,415         310,576         177,303         4,404,073           487,442         3,440,659         2,463,790         4,435,822         2,532,894         70,841,043           15,721         8,923         60,885         899,766         55,333         899,961           15,721         8,923         60,885         899,766         12,190,49         12,856,593           15,721         8,923         60,885         899,766         12,190,49         12,856,593           15,721         8,923         60,885         899,766         12,190,49         12,856,593           15,721         8,923         3,92,134         0         2,224,680         12,856,593           13,349         1,186,828         23,302         3,821,381         0         2,224,68	48.832         35.029         Gross Tax           697.601         500.419         Gross Sales         Ord           24         17         30         216         62         Number of Taxpayers           560.215         11.880         229.144         12.628.633         1.765.080         Gross Tax           8,003.075         169.712         3.273.482         180.409.044         25.215.433         Gross Tax           6									5		5	
	607,001         500,419         Gross Sales           24         17         30         216         62         Number of Taxpayers           560,215         11,800         229,144         12,626,63         1,765,060         Gross Tax           8,003,075         169,712         3,273,482         180,409,044         25,215,433         Gross Tax           9,005         169,712         3,273,482         180,409,044         Gross Tax         Gross Tax           9,005         169,712         3,273,482         Homber of Taxpayers         Gross Tax         Gross Tax           11,215         11,219,144         11,219,145         11,229,147         Gross Tax         Gross Tax           11,219,044         12,256,503         Gross Tax         Gross Tax         Gross Tax           13,010         12,256,704         Gross Tax         Gross Tax         Gross Tax           13,021,301												
8         22         50         24         17         30         216           1,331         122,539         555,531         560,215         11,880         229,144         12,828,833           27,589         1,750,553         7,936,663         8,003,075         169,712         3,273,482         180,490,044           4         16         7         6         13         106           34,121         240,846         17,415         310,578         177,303         4,944,873           487,442         3,440,659         248,790         4,436,822         2,552,894         70,641,043           15         5         7         6         36           15,721         8,923         60,885         85,333         899,081           1,188,628         23,302         3,921,381         0         155,728         6,427,685           2,199,278         17,196,323         332,987         56,020,088         0         2,224,680         91,824,206           10         133,162         1,92,236         13,31,62         1,92,236         10         13,162           1,99,278         17,196,323         332,987         56,020,088         2,224,680         91,824,206         10	24         17         30         216         62         Number of Taxpayers           560,215         11,880         229,144         12,628,633         1,765,080         Gross Tax           8,003,075         169,712         3,273,482         180,400,044         25,215,433         Gross Sales           9,003,075         Gross Tax         Gross Sales         Pach         Number of Taxpayers           9,003,075         Gross Tax         Gross Tax         Gross Sales         Pach           9,004,002         2,532,894         70,641,043         18,224,671         Gross Sales           7         6         39         7         Number of Taxpayers         Gross Sales           808,786         1,219,049         12,856,583         3,044,062         Gross Sales         Pach           22         6         18         121         62         Number of Taxpayers         Gross Sal												
1,931       122,539       555,531       560,215       11,860       229,144       12,628,633         27,589       1,760,553       7,936,603       8,003,075       169,712       3,273,482       160,409,044         4       16       7       6       13       106         34,121       240,846       17,415       310,578       177,303       4,944,873         467,442       3,440,659       248,780       4,436,822       2,532,894       70,641,043         15       5       7       6       39         15,721       8,923       60,885       85,333       899,961         15,721       8,923       60,885       85,333       899,961         153,949       1,188,828       23,302       3,921,381       0       155,728       6,427,669         2,199,278       1,7196,323       332,887       56,020,088       0       2,224,680       91,824,208         133,162       1,92,738       1,7196,323       332,887       56,020,088       0       2,224,680       91,824,208         133,162       1,92,2508       15,728       6,427,680       13,31,62       19,92,230         10,133,162       1,92,2508       1,92,2508       1,92,2508	24       17       30       216       62       Number of Taxpayers         560,215       11,880       229,144       12,628,633       1,765,080       Gross Tax         8,003,075       169,712       3,273,482       180,409,044       25,215,433       Gross Sales         8,003,075       169,712       3,273,482       180,409,044       25,215,433       Gross Sales         8,003,075       169,712       3,273,482       180,409,044       25,215,433       Gross Sales         8,003,075       169,712       3,273,482       18,049,044       25,215,433       Gross Sales         6,003       6,003       7       Number of Taxpayers       Gross Tax       Gross Tax         6,005       13       106       52       Number of Taxpayers       Gross Tax         6,005       177,303       4,944,873       1,275,727       Gross Sales       Pas Cohits         7       6       39       7       Number of Taxpayers       Gross Sales       Pas Cohits         6,085       85,533       899,961       213,044       Gross Sales       Gross Sales         6,020,08       1,219,049       12,856,583       3,044,062       Gross Sales       Gross Tax         6,020,08       1,5									100,700	500,41	9	
1,931       122,539       555,531       560,215       11,860       229,144       12,628,633         27,589       1,750,553       7,396,603       8,003,075       169,712       3,273,482       160,409,044         4       16       7       6       13       106         34,121       240,846       17,475       310,576       177,303       4,944,873         467,442       3,440,659       248,790       4,436,822       2,532,894       70,641,043         15       5       7       6       39         15,721       8,923       60,885       865,333       899,961         15,721       8,923       60,885       85,533       899,961         15,721       8,923       60,885       85,533       899,961         153,949       1,188,828       23,302       3,321,381       0       155,728       6,427,669         2,199,278       17,196,323       332,887       56,020,086       0       2,224,660       91,824,208         1,19,278       1,196,323       332,887       56,020,086       0       2,224,680       91,824,208         10,133,162       1,92,250,893       13,92,308       10,133,162       1,90,230       10,133,162 </td <td>560.215         11.880         229,144         12.628,633         1.765,080         Gross Tax           8,003,075         169,712         3.273,482         180,400,044         25,215,433         Gross Sales         Pach           8,003,075         1,001,104         1,001,000,000         Taxpayers         Gross Sales         Pach           9,001,078         1,071,303         4,944,873         1,275,727         Gross Tax         Gross Sales           310,578         177,303         4,944,873         1,275,727         Gross Tax         Gross Tax           310,578         1,219,049         12,256,583         3,044,062         Gross Tax         Gross Tax           60,885         85,333         890,961         213,084         Gross Tax         Gross Tax           3,921,381         0         1,219,049         12,856,583         3,044,062         Gro</td> <td></td> <td></td> <td>50</td> <td></td> <td></td> <td></td> <td></td> <td></td> <td></td> <td></td> <td>2</td> <td></td>	560.215         11.880         229,144         12.628,633         1.765,080         Gross Tax           8,003,075         169,712         3.273,482         180,400,044         25,215,433         Gross Sales         Pach           8,003,075         1,001,104         1,001,000,000         Taxpayers         Gross Sales         Pach           9,001,078         1,071,303         4,944,873         1,275,727         Gross Tax         Gross Sales           310,578         177,303         4,944,873         1,275,727         Gross Tax         Gross Tax           310,578         1,219,049         12,256,583         3,044,062         Gross Tax         Gross Tax           60,885         85,333         890,961         213,084         Gross Tax         Gross Tax           3,921,381         0         1,219,049         12,856,583         3,044,062         Gro			50								2	
27,589         1,750,553         7,936,603         8,003,075         169,712         3,273,482         180,409,044           4         16         7         6         13         106           34,121         240,846         17,415         310,578         177,303         4,944,873           487,442         3,440,659         246,700         4,438,822         2,532,894         70,811,043           15         5         7         6         38           15,721         8,023         00,885         85,333         809,961           224,580         127,468         369,786         1,219,049         12,856,563           15,721         8,023         3,021,381         0         2,552,864         91,824,903           224,580         127,468         369,786         155,728         6,427,603         155,728         6,427,603           153,349         1,188,828         22,302         3,321,381         0         155,728         6,427,603         91,824,903           2,199,278         17,196,323         332,887         56,020,088         0         2,224,680         91,824,903           10         133,162         1,902,308         16,427,603         10         133,162 <t< td=""><td>8.003,075         169,712         3,273,482         180,409,044         25,215,433         Gross Sales           Rumber of Taxpayers         Gross Tax         Gross Tax         Gross Tax           Gross Tax         Gross Tax         Gross Tax         Gross Tax           310,578         177,303         4,944,873         1,275,727         Gross Tax           4.436,822         2,532,894         70,641,043         18,224,671         Gross Tax           60,885         85,333         899,961         213,064         Gross Tax           7         6         39         7         Number of Taxpayers           60,885         85,333         899,961         213,064         Gross Tax           60,885         1,219,049         12,856,583         3,044,062         Gross Tax           60,886         1,219,049         12,856,583         3,044,062         Gross Tax           3,921,381         0</td><td></td><td></td><td></td><td></td><td></td><td></td><td></td><td></td><td></td><td></td><td></td><td></td></t<>	8.003,075         169,712         3,273,482         180,409,044         25,215,433         Gross Sales           Rumber of Taxpayers         Gross Tax         Gross Tax         Gross Tax           Gross Tax         Gross Tax         Gross Tax         Gross Tax           310,578         177,303         4,944,873         1,275,727         Gross Tax           4.436,822         2,532,894         70,641,043         18,224,671         Gross Tax           60,885         85,333         899,961         213,064         Gross Tax           7         6         39         7         Number of Taxpayers           60,885         85,333         899,961         213,064         Gross Tax           60,885         1,219,049         12,856,583         3,044,062         Gross Tax           60,886         1,219,049         12,856,583         3,044,062         Gross Tax           3,921,381         0												
4         16         7         6         13         106           34,121         240,846         17,415         310,578         177,303         4,944,873           487,442         3,40,659         248,790         4,436,822         2,532,894         70,641,043           15         5         7         6         38           15         5         7         6         39,961           224,580         127,468         869,766         1,219,049         12,856,583           153,949         1,188,828         23,302         3,921,381         0         155,728         6,427,695           2,199,278         17,196,323         332,887         56,020,088         0         2,224,680         19,824,209           10         133,162         132,362         132,362         10         133,162           10,133,162         1,190,239         332,887         56,020,088         0         2,224,680         19,824,209	4         -												
34,121       240,846       17,415       310,578       177,303       4,944,873         487,442       3,40,659       248,790       4,436,822       2,532,894       70,641,043         15       5       7       6       39         15,721       8,923       60,885       85,333       899,961         224,580       127,468       869,786       1,219,049       12,856,583         5       28       15       22       6       18       121         153,949       1,188,828       23,302       3,921,381       0       155,728       6,427,695         2,199,278       17,196,323       332,887       56,020,088       0       2,224,680       91,824,209         133,162       133,162       133,162       133,162       133,162       133,162         2,199,278       17,196,323       332,887       56,020,088       0       2,224,680       91,824,209	k       k	27,589	1,750,553	7,936,603		8,003,075	5	169,712	3,273,482	180,409,044	25,215,43	3	
34,121       240,846       17,415       310,578       177,303       4,944,873         487,442       3,40,659       248,790       4,436,822       2,532,894       70,641,043         15       5       7       6       39         15,721       8,923       60,885       85,333       899,961         224,580       127,468       869,786       1,219,049       12,856,583         5       28       15       22       6       18       121         153,949       1,188,828       23,302       3,921,381       0       155,728       6,427,695         2,199,278       17,196,323       332,887       56,020,088       0       2,224,680       91,824,209         133,162       133,162       133,162       133,162       133,162       133,162         1,902,309       1,902,309       1,902,309       1,902,309       1,902,309       1,902,309	k         Gross Tax         Gross Sales         Pach           V         Gross Sales         Pach           K         Gross Sales         Gross Sales           Gross Sales         Gross Sales         Gross Sales           Gross Sales         Gross Sales         Gross Sales           Gross Sales         Gross Sales         Facago           6         13         106         52         Number of Taxpayers           310,578         177,303         4,944,873         1,275,727         Gross Tax           4,436,822         2,532,894         70,641,043         18,224,671         Gross Sales           7         Gross Tax         Gross Tax         Gross Tax         Gross Tax           60,885         85,333         899,981         213,084         Gross Tax           60,885         1,219,049         12,856,583         3,044,062         Gross Sales           60,885         1,219,049         12,856,583         3,044,062         Gross Tax           Gross Tax         Gross Tax         Gross Tax         Gross Tax           3,921,381         0         155,728         6,427,695         2,857,904         Gross Sales           16,020,088         0         2,824,680												
34,121         240,846         17,145         310.578         177,303         4,944,873           487,442         3,40,659         248,790         4,436,822         2,532,894         70,641,043           15         5         7         6         39           15,721         8,923         60,885         85,333         899,961           224,580         127,468         869,786         1,219,049         12,856,583           5         28         15         22         6         18         121           153,949         1,188,828         23,302         3,921,381         0         155,728         6,427,695           2,199,278         17,196,323         332,887         56,020,088         0         2,224,680         91,824,209           133,162         133,162         133,162         133,162         133,162         133,162         133,162	k         Gross Sales         Pach           Number of Taxpayers         Gross Sales         Pach           Komber of Taxpayers         Gross Sales         Gross Sales           Gross Sales         Gross Sales         Pach           Komber of Taxpayers         Gross Sales         Pach           Sales         Gross Sales         Gross Sales           Sales         Gross Sales         Gross Sales           Sales         Sales         Sales           Sales         2,532,894         70,641,043         1,275,727         Gross Sales           Sales         2,532,894         70,641,043         1,8224,671         Gross Sales           Sales         869,786         1,219,049         12,856,583         3,044,062         Gross Tax           Gross Sales         Gross Sales         Gross Sales         Pauld           Sales         Sales         Sales         Gross Tax           Gross Sales         Gross Sales         Gross Sales         Gross Sales           Sales         Sales         Sales         Gross Sales         Gross Sales           Sales         Sales         Sales         Gross Sales         Gross Sales           Sales         Sales         Sales												
34,121         240,846         17,145         310.578         177,303         4,944,873           487,442         3,40,659         248,790         4,436,822         2,532,894         70,641,043           15         5         7         6         39           15,721         8,923         60,885         85,333         899,961           224,580         127,468         869,786         1,219,049         12,856,583           5         28         15         22         6         18         121           153,949         1,188,828         23,302         3,921,381         0         155,728         6,427,695           2,199,278         17,196,323         332,887         56,020,088         0         2,224,680         91,824,209           133,162         133,162         133,162         133,162         133,162         133,162         133,162	k       i       i       i       Pach         Number of Taxpayers       Gross Tax       Gross Sales       Pach         Number of Taxpayers       Gross Sales       Gross Sales       Gross Sales         0       13       106       52       Number of Taxpayers         310,578       177,303       4,944,873       1,275,727       Gross Tax         310,578       177,303       4,944,873       1,275,727       Gross Tax         60,885       85,333       899,961       213,084       Gross Sales         60,885       85,333       899,961       213,084       Gross Sales         7       Gross Sales       Gross Sales       Pauld         869,786       1,219,049       12,856,583       3,044,062       Gross Sales         869,786       1,219,049       12,856,583       3,044,062       Gross Sales         22       6       18       121       82       Number of Taxpayers         3,921,361       0       155,728       6,427,695       2,857,904       Gross Tax         3,921,381       0       155,728       6,427,695       2,857,904       Gross Tax         56,020,088       0       2,224,680       91,824,20       Gross Sales </td <td></td> <td>Gross Tax</td>												Gross Tax
34,121         240,846         17,145         310.578         177,303         4,944,873           487,442         3,40,659         248,790         4,436,822         2,532,894         70,641,043           15         5         7         6         39           15,721         8,923         60,885         85,333         899,961           224,580         127,468         869,786         1,219,049         12,856,583           5         28         15         22         6         18         121           153,949         1,188,828         23,302         3,921,381         0         155,728         6,427,695           2,199,278         17,196,323         332,887         56,020,088         0         2,224,680         91,824,209           133,162         133,162         133,162         133,162         133,162         133,162         133,162	kumber of Taxpayers         Gross Tax           Gross Sales         Pac           Kumber of Taxpayers         Gross Sales           Number of Taxpayers         Gross Sales           Gross Sales         Gross Sales           Gross Sales         Gross Sales           Gross Sales         Gross Sales           Gross Sales         Gross Sales           Sales         Pascago           6         13         106         S2         Number of Taxpayers           4.436.822         2,532,894         70,641,043         18,224,671         Gross Sales           7         Gross Sales         Pass Christ         Gross Tax         Gross Sales           7         Gross Sales         Sales         Pass Christ         Gross Tax           60,885         85,333         899,961         213,084         Gross Sales           60,885         1,219,049         12,856,583         3,044,062         Gross Sales           Gross Sales         Gross Sales         Pauld         Gross Sales           3,921,381         155,728         6,427,695         2,857,904         Gross Sales           22         6         18         121         82         Number of Taxpayers												Gross Sales
34,121       240,846       17,415       310,578       177,303       4,944,873         487,442       3,40,659       248,790       4,436,822       2,532,894       70,641,043         15       5       7       6       39         15,721       8,923       60,885       85,333       899,961         224,580       127,468       869,786       1,219,049       12,856,583         5       28       15       22       6       18       121         153,949       1,188,828       23,302       3,921,381       0       155,728       6,427,695         2,199,278       17,196,323       332,887       56,020,088       0       2,224,680       91,824,209         133,162       133,162       133,162       133,162       133,162       133,162         1,902,309       1,902,309       1,902,309       1,902,309       1,902,309       1,902,309	k         Gross Tax         Gross Tax           Gross Sales         Pac           Number of Taxpayers         Gross Tax           Gross Tax         Gross Tax           Gross Sales         Pacago           4,436,822         2,532,894         70,641,043         18,224,671         Gross Sales           7         Gross Tax         Pass Christ         Pass Christ           7         Gross Tax         Gross Tax         Pass Christ           7         Gross Tax         Gross Tax         Pass Christ           7         Gross Tax         Gross Tax         Gross Tax           869,786         1,219,049         12,856,583         3,044,062         Gross Sales           60,085         Gross Tax         Gross Tax         Gross Sales         Pauld           7         Gross Sales         Gross Sales         Gross Sales         Fauld           869,786         1,219,049         12,856,583         3,044,062         Gross Tax         Gross Sales           22         G         18         12												Pachu
34,121       240,846       17,415       310,578       177,303       4,944,873         487,442       3,40,659       248,790       4,436,822       2,532,894       70,641,043         15       5       7       6       39         15,721       8,923       60,885       85,333       899,961         224,580       127,468       869,786       1,219,049       12,856,583         5       28       15       22       6       18       121         153,949       1,188,828       23,302       3,921,381       0       155,728       6,427,695         2,199,278       17,196,323       332,887       56,020,088       0       2,224,680       91,824,209         133,162       133,162       133,162       133,162       133,162       133,162         1,902,309       1,902,309       1,902,309       1,902,309       1,902,309       1,902,309	k         Gross Sales           k         Gross Sales           k         K           k         K           k         Gross Sales           Gross Sales         Gross Sales           Gross Sales         Gross Sales           k         Gross Sales           310,578         1177,303         4,944,873         1,275,727         Gross Sales           4,436,822         2,532,894         70,641,043         18,224,671         Gross Sales           7         Gross Sales         Pass Christ         Gross Sales         Pass Christ           7         Gross Sales         Pass Christ         Gross Sales         Pass Christ           60,885         85,333         899,961         213,084         Gross Sales         Pauld           7         Gross Sales         Gross Sales         Gross Sales         Gross Sales         Gross Sales         Pauld           869,766         1,219,049         12,856,583         3,044,062         Gross Sales         Gross Sales           60,282         6         18         121         82         Number of Taxpayers           3,921,381         0         155,728         6,427,695         2,857,904         Gross Tax												Number of Taxpayers
34,121         240,846         17,145         310,578         177,303         4,944,873           487,442         3,40,659         248,790         4,436,822         2,532,894         70,641,043           15         5         7         6         39           15,721         8,923         60,885         85,333         899,961           224,580         127,468         869,786         1,219,049         12,856,583           15,721         8,923         3,921,381         0         15,728         6,427,695           2,199,278         17,196,323         332,887         56,020,088         0         2,224,680         91,824,209           133,162         133,162         133,162         133,162         133,162         133,162	1												Gross Tax
34,121       240,846       17,415       310,578       177,303       4,944,873         487,442       3,40,659       248,790       4,436,822       2,532,894       70,641,043         15       5       7       6       39         15,721       8,923       60,885       85,333       899,961         224,580       127,468       869,786       1,219,049       12,856,583         5       28       15       22       6       18       121         153,949       1,188,828       23,302       3,921,381       0       155,728       6,427,695         2,199,278       17,196,323       332,887       56,020,088       0       2,224,680       91,824,209         133,162       133,162       133,162       133,162       133,162       133,162         1,902,309       1,902,309       1,902,309       1,902,309       1,902,309       1,902,309	Number of Taxpayers           Gross Tax           Gross Sales           Pascago           6         13         106         52         Number of Taxpayers           310,578         177,303         4,944,873         1,275,727         Gross Sales           4,436,822         2,532,894         70,641,043         18,224,671         Gross Sales           7         Gross Sales         12,75,727         Gross Sales         Pasc Arrist           7         Gross Sales         12,252,894         70,641,043         18,224,671         Gross Sales           60,885         85,333         899,961         213,084         Gross Tax           60,885         1,219,049         12,856,583         3,044,062         Gross Sales           869,786         1,219,049         12,856,583         3,044,062         Gross Sales           Gross Tax         Gross Tax         Gross Tax         Gross Tax           3,921,381         0         155,728         6,427,695         2,857,904         Gross Tax           56,020,088         0         2,224,660         91,824,209         41,213,552         Gross Sales           96,020,088         0         2,224,660         91,824,209         41,213,552												Gross Sales
34,121         240,846         17,145         310,578         177,303         4,944,873           487,442         3,40,659         248,790         4,436,822         2,532,894         70,641,043           15         5         7         6         39           15,721         8,923         60,885         85,333         899,961           224,580         127,468         869,786         1,219,049         12,856,583           15,721         8,923         3,921,381         0         15,728         6,427,695           2,199,278         17,196,323         332,887         56,020,088         0         2,224,680         91,824,209           133,162         133,162         133,162         133,162         133,162         133,162	6         13         106         52         Number of Taxpayers           310,578         177,303         4,944,873         1,275,727         Gross Tax           4,436,822         2,532,894         70,641,043         18,224,671         Gross Tax           7         6         39         7         Number of Taxpayers           60,885         85,333         899,961         213,084         Gross Tax           869,786         1,219,049         12,856,583         3,044,062         Gross Sales           22         6         18         21         82         Number of Taxpayers           3,921,381         0         155,728         6,427,695         2,857,904         Gross Tax           3,921,381         0         2,224,680         91,824,209         41,213,552         Gross Sales           96,020,088         0         2,224,680         91,824,209         41,213,552         Gross Sales           92,020,088         0         2,224,680         91,824,209         41,213,552         Gross Tax           92,020,088         0         2,224,680         91,824,209         41,213,552         Gross Tax           92,020,088         0         2,224,680         91,824,209         41,213,552 <td></td> <td>Pad</td>												Pad
34,121         240,846         17,145         310.578         177,303         4,944,873           487,442         3,40,659         248,790         4,436,822         2,532,894         70,641,043           15         5         7         6         39           15,721         8,923         60,885         85,333         899,961           224,580         127,468         869,786         1,219,049         12,856,583           5         28         15         22         6         18         121           153,949         1,188,828         23,302         3,921,381         0         155,728         6,427,695           2,199,278         17,196,323         332,887         56,020,088         0         2,224,680         91,824,209           133,162         133,162         133,162         133,162         133,162         133,162         133,162	Image: second												Number of Taxpayers
34,121         240,846         17,145         310,578         177,303         4,944,873           487,442         3,40,659         248,790         4,436,822         2,532,894         70,641,043           15         5         7         6         39           15,721         8,923         60,885         85,333         899,961           224,580         127,468         869,786         1,219,049         12,856,583           15,721         8,923         3,921,381         0         15,728         6,427,695           2,199,278         17,196,323         332,887         56,020,088         0         2,224,680         91,824,209           133,162         133,162         133,162         133,162         133,162         133,162	6         13         106         52         Number of Taxpayers           310,578         177,303         4,944,873         1,275,727         Gross Tax           4,436,822         2,532,894         70,641,043         18,224,671         Gross Sales           7         6         39         7         Number of Taxpayers         Pass Christ           7         6         39         7         Number of Taxpayers         Sales           60,885         85,333         899,961         213,084         Gross Tax         Pauld           869,786         1,219,049         12,856,583         3,044,062         Gross Tax         Gross Tax           3,921,381         0         155,728         6,427,695         2,857,904         Gross Tax           3,921,381         0         155,728         6,427,695         2,857,904         Gross Tax           56,020,088         0         2,224,680         91,824,209         41,213,552         Gross Tax           60,020,088         0         2,224,680         91,824,209         41,213,552         Gross Tax           91,92,309         133,162         Gross Tax         133,162         Gross Tax           92,92,92,93,93,133,100         10         133,162 <td></td> <td>Gross Tax</td>												Gross Tax
34,121       240,846       17,415       310,578       177,303       4,944,873         487,442       3,40,659       248,790       4,436,822       2,532,894       70,641,043         15       5       7       6       39         15,721       8,923       60,885       85,333       899,961         224,580       127,468       869,786       1,219,049       12,856,583         5       28       15       22       6       18       121         153,949       1,188,828       23,302       3,921,381       0       155,728       6,427,695         2,199,278       17,196,323       332,887       56,020,088       0       2,224,680       91,824,209         133,162       133,162       133,162       133,162       133,162       133,162         1,902,309       1,902,309       1,902,309       1,902,309       1,902,309       1,902,309	6         13         106         52         Number of Taxpayers           310,578         177,303         4,944,873         1,275,727         Gross Tax           4,436,822         2,532,894         70,641,043         18,224,671         Gross Sales           7         6         39         7         Number of Taxpayers           60,885         85,333         899,961         213,084         Gross Tax           60,885         1,219,049         12,856,583         3,044,062         Gross Sales           869,786         1,219,049         12,856,583         3,044,062         Gross Tax           22         6         18         121         82         Number of Taxpayers           3,921,381         0         155,728         6,427,695         2,857,904         Gross Tax           56,020,088         0         2,224,680         91,824,209         41,213,552         Gross Sales           10         Number of Taxpayers         133,162         Gross Tax         Pelahatc           11,902,309         1,902,309         Gross Tax         Gross Tax         Pelahatc												Gross Sales
34,121         240,846         17,145         310.578         177,303         4,944,873           487,442         3,40,659         248,790         4,436,822         2,532,894         70,641,043           15         5         7         6         39           15,721         8,923         60,885         85,333         899,961           224,580         127,468         869,786         1,219,049         12,856,583           5         28         15         22         6         18         121           153,949         1,188,828         23,302         3,921,381         0         155,728         6,427,695           2,199,278         17,196,323         332,887         56,020,088         0         2,224,680         91,824,209           133,162         133,162         133,162         133,162         133,162         133,162         133,162	310,578       177,033       4,944,873       1,275,727       Gross Tax         4,436,822       2,532,894       70,641,043       18,224,671       Gross Sales         7       60,885       85,333       899,961       213,084       Gross Sales         869,786       1,219,049       12,856,583       3,044,062       Gross Sales         869,786       1,219,049       12,856,583       3,044,062       Gross Sales         22       6       18       121       82       Number of Taxpayers         3,921,381       0       155,728       6,427,695       2,857,904       Gross Tax         3,921,381       0       155,728       6,427,695       2,857,904       Gross Sales         96,020,088       0       2,224,680       91,824,209       41,213,552       Gross Sales         96,020,088       0       2,224,680       91,824,209       41,213,552       Gross Sales         96,020,088       0       2,224,680       91,824,209       41,213,552       Gross Sales         91       133,162       Gross Tax       133,162       Gross Sales       14,133,152         92       1,902,309       Gross Sales       14,142,13,142       14,142,143,143,144       14,143,144												Pascagou
487,442         3,440,659         248,790         4,436,822         2,532,894         70,641,043           15         5         7         6         38           15,721         8,923         60,885         85,333         899,961           224,580         127,468         869,786         1,219,049         12,856,583           5         28         15         22         6         18         121           153,949         1,188,828         23,302         3,921,381         0         155,728         6,427,695           2,199,278         17,196,323         332,887         56,020,088         0         2,224,680         91,824,209           10         133,162         133,162         133,162         133,162         133,162         133,162	4,436,822         2,532,894         70,641,043         18,224,671         Gross Sales           7         6         39         7         Number of Taxpayers           60,885         85,333         899,961         213,084         Gross Sales           869,786         1,219,049         12,856,583         3,044,062         Gross Sales           869,786         1,219,049         12,856,583         3,044,062         Gross Sales           22         6         18         121         82         Number of Taxpayers           3,921,381         0         155,728         6,427,695         2,857,904         Gross Tax           60,020,088         0         2,224,680         91,824,209         41,213,552         Gross Tax           133,162         Gross Tax         133,162         Gross Tax         Pelahatc           14,902,309         1,902,309         41,213,552         Gross Tax         Pelahatc	4	16	7		6	5		13	106	5	2	Number of Taxpayers
15         5         7         6         39           15,721         8,923         60,885         85,333         899,961           224,580         127,468         869,786         1,219,049         12,856,583           5         28         15         22         6         18         121           153,949         1,188,828         23,302         3,921,381         0         155,728         6,427,695           2,199,278         17,196,323         332,887         56,020,088         0         2,224,680         91,824,209           10         133,162         1,902,309         1,902,309         1,902,309         1,902,309         1,902,309         1,902,309         1,902,309	7         6         39         7         Number of Taxpayers           60,885         85,333         899,961         213,084         Gross Tax           869,786         1,219,049         12,856,583         3,044,062         Gross Sales           Pauld         Number of Taxpayers         Gross Tax         Gross Tax           22         6         18         121         82         Number of Taxpayers           3,921,381         0         155,728         6,427,695         2,857,904         Gross Tax           3,020,088         0         2,224,680         91,824,209         41,213,552         Gross Sales           Pelahatc         10         Number of Taxpayers         Pelahatc           133,162         Gross Tax         Gross Sales         Pelahatc           60,020,088         1,902,309         Gross Sales         Pelahatc	34,121	240,846	17,415		310,578	3		177,303	4,944,873	1,275,72	7	Gross Tax
15,721       8,923       60,885       85,333       899,961         224,580       127,468       869,786       1,219,049       12,856,583         5       28       15       22       6       18       121         153,949       1,188,828       23,302       3,921,381       0       155,728       6,427,695         2,199,278       17,196,323       332,887       56,020,088       0       2,224,680       91,824,209         10       133,162       133,162       133,162       1,902,309       1,902,309       1,902,309	7         6         39         7         Number of Taxpayers           60,885         85,333         899,961         213,084         Gross Tax           869,786         1,219,049         12,856,583         3,044,062         Gross Sales           Pauld         12,856,583         3,044,062         Gross Sales         Pauld           Variable         Variable         Variable         Gross Tax         Gross Tax           22         6         18         121         82         Number of Taxpayers           3,921,381         0         155,728         6,427,695         2,857,904         Gross Tax           3,921,381         0         155,728         6,427,695         2,857,904         Gross Tax           66,020,086         0         2,224,680         91,824,209         41,213,552         Gross Tax           133,162         Gross Tax         Pelahatc         Pelahatc         Pelahatc           133,162         Gross Tax         Gross Sales         Pelahatc           1,902,309         Gross Sales         Gross Sales         Pelahatc	487,442	3,440,659	248,790		4,436,822	2		2,532,894	70,641,043	18,224,67	1	Gross Sales
15,721       8,923       60,885       85,333       899,961         224,580       127,468       869,786       1,219,049       12,856,583         5       28       15       22       6       18       121         153,949       1,188,828       23,302       3,921,381       0       155,728       6,427,695         2,199,278       17,196,323       332,887       56,020,088       0       2,224,680       91,824,209         10       133,162       133,162       1,902,309       1,902,309       1,902,309       1,902,309	60,885         85,333         899,961         213,084         Gross Tax           869,786         1,219,049         12,856,583         3,044,062         Gross Sales           Pauld         Number of Taxpayers         Gross Tax         Pauld           Number of Taxpayers         Gross Sales         Pauld           22         6         18         121         82         Number of Taxpayers           3,921,381         0         155,728         6,427,695         2,857,904         Gross Tax           3,921,381         0         2,224,680         91,824,209         41,213,552         Gross Sales           Pelahatc         133,162         Gross Tax         Gross Sales         Pelahatc           1,902,309         Gross Sales         Pelahatc         Pelahatc												Pass Christia
224,580       127,468       869,786       1,219,049       12,856,583         5       28       15       22       6       18       121         153,949       1,188,828       23,302       3,921,381       0       155,728       6,427,695         2,199,278       17,196,323       332,887       56,020,088       0       2,224,680       91,824,209         10       133,162       10       133,162       1,902,309       1,902,309	869,786         1,219,049         12,856,583         3,044,062         Gross Sales           Pauld         Number of Taxpayers         Gross Tax         Gross Sales           Number of Taxpayers         Gross Sales         Gross Sales         Gross Sales           22         6         18         121         82         Number of Taxpayers           3,921,381         0         155,728         6,427,695         2,857,904         Gross Sales           56,020,088         0         2,224,680         91,824,209         41,213,552         Gross Sales           Pelahatc         133,162         Gross Tax         Pelahatc           1,902,309         Gross Sales         Gross Sales         Pelahatc		15	5		7	,		6	39		7	Number of Taxpayers
5 28 15 22 6 18 121 153,949 1,188,828 23,302 3,921,381 0 155,728 6,427,695 2,199,278 17,196,323 332,887 56,020,088 0 2,224,680 91,824,209 10 133,162 1,902,309	Pauld         Number of Taxpayers         Gross Tax         Gross Sales         22       6         18       121         82       Number of Taxpayers         3,921,381       0         155,728       6,427,695         2,224,680       91,824,209         41,213,552       Gross Sales         Pelahatc       Pelahatc         133,162       Gross Tax         1,902,309       Gross Sales		15,721	8,923		60,885	i		85,333	899,961	213,08	4	Gross Tax
153,949 1,188,828 23,302 3,921,381 0 155,728 6,427,695 2,199,278 17,196,323 332,887 56,020,088 0 2,224,680 91,824,209 10 10 133,162 1,902,309	22       6       18       121       82       Number of Taxpayers         3,921,381       0       155,728       6,427,695       2,857,904       Gross Tax         56,020,088       0       2,224,680       91,824,209       41,213,552       Gross Sales         Pelahatc         10       Number of Taxpayers         133,162       Gross Tax       Gross Sales         1,902,309       Gross Sales       Pelahatc		224,580	127,468		869,786	6		1,219,049	12,856,583	3,044,06	2	Gross Sales
153,949 1,188,828 23,302 3,921,381 0 155,728 6,427,695 2,199,278 17,196,323 332,887 56,020,088 0 2,224,680 91,824,209 10 10 133,162 1,902,309	22         6         18         121         82         Number of Taxpayers           3,921,381         0         155,728         6,427,695         2,857,904         Gross Sales           56,020,088         0         2,224,680         91,824,209         41,213,552         Gross Sales           Pelahatc           133,162         Gross Tax         Gross Tax           1,902,309         Gross Sales         Gross Sales         Gross Tax												Pauldi
153,949 1,188,828 23,302 3,921,381 0 155,728 6,427,695 2,199,278 17,196,323 332,887 56,020,088 0 2,224,680 91,824,209 10 10 133,162 1,902,309	22     6     18     121     82     Number of Taxpayers       3,921,381     0     155,728     6,427,695     2,857,904     Gross Tax       56,020,088     0     2,224,680     91,824,209     41,213,552     Gross Sales       Pelahatc       10     Number of Taxpayers       10     Pelahatc       1,902,309     Gross Tax												Number of Taxpayers
153,949 1,188,828 23,302 3,921,381 0 155,728 6,427,695 2,199,278 17,196,323 332,887 56,020,088 0 2,224,680 91,824,209 10 10 133,162 10 10 133,162 10 10 10 10 10 10 10 10 10 10 10 10 10	22         6         18         121         82         Number of Taxpayers           3,921,381         0         155,728         6,427,695         2,857,904         Gross Tax           56,020,088         0         2,224,680         91,824,209         41,213,552         Gross Sales           Pelahatc           The second sec												Gross Tax
153,949 1,188,828 23,302 3,921,381 0 155,728 6,427,695 2,199,278 17,196,323 332,887 56,020,088 0 2,224,680 91,824,209 10 10 133,162 1,902,309	22       6       18       121       82       Number of Taxpayers         3,921,381       0       155,728       6,427,695       2,857,904       Gross Tax         56,020,088       0       2,224,680       91,824,209       41,213,552       Gross Sales         Pelahatc         10         Number of Taxpayers         Gross Tax         Colspan="2">Colspan="2">Colspan="2">Colspan="2">Colspan="2">Colspan="2">Colspan="2">Colspan="2">Colspan="2">Colspan="2"Colspa="2"Colspan="2"Colspa="2"Col												Gross Sales
153,949 1,188,828 23,302 3,921,381 0 155,728 6,427,695 2,199,278 17,196,323 332,887 56,020,088 0 2,224,680 91,824,209 10 10 133,162 10 10 133,162 10 10 10 10 10 10 10 10 10 10 10 10 10	3,921,381 0 155,728 6,427,695 2,857,904 Gross Tax 56,020,088 0 2,224,680 91,824,209 41,213,552 Gross Sales Pelahatc 10 Number of Taxpayers 133,162 Gross Tax 1,902,309 Gross Sales												Pe
2,199,278 17,196,323 332,887 56,020,088 0 2,224,680 91,824,209	56,020,088 0 2,224,680 91,824,209 41,213,552 Gross Sales Pelahatc Number of Taxpayers Gross Tax 1,902,309 Gross Sales	5	28	15		22	2 6		18	121	8	2	Number of Taxpayers
2,199,278 17,196,323 332,887 56,020,088 0 2,224,680 91,824,209	56,020,088 0 2,224,680 91,824,209 41,213,552 Gross Sales Pelahatc Number of Taxpayers Gross Tax 1,902,309 Gross Sales	153,949	1,188,828	23,302		3,921,381	0		155,728	6,427,695	2,857,90	4	Gross Tax
10 133,162 1,902,309	Pelahatc 10 Number of Taxpayers 133,162 Gross Tax 1,902,309 Gross Sales Pe												
133,162 1,902,309	10     Number of Taxpayers       133,162     Gross Tax       1,902,309     Gross Sales												Pelahatch
133,162 1,902,309	133,162         Gross Tax           1,902,309         Gross Sales									10			
1,902,309	1,902,309 Gross Sales												
	Pe												
										1,002,008			
10 7 7 7 7 2 20	, i 35 35 Number of Taxpayers			10		7	,		7	20		5	
	28,161 27,403 2,781,267 468,832 Gross Tax												
100.2101 20 001 77 2018 27 28 26													
		153,949	1,188,828	23,302 332,887 10		3,921,381 56,020,088 7	0 3 0		155,728 2,224,680 7	6,427,695 91,824,209 10 133,162 1,902,309 39	2,857,90 41,213,55	4 2 5	Gross Tax Gross Sales Pela Number of Taxpay Gross Tax Gross Sales Number of Taxpay
				2,375,363		402,301	1		391,468	39,732,380	6,697,60	1	GIUSS Gales

Fiscal Year 2021	Total for City	Agriculture, Forestry, Fishing, and Hunting	Mining, Quarrying, Oil & Gas Extraction	Utilities	Construction	Manufacturing	Wholesale Trade	Retail Trade	Transportation & Warehousing	Information
Philadelphia	ony								Watehousing	
Number of Taxpayers	404				23	18	22	213		
Gross Tax	26,525,693				138,534			18,789,605		
Gross Sales	429,639,431				1,979,060			299,753,450		
Picayune	420,000,401				1,010,000	4,402,700	40,041,100	200,100,400		
Number of Taxpayers	559				24	29	45	276		2
Gross Tax										
	30,821,257				143,907			21,893,366		814,119
Gross Sales	456,473,078				2,055,819	2,439,095	21,601,634	327,293,892		11,630,270
Pickens	05									
Number of Taxpayers	25							19		
Gross Tax	395,662							320,117		
Gross Sales	5,658,576							4,579,372		
Pittsboro										
Number of Taxpayers	6									
Gross Tax	107,939									
Gross Sales	1,541,981									
Plantersville										
Number of Taxpayers	17							8		
Gross Tax	364,741							218,305		
Gross Sales	5,228,740							3,136,802		
Polkville										
Number of Taxpayers	5									
Gross Tax	102,779									
Gross Sales	1,468,274									
Pontotoc										
Number of Taxpayers	361				10	26	19	188		
Gross Tax	19,001,277				98,874	160,958	746,585	14,241,061		
Gross Sales	287,669,053				1,412,485	2,299,396	21,499,120	208,737,738		
Pope										
Number of Taxpayers	9							5		
Gross Tax	360,658							277,188		
Gross Sales	5,152,259							3,959,825		
Poplarville										
Number of Taxpayers	146				6	8	11	75		
Gross Tax	5,532,553				18,319			3,383,038		
Gross Sales	98,072,039				261,703			48,485,766		
Port Gibson	00,072,000				201,700	001,141	01,001,144	40,400,700		
Number of Taxpayers	75						4	36		
Gross Tax	1,745,451						2,424	1,159,278		
Gross Sales	24,938,512						34,626	16,564,622		
	24,930,312						34,020	10,304,022		
Potts Camp	~									
Number of Taxpayers	20							15		
Gross Tax	404,709							293,075		
Gross Sales	5,781,552							4,186,784		
Prentiss										
Number of Taxpayers	97							53		
Gross Tax	2,135,133							1,597,287		
Gross Sales	30,801,397	1						23,117,889		
Puckett		1								
Number of Taxpayers	18							14		
Gross Tax	710,927							593,005		
Gross Sales	11,199,474	1						9,514,866		
Purvis		1								
Number of Taxpayers	131	1			12	5	7	61		
Gross Tax	6,119,173				218,664	100,957	47,761	3,446,934		
Gross Sales	93,602,561				3,123,765	1,447,671	714,520	55,386,825		
Quitman										
Number of Taxpayers	102	1				5	5	58		
					1					
Gross Tax	3,741,106	1				87,788	21,103	2,346,607		

	Real Estate,	Professional,	Management of	Administrative Suppo	rt,	Health Care &	Arts,				Fiscal Year 2021
inance &	Rental &	Scientific, &	Companies &	Waste Management,	, Educationa	I Social	Entertainment	, Accommodations	Other	Public	
nsurance	Leasing	Technical Services	Enterprises	& Remediation Servic	es Services	Assistance	& Recreation	& Food Services	Services	Administration	1
											Philadel
4	8	7			4		4	66		31	Number of Taxpayers
2,288	285,086	34,243		17,5	526		0	3,415,368	456,3	59	Gross Tax
32,684	5,529,173	489,189		253,6	522		0	48,790,971	6,523,1	56	Gross Sales
											Picay
5	4	4			6		7 1	4 85		45	Number of Taxpayers
126,962	189,309	42,150		112,0	)18		0 24,95	4,109,304	1,101,6	26	Gross Tax
1,813,740	2,704,417	602,148		1,600,2	258		0 356,54	5 58,704,336	15,737,5	21	Gross Sales
											Pick
								4			Number of Taxpayers
								4,629			Gross Tax
								66,133			Gross Sales
								00,100			Pittst
											Number of Taxpayers
											Gross Tax
											Gross Sales
											Planters
											Number of Taxpayers
											Gross Tax
											Gross Sales
											Polk
											Number of Taxpayers
											Gross Tax
											Gross Sales
											Pont
	6	4						5 55		40	Number of Taxpayers
	61,236	20,880					13,80	2,248,854	498,8	95	Gross Tax
	874,802	298,292					197,24	32,126,486	7,221,6	78	Gross Sales
											P
											Number of Taxpayers
											Gross Tax
											Gross Sales
											Popla
		4						26		8	Number of Taxpayers
		923						762,264	134,4	14	Gross Tax
		13,186						10,889,483	1,920,2		Gross Sales
		-,						-,,			Port Git
								21			Number of Taxpayers
								219,898			Gross Tax
								3,141,402			Gross Sales
								3,141,402			Potts C
											Number of Taxpayers
											Gross Tax
											Gross Sales
								_		10	Pre
								5 18		10	Number of Taxpayers
							67		25,8		Gross Tax
							9,64	3 3,733,715	369,4	74	Gross Sales
											Pu
											Number of Taxpayers
											Gross Tax
											Gross Sales
											P
								24		10	Number of Taxpayers
								871,458	1,065,2	49	Gross Tax
								12,449,400	15,221,0		Gross Sales
											Quit
								22		7	Number of Taxpayers
			1			1		22			
								875,952	109,4	60	Gross Tax

Fiscal Year 2021	Total for City	Agriculture, Forestry, Fishing, and Hunting	Mining, Quarrying, Oil & Gas Extraction	Utilities	Construction	Manufacturing	Wholesale Trade	Retail Trade	Transportation & Warehousing	Information
Raleigh	ony	una nanang							Wateriousing	
Number of Taxpayers	48				4			27	,	
Gross Tax	1,265,248				26,461			936,250		
Gross Sales	18,231,302				378,020			13,531,332		
Raymond										
Number of Taxpayers	47							22	2	
Gross Tax	1,357,101							851,670	)	
Gross Sales	19,405,039							12,183,599	)	
Renova										
Number of Taxpayers	12							4	L .	
Gross Tax	365,015							200,283	3	
Gross Sales	5,310,581							2,861,190		
Richland	0,010,001							2,001,100		
	0.05					10				
Number of Taxpayers	365				33		60	119		
Gross Tax	41,314,418				1,231,291	1,220,664	15,966,303	13,701,307		
Gross Sales	627,294,202				17,589,865	20,738,155	251,984,072	197,531,189	1,497,193	
Richton										
Number of Taxpayers	62					6	4	34	Ļ	
Gross Tax	1,981,808					58,231	8,822	1,384,542	2	
Gross Sales	28,372,742					831,865	126,034	19,822,738		
Ridgeland					1	,	,	.,,		
Number of Taxpayers	1,472		7		99	60	133	687	,	2
Gross Tax	84,621,494		600,230		2,065,237		3,732,661	54,676,866		2,317,13
Gross Sales	1,275,162,161		8,574,716		29,575,577	14,610,747	53,671,238	843,726,292		33,101,92
Rienzi										
Number of Taxpayers	10							4	Ļ	
Gross Tax	222,061							155,665	5	
Gross Sales	3,172,300							2,223,786	;	
Ripley										
Number of Taxpayers	278				12	10	14	155		
Gross Tax										
	9,742,338				124,393		379,696			
Gross Sales	150,811,028				1,781,052	251,974	8,504,314	106,003,089	,	
Rolling Fork										
Number of Taxpayers	63						5	32	2	
Gross Tax	2,362,448						522,471	1,343,143	3	
Gross Sales	56,008,229						29,051,219	19,376,633	3	
Rosedale										
Number of Taxpayers	31							14	Ļ	
Gross Tax	573,228							487,429	)	
Gross Sales	8,346,177							7,120,477		
	0,040,111							1,120,411		
Roxie										
Number of Taxpayers	10									
Gross Tax	207,896									
Gross Sales	2,969,945									
Ruleville										
Number of Taxpayers	61					4	4	34	Ļ	
Gross Tax	1,592,800					16,907	106,212	864,389	)	
Gross Sales	23,458,220					241,527	1,861,253	12,708,420	)	
Sallis	-,, -						,,			
Number of Taxpayers										
Gross Tax										
Gross Sales										
Saltillo										
Number of Taxpayers	153				10	12	7	77	,	
Gross Tax	6,562,103				35,958	297,683	307,514	4,240,302	2	
Gross Sales	111,561,912				513,684	4,497,109	6,469,638			
Sandersville	,					,,	.,,	.,,		
	~~		•						•	
Number of Taxpayers	35		6					13		
Gross Tax	801,500		134,612					483,289		
Gross Sales	11,449,999		1,923,027					6,904,123	5	

	Real Estate, Rental &	Professional, Scientific, &	Management of Companies &	Administrative Support, Waste Management,	Educational	Health Care & Social	Arts, Entertainment	, Accommodations	Other	Public	Fiscal Year 2021
		Technical Services		& Remediation Services		Assistance		& Food Services	Services	Administration	1
											Ra
								5			Number of Taxpayers
								100,388			Gross Tax
								1,434,111			Gross Sales
								1,101,111			Rayn
								14			Number of Taxpayers
								275,978			Gross Tax
								3,942,548			Gross Sales
											Re
											Number of Taxpayers
											Gross Tax
											Gross Sales
											Rich
	26			8				45	36	6	Number of Taxpayers
	1,742,464			750,471				1,725,712	3,776,332	2	Gross Tax
	31,496,245			10,721,018				24,653,034	55,024,190	)	Gross Sales
											Ric
						4	1	6			Number of Taxpayers
						C		125,476			Gross Tax
						C		1,792,513			Gross Sales
							-	.,,			Ridge
5	17	50		24		21	1 1	5 201	119	<b>a</b>	Number of Taxpayers
16,703	1,450,296	437,626		697,608		1,305			4,083,92		Gross Tax
											Gross Sales
238,621	20,718,507	6,256,390		9,965,823		18,642	2 2,201,463	2 172,075,015	58,351,199	,	
											R
											Number of Taxpayers
											Gross Tax
											Gross Sales
											R
	4						;	8 42	23	2	Number of Taxpayers
	82,310						9,90	8 1,599,485	272,51	3	Gross Tax
	1,182,394						141,53	7 22,854,497	3,896,388	3	Gross Sales
											Rolling
								11	:	5	Number of Taxpayers
								204,378	55,060	)	Gross Tax
								2,919,685	1,269,318	3	Gross Sales
											Rose
								9			Number of Taxpayers
								6,049			Gross Tax
								86,417			Gross Sales
											F
											۲ Number of Taxpayers
											Gross Tax
											Gross Sales
											Rul
								12			Number of Taxpayers
								154,446			Gross Tax
								2,206,377			Gross Sales
											Number of Taxpayer
											Gross Tax
											Gross Sales
											S
	5							4 20	1	3	Number of Taxpayer
	346,473						18		159,323		Gross Tax
	6,986,799						2,61		2,276,046		Gross Sales
	0,900,799						2,01	0,911,484	2,270,040	,	
											Sander
											Number of Taxpayer
											Gross Tax
			1								Gross Sales

Fiscal Year 2021	Total for City	Agriculture, Forestry, Fishing, and Hunting	Mining, Quarrying, Oil & Gas Extraction	Utilities	Construction	Manufacturing	Wholesale Trade	Retail Trade	Transportation & Warehousing	Information
Sardis	-									
Number of Taxpayers	82						5	44	Ļ	
Gross Tax	1,891,985						32,414	1,222,237		
Gross Sales	27,370,549						463,054	17,802,724	ł	
Satartia										
Number of Taxpayers										
Gross Tax										
Gross Sales										
Schlater										
Number of Taxpayers	8							6	5	
Gross Tax	105,006							84,152		
Gross Sales	1,545,286							1,247,373		
Scooba	1,040,200							1,247,070		
Number of Taxpayers	18							8	2	
Gross Tax	376,186							296,723		
Gross Sales	5,389,004							4,238,903	)	
Sebastopol	_									
Number of Taxpayers	30							16		
Gross Tax	1,245,870							1,096,122		
Gross Sales	17,834,002							15,669,277	•	
Seminary										
Number of Taxpayers	34					4	Ļ	21		
Gross Tax	978,585					12,362	2	809,925	5	
Gross Sales	14,026,417					176,602	2	11,616,987	,	
Senatobia										
Number of Taxpayers	293				9	9 12	. 18	146	5	4
Gross Tax	15,951,187				58,858	8 81,353	1,387,409	10,701,846	5	461,975
Gross Sales	232,029,785				840,833	2 1,162,919	19,909,799	156,948,795	5	6,599,638
Shannon										
Number of Taxpayers	65					4 7	7	33	3	
Gross Tax	5,435,510				12,71	5 12,682	4,704,817	566,946	5	
Gross Sales	78,328,195				181,64	5 808,533	67,211,665	8,149,913	5	
Shaw										
Number of Taxpayers	35							21		
Gross Tax	400,690							310,704		
Gross Sales	5,982,755							4,697,246		
Shelby										
Number of Taxpayers	43						5	19	)	
Gross Tax	567,567						8,558			
Gross Sales	8,733,014						122,256			
Sherman	0,755,014						122,200	0,040,701		
Number of Taxpayers	28							15	5	
Gross Tax	3,030,202							872,547		
Gross Tax Gross Sales	3,030,202							13,090,084		
	40,709,451							13,090,084	•	
Shubuta										
Number of Taxpayers	10							6		
Gross Tax	230,688							145,263		
Gross Sales	3,295,548							2,075,188	5	
Shuqualak										
Number of Taxpayers	15							7		
Gross Tax	181,916							137,136		
Gross Sales	2,726,449							2,079,440	)	
Sidon										
Number of Taxpayers										
Gross Tax										
Gross Sales										
Silver City										
Number of Taxpayers	4									
Gross Tax	19,177									
Gross Sales	273,950									

	Real Estate,	Professional,	-	Administrative Support,		Health Care &	Arts,				Fiscal Year 2021
Finance &	Rental &	Scientific, &	Companies &	Waste Management,	Educational	Social	Entertainment,	Accommodations	Other	Public	
nsurance	Leasing	Technical Services	Enterprises	& Remediation Services	Services	Assistance	& Recreation	& Food Services	Services	Administration	
											Sa
								18		6	Number of Taxpayers
								346,052	16,868		Gross Tax
								4,943,600	240,968	3	Gross Sales
											Sata
											Number of Taxpayers
											Gross Tax
											Gross Sales
											Schla
											Number of Taxpayers
											Gross Tax
											Gross Sales
											Scoo
								5			Number of Taxpayers
								39,642			Gross Tax
								566,309			Gross Sales
											Sebasto
								4			Number of Taxpayers
								61,501			Gross Tax
								878,580			Gross Sales
											Semin
											Number of Taxpayers
											Gross Tax
											Gross Sales
											Senato
	5						6		24		Number of Taxpayers
	4,995						2,784		420,314		Gross Tax
	71,363	5					39,767	35,649,428	6,004,487	7 0	Gross Sales
										_	Shanr
								5		5	Number of Taxpayers
								25,443	7,669		Gross Tax
								363,472	109,550	0	Gross Sales
											Sh
								6			Number of Taxpayers
								1,799			Gross Tax
								25,699			Gross Sales
											She
								13			Number of Taxpayers
								11,943			Gross Tax
								170,613			Gross Sales
											Shern
								4			Number of Taxpayers
								55,684			Gross Tax
								795,491			Gross Sales
											Shub
											Number of Taxpayers
											Gross Tax
											Gross Sales
											Shuqua
								4			Number of Taxpayers
								3,001			Gross Tax
								42,868			Gross Sales
											Sic
											Number of Taxpayers
											Gross Tax
											Gross Sales
											Silver 0
											Number of Taxpayers
											Gross Tax
											Gross Sales

Fiscal Year 2021	Total for City	Agriculture, Forestry, Fishing, and Hunting	Mining, Quarrying, Oil & Gas Extraction	Utilities	Construction	Manufacturing	Wholesale Trade	Retail Trade	Transportation & Warehousing	Information
Silver Creek	,									
Number of Taxpayers	9							5		
Gross Tax	125,903							48,559		
Gross Sales	1,813,777							693,694		
	1,013,777							095,094		
Slate Springs										
Number of Taxpayers										
Gross Tax										
Gross Sales										
Sledge										
Number of Taxpayers	7							5		
Gross Tax	87,638							66,729		
Gross Sales	1,251,969							953,273		
Smithville										
Number of Taxpayers	15							8		
Gross Tax	370,417							256,149		
Gross Sales	5,294,071							3,659,272		
Snow Lake Shores										
Number of Taxpayers										
Gross Tax										
Gross Sales										
Soso										
	07				5					
Number of Taxpayers	27							16		
Gross Tax	608,158				154,535			366,077		
Gross Sales	8,719,271				2,207,642			5,251,285		
Southaven										
Number of Taxpayers	1,525	4			86	74	192	694	6	16
Gross Tax	100,407,853	20,951			1,469,747	622,116	1,661,268	68,265,337	6,630	2,837,600
Gross Sales	1,474,065,787	299,298			20,996,385	8,889,257	25,246,196	1,012,041,368	94,718	40,537,13
Southwest Mississippi CC										
Number of Taxpayers										
Gross Tax										
Gross Sales										
Starkville										
Number of Taxpayers	745				39	32	34	332		9
Gross Tax	44,278,164				478,262		1,559,016			1,799,582
Gross Sales	639,340,461				6,832,971		22,401,942			25,708,31
State Line	000,040,401				0,002,011	0,021,110	22,401,042	402,101,000		20,100,01
	17							12		
Number of Taxpayers										
Gross Tax	573,562							464,191		
Gross Sales	8,668,508							6,631,300		
Stonewall										
Number of Taxpayers	18							7		
Gross Tax	367,517							296,514		
Gross Sales	5,382,828							4,368,499		
Sturgis										
Number of Taxpayers	17							10		
Gross Tax	130,854							67,553		
Gross Sales	1,869,346							965,037		
Summit										
Number of Taxpayers	101				8	7	4	55		
Gross Tax	2,877,656				64,298		653,339			
Gross Sales	50,825,903				918,549		15,482,463			
Sumner	00,020,000				010,040	0,000,720	10,402,403	20,100,120		
	10							_		
Number of Taxpayers	12							6		
Gross Tax	173,196							28,405		
Gross Sales	6,357,462							405,787		
Sumrall										
Number of Taxpayers	104				5	4	7	58		
Gross Tax	4,564,617				116,355	8,475	4,679	3,865,323		
Gross Sales	65,553,959				1,662,221	121,069	113,181	55,515,066		

	Real Estate,	Professional,	-	Administrative Support,		Health Care &	Arts,				Fiscal Year 2021
Finance &	Rental &	Scientific, &	Companies &		Educational	Social		, Accommodations	Other	Public	
nsurance	Leasing	Technical Services	Enterprises	& Remediation Services	Services	Assistance	& Recreation	& Food Services	Services	Administration	
											Silver Cr
											Number of Taxpayers
											Gross Tax
											Gross Sales
											Slate Spri
											Number of Taxpayers
											Gross Tax
											Gross Sales
											Sle
											Number of Taxpayers
											Gross Tax
											Gross Sales
											Smith
											Number of Taxpayers
											Gross Tax
											Gross Sales
											Snow Lake Sh
											Number of Taxpayers
											Gross Tax
											Gross Sales
											5
											Number of Taxpayers
											Gross Tax
											Gross Sales
											South
5	25	26		22	6	10	6 3	0 220	g	9	Number of Taxpayers
81,619	437,335	150,878		809,597	0	(	385,71	5 17,365,481	4,034,19	5	Gross Tax
1,165,984	7,000,194	2,155,406		12,143,067	0		5,510,20	7 248,078,305	57,631,35	3	Gross Sales
											Southwest Mississipp
											Number of Taxpayers
											Gross Tax
											Gross Sales
											Stark
4	14	20		17		10	6 2	0 149	4	7	Number of Taxpayers
40,638	368,566	165,049		453,215			35,40	7 9,284,939	938,17	7	Gross Tax
580,545	5,265,222			6,474,494			505,80		13,402,53	0	Gross Sales
											State
											Number of Taxpayers
											Gross Tax
											Gross Sales
											Stone
										4	Number of Taxpayers
									9,04		Gross Tax
									129,18		Gross Sales
									129,10	5	
											St
											Number of Taxpayers
											Gross Tax
											Gross Sales
											Su
								11		7	Number of Taxpayers
								116,374	193,14	8	Gross Tax
								1,662,481	2,759,25	3	Gross Sales
											Su
											Number of Taxpayers
											Gross Tax
											Gross Sales
											Su
		5						13		6	Number of Taxpayers
		46,704									
								264,621	65,52		Gross Tax

Juniar dTaggings         1         1           Goor Sin         2011/03         1           Goor Sin         2011/03         1           Goor Sin         2011/03         2011/03           Juniar dTaggings         2011/03         2011/03           Warder Taggings         2011/03         2011/03           Warder Taggings         2011/03         2011/03           Warder Taggings         1         100,000           Warder Taggings         1         40,501           Tayler         1         40,501           Tayler         110,000         2011/03           Tayler         110,000         2011/03           Tayler         110,000         2011/03           Tayler         110,000         2011/03           Tayler         100,000         100,000           Tayler         100,000         100	Fiscal Year 2021	Total for City	Agriculture, Forestry, Fishing,	Mining, Quarrying, Oil & Gas Extraction	Utilities	Construction	Manufacturing W	holesale Trade	Retail Trade	Transportation &	Information
Number Groupses Goostas1919Oostaf281,431919,000Nuter Groupses Goostas191919Nuter Groupses 	0	City	and Hunting	On & Gas Extraction						Warehousing	
Cons in Gens Synt Synther of Towards Towards Cons SaleSale of the second		10									
Owners Owners Owners Owners Owners OwnersName Consers Owners OwnersName Consers Owners Owners OwnersName Consers Owners<											
sparse Social Constant Social Soci											
Nutrat Trapyon Gension Gension TopImage: Second S	Gross Sales	3,581,483							2,288,426		
Basis Is Gastals GastalsInterver tange of the second	Sylvarena										
Owshole tryImage: state stateSector state stateSector state stateNote of Toxy Goos Tox100	Number of Taxpayers										
TayleImpact of your	Gross Tax										
Memory Transmer         07         5         5           Gens Yar         100,02         0.83,571         0.83,571           Toyrents         7         7         7           Monto Transmys         56         0.75         7         7           Monto Transmys         56         0.75         7         7         7           Monto Transmys         50         0.75         1.12,324         1         1           Monto Transmys         50         0.75,324         1.12,324         1         1           Gens Tax         2,81,60         0.75,23         1.13,324         1         1         1           Monto Transmys         50         0.75,24,333         1.13,324         1         1         1           Gens Tax         2,81,624         0.85,24,3334         1.10,13,24         1	Gross Sales										
General Mathematic Strangener         44,800           Sons Sake         20,000,000           Genes Sake         21,000,000           Sons Sake         20,000,000           Genes Sake         21,000,000           Sons Sake         20,000,000           Genes Sake         21,000,000           Sons Sake         20,000,000           Genes Sake         2,000,000           Genes Sake         2,000,000	Taylor										
Gene Salos2,40,222 prevolu-600,211900,211900,214Netword Tangoyas5556565656Orass Tar2,000,2331,100,2431,100,24311Netword Tangoyas301,100100,274100,274200,81411Orass Tar301,100100,274100,274200,81411111Orass Tar301,100100,274100,274100,37411 </td <td>Number of Taxpayers</td> <td>17</td> <td></td> <td></td> <td></td> <td></td> <td></td> <td></td> <td>5</td> <td></td> <td></td>	Number of Taxpayers	17							5		
Gene Salos2,40,222 prevolu-600,211900,211900,214Netword Tangoyas5556565656Orass Tar2,000,2331,100,2431,100,24311Netword Tangoyas301,100100,274100,274200,81411Orass Tar301,100100,274100,274200,81411111Orass Tar301,100100,274100,274100,37411 </td <td>Gross Tax</td> <td>152,609</td> <td></td> <td></td> <td></td> <td></td> <td></td> <td></td> <td>48,550</td> <td></td> <td></td>	Gross Tax	152,609							48,550		
Target of the set of	Gross Sales										
Number of Taxayee565656Goos Tak28.053.5529.050.5529.050.7529.050.75Chois29.050.5529.050.7529.050.7529.050.75ChoisSono Tak29.050.7529.050.7529.050.75Goos Tak50.11020.050.7520.050.7520.050.75Goos Tak60.20.205.89.029.050.7520.050.75Runker of Taxayee70.05.86.020.050.7520.050.75Goos Tak60.05.7460.05.7460.05.7410.05.2410.05.2410.05.24Goos Tak60.05.1610.05.245.95.9810.05.7610.05.74Goos Tak60.05.1610.05.2410.05.2410.05.7410.05.74Goos Tak60.05.1610.05.2410.05.2410.05.7410.05.74Goos Tak60.05.1610.05.1610.05.7410.05.7410.05.74Goos Tak60.05.1610.05.1610.05.1610.05.1610.05.16Goos Tak60.05.1610.05.1610.05.1610.05.1610.05.16Goos Tak10.05.2610.05.1610.05.1610.05.1610.05.16Goos Tak10.05.2610.05.1610.05.1610.05.1610.05.16Goos Tak10.05.2610.05.1610.05.1610.05.1610.05.16Goos Tak10.05.2610.05.1610.05.1610.05.1610.05.16Goos Tak10.05.2610.05.1610.05.1610.05.1610.05.16Goos Tak10.0		2,100,122							000,011		
Genes Ture1,980,8491,192,2481,192,248Rome Tark38415,57821,300,075Creat Tark585858,081Genes Tark58,011,02458,08158,081Genes Tark58,011,02458,08158,081Rome Tark118,04258,081100,034Genes Tark118,04258,081110,034Genes Tark118,04258,081110,034Genes Tark118,04258,081110,034Genes Tark118,04258,081110,034Munchor Tarayone6118,04225,018Number of Tarayone6118,04223,0110Munchor Graspane26,010118,04223,0110Tark118,042118,04223,0110Munchor Graspane26,01011113,022,07Genes Tark26,010171Genes Tark13,07,045171Genes Tark13,07,045111Genes Tark13,07,045111Genes Tark13,07,045111Genes Tark1411Genes Tark11,022,07111Genes Tark11,022,07111Genes Tark11,022,07111Genes Tark11,022,07111Genes Tark11,022,07111Genes Tark12,020,081141Genes Tark12,020,081141Genes Tark12,020,081 <td< td=""><td></td><td></td><td></td><td></td><td></td><td></td><td>0</td><td></td><td>00</td><td></td><td></td></td<>							0		00		
Organization tanuaH19.7521.366.073Mundred Tasqueves Genes Nave Genes Nave Section3618240.614Mundred Tasqueves Genes Nave Genes Nave Genes Nave Genes Nave Genes Nave Conso Seve Genes Nave Genes Nave Gene											
Tanke Ores Take Ores Take Sone Take Ores											
Number of Tanganges5.001010.0	Gross Sales	28,063,353					416,575		21,366,075		
Genes Tate28.041.30Terry Conce Tate14.195.20Nuther of Tacayange70589Gooss Tat4.24.21100.421.01.25Muther of Tacayange8106.4255.001.02.25Tataba8118.451.83.321.83.32Gooss Tat6.20.811.81.251.83.321.83.32Gooss Tat6.20.811.81.251.83.321.83.32Gooss Tat6.20.811.81.251.83.321.83.32Gooss Tate6.20.811.81.251.83.221.83.22Gooss Tate6.20.411.81.251.83.221.83.22Gooss Tate6.20.411.81.251.83.221.83.22Gooss Tate6.20.411.81.251.83.221.83.22Gooss Tate6.20.411.81.251.83.221.83.22Gooss Tate1.337.291.93.251.93.251.93.25Gooss Tate1.337.291.93.251.93.251.93.25Corcopia1.33.221.93.251.93.251.93.25Tate1.83.251.93.251.93.251.93.25Total1.93.251.93.251.93.251.93.25Total1.93.251.93.251.93.251.93.25Gooss Tate1.53.261.93.251.93.251.93.25Gooss Tate1.53.20.461.93.261.93.261.93.26Gooss Tate1.94.251.93.261.93.261.93.26Gooss Tate1.95.261.93.2	Tchula										
none of rangene TaryAdd 1000Add 1000	Number of Taxpayers	30							18		
Terry         Mamber of Tapagens         100         101	Gross Tax	391,119							289,814		
Terry         Mamber of Tapagens         100         101	Gross Sales	5,661,328							4,195,204		
Merice of Targayers         100         5         8         0         20           Gross Tax         1,402,471         0.50.8	Terry										
Gross Tax1,442,4771,442,4771,142,4771,101,5425,5081,1221,101,543Ores Sales2,4,14524115,4525,5081,1221,101,5431,101,543Number Orpapyers02,233,16311,101,5431,101,5431,101,5431,101,543Ores Sales2,261,46911,101,5421,101,5431,101,5431,101,5431,101,543The Urw of Massinger11,101,5421,101,5431,101,5431,101,5431,101,5431,101,543Number of Tapapyers2,261,4691,101,543 <t< td=""><td></td><td>70</td><td></td><td></td><td></td><td>5</td><td>R</td><td>۵</td><td>20</td><td></td><td></td></t<>		70				5	R	۵	20		
Drasb         116,452         55.06         1.525         16.555,740           Taukon         IIII,452         55.066         1.525         IIIII,452         IIIIIIIIIIIIIIIIIIIIIIIIIIIIIIIIIIII								-			
Thanken         Ammer of Taxpayves         R         A           Number of Taxpayves         2,061,400         4         4         4           Number of Taxpayves         2,061,400         2,333,108         4         5           Number of Taxpayves         2,061,400         2,333,108         4         5 <td></td>											
Name of Taxayers16Gross Sales20.003Gross Sales29.104Namber of Taxayers624.10Gross Sales8.99.1061Tahloningo1Namber of Taxayers629.10Gross Tax15.37.451Gross Tax115.77.451Gross Tax11.57.451Gross Tax11.57.451Gross Tax11.57.451Gross Tax11.57.451Gross Tax11.57.451Gross Tax11.57.451Gross Tax11.57.451Gross Tax11.57.451Gross Tax11.57.451Gross Tax11.57.551Gross Tax11.57.551Gross Tax11.55.384Gross Tax11.55.384 <td< td=""><td></td><td>24,143,221</td><td></td><td></td><td></td><td>116,452</td><td>55,908</td><td>1,525</td><td>18,555,740</td><td></td><td></td></td<>		24,143,221				116,452	55,908	1,525	18,555,740		
Gross Tax       206,003       163,322         Gross Sakes       2,951,400       2,333,160         Mumber of Taxpayers       24         Gross Tax       603,4140         Gross Tax       63,94140         Gross Tax       63,94140         Gross Tax       63,94140         Gross Tax       63,9140         Gross Tax       63,97,890         Gross Tax       16,37,251         Gross Tax       16,37,251         Gross Tax       16,37,259         Gross Tax       16,37,259         Gross Tax       16,37,459         Momber of Taxpayers       4         Gross Tax       11,352,489         Gross Tax       11,21,867         Momber of Taxpayers       1,91         Gross Tax       11,352,489         Gross Tax       11,352,489         Gross Tax       13,52,489         Gross Tax       15,	Thaxton										
Arcse Sales2.051,4682.333,1682.333,168The Univer of Management600,000600,000600,000600,000Grass Sales0.801,001600,000600,000600,000Thomange720740,000740,000740,000Grass Sales1,137,470600,000740,000740,000Grass Sales1,137,470600,000740,000740,000Grass Sales1,135,000740,000740,000753,002Torono Tax1,155740,000753,0027753,002Grass Sales2,341,0006,5097753,0027753,002Torono Tax1,155,000750,714162,723,010710,000Grass Sales31,232,480653,714166,21723,723,01010,100Grass Sales31,232,480753,0027750,0027750,0027750,002Turber710,0006,5097750,0027750,0027750,002Turber710,0006,5096,50,50410,10010,100Grass Tax1,550,08010,100,0006,50910,100,00010,100,000Grass Tax1,550,08011,573,10212,700,76774,116672,804,40,20Grass Tax1,550,08011,573,10212,700,76774,117672,804,40,20Grass Tax1,550,08011,573,10212,700,76774,117672,804,40,20Grass Tax1,550,08011,573,10212,700,76774,117672,804,40,20Grass Tax1,550,08011,573,10214,14	Number of Taxpayers	8							4		
The Unix of Mississipi         24           Number of Taxpayers         26           Gross Tax         62,041           Gross Tax         62,041           Gross Tax         1,137,451           Mumber of Taxpayers         26           Gross Tax         1,137,451           Gross Tax         1,137,451           Gross Tax         1,137,451           Gross Tax         1,137,451           Gross Tax         1,137,452           Gross Tax         1,137,452           Mumber of Taxpayers         44           Gross Tax         42,800           Gross Tax         42,800           Gross Tax         1,515           Tremot         121,187           Tremot         121,187           Mumber of Taxpayers         11           Gross Sales         2,341,51           Gross Sales         3,1453           Gross Sales         3,142,92           Gross Sales         3,142,92           Gross Sales         3,122,849           Gross Sales         3,122,849           Gross Sales         3,122,849           Gross Sales         3,154,96           Gross Sales         3,154,979 <td>Gross Tax</td> <td>206,603</td> <td></td> <td></td> <td></td> <td></td> <td></td> <td></td> <td>163,322</td> <td></td> <td></td>	Gross Tax	206,603							163,322		
Number of Tapagyers         628         64           Gross Tax         629,416         7         6         6         7	Gross Sales	2,951,469							2,333,168		
Gross Tax629,416Gross Sales8,991,619Number of Tapayers28Gross Tax1,137,451Gross Tax1,137,451Gross Sales16,387,899Gross Sales16,387,899Gross Tax42,809Gross Tax42,809Gross Tax42,809Gross Sales10,515Trumot5Turnot11,21,827Gross Sales2,341,510Gross Sales3,341,510Gross Sales3,341,510Gross Sales3,232,489Gross Sales3,232,489Gross Sales3,232,489Gross Tax2,142,012Gross Tax2,142,012Gross Sales3,1232,489Gross Tax2,142,012Gross Tax2,046,049Gross Tax1,552,0289Gross Tax1,552,0389Gross Tax1,552,0389 <td>The Univ. of Mississippi</td> <td></td>	The Univ. of Mississippi										
Gross Tax629,416Gross Sales8,991,619Number of Tapayers28Gross Tax1,137,451Gross Tax1,137,451Gross Sales16,387,899Gross Sales16,387,899Gross Tax42,809Gross Tax42,809Gross Tax42,809Gross Sales10,515Trumot5Turnot11,21,827Gross Sales2,341,510Gross Sales3,341,510Gross Sales3,341,510Gross Sales3,232,489Gross Sales3,232,489Gross Sales3,232,489Gross Tax2,142,012Gross Tax2,142,012Gross Sales3,1232,489Gross Tax2,142,012Gross Tax2,046,049Gross Tax1,552,0289Gross Tax1,552,0389Gross Tax1,552,0389 <td>Number of Taxpayers</td> <td>24</td> <td></td> <td></td> <td></td> <td></td> <td></td> <td></td> <td></td> <td></td> <td></td>	Number of Taxpayers	24									
Gross Sales       8,991,661         Number of Taxpayers       28         Gross Sales       16,387,389         Gross Sales       16,387,389         Toccopia       13,852,979         Number of Taxpayers       42,809         Gross Sales       611,55         Gross Sales       611,55         Toccopia       13,852,979         Number of Taxpayers       42,809         Gross Tax       42,809         Gross Tax       153,869         Gross Tax       1,412,012         Mumber of Taxpayers       1,91         Gross Tax       1,32,2489         Gross Tax       1,32,2499         Gross Tax       1,32,2498         Gross Tax       1,32,2498         Gross Tax       1,32,2498         Gross Tax       1,32,2498         Gross Tax											
Tabinding Number of Tappayers28Interference P860,008960,008Gross Sakes1,137,459960,008960,008Gross Sakes1,637,00413,852,97913,852,979Number of Tappayers4960,00113,852,979Gross Sakes16,15899Termorit991314Gross Sakes2,341,51999Gross Sakes2,341,51999Gross Sakes3,132,4889916,25,384Gross Sakes3,123,24863,714166,6291,167,53,62Gross Sakes3,123,2489637,144166,6291,167,53,62Gross Sakes3,123,2489637,144166,714162,728,94814,572Runber of Tappayers1,167,51,0291,35,706,4071,35,706,4071,41,42Runber of Tappayers1,167,51,0291,35,706,4071,41,421,41,42Runber of Tappayers1,167,51,0291,41,421,41,421,41,421,41,42Runber of Tappayers1,41,421,41,421,42,71,4871,41,421,41,421,41,421,41,421,41,421,41,44Runber of Tappayers1,41,421,41,421,41,421,41,421,41,421,41,421,41,441,41,421,41,441,41,441,41,441,41,441,41,441,41,441,41,441,41,441,41,441,41,441,41,441,41,441,41,441,41,441,41,441,41,44 <td< td=""><td></td><td></td><td></td><td></td><td></td><td></td><td></td><td></td><td></td><td></td><td></td></td<>											
Number of Taxpayes281171Gross Tax1.137.451960.0069Gross Sales16.387.89013.852.97913.852.979Toccopol-13.852.979-Mumber of Taxpayes44Gross Tax42.800TermortTermort11.852.979-Gross Tax15.8612.1887Gross Tax15.86-1.175.822-Gross Tax13.863.06-1.175.822-Mumber of Taxpayes101.175.822-Turica1.175.822Number of Taxpayes101.175.822-Mumber of Taxpayes10.932.4496.637.44166.4212.3.723.51-TuricaNumber of Taxpayes1.932.4496.637.44166.4212.3.723.51TuricaNumber of Taxpayes1.932.4496.637.44166.4212.3.723.51TuricaNumber of Taxpayes1.923.4491.927.41681.927.41681.927.41681.927.41681.927.41681.927.41681.927.41681.927.41681.927.41681.927.41681.927.41681.927.41681.927.4168<		0,991,001									
Gross Tax       1,137,451         Gross Sales       16,37,989         Toccopia       13,852,979         Number of Taxpayers       4         Gross Sales       611,551         Gross Sales       611,551         Tremort       5         Ronss Tax       155,386         Gross Sales       2,341,510         Gross Sales       3,123,2480         Gross Sales       3,123,2480         Gross Sales       3,123,2480         Gross Sales       2,076,409,480         Gross Sales       5,239,14         Italian       14,572         Romber of Taxpayers       13         Tutwier	-										
Gross Sales       10,387,899       13,852,979         Toccopola       13,852,979         Mumber of Taxpayers       42,800         Gross Sales       611,651         Tremont       11,1827,102         Mumber of Taxpayers       11         Gross Tax       155,362         Gross Tax       155,362         Mumber of Taxpayers       10         Gross Tax       152,362         Mumber of Taxpayers       10         Gross Tax       152,362         Gross Tax       2,142,012         Mumber of Taxpayers       90         Gross Tax       2,142,012         Gross Tax       2,142,012         Mumber of Taxpayers       1,91         Gross Tax       2,142,012         Gross Sales       3,1232,401         Gross Sales       3,1232,401         Gross Sales       3,1232,401         Gross Sales       3,232,401         Gross Sales       2,027,804,402         Gross Sales       2,027,804,402         Gross Sales       2,028,043         Gross Sales       3,029,404         Mumber of Taxpayers       13         Mumber of Taxpayers       13         Gros	-										
Toccopia         Mumber of Taxpayers         4           Gross Tax         42,809           Gross Sales         611.0           Gross Sales         611.0           Termont         5           Gross Sales         2,353.00           Gross Sales         2,340.00           Gross Sales         2,340.00           Gross Sales         2,342.012           Mumber of Taxpayers         90           Gross Sales         3,123.2489           Mumber of Taxpayers         1,91           Gross Sales         3,123.2489           Gross Sales         2,076.4089           Gross Tax         1,152,324.4           Typelo         11,673,102           Number of Taxpayers         1,91           Gross Sales         2,076,4089           Gross Sales         2,076,4080           Gross Tax         135,280,819           Gross Tax         3,385,509           Tutwier         8           Number of Taxpayers         1,38 <td< td=""><td>Gross Tax</td><td>1,137,451</td><td></td><td></td><td></td><td></td><td></td><td></td><td>960,006</td><td></td><td></td></td<>	Gross Tax	1,137,451							960,006		
Number of Taxpayers         4         4         6         6         6         6         6         6         6         6         6         6         7	Gross Sales	16,387,899							13,852,979		
Gross Tax       42,809         Gross Sales       611,551         Tremott	Toccopola										
Gross Sales611,55161	Number of Taxpayers	4									
Tremont         5           Number of Taxpayers         11           Gross Tax         155,386           Gross Sales         2,341,510           Tunica         1,753,622           Number of Taxpayers         90           Gross Tax         2,142,012           Number of Taxpayers         90           Gross Sales         31,232,489           Gross Sales         31,232,489           Tupleo         99           Number of Taxpayers         1,916           Gross Sales         2,076,409,480           Gross Sales         2,076,409,480           Tutwier         1,673,102           Number of Taxpayers         13           Gross Sales         2,076,409,480           Tutwier         23,901,788           Number of Taxpayers         13           Gross Tax         135,280,889           Gross Tax         362,348           Gross Sales         2,076,409,480           Tutwiler         8           Number of Taxpayers         13           Gross Sales         5,239,194           Tylertown         3,865,569           Tylertown         8           Number of Taxpayers         12	Gross Tax	42,809									
Tremont         5           Number of Taxpayers         11           Gross Tax         155,386           Gross Sales         2,341,510           Tunica         1,753,622           Number of Taxpayers         90           Gross Tax         2,142,012           Number of Taxpayers         90           Gross Sales         3,123,2489           Tupica         637,144           Number of Taxpayers         1,916           Number of Taxpayers         1,916           Gross Sales         3,123,2489           Tupica         637,144           166,421         23,723,511           Tupica         99           Number of Taxpayers         1,916           Gross Tax         135,280,889           Gross Sales         2,076,409,480           Tutwiler         1,673,102           Number of Taxpayers         13           Gross Tax         135,280,889           Gross Sales         2,076,409,480           Tutwiler         8           Number of Taxpayers         13           Gross Sales         5,239,194           Tylertown         3,865,569           Tylertown         8     <	Gross Sales	611,551									
Number of Taxpayers       11         Gross Tax       155,363         Gross Sales       2,341,503         Turita       -         Number of Taxpayers       90         Number of Taxpayers       90         Sorss Sales       3,124,201         Gross Sales       3,124,201         Gross Sales       3,124,201         Gross Sales       3,124,201         Mumber of Taxpayers       9,01         Sorss Sales       3,124,201         Mumber of Taxpayers       1,01         Gross Sales       3,124,201         Number of Taxpayers       1,01         Gross Sales       3,124,801         Gross Sales       2,076,400,480         Gross Sales       2,026,170         Gross Sales       2,026,170											
Gross Tax155,362121,887Gross Sales2,341,501.753,6221.753,622Tunica5458Gross Tax2,142,01244,6006,8991.625,384Gross Sales3,123,248637,144166,212.3,723,511Tuplor91135687011Tunica1,673,1021.790,8767,764,18787,269,94814,5728,449,28Gross Tax1,3520,8892,364,09,4861.45,728,449,281.45,728,449,28Gross Sales2,076,09,4801.45,711.790,8767,764,18787,269,94814,5728,449,28Gross Tax3,362,0842,301,78827,241,184152,714,901.33,506,5272.08,17612,074,00Tunirer56Gross Tax362,3455239,149 </td <td></td> <td>11</td> <td></td> <td></td> <td></td> <td></td> <td></td> <td></td> <td>5</td> <td></td> <td></td>		11							5		
Gross Sales2,341,5101,753,622Tuniar111Number of Taxpayers905458Gross Sales3,123,24944,6006,8991,625,384Gross Sales3,123,249637,144166,4212,23,723,511Tupler1111Number of Taxpayers1,9161,991,13516Gross Sales2,076,00,4981,45728,449,28Gross Sales2,076,00,49814,5728,449,28Gross Sales2,076,00,49814,5728,449,28Gross Sales2,076,00,49814,5728,449,28Gross Sales2,076,00,49814,5728,449,28Gross Sales2,076,00,49814,5728,449,28Gross Sales2,076,00,49814,5728,449,28Gross Sales3,076,09,49814,5728,449,28Gross Sales3,076,09,49814,5728,449,28Gross Sales5,239,19812,724,184152,714,5813,580,542Gross Sales5,239,198141414Tupler111414Mumber of Taxpayers13141414Tupler11141414Mumber of Taxpayers13141414Tupler11141414Tupler11141414Tupler11141414Tupler11<											
TunicatNumber of Taxpayers90 $6$ $5$ $4$ $58$ $1$ $1$ Gross Tax2,142,012 $44.600$ $6.89$ $1.625,344$ $1.625,344$ $23,723,511$ $1.625,344$ $1.$											
Number of Taxpayers       90         Gross Tax $2,142,012$ Gross Sales $3,123,248$ Toplo $637,144$ Number of Taxpayers $1,052$ $135,280,883$ $1,052$ $2,076,409,483$ $14,572$ $637,144$ $166,421$ $23,723,511$ $1000$ $133,280,883$ $670ss Tax$ $135,280,883$ $2,076,409,483$ $14,572$ $8,449,283$ $670ss Sales$ $2,076,409,483$ $1000$ $1,673,102$ $1,673,102$ $1,790,876$ $7,764,187$ $87,269,948$ $14,572$ $8,449,283$ $670ss Sales$ $2,076,409,483$ $1000$ $23,901,788$ $27,241,184$ $152,714,950$ $1,335,805,427$ $208,176$ $120,704,007$ $1000$ $14,572$ $8,492,88$ $670ss Tax$ $362,348$ $166,594$ $14,572$ $7000$ $14,572$ $3,865,569$ $3,865,569$ $7000$ $14,572$ $14,572$ $14,572$ $70000$ $14,572$ </td <td></td> <td>2,341,510</td> <td></td> <td></td> <td></td> <td></td> <td></td> <td></td> <td>1,753,622</td> <td></td> <td></td>		2,341,510							1,753,622		
Gross Tax       2,142,012         Gross Sales       31,232,489         Tupelo       637,144       166,421       23,723,511         Number of Taxpayers       1,916         Gross Sales       1,916         Gross Sales       1,916         Gross Tax       135,280,889         Gross Sales       2,076,409,480         Gross Sales       2,076,409,480         Gross Tax       362,348         Gross Tax       362,348         Gross Sales       2,076,409,480         Mumber of Taxpayers       13         Number of Taxpayers       13         Gross Sales       5,239,194         Gross Sales       5,239,194         Tyletown       Import Taxpayers         Number of Taxpayers       122         Mumber of Taxpayers											
Gross Sales       31,232,489         Tupelo       166,7144       166,421       23,723,511         Number of Taxpayers       1,916       99       113       156       870       11       1         Gross Tax       135,280,889       135,280,889       135,280,889       14,572       8,449,289         Gross Sales       2,076,409,480       135,280,849       1,673,102       1,790,876       7,764,187       87,269,948       14,572       8,449,289         Gross Sales       2,076,409,480       2,076,409,480       14,572       2,081,76       12,070,400         Tutwiler       1       1,070,876       7,764,187       1335,805,427       208,176       12,0704,000         Tutwiler       1       1       1       1       1       1       1       1         Number of Taxpayers       13       13       15       1,315,805,427       208,176       12,0704,000         Tyterwin       1       1       1       1       1       1       1       1       1       1         Number of Taxpayers       5,239,194       1       1       1       1       1       1       1       1         Tyterwin       1       1       1						5					
Tupelo       Number of Taxpayers       1,916       99       113       156       870       11       1         Gross Tax       135,280,889       135,280,889       14,572       8,449,289         Gross Sales       2,076,409,480       14,572       2,04,040       1,073,102       1,790,876       7,764,187       87,269,948       14,572       8,449,289         Gross Sales       2,076,409,480       2,076,409,480       1,335,805,427       208,176       12,070,400         Tutwiler        1       1,073,102       1,790,876       1,335,805,427       208,176       12,070,400         Tutwiler         2,3901,788       27,241,184       152,714,950       1,335,805,427       208,176       12,070,400         Tutwiler            1,335,805,427       208,176       12,070,400         Tutwiler             2,080,788       2,080,788       2,080,788       2,080,788       2,080,788       2,080,788       2,080,788       2,080,788       2,080,788       2,080,788       2,080,788       2,080,788       2,080,788       2,080,788       2,080,788       2,080,788       2,080,788       2,080,788       2,080	Gross Tax	2,142,012				44,600	6,899		1,625,384		
Number of Taxpayers1,91699113156870111Gross Tax135,280,8891,35,280,8891,35,280,8491,673,1021,790,8767,764,18787,269,94814,5728,449,28Gross Sales2,076,409,4802,076,409,4801,335,805,427208,176120,704,001,335,805,427208,176120,704,00Tutwiler2,3901,7882,7241,184152,714,9501,335,805,427208,176120,704,00Number of Taxpayers3362,3486,7232,626,5932,826,5932,826,5932,826,5932,826,593Gross Tax3,259,1946,523,9146,724,9146,724,9142,826,5143,865,5692,9242,866,5932,9243,865,5692,9242,9252,861,432,976,1151,924,944Mumber of Taxpayers1223,754,9891222,9262,861,432,576,1151,924,9441,924,944Mumber of Taxpayers1223,754,989122,9252,861,432,576,1151,924,9441,924,944Mumber of Taxpayers1223,754,989122,9252,861,432,576,1151,924,9441,924,944Gross Tax3,754,9891222,9252,861,432,576,1151,924,9441,924,944Gross Tax3,754,989122,9252,861,432,576,1151,924,9441,924,944Gross Tax3,754,989124,944124,9441,924,9441,924,9441,944,944Gross Tax3,754,989124,944124,	Gross Sales	31,232,489				637,144	166,421		23,723,511		
Gross Tax       135,280,889       1,352,80,899       14,572       8,449,289         Gross Sales       2,076,409,480       23,901,788       27,241,184       152,714,950       1,335,805,427       208,176       120,704,00         Tutwiler       Number of Taxpayers       13       6       6       5,239,194       6 <td>Tupelo</td> <td></td>	Tupelo										
Gross Tax       135,280,889       1,352,80,899       14,572       8,449,289         Gross Sales       2,076,409,480       23,901,788       27,241,184       152,714,950       1,335,805,427       208,176       120,704,00         Tutwiler       Number of Taxpayers       13       6       6       5,239,194       6 <td>Number of Taxpayers</td> <td>1,916</td> <td></td> <td></td> <td></td> <td>99</td> <td>113</td> <td>156</td> <td>870</td> <td>11</td> <td>1</td>	Number of Taxpayers	1,916				99	113	156	870	11	1
Gross Sales       2,076,409,409       2,076,409,409       1,335,805,427       208,176       120,704,000         Tutwiler       Number of Taxpayers       13         Number of Taxpayers       13         Gross Sales       3,62,348         Gross Sales       5,239,194         Tytertown       1,335,805,427         Number of Taxpayers       10         Number of Taxpayers       12         Number of Taxpayers       12         Sales       3,754,989         Gross Tax       3,754,989											
TutwilerNumber of Taxpayers138Number of Taxpayers138266,594Gross Tax362,348266,5943,865,569Gross Sales5,239,19483,865,569Tylertown8563Number of Taxpayers122266,1342,576,115											
Number of Taxpayers138Gross Tax362,348266,594Gross Sales5,239,1943,865,569Tylertown		2,010,400,400				20,001,700	27,241,104		.,555,505,721	200,170	.20,104,00
Gross Tax     362,348       Gross Sales     5,239,194       Tylertown     3,865,569       Number of Taxpayers     122       Gross Tax     3,754,989									-		
Gross Sales     5,239,194       Tylertown     3,865,569       Number of Taxpayers     122       Gross Tax     3,754,998											
Tylertown     8     5       Number of Taxpayers     122       Gross Tax     3,754,998       2,925     266,143		362,348									
Number of Taxpayers         122         8         5         63           Gross Tax         3,754,998         22,925         266,143         2,576,115	Gross Sales	5,239,194							3,865,569		
Gross Tax 3,754,998 22,925 266,143 2,576,115	Tylertown										
Gross Tax 3,754,998 22,925 266,143 2,576,115	Number of Taxpayers	122					8	5	63		
		3,754,998					22,925	266,143	2,576,115		
	Gross Sales	56,295,026					327,498	3,841,362	39,383,955		

	Real Estate,	Professional,	Management of	Administrative Support,		Health Care &	Arts,				Fiscal Year 2021
Finance &	Rental &	Scientific, &	Companies &	Waste Management,	Educational	Social	Entertainment,	Accommodations	Other	Public	
Insurance	Leasing	Technical Services	Enterprises	& Remediation Services	Services	Assistance	& Recreation	& Food Services	Services	Administration	
											Sunflow
											Number of Taxpayers
											Gross Tax
											Gross Sales
											Sylvare
											Number of Taxpayers
											Gross Tax
											Gross Sales
											Тау
								5			Number of Taxpayers
								43,350			Gross Tax
								619,285			Gross Sales
											Taylorsv
								6		6	Number of Taxpayers
								112,556	117,79		Gross Tax
								1,607,940	2,084,904		Gross Sales
								1,007,340	2,004,30	•	
								7			Tchi
								7			Number of Taxpayers
								34,626			Gross Tax
								494,656			Gross Sales
											Те
								9	4		Number of Taxpayers
								38,196	74,709		Gross Tax
								545,658	1,067,270	0	Gross Sales
											Thax
											Number of Taxpayers
											Gross Tax
											Gross Sales
											The Univ. of Mississi
		5						4			Number of Taxpayers
		472,962						81,773			Gross Tax
		6,756,597						1,168,184			Gross Sales
											Tishomin
											Number of Taxpayers
											Gross Tax
											Gross Sales
											Тоссор
											Number of Taxpayers
											Gross Tax
											Gross Sales
											Tremo
											Number of Taxpayers
											Gross Tax
											Gross Sales
										~	Tuni
								8		6	Number of Taxpayers
								268,273	6,072		Gross Tax
								3,832,468	147,46	(	Gross Sales
											Tup
11				31	9				13		Number of Taxpayers
260,473				838,881	0				5,369,93		Gross Tax
3,777,120	32,640,315	4,708,700		11,984,011	0	285,329	3,550,374	246,381,238	82,545,350	0	Gross Sales
											Tutwi
											Number of Taxpayers
											Gross Tax
											Gross Sales
											Tylerto
								22	;	7	Number of Taxpayers
								471,391	77,95		Gross Tax
			1								

Fiscal Year 2021	Total for City	Agriculture, Forestry, Fishing, and Hunting	Mining, Quarrying, Oil & Gas Extraction	Utilities	Construction	Manufacturing	Wholesale Trade	Retail Trade	Transportation & Warehousing	Information
Union										
Number of Taxpayers	60				4	. 5		29	)	
Gross Tax	1,609,329				26,195			1,195,859		
Gross Sales	22,998,969				374,215			17,083,696		
Utica	22,000,000				014,210	, 110,040		11,000,000	,	
Number of Taxpayers	31							10	<b>`</b>	
Gross Tax	402,425							294,339		
Gross Sales	5,908,622							4,364,526	3	
Vaiden										
Number of Taxpayers	28							14	1	
Gross Tax	460,238							370,395	5	
Gross Sales	6,578,158							5,293,274	Ļ	
Vardaman										
Number of Taxpayers	30							19	)	
Gross Tax	831,330							690,430	)	
Gross Sales	12,779,549							10,500,896		
Verona	,,								-	
						, -	-			
Number of Taxpayers	66				45.000					
Gross Tax	1,323,638				45,290					
Gross Sales	19,118,628				647,000	69,717	1,153,786	13,334,473	3	
Vicksburg										
Number of Taxpayers	878				49	52	56	411	I	
Gross Tax	47,058,193				572,964	324,771	786,926	31,332,946	3	1,395,00
Gross Sales	711,895,698				8,185,200	4,639,581	17,159,543	481,103,385	5	19,928,61
Walls										
Number of Taxpayers	34				4	L		18	3	
Gross Tax										
	689,070				7,402			480,372		
Gross Sales	9,858,731				105,743	5		6,877,321		
Walnut										
Number of Taxpayers	43							27	7	
Gross Tax	1,517,544							1,275,440	)	
Gross Sales	21,718,152							18,248,359	)	
Walnut Grove										
Number of Taxpayers	20							13	3	
Gross Tax	300,158							210,822	2	
Gross Sales	4,406,683							3,130,450	)	
Walthall										
Number of Taxpayers	4									
Gross Tax	200,689									
Gross Sales										
	2,866,981									
Water Valley										
Number of Taxpayers	131				7			72		
Gross Tax	2,928,296				20,778	3 14,162		2,187,738	3	
Gross Sales	41,996,065				296,832	2 269,423		31,349,556	3	
Waveland										
Number of Taxpayers	244				29	) 16	10	92	2	
Gross Tax	17,035,806				208,324	88,217	117,799	14,442,492	2	
Gross Sales	248,820,660				2,976,608	1,260,247	1,682,845	211,710,049	)	
Waynesboro										
Number of Taxpayers	296	4			14	l 15	20	158	3	
Gross Tax					138,525					
	12,095,675									
Gross Sales	181,288,294	601,891			1,978,924	1,056,538	6,114,063	129,898,178	2	
Webb										
Number of Taxpayers	18							10		
Gross Tax	443,233							308,477	7	
Gross Sales	8,292,060							4,885,930	)	
Weir										
Number of Taxpayers	7							4	1	
Gross Tax	159,487							117,896		
Gross Sales	2,278,392							1,684,227		
GIUSS Jaies	2,210,392							1,004,227		

Finance &	Real Estate, Rental &	Professional, Scientific, &	Management of Companies &	Administrative Support, Waste Management,	Educational	Health Care & Social	Arts, Entertainment,	Accommodations	Other	Public	Fiscal Year 2021
nsurance	Leasing	Technical Services	Enterprises	& Remediation Services		Assistance		& Food Services	Services	Administration	I
											Ui
								5		7	Number of Taxpayers
								126,613	71,66	4	Gross Tax
								1,808,762	1,032,33	5	Gross Sales
											U
								11			Number of Taxpayers
								10,010			Gross Tax
								142,995			Gross Sales
											Vai
								9			Number of Taxpayers
								17,849			Gross Tax
								254,988			Gross Sales
											Varda
								5			Number of Taxpayers
								58,866			Gross Tax
								840,937			Gross Sales
											Ver
								6		6	Number of Taxpayers
								45,369	36,95	9	Gross Tax
								648,126	527,98	2	Gross Sales
											Vickst
5				7		7				7	Number of Taxpayers
78,369	311,389			162,306		1,118			2,015,39		Gross Tax
1,119,558	4,676,618	427,922		2,318,652		15,974	1,851,750	121,426,003	28,791,31	6	Gross Sales
											V
								6			Number of Taxpayers
								9,993			Gross Tax
								142,754			Gross Sales
											Wa
								8			Number of Taxpayers
								73,064			Gross Tax
								1,043,765			Gross Sales
											Walnut Gi Number of Taxpayers
											Gross Tax
											Gross Sales
											Wal
											Number of Taxpayers
											Gross Tax
											Gross Sales
											Water Va
								22		9	Number of Taxpayers
								311,597	81,35	4	Gross Tax
								4,451,387	1,162,19		Gross Sales
											Wavel
	12	5					6	5 45	1	9	Number of Taxpayers
	81,240	12,975					3,847	1,361,716	214,76	6	Gross Tax
	1,223,290	185,354					54,961	19,453,086	3,068,09	1	Gross Sales
											Waynest
				4				42	2	6	Number of Taxpayers
				83,871				1,538,681	249,04	0	Gross Tax
				1,198,163				21,981,163	3,589,79	9	Gross Sales
											v
											Number of Taxpayers
											Gross Tax
											Gross Sales
											١
											Number of Taxpayers
											Gross Tax
											Gross Sales

Fiscal Year 2021		Agriculture,	Mining,							
	Total for	Forestry, Fishing,	Quarrying,	Utilities	Construction	Manufacturing	Wholesale Trade	Retail Trade	Transportation &	Information
	City	and Hunting	Oil & Gas Extraction						Warehousing	
Wesson										
Number of Taxpayers	52						6	24		
Gross Tax	977,581						35,932	741,460		
Gross Sales	14,167,436						526,672	10,621,696		
West										
Number of Taxpayers	6									
Gross Tax	56,519									
Gross Sales	807,420									
West Point										
Number of Taxpayers	332				21	15	14	156		
Gross Tax	14,064,533				240,103	38,240	141,721	9,670,084		
Gross Sales	207,745,759				3,430,336	546,281	2,097,796	144,852,418		
Wiggins										
Number of Taxpayers	211				16	10	7	104		
Gross Tax	13,309,358				174,285	128,679	191,560	10,165,366		
Gross Sales	201,249,907				2,489,783	3,008,986	3,441,749	154,456,999		
Winona										
Number of Taxpayers	164				9	13	8	76		
Gross Tax	5,224,810				45,280	184,429	403,510	2,905,587		
Gross Sales	78,757,847				646,859	2,634,700	8,475,197	42,766,724		
Winstonville						_,,	-,,	,		
Number of Taxpayers	6									
Gross Tax	30,492									
Gross Sales	435,597									
Woodland	400,001									
	10							c		
Number of Taxpayers	10							6		
Gross Tax	722,018							395,470		
Gross Sales	14,051,694							9,384,796		
Woodville										
Number of Taxpayers	66							37		
Gross Tax	1,824,648							1,298,080		
Gross Sales	28,621,122							19,893,295		
Yazoo City										
Number of Taxpayers	356				22		21	169		
Gross Tax	12,501,574				57,158	192,062	756,757	8,327,224		
Gross Sales	206,656,563				897,034	3,635,492	30,341,876	126,502,258		
Total For Cities										
Number of Taxpayers	55,152	133	144	250	3,102	2,585	4,309	25,782	284	425
Gross Tax	\$2,856,803,779	\$1,048,472	\$3,071,027	\$61,422,123	\$47,077,088	\$39,084,591	\$149,576,039	\$1,850,936,721	\$2,427,884	\$110,655,534
Gross Sales	\$43,074,104,377	\$15,897,888	\$43,902,386	\$877,613,745	\$681,666,988	\$615,732,309	\$2,690,160,254	\$28,020,596,229	\$35,533,337	\$1,580,793,619
Non City										
Number of Taxpayers	36,714	214	489	504	8,058	2,566	4,547	11,128	234	698
Gross Tax	\$841,709,737	\$838,195	\$5,289,307	\$13,965,990	\$212,028,670	\$28,441,286	\$115,140,528	\$244,980,589	\$2,296,619	\$74,451,465
Gross Sales	\$15,114,295,917	\$12,129,155	\$91,418,732	\$199,680,725	\$5,455,138,278	\$475,504,019	\$1,914,758,842	\$3,713,538,337	\$36,965,268	\$1,063,786,749
Total For State										
Number of Taxpayers	91,866	347	633	754	11,160	5,151	8,856	36,910	518	1,123
Gross Tax	\$3,698,513,516	\$1,886,667	\$8,360,334		\$259,105,757	\$67,525,877	\$264,716,567	\$2,095,917,310	\$4,724,503	\$185,107,000
Gross Sales	\$58,188,400,294	\$28,027,042		\$1,077,294,471		\$1,091,236,328				\$2,644,580,369

Sales and Tax	by Industry	Group and	City
---------------	-------------	-----------	------

	Real Estate,	Professional,	Management of	Administrative Support,		Health Care &	Arts,				Fiscal Year 2021
Finance &	Rental &	Scientific, &	Companies &	Waste Management,	Educational	Social		Accommodations	Other	Public	
Insurance	Leasing	Technical Services	Enterprises	& Remediation Services	Services	Assistance	& Recreation	& Food Services	Services	Administration	
											Wesso
								8	7		Number of Taxpayers
								42,907	32,512		Gross Tax
								612,958	464,455		Gross Sales
											We
											Number of Taxpayers
											Gross Tax
											Gross Sales
											West Poir
		6		5			6	58	33		Number of Taxpayers
		5,793		31,935			46,834	2,067,787	508,542		Gross Tax
		82,764		456,221			669,053	29,539,816	7,306,865		Gross Sales
											Wiggir
	8	5						30	23		Number of Taxpayers
	90,609	4,332						1,488,919	336,754		Gross Tax
	1,294,408	61,882						21,270,269	4,813,615		Gross Sales
											Winon
	5							30	12		Number of Taxpayers
	85,873							800,977	340,191		Gross Tax
	1,226,761							11,442,531	4,941,376		Gross Sales
											Winstonvill
											Number of Taxpayers
											Gross Tax
											Gross Sales
											Woodlar
											Number of Taxpayers
											Gross Tax
											Gross Sales
											Woodvill
								12	6		Number of Taxpayers
								143,754	81,326		Gross Tax
								2,053,630	1,601,349		Gross Sales
											Yazoo Cit
							8	73	26		Number of Taxpayers
							8,084	1,735,429	149,951		Gross Tax
							115,492		2,159,579		Gross Sales
											Total For Citie
233	1,024	1,056	17	850	198	534	997	8,985	4,125	119	Number of Taxpayers
\$2,498,855	\$30,740,159				\$9,848	\$234,970	\$6,824,171	\$416,686,564	\$103,364,869		Gross Tax
	\$479,772,349					\$3,356,719	\$97,488,156				Gross Sales
	. ,										Non Ci
152	1,194	1,050	11	1,049	73	159	697	1,604	2,204	83	Number of Taxpayers
\$4,724,082	\$60,250,030				\$1,121	\$48,066	\$2,985,182		\$26,619,409		Gross Tax
	\$932,766,405				\$16,010	\$687,664	\$42,662,276		\$388,830,918		Gross Sales
,,		÷ . 56, 166,500		¥2.0,002,420	÷.0,010	÷***,504	÷.=,002,270	÷== 5,5 · · ·, · +0	÷===,000,010	÷=,010,001	Total For Sta
	2,218	2,106	28	1,899	271	693	1,694	10,589	6,329	202	Number of Taxpayers
385		2,100	20	1,099	2/1	093	1,094	10,369	0,329	202	ramber of Taxpayers
385 \$7,222,937	\$90,990,189	\$14,456,470	\$262,491	\$35,226,344	\$10,969	\$283,037	\$9,809,353	\$443,592,472	\$129,984,278	\$3 013 810	Gross Tax

Fiscal Year 2021		Agriculture,	Mining,							
	Total for County	Forestry, Fishing, and Hunting	Quarrying, Oil & Gas Extraction	Utilities	Construction	Manufacturing	Wholesale Trade	Retail Trade	Transportation & Warehousing	Information
Adams										
Number of Taxpayers	1,041	5	45		57	48	61	422	6	1
Gross Tax	35,776,928	2,637	301,576		1,449,973		1,680,682	21,742,029		1,231,56
Gross Sales	547,430,385		4,377,795		31,402,778		25,514,838	330,151,294		17,594,10
Alcorn	047,400,000	01,011	4,011,100		01,402,110	10,000,102	20,014,000	000,101,204	010,024	17,004,10
	020			0	65		66	461	4	
Number of Taxpayers	939			8				461		
Gross Tax	43,966,226			980,489				30,469,977		962,39
Gross Sales	676,628,330			14,006,980	49,529,860	9,744,790	36,904,987	453,954,207	731,703	13,748,48
Amite										
Number of Taxpayers	218	5		7	30	14	10	94		
Gross Tax	4,113,099	6,655		111,814	441,742	41,772	60,600	2,776,393		
Gross Sales	64,152,578	95,068		1,597,346	10,860,222	596,748	1,403,171	39,969,707		
Attala										
Number of Taxpayers	459			9	40	19	33	219	6	
Gross Tax	14,821,505			270,351	864,892	217,720	260,823	10,229,033	8,279	
Gross Sales	228,116,331			3,862,161	19,725,642	3,152,289	4,645,659	152,400,697	118,265	
Benton										
Number of Taxpayers	115				10	10	10	65		
Gross Tax	1,743,010				263,144		171	1,203,613		
Gross Sales	27,726,814				6,477,023		2,440	17,287,065		
Bolivar	21,720,011				0,111,020		2,110	,201,000		
Number of Taxpayers	1,013	4		14	70	41	135	451		
										4 440 00
Gross Tax	32,652,362			633,521	3,143,582		1,048,753	19,152,209		1,440,63
Gross Sales	553,097,674	734,785		9,050,301	75,074,527	21,011,840	46,669,420	293,172,484		20,580,47
Calhoun										
Number of Taxpayers	310	4		11	18	14	18	160		
Gross Tax	7,017,893	27,476		174,326	444,720	110,120	451,698	4,921,204		288,75
Gross Sales	119,097,424	392,507		2,490,738	9,575,673	1,694,897	17,749,086	74,182,321		4,125,11
Carroll										
Number of Taxpayers	205			6	34	8	14	85		
Gross Tax	2,148,880			38,234	581,934	71,452	34,809	988,819		
Gross Sales	37,749,319			546,195	15,106,795	1,020,740	586,204	14,217,375		
Chickasaw										
Number of Taxpayers	436	7		10	33	26	31	223		
Gross Tax	12,249,567	520		448,207	721,529	70,643	456,266	7,713,878		513,51
Gross Sales	198,705,787	7,432		6,402,956			7,304,587	120,454,214		7,335,98
Choctaw	100,700,707	1,402		0,402,000	11,001,001	1,014,000	1,004,001	120,404,214		7,000,00
Number of Taxpayers	154	4		8	11	6	7	72		
Gross Tax										
	3,090,301	4,691		68,196			28,563	1,578,987		
Gross Sales	54,811,239	67,008		974,224	21,081,397	79,762	417,912	23,091,611		
Claiborne										
Number of Taxpayers	162			5				64		
Gross Tax	2,913,361			64,870		138	2,424	1,391,376		
Gross Sales	50,894,655			926,713	19,037,814	1,966	34,626	19,894,265	135,271	
Clarke										
Number of Taxpayers	304		10	7	25	12	20	144		
Gross Tax	6,384,067		16,391	174,067	416,025	109,434	79,256	3,474,102		
Gross Sales	97,510,008		234,156	2,486,664	10,607,389	2,023,680	1,200,799	50,335,887		
Clay										
Number of Taxpayers	468	4			34	25	19	212		
Gross Tax	15,935,839				946,201		142,209	10,519,739		
Gross Sales	243,107,659				21,964,020		2,104,772	157,019,851		
Coahoma	0, .01,000	010,000			2.,004,020	.,. 20,-00	2,.07,772	,510,001		
	644			40				004	0	
Number of Taxpayers	644			12			41	304		
Gross Tax	18,011,516			530,310			1,143,331	10,109,499		1,013,99
Gross Sales	302,542,677			7,575,853	22,674,605	9,965,199	36,504,434	152,639,419	4,815,475	14,485,58
Copiah										
Number of Taxpayers	615		4	9	58	32	32	261	5	
Gross Tax	15,896,229		64,939	318,895	994,873	84,745	612,161	10,591,621	84,358	646,63
Gross Sales	236,897,561		927,705	4,555,649	19,912,158	1,504,440	9,295,510	154,573,611	1,205,109	9,237,57

	Real Estate,	Professional,	Management of	Administrative Support,		Health Care &	Arts,				Fiscal Year 2021
Finance &	Rental &	Scientific, &	Companies &		Educational	Social	Entertainment,	Accomodations	Other	Public	
nsurance	Leasing	Technical Services	Enterprises	& Remediation Services	Services	Assistance	& Recreation	& Food Services	Services	Administration	
											Ada
	17	14		24		10	18	218	74		Number of Taxpayers
	669,983	48,215		222,906		3,865	140,689	5,252,964	1,225,657		Gross Tax
	13,652,480	688,786		3,184,371		55,214	2,009,842	75,042,341	17,881,890		Gross Sales
											Alc
6	17	10		15		g	12	120	82		Number of Taxpayers
4,228	406,089	38,627		161,271		0	38,479	4,947,741	1,208,981		Gross Tax
60,399	6,475,862	558,606		2,303,871		0	549,698	70,682,014	17,325,005		Gross Sales
											Ar
		4		5				21	20		Number of Taxpayers
		17,293		2,935				188,319	200,024		Gross Tax
		247,040		41,930				2,690,268	2,857,480		Gross Sales
											At
	7	4		8			5	63	36		Number of Taxpayers
	140,494	7,858		105,034			1,288	1,648,256	662,120		Gross Tax
	2,007,063			3,249,248			18,394		9,487,333		Gross Sales
											Ber
								6	7		Number of Taxpayers
								53,343	88,672		Gross Tax
								762,037	1,266,736		Gross Sales
								102,031	1,200,730		Bol
4	10	15		8	4	6	28	150	58		Number of Taxpayers
138,871	286,105			154,899					944,500		Gross Tax
1,983,878	4,359,448	900,960		2,212,839	0	75,509	1,076,305	61,062,731	14,857,890		Gross Sales
											Calh
								42	26		Number of Taxpayers
								422,140	145,575		Gross Tax
								6,030,574	2,271,467		Gross Sales
											Ca
		5		6				22	18		Number of Taxpayers
		14,088		93,818				89,549	101,315		Gross Tax
		201,256		1,340,258				1,279,268	1,458,189		Gross Sales
											Chicka
	10	4					4	37	39		Number of Taxpayers
	27,661	2,193					1,454	1,694,561	570,844		Gross Tax
	432,455	31,335					20,776	24,208,016	13,101,645		Gross Sales
											Choo
				4				13	16		Number of Taxpayers
				29,276				187,239	133,455		Gross Tax
				418,222				2,674,849	1,953,150		Gross Sales
											Claibo
				5			6	44	10		Number of Taxpayers
				63,258			482	405,488	78,945		Gross Tax
				903,691			6,891	5,792,681	1,127,782		Gross Sales
											Cla
		6						34	29		Number of Taxpayers
		508,489						1,067,504	225,756		Gross Tax
		7,674,246						15,250,051	3,225,081		Gross Sales
											(
		8		8		4	8	89	38		Number of Taxpayers
		5,922		64,615		0			577,705		Gross Tax
		84,604		923,075		0			8,308,372		Gross Sales
		04,004		323,013			000,000	51,455,557	0,000,072		Coah
	10	11		9			19	110	54		Number of Taxpayers
	218,338			185,956			106,984		596,646		Gross Tax
	3,119,800	213,930		2,656,519			1,528,336	31,075,243	8,619,235		Gross Sales
											Со
	4			9		7		92	69		Number of Taxpayers
	92,110			23,332		0		1,865,739	472,279		6 Gross Tax
	1,315,850	616,186		333,317		0		26,653,421	6,746,843	40 500	Gross Sales

Fiscal Year 2021		Agriculture,	Mining,							
	Total for County	Forestry, Fishing, and Hunting	Quarrying, Oil & Gas Extraction	Utilities	Construction	Manufacturing	Wholesale Trade	Retail Trade	Transportation & Warehousing	Information
Covington										
Number of Taxpayers	472	4		4	46	31	30	232		
Gross Tax	15,684,357	4,784		111,677	1,197,382	164,532	416,872	10,164,418		
Gross Sales	263,853,049	68,337		1,595,384	30,753,780	2,350,462	10,223,064	166,752,031		
Desoto										
Number of Taxpayers	4,410	13	4	9	364	278	547	1,849	27	4
Gross Tax	267,677,309	107,971	100,684	5,585,471	18,823,573	2,932,442	10,416,813	164,919,340	64,444	7,257,84
Gross Sales	4,104,414,935	1,542,450	1,438,339	79,792,450	445,110,186	41,971,903	166,512,305	2,438,114,418	920,634	103,683,45
Forrest										
Number of Taxpayers	2,286	10	4	9	183	124	154	1,052	19	1
Gross Tax	113,413,464	22,401	289,169	3,288,340	9,420,464	2,481,985	9,827,590	59,652,306	43,272	5,499,29
Gross Sales	1,853,842,983	320,015	4,130,979	46,976,282	235,805,846	35,720,136	184,380,824	938,828,806	618,177	78,561,39
Franklin										
Number of Taxpayers	140		4	4	20	7	7	56	4	
Gross Tax	3,019,064		32,031	69,604	373,306	6,137	9,432	1,801,890	31,884	560,27
Gross Sales	46,506,464		493,066	994,349	8,621,812	90,257	134,742	25,791,320	455,486	8,003,98
George										
Number of Taxpayers	481	9		6	45	35	30	219		
Gross Tax	22,819,915	33,697		972,654	1,451,073	340,654	1,154,699	15,051,875		601,25
Gross Sales	367,108,131	481,383		13,895,063	36,473,599	4,914,210	30,145,046	226,493,717		8,589,32
Greene										
Number of Taxpayers	166			6	19	8	12	75		
Gross Tax	3,994,676			75,827	402,469	11,949	20,184	2,831,169		
Gross Sales	61,975,938			1,083,242	10,405,954	253,793	377,135	40,526,121		
Grenada										
Number of Taxpayers	704			4	54	35	54	320		
Gross Tax	32,571,378			546,957	1,054,506	334,160	1,001,403	22,636,674		778,48
Gross Sales	518,860,334			7,813,677	23,579,735	5,133,025	25,220,928	355,449,339		11,121,15
Hancock										
Number of Taxpayers	1,188	7		7	132	67	56	428	12	
Gross Tax	43,847,867	12,488		1,687,521	4,715,257	399,619	201,337	24,365,130	421,349	1,364,82
Gross Sales	691,229,531	178,401		24,107,436	119,145,706	5,774,225	2,876,244	357,234,973	9,754,662	19,501,95
Harrison										
Number of Taxpayers	5,623	14	14	18	517	253	345	2,312	44	4
Gross Tax	338,957,866	2,318	318,599	7,376,461	23,833,076	5,415,354	16,978,058	191,275,420	504,553	9,543,66
Gross Sales	5,270,541,013	33,110	5,250,637	105,489,733	584,457,585	77,714,864	257,545,467	2,890,064,283	7,278,554	136,338,10
Hinds										
Number of Taxpayers	6,828	14	22	17	458	280	1,155	2,744	28	5
Gross Tax	312,286,605	22,761	354,399	11,426,854	21,981,391	2,735,793	50,636,593	142,553,547	208,878	31,076,01
Gross Sales	4,946,504,208	325,157	6,765,571	163,240,766	547,941,038	39,527,013	757,007,226	2,239,810,047	3,047,643	443,943,08
Holmes										
Number of Taxpayers	391		4	13	23	13	27	197		
Gross Tax	6,767,525		82,458	142,154	892,640	87,569	160,472	4,067,001		
Gross Sales	113,318,006		1,648,870	2,030,773	25,009,114		4,591,917	59,022,282		
Humphreys										
Number of Taxpayers	206			5	15	9	13	97		
Gross Tax	3,057,210			72,392	249,611	16,927	108,448	1,831,962		289,13
Gross Sales	49,244,205			1,034,167	5,481,512		3,577,971	27,686,360		4,130,46
Issaquena										
Number of Taxpayers	16						4	8		
Gross Tax	149,777						3,435	28,582		
Gross Sales	3,628,560						174,393	408,313		
Itawamba										
Number of Taxpayers	498			9	50	32	29	221	4	
Gross Tax	16,510,888			241,434	3,158,989		351,350	9,442,946		
Gross Sales	282,759,642			3,449,055			5,549,594	140,907,322		
Jackson	202,103,042			5,778,035	04,133,337	2,007,090	3,549,594	170,001,022	010,431	
Number of Taxpayers	3,112	4		9	273	161	167	1,372	15	2
Gross Tax										
GIUSSIAX	126,350,629	52,764		2,288,598	12,077,403	1,486,580	2,530,467	75,516,582	38,640	5,325,87

	Real Estate,	Professional,	Management of	Administrative Support,		Health Care &	Arts,				Fiscal Year 2021
Finance &	Rental &	Scientific, &	Companies &	Waste Management,	Educational	Social	Entertainment,	Accomodations	Other	Public	
nsurance	Leasing	Technical Services	Enterprises	& Remediation Services	Services	Assistance	& Recreation	& Food Services	Services	Administration	
											Covingt
	6			4			10	58	29	9	Number of Taxpayers
	103,033	i		10,086			138,917	1,874,278	951,561	l	Gross Tax
	1,471,894			144,086			1,984,525	26,775,400	13,902,355	5	Gross Sales
											Desc
13	84	96		92	17	30	) 70	554	314	ļ	Number of Taxpayers
117,776	3,466,491	408,293		1,809,758	0	(	974,215	40,310,267	9,925,999	)	Gross Tax
1,682,511	53,005,055	5,832,756		26,431,069	0	(	) 13,917,358	575,860,961	142,085,800	)	Gross Sales
											Forre
13	39	48		48	14	20	) 40	336	149	9 5	Number of Taxpayers
49,890	1,700,019	782,271		879,209	0	(	266,252	14,556,688	4,394,628	3 259,682	Gross Tax
712,713	25,725,001	11,175,297		12,561,156	0	(	3,803,607	207,952,686	62,860,325	3,709,743	Gross Sales
											Frank
							5	12	g	)	Number of Taxpayers
							644	74,293	35,054	Ļ	Gross Tax
							9,200	1,061,334	500,767	7	Gross Sales
											Geor
	9	4		7			4	59	42	2	Number of Taxpayers
	36,796	10,284		29,992			4,500	2,433,732	692,726	3	Gross Tax
	525,656	146,918		428,458			64,279	34,767,601	10,097,433	3	Gross Sales
											Green
							4	15	16	5	Number of Taxpayers
							48,376	202,029	196,000	)	Gross Tax
							691,086	2,886,124	2,800,000	)	Gross Sales
											Grena
	10	10		9		4	1 17	98	75	5	Number of Taxpayers
	621,149	9,327		195,269		(	34,139	3,882,340	1,289,695	5	Gross Tax
	9,146,267	133,237		2,789,556		(	487,694	55,461,993	18,485,249	)	Gross Sales
											Hanco
	47	24		22		15	5 40	229	79	9 6	Number of Taxpayers
	207,902	73,142		336,347		(	93,921	8,741,487	881,183	58,191	Gross Tax
	3,053,187	1,044,879		4,804,952		(	) 1,341,731	124,874,827	12,588,326	831,300	Gross Sales
											Harriso
15	242	100		108	11	52	2 157	927	435	5 10	Number of Taxpayers
476,527	6,231,151	480,342		2,843,850	0	14,141	2,477,467	58,755,628	12,224,554	204,800	Gross Tax
6,807,528	97,958,700	6,862,028		41,899,750	0	202,015	5 35,392,384	839,365,753	174,906,938	2,925,719	Gross Sales
											Hind
17	99	163		139	42	40	) 115	915	506		Number of Taxpayers
138,441	3,909,916	830,710		1,935,797	603	25,756	5 527,654	32,535,510	10,820,570	564,853	Gross Tax
1,977,724	66,889,513	11,867,286		27,662,787	8,614	367,947	7 7,537,911	464,783,439	155,722,852	8,070,522	Gross Sales
											Holm
								69	27	7	Number of Taxpayers
								371,985	571,534	ļ.	Gross Tax
								5,314,076	8,225,387	7	Gross Sales
											Humphrey
							5		12		Number of Taxpayers
							530	349,084	75,913	3	Gross Tax
							7,576	4,986,914	1,179,237	,	Gross Sales
											Issaquer
											Number of Taxpayers
											Gross Tax
											Gross Sales
											Itawaml
	4	10		8			8	64	49	9	Number of Taxpayers
	9,129	41,974		78,612			41,692	2,126,114	384,559	9	Gross Tax
	130,823	599,632		1,123,033			595,602	30,373,055	5,507,193	3	Gross Sales
											Jackso
10	95	71		58	7	29	9 61	532	220	)	Number of Taxpayers
200,227	963,368	150,239		1,087,072	0	7,986	6 419,338	20,660,771	3,387,339	)	Gross Tax
	15,242,304			15,529,605		114,088			48,390,558		Gross Sales

Fiscal Year 2021		Agriculture,	Mining,							
	Total for County	Forestry, Fishing, and Hunting	Quarrying, Oil & Gas Extraction	Utilities	Construction	Manufacturing	Wholesale Trade	Retail Trade	Transportation & Warehousing	Information
Jasper	oounty								Harchousing	
Number of Taxpayers	286		8	10	39	16	17	127		
Gross Tax	8,283,602		30,498	144,348			189,889	4,196,922		
Gross Sales	136,770,949		435,688	2,062,114			3,274,443	61,719,997		
Jefferson	,,		,	_,,		-,	-, ,,	,,		
Number of Taxpayers	139			4	7	9	7	68		
Gross Tax	1,993,174			489,359			35,399	936,260		
Gross Sales	32,611,116			6,990,837	8,167,407		505,693	13,493,680		
Jefferson Davis	, ,			-,,		,	,	,,		
Number of Taxpayers	217			5	18	5	12	112		
Gross Tax	3,725,460			83,765			100,769	2,458,147		
Gross Sales	57,059,994			1,196,649			1,565,446	35,423,318		
Jones	. ,,.			, ,		-,	,,			
Number of Taxpayers	1,783	6	56	20	197	107	142	764	11	16
Gross Tax	77,080,565		1,614,009	1,883,665			4,528,541	45,419,331		2,379,488
Gross Sales	1,215,999,027	1,031,482	23,210,963	26,909,500			77,453,132	702,832,335		33,992,691
Kemper	, .,,.	,,	-, -,	.,,			, , .	. , ,		
Number of Taxpayers	127			4	15	5	6	61		
Gross Tax	2,553,858			60,450			82,681	1,378,084		
Gross Sales	50,771,815			863,569			3,310,879	20,917,471		
Lafayette										
Number of Taxpayers	1,472			10	187	61	51	569		12
Gross Tax	73,575,164			1,668,556			1,118,529	42,263,061		3,505,024
Gross Sales	1,141,988,245			23,836,521	149,183,910		17,007,742	633,641,520		50,071,767
Lamar	, ,,			.,,.		-, ,		,. ,		
Number of Taxpayers	1,622	9	8	12	148	99	94	744	5	15
Gross Tax	94,295,170		103,091	303,606			956,701	69,503,048		766,415
Gross Sales	1,436,646,581	147,481	1,472,734	4,337,230			14,371,194	1,038,892,584		10,948,782
Lauderdale	.,,	,	.,,	.,,		,,	,,	.,,,	,	
Number of Taxpayers	2,043			17	164	91	148	914	17	17
Gross Tax	102,946,836			2,399,771	4,627,797		7,447,391	61,969,233		3,580,640
Gross Sales	1,593,274,665			34,282,438			117,872,468	944,508,466		51,152,007
Lawrence	.,,,			,,	,,	,,	,,		_,,	
Number of Taxpayers	264			7	25	14	11	124		
Gross Tax	4,819,556			96,204	518,140		138,367	2,933,312		
Gross Sales	74,235,747			1,374,345			1,976,677	42,151,158		
Leake	1 1,200,1 11			1,01 1,010	12,000,102	001,000	1,010,011	12,101,100		
Number of Taxpayers	395			10	40	15	26	179		5
Gross Tax	13,238,342			588,501			529,844	8,827,105		332,604
Gross Sales	204,991,507			8,407,159			13,853,409	131,073,507		4,751,480
Lee				-,,		_,,				.,
Number of Taxpayers	2,973	11		11	208	185	240	1,363	24	33
Gross Tax	173,352,552			2,765,642			13,734,273	104,345,029		11,710,410
Gross Sales	2,725,861,069			39,509,168			244,435,259	1,608,892,636		167,291,569
Leflore	2,120,001,000	0,010,100		00,000,100	101,010,100	10,101,001	211,100,200	1,000,002,000	1,000,100	101,201,000
Number of Taxpayers	857			6	56	40	74	415	10	4
Gross Tax	34,971,611			1,002,635			3,032,664	20,454,810		1,767,090
Gross Sales	598,381,973			14,323,355			78,943,326	325,945,489		25,244,136
Lincoln	200,001,070			,020,000	0.,244,007	.0,004,000	. 0,040,020	520,040,400	.,520,010	_0,_ ++, 100
Number of Taxpayers	938		11	5	106	53	50	418		
Gross Tax	45,346,939		315,076	474,475			2,050,592			
Gross Sales	724,416,904		4,508,313	6,778,221	47,261,757		49,827,605	447,485,179		
Lowndes	, . 10,004		.,000,010	5,0,221	,201,707	50, 100,200	.0,021,000	, 100, 110		
Number of Taxpayers	1,709	11	5	9	150	88	123	752	16	12
Gross Tax	74,539,747	5,695	5 62,901	9 2,217,377			4,838,354	45,490,476		2,015,328
Gross Sales	1,179,007,061	81,352	898,581	31,676,820			4,858,354	694,637,977		28,790,397
Madison	1,179,007,001	01,352	୦୫୦,୦୪୦	51,070,020	51,504,420	20,019,120	103, 100,240	034,007,977	1,423,020	20,190,391
Number of Taxpayers	3,782	10	4.4	11	415	180	381	1,602	15	40
Gross Tax										
	186,625,269		862,336	2,445,369			6,396,543	115,514,431		5,982,449
Gross Sales	2,948,604,576	418,245	12,772,437	34,933,849	424,302,810	40,369,661	102,078,996	1,733,492,249	387,766	85,463,558

	Real Estate,	Professional,	Management of	Administrative Support,		Health Care &	Arts,				Fiscal Year 2021
Finance &	Rental &	Scientific, &	Companies &	Waste Management,	Educational	Social		Accomodations	Other	Public	
nsurance	Leasing	Technical Services	Enterprises	& Remediation Services	Services	Assistance	& Recreation	& Food Services	Services	Administration	
											Jasp
		4		4			4	24	20	)	Number of Taxpayers
		157		92,985			784	876,204	249,694	Ļ	Gross Tax
		2,248		1,328,357			11,203	12,517,204	4,263,911		Gross Sales
											Jeffers
								24	15	5	Number of Taxpayers
								79,526	20,771		Gross Tax
								1,136,086	296,730	)	Gross Sales
											Jefferson Da
							6	28	22	2	Number of Taxpayers
							1,690		54,620		Gross Tax
							24,148	4,774,973	780,280	)	Gross Sales
											Jon
4	31	30		26	5	10	22	203	128	5 5	Number of Taxpayers
13,262	479,695	64,948		346,249	0	0	135,187	9,260,066	3,842,524	11,036	Gross Tax
189,463	7,565,646	927,835		4,946,416	0	0	1,931,236	132,286,383	55,244,889	157,661	Gross Sales
											Kemp
								18	13	3	Number of Taxpayers
								82,375	77,807	,	Gross Tax
								1,176,782	1,148,920	)	Gross Sales
											Lafaye
11	27	77		43	6	19	38	248	105	5	Number of Taxpayers
8,185	293,495	1,095,133		765,487	0	11,880	229,927	13,050,365	2,304,636	5	Gross Tax
116,926	5,051,336	15,645,205		10,935,535	0	169,712	3,284,677	186,433,793	32,934,557	,	Gross Sales
											Lar
4	30	45		46	6	20	24	201	109	)	Number of Taxpayers
5,684	800,448	295,539		622,692	0	51,739	238,893	12,216,139	3,340,729	)	Gross Tax
81,199	16,912,962	4,221,983		8,895,600	0	739,129	3,412,751	174,516,277	47,733,432	2	Gross Sales
											Lauderda
10	43			43	9	29			163		Number of Taxpayers
46,895	1,598,713			680,928	0	26,001			4,400,708		Gross Tax
669,934	30,860,997	2,362,152		9,727,545	0	371,438	2,217,255	198,388,755	62,921,938	5	Gross Sales
				_							Lawren
				7			4		27		Number of Taxpayers
				61,867			5,876		236,077		Gross Tax
				883,816			83,939	8,159,890	3,420,525	j	Gross Sales
	_	_		_							Lea
	5			5				49	39		Number of Taxpayers
	74,619			30,187				1,629,076	316,054		Gross Tax
	1,065,983	93,413		431,248				23,272,513	4,515,063	}	Gross Sales
											L
14	66			46		33			211		Number of Taxpayers
263,107	2,822,953			972,697	0	19,973			6,072,616		Gross Tax
3,814,740	49,518,860	13,593,269		13,895,676	0	285,329	4,392,454	274,011,059	92,610,845	)	Gross Sales
						_					Leflo
	13			12		7			54		Number of Taxpayers
	950,259			71,439		6,859			1,692,929		Gross Tax
	22,234,334	755,785		1,020,560		97,986	5 172,121	50,971,144	24,201,349	)	Gross Sales
											Linc
	23			17		4			100		Number of Taxpayers
	387,886			173,036	8,822	0			3,280,108		Gross Tax
	6,198,320	849,206		2,471,942	126,031	0	490,601	60,921,410	47,526,253	5	Gross Sales
											Lown
4	33			32		16			142		Number of Taxpayers
9,321	977,788			558,243	0	0			2,938,452		Gross Tax
133,161	14,698,759	3,266,328		7,974,900	0	0	1,733,618	135,797,817	42,003,945	i 0	Gross Sales
											Madi
9	62	158		84	14	48	57	429	248	3 7	Number of Taxpayers
56,279	2,150,881	1,028,863		1,243,581	300	1,305	472,708	23,525,490	7,125,234	258,319	Gross Tax
803,988	32,760,706	14,702,630		17,765,445	4,286	18,642	6,752,977	336,078,434	101,807,624	3,690,273	Gross Sales

Fiscal Year 2021		Agriculture,	Mining,							
	Total for	Forestry, Fishing,	Quarrying,	Utilities	Construction	Manufacturing	Wholesale Trade	Retail Trade	Transportation &	Information
	County	and Hunting	Oil & Gas Extraction			-			Warehousing	
Marion										
Number of Taxpayers	650	7	26	12	51	49	44	283	4	
Gross Tax	25,408,316	62,933	294,548	1,415,407	1,433,264	1,088,392	1,615,176	14,740,877	94,462	
Gross Sales	393,528,007	899,043	4,207,825	20,220,096		17,773,357	32,295,524	218,315,627		
Marshall										
Number of Taxpayers	776	11		4	81	47	59	364	13	
Gross Tax	23,943,992	23,148		732,437	6,859,783	451,456	334,690	11,901,128	49,120	
Gross Sales	433,534,574	330,689		10,463,390	180,622,577	9,865,609	7,023,067	173,187,706	708,221	
Monroe										
Number of Taxpayers	827		5	9	82	39	49	388	5	7
Gross Tax	25,652,122		10,480	273,259	2,266,672	432,668	591,601	15,926,224	17,950	598,558
Gross Sales	403,677,753		149,717	3,903,701	52,388,044	6,765,185	13,208,972	238,188,537		8,550,831
Montgomery										
Number of Taxpayers	268			9	34	14	19	114		
Gross Tax	6,983,787			158,735	621,928	262,739	476,291	3,617,678		
Gross Sales	115,641,620			2,267,641	15,022,145	7,855,338	10,817,380	52,969,894		
Neshoba										
Number of Taxpayers	633	4			63	27	39	308		
Gross Tax	30,352,070	3,159			1,473,173		2,078,167	20,594,271		
Gross Sales	502,377,621	45,126			37,331,716		48,084,826	326,129,262		
Newton										
Number of Taxpayers	438			8	43	31	20	212	1	
Gross Tax	11,266,738			231,914	662,730	101,705	183,213	7,366,718		
Gross Sales	177,769,274			3,313,059	14,914,629	1,475,812	2,894,373	116,278,953	i i	
Noxubee										
Number of Taxpayers	272	4		8	25	22	15	119	I	
Gross Tax	5,365,822	11,646		117,002	510,049	187,700	122,856	3,239,951		
Gross Sales	83,745,401	201,368		1,671,464	10,653,711	5,091,214	1,848,989	46,808,044		
Oktibbeha										
Number of Taxpayers	1,050	6		12	84	48	50	439	5	11
Gross Tax	53,338,961	33,863		995,801	4,340,171	456,809	1,576,939	31,153,055	22,833	1,897,681
Gross Sales	822,965,917	511,469		14,225,729	110,373,988	6,670,053	22,791,902	456,121,337	326,179	27,109,733
Panola										
Number of Taxpayers	879		5	8	78	40	66	415	5	5
Gross Tax	39,230,421		33,440	760,512	2,278,013	410,424	4,388,587	24,725,063	54,937	1,158,613
Gross Sales	633,465,744		501,288	10,864,455	56,204,944	6,334,565	86,088,564	378,380,916	784,816	16,551,618
Pearl River										
Number of Taxpayers	1,266	8	13	8	117	84	112	573	4	6
Gross Tax	45,102,945	53,388	111,382	739,441	2,643,726	416,738	2,336,939	29,642,884	20,491	1,019,409
Gross Sales	711,000,935	762,690	1,591,170	10,563,447	59,098,539	5,974,121	54,037,189	447,266,756	292,732	14,562,983
Perry										
Number of Taxpayers	204				36	15	10	96	i	
Gross Tax	4,547,165				761,308	74,435	17,924	2,709,464		
Gross Sales	71,982,471				16,840,913		256,058	39,010,281		
Pike										
Number of Taxpayers	1,124		6	11	100	49	67	552	4	5
Gross Tax	48,461,481		106,997	1,224,035	1,752,945	451,148	5,756,570	29,416,318	15,977	1,309,215
Gross Sales	756,036,306		1,528,526	17,486,208	39,187,925	9,535,472	110,342,847	437,026,934	228,239	18,703,067
Pontotoc										
Number of Taxpayers	730			13	58	49	33	358		
Gross Tax	26,209,650			708,408			1,114,713	16,649,528		
Gross Sales	410,448,361			10,120,120			28,040,590	244,147,033		
Prentiss										
Number of Taxpayers	586			12	49	28	21	305	;	
Gross Tax	16,774,036			279,574			26,671	10,733,568		
Gross Sales	255,403,052			3,993,921			413,836	157,597,045		
Quitman	_30, 100,00Z			5,000,021	20,020,020	.,000,000	. 10,000	,		
Number of Taxpayers	158			8	5		13	85	i	
Gross Tax	1,823,170			65,071			21,912	1,007,591		
Gross Sales	31,553,133			929,583			439,843	15,496,440		
01000 00100	51,000,100			328,303	0,000,725		-33,043	10,480,440		

	Real Estate,	Professional,	Management of	Administrative Support,		Health Care &	Arts,				Fiscal Year 2021
Finance &	Rental &	Scientific, &	Companies &	Waste Management,	Educational	Social	Entertainment,	Accomodations	Other	Public	
nsurance	Leasing	Technical Services	Enterprises	& Remediation Services	Services	Assistance	& Recreation	& Food Services	Services	Administration	
											Mar
4	12	5	i	11		4	. g	73	52	2	Number of Taxpayers
780	202,769	23,516	i	113,365	i	0	42,541	2,670,882	961,667	,	Gross Tax
19,003	2,940,757	335,941		1,620,107		0	607,725	38,155,452	14,036,223	5	Gross Sales
											Marsl
	4	. 7		12		6	13	91	55	i	Number of Taxpayers
	93,045	178,962		180,623	1	3,269		1,785,293	751,156	5	Gross Tax
	1,329,216	2,556,601		2,580,330		46,702	535,628	25,504,182	10,746,540	)	Gross Sales
											Mon
	12			13		11			66		Number of Taxpayers
	72,279			119,779		0			1,698,938		Gross Tax
	1,032,557	1,710,152		1,712,532		0	347,998	47,252,532	24,319,391	3,802,639	Gross Sales
	_										Montgom
	5							36	19		Number of Taxpayers
	85,873							804,662	508,515		Gross Tax
	1,226,761							11,495,172	7,346,001		Gross Sales
		40				-			50		Nesh
4	11			8		5			56		Number of Taxpayers
2,288	361,399 7,012,012			42,159		0			712,917		Gross Tax
32,684	7,012,012	624,685		605,525	)	0	685,437	49,564,994	10,213,750	0	Gross Sales
	6	; 5		14			7	44	34		New
	6 109,563			29,193			51,342		647,408		Number of Taxpayers Gross Tax
	1,565,188			417,046			733,461		9,277,449		Gross Sales
	1,000,100	20,704		417,040	,		7 55,401	21,731,171	3,211,443	,	Noxu
								37	28	1	Number of Taxpayers
								509,175	332,556		Gross Tax
								7,273,932	5,412,589		Gross Sales
								1,210,002	5,412,508		Oktibbe
4	21	28		26	5 16	17	27	174	79	)	Number of Taxpayers
40,638	647,179			515,357		0			1,440,915		Gross Tax
580,545	10,161,997			7,362,245		0			20,610,128		Gross Sales
,	,	_,,.		.,,	.,	-	.,,	,,			Par
	12	. 7		24			17	114	71	4	Number of Taxpayers
	327,666		i	202,011			119,858		784,851		Gross Tax
	4,995,068	102,220		2,885,866			1,712,256	54,340,268	11,212,152	2,504,141	Gross Sales
											Pearl Ri
5	14	17		19	1	10	25	134	112	2	Number of Taxpayers
126,962	350,191	87,349		231,029	)	0	45,982	5,088,170	2,188,857	,	Gross Tax
1,813,740	5,524,001	1,247,845	i	3,300,419		0	656,889	72,688,140	31,620,175	i	Gross Sales
											Pe
						4		17	13	3	Number of Taxpayers
						0	1	301,553	130,684	Ļ	Gross Tax
						0	1	4,307,897	1,866,909	)	Gross Sales
											F
4	17	7		22		14	12	152	93	3	Number of Taxpayers
13,388	406,628	102,379	,	282,552		0	18,869	5,582,125	1,969,680	)	Gross Tax
191,259	6,152,525	1,462,561		4,036,460		0	269,553	79,744,753	29,387,733	5	Gross Sales
											Ponto
	12	11		12			12	80	76	i	Number of Taxpayers
	1,307,856	76,815	i	177,116	i		15,810	2,575,367	1,318,199	)	Gross Tax
	20,950,811	1,097,353	i	2,530,780			225,859	36,790,953	18,975,087	,	Gross Sales
											Pren
	9			10	)		ç	72	52	2	Number of Taxpayers
	32,074			60,887			65,789	2,656,774	972,533	3	Gross Tax
	466,381			869,818	1		939,845	37,953,918	14,072,740	)	Gross Sales
											Quitr
								28	10	)	Number of Taxpayers
								199,958	34,261		Gross Tax
								2,856,542	489,449	)	Gross Sales

Fiscal Year 2021	Total for	Agriculture, Forestry, Fishing,	Mining, Quarrying,	Utilities	Construction	Manufacturing	Wholesale Trade	Retail Trade	Transportation &	Information
	County	and Hunting	Oil & Gas Extraction						Warehousing	
Rankin										
Number of Taxpayers	4,534		13	33			518	1,732		4
Gross Tax	273,156,519		453,279	3,551,450			27,123,148	152,820,947	243,226	9,819,94
Gross Sales	4,291,492,641	1,549,556	11,919,423	50,874,618	423,619,278	91,907,703	439,110,719	2,338,902,949	3,851,879	140,284,85
Scott										
Number of Taxpayers	633			10			36	303		
Gross Tax	21,868,432			417,333		292,338	464,601	14,568,989	54,915	
Gross Sales	358,679,057			5,961,899	52,504,171	7,795,761	9,605,863	225,594,631	784,502	
Sharkey	100						4.5			
Number of Taxpayers	122				12		15	55		
Gross Tax	2,674,261				125,195		538,448	1,416,573		
Gross Sales	62,167,189				3,256,252		29,364,161	20,503,767		
Simpson	0.40	-	-	40	70	00	10	200		
Number of Taxpayers	648		5	12			42	299		
Gross Tax Gross Sales	20,465,925		40,741	334,562		156,099	988,492	13,160,284		
	306,451,409	133,115	582,019	4,779,455	23,942,973	3,696,555	19,959,887	190,576,909		
Smith				10		10	10			
Number of Taxpayers	239			13			10	98		
Gross Tax	5,260,801	157,306		1,187,029			11,237	2,638,995		
Gross Sales	84,797,009	2,247,227		16,957,558	9,160,884	629,344	160,526	43,200,275		
Stone	407				50	05		100		
Number of Taxpayers	407			4	52		24	180		
Gross Tax	15,787,400			225,075			219,507	11,268,908		
Gross Sales	250,212,374			3,215,359	29,914,843	3,656,123	4,099,455	170,364,288		
Sunflower	5.40			-		47		0.55		
Number of Taxpayers	546			5			64	255		
Gross Tax	16,163,742			477,636			1,084,307	9,552,304	53,554	
Gross Sales	269,764,580			6,823,375	26,953,872	6,634,170	31,490,407	143,685,737	765,055	
Tallahatchie				_						
Number of Taxpayers	228			7		10	14	110		
Gross Tax	4,064,888			120,323			303,091	2,026,930		
Gross Sales	74,524,891			1,718,895	19,042,000	5,328,411	5,922,431	30,225,241		
Tate				_						
Number of Taxpayers	628			5			53	280		
Gross Tax	21,059,389			341,547	2,209,412		1,546,497	12,551,001	19,934	605,06
Gross Sales	331,560,007			4,879,245	55,370,886	4,284,432	23,009,704	184,997,387	284,777	8,643,74
Tippah										
Number of Taxpayers	540		4	10			25	272		
Gross Tax	14,713,095		0	442,791	1,255,661	34,365	458,078	9,638,175		355,23
Gross Sales	238,768,864		0	6,325,586	32,889,794	691,738	9,814,007	147,791,442	240,120	5,074,72
Tishomingo						-	, .	<b>a</b>		
Number of Taxpayers	548			10			49	258		A
Gross Tax	13,711,464			400,635			563,398	7,939,489		369,10
Gross Sales	212,820,765			5,723,353	24,860,063	6,630,519	10,197,359	116,494,897	384,996	5,272,97
Tunica										
Number of Taxpayers	318			4	13		22	151		
Gross Tax	8,413,185			115,669			395,008	2,956,549		
Gross Sales	150,015,471			1,652,421	10,509,770	10,553,432	20,728,080	44,511,032		
Union										
Number of Taxpayers	701			7			39	333		-
Gross Tax	26,610,989			14,830		376,766	1,881,654	16,792,185		386,02
Gross Sales	409,828,480			211,864	34,542,566	8,870,895	28,399,782	251,010,341		5,514,57
Walthall										
Number of Taxpayers	286		5	4	23		17	131		
Gross Tax	5,611,256		9,665	81,169			271,632	3,344,857		
Gross Sales	89,360,930		168,645	1,159,559	16,413,927	1,028,550	3,926,125	51,028,887		
Warren										
Number of Taxpayers	1,196		7	4	118	69	86	524	5	
Gross Tax	57,231,440		54,593	1,433,992	6,114,295	379,377	1,701,431	33,637,104	39,086	1,456,85
Gross Sales	932,455,619		806,751	20,485,603	160,542,740	5,419,675	31,559,261	514,055,150	558,368	20,812,16

	Real Estate,	Professional,	-	Administrative Support,		Health Care &	Arts,				Fiscal Year 2021
Finance &	Rental &	Scientific, &	Companies &		Educational	Social		Accomodations	Other	Public	
Insurance	Leasing	Technical Services	Enterprises	& Remediation Services	Services	Assistance	& Recreation	& Food Services	Services	Administration	
											Ran
14	126	133		153	16	40	71	507	337	5	Number of Taxpayers
160,709	5,333,213	708,100		6,609,926	0	93,943	747,662	28,418,341	12,120,465	31,925	Gross Tax
2,334,003	89,183,043	10,116,072		94,515,369	0	1,342,047	10,680,881	405,976,295	174,867,880	456,067	Gross Sales
											Sc
	9	6		4				76	65	4	Number of Taxpayers
	165,117	13,372		55,031				2,326,495	769,006	23,118	Gross Tax
	2,358,810	191,028		786,160				33,235,648	11,187,175	330,264	Gross Sales
											Shar
								16	10	1	Number of Taxpayers
								231,759	61,998	ł	Gross Tax
								3,310,845	1,442,335	i	Gross Sales
											Simp
	19	5		10			6	75	61		Number of Taxpayers
	270,545	2,667		30,138			20,283	2,624,151	647,271		Gross Tax
	3,865,180	38,101		430,537			289,759	37,487,875	9,253,569	1	Gross Sales
											Sn
								22	22	!	Number of Taxpayers
								315,617	248,467		Gross Tax
								4,508,812	3,960,634		Gross Sales
											Ste
	10	9		10			6	41	37	,	Number of Taxpayers
	95,681	9,466		80,824			4,655	1,695,989	401,913		Gross Tax
	1,366,869	135,232		1,255,759			66,499	24,228,418	5,744,450	1	Gross Sales
											Sunflo
	5	5		6			10	84	35	i	Number of Taxpayers
	54,844	5,731		38,184			29,921	2,188,749	366,952	!	Gross Tax
	783,482	81,872		545,482			427,449	31,267,847	5,459,265	i	Gross Sales
											Tallahato
				4				29	23		Number of Taxpayers
				177,756				237,995	162,908		Gross Tax
				2,539,379				3,399,930	2,705,413		Gross Sales
											т
	8	6		10			10	68	68	5	Number of Taxpayers
	61,156	5,976		107,373			40,869	2,617,578	643,098		
	1,152,334			1,533,896			583,837		9,197,023	0	Gross Sales
											Tipp
	12	4		4		4	9	66	54		Number of Taxpayers
	97,275	1,897		103,046		0	10,202	1,775,268	469,692	1	Gross Tax
	1,396,168			1,472,084		0			6,754,573		Gross Sales
	,,	,									Tishomir
4	15	6		4			11	65	37		Number of Taxpayers
14,960	200,284			137,669			508,318		529,816		Gross Tax
213,715	3,673,625			1,966,702			7,261,688		7,648,450		Gross Sales
											Tur
	6			4			9	63	19	1	Number of Taxpayers
	1,849			74,929			87,182		62,322		Gross Tax
	26,416			1,070,410			1,245,453		1,025,486		Gross Sales
	,			.,,			,,		,,		Ur
7	9	20		7		5	10	80	61	5	Number of Taxpayers
, 94,034	57,270			233,430		0			743,733		Gross Tax
1,343,342	851,306			3,334,710		0			10,682,573		Gross Sales
1,040,042	001,000	. 940,739		5,554,710		0	90,000	55,158,082	10,002,073	7,014,0/1	Gloss Sales Walt
	5	5					4	35	26	1	Number of Taxpayers
	20,187						3,583		204,770		Gross Tax
	288,829	33,132					51,180	9,901,464	2,938,066		Gross Sales
_						_					Wa
5	19			11		7			86		Number of Taxpayers
78,369 1,119,558	870,917			199,733		1,118			2,190,399		Gross Tax
	13,301,312	460,016	1	2,853,332		15,974	2,100,838	126,993,578	31,294,685	1	Gross Sales

Fiscal Year 2021		Agriculture,	Mining,							
	Total for	Forestry, Fishing,	Quarrying,	Utilities	Construction	Manufacturing	Wholesale Trade	Retail Trade	Transportation &	Information
	County	and Hunting	Oil & Gas Extraction						Warehousing	
Washington										
Number of Taxpayers	1,420	10		7	88	63	171	626	13	7
Gross Tax	48,368,338	59,820		1,202,698	2,564,889	687,261	3,738,124	29,418,766	164,623	1,651,037
Gross Sales	773,635,151	922,424		17,196,636	60,874,633	12,819,933	86,692,556	440,569,458	2,351,752	23,586,245
Wayne										
Number of Taxpayers	474	7	12	5	41	22	30	222		
Gross Tax	15,223,033	71,758	275,161	238,499	766,932	183,767	499,432	10,277,089		
Gross Sales	231,223,696	1,025,109	3,930,876	3,407,122	15,651,860	2,777,997	9,659,658	153,159,053		
Webster										
Number of Taxpayers	246	4		5	30	11	15	116		
Gross Tax	4,758,190	8,857		90,654	381,159	87,881	120,012	2,916,401		
Gross Sales	71,497,375	126,523		1,295,057	7,750,337	1,499,548	1,779,002	42,095,332		
Wilkinson										
Number of Taxpayers	188			6	13	11	6	91		
Gross Tax	3,704,428			82,324	329,678	24,465	407,825	2,256,014		
Gross Sales	64,999,309			1,176,062	8,549,075	349,498	11,034,173	34,501,074		
Winston										
Number of Taxpayers	417			7	33	31	22	205		
Gross Tax	13,545,065			19,227	780,015	274,013	522,927	8,633,204		
Gross Sales	207,233,480			274,672	15,947,969	4,571,114	8,104,943	130,862,345		
Yalobusha										
Number of Taxpayers	311			8	29	15	11	145		
Gross Tax	5,088,024			106,215	711,060	33,736	3,647	3,395,037		
Gross Sales	81,778,049			1,517,363	18,926,008	549,042	52,094	48,612,479		
Yazoo										
Number of Taxpayers	627	8	4	10	88	37	39	258	6	
Gross Tax	15,572,347	29,571	84,082	484,940	1,452,599	315,509	854,213	9,284,597	41,282	
Gross Sales	269,451,866	453,769	2,386,684	6,927,708	34,608,156	5,539,875	34,742,633	140,323,231	879,570	
Total For Counties										
Number of Taxpayers	77,329	336	377	678	6,874	3,990	6,442	33,886	472	586
Gross Tax	\$3,398,690,049	\$1,821,645	\$7,357,732	\$75,048,426	\$244,885,406	\$51,741,178	\$211,336,509	\$2,001,263,153	\$4,039,340	\$136,797,124
Gross Sales	\$53,688,229,871	\$27,098,159	\$120,972,519	\$1,072,387,302	\$5,925,042,767	\$837,072,327	\$3,743,002,919	\$30,331,144,895	\$62,650,760	\$1,954,249,353
Out Of State										
Number of Taxpayers	14,537	11	256	76	4,286	1,161	2,414	3,024	46	537
Gross Tax	\$299,823,467	\$65,022	\$1,002,603	\$339,687	\$14,220,351	\$15,784,699	\$53,380,059	\$94,654,157	\$685,163	\$48,309,876
Gross Sales	\$4,500,170,423	\$928,883	\$14,348,599	\$4,907,169	\$211,762,499	\$254,164,001	\$861,916,177	\$1,402,989,671	\$9,847,845	\$690,331,016
Total For State										
Number of Taxpayers	91,866	347	633	754	11,160	5,151	8,856	36,910	518	1,123
Gross Tax	\$3,698,513,516	\$1,886,667	\$8,360,334	\$75,388,113	\$259,105,757	\$67,525,877	\$264,716,567	\$2,095,917,310	\$4,724,503	\$185,107,000
Gross Sales	\$58,188,400,294	\$28,027,042	\$135,321,118	\$1,077,294,471	\$6,136,805,266	\$1,091,236,328	\$4,604,919,096	\$31,734,134,566	\$72,498,605	\$2,644,580,369

	Real Estate,	Professional,	Management of	Administrative Support,		Health Care &	Arts,				Fiscal Year 2021
Finance &	Rental &	Scientific, &	Companies &	Waste Management,	Educational	Social	Entertainment,	Accomodations	Other	Public	
Insurance	Leasing	<b>Technical Services</b>	Enterprises	& Remediation Services	Services	Assistance	& Recreation	& Food Services	Services	Administration	
											Washington
	8	16		20		12	28	206	136	4	Number of Taxpayers
	358,313	74,457		409,038		1,965	177,527	5,734,024	1,967,662	104,321	Gross Tax
	5,646,416	1,115,084		5,843,404		28,070	2,536,103	81,914,622	29,167,580	1,490,295	Gross Sales
											Wayne
	7	5		11				55	47		Number of Taxpayers
	69,887	3,774		134,205				1,709,101	375,216		Gross Tax
	998,386	53,915		1,917,220				24,415,729	5,395,175		Gross Sales
											Webster
		5		4				22	26		Number of Taxpayers
		12,642		44,795				586,185	245,492		Gross Tax
		180,595		639,924				8,374,074	3,698,744		Gross Sales
											Wilkinson
								34	13		Number of Taxpayers
								260,575	159,754		Gross Tax
								3,722,498	2,721,745		Gross Sales
											Winston
	5	8						52	34		Number of Taxpayers
	200,307	12,192						1,799,529	574,946		Gross Tax
	2,951,590	174,171						25,707,557	8,213,514		Gross Sales
											Yalobusha
	6			5			6	41	29		Number of Taxpayers
	5,516			75,299			2,901	388,919	105,668		Gross Tax
	78,801			1,075,702			41,449	5,555,991	1,509,549		Gross Sales
											Yazoo
	8	5		8			13	92	42		Number of Taxpayers
	46,038	3,911		68,600			8,622	1,806,213	228,248		Gross Tax
	657,686	55,876		980,005			123,172	25,803,047	3,628,716		Gross Sales
											Total For Counties
248	1,489	1,502	21	1,443	239	620	1,362	10,557	6,019	188	Number of Taxpayers
\$2,587,574	\$41,870,329	\$9,480,784	\$111,851	\$26,690,356	\$9,848	\$276,828	\$9,600,629	\$443,078,032	\$126,750,457	\$3,942,849	Gross Tax
\$37,067,443	\$688,178,965	\$136,042,006	\$1,645,169	\$385,094,645	\$140,684	\$3,954,690	\$137,151,843	\$6,330,824,131	\$1,837,265,411	\$57,243,883	Gross Sales
											Out Of State
137	729	604	7	456	32	73	332	32	310	14	Number of Taxpayers
\$4,635,362	\$49,119,860	\$4,975,685	\$150,641	\$8,535,988	\$1,121	\$6,208	\$208,724	\$514,439	\$3,233,821	\$0	Gross Tax
\$72,017,856	\$724,359,789	\$71,109,217	\$2,152,011	\$122,245,580	\$16,010	\$89,693	\$2,998,589	\$7,349,131	\$46,636,687	\$0	Gross Sales
											Total For State
385	2,218	2,106	28	1,899	271	693	1,694	10,589	6,329	202	Number of Taxpayers
\$7,222,937	\$90,990,189	\$14,456,470	\$262,491	\$35,226,344	\$10,969	\$283,037	\$9,809,353	\$443,592,472	\$129,984,278	\$3,942,849	Gross Tax
\$109,085,300	\$1,412,538,754	\$207,151,223	\$3,797,179	\$507,340,225	\$156,694	\$4,044,383	\$140,150,432	\$6,338,173,263	\$1,883,902,098	\$57,243,883	Gross Sales

# **Use Tax**

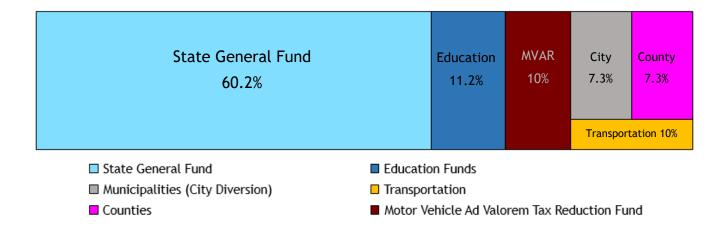
Use Tax Summary	page 87
Diversions to Municipalities & Counties	page 88

#### Use Tax Supports the General Fund, Education, Municipalities, and Special Funds

All purchases of tangible personal property, specified digital products, and services purchased out of the state and used, stored or consumed in the state are subject to use tax. The regular retail tax rate of products and services is 7% or other rates based on description.

Each month, the DOR distributes and transfers the use tax collected during the prior month to various Treasury Funds with the exception of the municipal and county distribution. Highlighted in this section is the diversion to municipalities and counties pursuant to the Mississippi Infrastructure Modernization Act of 2018 diverted bi-annually in July and January of each fiscal year. The bi-annual diversion of fund revenues is from use tax collections and accumulated fund interest.

Use Tax Transfers	FY 2021	FY 2020	Change
General Fund	\$408,776,281	\$339,863,553	20.28%
Motor Vehicle Ad Valorem Tag Reduction Fund	\$68,255,126	\$50,165,129	36.06%
School Ad Valorem	\$4,000,000	\$4,000,000	0.00%
Education Enhancement	\$72,322,532	\$47,667,898	51.72%
Local Bridge Replacement & Rehabilitation Fund	\$27,535,709	\$5,492,931	401.29%
Modernization Use Tax County Fund	\$49,293,758	\$16,478,793	1 <b>99.</b> 13%
Modernization Use Tax City Fund Cash	\$49,293,758	\$16,478,793	1 <b>99.</b> 13%
Total Use Tax Transfers	\$679,477,162	\$480,147,098	41.51%



#### **Diversions To Cities and Counties from Use Tax Collections FY 2021**

City	FY2021	City	FY2021	City	FY2021
Abbeville	\$18,783	Edwards	\$33,279	Mantee	\$23,995
Aberdeen	\$103,318	Ellisville	\$96,369	Marietta	\$20,201
Ackerman	\$45,015	Enterprise	\$26,015	Marion	\$34,130
Alligator	\$11,983	Ethel	\$25,928	Marks	\$43,278
Amory	\$159,616	Eupora	\$49,699	Mathiston	\$32,248
Anguilla	\$12,316	Falkner	\$28,129	Mayersville	\$24,468
Arcola	\$22,035	Farmington	\$24,343	McComb	\$139,618
		-	\$9,526	McCool	\$139,018
Artesia	\$26,365	Fayette			
Ashland	\$31,585	Flora	\$46,622	McLain	\$6,689
Baldwyn	\$68,312	Florence	\$89,029	Meadville	\$29,699
Bassfield	\$27,103	Flowood	\$475,483	Mendenhall	\$70,032
Batesville	\$251,253	Forest	\$157,745	Meridian	\$888,012
Bay Springs	\$41,324	French Camp	\$23,377	Merigold	\$28,154
Bay St. Louis	\$171,371	Friars Point	\$31,820	Metcalfe	\$27,656
Beaumont	\$23,546	Fulton	\$110,162	Mize	\$27,260
Beauregard	\$24,194	Gattman	\$21,712	Monticello	\$53,170
Belmont	\$52,907	Gautier	\$281,346	Montrose	\$22,410
Belzoni	\$53,855	Georgetown	\$25,039	Moorhead	\$47,993
Benoit	\$8,718	Glendora	\$12,629	Morgan City	\$8,427
Bentonia	\$16,861	Gloster	\$33,936	Morton	\$67,671
Biloxi	\$854,828	Golden	\$22,479	Moss Point	\$60,215
Blue Mountain	\$30,933	Goodman	\$33,799	Mound Bayou	\$37,931
Blue Springs	\$23,874	Greenville	\$567,262	Mt. Olive	\$33,892
Booneville	\$175,878	Greenwood	\$333,105	Myrtle	\$27,386
	. ,				
Boyle	\$35,276	Grenada	\$313,011	Natchez	\$288,311
Brandon	\$440,669	Gulfport	\$1,473,459	Nettleton	\$54,673
Braxton	\$23,145	Gunnison	\$24,567	New Albany	\$220,342
Brookhaven	\$331,046	Guntown	\$48,634	New Augusta	\$26,860
Brooksville	\$36,877	Hatley	\$26,483	New Hebron	\$27,909
Bruce	\$49,968	Hattiesburg	\$1,251,345	Newton	\$89,485
Bude	\$24,855	Hazlehurst	\$95,655	North Carrollton	\$27,054
Burnsville	\$35,928	Heidelberg	\$24,162	Noxapater	\$28,573
Byhalia	\$64,906	Hernando	\$303,823	Oakland	\$28,588
Byram	\$228,018	Hickory	\$30,189	Ocean Springs	\$381,477
Caledonia	\$37,330	Hickory Flat	\$29,313	Okolona	\$58,182
Calhoun City	\$44,147	Hollandale	\$49,950	Olive Branch	\$754,955
Canton	\$241,310	Holly Springs	\$141,878	Osyka	\$27,177
Carrollton	\$24,357	Horn Lake	\$481,757	Oxford	\$537,873
	\$131,024	Houston	\$96,033	Pace	\$21,434
Carthage					
Cary	\$23,407	Indianola	\$190,914	Pachuta	\$24,926
Centreville	\$43,451	Inverness	\$25,966	Paden	\$22,006
Charleston	\$16,197	Isola	\$28,255	Pascagoula	\$389,545
Chunky	\$18,770	Itta Bena	\$29,671	Pass Christian	\$117,790
Clarksdale	\$293,076	luka	\$82,007	Pearl	\$647,350
Cleveland	\$248,070	Jackson	\$2,605,250	Pelahatchie	\$46,014
Clinton	\$441,656	Jonestown	\$21,477	Petal	\$73,540
Coahoma	\$12,366	Jumpertown	\$26,412	Philadelphia	\$197,194
Coffeeville	\$33,435	Kilmichael	\$30,296	Picayune	\$297,217
Coldwater	\$41,257	Kosciusko	\$165,958	Pickens	\$34,668
Collins	\$97,390	Lake	\$29,627	Pittsboro	\$17,485
Columbia	\$168,128	Lambert	\$35,935	Plantersville	\$35,387
Columbus	\$584,410	Laurel	\$521,468	Polkville	\$29,319
Como	\$41,186	Leakesville	\$34,987	Pontotoc	\$161,614
Corinth	\$378,455	Learned	\$21,068	Pope	\$24,262
Crawford	\$27,766	Leland	\$71,043	Poplarville	\$80,248
Crenshaw	\$27,766 \$31,768		\$71,043 \$22,440	Popuarville Port Gibson	\$60,246 \$47,686
		Lena			
Crosby	\$9,563	Lexington	\$49,921	Potts Camp	\$28,758
Crowder	\$28,712	Liberty	\$30,929	Prentiss	\$40,034
Cruger	\$24,118	Long Beach	\$224,495	Puckett	\$27,738
Crystal Springs	\$95,033	Louin	\$17,866	Purvis	\$73,934
D'Iberville	\$398,491	Louise	\$18,406	Quitman	\$64,454
D'Lo	\$25,653	Louisville	\$147,133	Raleigh	\$37,899
Decatur	\$33,624	Lucedale	\$131,981	Raymond	\$44,060
Dekalb	\$4,918	Lula	\$16,380	Renova	\$28,387
Derma	\$34,687	Lumberton	\$47,521	Richland	\$309,701
Diamondhead	\$130,572	Lyon	\$11,428	Richton	\$41,349
Drew	\$23,172	Maben	\$30,939	Ridgeland	\$722,652
Duck Hill	\$23,676	Macon	\$65,509	Rienzi	\$21,275
Duncan	\$16,413	Madison	\$582,186	Ripley	\$125,262
Durant	\$61,545		\$112,358	Rolling Fork	\$125,262
		Magee		-	
Ecru	\$35,159	Magnolia	\$47,510	Rosedale	\$39,807
Eden	\$10,721	Mantachie	\$17,732	Roxie	\$27,066

#### **Diversions To Cities and Counties from Use Tax Collections FY 2021**

City	FY2021	County	FY2021	County	FY2021
Ruleville	\$54,822	Adams	\$346,947	Lincoln	\$549,157
Sallis	\$22,362	Alcorn	\$436,139	Lowndes	\$541,165
Saltillo	\$99,361	Amite	\$399,482	Madison	\$572,390
Sandersville	\$33,582	Attala	\$424,500	Marion	\$462,285
Sardis	\$48,537	Benton	\$291,934	Marshall	\$535,997
Satartia		Bolivar			
	\$10,590		\$454,709	Monroe	\$507,686
Scooba	\$25,742	Calhoun	\$334,386	Montgomery	\$246,781
Sebastopol	\$23,648	Carroll	\$358,918	Neshoba	\$458,092
Seminary	\$28,269	Chickasaw	\$340,880	Newton	\$411,845
Senatobia	\$178,797	Choctaw	\$316,543	Noxubee	\$318,504
Shannon	\$42,801	Claiborne	\$279,196	Oktibbeha	\$420,887
Shaw	\$40,777	Clarke	\$389,723	Panola	\$525,716
Shelby	\$38,980	Clay	\$307,765	Pearl River	\$657,286
Sherman	\$44,310	Coahoma	\$314,248	Perry	\$345,129
Shubuta	\$24,627	Copiah	\$466,578	Pike	\$494,405
Shugualak	\$26,756	Covington	\$414,641	Pontotoc	\$458,378
Sidon	\$6,544	Desoto	\$558,224	Prentiss	\$387,618
Silver City	\$23,000	Forrest	\$456,322	Quitman	\$281,965
Silver Creek	\$24,967	Franklin	\$315,566	Rankin	\$972,299
Slate Springs	\$20,731	George	\$425,242	Scott	\$439,006
		Greene	\$370,735		\$229,053
Sledge	\$26,796			Sharkey	
Smithville	\$30,713	Grenada	\$294,397	Simpson	\$480,086
Snow Lake Shores	\$24,037	Hancock	\$417,460	Smith	\$391,643
Southaven	\$1,020,317	Harrison	\$661,570	Stone	\$351,965
Starkville	\$511,111	Hinds	\$601,201	Sunflower	\$407,006
State Line	\$30,976	Holmes	\$394,750	Tallahatchie	\$355,937
Stonewall	\$20,219	Humphreys	\$295,908	Tate	\$416,070
Sturgis	\$20,155	Issaquena	\$189,637	Tippah	\$398,462
Summit	\$54,826	Itawamba	\$452,870	Tishomingo	\$389,196
Sumner	\$25,066	Jackson	\$558,259	Tunica	\$308,429
Sumrall	\$53,566	Jasper	\$404,568	Union	\$416,942
Sunflower	\$33,545	Jefferson	\$280,470	Walthall	\$411,026
Taylor	\$24,846	Jefferson Davis	\$375,970	Warren	\$438,909
Taylorsville	\$39,871	Jones	\$750,874	Washington	\$396,267
Tchula	\$39,588	Kemper	\$362,781	Wayne	\$444,016
Terry	\$36,911	Lafayette	\$500,827	Webster	\$304,982
	\$30,091	Lamar	\$619,801	Wilkinson	\$228,239
Tishomingo					
Tremont	\$23,181	Lauderdale	\$611,645	Winston	\$393,426
Tunica	\$42,307	Lawrence	\$343,030	Yalobusha	\$319,425
Tupelo	\$1,052,497	Leake	\$433,059	Yazoo	\$465,597
Tutwiler	\$58,808	Lee	\$579,792		
Tylertown	\$45,216	Leflore	\$394,147	Total	\$34,658,961
Union	\$50,525				
Utica	\$28,507				
Vaiden	\$31,608				
Vardaman	\$38,384				
Verona	\$59,768				
Vicksburg	\$505,879				
Walls	\$36,245				
Walnut	\$36,753				
Walnut Grove	\$39,955				
Walthall	\$20,998				
Water Valley	\$53,458				
Waveland	\$176,672				
Waynesboro	\$170,072				
Webb	\$29,184	Note:			
Weir	\$26,770				
Wesson	\$45,717			ipalities and counties in	
West	\$17,121			terest portion of use ta	x diversion is not
West Point	\$212,846	reflected in DOR	transfers.		
Wiggins	\$103,567				
Winona	\$98,495				
Winstonville	\$20,895				
Woodland	\$23,234				
Woodville	\$39,243				
Yazoo City	\$203,924				
Total	\$34,291,667				
		-			

# **Income Tax**

Income Tax Summary	page 91
Who Pays Income Tax?	page 92
Individual Check-Offs & Offsets	page 93
Individual Income by County	page 94
Corporate & Franchise by Industry	page 95
Corporate Tax Credits	page 95
Corporate & Franchise by County	page 96

#### **Income Taxes Support the State General Fund**

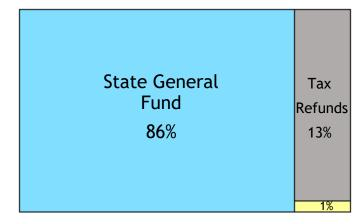
Mississippi enacted the state's first income tax in 1912. At that time, the tax rate was ½ of 1% imposed on all net income in excess of \$2,500. Over 100 years later, the laws have been amended numerous times providing exemptions, deductions, exclusions, inclusions and various filing status classifications. Income tax is imposed on the net taxable income of individuals, corporations, estates and trusts.

The chart below provides the amounts transferred to the State's General Fund and which revenues are utilized by other agencies to provide services to the citizens of Mississippi, such as education and public safety.

Individual Income Tax	FY 2021	FY 2020	Change
General Fund	\$2,226,159,994	\$1,819,610,333	22.34%
Income Tax Withheld Job Incentive / Advantage	\$12,039,690	\$40,426,636	-70.22%
Income Tax Production Company Rebate	\$1,559,092	\$693,638	124.77%
MS Major Economic Impact Authority Rebate Fund	\$5,677,153	\$6,357,163	-10.70%
Tax Refunds	\$340,459,840	\$354,631,183	-4.00%
Income Tax Withheld Collection Fee	\$372,362	\$1,350,308	-72.42%
Total Individual Income Tax Transfers	\$2,586,268,131	\$2,223,069,261	16.34%
Corporate and Franchise Tax	FY 2021	FY 2020	
General Fund	\$845,133,396	\$548,728,829	54.02%
Economic Redevelopment Incentive Corporate Fund	\$301,877	\$30,959	875.09%
Tax Refunds	\$100,046,571	\$54,258,826	84.39%

#### **Total Corporate Tax Transfers**

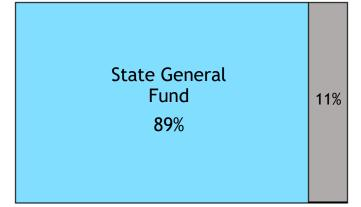
Individual Income Transfers



\$945,481,844 \$603,018,614

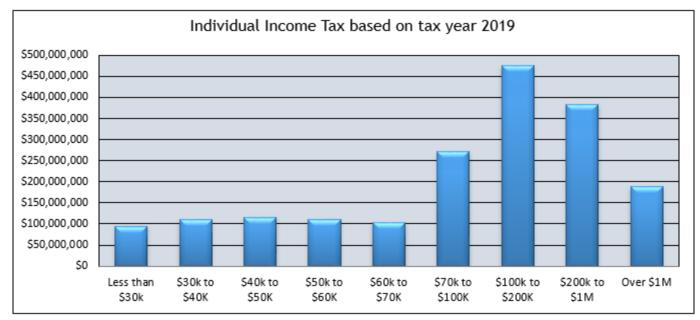
56.79%

#### Corporate and Franchise Transfers



□ General Fund □ Other Transfers □ Tax Refunds

### Who Pays Income Tax?



Individual Income Tax based on tax year 2019

Income Level of			Number of	
Taxpayers	Tax Paid	%	Taxpayers	%
Less than \$30k	\$95,173,957	5.14%	821,564	49.30%
\$30k to \$40K	\$110,435,323	5.96%	162,860	9.77%
\$40k to \$50K	\$116,248,582	6.27%	121,888	7.31%
\$50k to \$60K	\$110,802,544	<b>5.98</b> %	94,020	5.64%
\$60k to \$70K	\$102,486,109	5.53%	75,654	4.54%
\$70k to \$100K	\$271,482,426	14.65%	163,095	9.79%
\$100k to \$200K	\$475,253,513	25.65%	175,578	10.54%
\$200k to \$1M	\$382,666,347	20.65%	48,804	2.93%
Over \$1M	\$188,161,144	10.16%	2,999	0.18%

\$1,852,709,945

83% of Individual Income tax is paid by those making over \$50,000 annually. They represent 34% of the total number of taxpayers.

56% of the tax is paid by those making over \$100,000 annually. They represent 14% of the total number of taxpayers.

821,564 taxpayers (49.3%) reported income of less than \$30,000 annually. Together they paid 5.14% of the total tax.

#### Corporate Income Tax based on tax year 2019

100%

	Nu	mber of Corporate Taxpayers	Total Income Tax Liability	Tax Due
		44,877	Zero	\$0
19% of taxpayers pay 99% of the Corporate Income Tax.		13,566	Less than \$90	\$123,085
		1,617	From \$90 to \$290	\$284,855
		14,023	Over \$290	\$532,461,269
	Total	74,083		\$532,869,210

100%

1,666,462

# Individual Income

#### **Voluntary Check Offs**

An Individual Income Taxpayer may designate a portion of an income tax refund to authorized organizations.

Organization	FY 2021	FY 2020
Wildlife Heritage Fund	\$11,818	\$10,858
Educational Trust Fund	\$16,196	\$17,410
Commission for Volunteer Service Fund	\$4,922	\$5,630
MS Burn Care Fund	\$16,773	\$13,756
Military Family Relief Fund	\$35,577	\$42,017
MS Wildlife, Fisheries and Parks Foundation	\$23,393	\$21,056
MS Bicentennial Celebration Fund	\$0	\$130
Total Checkoffs	\$108,679	\$110,857

#### Offsets

An Individual Income Tax refund may be offset or reduced by a taxpayer's delinquent debt due to state agencies or universities.

Organization	FY 2021	FY 2020
Department of Human Services	\$2,491,580	\$2,958,669
Institute of Higher Learning	\$97,748	\$126,195
Medicaid	\$9,314	\$8,930
MS Association of Supervisors	\$3,219	\$0
MS Department of Employment Security	\$1,442,536	\$825,544
MS Library Commission	\$94	\$0
MS Municipal League	\$17,556	\$38,879
Jackson State University	\$2,029	\$3,336
University of Mississippi	\$165,782	\$202,463
Copiah Lincoln Community College	\$176,419	\$176,091
East MS Community College	\$177,504	\$276,970
Hinds Community College	\$86,322	\$67,761
Holmes Community College	\$410,518	\$570,453
Itawamba Community College	\$419,483	\$665,228
Jones County Junior College	\$248,386	\$272,562
Meridian Community College	\$395,252	\$181,485
MS Delta Community College	\$164,280	\$212,771
MS Gulf Coast Community College	\$210,444	\$453,392
Northeast MS Community College	\$219,500	\$339,584
Northwest MS Community College	\$0	\$72,953
Southwest MS Community College	\$28,551	\$31,466
Collection Fee (DOR)	\$788,217	\$923,281
		** *** ***

#### Total Offsets

\$7,554,732 \$8,408,015

#### Refunds

Refunds for Tax year 2019 filed in calendar year 2020

Individual Tax Refunds Issued: 726,105

Returned to Mississippi Taxpayers: \$338,497,310

# Individual Income Tax by County Tax Year 2019

	Returns				Returns		
County	Filed	Gross Income Tax	Net Taxable Income	County	Filed	Gross Income Tax	Net Taxable Income
Adams	10,946	\$15,108,958	\$337,190,638	Marshall	13,531	\$15,207,461	\$350,919,465
Alcorn	12,336	\$17,123,001	\$387,951,748	Monroe	12,931	\$16,214,582	\$372,777,375
Amite	3,847	\$5,129,679	\$115,862,622	Montgomery	3,854	\$4,215,223	\$97,381,943
Attala	6,756	\$7,842,120	\$179,886,853	Neshoba	9,634	\$12,821,709	\$290,001,143
Benton	2,888	\$2,849,885	\$66,772,035	Newton	7,663	\$9,623,324	\$220,397,090
Bolivar	11,789	\$15,382,977	\$346,533,103	Noxubee	3,770	\$3,467,188	\$220,397,090 \$81,174,865
Calhoun	5,325	\$5,701,773	\$132,992,729	Oktibbeha	16,757	\$25,541,439	\$571,064,308
Carroll	3,124	\$4,728,938	\$105,967,081	Panola	13,198	\$15,112,778	\$346,289,077
Chickasaw	6,910	\$7,373,391	\$103,967,081 \$171,519,029	Pearl River	19,173	\$25,481,785	\$576,852,743
Choctaw	2,822	\$3,374,386			4,040	\$4,612,482	
			\$77,539,682	Perry			\$106,572,500
Claiborne	2,764		\$52,613,129	Pike	14,312	\$15,878,778	\$363,720,735
Clarke	5,612	\$6,915,042	\$158,327,573	Pontotoc	11,447	\$14,381,368	\$333,015,079
Clay	7,566	\$8,685,002	\$199,399,145	Prentiss	9,407	\$10,115,559	\$237,106,351
Coahoma	7,728	\$8,300,223	\$189,014,129	Quitman	2,352	\$1,948,745	\$46,094,997
Copiah	10,369	\$11,598,318	\$266,740,265	Rankin	60,263	\$118,915,551	\$2,628,926,493
Covington	7,335	\$8,789,503	\$201,057,695	Scott	10,079	\$11,458,539	\$265,217,594
Desoto	74,845	\$134,649,195	\$2,987,802,906	Sharkey	1,430	\$1,542,180	\$35,368,778
Forrest	30,882	\$51,285,195	\$1,134,569,605	Simpson	9,576	\$11,621,512	\$266,289,153
Franklin	2,847	\$3,762,306	\$85,189,539	Smith	5,088	\$6,566,977	\$150,160,325
George	8,857		\$318,417,378	Stone	6,364	\$8,381,408	\$190,590,675
Greene	3,334	\$4,647,535	\$105,069,759	Sunflower	7,777	\$8,650,418	\$197,068,844
Grenada	8,718	\$11,212,573	\$254,153,284	Tallahatchie	4,019	\$3,600,210	\$84,512,082
Hancock	16,311	\$24,740,341	\$552,435,498	Tate	10,281	\$14,043,873	\$318,891,519
Harrison	76,834	\$110,635,371	\$2,482,354,461	Tippah	8,171	\$9,051,109	\$211,543,815
Hinds	90,762	\$129,227,196	\$2,888,736,307	Tishomingo	6,876	\$8,486,937	\$196,692,133
Holmes	6,290		\$111,479,709	Tunica	3,646	\$3,086,134	\$72,994,552
Humphreys	2,821	\$2,984,946	\$68,211,778	Union	10,707	\$13,501,529	\$311,118,189
Issaquena	355	\$583,748	\$12,957,535	Walthall	4,799	\$5,043,959	\$116,393,086
Itawamba	8,227	\$10,890,966	\$251,180,408	Warren	17,603	\$26,061,483	\$582,674,873
Jackson	53,514	\$86,588,279	\$1,929,365,066	Washington	16,440	\$19,838,851	\$448,307,810
Jasper	6,170	\$7,642,032	\$174,612,374	Wayne	7,374	\$10,194,816	\$228,471,552
Jefferson	2,500	\$2,088,459	\$49,336,910	Webster	3,516	\$4,728,994	\$108,074,903
Jefferson Davis	4,072	\$3,700,622	\$86,560,154	Wilkinson	2,536	\$2,406,917	\$55,986,712
Jones	23,912	\$34,387,653	\$774,469,141	Winston	6,519	\$8,259,548	\$187,680,101
Kemper	3,031	\$2,603,240	\$61,893,243	Yalobusha	5,064	\$5,513,716	\$127,352,238
Lafayette	19,163	\$40,938,955	\$891,226,235	Yazoo	8,353	\$9,718,816	\$221,827,179
Lamar	21,486	\$45,725,645	\$999,730,948				
Lauderdale	27,626	\$47,829,620	\$1,053,239,227	Total For Counties	1,105,536	\$1,690,622,525	\$37,793,176,766
Lawrence	4,756	\$6,080,299	\$138,120,373				
Leake	7,532	\$8,519,785	\$196,655,064	Total Out-Of-State	139,159	\$162,092,869	\$3,607,145,171
Lee	36,713	\$64,715,723	\$1,433,084,112				
Leflore	9,793	\$14,414,002	\$319,978,672	GRAND TOTAL	1,244,695	\$1,852,715,394	\$41,400,321,937
Lincoln	12,396	\$18,749,023	\$419,826,023				
Lowndes	21,818	\$35,260,034	\$782,378,717				
Madison	44,371	\$140,220,567	\$2,986,309,998				
Marion	8,933	\$11,222,214	\$254,954,610				

#### Corporate Income and Franchise By Industry Group Fiscal Year 2021

Industry Group	Number of			Taxes Before		Taxes After
	Taxpayers	Income Tax	Franchise Tax	Credits	Tax Credits	Credits
Agricultural	3,259	\$5,797,703	\$2,938,126	\$8,735,829	\$85,796	\$8,650,033
Mining	906	\$3,878,341	\$4,934,347	\$8,812,688	\$1,957,138	\$6,855,550
Construction	6,780	\$12,244,487	\$7,032,737	\$19,277,224	\$362,660	\$18,914,564
Manufacturing	6,191	\$185,909,051	\$102,225,746	\$288,134,797	\$25,712,151	\$262,422,646
Public Utilities	2,001	\$46,838,391	\$37,964,675	\$84,803,066	\$8,922,216	\$75,880,850
Wholesale & Retail Trade	8,500	\$89,492,082	\$56,009,205	\$145,501,288	\$35,204,233	\$110,297,055
Finance, Insurance & Real Estate	9,484	\$78,065,534	\$47,612,373	\$125,677,907	\$9,643,173	\$116,034,734
Services	20,856	\$101,427,985	\$61,037,302	\$162,465,286	\$35,926,954	\$126,538,332
Miscellaneous	16,106	\$9,215,635	\$8,521,318	\$17,736,952	\$534,957	\$17,201,995

74,083 \$532,869,210 \$328,275,829 \$861,145,038 \$118,349,278 \$742,795,760

#### **Corporate Income Tax Credits**

Type of Credit	FY 2021	# Accounts	FY 2020	# Accounts	FY 2019	# Accounts
Finance Company Privilege	\$1,349,856	39	\$1,192,052	44	\$553,165	50
Jobs Tax	\$7,036,765	23	\$7,380,666	22	\$1,724,716	21
Ad Valorem	\$31,260,033	579	\$23,857,578	562	\$21,587,258	621
Gaming	\$9,914,215	7	\$7,934,511	6	\$5,859,071	7
Manufacturing Investment	\$1,782,419	16	\$3,907,138	23	\$4,234,903	21
Bank Share	\$168,107	8	\$215,058	8	\$225,351	8
Rural Economic Development (RED)	\$11,144,203	24	\$13,867,617	22	\$8,136,277	19
Broadband Technology	\$47,137,951	58	\$9,294,008	37	\$8,475,140	42
New Market	\$5,046,007	7	\$2,523,908	8	\$2,814,661	11
* All Other Credits	\$3,509,722	37	\$5,104,610	20	\$2,040,014	13
Total Corporate Credits	\$118,349,278	798	\$75,277,146	752	\$55,650,556	813

#### \*All Other Credits

The amounts of credits taken by three or less taxpayers are grouped together in order to protect the confidentiality of each taxpayer's financial information. The below listing provides the remaining Corporate Tax Credits available of which nine have been utilized at least once in the past three years.

Airport Cargo Charges Credit	Financial Institution New Jobs Tax Credit	National Headquarters Credit
Brownfield	Historical Rehab Credit	Prekindergarten Credit
Business Contributions Charitable Tax Credit	Import Credit	Premium Retaliatory Insurance Credit
Employer Dependent Care	Insurance Guaranty Fund	R & D Skills
Endowment Fund Charitable Credit	Job Training Credit	Reforestation
Export Credit	Land Donation	TANF Credit

The above statistics are based on the Tax Year as reported.

Totals

# Corporate Income and Franchise Tax by County Fiscal Year 2021

	Number of			Taxes Before		Taxes After
County	Taxpayers	Income Tax	Franchise Tax	Credits	Tax Credits	Credits
-						
Adams	410	\$156,141	\$344,839	\$500,980	\$32,903	\$468,077
Alcorn	513	\$73,307	\$441,619	\$514,926	\$22,764	\$492,162
Amite	108	\$13,836	\$33,489	\$47,326	\$1,549	\$45,777
Attala	185	\$48,310	\$210,984	\$259,293	\$9,176	\$250,117
Benton	44	\$17,196	\$8,668	\$25,863	\$12,616	\$13,247
Bolivar	733	\$898,768	\$417,868	\$1,316,636	\$87,320	\$1,229,316
Calhoun	226	\$100,619	\$133,641	\$234,260	\$7,939	\$226,321
Carroll	64	\$4,165	\$6,775	\$10,939	\$0	\$10,939
Chickasaw	281	\$56,499	\$255,668	\$312,167	\$23,597	\$288,570
Choctaw	67	\$6,537	\$25,730	\$32,267	\$0	\$32,267
Claiborne	76	\$7,839	\$16,904	\$24,743	\$0	\$24,743
Clarke	100	\$75,111	\$76,727	\$151,837	\$38,789	\$113,048
Clay	153	\$360,407	\$165,191	\$525,599	\$7,216	\$518,383
Coahoma	615	\$828,859	\$403,885	\$1,232,744	\$44,493	\$1,188,251
Copiah	300	\$125,923	\$161,743	\$287,666	\$54,012	\$233,654
Covington	229	\$78,783	\$146,794	\$225,577	\$35,132	\$190,445
Desoto	1,231	\$1,577,356	\$794,396	\$2,371,752	\$15,335	\$2,356,417
Forrest	977	\$1,805,884	\$1,737,137	\$3,543,022	\$182,028	\$3,360,994
Franklin	77	\$335,026	\$62,999	\$398,026	\$12,040	\$385,986
George	199	\$48,240	\$118,102	\$166,343	\$0	\$166,343
Greene	81	\$41,851	\$24,328	\$66,179	\$0	\$66,179
Grenada	294	\$189,791	\$246,793	\$436,584	\$18,977	\$417,607
Hancock	450	\$601,089	\$295,513	\$896,602	\$448,840	\$447,762
Harrison	2,441	\$2,277,775	\$5,610,012	\$7,887,787	\$66,818	\$7,820,969
Hinds	3,788	\$12,205,990	\$16,822,110	\$29,028,100	\$3,196,042	\$25,832,058
Holmes	120	\$47,871	\$86,944	\$134,815	\$0	\$134,815
Humphreys	146	\$98,246	\$242,208	\$340,454	\$0	\$340,454
Issaquena	26	\$2,786	\$10,792	\$13,578	\$0	\$13,578
Itawamba	247	\$181,036	\$330,409	\$511,445	\$97,186	\$414,259
Jackson	1,467	\$1,366,286	\$1,073,135	\$2,439,421	\$6,938	\$2,432,483
Jasper	148	\$392,916	\$298,187	\$691,103	\$194,084	\$497,019
Jefferson	32	\$12,068	\$8,706	\$20,774	\$0	\$20,774
Jefferson Davis	73	\$29,179	\$22,736	\$51,915	\$324	\$51,591
Jones	676	\$1,352,533	\$1,833,682	\$3,186,215	\$1,152,957	\$2,033,258
Kemper	63	\$219,457	\$58,317	\$277,774	\$379	\$277,395
Lafayette	827	\$1,041,411	\$497,174	\$1,538,585	\$57,563	\$1,481,022
Lamar	890	\$309,667	\$386,568	\$696,234	\$155,605	\$540,629
Lauderdale	1,000	\$1,100,015	\$1,513,734	\$2,613,749	\$140,780	\$2,472,969
Lawrence	101	\$66,541	\$41,308	\$107,849	\$42,414	\$65,435
Leake	140	\$81,066	\$45,337	\$126,403	\$4,970	\$121,433
Lee	1,527	\$6,601,637	\$5,675,944	\$12,277,582	\$508,933	\$11,768,649
Leflore	554	\$1,213,357	\$889,240	\$2,102,596	\$514,940	\$1,587,656
Lincoln	548	\$198,708	\$417,215	\$615,922	\$12,999	\$602,923
Lowndes	819	\$1,266,738	\$815,045	\$2,081,783	\$549,220	\$1,532,563
Madison	3,017	\$14,011,366	\$4,101,382	\$18,112,747	\$7,297,644	\$10,815,103
Marion	412	\$119,582	\$443,191	\$562,773	\$0	\$562,773
		. ,				ual Report Fiscal Year

# Corporate Income and Franchise Tax by County Fiscal Year 2021

County	Number of	Income Tay	Franchico Tay	Taxes Before	Tay Cradita	Taxes After Credits
County	Taxpayers	Income Tax	Franchise Tax	Credits	Tax Credits	Credits
Marshall	174	\$106,099	\$479,958	\$586,057	\$10,505	\$575,552
Monroe	364	\$196,614	\$222,972	\$419,585	\$44,390	\$375,195
Montgomery	79	\$23,073	\$77,578	\$100,651	\$0	\$100,651
Neshoba	253	\$1,294,682	\$922,892	\$2,217,574	\$170,375	\$2,047,199
Newton	158	\$21,568	\$66,479	\$88,046	\$10,181	\$77,865
Noxubee	77	\$39,283	\$58,600	\$97,883	\$6,211	\$91,672
Oktibbeha	461	\$2,201,530	\$202,798	\$2,404,328	\$12,362	\$2,391,966
Panola	303	\$564,041	\$437,929	\$1,001,970	\$20,810	\$981,160
Pearl River	526	\$251,457	\$395,430	\$646,887	\$5,744	\$641,143
Perry	72	\$23,091	\$33,315	\$56,406	\$6,929	\$49,477
Pike	548	\$596,737	\$346,420	\$943,158	\$180,221	\$762,937
Pontotoc	297	\$115,504	\$222,153	\$337,657	\$76,714	\$260,943
Prentiss	311	\$40,027	\$45,266	\$85,293	\$7,179	\$78,114
Quitman	91	\$23,774	\$52,335	\$76,109	\$0	\$76,109
Rankin	3,364	\$2,592,109	\$2,420,401	\$5,012,510	\$436,537	\$4,575,973
Scott	329	\$148,726	\$258,855	\$407,581	\$40,238	\$367,343
Sharkey	232	\$90,709	\$112,930	\$203,639	\$0	\$203,639
Simpson	266 93	\$76,183	\$330,937	\$407,121	\$4,667 \$0	\$402,454
Smith Stone	213	\$11,852 \$57,780	\$48,212	\$60,063 \$172,655		\$60,063 \$168,521
Sunflower	510	\$57,780 \$1,124,549	\$114,876 \$632,455	\$1,757,004	\$4,134 \$890,515	\$166,521
Tallahatchie	122	\$559,425	\$94,865	\$654,290	\$38,211	\$616,079
Tate	141	\$337,423	\$107,844	\$335,616	\$7,374	\$328,242
Tippah	237	\$346,155	\$411,786	\$757,941	\$31,570	\$726,371
Tishomingo	240	\$36,561	\$225,623	\$262,184	\$27,781	\$234,403
Tunica	291	\$54,070	\$287,950	\$342,020	\$0	\$342,020
Union	263	\$71,913	\$177,527	\$249,440	\$1,268	\$248,172
Walthall	144	\$31,363	\$74,649	\$106,012	\$7,123	\$98,889
Warren	670	\$4,081,166	\$945,929	\$5,027,095	\$83,471	\$4,943,624
Washington	966	\$961,678	\$938,705	\$1,900,382	\$60,261	\$1,840,121
Wayne	246	\$452,389	\$254,712	\$707,101	\$31,195	\$675,906
Webster	105	\$87,430	\$38,095	\$125,525	\$0	\$125,525
Wilkinson	74	\$44,050	\$33,470	\$77,520	\$13,684	\$63,836
Winston	211	\$478,240	\$619,894	\$1,098,134	\$440,154	\$657,980
Yalobusha	103	\$136,880	\$76,367	\$213,248	\$0	\$213,248
Yazoo	285	\$186,227	\$187,136	\$373,363	\$10,496	\$362,867
Total For Counties	39,294	\$69,002,472	\$59,310,515	\$128,312,987	\$17,734,822	\$110,578,165
Total Out-Of-State	34,789	\$463,866,738	\$268,965,313	\$732,832,051	\$100,614,456	\$632,217,595
Grand Total	74,083	\$532,869,210	\$328,275,829	\$861,145,038	\$118,349,278	\$742,795,760

# **Gaming and Severance**

Gaming Tax Summary	page 99
Severance Tax Summary	page 100
Severance Distributions to Counties	page 101

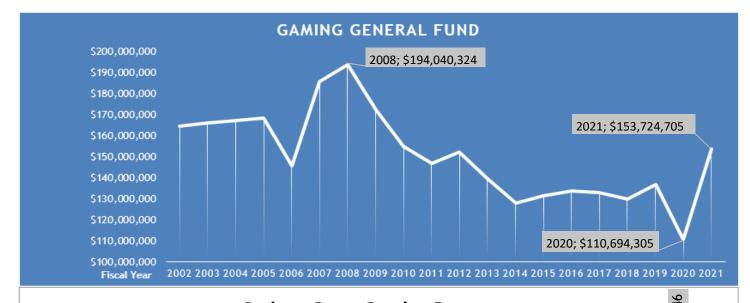
# **Gaming Taxes**

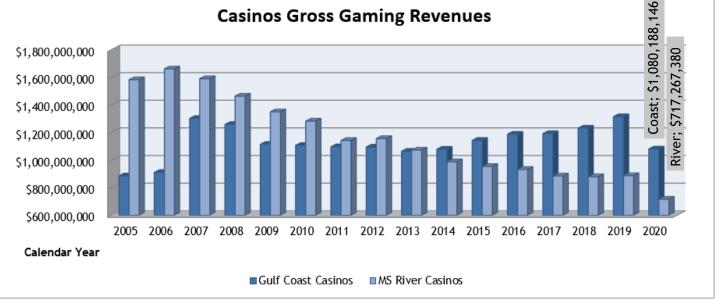
All legal gaming conducted in Mississippi is subject to taxation. All establishments where gaming is conducted and where gambling devices are operated, and manufacturers, sellers and distributors of certain gambling devices and equipment are subject to tax.

Transfers from Gaming Tax Collections	FY 2021
State General Fund	\$153,724,705
Highway Construction Bond Sinking Fund	\$36,000,000
Gaming State Highway Fund	\$5,270,641
Municipalities	\$54,743,110
Counties	\$38,621,248
Total Transfers	\$288,359,704

State General Fund 53.3%	Municipalities 19%	Other 14.3%
	Counties	13.4%

State General Fund Municipalities Counties
 Highway Construction Bond and Other Funds





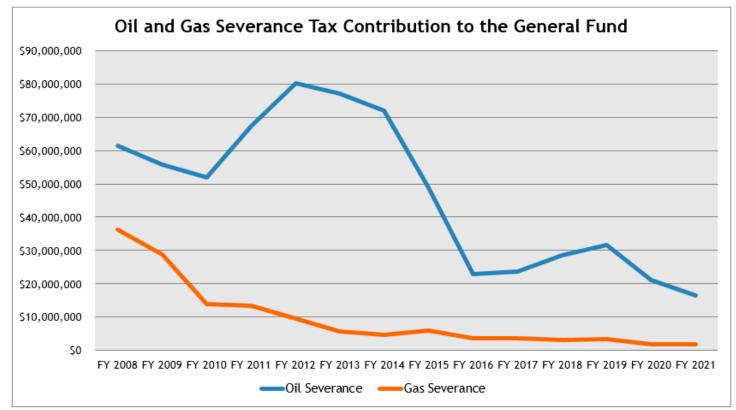
The Covid-19 Pandemic impacted all casinos in the State, and the casinos were closed to the public from March 17, 2020 until the end of May 2020. The Mississippi River Flood occurred during 2011 and impacted most river casinos. The economic recession impacted 2008, 2009, and 2010. Hurricane Katrina, August 29, 2005 impacted all Coast casinos.

#### **Severance Taxes**

Severance Taxes are imposed on persons who remove or extract certain natural resources from within the soil or waters of Mississippi. Oil and Gas are taxed at 6% of the value determined at the point of production. The tax rates for Timber Severance are determined upon type, quantity or weight of timber products produced and vary by the type of product.

#### FY 2021 Transfers with Comparison to Prior Year

Timber Severance Tax General Fund Counties Forest Resources	FY 2021 \$3,971 \$805,869 \$3,203,923	FY 2020 \$928 \$769,754 \$3,067,953	Change 327.73% 4.69% 4.43%	Forest Resources 80%
Timber Severance Tax Transfers	\$4,013,762	\$3,838,635	4.56%	
<b>Oil Severance Tax</b> General Fund Counties	\$16,416,775 \$6,240,653	\$21,213,506 \$9,498,671	-22.61% -34.30%	State General Fund 28% 72%
Oil Severance Tax Transfers	\$22,657,429	\$30,712,177	-26.23%	
<b>Gas Severance Tax</b> General Fund Counties	\$1,766,228 \$859,778	\$1,775,004 \$947,426	-0.49% -9.25%	State General Fund 33% 67%
Gas Severance Tax Transfers	\$2,626,006	\$2,722,429	-3.54%	□ State General Fund □ Counties ■ Forest Resources



County	Gas Severance	Oil Severance	Timber Severance	Total Pavments	County	Gas Severance	Oil Severance	Timber Severance	Total Pavments
Adams	\$4,002	\$324,757	\$5,060	\$333,819	Leflore		\$10,292	\$265	\$10,558
Alcorn			\$5,308	\$5,308	Lincoln	\$17	\$313,519	\$13,007	\$326,543
Amite	\$4,149	\$414,836	\$28,634	\$447,619	Lowndes	\$5,892	\$8,244	\$2,810	\$16,945
Attala			\$26,500	\$26,500	Madison		\$3,779	\$8,736	\$12,514
Benton			\$2,216	\$2,216	Marion	\$39,843	\$20,449	\$13,772	\$74,063
Bolivar			\$186	\$186	Marshall			\$2,744	\$2,744
Calhoun			\$16,072	\$16,072	Monroe	\$24,105	\$8,496	\$8,417	\$41,018
Carroll			\$10,867	\$10,867	Montgomery			\$8,796	\$8,796
Chickasaw	\$5,098	\$2,466	\$8,283	\$15,847	Neshoba			\$17,354	\$17,354
Choctaw			\$13,748	\$13,748	Newton			\$24,098	\$24,098
Claiborne			\$13,305	\$13,305	Noxubee			\$15,013	\$15,013
Clarke		\$219,939	\$24,431	\$244,371	Oktibbeha	\$86,119		\$4,548	\$90,666
Clay	\$2,136	\$882	\$5,254	\$8,271	Panola			\$1,322	\$1,322
Coahoma			\$275	\$275	Pearl River	\$7,526	\$6,850	\$18,332	\$32,708
Copiah			\$18,515	\$18,515	Perry	\$1,118	\$88,377	\$12,505	\$102,000
Covington	\$91,689	\$210,168	\$11,002	\$312,859	Pike	\$53	\$176,446	\$8,770	\$185,269
Desoto			\$396	\$396	Pontotoc	\$2,530		\$6,273	\$8,803
Forrest	\$5,698	\$8,091	\$4,070	\$17,858	Prentiss			\$6,240	\$6,240
Franklin	\$1,293	\$139,853	\$20,703	\$161,848	Quitman			\$9	\$9
George			\$5,509	\$5,509	Rankin		\$3,029	\$13,188	\$16,218
Greene	\$34	\$33,920	\$26,592	\$60,546	Scott			\$16,801	\$16,801
Grenada			\$5,111	\$5,111	Sharkey			\$358	\$358
Hancock			\$2,159	\$2,159	Simpson	\$3,302	\$53,070	\$14,399	\$70,771
Harrison			\$3,448	\$3,448	Smith	\$129,236	\$413,478	\$15,973	\$558,687
Hinds	\$3,560	\$110,269	\$9,408	\$123,237	Stone			\$4,959	\$4,959
Holmes			\$8,408	\$8,408	Sunflower			\$156	\$156
Humphreys			\$1	\$1	Tallahatchie			\$1,128	\$1,128
Issaquena			\$498	\$498	Tate			\$594	\$594
Itawamba	\$33		\$9,201	\$9,234	Tippah			\$4,752	\$4,752
Jackson			\$3,885	\$3,885	Tishomingo			\$7,154	\$7,154
Jasper	\$52,111	\$963,188	\$22,643	\$1,037,941	Tunica			\$45	\$45
Jefferson	\$3,054	\$28,060	\$11,929	\$43,042	Union	\$31,386		\$5,156	\$36,541
Jefferson Davis	\$139,142	\$75,071	\$10,472	\$224,684	Walthall	\$6,235	\$5,839	\$9,205	\$21,279
Jones	\$37,407	\$792,708	\$13,970	\$844,086	Warren	\$3,817	\$759	\$7,329	\$11,905
Kemper	\$8,075		\$32,424	\$40,499	Washington			\$1,116	\$1,116
Lafayette			\$5,200	\$5,200	Wayne	\$3,694	\$840,585	\$19,721	\$863,999
Lamar	\$100,143	\$127,382	\$12,484	\$240,009	Webster			\$12,093	\$12,093
Lauderdale			\$30,294	\$30,294	Wilkinson	\$1,955	\$261,572	\$10,513	\$274,040
Lawrence	\$7,056	\$21,865	\$12,261	\$41,182	Winston			\$15,232	\$15,232
Leake			\$20,064	\$20,064	Yalobusha			\$7,645	\$7,645
Lee	\$2,731		\$1,194	\$3,926	Yazoo	\$45,542	\$552,414	\$3,359	\$601,315
					Grand Totals	\$859,778	\$6,240,653	\$805,869	\$7,906,300

### Severance Tax Distributions to Counties Fiscal Year 2021

# **Alcoholic Beverages**

ABC Collections and Transfers	page 103
Revolving Fund Statement of Operations	page 104
Breakdown of Cost on Average Purchase	page 105
Product Sales and Collections by County	page 106
Permit Fees Distributed to Counties and Municipalities	page 108
Collections and Volume Sales Since 1967	page 109
Wet Dry Map for Alcoholic Beverages	page 110

### **ABC Collections and Transfers**

The Mississippi Alcoholic Beverage Control was created for the purpose of enforcing the liquor laws and for the distribution of alcohol products in this state. Along with 17 other states, Mississippi is a control state meaning it exercises complete control over the wholesale distribution of alcoholic beverages. All legal alcohol entering Mississippi from manufacturers must be shipped directly to the ABC's Liquor Distribution Center from which ABC sells the products to licensed retailers for ultimate sale to the public.

An alcoholic beverage is either a distilled spirit or a wine product that contains more than 5% alcohol by weight. Beer and light wine products are not included and are not distributed by the ABC. The excise tax on sparkling wine and champagne is \$1.00 per gallon, other wines are 35 cents per gallon, and distilled spirits are \$2.50 per gallon. Additionally, all alcoholic beverage products are subject to an additional 27½% markup on the wholesale purchase of alcoholic beverages. A permit is required to sell alcohol in this state.

The below collections result from the operations of the Liquor Distribution Center and the licensing of retail businesses.

		Fiscal Year 2021	Fiscal Year 2020
<b>Collections and Source</b>			
	Statutory Markup	\$101,726,765	\$84,876,115
	Excise Tax	\$16,277,521	\$14,540,416
	Permit Filing Fees	\$86,978	\$92,711
	Permit License Fees	\$4,449,406	\$4,182,964
	Sales Tax	\$35,525,009	\$29,785,247
	Permit Fines	\$5,500	\$2,000
	Fingerprint Fees		\$97,983
	Total Collections	\$158,071,179	\$133,577,435
Transfers			
	General Fund (portion of markup)	\$90,902,219	\$73,101,230
	Excise Tax	\$16,388,372	\$14,145,083
	Permit Fees	\$1,346,946	\$1,276,259
	Permit Fines	\$4,500	\$2,000
	Fingerprint Fees		\$97,983
	Transferred to General Fund	\$108,642,038	\$88,622,555
	Cities and Counties (Permit Fees)	\$3,061,833	\$3,036,321
	Department of Mental Health (Alcohol Abuse)	\$11,132,115	\$8,953,770
	Department of Revenue (Sales Tax)	\$35,640,058	\$28,808,431
	Transfers to Other Funds	\$49,834,006	\$40,798,522
	Grand Total Transfers	\$158,476,044	\$129,421,077

Collections are transferred the month following collection. June 2020 collections were transferred in July 2020, which is the first month of Fiscal Year 2021.

"...It shall specifically be the duty of the Commissioner of Revenue, and he shall have power and authority...to administer and enforce the "Local Option Alcoholic Beverage Control Law," being Section 67-1-1 et seq..." MCA § 27-3-31

# Revolving Fund Statement of Operations For Fiscal Year Ending June 30, 2021 With Comparative Figures For 2020

	2021	2020
Sales - Alcoholic Beverages	\$507,500,134	\$425,503,533
Cost of Goods Sold:		
Beginning Inventory	\$808,081	\$596,231
Purchases	\$369,040,442	\$307,156,477
Freight In	\$8,777	\$41,138
Cost of Goods Available for Sale	\$369,857,300	\$307,793,846
Less: Ending Inventory	\$747,726	\$808,081
Cost of Goods Sold	\$369,109,574	\$306,985,765
Gross Profit From Sales	\$138,390,560	\$118,517,769
Less Expenditures:		
Freight Out	\$20,386,274	\$19,101,238
Less Transfers:		
Excise Tax	\$16,277,521	\$14,540,416
Alcohol Abuse Tax	\$11,098,558	\$9,261,436
Net Profit from Sales	\$90,628,207	\$75,614,679
Non-Operating Income:		
Miscellaneous	\$0	\$0
Refund of Prior Year Warrant	\$0	\$0
Permit Fines	\$5,500	\$2,000
Net Profit for the Year	\$90,633,707	\$75,616,679

#### Breakdown of Cost Based on Product Type FY 2021

Spirits Average Cost for a 750 ml bottle of distilled spirits

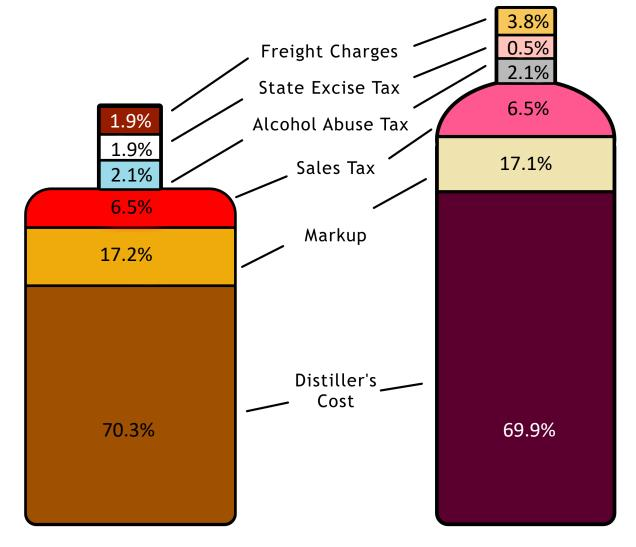
\$25.65	
---------	--

Distiller's Cost	\$18.04
Mark Up	\$4.42
Alcohol Abuse Tax	\$0.54
State Excise Tax	\$0.50
Freight Charges	\$0.48
Average Cost	\$23.97
Sales Tax	\$1.68
Total Average Cost	\$25.65

#### Wine Average Cost for a 750 ml bottle of wine

#### \$12.78

Vintner's Cost	\$8.93
Mark Up	\$2.19
Alcohol Abuse Tax	\$0.27
State Excise Tax	\$0.07
Freight Charges	\$0.48
Average Cost	\$11.94
Sales Tax	\$0.84
Total Average Cost	\$12.78



### ABC Product Sales and Tax Collections by County

Taxes Collected by ABC from the Sale of Product for Fiscal Year 2021

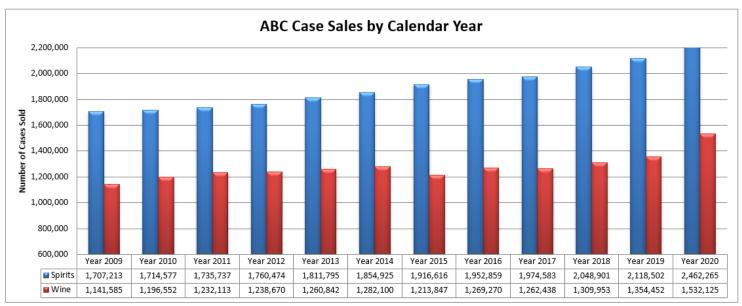
	Number of			Total Sales		Alashal
Country	Number of	Salar	7% Sales Tax	and Tax Collections	Excise Tax	
County	Permits	Sales	7% Sales Tax	Collections	Excise Tax	Abuse Tax
Adams	51	\$4,427,808	\$309,947	\$4,737,755	\$151,539	\$95,989
Alcorn	21	\$4,609,932	\$322,696	\$4,932,628	\$171,021	\$99,522
Amite	4	\$370,395	\$25,928	\$396,323	\$15,455	\$7,962
Attala	8	\$2,144,700	\$150,129	\$2,294,829	\$77,613	\$46,494
Bolivar	32	\$6,231,303	\$436,192	\$6,667,495	\$205,019	\$135,871
Calhoun	2	\$714,989	\$50,049	\$765,038	\$32,765	\$15,253
Carroll	4	\$582,392	\$40,767	\$623,159	\$23,225	\$12,572
Chickasaw	8	\$2,177,678	\$152,438	\$2,330,115	\$81,476	\$47,231
Claiborne	5	\$825,648	\$57,795	\$883,443	\$29,145	\$17,893
Clarke	4	\$519,870	\$36,391	\$556,260	\$23,744	\$11,099
Clay	12	\$3,302,372	\$231,166	\$3,533,538	\$105,691	\$72,087
Coahoma	29	\$4,208,275	\$294,580	\$4,502,855	\$150,593	\$91,200
Copiah	12	\$2,898,758	\$202,913	\$3,101,672	\$111,206	\$62,453
Covington	6	\$1,884,120	\$131,889	\$2,016,008	\$73,762	\$40,567
DeSoto	123	\$44,895,255	\$3,142,671	\$48,037,926	\$1,371,192	\$982,953
Forrest	79	\$20,428,666	\$1,427,242	\$21,855,908	\$613,709	\$447,059
Grenada	17	\$4,479,447	\$313,561	\$4,793,008	\$155,661	\$97,220
Hancock	67	\$8,976,777	\$622,708	\$9,599,484	\$302,806	\$194,550
Harrison	300	\$49,802,365	\$3,419,520	\$53,221,885	\$1,554,117	\$1,086,620
Hinds	187	\$69,791,453	\$4,885,405	\$74,676,858	\$2,034,394	\$1,531,120
Holmes	8	\$1,652,980	\$115,709	\$1,768,689	\$69,101	\$35,433
Humphreys	3	\$976,042	\$68,323	\$1,044,365	\$35,540	\$21,180
Issaguena	1	\$0	\$0	\$0	\$0	\$0
ltawamba	6	\$1,223,268	\$85,629	\$1,308,897	\$49,766	\$26,300
Jackson	133	\$27,410,826	\$1,918,759	\$29,329,585	\$872,899	\$597,737
Jasper	6	\$1,351,237	\$94,587	\$1,445,823	\$48,544	\$29,396
Jefferson	5	\$795,606	\$55,692	\$851,298	\$29,867	\$17,250
Jefferson Davis	3	\$1,194,629	\$83,624	\$1,278,253	\$45,994	\$25,893
Jones	26	\$8,306,424	\$581,451	\$8,887,874	\$306,517	\$179,450
Kemper	2	\$407,354	\$28,515	\$435,869	\$18,934	\$8,693
Lafayette	100	\$17,470,886	\$1,222,962	\$18,693,848	\$467,053	\$383,824
Lamar	48	\$9,076,250	\$635,338	\$9,711,588	\$259,981	\$198,496
Lauderdale	56	\$14,042,102	\$974,421	\$15,016,523	\$488,326	\$304,776
Lawrence	4	\$828,815	\$58,017	\$886,832	\$32,959	\$17,823
Lee	96	\$20,530,547	\$1,437,140	\$21,967,686	\$664,442	\$447,252
Leflore	27	\$6,157,236	\$431,007	\$6,588,243	\$220,615	\$133,316
Lincoln	14	\$3,895,298	\$272,671	\$4,167,969	\$135,899	\$84,394
Lowndes	43	\$11,400,329	\$789,362	\$12,189,691	\$357,206	\$248,998
Madison	133	\$48,276,474	\$3,379,356	\$51,655,830	\$1,218,257	\$1,062,525
Marion	8	\$2,850,804	\$199,557	\$3,050,361	\$103,042	\$61,628
Marshall	10	\$3,606,213	\$252,435	\$3,858,648	\$141,364	\$77,803
Monroe	11	\$2,687,360	\$188,115	\$2,875,476	\$102,899	\$57,954
Montgomery	3	\$1,014,998	\$71,050	\$1,086,047	\$38,394	\$21,968
Neshoba	16	\$4,991,126	\$349,379	\$5,340,505	\$186,207	\$108,152
Noxubee	4	\$1,285,326	\$89,973	\$1,375,299	\$50,354	\$27,771
Oktibbeha	52	\$11,274,980	\$789,249	\$12,064,230	\$361,639	\$245,766
Panola	24	\$5,133,764	\$359,364	\$5,493,128	\$194,396	\$110,933
106		. ,, , ,	· , - > ·		rtment of Revenue Annual F	

# ABC Product Sales and Tax Collections by County

Taxes Collected by ABC from the Sale of Product for Fiscal Year 2021

County	Number of Permits	Sales	7% Sales Tax	Total Sales and Tax	Excise Tax	Alcohol Abuse Tax
				Collections		
Pearl River	16	\$108,605	\$7,602	\$116,208	\$4,813	\$2,319
Perry	2	\$542,250	\$37,957	\$580,207	\$23,064	\$11,617
Pike	31	\$6,207,593	\$434,532	\$6,642,125	\$220,054	\$134,525
Pontotoc	8	\$2,186,119	\$153,029	\$2,339,147	\$84,820	\$47,214
Prentiss	5	\$1,357,584	\$95,031	\$1,452,615	\$53,618	\$29,188
Quitman	3	\$734,949	\$51,446	\$786,395	\$26,315	\$16,016
Rankin	76	\$2,672,289	\$170,688	\$2,842,978	\$76,334	\$58,257
Sharkey	1	\$495,738	\$34,702	\$530,440	\$21,280	\$10,628
Simpson	8	\$3,248,625	\$227,404	\$3,476,028	\$114,795	\$70,418
Smith	3	\$547,828	\$38,348	\$586,176	\$22,274	\$11,793
Stone	7	\$1,874,379	\$131,207	\$2,005,586	\$69,400	\$40,492
Sunflower	21	\$3,992,221	\$279,456	\$4,271,677	\$140,390	\$86,591
Tallahatchie	6	\$822,063	\$57,545	\$879,608	\$32,268	\$17,697
Tate	8	\$2,974,175	\$208,192	\$3,182,367	\$106,288	\$70,678
Tippah	7	\$1,546,229	\$108,236	\$1,654,465	\$60,083	\$35,139
Tishomingo	9	\$1,351,303	\$94,591	\$1,445,895	\$55,581	\$29,092
Tunica	23	\$3,336,858	\$233,580	\$3,570,438	\$127,278	\$72,079
Union	11	\$2,714,262	\$189,999	\$2,904,261	\$104,428	\$58,554
Walthall	1	\$183,764	\$12,863	\$196,627	\$6,193	\$3,994
Warren	52	\$10,013,796	\$700,966	\$10,714,763	\$331,968	\$217,964
Washington	37	\$10,347,841	\$724,349	\$11,072,191	\$360,835	\$224,920
Wayne	10	\$2,203,599	\$154,252	\$2,357,851	\$93,186	\$47,365
Wilkinson	4	\$601,687	\$42,118	\$643,805	\$23,327	\$12,991
Winston	11	\$2,428,464	\$169,993	\$2,598,456	\$96,882	\$52,126
Yalobusha	7	\$1,087,328	\$76,113	\$1,163,441	\$42,896	\$23,437
Yazoo	11	\$3,776,025	\$264,322	\$4,040,347	\$140,606	\$81,625
Totals	2,191	\$508,468,645	\$35,484,194	\$543,952,839	\$16,223,303	\$11,097,146

Note: Common Carrier & Native Wineries are included in the county classifications.



# ABC Permit Fees Distributed to Counties and Municipalities For Fiscal Year 2021

#### Counties

#### **Municipalities**

		Guttport	J105,175	FICKETIS	\$1,000		
		Grenada Gulfport	\$18,450 \$183,193	Picayune Pickens	\$7,425 \$1,800		
		Greenwood	\$24,625	Philadelphia	\$8,100		
		Greenville	\$24,074	Petal	\$10,575		
		Goodman	\$1,800	Pearl	\$15,525		
		Gloster	\$900	Pass Christian	\$18,450		
		Georgetown	\$900	Pascagoula	\$21,162	······································	֥,
		Gautier	\$16,425	Oxford	\$140,884	Yazoo City	\$7,425
		Fulton	\$4,950	Olive Branch	\$2,230 \$36,797	Woodville	\$900
		Flowood Friars Point	\$53,525 \$900	Ocean Springs Okolona	\$86,593 \$2,250	Winona Winstonville	\$2,475 \$900
		Florence	\$1,350 \$52,525	Oakland	\$900 \$86 502	Wiggins	\$5,175 \$2,475
		Flora	\$2,250	Noxapater	\$900	West Point	\$13,650
		Fayette	\$1,800	North Carrollton	\$900	Wesson	\$900
Yalobusha	\$225	Enterprise	\$450	New Albany	\$7,800	Waynesboro	\$7,498
Wilkinson	\$1,350	Durant	\$900	Nettleton	\$450	Waveland	\$11,625
Wayne	\$450	Drew	\$1,800	Natchez	\$42,610	Water Valley	\$3,375
Washington	\$3,375	D'Iberville	\$76,500	Mound Bayou	\$900	Vicksburg	\$48,038
Warren	\$1,350	Diamondhead	\$16,650	Moss Point	\$14,625	Verona	\$1,800
Tunica	\$77,550	DeKalb	\$1,800	Moorhead	\$900	Vaiden	\$1,800
Tippah	\$450	Crystal Springs	\$1,800	Monticello	\$3,150	Tylertown	\$900
Tate	\$450 \$450	Crenshaw	\$900 \$900	Merigold	\$50,317 \$1,350	Tupelo	\$66,450 \$1,800
Sunflower Tallahatchie	\$450 \$450	Corinth Crawford	\$22,275 \$900	Mendenhall Meridian	\$2,475 \$50,317	Tunica Tupelo	\$2,700 \$66,450
Smith	\$450	Como	\$5,625	McComb	\$23,175	Terry	\$900 \$2,700
Rankin	\$24,225	Columbus	\$38,625	Marks	\$1,800	Tchula	\$1,800
Pike	\$3,375	Columbia	\$6,075	Marion	\$1,800	Taylor	\$600
Pearl River	\$1,185	Collins	\$4,275	Magnolia	\$2,250	Sunflower	\$1,800
Panola	\$900	Clinton	\$12,825	Magee	\$5,400	Sumner	\$900
Neshoba	\$17,925	Cleveland	\$22,575	Madison	\$43,528	Summit	\$3,150
Monroe	\$60	Clarksdale	\$16,425	Macon	\$900	Sturgis	\$900
Marshall	\$900	Charleston	\$1,800	Maben	\$900	Starkville	\$70,275
Marion	\$600	Centreville	\$900	Louisville	\$7,200	Southaven	\$69,300
Madison	\$12,825	Carrolton	\$18,430 \$900	Long Beach	\$1,350	Soso	\$1,800
Lowndes	\$1,110	Caledonia Canton	\$900 \$18,450	Lexington Liberty	\$900 \$1,350	Shelby	\$1,800 \$1,800
Lee Leflore	\$2,535 \$1,800	Byram	\$9,450 \$900	Leland	\$4,050 \$900	Shannon Shaw	\$1,800
Lauderdale	\$600	Byhalia	\$3,600	Laurel	\$24,750	Senatobia	\$6,300
Lamar	\$6,734	Burnsville	\$1,800	Lambert	\$900	Schlater	\$900
Lafayette	\$10,225	Brooksville	\$2,700	Kosciusko	\$4,650	Sardis	\$2,700
Jefferson	\$1,350	Brookhaven	\$12,600	Jonestown	\$900	Saltillo	\$2,700
Jasper	\$900	Brandon	\$10,125	Jackson	\$295,325	Ruleville	\$2,700
Jackson	\$21,575	Boyle	\$1,800	luka	\$2,250	Rosedale	\$900
Issaquena	\$450 \$450	Booneville	\$3,150	Itta Bena	\$1,350	Rolling Fork	\$1,575
Humphreys	\$4,650 \$450	Biloxi	\$900 \$426,225	Inverness	\$10,125 \$900	Ripley	\$147,159 \$3,150
Harrison Hinds	\$16,650 \$4,650	Belzoni Bentonia	\$1,800 \$900	Houston Indianola	\$3,150 \$10,125	Richton Ridgeland	\$900 \$147,159
Hancock	\$35,895	Belmont	\$1,350	Horn Lake	\$14,850	Raymond	\$1,125
Forrest	\$1,500	Beaumont	\$900	Holly Springs	\$3,600	Raleigh	\$2,700
Desoto	\$3,600	Bay St. Louis	\$60,075	Hollandale	\$1,350	Quitman	\$2,250
Coahoma	\$2,835	Bay Springs	\$1,800	Hernando	\$21,375	Prentiss	\$1,575
Clay	\$450	Batesville	\$12,600	Heidelberg	\$900	Potts Camp	\$1,800
Claiborne	\$225	Bassfield	\$900	Hazlehurst	\$4,950	Port Gibson	\$2,700
Bolivar	\$450	Baldwyn	\$2,025	Hattiesburg	\$134,025	Pope	\$900
Amite	\$450	Amory	\$3,375	Guntown	\$2,250	Pontotoc	\$5,550
Adams	\$2,925	Aberdeen	\$4,050	Gunnison	\$450	Pittsboro	\$1,350

## **ABC Gross Revenue Collections and Volume Sales Since 1967**

						Other		
Fiscal	Net Proceeds				Alcohol	Charges		Number of
Year	from Sales	Permit Fees	Excise Tax	Sales Tax	Abuse Tax	and Fees	Total Revenue	Cases Sold
1967	\$4,828,867	\$1,181,755	\$4,087,917	\$1,147,824	\$0	\$0	\$11,246,363	759,373
1968	\$5,567,423	\$1,130,530	\$4,830,794	\$1,417,298	\$0	\$0	\$12,946,045	898,832
1969	\$6,681,861	\$1,221,605	\$5,633,854	\$2,320,442	\$0 \$0	\$0	\$15,857,762	1,061,396
1970	\$7,520,372	\$1,218,174	\$6,191,212	\$2,620,758	\$0	\$0	\$17,550,516	1,191,768
1971	\$8,153,146	\$1,333,466	\$6,668,581	\$2,854,554	\$0 \$0	\$0 \$0	\$19,009,747	1,313,110
1972	\$9,267,250	\$1,464,780	\$7,347,164	\$3,193,897	\$0 \$0	\$0 \$0	\$21,273,091	1,534,748
1973	\$9,919,741	\$1,540,525	\$7,763,130	\$3,401,796	\$0 \$0	\$0 \$0	\$22,625,192	1,627,104
1974	\$10,423,278	\$1,526,625	\$7,954,870	\$3,505,894	\$0 \$0	\$0 \$0	\$23,410,667	1,640,151
1975	\$11,679,390	\$1,626,550	\$8,561,649	\$3,836,778	\$0 \$0	\$0 \$0	\$25,704,367	1,781,558
1976	\$12,160,826	\$1,742,350	\$9,134,882	\$4,153,929	\$0	\$0	\$27,191,987	1,955,566
1977	\$12,619,518	\$1,817,905	\$9,610,716	\$4,303,337	\$0 \$0	\$0	\$28,351,476	1,954,092
1978	\$13,479,476	\$1,936,290	\$9,826,062	\$4,758,703	\$1,947,635	\$0	\$31,948,166	2,059,957
1979	\$16,060,508	\$2,061,910	\$10,083,470	\$5,117,451	\$2,348,279	\$0	\$35,671,618	2,104,817
1980	\$15,720,582	\$2,184,465	\$10,459,404	\$5,550,878	\$2,451,836	\$0	\$36,367,165	2,185,019
1981	\$16,965,131	\$2,388,305	\$10,467,578	\$5,883,819	\$2,564,859	\$177,378	\$38,447,070	2,188,206
1982	\$17,539,451	\$2,486,980	\$10,329,876	\$6,120,166	\$2,672,414	\$1,224,341	\$40,373,228	2,193,343
1983	\$17,712,639	\$2,557,675	\$10,226,646	\$6,194,795	\$2,704,710	\$1,250,285	\$40,646,750	2,184,785
1984	\$17,194,627	\$2,575,197	\$9,882,331	\$6,716,105	\$2,642,476	\$1,269,684	\$40,280,420	2,125,978
1985	\$17,952,681	\$2,528,245	\$9,695,175	\$7,297,796	\$2,637,088	\$1,269,816	\$41,380,801	2,113,954
1986	\$23,203,708	\$2,518,270	\$9,097,333	\$7,514,385	\$2,636,743	\$1,307,152	\$46,277,591	2,015,335
1987	\$22,733,279	\$2,401,495	\$8,704,561	\$7,327,801	\$2,570,149	\$1,243,386	\$44,980,671	1,935,543
1988	\$22,502,020	\$2,293,890	\$8,540,257	\$7,264,074	\$2,540,811	\$754,951	\$43,896,003	1,864,543
1989	\$22,912,245	\$2,335,140	\$8,468,491	\$7,328,730	\$2,567,762	\$29,250	\$43,641,618	1,855,216
1990	\$22,624,694	\$2,296,915	\$8,305,621	\$7,352,475	\$2,585,537	\$48,702	\$43,213,944	1,823,924
1991	\$23,143,192	\$2,304,200	\$8,252,943	\$7,580,569	\$2,693,982	\$35	\$43,974,921	1,797,456
1992	\$23,961,678	\$2,284,835	\$8,415,656	\$8,105,931	\$2,876,451	\$0	\$45,644,551	1,840,891
1993	\$24,319,717	\$2,515,710	\$8,425,356	\$9,416,045	\$2,905,543	\$0	\$47,582,371	1,813,367
1994	\$25,405,327	\$3,075,220	\$8,656,031	\$9,822,289	\$3,030,606	\$0	\$49,989,473	1,846,528
1995	\$25,769,780	\$3,103,240	\$8,683,665	\$9,965,060	\$3,075,087	\$68,424	\$50,665,256	1,859,154
1996	\$26,275,852	\$3,121,990	\$8,551,722	\$10,170,602	\$3,151,923	\$33,469	\$51,305,558	1,875,436
1997	\$28,047,282	\$3,290,370	\$8,693,618	\$10,736,535	\$3,342,457	\$32,178	\$54,142,440	1,924,249
1998	\$29,146,204	\$3,443,800	\$8,740,911	\$11,177,977	\$3,485,748	\$32,988	\$56,027,628	1,948,881
1999	\$30,766,800	\$3,786,555	\$8,885,494	\$11,754,810	\$3,676,579	\$26,665	\$58,896,903	2,003,085
2000	\$30,899,501	\$3,996,505	\$9,053,704	\$12,342,673	\$3,884,495	\$1	\$60,176,879	2,056,408
2001	\$32,219,412	\$4,246,400	\$8,925,690	\$12,643,686	\$4,042,894	\$3	\$62,078,085	2,039,630
2002	\$33,495,664	\$4,272,785	\$9,052,179	\$13,178,532	\$4,038,797	\$88	\$64,038,045	2,099,398
2003	\$35,012,545	\$4,326,205	\$9,330,042	\$13,762,978	\$4,308,763	\$3	\$66,740,535	2,187,477
2004	\$36,073,189	\$4,580,100	\$9,596,379	\$14,420,033	\$4,521,670	\$48	\$69,191,419	2,267,301
2005	\$38,297,220	\$4,731,015	\$9,812,682	\$15,078,043	\$4,707,201	\$365	\$72,626,526	2,328,683
2006	\$41,870,269	\$4,673,904	\$10,242,680	\$16,441,442	\$5,130,088	\$531	\$78,358,913	2,430,038
2007	\$44,105,211	\$5,404,315	\$10,418,795	\$17,473,136	\$5,440,523	\$11,028	\$82,853,009	2,519,164
2008	\$47,247,985	\$5,696,650	\$10,797,084	\$18,524,541	\$5,728,320	\$4,836	\$87,999,416	2,620,971
2009	\$50,035,263	\$5,446,140	\$11,179,710	\$19,095,037	\$5,895,659	\$6,602	\$91,658,411	2,698,421
2010	\$49,633,831	\$5,453,000	\$11,273,564	\$19,101,630	\$5,889,787	\$7,021	\$91,358,833	2,743,597
2011	\$49,973,915	\$5,492,395	\$11,393,527	\$19,552,571	\$6,031,743	\$4,078	\$92,448,229	2,815,972
2012	\$51,892,197	\$5,645,335	\$11,502,405	\$20,119,713	\$6,194,862	\$7,926	\$95,362,438	2,847,005
2013	\$55,213,167	\$5,700,880	\$11,674,915	\$20,908,166	\$6,442,912	\$5,109	\$99,945,149	2,888,914
2014	\$60,319,567	\$5,711,625	\$11,965,220	\$21,756,871	\$6,691,056	\$11,759	\$106,456,098	2,961,424
2015	\$56,685,955	\$5,965,585	\$12,515,225	\$23,185,457	\$7,157,153	\$10,000	\$105,519,375	3,089,226
2016	\$58,758,806	\$3,930,466	\$12,639,827	\$23,868,993	\$7,371,914	\$4,193	\$106,574,200	3,170,735
2017	\$62,054,742	\$4,266,204	\$12,739,090	\$24,563,382	\$7,599,823	\$16,000	\$111,239,242	3,197,406
2018	\$63,858,394	\$4,400,570	\$12,871,422	\$25,264,938	\$7,828,701	\$8,500	\$114,232,526	3,275,143
2019	\$66,717,912	\$4,567,933	\$13,191,183	\$26,329,212	\$8,169,599	\$12,000	\$118,987,838	3,380,218
2020	\$75,614,679	\$4,275,674	\$14,540,416	\$29,785,247	\$9,261,436	\$2,000	\$133,479,452	3,742,949
2021	\$90,628,207	\$4,536,384	\$16,277,521	\$35,525,009	\$11,098,558	\$5,500	\$158,071,179	4,181,867
Totals	\$1,712,866,176	\$180,615,032	\$530,170,231	\$648,834,792	\$198,544,631	\$8,886,295	\$3,279,917,156	120,819,312

Sales Tax rate was 5% 1967 through November, 1983; 6% December, 1983 through May, 1992; and 7% June 1992 to present date.

Notes Warehouse Surcharge was repealed February 1, 1988 when the loan for construction of the Liquor Distribution Center was paid in full.

Beginning March 3, 1999, ABC no longer required employee ID cards and discontinued permittee ID fees.

Prior to FY 2007, Miscellaneous and Permit Fines are included in the Net Proceeds of Sales.

## Wet Dry Map for Alcoholic Beverages

Wet Municipalities in Dry Counties:

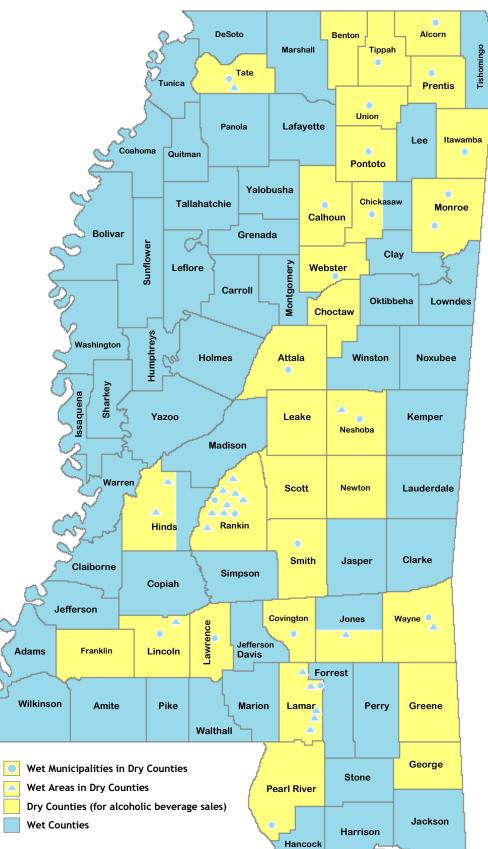
Aberdeen (Monroe Co.) Amory (Monroe Co.) Booneville (Prentiss Co.) Brandon (Rankin Co.) Brookhaven (Lincoln Co.) Collins (Covington Co.) Corinth (Alcorn Co.) Eupora (Webster Co.) Flowood (Rankin Co.) Fulton (Itawamba Co.) Hattiesburg (Lamar Co.) Houston (Chickasaw Co.) Kosciusko (Attala Co.) Monticello (Lawrence Co.) New Albany (Union Co.) Philadelphia (Neshoba Co.) Picayune (Pearl River Co.) Pittsboro (Calhoun Co.) Pontotoc (Pontotoc Co.) Raleigh (Smith Co.) Ripley (Tippah Co.) Senatobia (Tate Co.) Waynesboro (Wayne Co.)

#### Wet Areas in Dry Counties: Back Acre Country Club (Tate Co.) The Barn at Bridlewood (Lamar Co.)

Blocks 1,2,&3 Raymond Town Sq. (Hinds Co.) Canebrake Country Club (Lamar Co.) Castlewoods Country Club (Rankin Co.) Choctaw Reservation (Neshoba Co.) Silver Star Casino Dancing Rabbit Golf Course Golden Moon Casino Dancing Rabbit Inn Dogwood Venue (Lamar Co.) Jackson International Airport (Rankin Co.) Lake Lincoln Resort Area (Lincoln Co.) Long Leaf Plantation (Lamar Co.) Los Cazadores Mexican Grill (Rankin Co.) McClain Lodge (Rankin Co.) Pearl, Special District (Rankin Co.) PRV Water Supply District (Rankin Co.) Pine Belt Airport (Jones Co.) Pine Creek Golf Club (Lamar Co.) Providence Hill (Hinds Co.) Reservoir Comm. District (Rankin Co.) The Southern Pearl (Wayne Co.)

Dry Counties:					
Alcorn	Monroe				
Attala	Neshoba				
Benton	Newton				
Calhoun	Pearl River				
Choctaw	Pontotoc				
Covington	Prentiss				
Franklin	Rankin				
George	Scott				
Greene	Smith				
Itawamba	Tate				
Lamar	Tippah				
Lawrence	Union				
Leake	Wayne				
Lincoln	Webster				

110




#### Counties with 2 Judicial Districts Wet Districts include:

Chickasaw 2nd Judicial District Hinds 1st Judicial District Jones 2nd Judicial District

# **Petroleum Tax**

Transfers	page 113
Distributions to Municipalities	page 114
Distributions to Counties	page 116
Quantities and Collections by Fuel Type	page 118
International Fuel Tax Agreement	page 121



Mississippi River Bridge (forefront) (built during 1928-1930) Vicksburg, MS

Vicksburg Bridge (back) (opened February 14, 1973) Vicksburg, MS

# **Petroleum Transfers**

#### Fiscal Year 2021

Mississippi Department of Transportation (MDOT) State Aid Road Program		\$314,007,025 \$56,425,618
Harrison County Road Protection	\$1,813,199	
Hancock County Road Protection	\$372,490	
Jackson County Road Protection	\$1,230,917	
Total Coastal Road Protection		\$3,416,607
Municipal Aid		\$1,598,864
County Distribution 5/14ths - Motor Fuel Tax		\$42,819,584
Harrison County Seawall	\$3,223,651	
Hancock County Seawall	\$662,243	
Jackson County Seawall	\$2,188,423	
Total Seawall Tax		\$6,074,318
Mississippi Aeronautics Commission		\$865,889
Department of Marine Resources		\$3,050,000
Department of Environmental Quality		\$4,171,546
MS Propane Education		\$127,572
Penalty Dyed-Diesel Fuel		\$2,817
Fire Marshall's Office		\$0
General Fund (Natural Gas)		\$828,541
Collection Fees Compressed Gas		\$330,498
Department of Wildlife, Fisheries and Parks		\$5,750,000
Locomotive Fuel Railroad Revitalization Fund		\$160,754

#### **Total Transfers**

\$439,629,632

Collections are transferred the month following collection. June 2016 collections were transferred in July 2016, which is the first month of Fiscal Year 2017.

# Petroleum Tax Distributions to Municipalities From The Municipal Aid Fund

The municipal aid fund receives gasoline and special fuel taxes from the 5/14ths and 9/14ths share.

Municipality	FY 2021	FY 2020	Municipality	FY 2021	FY 2020	Municipality	FY 2021	FY 2020
Abbeville	\$1,283	\$1,283	Coahoma	\$1,107	\$1,107	Golden	\$585	\$585
Aberdeen	\$4,873	\$4,873	Coffeeville	\$2,772	\$2,772	Goodman	\$4,158	\$4,158
Ackerman	\$4,624	\$4,624	Coldwater	\$5,136	\$5,136	Greenville	\$25,568	\$25,568
Algoma	\$1,770	\$1,770	Collins	\$7,920	\$7,920	Greenwood	\$13,202	\$13,202
Alligator	\$598	\$598	Columbia	\$6,538	\$6,538	Grenada	\$13,004	\$13,004
Amory	\$6,352	\$6,352	Columbus	\$22,003	\$22,003	Gulfport	\$41,948	\$41,948
Anguilla	\$2,223	\$2,223	Como	\$3,837	\$3,837	Gunnison	\$1,300	\$1,300
Arcola	\$1,015	\$1,015	Corinth	\$13,564	\$13,564	Guntown	\$6,119	\$6,119
Artesia	\$1,320	\$1,320	Courtland	\$1,533	\$1,533	Hatley	\$1,416	\$1,416
Ashland	\$1,743	\$1,743	Crawford	\$1,923	\$1,923	Hattiesburg	\$37,992	\$37,992
Baldwyn	\$3,102	\$3,102	Crenshaw	\$2,655	\$2,655	Hazlehurst	\$3,481	\$3,481
Bassfield	\$778	\$778	Crosby	\$974	\$974	Heidelberg	\$2,199	\$2,199
Batesville	\$6,946	\$6,946	Crowder	\$2,136	\$2,136	Hernando	\$13,995	\$13,995
Bay Springs	\$5,470	\$5,470	Cruger	\$1,158	\$1,158	Hickory	\$1,623	\$1,623
Bay St. Louis	\$9,198	\$9,198	Crystal Springs	\$4,380	\$4,380	Hickory Flat	\$1,841	\$1,841
Beaumont	\$2,912	\$2,912	D Iberville	\$6,458	\$6,458	Hollandale	\$7,599	\$7,599
Beauregard	\$958	\$958	D Lo	\$1,384	\$1,384	Holly Springs	\$7,647	\$7,647
Belmont	\$6,189	\$6,189	Decatur	\$5,638	\$5,638	Horn Lake	\$25,890	\$25,890
Belzoni	\$6,845	\$6,845	DeKalb	\$3,492	\$3,492	Houston	\$3,599	\$3,599
Benoit	\$1,371	\$1,371	Derma	\$3,075	\$3,075	Indianola	\$9,276	\$9,276
Bentonia	\$1,293	\$1,293	Doddsville	\$288	\$288	Inverness	\$2,993	\$2,993
Beulah	\$1,001	\$1,001	Drew	\$5,661	\$5,661	Isola	\$2,184	\$2,184
Big Creek	\$462	\$462	Duck Hill	\$2,242	\$2,242	Itta Bena	\$6,019	\$6,019
Biloxi	\$29,990	\$29,990	Dumas	\$1,439	\$1,439	luka	\$3,008	\$3,008
Blue Mountain	\$2,818	\$2,818	Duncan	\$1,216	\$1,216	Jackson	\$46,884	\$46,884
Blue Springs	\$684	\$684	Durant	\$8,019	\$8,019	Jonestown	\$3,813	\$3,813
Bolton	\$1,488	\$1,488	Ecru	\$2,685	\$2,685	Jumpertown	\$1,470	\$1,470
Booneville	\$8,684	\$8,684	Eden	\$303	\$303	Kilmichael	\$2,141	\$2,141
Boyle	\$1,869	\$1,869	Edwards	\$2,714	\$2,714	Kosciusko	\$6,889	\$6,889
Brandon	\$18,846	\$18,846	Ellisville	\$3,306	\$3,306	Kossuth	\$627	\$627
Braxton	\$560	\$560	Enterprise	\$1,611	\$1,611	Lake	\$992	\$992
Brookhaven	\$11,647	\$11,647	Ethel	\$1,254	\$1,254	Lambert	\$4,914	\$4,914
Brooksville	\$3,669	\$3,669	Eupora	\$6,728	\$6,728	Laurel	\$13,780	\$13,780
Bruce	\$5,817	\$5,817	Falcon	\$501	\$501	Leakesville	\$2,750	\$2,750
Bude	\$3,255	\$3,255	Falkner	\$1,574	\$1,574	Learned	\$247	\$247
Burnsville	\$2,867	\$2,867	Farmington	\$6,558	\$6,558	Leland	\$3,331	\$3,331
Byhalia	\$3,987	\$3,987	Fayette	\$4,943	\$4,943	Lena	\$444	\$444
Byram	\$6,385	\$6,385	Flora	\$5,540	\$5,540	Lexington	\$5,193	\$5,193
Caledonia	\$3,123	\$3,123	Florence	\$3,595	\$3,595	Liberty	\$2,230	\$2,230
Calhoun City	\$5,322	\$5,322	Flowood	\$6,792	\$6,792	Long Beach	\$10,070	\$10,070
Canton	\$11,451	\$11,451	Forest	\$5,646	\$5,646	Louin	\$848	\$848
Carrollton	\$582	\$582	French Camp	\$533	\$533	Louise	\$609	\$609
Carthage	\$4,724	\$4,724	Friars Point	\$3,525	\$3,525	Louisville	\$6,586	\$6,586
Cary	\$959	\$959	Fulton	\$3,934	\$3,934	Lucedale	\$8,952	\$8,952
Centreville	\$5,157	\$5,157	Gattman	\$264	\$264	Lula	\$875	\$875
Charleston	\$6,579	\$6,579	Gautier	\$14,965	\$14,965	Lumberton	\$6,387	\$6,387
Chunky	\$998	\$998	Georgetown	\$840	\$840	Lyon	\$1,028	\$1,028
Clarksdale	\$15,596	\$15,596	Glen	\$1,236	\$1,236	Maben	\$2,667	\$2,667
Cleveland	\$9,938	\$9,938	Glendora	\$453	\$453	Macon	\$8,304	\$8,304
Clinton	\$14,014	\$14,014	Gloster	\$2,940	\$2,940	Madison	\$20,968	\$20,968
114					Mississip	pi Department of Revenue A	nnual Report Fi	iscal Year 2021

# Petroleum Tax Distributions to Municipalities From The Municipal Aid Fund

The municipal aid fund receives gasoline and special fuel taxes from the 5/14ths and 9/14ths share.

Municipality	FY 2021	FY 2020	Municipality	FY 2021	FY 2020	Municipality	FY 2021	FY 2020
Magee	\$4,378	\$4,378	Philadelphia	\$7,427	\$7,427	Soso	\$1,148	\$1,148
Magnolia	\$7,260	\$7,260	Picayune	\$10,125	\$10,125	Southaven	\$48,652	\$48,652
Mantachie	\$3,504	\$3,504	Pickens	\$3,471	\$3,471	Starkville	\$23,727	\$23,727
Mantee	\$711	\$711	Pittsboro	\$606	\$606	State Line	\$1,730	\$1,730
Marietta	\$784	\$784	Plantersville	\$3,393	\$3,393	Stonewall	\$3,332	\$3,332
Marion	\$4,160	\$4,160	Polkville	\$2,499	\$2,499	Sturgis	\$778	\$778
Marks	\$5,205	\$5,205	Pontotoc	\$5,236	\$5,236	Summit	\$5,115	\$5,115
Mathiston	\$2,138	\$2,138	Pope	\$645	\$645	Sumner	\$948	\$948
Mayersville	\$1,675	\$1,675	Poplarville	\$8,682	\$8,682	Sumrall	\$4,352	\$4,352
McComb	\$11,904	\$11,904	Port Gibson	\$4,799	\$4,799	Sunflower	\$3,405	\$3,405
McCool	\$405	\$405	Potts Camp	\$1,602	\$1,602	Sylvarena	\$336	\$336
McLain	\$1,351	\$1,351	Prentiss	\$3,311	\$3,311	Taylor	\$986	\$986
Meadville	\$1,375	\$1,375	Puckett	\$928	\$928	Taylorsville	\$4,059	\$4,059
Mendenhall	\$7,669	\$7,669	Purvis	\$6,661	\$6,661	Tchula	\$6,288	\$6,288
Meridian	\$30,584	\$30,584	Quitman	\$7,114	\$7,114	Terry	\$2,790	\$2,790
Merigold	\$1,262	\$1,262	Raleigh	\$4,386	\$4,386	Thaxton	\$1,929	\$1,929
Metcalfe	\$3,001	\$3,001	Raymond	\$5,074	\$5,074	Tishomingo	\$1,038	\$1,038
Mize	\$1,020	\$1,020	Renova	\$1,921	\$1,921	Toccopola	\$738	\$738
Monticello	\$4,811	\$4,811	Richland	\$6,001	\$6,001	Tremont	\$1,424	\$1,424
Montrose	\$429	\$429	Richton	\$3,271	\$3,271	Tunica	\$3,154	\$3,154
Moorhead	\$7,065	\$7,065	Ridgeland	\$20,879	\$20,879	Tupelo	\$29,995	\$29,995
Morgan City	\$749	\$749	Rienzi	\$951	\$951	Tutwiler	\$3,304	\$3,304
Morgan City	\$3,439	\$3,439	Ripley	\$5,359	\$5,359	Tylertown	\$4,928	\$3,304 \$4,928
Morton Moss Point	\$11,042	\$11,042	Rolling Fork	\$6,563	\$6,563	Union	\$6,088	\$6,088
			_					
Mound Bayou Mt. Olive	\$4,407	\$4,407 \$3,007	Rosedale	\$5,385 \$1,522	\$5,385 \$1,522	Utica	\$2,153 \$2,248	\$2,153 \$2,248
	\$3,007		Roxie	\$1,522	\$1,522	Vaiden	\$2,248	\$2,248
Myrtle	\$1,470	\$1,470	Ruleville	\$2,611	\$2,611	Vardaman	\$3,948	\$3,948
Natchez	\$13,712	\$13,712	Sallis	\$402	\$402	Verona	\$2,610	\$2,610
Nettleton	\$5,852	\$5,852	Saltillo	\$4,126	\$4,126	Vicksburg	\$20,713	\$20,713
New Albany	\$7,478	\$7,478	Sandersville	\$2,056	\$2,056	Walls	\$3,559	\$3,559
New Augusta	\$1,972	\$1,972	Sardis	\$5,109	\$5,109	Walnut	\$2,361	\$2,361
New Hebron	\$1,369	\$1,369	Satartia	\$162	\$162	Walnut Grove	\$5,733	\$5,733
New Houlka	1917.08	1917.08	Schlater	\$911	\$911	Walthall	\$441	\$441
Newton	\$3,350	\$3,350	Scooba	\$2,196	\$2,196	Water Valley	\$3,369	\$3,369
No. Carrollton	\$1,449	\$1,449	Sebastopol	\$833	\$833	Waveland	\$6,392	\$6,392
Noxapater	\$1,446	\$1,446	Seminary	\$962	\$962	Waynesboro	\$5,009	\$5,009
Oakland	\$1,614	\$1,614	Senatobia	\$8,110	\$8,110	Webb	\$1,695	\$1,695
Ocean Springs	\$14,054	\$14,054	Shannon	\$5,149	\$5,149	Weir	\$1,406	\$1,406
Okolona	\$8,244	\$8,244	Shaw	\$5,612	\$5,612	Wesson	\$5,656	\$5,656
Olive Branch	\$33,258	\$33,258	Shelby	\$6,408	\$6,408	West	\$555	\$555
Osyka	\$1,320	\$1,320	Sherman	\$1,949	\$1,949	West Point	\$11,231	\$11,231
Oxford	\$18,789	\$18,789	Shubuta	\$1,351	\$1,351	Wiggins	\$4,360	\$4,360
Pace	\$788	\$788	Shuqualak	\$1,503	\$1,503	Winona	\$5,009	\$5,009
Pachuta	\$799	\$799	Sidon	\$1,495	\$1,495	Winstonville	\$549	\$549
Paden	\$355	\$355	Silver City	\$1,032	\$1,032	Woodland	\$383	\$383
Pascagoula	\$18,043	\$18,043	Silver Creek	\$643	\$643	Woodville	\$3,357	\$3,357
Pass Christian	\$3,140	\$3,140	Slate Springs	\$330	\$330	Yazoo City	\$9,901	\$9,901
Pearl	\$21,786	\$21,786	Sledge	\$1,635	\$1,635			
Pelahatchie	\$3,919	\$3,919	Smithville	\$2,767	\$2,767			
Petal Mississippi Departm	\$8,423 ent of Revenue	\$8,423 Annual Report	Snow Lake Shores Fiscal Year 2021	\$977	\$977	Total	\$1,598,864	\$1,598,864 115

## **Petroleum Tax Distributions to Counties**

#### Fiscal Year 2021

#### Fiscal Year 2020

County	County Share	Surplus	Total	County Share	Surplus	Total
	Percentage of \$190,000			Percentage of \$190,000		
Adams	\$183,091	\$305,614	\$488,705	\$183,091	\$322,731	\$505,822
Alcorn	\$181,152	\$308,165	\$489,317	\$181,152	\$325,425	\$506,576
Amite	\$188,865	\$298,616	\$487,481	\$188,865	\$315,341	\$504,206
Attala	\$185,956	\$319,697	\$505,652	\$185,956	\$337,602	\$523,557
Benton	\$189,162	\$220,887	\$410,049 \$574,272	\$189,162	\$233,258	\$422,420
Bolivar Calhoun	\$180,984 \$186,740	\$393,288 \$275,960	\$574,272 \$462,700	\$180,984 \$186,740	\$415,315 \$291,416	\$596,299 \$478,156
Carroll	\$189,214	\$275,900 \$270,551	\$459,765	\$189,214	\$285,703	\$474,918
Chickasaw	\$186,025	\$270,331 \$266,792	\$452,818	\$186,025	\$281,734	\$467,760
Choctaw	\$188,763	\$200,772	\$411,366	\$188,763	\$235,071	\$423,834
Claiborne	\$189,119	\$239,598	\$428,717	\$189,119	\$253,017	\$442,136
Clarke	\$187,391	\$302,253	\$489,644	\$187,391	\$319,182	\$506,572
Clay	\$183,640	\$258,797	\$442,437	\$183,640	\$273,292	\$456,931
Coahoma	\$180,600	\$304,198	\$484,799	\$180,600	\$321,236	\$501,836
Copiah	\$184,942	\$358,963	\$543,904	\$184,942	\$379,067	\$564,009
Covington	\$187,816	\$256,197	\$444,014	\$187,816	\$270,546	\$458,363
Desoto	\$120,372	\$711,565	\$831,937	\$120,372	\$751,418	\$871,790
Forrest	\$170,705	\$439,709	\$610,413	\$170,705	\$464,336	\$635,040
Franklin	\$188,870	\$250,053	\$438,923	\$188,870	\$264,058	\$452,927
George	\$188,356	\$278,447	\$466,802	\$188,356	\$294,042	\$482,397
Greene	\$189,076	\$299,155	\$488,231	\$189,076	\$315,910	\$504,986
Grenada	\$182,636	\$265,153	\$447,789	\$182,636	\$280,004	\$462,640
Hancock	\$181,172	\$344,229	\$525,401	\$181,172	\$363,508	\$544,680
Harrison	\$154,816	\$811,753	\$966,568	\$154,816	\$857,217	\$1,012,033
Hinds	\$163,112	\$1,052,159	\$1,215,271	\$163,112	\$1,111,088	\$1,274,200
Holmes	\$185,193	\$322,847	\$508,040	\$185,193	\$340,929	\$526,122
Humphreys	\$188,040	\$225,254	\$413,294	\$188,040	\$237,870	\$425,910
Issaquena	\$189,692	\$199,260	\$388,952	\$189,692	\$210,420	\$400,112
Itawamba	\$186,867	\$291,714	\$478,581	\$186,867	\$308,052	\$494,919
Jackson	\$162,959	\$692,836	\$855,795	\$162,959	\$731,640	\$894,599
Jasper	\$188,357	\$300,258	\$488,615	\$188,357	\$317,074	\$505,431
Jefferson	\$189,092	\$240,156	\$429,248	\$189,092	\$253,607	\$442,699
Jefferson Davis	\$189,249	\$232,998	\$422,247	\$189,249	\$246,047	\$435,296
Jones	\$182,460	\$462,460	\$644,921	\$182,460	\$488,362	\$670,822
Kemper	\$189,052	\$297,386	\$486,438	\$189,052	\$314,042	\$503,094
Lafayette	\$178,943	\$386,164	\$565,107	\$178,943	\$407,792	\$586,735
Lamar	\$184,013	\$385,514	\$569,528	\$184,013	\$407,106	\$591,119
Lauderdale	\$176,679	\$503,293	\$679,972	\$176,679	\$531,481	\$708,160
Lawrence	\$188,747	\$238,775	\$427,522	\$188,747	\$252,149	\$440,895
Leake	\$186,433	\$302,906	\$489,339	\$186,433	\$319,870	\$506,303
Lee	\$168,328	\$461,414	\$629,742	\$168,328	\$487,257	\$655,584
Leflore	\$181,982	\$331,408	\$513,390	\$181,982	\$349,970	\$531,951
Lincoln	\$183,730	\$338,119	\$521,848	\$183,730	\$357,056	\$540,786
Lowndes Madison	\$177,119 \$162,047	\$400,071 \$552,167	\$577,190 \$714,214	\$177,119 \$162,047	\$422,478 \$583,093	\$599,597 \$745,140
Marion	\$162,047	\$305,139	\$491,437	\$186,298	\$322,229	\$745,140 \$508,527
Marshall	\$186,298 \$184,643	\$368,975	\$553,618	\$184,643	\$389,641	\$574,283
Monroe	\$183,180	\$380,137	\$563,318	\$183,180	\$401,428	\$584,608
Montgomery	\$186,358	\$227,825	\$414,183	\$186,358	\$240,584	\$426,943
Neshoba	\$185,504	\$318,721	\$504,225	\$185,504	\$336,572	\$522,076
Newton	\$185,750	\$295,417	\$481,167	\$185,750	\$311,962	\$497,713
Noxubee	\$185,756	\$286,744	\$474,498	\$187,754	\$302,803	\$490,557
Oktibbeha	\$176,097	\$352,855	\$528,952	\$176,097	\$372,618	\$548,714
Panola	\$183,925	\$352,055	\$541,117	\$183,925	\$377,198	\$561,123
Pearl River	\$183,100	\$448,115	\$631,215	\$183,100	\$473,213	\$656,313
Perry	\$188,502	\$279,478	\$467,981	\$188,502	\$295,131	\$483,633
Pike	\$181,323	\$320,407	\$501,729	\$181,323	\$338,352	\$519,675
				Mississippi D		aug Annual Poport Fi

## **Petroleum Tax Distributions to Counties**

County	County Share	Surplus	Total	County Share	Surplus	Total
	Percentage of \$190,000			Percentage of \$190,000		
Pontotoc	\$185,765	\$305,273	\$491,038	\$185,765	\$322,371	\$508,135
Prentiss	\$183,593	\$274,281	\$457,874	\$183,593	\$289,643	\$473,236
Quitman	\$187,649	\$218,986	\$406,635	\$187,649	\$231,251	\$418,899
Rankin	\$160,546	\$709,359	\$869,905	\$160,546	\$749,088	\$909,634
Scott	\$184,527	\$322,027	\$506,555	\$184,527	\$340.063	\$524,591
Sharkey	\$188,210	\$213,927	\$402,137	\$188,210	\$225,908	\$414,118
Simpson	\$185,755	\$315,687	\$501,442	\$185,755	\$333,368	\$519,123
Smith	\$187,950	\$290,565	\$478,515	\$187,950	\$306,838	\$494,788
Stone	\$187,531	\$256,893	\$444,424	\$187,531	\$271,281	\$458,812
Sunflower	\$181,117	\$343,248	\$524,364	\$181,117	\$362,472	\$543,589
Tallahatchie	\$186,613	\$288,872	\$475,484	\$186,613	\$305,051	\$491,663
Tate	\$184,464	\$283,549	\$468,012	\$184,464	\$299,429	\$483,893
Tippah	\$185,461	\$273,234	\$458,695	\$185,461	\$288,537	\$473,998
Tishomingo	\$186,270	\$258,344	\$444,614	\$186,270	\$272,813	\$459,083
Tunica	\$189,421	\$236,795	\$426,216	\$189,421	\$250,057	\$439,478
Union	\$185,541	\$280,214	\$465,754	\$185,541	\$295,908	\$481,448
Walthall	\$189,095	\$241,351	\$430,446	\$189,095	\$254,868	\$443,963
Warren	\$179,563	\$382,066	\$561,629	\$179,563	\$403,465	\$583,028
Washington	\$176,559	\$416,399	\$592,958	\$176,559	\$439,720	\$616,279
Wayne	\$187,017	\$338,378	\$525,395	\$187,017	\$357,330	\$544,347
Webster	\$188,025	\$228,484	\$416,509	\$188,025	\$241,280	\$429,306
Wilkinson	\$188,443	\$278,164	\$466,607	\$188,443	\$293,743	\$482,186
Winston	\$186,005	\$293,295	\$479,299	\$186,005	\$309,722	\$495,726
Yalobusha	\$187,287	\$245,200	\$432,487	\$187,287	\$258,933	\$446,220
Yazoo	\$184,750	\$383,448	\$568,197	\$184,750	\$404,923	\$589,673
Total	\$14,981,137	\$27,838,447	\$42,819,584	\$14,981,137	\$29,397,605	\$44,378,742

#### Fiscal Year 2021

#### Fiscal Year 2020

#### This schedule is based on month of collection.

Section 27-5-101 sets forth the distribution of the taxes to the counties from gasoline and special fuels. The counties share is derived from the "base" rate of tax. For gasoline, the base tax is the first 7 cents per gallon, and for un-dyed diesel, the base rate is the first 10 cents per gallon. After specified transfers are made from the base tax collections, 5/14ths of the remainder is distributed to the counties. The law provides that a portion of the counties share is share is shared with the municipalities within that county.

The following is the distribution of 5/14ths between the counties:

1. Pay each county \$190,000 annually. The municipalities share is paid from the \$190,000 and is paid from the municipal aid fund.

2. Annually, the remainder is divided according to the following formula (This split is listed as "surplus" in the above chart):

- 1/3 share split evenly among all the counties;
- 1/3 share split based upon the population of each county;
- 1/3 share split based on the square miles of each county.

The 9/14ths share provides a monthly transfer of \$83,333.33 to the Municipal Aid Fund; 50% of the tax on gasoline collected in the three coastal counties is returned to those counties for Road Protection; amounts specified to retire the bond sinking funds; and the remainder for the benefit of the State Highway Fund.

The additional tax **is 11 cents** a gallon on gas and **8 cents a gallon** on diesel. The amount of tax collections from the first 2 cents per gallon of the additional tax is used exclusively for the construction, reconstruction and maintenance of highways or the payment of interest and principal on bonds. Of the remaining additional tax:

- $\bullet$  23 1/4% is for the State Aid Road Fund
- The remainder to the State Highway Fund

All motor fuels including gasoline, diesel, kerosene, fuel oil, compressed gas, natural gas and lubricating oil, are subject to Petroleum Excise Taxes. These taxes are collected from petroleum product distributors, interstate motor carriers, and persons using petroleum products.

The Gross Gallons, Exempt Sales, 2% Allowance, Net Taxable Gallons, Government Exemptions, and Tax Due (Total Tax) reflect the return totals for the return period. Collections reflects the total collected during the fiscal year.

### **Automotive Gasoline**

	Fiscal Ye	ear 2021	
Gross Gallons	4,311,593,134		
Exempt Sales	2,583,731,692	Government Exemption	\$1,629,796
Net Taxable Gallons	1,727,861,442		
2% Allowance (gal.)	34,557,230	Tax (including Penalty and Credit)	\$303,906,283
	Total Collections	\$304,808,806	

**Special Fuels** 

	Gallons	Tax	
Dyed Diesel & Kerosene	108,701,587	\$6,279,493	5.75 cents
Fuel Oil	2,388	\$137	5.75 cents
Undyed Diesel Fuel	647,163,691	\$116,878,835	18 cents (road use)
Jet Fuel	19,317,533	\$1,014,171	5.25 cents
Subtotal		\$124,172,636	
Government Exemptions		\$1,132,318	
Authorized Credits		\$706,376	
Total Tax		\$122,333,941	
Total Collections		\$122,732,210	

## Special Fuel Contractor's Direct Pay Permits

Fiscal Year 2021					
		Gallons	Tax		
	Dyed Diesel & Kerosene	828,878	\$47,661	5.75 cents	
	Fuel Oil	0	\$0	5.75 cents	
	Fuel Oil	997	\$122	12.25 cents	
	Undyed Diesel Fuel	669,908	\$120,583	18 cents (road use)	
	Dyed Diesel Fuel	981,832	\$120,275	12.25 cents	
	Total Tax		\$288,641		
	Total Collections		\$288,989		
Aviation Gasoline					
		Fiscal Year 202	1		
Gross Gallons	3,262,153				
Exempt Sales	1,669,251	Gover	nment Exemptio	n	\$3,117
Net Taxable Gall	ons 1,592,902				
2% Allowance (ga	l.) 31,857	Tax (i	ncluding Penalt	y and Credit)	\$96,790
	Total	Collections	\$80,011		

## **Environmental Protection Fee**

#### Fiscal Year 2021

Type of Fuel	Gallons	Fees
Auto Gasoline Gallons	1,689,865,708	\$6,759,463
Aviation Gasoline Gallons	10,113,669	\$40,455
Diesel & Kerosene Gallons	756,546,557	\$3,026,186
Fuel Oil Gallons	20,701,151	\$82,805
Jet Fuel Gallons	19,120,399	\$76,482
Total Tax		\$9,985,390

Section 49-17-407 (2a) & (2b) imposes an additional fee of 4/10ths of 1 cent on gasoline and special fuel for the support of the MS Groundwater Trust Fund. The law provides that when the balance in the Trust Fund exceeds \$10 million, then the fee is deposited into the State Highway Fund until the balance in the MS Groundwater Trust Fund falls below \$6 million.

## **Compressed Gas**

Fiscal Year 2021				
	Gallons	Tax		
Compressed Gas	132,333,279	\$463,166	.35 cents	
Highway Use Compressed Gas	44,840	\$7,511	16.75 cents	
Natural Gas	2,786,289	\$501,532	18 cents (road use)	
Subtotal		\$972,209		
Government Exemptions		\$282		
Total Tax		\$971,480		
Compressed Gas Decal Fees		\$46,134		
Total Collections		\$964,658		

## Natural Gas, Compressed Gas & Locomotive Fuel Collections

	Fiscal Year 2021		
	Quantity	Tax	
Natural Gas	24,247,468	\$727,424	3 cents per MCF
Natural Gas	943,866	\$113,264	12 cents per MCF
Compressed Gas	470,304	\$2,352	1/2 cents per MCF
Compressed Gas	54,652	\$1,093	2 cents per MCF
Locomotive Fuel	21,852,399	\$163,893	3/4 cents per gallon
Total Tax		\$1,008,026	

**Total Collections** 

\$1,007,983

## Crankcase Lubricating Oil (Motor Oil)

#### Fiscal Year 2021

The tax on lubricating oil is 2 cents per quart, or 8 cents	Net Taxable Gallons	10,023,610
per gallon. The revenue is designated for the State		
Highway Fund to construct or reconstruct highways under	Tax	\$801,889
the Four Lane Highway Program Section 27-57-1 & 37	Total Collections	\$783,985

## Seawall Tax Collections

Section 65-33-47 imposes an additional tax on gasoline in Harrison, Hancock and Jackson Counties for the support and maintenance of the Seawall. The tax is 3 cents per gallon and is only imposed on gasoline.

Fiscal Year 2021					
	Gallons	Tax			
Harrison County	108,900,937	\$3,266,183			
Jackson County	73,740,666	\$2,212,220			
Hancock County	22,398,782	\$671,448			
Total Tax		\$6,149,851			
Total Collections		\$6,147,146			

## International Fuel Tax Agreement (IFTA)

#### Fiscal Year 2021

Mississippi Fuel Purchases by	A - Taxable Fuel	B - Tax Paid Fuel	Net Tax Fuel Gallons	*Excess MS Excise Tax
Mississippi Based Carriers	(Gallons used in MS)	(Gallons purchased in MS)	(A - B)	(interest included)
Diesel / Gasoline / CNG	77,998,984	99,745,028	(21,746,044)	(\$3,914,439)

IFTA Non Clearinghouse payments	\$10,527
---------------------------------	----------

IFTA Clearinghouse payments	\$8,654,354
-----------------------------	-------------

\* Excess MS Excise Tax is used to make IFTA Clearinghouse payments.

IFTA is a compact of the 48 contiguous States, the IRS, the 10 Canadian provinces, and the federal government of Canada.

A motor carrier licensed under IFTA reports to its home state all miles traveled in all jurisdictions, total fuel consumed, and the total fuel purchased. IFTA apportions tax collections among the states based on miles traveled and the fuel used by carriers within each state according to each state's tax rates.

The DOR collects the taxes from Mississippi based licensees on behalf of all member jurisdictions and makes a payment to IFTA for taxes collected for those jurisdictions. Likewise, the DOR receives payments from other states who collect Mississippi taxes from their licensees.

Mississippi is a payout state. That means carriers purchase more fuel in the State than they consume and why the amount "collected" is a negative. The offset to the payout is the amounts collected in the other fuel categories: Automotive, Special Fuels, Compressed Gas, and Natural Gas, Compressed Gas & Locomotive Fuels.

## **Taxpayer Service Offices**

The taxpayer service offices of the Mississippi Department of Revenue provide a physical location to accommodate the public with assistance including: tax registration, payment of taxes, IFTA/IRP registration renewals, tax guidance, and meeting with DOR personnel. MSDOR recommends you streamline all of your service needs through the Taxpayer Access Point (TAP) located on our web page at www.dor.ms.gov, but we continue to maintain our physical locations to bridge service gaps and better serve our citizens.

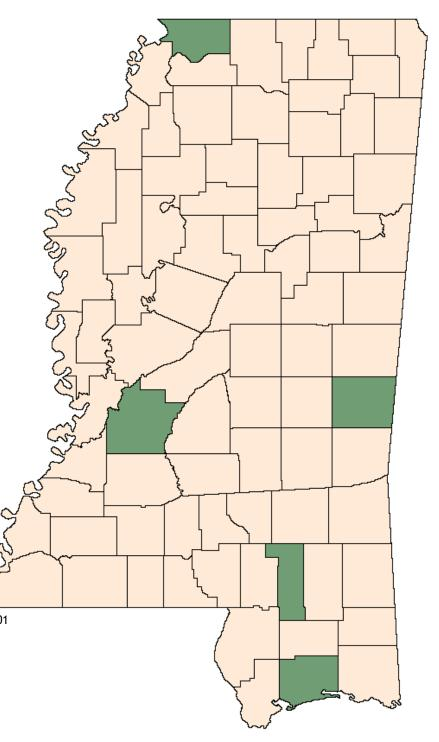
Hernando Office Mailing Address: 2631 McIngvale Road, Suite 116 Hernando, MS 38632 Physical Address: 2631 McIngvale Road, Suite 116 Hernando, MS 38632 Phone: (662)449-5150 Fax: (662)449-5163

Meridian Office Mailing Address: P.O.Box 5794 Meridian, MS 39302 Physical Address: 900A Highway 19 South Meridian, MS 39301 Phone: (601)483-2273 Fax: (601)693-2473

Clinton Office Mailing Address: P.O.Box 1033 Jackson, MS 39215-1033 Physical Address: 500 Clinton Center Drive Clinton, MS 39056 Phone: (601)923-7300 Fax: (601)923-7318

Hattiesburg Office Mailing Address: P.O.Box 1709 Hattiesburg, MS 39403-1709 Physical Address: 17 JM Tatum Industrial Dr. Ste 2 Hattiesburg, MS 39401 Phone: (601)545-1261 Fax: (601)584-4051

Gulf Coast Office Mailing Address: 1141 Bayview Avenue., Ste 400 Biloxi, MS 39530-1601 Physical Address: 1141 Bayview Avenue., Ste 400 Biloxi, MS 39530-1601 Phone: (228)436-0554 Fax: (228)436-0964



# **Privilege Taxes and Titles**

Privilege Tax Disbursements	page 124
Organizations Receiving Payments	page 124
Registrations Issued by the Counties	page 126
Vehicle Registrations by County	page 127
Vehicle Fees and Tax Receipts	page 128
Additional Privilege Tax	page 129
Titles	page 129

## Privilege Tax Disbursements FY2021

#### Disbursements

Department of Transportation Four Lane Highway Project	\$63,258,835 \$19,425,777
Highway Department Hybrid/Electric	\$1,087,348
State Aid Roads Hybrid/Electric	\$203,897
Counties	\$32,301,695
Road Protection - Coast Counties	\$11,090
General Fund	\$13,262,073
Mississippi Department Of Revenue	\$152,153
Mississippi Burn Center	\$1,073,355
Mississippi Dept Of Archives And History	\$690,392
Mississippi Trauma Care Fund	\$12,647,624
Organizations For Specialty Plates	\$7,185,280
Mailing Expenses	\$1,041,207

**Total Disbursements** 

Beginning in fiscal year 2018, the reports for Privilege Tax have changed to reflect reporting from the MS Automated Registration Vehicle Information Network (MARVIN). The interstate and intrastate receipts will be reported for collection months within the fiscal year, with the exception of Additional Privilege by County, will be based on transfer (disbursement) month.

Motor Vehicle Privilege Tax processing operates on a three month cycle: registration month, collection month and diversion month. This section reports values for the collection month in the fiscal year and registration statistics for the respective months beginning in June preceding the fiscal year.

### Organizations Receiving Payments from Specialty License Plates Total: \$7,185,280

\$152,340,726

Organization	Amount	Organization	Amount
4-H Foundation of MS	\$3,792	Ducks Unlimited	\$60,792
Afghanistan Veteran	\$15,936	Dynamic Dyslexia Design (3-D School)	\$11,160
Alpha Kappa Alpha Sorority	\$10,200	East Central Attendance Center	\$10,752
Andrew Jackson Boy Scouts of America	\$8,880	Education Advancement Fund	\$32,592
Animal Care Fund	\$71,875	Electric Power Associations of Mississippi Foundation	\$71,880
Athletic Commission Fund	\$3,600	Enterprise School District	\$2,592
Baptist Memorial Hospital DeSoto	\$21,846	Fannie Lou Hamer Cancer Foundation	\$38,664
Barnett Reservoir Foundation	\$29,088	Forestry Association	\$22,224
Bayou Bengal Booster Club of MS	\$129,668	Friends of Children's Hospital	\$400,994
Bicycle Advocacy Group of Mississippi	\$16,752	Gentry High School	\$240
Biloxi Public School District	\$19,896	George County School District	\$4,176
Blues Heritage Fund	\$27,936	Germantown High School	\$5,832
Board of Contractors Fund	\$8,688	Gold Star Air Force	\$168
Booneville School District	\$2,808	Gold Star Army	\$624
Bronze Star	\$17,064	Gold Star Marines	\$504
Bronze Star Disabled	\$672	Grand Lodge of MS	\$32,808
Catch-A-Dream Foundation	\$9,720	Gulf Coast Regional Tourism Partnership	\$15,456
Central MS Down Syndrome Society	\$8,304	Gulfport School District	\$11,472
Central MS Steel Magnolia Affiliate of the		Habitat for Humanity	\$35,464
Susan Komen Breast Cancer Foundation	\$48	Hattiesburg Public School District Foundation	\$5,160
Children's Advocacy Centers of MS	\$5,616	Honoring Veterans	\$20,688
Choose Life	\$144,648	Infinity Science Center, Inc	\$247,632
City of Natchez	\$7,392	Institute for Marine Mammal Studies	\$97,416
Coastal Conservation Association	\$20,592	Iraq Veteran	\$34,488
Columbia School District	\$4,584	Jackson Alumni Chapter of Kappa Alpha Psi Fraternity, Inc.	\$13,584
Combat Veteran Air Force	\$870	Jackson County Animal Shelter	\$7,296
Combat Veteran Army	\$5,760	Jackson Zoological Society, Inc.	\$5,952
Combat Veteran Marine	\$1,020	John L. Webb Grand High Court,	
Combat Veteran Navy	\$1,290	Heroines of Jericho, Prince Hall Affiliated	\$6,672
Commision for Volunteer Services Fund	\$1,375	Knights of Columbus of MS	\$5,112
Defense of Freedom Medal	\$48	Lafayette Endowment Fund for Education	\$9,408
Delta Waterfowl	\$18,048	Lanier High School National Alumni Association	\$15,024
Dept of Education - Support Teachers Fund	\$48,720	Laurel School District	\$2,232
Diabetic Family Member/Diabetes Foundation of MS, Inc.	\$2,400	Law Enforcement and Fire Fighters Death Benefit Trust	\$24,888
Dixie National Rodeo	\$1,176	Le Bonheur Foundation	\$34,584

# Privilege Tax Disbursements FY2021

#### Organizations Receiving Payments from Specialty License Plates (continued from previous page)

Organization	Amount	Organization	Amount
Madison Central Booster Club	\$5,016	Ridgeland School District	\$1,824
Meridian Public Schools	\$504	Rotary District	\$3,168
Methodist Healthcare Foundation	\$21,846	Seafood Fund	\$22,640
Mississippi Band of Choctaw Indians	\$3,912	Soil & Water Conservation Fund	\$10,300
MS Academy of Family Physicians Foundation	\$9,888	Sons of Confederate Veterans	\$18,624
MS Afterschool Alliance	\$456	South Panola School District	\$5,448
MS Alpha Network Education &		St. Jude Children's Hospital	\$103,080
Leadership Foundation Inc.	\$9,648	St. Martin High School	\$11,688
MS Blood Service	\$4,464	St. Patrick High School	\$4,632
MS Cattlemen's Fund	\$45,480	Starkville Oktibbeha Football Booster Club	\$4,872
MS Children's Museum	\$11,660	State Veteran Affairs Board (Memorial	
MS Dental Hygienist Association	\$12,600	Cemetery and Nursing Home)	\$2,880
MS Emergency Services Assn	\$35,352	Stennis Flag	\$37,392
MS Farm Bureau Foundation and Relief Fund, Inc	\$83,928	Stone County School District	\$5,088
MS Firefighters Association Fund	\$96,197	Sunflower Consolidated School	
MS Golf Association	\$9,720	Preservation Commission, Inc	\$32,376
MS Highway Retired Troopers Association	\$7,200	Susan G Komen Breast Cancer Foundation	
MS Law Enforcement Officers Association	\$36,984	National Chapter	\$151,776
MS Loggers Association Inc.	\$15,888	Together Enhancing Autism Awareness in MS	\$55,392
MS Moto Step	\$8,496	Tupelo Elvis Presley Fan Club	\$41,904
MS Organ Recovery Agency	\$17,256	Tupelo Public Schools	\$8,376
MS Public Broadcasting	\$20,424	Universities & Colleges	\$2,073,906
MS Realtor's Disaster Relief	\$37,728	University of Mississippi (Amiie Ewing	
MS State Equine Association	\$20,712	School of Pharmacy Memorial Endowment Fund)	\$7,776
MS State Natl Turkey Federation	\$36,552	University of MS Medical Center for	
MS Tennis Association	\$10,320	fund 70x2020 Colorectal Cancer Screening	\$8,040
MS Toughest Kids Foundation	\$8,088	Vancleave Home Run Club	\$9,288
MS Wildlife Federation	\$19,128	Veteran Affairs Board Gold Star Fund	\$384
MS Wing of the Civil Air Patrol	\$936	Veteran Affairs Board Iraq Veterans Fund	\$14,136
MS Youth Soccer Association	\$4,776	Veteran Affairs Board Vietnam Veterans Fund	\$9,309
MW Stringer Grand Lodge,		Veteran Air Force	\$6,300
Free and Accepted Masons Prince Hall Affiliated	\$29,064	Veteran Air Force Motorcycle	\$600
National Rifle Association	\$12,120	Veteran Army	\$24,000
Navy-Marine Corps Relief Society	\$30,480	Veteran Army Motorcycle	\$1,770
North MS Affiliate of the		Veteran Coast Guard	\$330
Susan G Komen Breast Cancer Foundation	\$48	Veteran Coast Guard Motorcycle	\$90
Nurses Foundation	\$553,696	Veteran Marine	\$4,140
Oak Grove High School Parent Teacher Association	\$6,984	Veteran Marine Motorcycle	\$480
Ocean Springs Athletic Fund	\$30,096	Veteran Motorcycle Renewal	\$6,210
Ole Miss (Welcome Home)	\$16,920	Veteran Navy	\$7,350
Olive Branch High School	\$1,464	Veteran Navy Motorcycle	\$510
Omega Psi Phi Fraternity	\$17,856	Veteran Renewal	\$193,080
Oxford Alumnae Chapter of Delta Sigma Theta	\$44,064	Veterans Affairs Board Care Afghanistan Veteran Fund	\$6,720
Oxford School District	\$19,368	Veterans Affairs Board Care Honoring Veterans Fund	\$7,704
Pearl School District	\$7,536	Veteran's Nursing Home Fund	\$99,384
Petal School District	\$16,536	Vietnam Veteran	\$26,883
Phi Beta Sigma Fraternity	\$9,576	West Jones High School Band Program	\$2,184
Police Athletic League of Gulfport Inc.	\$600	West Jones High School Basketball Team	\$2,184
Professional Firefighters Association of Mississippi	\$63,480	West Lauderdale Touch Down Club	\$5,786
Professional Hair Designers	\$22,704	Wildlife Enforcement Officers' Association	\$564,680
Race Plate Marketing, LLC	\$115,131	Wildlife Heritage Fund	\$20,952
Rankin County School District	\$3,432	Zeta Phi Beta Sorority	\$4,488

# Registrations (License Plates and/or Decals) Issued by Mississippi Counties Fiscal Year 2021

Motorcycles	49,707
Regular Passenger	1,525,814
Pickups	539,899
Trailers	253,241
Specialty Plates	694,568
Total County Issued Tags	3,063,229

## Specialty, Military, University or Personalized Plates Issued Total: 694,568

Afghankar Veteran         927         Hatzing Ingrard         206         Oinega Pi Pi No         37           AKA         1.785         Hearing Ingrard         329         Ortrof Shool Dutrict         36           AKA         1.785         Hearing Ingrard         329         Ortrof Shool Dutrict         36           AMA         1.975         Hearing Ingrard         329         Point Ingrow         1.97           Amaturi Aglob         300         Hearing Ingrard         329         Point Ingrard         36           Anstruct Aglob         301         Honoring Veteran         1.96         Prilession Thansacy         33           Bi Ot Doperty Carriers 10.00 LIS         95,356         Instructure of Marines Amanal Studies         2.538         Profession Thansacy         33           Bi Ot Doperty Carriers 10.00 LIS         95,356         Instructure of Marines Amanal Studies         2.33         Profession Thansacy         33           Bi Ot Contractors         301         Karpin School Source         1.28         Profession Thansacy         35           Bi Ot Contractors         301         Karpin School Source         1.28         Pointer School Source         1.75           Bi Ot Contractors         301         Karpine School Source         1.76         P	4-H Club Foundation	155	Gulfport Police	22	Oak Grove High School	292
Afghankar Veteran         927         Hatzing Ingrard         206         Oinega Pi Pi No         37           AKA         1.785         Hearing Ingrard         329         Ortrof Shool Dutrict         36           AKA         1.785         Hearing Ingrard         329         Ortrof Shool Dutrict         36           AMA         1.975         Hearing Ingrard         329         Point Ingrow         1.97           Amaturi Aglob         300         Hearing Ingrard         329         Point Ingrard         36           Anstruct Aglob         301         Honoring Veteran         1.96         Prilession Thansacy         33           Bi Ot Doperty Carriers 10.00 LIS         95,356         Instructure of Marines Amanal Studies         2.538         Profession Thansacy         33           Bi Ot Doperty Carriers 10.00 LIS         95,356         Instructure of Marines Amanal Studies         2.33         Profession Thansacy         33           Bi Ot Contractors         301         Karpin School Source         1.28         Profession Thansacy         35           Bi Ot Contractors         301         Karpin School Source         1.28         Pointer School Source         1.75           Bi Ot Contractors         301         Karpine School Source         1.76         P	Active Forces Reserves	772	Gulfport School District	472	Ocean Springs Atheletic Association	1,266
Ark         1/2         Control School Dutrict         1/2         Control School Dutrict         1/2           Alpha Phi Alpha         3/7         Hernises of Jurchio         2/2         Pearl Keer Yalay         1/2/2           Antabur Rado         3/0         Heronises of Jurchio         2/2         Pearl Keer Yalay         1/2/2           Antabur Rado         3/0         Heronises of Jurchio         2/2         Pearl Keer Yalay         1/2/2           Antabur Rado         3/0         Heronises (Vertrains)         1/0         Pearl Keer Yalay         1/2/2           Antabur Avarenness         2/3/3         Instruct for Antre Namana Studies         2/5/0         Professional Hirs Pesithers         2/6/3           Brad of Chocctaws         3/1         Instruct for Antre Namana Studies         2/5/0         Professional Hirs Pesithers         2/6/3           Brad of Chocctaws         3/1         Instruct for Antre Nama Studies         2/6/3         Professional Hirs Pesithers         2/6/3           Brad of Chocctaws         3/1         Karpte Stando         1/6         0/6/4         3/7           Brad of Chocctaws         3/1         Karpte Stando         1/6         0/6/4         3/7           Brad of Chocctaws         3/1         Karpte Feando         1/6	Afghanistan Veteran	927	•		1 3	59
AA         1,785         Henner         599         Decision School District         801           Anateur Radio         800         Historic Natcher         305         Peatl School District         303           Anateur Radio         800         Historica         305         Peatl School District         303           Annetance Legion         7         Honoring Fallen Officers         1,046         Peatl School District         303           Antaue         2,835         Honoring Fallen Officers         1,046         Peatl School District         303           Antau Doschy Carries 10,000 LBS         59,56         Honoring Fallen Officers         2,858         Professional Table Disgress, Inc.         70           Blay Cle Advocacy         702         Jackson Zoo         200         Purplessional Table Disgress, Inc.         70           Blay Cle Advocacy         702         Jackson Zoo         200         Purplessional Table Disgress, Inc.         70           Blay Cle Advocacy         702         Jackson Zoo         200         Purplessional Table Disgress, Inc.         70           Blay Cle Advocacy         702         Jackson Zoo         200         Purplessional Table Disgress, Inc.         70           Blay Cle Advocacy         702         Jackson Zoo	-	368	-			734
Apha Pin Alpha         397         Hencine J archive         220         Pearl Rev <sup>-</sup> Nethers           Annteur Radio         800         Historic Nucleive         307         Pearl Rev <sup>-</sup> Nethers         3,12           Anthulance         486         Historic Nucleive         107         Pearl School District         30           Anterian Legion         7         Honoring Vaterant         1,36         Philes Signa         33           Lill Property Carties 10,000 LDS         83,37         Frag Veterant         2,03         Professional Hard Designers, Inc.         90           Bload Indians         810         Kappa Alpha Pist         550         Radio Carthy School District         14           Bload Indians         810         Kappa Alpha Pist         550         Radio Carthy School District         159           Bload Indians         810         Kappa Alpha Pist         550         Radio Carthy School District         19           Bload Indians         810         Kappa Alpha Pist         150         Radio Carthy School District         19           Bload Indians         810         Kappa Alpha Pist         150         Radio Carthy Alpha Pist         150           Bload Indians         810         Kappa Here High School District         14         140					5	804
methodance         800         Historic Nachez         305         Pent School District         323           Ambulance         46         Historical         107         Pent School District         323           Antique         28,83         Honoring Fallen Officers         1,946         Pent School District         33           Aution Avereness         2,311         I Core for Arinnals         2,880         Professional Pharmacy         33           Aution Avereness         2,311         I Core for Arinnals         2,880         Professional Pharmacy         33           Biolo Indians         810         Aution Avereness         2,311         Penter School District         14           Biolo Indians         810         Appa Agina Pa'i         550         Rashin Connty School District         14           Biard F Controls         313         Keingtt of Columbus MS         202         Aritro Arcenes         6,71           Board Milli School District         313         Keingtt of Columbus MS         202         Aritro Arcenes         7,73           Board Milli School District         313         Keingtt of Columbus MS         200         Armatine         7,73           Board Milli School District         313         Keingtt of Columbus MS         30 <td< td=""><td></td><td>,</td><td></td><td></td><td></td><td>1</td></td<>		,				1
Ambidance         466         Historical         107         Perd School District.         22           Antique         29,839         Honoring Veterans         1,196         Perd School District.         38           Autian Avareness         2,311         ICare for Animals         2,580         Professional Fire Fighters         33           Bi-OP Coperty Carries 10,000 LIS         95.556         Institute for Marine Marmad Scudies         2,535         Professional Fire Fighters         2,43           Bi-OP Coperty Carries 10,000 LIS         95.556         Institute for Marine Marmad Scudies         2,535         Professional Fire Fighters         7,73           Bioxel Contractors         701         Jakon 726         120         Realford Association         7,75           Boowerille School District         136         Killed in Action Swing Spouse         120         Arring Correa         7,75           Boomerille School District         143         Laurel School District         94         Catch Abrean         4,77           Catch Abrean         4,73         Laurel School District         94         Catch Abrean         4,77           Chichters Morest Rearrie         7,75         Serrif         6,20         Networe Rearrie         7,72           Catch Abrean         4,72						1,279
America Legion         7         Honoring Fallen Officers         1,046         Pred School District         68           Autisus         2,331         I Care for Animals         2,850         Profession of Pharmaxy         33           Biol Property Criser 10,000 LBS         55,56         Instruct for Marine Marmal Studies         2,580         Professional Fire Fighters         2,63           Biol Indrins         1317         Inaq Veteran         2,03         Purple Heart         70           Biol Indrins         Mary Mark State					•	324
Antopue         29,839         Honoring Veteranis         1,196         Phi Deta Signa         33           Autism Avareness         2,331         I Care for Avianitals         2,850         Professional Fire Fighers         2,33           Bi Opoerty Carries 10,000 LIS         95,556         Institute for Marine Marmadi Studies         2,558         Professional Fire Fighers         2,33           Bi Age Advacacy         702         Jackson Zoo         250         Parofessional Fire Fighers         7,73           Bi Age Advacacy         702         Jackson Zoo         250         Rankin County School District         414           Bi Age Advacacy         702         Jackson Zoo         250         Rankin County School District         414           Bi Age Advacacy         702         Jackson Zoo         250         Ratitor Avacacitason         1,59           Board of Contract Avareness         6,310         Langer Holes Social Gander Marries Shool         6,71         500         7,71           Breast Cancer Avareness         6,321         Langer Holes County School         30         Arry         7,72           Catch An Sea         6,320         Langer Holes County School         31         42,72         National Gand County School         7,74           Cath Ansea						681
Autsin Avareness         2,331         [ Lare for Antimals         2,850         Profession of Pharmacy,         31           Bind Of Chockaws         337         Irag Veteran         2,033         Professional Heir Deginers, Inc.         49           Biole Indruss         310         Kappa Apina Pai         550         Parolle Heart         77           Biole Indruss         810         Kappa Apina Pai         550         Reading Association         1.59           Biole Indruss         810         Kappa Apina Pai         550         Reading Association         1.59           Biole Indruss         810         Kengts Kelley Sea Turtie         1.30         Reading Association         1.59           Biole Indruss         840         Kengts Kelley Sea Turtie         1.30         Reading Association         1.57           Biole Indruss         6,261         Laure School District         94         Ant Force         6.77           Chatch Abream         4,262         Relice         8.48         Nay         4,77           Children's Advocacy         267         Sheriff         622         National Guard         2,72           Children's Advocacy         270         State         33         Relice Intregreement         76 <td< td=""><td>-</td><td></td><td>-</td><td></td><td></td><td>397</td></td<>	-		-			397
B-10 Opperty Carries 10,000 LBS         95,55         Institute for Marine Marmal Studies         2,558         Professional Fair Designers, Inc.         94           Bixyle Advocacy         702         Jackson Zoo         200         Purple Heart         77           Bixyle Advocacy         702         Jackson Zoo         200         Purple Heart         77           Bixyle Advocacy         702         Jackson Zoo         200         Realtor's Association         1.51           Biart E. Batson Children's Hospital         4,994         Kerny's Killey Sea Turtle         1.62         Realtor's Association         1.72           Boord of Contractors         301         Killey East Turtle         1.63         Retired Armed Frace         6.77           Boranz Star         9.31         Lauris Stool District         4         March         7.75           Boranz Star         9.31         Lauris Stool District         4         March         7.77           Boranz Star         9.33         Lauris Stool District         4         March         7.77           Children's Advocacy         2.67         Sheriff         622         National Guard         7.77           Children's Advocacy         5.33         Retigeen Hores Reserve         7.77         7.78 <td< td=""><td></td><td></td><td>-</td><td></td><td>÷</td><td>317</td></td<>			-		÷	317
Band of Doctaws         317         Iraq Veteran         2.02         Professional Harb Designes, Inc.         97           Bitor, Indrass         810         Kappa Alpha Pai         550         Purple Heart         77           Bitor, Indrass         810         Kappa Alpha Pai         550         Rankin County School District         1.53           Batar E, Batson Childern's Hospital         4.94         Kernis School District         1.53           Boorneville School District         313         Kingliso County School         380         Airry         6,77           Boorneville School District         310         Largivette County School         380         Army         7,75           Bronze Star         973         Laurel School District         94         Marrine         94           Catch Abream         412         Law Enforcement:         Mercinal Marrine         2,73           Children School District         39         Retried Armed Forces Reserve         2,73           Children School District         39         Retried Armed Forces Reserve         2,73           Children School District         513         Romax School District         14           Catch Abream         512         Boare of Representatives MS         38         Romax School District					-	
Bitych Advacacy         702         Jackson Zoo         700         Purple Heart         700           Bitoxi Indiams         8106 Kappa Apiha Pai         500         Rankin Courty School District         1.4           Blar F, Batson Children's hospital         4.94         Kemp's Kildley Sea Turtle         1.62         Reattor's Association         1.5           Boonentille School District         113         Kingiths of Columbus MS         202         Air Force         6.7           Boonestille School District         113         Kingiths of Columbus MS         202         Air Force         6.7           Bronze Star         93         Laure School District         94         Marine         99           Catch Abream         412         Laure Kinforcement:         Merchant Marine         4.7           Children's Advocacy         267         Sheriff         6.22         National Guard         2.7           Children's Advocacy         267         Sheriff         6.22         National Guard         2.7           Children's Advocacy         267         Sheriff         6.22         National Guard         2.7           Children's Advocacy         263         Rotary Domes Beart Marine         7.8         7.8           Constare Terventin         3.					-	,
Bito Indians         Bito Magna Alpha Psi         550         Rankin County School District         14           Blar E, Battor Oldrifers' Hogpital         4.94         Kengy Stole         12         Retired Among Forces:         159           Board C Contractors         361         Killed Sin Columbus MS         202         Air Force         6.77           Boy Scouts of America         370         Lafayette County Schools         380         Army         7.75           Boroscill Eschool District         93         Laurel School District         94         Marine         93           Bronze Star         931         Laurel School District         94         Marine         97           Catch A Dream         412         Lave Enforcement:         Marine         9.7         7.7           Charch Bus         5.033         Lefonheur Hospital         1.452         Retired Amerid Forcement         7.6           Chard Hay         5.033         Lefonheur Hospital         1.452         Retired Law Enforcement         7.6           Costat Concervation         82         House of Representatives MS         53         Retired Law Enforcement         7.6           Costat Concervation         82         House of Representatives MS         53         Retired Law Enforcement					<b>-</b> .	
Blar E, Batton Children's Maginal         4.994         Keimps Ridlery Sea Turtle         1,12         Realitor's Association         1,15           Booneville School District         113         Knights of Columbus MS         202         Air Forces:         6.7           Booneville School District         113         Knights of Columbus MS         202         Air Forces:         6.7           Breast Cancer Awareness         6.361         Lanier High School         6.16         Scaute Marine         7.75           Broaze Star         93         Laure Elsohol District         94         Marine         94           Catch A Dream         412         Law Enforcement:         Merchant Marine         2.7           Childrei's Advocacy         267         Sherff         6.24         Nixoy         4.7           Childrei's Advocacy         267         Sherff         6.22         Nixotani Guard         2.7           Chards District         30         Legislative:         Retired Amed Forces Reserve         43           Church Bus         5.033         Ledonheur Hospital         1.82         Retired Amed Forces Reserve         33           Columator Prevention         335         House of Representatives-MS         38         Rödgeland High School         77					•	
board Contractors         361         Killed in Action Surving Spouse         12         Retired Armed Forces:           Boonewill School District         370         Lafayette Courty Schools         380         Army         7.7           Boy Socuts of America         370         Lafayette Courty Schools         380         Army         7.7           Boy Socuts of America         970         Laurel School District         974         Marine         973           Bronze Star         973         Laurel School District         974         Marine         7.7           Catch A Dream         2.28         Police         8.4         Navy         4.77           Children's Advocacy         2.67         Sheriff         6.22         National Guard         7.73           Chorch Bus         5.03         Legislative:         Retired Armed Forces Reserve         4.30           Contard Lar Patrol         39         Legislative:         Retired Armed Forces         1.73           Colon Cancer Prevention         325         House of Representatives-WS         3         Retired Cancer         7.73           Colon Cancer Prevention         325         House of Representatives-WS         3         Rotary District         1.43           Columbia School District					-	
bonevite         113         Knights of Columbus NS         202         Air Force         6.77           boy Souts of America         300         Largevite County Schools         380         Army         7.73           Breast Cancer Awareness         6.361         Lanler High School         615         Coast Guard         373           Bronze Star         993         Laure Enforcement:         Merchant Marine         7.72           Cattch A Dream         412         Law Enforcement:         Merchant Marine         7.73           Chorder's Advocacy         2.67         Sheriff         622         National Guard         7.73           Chorder's Advocacy         2.67         Sheriff         622         Retired Armed Forces Reserve         40           Church Bus         5.033         LeBonheur Hospital         1.52         Retired Torces Reserve         30           Conschat Versention         382         House of Representatives-MS         33         Britageland High School         7.72           Colum Cancer Networtion         383         House of Representatives-MS         38         Britageland High School         7.72           Colum Cancer Networtion         380         House of Representatives-US         0         Solat Concervention         1.32	•					1,596
by Socuts of America         370         Lafayette Courty Schools         380         Army         7.75           Broast Cancer Awareness         6,61         Coast Guard         373           Bronze Star         993         Laurel School District         94         Marine         94           Catch Abream         42         Laurel School District         94         Marine         94           Catch Abream         2,288         Patice         844         Navy         4.71           Children's Advocacy         2,67         Stereiff         622         National Guard         2.73           Chords Nav         5,033         Legislative:         Retired Armed Forces Reserve         43           Church Nav         32         House of Representatives-MS         33         Rolageland High School         77           Colon Cancer Prevention         335         House of Representatives-US         3         Rolageland High School         71           Columbia School District         201         Senate -US         0         School Bus         132           Columbia School District         232         Gonsof Conretate Veteran         76           Defense FreeceMedad         1,55         Madion Jaguars         2.28         Sosiol Conservation <td></td> <td></td> <td>÷ .</td> <td></td> <td></td> <td>( 710</td>			÷ .			( 710
prease Cancer Awareness6.361Lanier High School615Coast Guard373Bronze Star991Law Enforcement:Marine94Catch A Dream412Law Enforcement:Mechant Marine2.73Childrers' Advocacy2.67Sheriff6.22National Guard2.73Childrers' Advocacy2.67Sheriff6.22National Guard2.73Childrers' Advocacy2.67Sheriff6.22Retired Arme Forces Reserve40Childrers' Advocacy5.033LeBonheur Hospital1.62Retired Arme Forces Reserve40Childrers' Advocacy3.83House of Representatives-MS3.8Ridgeland High School7Colon Cancer Prevention3.85House of Representatives-US3.8Ridgeland High School7Colon Share Prevention3.85House of Representatives-US3.8Ridgeland High School7Defense Freedom Medal2.10Senate MS1.95Sons of Confederate Veteran7Defense Freedom Medal2.12L. Govenor/Govenor & Ex Gov/LL, Gov0Soli Conservation4.4Defense Freedom Medal2.12L. Govenor/Govenor & Ex Gov/LL, Gov5.5Sons of Confederate Veteran7Defense Freedom Medal1.207Meridian Jaulia Cristool5.0Sons of Confederate Veteran7Defense Freedom Medal2.01Sons of Confederate Veteran77Defense Freedom Medal1.207Meridian Jaulia Cristool1.07<			-			
Bronze Star         993         Laurel School District         944         Marine         947           Catch Abran         12         Laurel School District         Merchan Marine         47.7           Catth Emary Foundation         2.288         Police         834         Navy         47.7           Chorter Bus         6.070         State         339         Retired Armed Forces Reserve         47           Church Bus         5.033         Legislative:         Retired Armed Forces Reserve         47           Contal Conservation         882         House of Representatives-US         33         Ridgeland High School         77           Contal Conservation         882         House of Representatives-US         3         Rolary District         14           Columbal School District         210         Senate-WS         19         Silver Star         11           Defense Freedom Medal         2         Lt. Govenor/Governor E Ex Gov/Lt. Gov         0         School District         23           Detat Hygen Theta         1,207         Merchanor/Governor G Ex Gov/Lt. Gov         0         St. Jude Childern's Research Hospital         4,37           Distabled Vetran         1,207         Merdian District         14         Spartrillern's Research Hospital         4,37	-				-	
Catch Abream         412         Law Enforcement:         Marchant Marine         4.7           Cattlemars Induction         2.288         Police         84         Nayon         4.7           Chidrers Advocacy         267         Sheriff         6.22         National Guard         2.73           Chords Bus         5.03         Lebonheur Hospital         1,462         Retired Armed Forces Reserve         4.36           Churd, Bus         5.03         Lebonheur Hospital         1,462         Retired Troopers         3.66           Costat Conservation         822         House of Representatives MS         5.3         Ridgeland High School         7.7           Columbia School District         210         Senate-US         3         Rotary District         1.42           Combat Veteran         464         Senate-US         0         Soll Conservation         44           Detras Treeom Medal         2         Lic Goveron' Geveron' E Ex Gov/Lic Gov         0         Soll Conservation         47           Detata Waterfool         5.3         Medal of Honor         0         St. Jude Childrer's Research Hospital         4.37           Disabeled Veteran         17.56         MA Afterschool Alliance         200         Stanavitild Childrer Shacebatiil         200 </td <td></td> <td></td> <td>-</td> <td></td> <td></td> <td>377</td>			-			377
Cattemark Foundation2.288Police834Navy47.7Childrers Akgovacay267Sheriff622National Guard2.73Choxec Life6.070State339Retired Armed Forces Reserve47Church Bus5.033Legislative:Retired Armed Forces Reserve47Civil Air Patrol382House of Representatives-MS53Ridgeland High School77Contack Tear210Senate-WS33Rotary District14Columbia School District210Senate-WS19Silver Star11Defense Freedom Medal2Lt. Govenor/Governor & Ex Gov/Lt. Gov0Solit Conservation44Defense Freedom Medal2Lt. Govenor/Governor & Ex Gov/Lt. Gov0Solit Conservation47Defense Freedom Medal2Lt. Govenor/Governor & Ex Gov/Lt. Gov0Solit Conservation47Defense Freedom Medal1,207Meridian Public School50St. Jude Childer's Research Hospital43.7Diabeled Vetran1,207Meridian Public School50St. Jude Childer's Research Hospital43.7Diabeled Vetran17,552MS Atterschool Alliance20Star/ville Childer's Research Hospital20Disabeled Vetran17,552MS Atterschool Alliance20Star/ville Childer's Research Hospital20Disabeled Vetran17,552MS Atterschool Alliance20Star/ville Childer's Research Hospital20Disabeled Vetran Res34MS Blood Ser				94		942
Childrer's AdvocacyZe7Sherff622National Guard2.73Choose Life6,070State39Retired Armed Forces Resrve43Church bus5,033LeBonheur Hospital1,452Retired Law Enforcement70Civil Air Patrol39Legislative:Retired Toopers30Costal Conservation882House of Representatives-US3Rotary District11Columbia School District210Senate-WS0School Bus1.32Combut Veteran464Senate-WS19Silver Star1Defense Freedm Medal2L. Govenor/Governor & Ex Gov/Lt. Gov0Soil Conservation44Detat Sigma Theta1,854Madison Jaguars208Sons of Conferate Veteran76Detat Veteran1,207Meridia Public School50St. Martin Sellow Jackets43Disabled Veteran17,52MS Afterschool Allance20Starking School District20Disabled Veteran17,52MS Afterschool Allance20Starking School District20Disabled Veteran17,52MS Aschudens140Sundows School District20Disabled Veteran1,762MS Asterschool Allance20Starking School District20Disabled Veteran1,762MS Asterschool Allance20Starking School District20Disabled Veteran1,03MS Lengereran Centres1,36Store County School District21Distrig Veteran3,33 </td <td></td> <td></td> <td></td> <td></td> <td></td> <td>4</td>						4
Choose Life6,070State339Retired Armod Forces Reserve43Church Bus5,033Legislative:Retired Troopers30Costal Conservation882House of Representatives-MS53Ridgeland High School77Colon Cancer Prevention335House of Representatives-MS53Ridgeland High School17.32Contoxation882House of Representatives-MS19Silver Star14Columbia School District210Senate-US0School Bus1.32Combat Veteran464Senate-US0School Bus1.32Defense Freedom Medal2LL Govenor/Govenor & Ex Gov/LL Gov0Scill Conservation44Defense Freedom Medal2LL Govenor/Govenor & Ex Gov/LL Gov0Scill Conservation44Defense Freedom Medal1.207Meridan Public School50Sci. Martins Vellow Jackets43Disabid Veteran1.207Meridan Public School50St. Martins Vellow Jackets44Disabid Veteran1.20,014Mixed Martial Arts148St Patrick High School150Disabid Veteran1.7,56MS Scherices183Stone County School District120Disabide Veteran1.7,56MS Scherices1.467Stennik High School1.20Disabide Veteran1.60%722MS Astreschool Alliance20Starkville Oktibeha Football20Disbide Veteran1.7,562MS Scherices1.467Stennik High School					-	4,719
Church Bus5,033Legislative:Retired Law Enforcement76Civil Air Patrol39Legislative:Retired Troopers30Coastal Conservation882House of Representatives-MS53Ridgeland High School77Colon Cancer Prevention335House of Representatives-US3Rotary District14Columbis School District210School Bus1,32314Combus Lobol District120Senate-US0School Bus1,323Combus Lobol District1854Madison Jaguars208Sons of Confederate Veteran76Defense Freedom Medal2Lt. Govenor/Governor & Ex Gov/Lt. Gov0Scit Conservation44Deta Starefrowi758Marine Corps1,28Sons of Confederate Veteran76Deta Waterfowi1,207Merdian Public School50St. Jude Children's Research Hospital4,37Diabetics Foundation1,207Merdian Public School50St. Martins Yellow Jackets47Disabled Veteran17,562MS Asterschool Alliance20Starkville Oktibbeha Football20Disabled Veteran less 100%752MS Association of Emergency Services1,43Stone County School District21Disabled Veteran less 100%752MS Sociation of Emergency Services1,43Stone County School District21Disbled Veteran less 100%752MS Association113Stone County School District21Disbled Veteran less 100%752MS As	Children's Advocacy		Sheriff		National Guard	2,735
Civil Air Patrol39Legislative:Retired Troopers30Coastal Conservation882House of Representatives-WS3Rotary District14Columbia School District210Senate-US0School Rus1,22Combat Veteran464Senate-WS19Silver Star11Defense Freedom Medal2Lt. Govenor/Govenor & Ex. Gov/Lt. Gov0Soil Conservation44Defense Freedom Medal2Lt. Govenor/Govenor & Ex. Gov/Lt. Gov0Soil Conservation44Defense Freedom Medal2Lt. Govenor/Govenor & Ex. Gov/Lt. Gov0Soil Conservation44Defeta Sigma Theta758Marine Corps1,289South Panola School District23Diebta Veteran17,562Ms Arterschool Alliance50St. Martins Yellow Jackets47Disabled Veteran17,562MS Afterschool Alliance20Starhville Oktibbeha Football20Disabled Veteran44MS Blood Services1,467Starhville Oktibbeha Football20Disabled Veteran44MS Blood Services1,467Starhville Oktibbeha Football20Disabled Veteran44MS Childerns Museu						436
Costal Conservation82House of Representatives-MS53Ridgeland High School7Colon Cancer Prevention335House of Representatives-US3Rotary District14Columbia School District210Senate-MS9Silver Star14Combat Veteran464Senate-MS19Silver Star1Defense Freedom Medal2Lt. Govenori & Ex Gov/Lt. Gov0Soli Conservation44Deta Sigma Theta1,854Madison Jaguars208Sons of Confederate Veteran76Deta Waterfordw758Marine Corps1,209St. Matrine Yellow Jackets47Disabiled Condation1,207Menda Public School50St. Matrine Yellow Jackets47Disabiled Veteran17,562MS Afterschool Alliance20Starkville Oktibbeha Football20Disabiled Veteran less 100%752MS Afsecation of Emergency Services1,83Stone County School District21Disabiled Veteran less 100%752MS Association178Stereet Rod22Down Syndrome Awareness344MS Cluidren's Museum264Sunflower Schools1,36Ducks Untimed2,528MS Family Physicians410Sunflower Schools1,36Ducks Untimed2,528MS Glof Association72Behaven College22Down Syndrome Awareness467MS Glof Association121TaxiLacoenservice2,00Dyskick Awareness467MS Glof Association121 <td>Church Bus</td> <td>5,033</td> <td>LeBonheur Hospital</td> <td>1,452</td> <td>Retired Law Enforcement</td> <td>767</td>	Church Bus	5,033	LeBonheur Hospital	1,452	Retired Law Enforcement	767
Color Cancer Prevention335House of Representatives-US3Rotary District14Columbia School District210Senate-US0School Bus1,32Combat Veteran444Senate-WS19Silver Star1Defense Freedom Medal2Lt. Govenor/Govenor & Ex Gov/Lt. Gov0Sonl C Confedrate Veteran76Detta Sigma Theta1,854Madison Jaguars208Sons of Confedrate Veteran76Detta Waterfowl758Marine Corps1,289South Panola School District23Diabetics Foundation1,207Meridian Public School50St. Martins Yellow Jackets47Disabled Veteran17,562MS Afterschool Alliance20Starkville Oktibeha Fooball20Disabled Veteran144MS Blues Foundation1178Storee Courty School District21Down Syndrome Awareness344MS Glori Association178Storee Courty School District22Down Syndrome Awareness467MS Gaff Association731Huper School District33Dischool District107MS Logger Association733Huper School District33Enterprize School District<	Civil Air Patrol	39	Legislative:		Retired Troopers	303
Columbia School District210Senate-MS9School Bus1,32Combut Veteran464Senate-MS19Silver Star11Defense Freedom Medal2Lt. Govenr/Governor & Ex Gov/Lt. Gov0Sons of Confederate Veteran76Deta Waterfowl758Marine Corps128Sons of Confederate Veteran76Deta Waterfowl758Marine Corps128Sons of Confederate Veteran77Diabetics Foundation1,207Meridian Public School50St. Martins Yellow Jackets47Disabled120,014Mixed Martial Arts148St. Martins Yellow Jackets47Disabled Veteran17,562MS Afterschool Alliance20Starkfille Oktibeha Football20Disabled Veteran less 100%752MS Ascociation of Emergency Services183Stone County School District21Disabled Veteran4.8MS Blood Services183Stone County School District21Disabled Veteran2,528MS Family Physicians410Supfort Teachers2,00Down Syndrome Avareness447MS Golf Association174Supfort Teachers2,00Dyslexia Awareness447MS Law Enforcement Officers Association73Tupelo School District33Ex-Prisoner of War4MS Law Enforcement Officers Association73Holenes College32Find Fam Property Carrier10,05MS Organ Davor725Belhaven Colleges33Finders3,33MS Law E	Coastal Conservation	882	House of Representatives-MS	53	Ridgeland High School	76
Combat Veteran464Senate-MS19Silver Star11Defense Freedom Medal2Lt. Govenor/Govenor & Ex Gov/Lt. Gov0Soil Conservation41Defta Sigma Theta1,854Madison Jaguars208Sons of Confederate Veteran76Detta Waterfowl758Marine Corps1,289South Panola School District23Detta Hygenist535Media of Honor0St. Jude Children's Reseach Hospital4,37Diabetics Foundation1,207Mendian Public School50St. Martins Yellow Jackets47Diabeled Veteran120,014Mixed Martial Arts148St. Parick High School19Disabled Veteran ess 100%752MS Associtation of Emergency Services1,467Stennis Flag1,55Distabued Veteran ess 100%752MS Associtation of Emergency Services1,467Stennis Flag1,35Down Syndrome Awareness83MS Blued Services1,83Stone Courty School District2,01Down Syndrome Awareness447MS Golf Associtation421Taxi323Ducks Unlimited2,528MS Family Physicians410Support Teachers2,01Dyslexia Awareness447MS Golf Associtation783Tupelo School District1,33Ducks Unlimited3,033MS Loggers Associtation783Tupelo School District3,33F-10 Farm Property Carrier10,085MS Organ Donor725Behaven Colleges: In State2,283F-10 Farm Property Carri	Colon Cancer Prevention	335	House of Representatives-US	3	Rotary District	146
Defense Freedom Medal2LL. Govenor/Governor & Ex. Gov/LL. Gov0Soil Conservation44Delta Sigma Theta1,854Madison Jaguars208Sons of Confederate Veteran76Deta Waterfowl758Marine Corps1,289South Panola School District23Dental Hygenist535Medal of Honor0St. Jude Children's Research Hospital4,37Diabetics Fondation1,207Meridian Public School50St. Martins Yellow Jackets47Disabled Veteran120,014Mixed Martial Arts148St Patrick High School19Disabled Veteran less 100%752MS Astorschation of Emergency Services1,467Stennis Flag1,55Distinguished Flying Cross83MS Blood Services183Stone County School District21Doine National48MS Children's Museum264Sunflower Schools1,36Ducks Unlimited2,528MS Family Physicians410Support Teachers2,01Dyslexia Awareness447MS Law Enforcement Officers Association783Tupelo Elvis Fan Club1,74Electric Power Association3,03MS Loggers Association783University2,38F-10 Farm Property Carrier10,05MS Oragers Association873University2,38F-10 Farm Property Carrier10,66MS Oragers Association873Holmes Community College55Fine Fighter2,334MS State Equine Association873Holmes Community College56<	Columbia School District	210	Senate-US	0	School Bus	1,322
Delta Sigma Theta1,854Madison Jaguars208Sons of Confederate Veteran76Delta Waterfowl758Marine Corps1,289South Panola School District23Debtal Hygenist535Meda of Honor0St. Jude Children's Research Hospital4,37Diabelet Soundation1,207Meridian Public School50St. Martins Yellow Jackets447Disabled Veteran120,014Mixed Martial Arts148St Patrick High School19Disabled Veteran less 100%752MS Association of Emergency Services1,467Stennis Flag1,55Disting Ushed Flying Cross83MS Blood Services183Stone County School District22Dixie National48MS Blues Foundation1178Street Rod22Down Syndrome Awareness344MS Children's Museum264Sunflower Schools1,36Ducks Unlimited2,528MS Family Physicians410Support Teachers2,00Dyslexia Awareness467MS Golf Association421Taxi33East Central Attendance Center447MS Laggers Association670Tupelo School District33Electric Power Association30.33MS Laggers Association670Tupelo School District33Friot Farm Frank1,065MS Organ Donor725Belhaven Colleges:34Friot Fram Property Carrier10,085MS Organ Donor725Belhaven College34Friet School District339Miltas	Combat Veteran	464	Senate-MS	19	Silver Star	10
Delta Waterfowl758Marine Corps1,289South Panola School District233Dental Hygenist535Medal of Honor0St. Jude Children's Research Hospital4,37Diabetics Foundation1,20,7Meridian Public School50St. Martins Yellow Jackets4,47Disabled Veteran17,562MS Atterschool Alliance20Starville Oktibeha Football20Disabled Veteran17,562MS Atterschool Alliance10St. Martins Yellow Jackets4,17Disabled Veteran less 100%752MS Association of Emergency Services1,467Stennis Flag1,55Distinguished Flying Cross83MS Blood Services183Stone County School District21Dixe National48MS Blues Foundation1178Street Rod2Down Syndrome Awareness344MS Children's Museum264Sunflower Schools1,36Ducks Unlimited2,528MS Family Physicians410Support Teachers2,00Dyslexia Awareness467MS Goif Association421Taxi32Electric Power Association3,03MS Loggers Association733Universities and Colleges: In StateEx-Prisoner of War44MS Nurses Foundation11,21Alcorn State University2,38F-10 Farm Poperty Carrier10,65MS Organ Donor725Belaven College373Fire Fighter2,324MS Tennis Association479Jackson State University4,30Fiere Fighter <td< td=""><td>Defense Freedom Medal</td><td>2</td><td>Lt. Govenor/Governor &amp; Ex Gov/Lt. Gov</td><td>0</td><td>Soil Conservation</td><td>414</td></td<>	Defense Freedom Medal	2	Lt. Govenor/Governor & Ex Gov/Lt. Gov	0	Soil Conservation	414
Dental Hygenist535Medal of Honor0St. Jude Children's Research Hospital4,37Diabetics Foundation1,207Meridian Public School50St. Martins Yellow Jackets47Diabled120,014Mixed Martial Arts148St Patrick High School19Disabled Veteran17,52MS Atterschool Alliance20Starkville Oktibbeha Football20Disabled Veteran17,52MS Association of Emergency Services1,467Stennis Flag1,55Distinguished Flying Cross83MS Blood Services1,83Stone County School District21Dixe National48MS Blues Foundation1178Street Rod2Down Syndrome Awareness344MS Children's Museum264Sunflower Schools1,36Ducks Unlimited2,528MS Family Physicians410Support Teachers2,00Dysteia Awareness467MS Golf Association421Taxi33East Central Attendance Center447MS Laggers Association670Tupelo Elvis Fan Club1,74Electric Power Association3,033MS Loggers Association12,81Alcorn State University2,38F-10 Farm Property Carrier10,085MS Organ Donor725Behaven College13F-10 Farm Property Carrier1,616MS Public Broadcasting877Deta State University4,33F-10 Farm Property Carrier1,616MS Public Broadcasting873Holmes Comunity College5Frier Fighter <td>Delta Sigma Theta</td> <td>1,854</td> <td>Madison Jaguars</td> <td>208</td> <td>Sons of Confederate Veteran</td> <td>767</td>	Delta Sigma Theta	1,854	Madison Jaguars	208	Sons of Confederate Veteran	767
Diabetts Foundation1,207Meridian Public School50St. Martins Yellow Jackets47Disabled120,014Mixed Martial Arts148St. Patrick High School19Disabled Veteran17,562MS Atterschool Alliance20Starkville Oktlibeha Football20Disabled Veteran less 100%752MS Association of Emergency Services1,467Stennis Flag1,55Distinguished Flying Cross83MS Blood Services183Stone County School District21Dixe National48MS Blues Foundation1178Street Rod2Down Syndrome Awareness344MS Children's Museum264Sunflower Schools1,36Ducks Unlimited2,528MS Family Physicians410Support Teachers2,01Dyslexia Awareness467MS Golf Association421Taxi32East Central Attendance Center447MS Law Enforcement Officers Association73Tupelo Elvis Fan Club1,74Electric Power Association3,033MS Loggers Association670Tupelo Elvis Fan Club1,74Ex-Prisoner of War4MS Nurses Foundation12,811Alcon State University2,38F-10 Farm Property Carrier10,085MS Organ Donor725Belnaven College5Fire Fighter2,324MS Toughest Kids339Miltaps College4,30Fiete Hental Trailer2,171M W Stringer Lodge1,140Mississippi College4,40Friends of Jackson Outry Alimal	Delta Waterfowl	758	Marine Corps	1,289	South Panola School District	234
Disabled120,014Mixed Martial Arts148St Patrick High School19Disabled Veteran17,562MS Afterschool Alliance20Starkville Oktibbeha Football20Disabled Veteran less 100%752MS Association of Emergency Services183Stone County School District21Dixik National48MS Blues Foundation1178Street Rod22Down Syndrome Avareness344MS Children's Museum264Sunflower School District2,01Dyskak Avareness467MS colif Association421Taxi32Dyskak Avareness467MS Logers Association783Tupelo Elvis Fan Club1,74East Central Attendance Center447MS Law Enforcement Officers Association783Tupelo Elvis Fan Club1,74Eterctric Power Association3,033MS Loggers Association700Tupelo School District33F-10 Farm Property Carrier10,085MS Orga Donor725Belhaven College55Frief Bitter2,324MS Tunges Colladasting877Deltasteu University2,38Farm Families3,539MS State Equine Association429Jackson State University4,30Fleet5,090MS Tupelo School District3033Millagaes4,30Frief Bitter2,171M W Stringer Lodge1,144Mississipi State University2,687Frief Sighter3,284Strongers11,100Mississipi University of Women40Generic2	Dental Hygenist	535	Medal of Honor	0	St. Jude Children's Research Hospital	4,371
Disabled Veteran17,562MS Afterschool Alliance20Starkville Oktibbeha Football20Disabled Veteran less 100%752MS Association of Emergency Services1,467Stennis Flag1,55Distinguished Flying Cross83MS Blood Services183Store County School District21Dixie National48MS Blous Foundation1178Street Rod2Down Syndrome Awareness344MS Children's Museum264Sunflower Schools1,36Ducks Unlimited2,528MS Family Physicians410Support Teachers2,00Dyslexia Awareness467MS Golf Association421Taxi32East Central Attendance Center447MS Lager Sasociation783Tupelo Elvis Fan Club1,74Electric Power Association3,03MS Loggers Association670Tupelo School District33Enterprise School District107MS MOTO Steps373Universities and Colleges: In StateEx-Prisoner of War4MS Organ Donor725Behaven College22Fannie Lou Hamer Fund1,616MS Public Broadcasting877Delta State University4,30Fire Fighter2,324MS Tennis Association479Holmes Community College54Fire Fighter2,324MS Tennis Association479Missispipi College46Fire Fighter2,324MS Tennis Association479Missispipi State University4,30Fire Fighter2,324MS Tennis Assoc	Diabetics Foundation	1,207	Meridian Public School	50	St. Martins Yellow Jackets	477
Disabled Veteran less 100%752MS Association of Emergency Services1,467Stennis Flag1,55Distinguished Flying Cross83MS Blood Services183Stone County School District27Dixie National48MS Blues Foundation1178Street Rod2Down Syndrome Awareness344MS Children's Museum264Sunflower Schools1,36Ducks Unlimited2,528MS Family Physicians410Support Teachers2,01Dyslexia Awareness467MS Colf Association421Taxi32East Central Attendance Center447MS Law Enforcement Officers Association670Tupelo Elvis Fan Club1,74Electric Power Association3,033MS Loggers Association670Tupelo School District33Enterprise School District107MS Organ Donor725Belhaven College22Fannie Lou Hamer Fund1,616MS Oughes Foundation12,811Alcorn State University83Fire Fighter2,324MS Tennis Association877Delta State University4,30Fleet Rental Trailer2,171MS Stringer Logge339Millsaps College34Frier Fighter2,2171M Stringer Logge11,40Mississipi State University26,88Frierds of Jackson County Animal Shelter300Generic2,263Mississipi University for Women40George County School District173Robert Burroughs18Rut College74Gold Star<	Disabled	120,014	Mixed Martial Arts	148	St Patrick High School	197
Distinguished Flying Cross83MS Blood Services183Stone County School District21Dixte National48MS Blues Foundation1178Street Rod2Down Syndrome Awareness344MS Children's Museum264Sunflower Schools1,36Ducks Unlimited2,528MS Family Physicians410Support Teachers2,01Dyslexia Awareness467MS Golf Association421Taxi32East Central Attendance Center447MS Law Enforcement Officers Association670Tupelo Elvis Fan Club1,74Electric Power Association3,033MS Loggers Association670Tupelo School District33Enterprise School District107MS MOTO Steps373Universities and Colleges: In State2,88Ex-Prisoner of War4MS Shurses Foundation12,811Alcorn State University2,38Farm Framilies3,539MS State Equine Association877Delta State University4,30Farm Families3,539MS State Equine Association479Jackson State University4,30Fleet5,009MS Toughest Kids339Millsaps College34Fleet Rental Trailer2,171M W Stringer Logge1,14Mississipi Ollege40Genery High School19Drivers11,100Mississipi Valley State University26,87Friends of Jackson County Animal Shelter300Generic2,263Mississipi Valley State University1,64George Co	Disabled Veteran	17,562	MS Afterschool Alliance	20	Starkville Oktibbeha Football	207
Distinguished Flying Cross83MS Blood Services183Stone County School District214Dixis National48MS Blues Foundation1178Street Rod22Down Syndrome Awareness344MS Children's Museum264Sunflower Schools1,36Ducks Unlimited2,528MS Family Physicians410Support Teachers2,01Dyslexia Awareness467MS Golf Association421Taxi32East Central Attendance Center447MS Law Enforcement Officers Association670Tupelo Elvis Fan Club1,74Electric Power Association3,033MS Loggers Association670Tupelo School District33Enterprise School District107MS MOTO Steps373Universities and Colleges: In State2,88Farn Property Carrier10,085MS Organ Donor725Belnaven College222Fannie Lou Hamer Fund1,616MS Public Broadcasting877Delta State University4,30Fire Fighter2,324MS Tennis Association429Jackson State University4,30Fleet Rental Trailer2,171M W Stringer Lodge1,14Mississipi College440Friends of Jackson County Animal Shelter300Generic2,263Mississipi Valley State University26,87Friends of Jackson County Animal Shelter300Generic2,263Mississipi Valley State University1,64Gold Star97National Wifi Urukey Federation11,100Mississipi Valley State	Disabled Veteran less 100%	752	MS Association of Emergency Services	1,467	Stennis Flag	1,554
Dixie National48MS Blues Foundation1178Street Rod22Dom Syndrome Awareness344MS Childrer's Museum264Sunflower Schools1,36Ducks Unlimited2,528MS Family Physicians410Support Teachers2,01Dyslexia Awareness467MS Golf Association421Taxi32East Central Attendance Center447MS Law Enforcement Officers Association783Tupelo Elvis Fan Club1,74Electric Power Association3,033MS Loggers Association670Tupelo School District33Enterprise School District107MS MOTO Steps373Universities and Colleges: In StateEx-Prisoner of War4MS Nurses Foundation12,811Alcorn State University2,38F-10 Farm Property Carrier10,085MS Organ Donor725Belhaven College52Fannie Lou Hamer Fund1,616MS Public Broadcasting877Delta State University4,30Fleet Rental Trailler2,171M Stringer Lodge1,94Mississippi State University4,30Fleet Rental Trailer2,171M W Stringer Lodge1,94Mississippi State University2,68Frierstry Association939NASCAR:Mississippi State University2,68Friends of Jackson County Animal Shelter300Generic2,263Mississippi University for Women40George County School District173Robert Burroughs18Rust College1,74Gererge County Schoo	Distinguished Flying Cross	83		183	Stone County School District	217
Down Syndrome Awareness344MS Children's Museum264Sunflower Schools1,36Ducks Unlimited2,528MS Family Physicians410Support Teachers2,01Dyslexia Awareness467MS Golf Association421Taxi32East Central Attendance Center447MS Law Enforcement Officers Association783Tupelo Elvis Fan Club1,74Electric Power Association3,033MS Loggers Association670Tupelo School District33Enterprise School District107MS MOTO Steps373Universities and Colleges: In State34Ex-Prisoner of War4MS Nurses Foundation12,811Alcorn State University2,38F-10 Farm Property Carrier10,085MS Organ Donor725Belhaven College222Fannie Lou Hamer Fund1,616MS Public Broadcasting877Delta State University83Fire Fighter2,324MS Tennis Association873Holmes Community College55Fire Fighter2,171M W Stringer Lodge1,194Mississipi Sollege442Forestry Association939NASCAR:Mississipi University2,638Friends of Jackson County Animal Shelter173Robert Burroughs11,100Mississipi Valley State University2,648Friends of Jackson County Animal Shelter173Robert Burroughs18Rust College17George County School District173Robert Burroughs18Rust College17Gold Sta		48	MS Blues Foundation	1178	-	28
Ducks Unlimited2,528MS Family Physicians410Support Teachers2,01Dyslexia Awareness467MS Golf Association421Taxi32East Central Attendance Center447MS Law Enforcement Officers Association783Tupelo Elvis Fan Club1,74Electric Power Association3,033MS Loggers Association670Tupelo School District33Enterprise School District107MS MOTO Steps373Universities and Colleges: In StateEx-Prisoner of War4MS Nurses Foundation12,811Alcorn State University2,38F-10 Farm Property Carrier10,085MS Organ Donor725Belhaven College222Farmi Eau Ilamer Fund1,616MS Public Broadcasting877Delta State University4,303Farm Families3,539MS State Equine Association873Holmes Community College5Fire Fighter2,324MS Tennis Association429Jackson State University4,303Fleet Rental Trailer2,171M W Stringer Lodge1,194Mississippi College424Forestry Association939NASCAR:Mississippi State University26,87Frieds of Jackson County Animal Shelter100Generric2,263Mississippi University of Women440George County School District173Robert Burroughs18Rust College74Gold Star97National Rifle517University of Mississippi19,27Gold Star97<	Down Syndrome Awareness	344	MS Children's Museum	264	Sunflower Schools	1,364
Dyslexia Awareness467MS Golf Association421Taxi332East Central Attendance Center447MS Law Enforcement Officers Association783Tupelo Elvis Fan Club1,74Electric Power Association3,033MS Loggers Association670Tupelo School District33Enterprise School District107MS MOTO Steps373Universities and Colleges: In StateEx-Prisoner of War4MS Nurses Foundation12,811Alcorn State University2,38F-10 Farm Property Carrier10,085MS Organ Donor725Belhaven College22Fannie Lou Hamer Fund1,616MS Public Broadcasting877Delta State University83Farm Families3,539MS State Equine Association873Holmes Community College55Fire Fighter2,324MS Tennis Association429Jackson State University4,33Fleet5,909MS Toughest Kids339Millsaps College34Friends of Jackson County Animal Shelter300Generic2,263Mississippi State University26,87Friends of Jackson County Animal Shelter300Generic2,263Mississippi Valley State University1,24George County School District173Robert Burroughs18Rust College71God Star97National Rifle517University of Mississippi19,23Governor0National Rifle517University of Southern Mississippi19,23Gorand Lodge	-	2,528	MS Family Physicians	410	Support Teachers	2,013
East Central Attendance Center447MS Law Enforcement Officers Association783Tupelo Elvis Fan Club1,74Electric Power Association3,033MS Loggers Association670Tupelo School District33Enterprise School District107MS MOTO Steps373Universities and Colleges: In State33Ex-Prisoner of War4MS Nurses Foundation12,811Alcorn State University2,38F-10 Farm Property Carrier10,085MS Organ Donor725Belhaven College22Fannie Lou Hamer Fund1,616MS Public Broadcasting877Delta State University83Farm Families3,539MS State Equine Association873Holmes Community College55Fire Fighter2,324MS Tennis Association429Jackson State University4,30Fleet Rental Trailer5,909MS Toughest Kids339Millsaps College34Friends of Jackson County Animal Shelter300Generic2,263Mississippi State University26,87Friends of Jackson County Animal Shelter300Generic2,263Mississippi Valley State University1,24George County School District173Robert Burroughs18Rust College76George County School District173Robert Burroughs18Rust College76George County School District173Robert Burroughs18Rust College76Gorgernor0National Guard6,029Tougaloo College76<						321
Electric Power Association3,033MS Loggers Association670Tupelo School District333Enterprise School District107MS MOTO Steps373Universities and Colleges: In StateEx-Prisoner of War4MS Nurses Foundation12,811Alcorn State University2,38F-10 Farm Property Carrier10,085MS Organ Donor725Belhaven College22Fannie Lou Hamer Fund1,616MS Public Broadcasting877Delta State University833Farm Families3,539MS State Equine Association873Holmes Community College5Fire Fighter2,324MS Tennis Association429Jackson State University4,30Fleet5,909MS Toughest Kids339Millsaps College34Fleet Rental Trailer2,171M W Stringer Lodge1,14Mississippi College42Friends of Jackson County Animal Shelter300Generic2,263Mississippi University for Women40Gentry High School19Drivers11,100Mississippi Valley State University1,24George County School District173Robert Burroughs18Rust College71Godd Star97National Rifle517University of Sustissippi19,23Governor0National Wild Turkey Federation1,561University of Sustissippi19,23Gorand Lodge1,355Navy & Marine Corp71Welcome Home Ole Miss82	•					1,746
Enterprise School District107MS MOTO Steps373Universities and Colleges: In StateEx-Prisoner of War4MS Nurses Foundation12,811Alcorn State University2,38F-10 Farm Property Carrier10,085MS Organ Donor725Belhaven College22Fannie Lou Hamer Fund1,616MS Public Broadcasting877Delta State University83Farm Families3,539MS State Equine Association873Holmes Community College5Fire Fighter2,324MS Tennis Association429Jackson State University4,30Fleet5,090MS Toughest Kids339Milsaps College34Fleet Rental Trailer2,171M W Stringer Lodge1,194Mississippi College42Forestry Association939NASCAR:Mississippi State University26,87Friends of Jackson County Animal Shelter300Generic2,263Mississippi Valley State University1,24George County School District173Robert Burroughs18Rust College76Gold Star97National Guard6,029Tougaloo College71Governor0National Wild Turkey Federation1,561University of Southern Mississippi6,400Grand Lodge1,355Navy & Marine Corp71Welcome Home Ole Miss82					•	334
Ex-Prisoner of War4MS Nurses Foundation12,811Alcorn State University2,38F-10 Farm Property Carrier10,085MS Organ Donor725Belhaven College22Fannie Lou Hamer Fund1,616MS Public Broadcasting877Delta State University83Farm Families3,539MS State Equine Association873Holmes Community College5Fire Fighter2,324MS Tennis Association429Jackson State University4,30Fleet5,909MS Toughest Kids339Millsaps College44Forestry Association939NASCAR:Mississippi College42Forestry Association939NASCAR:Mississippi State University26,87Friends of Jackson County Animal Shelter300Generic2,263Mississippi Valley State University1,24George County School District173Robert Burroughs18Rust College71Gold Star97National Guard6,029Tougaloo College71Governor0National Wild Turkey Federation1,561University of Southern Mississippi 6,400Grand Lodge1,355Navy & Marine Corp71Welcome Home Ole Miss82					•	
F-10 Farm Property Carrier10,085MS Organ Donor725Belhaven College22Fannie Lou Hamer Fund1,616MS Public Broadcasting877Delta State University83Farm Families3,539MS State Equine Association873Holmes Community College5Fire Fighter2,324MS Tennis Association429Jackson State University4,30Fleet5,909MS Toughest Kids339Millsaps College34Fleet Rental Trailer2,171M W Stringer Lodge1,194Mississippi College42Forestry Association939NASCAR:Mississippi University or Women400Gentry High School19Drivers11,100Mississippi Valley State University1,42George County School District173Robert Burroughs18Rust College71Gold Star97National Guard6,029Tougaloo College71Governor0National Wild Turkey Federation1,561University of Southern Mississippi19,23Grand Lodge1,355Navy & Marine Corp71Welcome Home Ole Miss82	•		•		5	2,383
Fannie Lou Hamer Fund1,616MS Public Broadcasting877Delta State University833Farm Families3,539MS State Equine Association873Holmes Community College5Fire Fighter2,324MS Tennis Association429Jackson State University4,30Fleet5,909MS Toughest Kids339Millsaps College34Fleet Rental Trailer2,171M W Stringer Lodge1,194Mississippi College42Forestry Association939NASCAR:Mississippi State University26,87Friends of Jackson County Animal Shelter300Generic2,263Mississippi Valley State University1,40George County School District173Robert Burroughs18Rust College1,24Gold Star97National Guard6,029Touglao College71Governor0National Wild Turkey Federation1,561University of Southern Mississippi6,400Grand Lodge1,355Navy & Marine Corp71Welcome Home Ole Miss82					-	226
Farm Families3,539MS State Equine Association873Holmes Community College5Fire Fighter2,324MS Tennis Association429Jackson State University4,30Fleet5,909MS Toughest Kids339Millsaps College34Fleet Rental Trailer2,171M W Stringer Lodge1,194Mississippi College42Forestry Association939NASCAR:Mississippi State University26,87Friends of Jackson County Animal Shelter300Generic2,263Mississippi Valley State University1,24George County School District173Robert Burroughs18Rust College71Gold Star97National Kifle517University of Mississippi19,23Governor0National Wild Turkey Federation1,561University of Southern Mississippi6,402Grand Lodge1,355Navy & Marine Corp71Welcome Home Ole Miss82			-		-	838
Fire Fighter2,324MS Tennis Association429Jackson State University4,30Fleet5,909MS Toughest Kids339Millsaps College34Fleet Rental Trailer2,171M W Stringer Lodge1,194Mississippi College42Forestry Association939NASCAR:Mississippi State University26,87Friends of Jackson County Animal Shelter300Generic2,263Mississippi Valley State University14George County School District173Robert Burroughs18Rust College16Gold Star97National Guard6,029Tougaloo College71Governor0National Wild Turkey Federation1,561University of Southern Mississippi19,233Grand Lodge1,355Navy & Marine Corp71Welcome Home Ole Miss82			-			57
Fleet5,909MS Toughest Kids339Millsaps College34Fleet Rental Trailer2,171M W Stringer Lodge1,194Mississippi College42Forestry Association939NASCAR:Mississippi State University26,87Friends of Jackson County Animal Shelter300Generic2,263Mississippi University for Women40Gentry High School19Drivers11,100Mississippi Valley State University1,24George County School District173Robert Burroughs18Rust College71Gold Star97National Guard6,029Tougaloo College71Governor0National Wild Turkey Federation1,561University of Southern Mississippi19,23Grand Lodge1,355Navy & Marine Corp71Welcome Home Ole Miss82			•		, .	
Fleet Rental Trailer2,171M W Stringer Lodge1,194Mississippi College42Forestry Association939NASCAR:Mississippi State University26,87Friends of Jackson County Animal Shelter300Generic2,263Mississippi University for Women40Gentry High School19Drivers11,100Mississippi Valley State University1,24George County School District173Robert Burroughs18Rust College71Gold Star97National Guard6,029Tougaloo College71Governor0National Wild Turkey Federation1,561University of Southern Mississippi6,400Grand Lodge1,355Navy & Marine Corp71Welcome Home Ole Miss82	-				-	
Forestry Association939NASCAR:Mississipi State University26,87Friends of Jackson County Animal Shelter300Generic2,263Mississippi University for Women40Gentry High School19Drivers11,100Mississippi Valley State University1,24George County School District173Robert Burroughs18Rust College16Germantown High School242National Guard6,029Tougaloo College71Gold Star97National Rifle517University of Mississippi19,23Governor0National Wild Turkey Federation1,561University of Southern Mississippi6,400Grand Lodge1,355Navy & Marine Corp71Welcome Home Ole Miss82			÷			
Friends of Jackson County Animal Shelter300Generic2,263Mississippi University for Women400Gentry High School19Drivers11,100Mississippi Valley State University1,24George County School District173Robert Burroughs18Rust College16Germantown High School242National Guard6,029Tougaloo College71Gold Star97National Rifle517University of Mississippi19,23Governor0National Wild Turkey Federation1,561University of Southern Mississippi6,400Grand Lodge1,355Navy & Marine Corp71Welcome Home Ole Miss82				1,174		
Gentry High School19Drivers11,100Mississipi Valley State University1,24George County School District173Robert Burroughs18Rust College16Germantown High School242National Guard6,029Tougaloo College71Gold Star97National Rifle517University of Mississippi19,23Governor0National Wild Turkey Federation1,561University of Southern Mississippi6,40Grand Lodge1,355Navy & Marine Corp71Welcome Home Ole Miss82	•			2 242		
George County School District173Robert Burroughs18Rust College16Germantown High School242National Guard6,029Tougaloo College71Gold Star97National Rifle517University of Mississippi19,23Governor0National Wild Turkey Federation1,561University of Southern Mississippi6,40Grand Lodge1,355Navy & Marine Corp71Welcome Home Ole Miss82	-					407
Germantown High School242National Guard6,029Tougaloo College71Gold Star97National Rifle517University of Mississippi19,23Governor0National Wild Turkey Federation1,561University of Southern Mississippi6,40Grand Lodge1,355Navy & Marine Corp71Welcome Home Ole Miss82						
Gold Star97National Rifle517University of Mississippi19,23Governor0National Wild Turkey Federation1,561University of Southern Mississippi6,40Grand Lodge1,355Navy & Marine Corp71Welcome Home Ole Miss82	5 ,		÷		-	165
Governor0National Wild Turkey Federation1,561University of Southern Mississippi6,40Grand Lodge1,355Navy & Marine Corp71Welcome Home Ole Miss82	-					716
Grand Lodge 1,355 Navy & Marine Corp 71 Welcome Home Ole Miss 82						19,239
			-			6,403
Gult Coast Regional Tourism Partnership 650 New Orleans Saints 5 617 William Carey College 50	-		· ·			826
out coast negional roution ratherismp 050 new orteans saints 5,017 William Carey College 50	Gulf Coast Regional Tourism Partnership	650	New Orleans Saints	5,617	William Carey College	508

Personalized plates continued next page 126

# Registrations (License Plates and/or Decals) Issued by Mississippi Counties Fiscal Year 2021

## Specialty, Military, University or Personalized Plates Issued (continued)

Universities and Colleges: Out of State		Wildlife:		Wildlife Enforcement	260
Auburn University	815	Bass	2,900	Wildlife Federation	807
Louisiana State University	2,951	Butterfly	4,555	Youth Soccer Association	192
University of Alabama	4,146	Deer	6,911	Zeta Phi Beta	873
University of Memphis	990	Eagle	106		
Vancleave School District	395	Hummingbird	3,748		
Vanity	108,928	Lab	5338		
Veteran	10,986	Mallard	1791		
Veteran of Foreign Wars	19	Rabbit	759		
Vietnam Veteran	1,245	Speckled Trout	1140		
Volunteer Services	58	Turkey	2263		
West Jones High School	183				
West Lauderdale Knights	186				

## Specialty, Military, University or Personalized Plates Issued Total: 694,568

## Motor Vehicle Registrations by County Fiscal Year 2021

County	Number	County	Number	County	Number	County	Number
Adams	30,392	Grenada	24,230	Leflore	25,789	Scott	30,339
Alcorn	37,290	Hancock	54,824	Lincoln	40,264	Sharkey	4,402
Amite	18,198	Harrison	210,173	Lowndes	62,431	Simpson	28,940
Attala	21,295	Hinds	215,406	Madison	125,989	Smith	18,620
Benton	10,223	Holmes	17,135	Marion	28,781	Stone	20,926
Bolivar	30,083	Humphreys	7,490	Marshall	42,753	Sunflower	20,966
Calhoun	16,431	Issaquena	1,940	Monroe	38,457	Tallahatchie	11,931
Carroll	12,677	Itawamba	24,628	Montgomery	14,171	Tate	31,891
Chickasaw	18,469	Jackson	157,822	Neshoba	30,381	Tippah	23,753
Choctaw	9,868	Jasper	18,763	Newton	22,623	Tishomingo	23,063
Claiborne	9,062	Jefferson	7,886	Noxubee	10,086	Tunica	9,507
Clarke	18,896	Jefferson Davis	13,689	Oktibbeha	37,524	Union	30,631
Clay	20,738	Jones	71,981	Panola	36,665	Walthall	16,554
Coahoma	19,475	Kemper	9,791	Pearl River	69,958	Warren	48,721
Copiah	32,077	Lafayette	48,328	Perry	14,931	Washington	40,557
Covington	23,273	Lamar	64,211	Pike	41,977	Wayne	23,447
Desoto	198,447	Lauderdale	69,702	Pontotoc	35,321	Webster	11,794
Forrest	68,349	Lawrence	14,357	Prentiss	25,190	Wilkinson	8,643
Franklin	9,982	Leake	22,035	Quitman	6,709	Winston	19,769
George	28,776	Lee	90,566	Rankin	185,648	Yalobusha	13,834
Greene	13,122					Yazoo	23,652

Total: 3,149,668

# Vehicle Fees and Tax Receipts Collected by Department of Revenue

Revised M	arch 2022	Number of Decals and	Decal and Plate Fees	Privilege Tax	Total Collections
	Classification	Plates			
Carriers based in M	s				
	Privilege Tax			\$13,474,839	\$13,474,839
	Additional Privilege			\$4,680,681	\$4,680,681
	Penalties			\$73,700	\$73,700
	Trauma Care Fund		\$227,602		\$227,602
	Fees: Decal / Plate / Permanent Trailer	58,147	\$932,361		\$932,361
	Mailing Fees		\$110,226		\$110,226
	Total Carriers in MS	58,147	\$1,270,189	\$18,229,220	\$19,499,409
Carriers based outs	ide MS				
	Privilege Tax			\$37,527,549	\$37,527,549
	Additional Privilege			\$16,083,228	\$16,083,228
	Total Carriers outside MS			\$53,610,777	\$53,610,777
Total Interstate		58,147	\$1,270,189	\$71,839,997	\$73,110,186

# Interstate Vehicle Fee and Tax Receipts for Apportioned Trucks, Trailers and Buses

## Intrastate Vehicle Fee and Tax Receipts

	Classification	Number of Decals and Plates	Decal and Plate Fees	Privilege Tax	Total Collections
State Issued Tags					
	Privilege Tax	79,750	\$954,533	\$17,077,175	\$18,031,707
	Additional Privilege			\$7,395,432	\$7,395,432
	Trauma Care Fund		\$319,656		\$319,656
	Mailing Fees		\$407,100		\$407,100
	Miscellaneous Expense		<u>\$0</u>		\$0
	Sub Total	79,750	\$1,681,289	\$24,472,606	\$26,153,895
	Government Tags	2,996	\$30,002		\$30,002
	Sheriff Office Tags	232	\$3,048		\$3,048
	Dealer Tags	11,653	\$58,073	\$310,835	\$368,908
	Dealer Permits	2,988		\$285,439	\$285,439
	Temporary Tags	42,940		\$192,926	\$192,926
	In Transit Tags	5,250		\$9,133	\$9,133
	Sub Total	66,059	\$91,124	\$798,333	\$889,456
	Total State Issued Plates	145,809	\$1,772,412	\$25,270,939	\$27,043,351
County Issued Tag	S				
, ,	Regular Tags	2,368,661	\$39,314,618		\$39,314,618
	Special Fee Tags	694,568	\$14,195,157		\$14,195,157
	Total County Issued Plates	3,063,229	\$53,509,775		\$53,509,775
Total Intrastate		3,209,038	\$55,282,187	\$25,270,939	\$80,553,126

# Additional Privilege Tax Collected on Vehicles in Excess of 10,000 Pounds Fiscal Year 2021

County	Amount	County	Amount	County	Amount	County	Amount
Adams	\$526,466	Grenada	\$172,917	Leflore	\$289,237	Scott	\$259,233
Alcorn	\$383,678	Hancock	\$157,655	Lincoln	\$338,097	Sharkey	\$58,367
Amite	\$164,388	Harrison	\$1,347,928	Lowndes	\$464,170	Simpson	\$175,758
Attala	\$200,714	Hinds	\$1,739,848	Madison	\$399,788	Smith	\$178,547
Benton	\$58,720	Holmes	\$101,006	Marion	\$1,127,907	Stone	\$280,623
Bolivar	\$330,092	Humphreys	\$70,725	Marshall	\$416,403	Sunflower	\$197,999
Calhoun	\$225,277	Issaquena	\$32,427	Monroe	\$256,483	Tallahatchie	\$126,064
Carroll	\$100,504	Itawamba	\$191,386	Montgomery	\$115,686	Tate	\$283,100
Chickasaw	\$169,522	Jackson	\$991,423	Neshoba	\$247,748	Tippah	\$364,217
Choctaw	\$53,498	Jasper	\$195,122	Newton	\$200,041	Tishomingo	\$183,785
Claiborne	\$46,540	Jefferson	\$40,622	Noxubee	\$116,531	Tunica	\$65,485
Clarke	\$128,410	Jefferson Davis	\$111,419	Oktibbeha	\$140,693	Union	\$320,389
Clay	\$212,759	Jones	\$1,068,644	Panola	\$463,784	Walthall	\$209,197
Coahoma	\$190,361	Kemper	\$41,969	Pearl River	\$319,062	Warren	\$306,704
Copiah	\$151,461	Lafayette	\$253,074	Perry	\$161,199	Washington	\$349,004
Covington	\$253,469	Lamar	\$416,613	Pike	\$310,065	Wayne	\$237,494
Desoto	\$1,150,578	Lauderdale	\$413,572	Pontotoc	\$334,046	Webster	\$77,958
Forrest	\$801,116	Lawrence	\$73,931	Prentiss	\$196,004	Wilkinson	\$74,663
Franklin	\$96,616	Leake	\$230,113	Quitman	\$60,384	Winston	\$138,728
George	\$366,513	Lee	\$666,156	Rankin	\$3,475,726	Yalobusha	\$97,141
Greene	\$131,577					Yazoo	\$168,586

Total: \$27,644,904

## **Titles**

	Fiscal Year 2021
Title Fees Transfers	\$10,932,254
Number of Motor Vehicle Titles Issued	987,285
Minajagingi Automatad Pagintration Vahin	La Information Natural

# Mississippi Automated Registration Vehicle Information Network

"...The Department of Revenue shall have charge of all the affairs of administering the laws of the state relative to vehicle registration and titling and manufactured housing titling..." MCA §63-21-3

# **Property Tax**

# **Homestead Exemption**

Applications by County & School Districts	page 131
Reimbursements by County & School Districts	page 132
Exempt Assessed Value by County & School Districts	page 133
Tax Loss County & Municipal Schools	page 134
Tax Loss Municipalities	page 135

# In Lieu

TVA Diversions to Counties & Municipalities	page 136
TVA Diversions to School Districts	page 137
Rail Car In Lieu Distributions by County	page 138
Grand Gulf Nuclear In Lieu Distributions	page 139

# **Ad Valorem Assessments**

Ad Valorem Assessments, Total Mississippi	page 140
Public Utilities Assessments by Class	page 141
Assessment of Personal Property by Category	page 142
Assessment of Real Property by Category	page 144
Ad Valorem Assessments, All Counties	page 146
Public Service and Transportation Assessments	page 148
Total All Counties	page 154

## **Homestead Exemption Applications**

**By Separate School District** 

Number of applications filed for regular Homestead Exemption and the number of applications filed for those over 65

and/or disabled. Elderly and Disabled are NOT included in the Totals for Regular Applicants.

**Bv Countv** 

	By County By Sep				By Separate Schoo	District		
	Regular	Elderly &		Regular	Elderly &	Separate School	Regular	Elderly &
County	Applicants	Disabled	County	Applicants	Disabled	District	Applicants	Disabled
Adams	3,128	3,734	Lincoln	4,467	3,920	Aberdeen	906	1,213
			Lowndes					
Alcorn	4,197			6,744	5,987	Amory	1,238	1,263 653
Amite	1,596		Madison	18,771	8,612	Baldwyn Bau Stel awia	601	
Attala	2,318		Marion	2,785	3,151	Bay St Louis	1,954	
Benton	1,047		Marshall	4,505	4,182	Biloxi	3,062	
Bolivar	3,059		Monroe	4,704		Booneville	601	
Calhoun	1,763		Montgomery	1,276		Brookhaven	2,168	
Carroll	1,437		Neshoba	3,215	2,854	Canton	1,817	,
Chickasaw	1,945		Newton	2,717		Clarksdale	956	<i>,</i>
Choctaw	1,052	,	Noxubee	938	1,282	Clinton	5,006	
Claiborne	815		Oktibbeha	4,936		Columbia	1,045	
Clarke	2,095		Panola	3,789	,	Columbus	2,532	
Clay	2,080		Pearl River	6,749	,	Corinth	1,337	
Coahoma	1,837		Perry	1,381	1,420	Forest	722	
Copiah	3,182		Pike	4,132		Greenville	1,987	
Covington	2,416		Pontotoc	4,281	3,352	Grenada	2,434	
Desoto	27,114		Prentiss	3,217		Gulfport	3,157	
Forrest	7,702		Quitman	633		Hattiesburg	2,377	
Franklin	970	,	Rankin	25,637		Hazlehurst	1,064	,
George	3,229		Scott	2,988		Holly Spring	1,174	
Greene	1,556	1,346	Sharkey	358	473	Holmes Consolidated	1,376	,
Grenada	2,434	2,738	Simpson	3,166	2,922	Houston	1,214	1,262
Hancock	6,170	5,597	Smith	2,148	1,972	Jackson	16,193	9,293
Harrison	22,259	18,143	Stone	2,263	2,038	Kosciusko	1,360	1,364
Hinds	29,605	15,712	Sunflower	2,047	2,285	Laurel	1,305	1,630
Holmes	1,376	2,044	Tallahatchie	1,066	1,475	Leflore Consolidated	2,462	2,631
Humphreys	715	983	Tate	3,586	3,251	Long beach	2,209	1,922
Issaquena	101	129	Tippah	2,856	2,853	Louisville	2,248	2,491
Itawamba	3,401	3,001	Tishomingo	2,710	2,881	McComb	1,445	1,797
Jackson	18,692	15,113	Tunica	621	494	Meridian	3,290	3,376
Jasper	2,046	2,160	Union	3,677	3,148	Moss Point	1,802	3,064
Jefferson	710	931	Walthall	1,713	2,132	New Albany	1,256	1,175
Jefferson Davis	1,251	1,691	Warren	5,642	4,761	Ocean Spring	5,186	3,141
Jones	7,296	7,310	Washington	3,974	4,985	Okolona	479	674
Kemper	919	1,236	Wayne	2,460	2,247	Oktibbeha Consolidated	4,936	3,274
Lafayette	6,561	4,086	Webster	1,370	1,262	Oxford	3,650	2,130
Lamar	9,008	4,862	Wilkinson	780		Pascagoula	4,294	
Lauderdale	8,713		Winston	2,248	2,491	Pass Christian	1,556	
Lawrence	1,619		Yalobusha	1,541		Pearl	2,655	
Leake	2,418		Yazoo	2,337		Petal	3,230	
Lee	11,782			, -		Philadelphia	705	
Leflore	2,462		Totals	368,504	301,805	Picayune	2,379	
	,	,		,	,	Pont City	1,666	
						Richton	406	
	_					Senatobia	1,128	
	( Ca	londar	Vpar 2020				.,	

# Calendar Year 2020

\* Drew SSD - Consolidated into Sunflower County School District July 1, 2012

\* Indianola SSD - consolidated into Sunflower County Consolidated School District July 1, 2014

\* Starkville SSD - consolidated into Oktibbeha Consolidated School District July 1, 2015

\* Clay County School - consolidated into West Point Consolidated School District on July 1, 2015

\* Durant school district - consolidated into Holmes County School District on July 1, 2018, Holmes County Consolidated School District.

\* Winona school district - consolidated into Montgomery County School District on July 1, 2018, Winona-Montgomery County School District.

Yazoo City

Totals

Tupelo

Sunflower Consolidated

West Point Consolidated

Winona-Montgomery

\* Greenwood School District - consolidated into Lefore County School District on July 1, 2019, Lefore County Consoldated School District.

Mississippi Department of Revenue Annual Report Fiscal Year 2021

2,285

3,958

2,318

1,505

996

2,047

5,392

2,080

1,275

905

116,267 103,640

## Homestead Exemption Reimbursements

## **By County**

## **By Separate School District**

County	County Regular Applicants	Municipality Elderly & Disabled	County	County Regular Applicants	Municipality Elderly & Disabled	Separate School District	Combined Regular, Elderly & Disabled
Adams	\$610,039	\$289,326	Lincoln	\$557,721	\$201,768	Aberdeen	\$93,782
Alcorn	\$644,496	\$304,139	Lowndes	\$887,707	\$381,286	Amory	\$110,864
Amite	\$285,799	\$32,792	Madison	\$2,277,756	\$237,422	Baldwyn	\$55,485
Attala	\$301,924	\$120,542	Marion	\$431,521	\$84,737	Bay St Louis	\$164,738
Benton	\$205,681	\$23,770	Marshall	\$666,286	\$130,200	Biloxi	\$278,990
Bolivar	\$559,138	\$370,347	Monroe	\$629,704	\$286,367	Booneville	\$56,620
Calhoun	\$329,908	\$92,124	Montgomery	\$123,423	\$123,711	Brookhaven	\$210,248
Carroll	\$266,249	\$27,475	Neshoba	\$476,126	\$70,616	Canton	\$156,413
Chickasaw	\$217,603	\$114,671	Newton	\$472,652	\$106,065	Clarksdale	\$127,762
Choctaw	\$195,654	\$35,106	Noxubee	\$197,101	\$74,502	Clinton	\$338,105
Claiborne	\$155,424		Oktibbeha	\$364,534		Columbia	\$95,766
Clarke	\$374,407		Panola	\$685,912	\$194,389	Columbus	\$300,911
Clay	\$195,417	\$202,250	Pearl River	\$1,000,622	\$246,077	Corinth	\$129,768
Coahoma	\$294,880	\$279,639	Perry	\$210,976	\$30,798	Forest	\$71,005
Copiah	\$477,714	\$171,045	Pike	\$630,321	\$258,553	Greenville	\$271,666
Covington	\$395,734	\$33,860	Pontotoc	\$545,380	\$16,748	Grenada	\$229,752
Desoto	\$3,708,807	\$366,329	Prentiss	\$493,007	\$190,717	Gulfport	\$346,600
Forrest	\$833,934	\$614,662	Quitman	\$142,044	\$74,366	Hattiesburg	\$242,621
Franklin	\$180,508		Rankin	\$3,350,617	\$433,629	Hazlehurst	\$101,945
George	\$517,996	\$25,550	Scott	\$426,720	\$71,560	Holly Springs	\$105,302
Greene	\$257,648		Sharkey	\$73,961	\$49,639	Holmes	\$151,918
Grenada	\$229,752		Simpson	\$540,824	\$82,992	Houston	\$109,669
Hancock	\$875,278		Smith	\$366,006	\$39,405	Jackson	\$1,809,719
Harrison	\$2,718,534		Stone	\$381,999	\$42,120	Kosciusko	\$120,594
Hinds	\$2,558,864	\$2,522,924	Sunflower	\$384,965	\$294,395	Laurel	\$172,101
Holmes	\$151,918	\$108,060	Tallahatchie	\$225,574		Leflore	\$226,296
Humphreys	\$150,857	\$65,540	Tate	\$519,213		Long Beach	\$198,347
Issaquena	\$20,405	\$2,720	Tippah	\$507,260	\$45,320	Louisville	\$210,465
Itawamba	\$569,018		Tishomingo	\$504,667	\$67,243	McComb	\$178,004
Jackson	\$2,063,124		Tunica	\$99,034	\$15,134	Meridian	\$388,695
Jasper	\$373,574		Union	\$499,152	\$39,780	Moss Point	\$290,056
Jefferson	\$145,523	\$28,425	Walthall	\$342,045	\$36,010	New Albany	\$107,452
Jefferson Davis	\$259,263	\$25,435	Warren	\$988,696	\$311,033	Ocean Springs	\$370,073
Jones	\$1,168,037	\$324,981	Washington	\$581,471	\$649,214	Okolona	\$51,034
Kemper	\$191,288	\$22,103	Wayne	\$418,218	\$70,291	Oktibbeha	\$364,534
Lafayette	\$689,612	\$200,136	Webster	\$233,498	\$48,233	Oxford	\$256,758
Lamar	\$1,220,366		Wilkinson	\$156,691	\$31,937	Pascagoula	\$428,948
Lauderdale	\$1,157,019	\$550,761	Winston	\$210,465	\$106,528	Pass Christian	\$134,358
Lawrence	\$294,267		Yalobusha	\$312,793	\$90,832	Pearl	\$230,723
Leake	\$421,641	\$52,543	Yazoo	\$342,934		Petal	\$233,070
Lee	\$1,372,739	\$742,141		<i>vo</i> . <i>=,vo</i> .	÷··•,==,	Philadelphia	\$62,898
Leflore	\$228,852		Totals	\$50,128,497	\$18,039,157	Picayune	\$225,809
	<i>+0,052</i>	<i>q</i> =10,011		<i>,,.</i>		Pontotoc City	\$132,586
						Richton	\$37,725
						Senatobia	\$88,126
	-	Calardan.	Voer 202	0		Sunflower	\$192,486
	C	Julenaar	Year 2020	J		Tupelo	\$415,033
						West Point	\$105.000 \$105.417

\* Note: See "Homestead Exemption Applications" report in this section for consolidation notices.

\$195,417

\$123,423

\$84,386

\$11,079,044

West Point

Yazoo City

Totals

Winona-Montgomery

## **Exempt Assessed Values Homestead Exemption**

## **By County**

## **By Separate School District**

	Exempt Assessed		Exempt Assessed		Exempt Assessed
County	Value	County	Value	Separate School District	Value
Adams	\$39,063,960	Lincoln	\$52,174,592	Aberdeen	\$11,403,537
Alcorn	\$50,111,751	Lowndes	\$80,862,001	Amory	\$14,624,145
Amite	\$18,783,145	Madison	\$198,007,422	Baldwyn	\$7,773,252
Attala	\$27,376,059	Marion	\$34,190,772	Bay St Louis	\$26,830,921
Benton	\$11,637,197	Marshall	\$53,841,346	Biloxi	\$43,401,506
Bolivar	\$37,623,595	Monroe	\$53,749,349	Booneville	\$7,039,924
Calhoun	\$20,877,970	Montgomery	\$15,042,782	Brookhaven	\$26,755,478
Carroll	\$17,063,424	Neshoba	\$37,844,773	Canton	\$21,547,860
Chickasaw	\$21,219,631	Newton	\$30,018,877	Clarksdale	\$10,766,939
Choctaw	\$12,579,257	Noxubee	\$10,534,380	Clinton	\$53,738,520
Claiborne	\$8,409,164	Oktibbeha	\$55,928,390	Columbia	\$12,946,101
Clarke	\$24,457,471	Panola	\$43,538,776	Columbus	\$33,048,970
Clay	\$28,078,125	Pearl River	\$87,779,750	Corinth	\$17,842,851
Coahoma	\$20,645,282	Perry	\$16,197,223	Forest	\$7,931,189
Copiah	\$35,695,208	Pike	\$49,208,239	Greenville	\$24,666,094
Covington	\$25,279,082	Pontotoc	\$44,533,126	Grenada	\$32,081,301
Desoto	\$307,954,408	Prentiss	\$37,704,122	Gulfport	\$43,817,766
Forrest	\$91,599,416	Quitman	\$6,563,234	Hattiesburg	\$29,121,867
Franklin	\$11,594,939	Rankin	\$298,774,952	Hazlehurst	\$11,971,663
George	\$35,961,020	Scott	\$30,443,868	Holly Springs	\$14,602,437
Greene	\$16,500,689	Sharkey	\$4,489,363	Holmes	\$14,012,552
Grenada	\$32,081,301	Simpson	\$33,836,042	Houston	\$13,126,426
Hancock	\$83,792,141	Smith	\$24,334,832	Jackson	\$150,816,969
Harrison	\$283,069,471	Stone	\$25,051,071	Kosciusko	\$16,600,505
Hinds	\$284,429,682	Sunflower	\$23,438,498	Laurel	\$17,348,088
Holmes	\$14,012,552	Tallahatchie	\$12,326,418	Leflore	\$29,283,454
Humphreys	\$8,784,276	Tate	\$43,435,984	Long Beach	\$29,412,650
Issaquena	\$1,269,650	Tippah	\$30,563,940	Louisville	\$28,280,847
Itawamba	\$36,168,555	Tishomingo	\$31,575,189	McComb	\$18,594,844
Jackson	\$223,518,839	Tunica	\$5,999,485	Meridian	\$39,507,093
Jasper	\$25,472,621	Union	\$40,059,162	Moss Point	\$27,270,885
Jefferson	\$7,872,065	Walthall	\$22,635,326	New Albany	\$15,005,654
Jefferson Davis	\$16,324,998	Warren	\$67,572,380	Ocean Springs	\$61,018,953
Jones	\$90,952,783	Washington	\$47,731,634	Okolona	\$5,753,384
Kemper	\$12,042,216	Wayne	\$28,814,734	Oktibbeha	\$55,928,390
Lafayette	\$73,139,595	Webster	\$16,425,871	Oxford	\$41,903,290
Lamar	\$98,031,984	Wilkinson	\$9,181,989	Pascagoula	\$49,633,943
Lauderdale	\$105,345,144	Winston	\$28,280,847	Pass Christian	\$21,156,841
Lawrence	\$20,154,872	Yalobusha	\$18,817,368	Pearl	\$32,143,348
Leake	\$27,025,495	Yazoo	\$27,772,733	Petal	\$35,606,234
Lee	\$145,671,879			Philadelphia	\$9,153,649
Leflore	\$29,283,454	Totals	\$4,260,235,206	Picayune	\$32,295,725
				Pontotoc	\$18,145,064
				Richton	\$5,051,130
				Constant and the	C4 4 4 70 000

## Calendar Year 2020

Senatobia

Sunflower

West Point

Yazoo City

Tupelo

Totals

\$14,170,928

\$23,438,498

# Homestead Exemption Actual Tax Loss Combined County and Municipal School Districts

# Calendar Year 2020

County	Regular	Elderly & Disabled	County	Regular	Elderly & Disabled
Adams	\$708,557	\$2,476,850	Lincoln	\$1,117,795	\$2,823,850
Alcorn	\$998,286	\$3,003,542	Lowndes	\$1,746,100	\$3,593,226
Amite	\$369,487	\$759,149	Madison	\$5,411,248	\$5,859,755
Attala	\$544,368	\$1,468,576	Marion	\$649,906	\$2,462,262
Benton	\$213,237	\$719,602	Marshall	\$1,125,761	\$3,426,671
Bolivar	\$762,523	\$2,176,666	Monroe	\$1,097,687	\$3,014,205
Calhoun	\$398,514	\$1,270,946	Montgomery	\$285,768	\$1,034,583
Carroll	\$331,380	\$928,226	Neshoba	\$794,018	\$2,033,491
Chickasaw	\$412,363	\$1,463,493	Newton	\$621,338	\$1,722,876
Choctaw	\$251,058	\$513,727	Noxubee	\$188,726	\$681,176
Claiborne	\$152,244	\$489,607	Oktibbeha	\$1,365,503	\$2,701,825
Clarke	\$485,754	\$1,355,056	Panola	\$886,242	\$2,828,152
Clay	\$540,522	\$1,578,947	Pearl River	\$1,742,596	\$5,192,149
Coahoma	\$397,974	\$1,270,384	Perry	\$325,034	\$866,188
Copiah	\$714,567	\$2,079,483	Pike	\$964,815	\$3,147,017
Covington	\$554,221	\$982,892	Pontotoc	\$1,007,198	\$2,464,838
Desoto	\$7,923,948	\$10,789,348	Prentiss	\$750,403	\$2,366,607
Forrest	\$2,020,900	\$5,258,387	Quitman	\$110,568	\$560,230
Franklin	\$224,804	\$662,216	Rankin	\$7,238,630	\$11,381,435
George	\$810,099	\$1,933,967	Scott	\$666,614	\$1,685,190
Greene	\$363,492	\$969,125	Sharkey	\$79,868	\$292,899
Grenada	\$625,290	\$1,650,500	Simpson	\$718,550	\$1,689,809
Hancock	\$1,749,234	\$3,838,595	Smith	\$508,759	\$1,168,903
Harrison	\$6,150,834	\$12,107,576	Stone	\$537,288	\$1,562,891
Hinds	\$6,636,657	\$14,320,779	Sunflower	\$458,202	\$1,410,801
Holmes	\$232,014	\$1,089,722	Tallahatchie	\$211,464	\$836,792
Humphreys	\$148,246	\$826,204	Tate	\$928,344	\$2,969,158
Issaquena	\$22,824	\$65,635	Tippah	\$625,808	\$1,751,652
Itawamba	\$785,751	\$2,111,270	Tishomingo	\$619,584	\$1,657,462
Jackson	\$4,983,924	\$12,097,070	Tunica	\$135,438	\$321,888
Jasper	\$489,946	\$1,377,391	Union	\$873,922	\$2,225,934
Jefferson	\$135,838	\$480,466	Walthall	\$403,063	\$1,572,395
Jefferson Davis	\$266,609	\$1,266,591	Warren	\$1,485,599	\$5,683,603
Jones	\$1,859,226	\$5,868,942	Washington	\$907,659	\$3,055,623
Kemper	\$203,826	\$502,853	Wayne	\$599,450	\$1,307,828
Lafayette	\$1,820,701	\$2,751,220	Webster	\$346,224	\$870,604
Lamar	\$2,514,577	\$6,561,774	Wilkinson	\$163,622	\$636,941
Lauderdale	\$2,228,401	\$5,656,641	Winston	\$537,090	\$1,595,245
Lawrence	\$398,348	\$1,229,285	Yalobusha	\$328,182	\$1,350,572
Leake	\$551,126	\$1,557,839	Yazoo	\$543,594	\$1,690,686
Lee	\$3,294,501	\$6,458,872			
Leflore	\$595,692	\$1,645,285	Total	\$93,979,523	\$219,112,111

# Homestead Exemption Actual Tax Loss Municipalities CY 2020: \$37,810,056

Municipality	Amount	Municipality	Amount	Municipality	Amount	Municipality	Amount
Abbeville	\$2,246	Duncan	\$7,538	Macon	\$91,349	Roxie	\$7,491
Aberdeen	\$238,754	Durant	\$45,461	Madison	\$565,731	Ruleville	\$105,543
Ackerman	\$51,045	Ecru	\$15,693	Magee	\$43,711	Sallis	\$1,444
Alligator	\$938	Eden	\$0	Magnolia	\$49,934	Saltillo	\$82,735
Amory	\$263,081	Edwards	\$21,523	Mantachie	\$0	Sandersville	\$16,683
Anguilla	\$22,687	Ellisville	\$72,571	Mantee	\$0	Sardis	\$45,040
Arcola	\$8,493	Enterprise	\$18,212	Marietta	\$3,043	Satartia	\$0
Artesia	\$4,497	Ethel	\$5,890	Marion	\$26,042	Schlater	\$0
Ashland	\$11,088	Eupora	\$39,365	Marks	\$61,705	Scooba	\$9,791
Baldwyn (Lee Cnty)	\$40,369	Falcon	\$1,212	Mathiston (Choctaw Cnty)	\$1,605	Sebastapol	\$2,246
Baldwyn (Prentiss Cnty)	\$39,352	Falkner	\$0	Mathiston (Webster Cnty)	\$9,747	Seminary	\$3,007
Bassfield	\$1,702	Farmington	\$71,342	Mayersville	\$6,027	Senatobia	\$134,656
Batesville	\$179,270	Fayette	\$49,668	Mccomb	\$297,223	Shannon	\$25,744
Bay Springs	\$31,242	Flora	\$31,273	Mccool	\$1,113	Shaw (Bolivar Cnty)	\$68,334
Bay St Louis	\$250,928	Florence	\$81,168	Mclain	\$8,597	Shaw (Sunflower Cnty)	\$2,286
Beaumont	\$19,372	Flowood	\$120,983	Meadville	\$9,566	Shelby	\$74,416
Beauregard	\$1,278	Forest	\$29,223	Mendenhall	\$49,452	Sherman (Lee Cnty)	\$295
Belmont	\$31,967	Friars Point	\$39,968	Meridian	\$1,029,936	Sherman (Pontotoc Cnty)	\$8,344
Belzoni	\$134,828	Fulton	\$72,211	Merigold	\$28,152	Sherman (Union Cnty)	\$4,253
Benoit	\$5,999	Gattman	\$661	Metcalfe	\$15,722	Shubuta	\$14,165
Bentonia	\$3,569	Gautier	\$499,641	Mize	\$5,188	Shuqulak	\$14,139
Beulah	\$6,742	Georgetown	\$5,552	Monticello	\$53,508	Sidon	\$0
Big Creek	\$2,469	Glen	\$0	Montrose	\$1,016	Silver Creek	\$2,542
Biloxi	\$809,222	Glendora	\$2,598	Moorehead	\$64,619	Silver City	\$3,677
Blue Mountain	\$8,801	Gloster	\$22,400	Morgan City	\$0	Slate Springs	\$1,302
Blue Springs	\$2,169	Golden	\$4,282	Morton	\$61,374	Sledge	\$13,576
Bolton	\$9,597	Goodman	\$8,397	Moss Point	\$584,628	Smithville	\$19,039
Booneville	\$234,206	Greenville	\$1,166,784	Mound Bayou	\$47,345	Snow Lake Shores	\$11,097
Boyle	\$8,840	Greenwood	\$399,739	Mt. Olive	\$19,000	Soso	\$0
Brandon	\$783,308	Grenada	\$571,517	Myrtle	\$8,077	Southaven	\$1,425,761
Braxton	\$1,511	Gulfport	\$1,425,627	N Carrollton	\$10,082	Starkville	\$319,431
Brookhaven	\$306,856	Gunnison	\$9,961	Natchez	\$513,526	State line (Greene Cnty)	\$3,569
Brooksville	\$46,012	Guntown	\$33,515	Nettleton (Lee Cnty)	\$23,213	State line (Wayne Cnty)	\$5,456
Bruce	\$29,810	Hatley	\$11,770	Nettleton (Monroe Cnty)	\$22,531	Stonewall	\$33,335
Bude	\$13,511	Hattiesburg (Forrest Cnty)	\$907,143	New Albany	\$56,161	Sturgis	\$8,474
Burnsville	\$12,164	Hattiesburg (Lamar Cnty)	\$106,073	New Augusta	\$13,193	Summit	\$44,137
Byhalia	\$16,133	Hazlehurst	\$105,691	New Hebron	\$9,326	Sumner	\$25,076
Byram	\$203,215	Heidelberg	\$14,723	Newton	\$74,050	Sumrall	\$32,633
Caledonia	\$4,803	Hernando	\$437,396	Noxapater	\$7,293	Sunflower	\$23,078
Calhoun City	\$44,401	Hickory	\$4,952	Oakland	\$10,803	Sylvarena	\$0
Canton	\$264,406	Hickory Flat	\$7,115	Ocean Springs	\$425,442	Taylor	\$3,440
Carrollton	\$12,503	Hollandale	\$107,926	Okolona	\$78,788	Taylorsville	\$38,469
Carthage	\$55,565	Holly Springs	\$152,952	Olive Branch	\$1,011,193	Tchula	\$17,926
Cary	\$9,964	Horn Lake	\$518,048	Osyka	\$10,828	Terry	\$24,491
Centreville (Amite Cnty)	\$4,020	Houlka	\$9,767	Oxford	\$310,774	Thaxton	\$0
Centreville (Wilkinson Cnty)	\$24,929	Houston	\$80,211	Pace	\$15,513	Tishomingo	\$6,197
Charleston	\$93,208	Indianola	\$270,240	Pachuta	\$5,360	Toccopola	\$0,177
Chunky	\$4,264	Inverness	\$45,375	Paden	\$719	Tremont	\$0 \$0
Clarksdale	\$633,275	Isola	\$27,807	Pascagoula	\$651,164	Tunica	\$17,204
Cleveland	\$364,351	ltta Bena	\$44,669	Pass Christian	\$271,642	Tupelo	\$954,762
Clinton	\$834,485	luka	\$41,938	Paulding	\$271,042 \$0	Tutwiler	\$20,651
Coahoma	\$3,867	Jackson (Hinds Cnty)	\$4,785,344	Pearl	\$509,996	Tylertown	\$74,005
Coffeeville	\$27,329	Jackson (Madison Cnty)	\$1,406	Pelahatchie	\$21,971	Union (Neshoba Cnty)	\$8,324
Coldwater	\$30,155	Jonestown	\$30,714	Petal	\$330,613	Union (Newton Cnty)	\$26,405
Collins	\$18,102	Jumpertown	\$5,044	Philidelphia	\$91,379	Union (Pontotoc Cnty)	\$20,405 \$0
Columbia	\$97,938	Kilmichael	\$29,794	Picayune	\$305,472	Utica	\$12,726
Columbus	\$681,389	Kosciusko	\$142,797	Pickens	\$20,361	Vaiden	\$19,971
Como	\$29,866	Kossuth	\$0	Pittsboro	\$2,010	Vardaman	\$19,832
Corinth	\$887,798	Lake (Newton)	\$1,010	Plantersville	\$29,972	Verona	\$46,903
Courtland	\$2,534	Lake (Scott)	\$3,168	Polkville	\$2 <i>9,912</i> \$0	Vicksburg	\$438,054
Crawford	\$9,438	Lambert	\$53,708	Pontotoc	\$0 \$0	Walls	\$13,964
Crenshaw (Panola Cnty)	\$9,243	Laurel	\$421,698	Pope	\$2,107	Walnut	\$3,487
Crenshaw (Quitman Cnty)	\$1,515	Leakesville	\$18,741	Poplarville	\$75,292	Walnut Grove	\$3,649
Crosby (Amite Cnty)	\$1,749	Learned		Port Gibson		Walthall	\$931
3.		Leland	\$1,269		\$30,455 \$12,926		، دود \$98,998
Crosby (Wilkinson Cnty)	\$4,080		\$103,292	Potts Camp		Water Valley	
Crowder (Panola Cnty)	\$5,245	Lena	\$1,121	Prentiss	\$45,579	Waveland	\$178,221
Crowder (Quitman Cnty)	\$9,114	Lexington	\$51,165	Puckett	\$0 \$50 85 4	Waynesboro	\$78,897
Cruger	\$5,235	Liberty	\$13,234	Purvis	\$59,854	Webb	\$16,836
Crystal Springs	\$126,877	Long Beach	\$650,536	Quitman	\$69,096	Weir	\$5,819
D Lo	\$4,005	Louin	\$1,582	Raleigh	\$22,452	Wesson (Copiah Cnty)	\$31,513
Decatur	\$32,485	Louise	\$6,901	Raymond	\$21,037	Wesson (Lincoln Cnty)	\$1,205
Dekalb	\$21,713	Louisville	\$126,489	Renova	\$17,604	West	\$4,731
Derma Diamandhaad	\$15,805	Lucedale	\$28,897	Richland	\$79,359	West Point	\$291,808
Diamondhead	\$369,681	Lula	\$4,547	Richton	\$23,907	Wiggins	\$56,334
D'Iberville	\$179,343	Lumberton (Lamar Cnty)	\$53,096	Ridgeland	\$256,732	Winona	\$151,725
Doddsville	\$4,457	Lumberton (Pearl River Cnty)	\$0	Rienzi	\$18,553	Winstonville	\$14,625
Drew	\$58,058	Lyon	\$22,450	Ripley	\$40,229	Woodland	\$0
Duck Hill	\$30,434	Maben (Oktibbeha Cnty)	\$10,656	Rolling Fork	\$97,880	Woodville	\$30,576
Dumas	\$0	Maben (Webster Cnty)	\$5,656	Rosedale	\$78,413	Yazoo	\$379,335
Mississippi Department of	Revenue Annu	al Report Fiscal Year 2021					135

# Tennessee Valley Authority Payments to Counties and Municipalities Fiscal Year 2021

County	Amount	Municipality	Amount	Municipality	Amount
Alcorn	\$333,989	Abbeville	\$3,676	Maben	\$5,837
Attalla	\$22,985	Aberdeen	\$181,938	Macon	\$28,336
Benton		Ackerman	\$11,439	Mantachie	\$11,630
Calhoun	\$70,043	Algoma	\$5,800	Mantee	\$1,563
Chickasaw	\$96,128	Amory	\$123,329	Marietta	\$4,441
Choctaw		Artesia	\$2,475	Mathiston	\$5,311
Clay	\$156,110	Ashland	\$13,120	Myrtle	\$4,478
Desoto	,, .	Baldwyn	\$56,572	Nettleton	\$19,167
Grenada	\$677,082	Batesville	\$204,495	New Albany	\$112,042
Itawamba	\$145,703	Belmont	\$26,364	Noxapater	\$5,020
Kemper	\$94,209	Big Creek	\$1,134	Oakland	\$72
Lafayette	\$402,436	Blue Mountain	\$10,841	Okolona	\$18,241
Leake	\$176,898	Blue Springs	\$3,656	Olive Branch	\$615,760
Lee	\$430,883	Booneville	\$148,782	Oxford	\$318,805
Lowndes	\$3,012,918	Brooksville	\$5,221	Paden	\$706
Marshall	\$256,266	Bruce	\$49,523	Philadelphia	\$143,173
Monroe	\$521,384	Burnsville	\$9,996	Pittsboro	\$2,325
Neshoba	\$226,266	Byhalia	\$32,985	Plantersville	\$9,061
	. ,	,			
Newton	\$36,973	Caledonia	\$11,648	Pontotoc	\$94,053
Noxubee	\$129,327	Calhoun City	\$17,144	Pope	\$531
Oktibbeha	\$177,541	Carthage	\$2,200	Potts Camp	\$5,928
Panola	\$148,762	Coffeeville	\$8,938	Rienzi	\$2,444
Pontotoc	\$167,654	Columbus	\$348,675	Ripley	\$67,271
Prentiss	\$96,727	Corinth	\$186,841	Saltillo	\$53,690
Quitman	\$2,585	Courtland	\$36	Scooba	\$7,807
Rankin	\$155,101	Crawford	\$2,023	Sebastopol	\$5,278
Scott	\$99,527	Crowder	\$4,629	Shannon	\$15,651
Tallahatchie	\$38,837	Dekalb	\$13,587	Sherman	\$7,740
Tate	\$59,743	Derma	\$6,037	Shuqualak	\$2,487
Tippah	\$171,877	Dumas	\$2,717	Slate Springs	\$939
Tishomingo	\$2,884,168	Ecru	\$31,539	Smithville	\$6,818
Tunica	\$154	Eupora	\$35,927	Snow Lake Shores	\$2,399
Union	\$230,724	Falkner	\$2,815	Southaven	\$15,246
Webster	\$46,199	Farmington	\$14,364	Starkville	\$397,030
Winston	\$86,483	Flowood	\$6,953	Sturgis	\$1,889
Yalobusha	\$89,161	Forest	\$5,999	Taylor	\$3,233
		French Camp	\$2,569	Thaxton	\$4,449
Total	\$11,244,843	Fulton	\$96,504	Tishomingo	\$4,491
		Gattman	\$761	Toccopola	\$1,465
		Glenn	\$2,910	Tremont	\$3,928
		Golden	\$4,263	Tupelo	\$734,792
		Grenada	\$16,512	Union	\$720
		Guntown	\$19,037	Vardaman	\$15,179
		Hatley	\$4,266	Verona	\$21,025
		Hickory Flat	\$5,549	Walnut	\$19,838
		Holly Springs	\$111,839	Walnut Grove	\$4,834
		Houlka	\$7,080	Walthall	\$1,282
		Houston	\$61,156	Water Valley	\$60,493
		luka	\$43,391	Weir	\$2,260
		Jumpertown	\$3,551	West Point	\$97,666
		Kosciusko	\$416	Woodland	\$1,395
		Kossuth	\$3,541		• , -
		Lake	\$6,813		
		Louisville	\$117,733	Total	\$5,071,527
		LOUISVILLE	دد ۱٬۱۱۴	, otai	25,071,527

Note: Beginning in fiscal year 2016 the Department of Revenue remits an annual payment in December from TVA collections instead of prior fiscal years bi-annual payments in June and December.

# Tennessee Valley Authority Payments to School Districts Fiscal Year 2021

Alcorn CSD	\$107,553	Aberdeen SSD	\$61,694
Attalla CSD	\$2,482	Amory SSD	\$79,355
Benton CSD	\$7,022	Baldwyn SSD	\$22,203
Calhoun CSD	\$7,022 \$54,108	Booneville SSD	\$28,340
Chickasaw CSD	\$10,362	Coffeeville SPD	\$20,540
Choctaw CSD	\$7,012	Columbus SSD	\$457,353
Clay CSD	\$7,012 \$0	Corinth SSD	\$75,209
Desoto CSD	\$210,336	Forest SSD	\$10,400
Itawamba CSD	\$85,975	Grenada SSD	\$231,198
Kemper CSD	\$38,534	Holly Springs SSD	\$43,191
Lafayette CSD	\$100,413	Houston SSD	\$37,862
Leake CSD	\$61,310	Kosciusko SSD	\$5,318
Lee CSD	\$198,442	Louisville SSD	\$70,234
Lowndes CSD	\$686,527	Nettleton Line SPD	\$47,389
Marshall CSD	\$92,482	New Albany SSD	\$52,674
Monroe CSD	\$119,037	Newton SPD	\$4,511
Neshoba CSD	\$85,222	Okolona SSD	\$15,967
Newton CSD	\$7,685	Oxford SSD	\$142,303
Noxubee CSD	\$55,455	Panola North SPD	\$29,844
Oktibbeha CSD	\$0	Panola South SPD	\$88,614
Pontotoc CSD	\$63,226	Pearl SSD	\$9,898
Prentiss CSD	\$60,926	Philadelphia SSD	\$27,550
Quitman CSD	\$1,888	Pontotoc SSD	\$39,522
Rankin CSD	\$44,120	Senatobia SSD	\$8,601
Scott CSD	\$26,543	Starkville SSD	\$194,633
Tate CSD	\$11,313	Tallahatchie East SPD	\$8,028
Tishomingo CSD	\$991,948	Tallahatchie West SPD	\$4,918
Tunica CSD	\$51	Tippah North SPD	\$28,888
Union CSD	\$65,606	Tippah South SPD	\$63,042
Webster CSD	\$29,038	Tupelo SSD	\$200,368
Winston	\$0	Union SPD	\$13,341
Yalobusha	\$0	Water Valley SPD	\$35,470
		West Point SSD	\$85,912
Total	\$3,224,616	Total	\$2,241,280

CSD - County School District

SSD - Separate School District

SPD- Special School District

Note: Beginning in fiscal year 2016 the Department of Revenue remits an annual payment in December from TVA collections instead of prior fiscal years bi-annual payments in June and December.

# Rail Car In Lieu Distributions to Counties Fiscal Year 2021

County	Distribution	County	Distribution
Adams	\$53,457	Leflore	\$212,368
Alcorn	\$217,913	Lincoln	\$218,550
Amite	\$0	Lowndes	\$322,492
Attala	\$0	Madison	\$186,980
Benton	\$91,739	Marion	\$85,027
Bolivar	\$0	Marshall	\$243,567
Calhoun	\$0	Monroe	\$328,328
Carroll	\$95,453	Montgomery	\$129,543
Chickasaw	\$46,002	Neshoba	\$113,626
Choctaw	\$55,632	Newton	\$170,478
Claiborne	\$0	Noxubee	\$77,864
Clarke	\$146,496	Oktibbeha	\$83,409
Clay	\$116,915	Panola	\$104,579
Coahoma	\$121,240	Pearl River	\$133,284
Copiah	\$93,729	Perry	\$60,169
Covington	\$77,254	Pike	\$156,020
Desoto	\$141,216	Pontotoc	\$6,765
Forrest	\$252,189	Prentiss	\$52,502
Franklin	\$108,293	Quitman	\$92,137
George	\$126,094	Rankin	\$242,400
Greene	\$29,395	Scott	\$93,198
Grenada	\$87,335	Sharkey	\$0
Hancock	\$104,314	Simpson	\$97,708
Harrison	\$233,220	Smith	\$38,017
Hinds	\$358,943	Stone	\$49,265
Holmes	\$174,856	Sunflower	\$69,640
Humphreys	\$0	Tallahatchie	\$130,339
Issaquena	\$0	Tate	\$52,077
Itawamba	\$33,692	Tippah	\$48,920
Jackson	\$277,233	Tishomingo	\$170,399
Jasper	\$92,561	Tunica	\$50,353
Jefferson	\$0	Union	\$109,116
Jeff Davis	\$2,733	Walthall	\$0
Jones	\$145,514	Warren	\$187,218
Kemper	\$79,694	Washington	\$101,926
Lafayette	\$66,642	Wayne	\$41,121
Lamar	\$76,511	Webster	\$67,889
Lauderdale	\$429,087	Wilkinson	\$0
Lawrence	\$115,403	Winston	\$81,498
Leake	\$0	Yalobusha	\$63,803
Lee	\$192,073	Yazoo	\$154,932

Total County Disbursements	\$9,479,550
3% Administration Fee	\$293,501
Total Collections	\$9,773,051

## Grand Gulf Nuclear In Lieu Disbursements Fiscal Year 2021

County	Amount		Municipality	Amount	Municipality	Amount
Adams	\$97,860		Alligator	\$1,033	Lula	\$2,020
Amite	\$31,823		Anguilla	\$3,963	Lyon	\$154
Attala	\$94,866		Arcola	\$2,458	Madison	\$261,394
Bolivar	\$97,727		Beauregard	\$1,883	Magee	\$42,937
Calhoun	\$78		Belzoni	\$18,973	Magnolia	\$68,548
Carroll	\$7,620		Benoit	\$2,787	Marks	\$11,659
Choctaw	\$7,620 \$788		Bentonia	\$2,502	McComb	\$149,939
Claiborne	\$7,873,467		Beulah	\$1,656	McCool	\$734
Coahoma	\$23,620		Bolton	\$5,869	Meadville	\$7,911
Copiah	\$116,274		Boyle	\$4,706	Mendenhall	\$25,410
Covington	\$1,370		Brandon	\$155,612	Merigold	\$4,643
Desoto	\$266,189		Braxton	\$1,030	Metcalfe	\$561
Franklin	\$14,491		Brookhaven	\$175,055	Mize	\$3,219
Grenada	\$84,676		Bude	\$9,232	Monticello	\$17,114
Hinds	\$279,961		Byram	\$81,081	Moorhead	\$13,970
Holmes	\$29,121		Canton	\$52,388	Morgan City	\$1,044
Humphreys	\$15,135		Carrollton	\$2,318	Morton	\$58,896
Issaquena	\$18,369		Carthage	\$44,187	Mound Bayou	\$10,298
Jefferson	\$7,711		Cary	\$2,922	Mt. Olive	\$7,292
Jefferson Davis	\$263		Centreville	\$13,656	Natchez	\$173,107
Lawrence	\$5,224		Charleston	\$20,596	New Hebron	\$3,926
Leake	\$9,573		Clarksdale	\$12,405	North Carrollton	\$4,502
Leflore	\$18,045		Cleveland	\$117,607	Oakland	\$2,730
Lincoln	\$136,579		Clinton	\$187,986	Osyka	\$4,316
Madison	\$617,991		Coahoma	\$1,684	Pace	\$2,371
Montgomery	\$14,850		Coldwater	\$12,820	Pearl	\$197,550
Panola	\$56,248		Como	\$9,576	Pelahatchie	\$27,210
Pike	\$163,146		Courtland	\$2,917	Pickens	\$25,812
Ouitman	\$23,088		Crenshaw	\$5,349	Pope	\$2,396
Rankin	\$373,902		Crosby	\$1,779	Port Gibson	\$176,083
Scott	\$5,205		Cruger	\$1,896	Prentiss	\$14,014
Sharkey	\$5,329		Crystal Springs	\$44,702	Raleigh	\$12,968
Simpson	\$43,641		D'Lo	\$2,999	Raymond	\$17,529
Smith	\$5,562		Doddsville	\$810	Renova	\$17,529 \$2,956
Sunflower						
	\$59,766		Drew Dueld Hill	\$11,254	Richland	\$120,313
Tallahatchie	\$31,785		Duck Hill	\$4,208	Ridgeland	\$335,164
Tate	\$99,356		Duncan	\$2,479	Rolling Fork	\$19,964
Tunica	\$187,914		Durant	\$2,105	Rosedale	\$11,491
Walthall	\$11,623		Eden	\$717	Roxie	\$2,186
Warren	\$221,916		Edwards	\$4,632	Ruleville	\$22,721
Washington	\$63,787		Ethel	\$2,600	Sallis	\$2,114
Webster	\$3,098		Falcon	\$675	Sardis	\$15,660
Wilkinson	\$27,259		Fayette	\$14,378	Schlater	\$2,049
Yalobusha	\$4,951		Flora	\$14,533	Senatobia	\$111,911
Yazoo	\$17,210		Florence	\$26,775	Shaw	\$9,809
			Flowood	\$460,790	Shelby	\$12,756
Total Counties	\$11,268,456		Friars Point	\$7,134	Sidon	\$2,032
		•	Georgetown	\$2,721	Silver City	\$1,452
			Glendora	\$1,091	Silver Creek	\$1,643
			Gloster	\$86,672	Sledge	\$3,011
			Goodman	\$8,590	Southaven	\$553,488
			Greenville	\$323,116	Summit	\$25,676
			Greenwood	\$3,195	Sumner	\$3,156
			Grenada	\$159,821	Sunflower	\$4,050
			Gunnison	\$3,501	Tchula	\$11,434
			Hazlehurst	\$56,860	Terry	\$8,997
			Hernando	\$132,894	Tunica	\$14,273
			Hollandale	\$10,748	Tutwiler	\$6,019
			Horn Lake	\$173,536	Tylertown	\$19,559
			Indianola	\$83,526	Utica	\$3,572
			Inverness	\$6,733	Vaiden	\$4,609
			Isola	\$4,085	Vicksburg	\$471,474
<b>T</b> ( ) <b>D</b> ( ) <b>D</b> ( )		<b>A</b>	Jackson	\$1,589,903	Walls	\$8,288
Total Payments To Coun	ties	\$11,268,456		\$1,589,905	Webb	\$0,200 \$4,366
Total Payments To Muni	cipalities	\$7,531,544	Jonestown			
-	•		Kilmichael	\$4,914	Wesson	\$16,616
Total Payments To Gene	eral Fund	\$1,200,000	Kosciusko	\$9,307 \$6,617	West	\$1,857 \$20,842
Total Disbursements		\$20,000,000	Lambert	\$6,617	Winona	\$29,842
		¥20,000,000	Learned	\$754 \$1, 705	Winstonville	\$1,663
			Leland	\$1,705	Woodville	\$14,511
			Lexington	\$18,519	Yazoo City	\$21,153
			Liberty	\$9,722	Tatal Muni-t litt-	67 534 544
			Louise	\$1,919	Total Municipalities	\$7,531,544

## Ad Valorem Assessment Calendar Year 2020

Revised March 2022

Personal Property					
Species	Assessed Value	Percentage of Assessed Value	Assessed Value Subject Only to § 27-39-329 & School Tax	Percentage of Assessed Value	Sum of Values Including § 27-39-329 & School Tax
Automobiles	\$4,269,128,962	47.00%			
Mobile Homes	\$131,921,506	1.45%			
Furniture & Fixtures	\$986,792,649	10.86%			
Machinery & Equipment	\$1,615,045,146	17.78%			
Leased Equipment	\$219,717,804	2.42%			
Inventories	\$1,112,121,269	12.24%			
Banks	\$1,580,432	0.02%			
In Lieu	\$451,961,146	4.98%			
Miscellaneous	\$294,481,327	3.24%			
Total Assessed Value	\$9,082,750,241	100.00%	\$955,675,054	9.52%	\$10,038,425,295
Total Assessed Value Percentage	28.93%				

## Real Property

rearrieperey					
Species	Assessed Value	Percentage of Assessed Value	Assessed Value Subject Only to § 27-39-329 & School Tax	Percentage of Assessed Value	Sum of Values Including § 27-39-329 & School Tax
Class 1 Lands	\$1,290,083,333	7.06%			
Class 1 Improvements	\$6,448,613,524	35.28%			
Cultivatable Land	\$1,152,539,826	6.31%			
Building & Improvements County Lands	\$1,999,633,499	10.94%			
Uncultivatable Land	\$603,409,716	3.30%			
Real Estate In Cities, Towns & Villages	\$1,697,757,085	9.29%			
Building & Improvements thereon	\$4,819,730,872	26.37%			
In Lieu ( § 27-31-104)	\$264,353,637	1.45%			
Total Assessed Value	\$18,276,121,492	100.00%	\$334,435,944	1.83%	\$18,610,557,436
Total Assessed Value Percentage	58.22%				

## **Public Utilities**

Species	Assessed Value	Percentage of Assessed Value	Assessed Value Subject Only to § 27-39-329 & School Tax	Percentage of Assessed Value	Sum of Values Including § 27-39-329 & School Tax
Electric*	\$2,163,045,490	53.65%			
Oil & Gas	\$1,396,828,096	34.65%			
Telephone	\$181,430,000	4.50%			
Transportation**	\$290,105,105	7.20%			
Total Assessed Value	\$4,031,408,691	100.00%			\$4,031,408,691
Total Assessed Value Percentage	12.84%				

#### Summary

Total Assessed Values (Excluding Assessed Value Subject Only to 27-39-329 & School Taxes)	\$31,390,280,424
Total Assessed Values (Subject Only To 27-39-329 And School Tax):	\$1,290,110,998
Grand Total Assessment (Sum Of Values Subject To All Taxes)	\$32,680,391,422

\* Includes \$464,900,000 assessed value subject to in-lieu tax only.

\*\* Includes \$70,146,145 assessed value subject to in-lieu tax only.

The information provided above is a compilation of data from numerous outside sources and correct to extent of its source documents.

# Assessment of Public Utilities by Class for Calendar Year 2020

County	Electric	Oil & Gas	Telephone	Transportation	Total
Adams	\$11,912,422	\$5,125,169	\$1,967,412	\$96,303	\$19,101,306
Alcorn	<i>•••••••••••••••••••••••••••••••••••••</i>	\$6,856,807	\$1,882,830	\$4,094,012	\$12,833,649
Amite	\$5,499,266	\$6,989,166	\$853,117		\$13,341,549
Attala	\$42,424,134	\$41,472,342	\$1,193,341		\$85,089,817
Benton	··· · ···	\$4,820,940	\$654,771	\$1,346,939	\$6,822,650
Bolivar	\$11,731,131	\$15,116,453	\$1,594,308		\$28,441,892
Calhoun Carroll	\$10,329 \$1,076,282	\$5,738,748 \$1,699,085	\$312 \$686,451	\$461,375	\$5,749,389 \$3,923,193
Chickasaw	\$1,070,202	\$1,832,306	\$789,176	\$722,112	\$3,343,594
Choctaw	\$69,421,504	\$4,733,624	\$1,092,412	\$988,114	\$76,235,654
Claiborne	\$6,894,901	\$10,790,070	\$830,730	1	\$18,515,701
Clarke	\$8,868,590	\$60,175,785	\$1,420,629	\$2,893,603	\$73,358,607
Clay	\$594	\$8,262,912	\$728,917	\$1,366,277	\$10,358,700
Coahoma	\$3,914,385	\$23,140,495	\$1,422,113		\$28,476,993
Copiah	\$6,476,412	\$44,499,291	\$1,820,546	\$6,352,297	\$59,148,546
Covington Desoto	\$3,691,033 \$33,769,417	\$87,317,844 \$14,147,393	\$1,560,433 \$3,427,245	\$3,867,434 \$2,582,518	\$96,436,744 \$53,926,573
Forrest	\$30,014,440	\$30,427,424	\$5,595,382	\$5,851,287	\$71,888,533
Franklin	\$8,681,958	\$4,876,095	\$1,910,113	\$190,267	\$15,658,433
George	\$4,906,660	\$37,246,441	\$2,271,460	\$3,659,127	\$48,083,688
Greene	\$2,291,410	\$23,363,142	\$203,835	\$1,291,605	\$27,149,992
Grenada	\$10,276,609	\$12,956,361	\$1,393,959	\$328,725	\$24,955,654
Hancock	\$15,683,090	\$29,918,777	\$3,800,373	\$2,736,946	\$52,139,186
Harrison	\$185,441,370	\$14,470,518	\$15,369,360	\$9,059,121	\$224,340,369
Hinds	\$159,303,776	\$71,715,477	\$28,152,152	\$11,814,544	\$270,985,949
Holmes	\$7,313,961 \$2,114,203	\$17,603,171 \$25,083,926	\$1,280,005 \$713,085	\$6,720,693	\$32,917,830
Humphreys Issaquena	\$2,114,203 \$180,191	\$25,083,926 \$6,516,980	\$713,085 \$153,646		\$27,911,214 \$6,850,817
Itawamba	\$100,191	\$5,396,778	\$153,646 \$74,137	\$471	\$5,471,386
Jackson	\$382,499,430	\$75,666,007	\$6,369,131	\$6,737,148	\$471,271,716
Jasper	\$8,679,090	\$53,458,970	\$381,794	\$2,735,169	\$65,255,023
Jefferson	\$2,684,851	\$4,280,095	\$445,238	.,,,	\$7,410,184
Jefferson Davis	\$1,620,297	\$36,509,048	\$201,933	\$12,690	\$38,343,968
Jones	\$22,496,110	\$28,375,598	\$2,603,905	\$4,903,174	\$58,378,787
Kemper	\$289,815,631	\$6,541,969	\$928,260	\$1,372,475	\$298,658,335
Lafayette	<i>611</i> 120 000	\$5,622,111	\$2,999,272	\$40,095	\$8,661,478
Lamar	\$11,439,990	\$15,400,879	\$2,234,308	\$3,067,619	\$32,142,796
Lauderdale Lawrence	\$45,831,859 \$1,880,259	\$25,804,189 \$11,278,829	\$4,651,154 \$757,436	\$8,980,169 \$809,702	\$85,267,371 \$14,726,226
Leake	\$2,542,669	\$2,798,565	\$1,277,968	\$900	\$6,620,102
Lee	\$2,512,007	\$7,834,095	\$4,404,960	\$4,933,869	\$17,172,924
Leflore	\$3,632,725	\$7,545,062	\$3,037,261	\$9,182,702	\$23,397,750
Lincoln	\$10,514,997	\$2,338,529	\$1,924,032	\$7,147,208	\$21,924,766
Lowndes		\$20,467,903	\$3,442,330	\$6,637,961	\$30,548,194
Madison	\$34,288,625	\$12,588,716	\$6,054,181	\$2,829,110	\$55,760,632
Marion	\$3,866,890	\$13,482,690	\$1,223,191	\$399,046	\$18,971,817
Marshall		\$9,958,636	\$1,561,390	\$4,607,147	\$16,127,173
Monroe	\$2,942,567	\$48,027,318 \$608,050	\$3,719,952 \$868,729	\$8,988,534	\$60,735,804
Montgomery Neshoba	\$2,942,307	\$568,826	\$1,369,476	\$628,515 \$1,904,729	\$5,047,861 \$4,142,341
Newton	\$7,466,250	\$609,060	\$1,152,946	\$2,893,159	\$12,121,415
Noxubee	<i>\$7,</i> 7,00,200	\$11,493,686	\$710,766	\$1,349,961	\$13,554,413
Oktibbeha		\$4,154,706	\$2,266,581	\$1,462,945	\$7,884,232
Panola	\$5,734,728	\$27,149,080	\$1,775,225	\$1,769,694	\$36,428,727
Pearl River	\$12,026,510	\$12,953,148	\$3,178,150	\$5,383,319	\$33,541,127
Perry	\$3,735,220	\$31,098,625	\$1,258,014	\$1,094,004	\$37,185,863
Pike	\$10,108,710	\$12,233,485	\$2,291,303	\$6,803,620	\$31,437,118
Pontotoc Prentiss		\$924,720 \$308,902	\$1,247,892 \$942,849	\$293,419 \$934,243	\$2,466,031 \$2,185,994
Quitman	\$2,075,488	\$19,939,084	\$356,159	\$6,735,458	\$29,106,189
Rankin	\$29,281,345	\$25,036,136	\$7,790,108	\$9,606,317	\$71,713,906
Scott	\$7,228,873	\$837,248	\$1,418,381	\$1,515,789	\$11,000,291
Sharkey	\$2,900,723	\$7,557,403	\$516,216		\$10,974,342
Simpson	\$4,706,789	\$38,243,398	\$1,841,648	\$3,829,880	\$48,621,715
Smith	\$4,080,372	\$20,336,117	\$528,957	\$167,716	\$25,113,162
Stone	\$6,351,420	\$1,793,663	\$1,939,331	\$873,297	\$10,957,711
Sunflower Tallabatchic	\$9,267,653	\$15,109,709	\$1,084,229	\$769,625	\$26,231,216 \$19,410,264
Tallahatchie Tate	\$3,254,784 \$5,632,861	\$10,133,405 \$9,886,396	\$686,887 \$1,953,237	\$5,335,188 \$1,520,330	\$19,410,264 \$18,992,824
Tippah	100,22,001	\$2,534,020	\$1,130,650	\$1,520,330 \$104,377	\$3,769,047
Tishomingo		\$110,967	\$762,643	\$2,360,728	\$3,234,338
Tunica	\$6,189,773	\$3,951,885	\$794,145	\$3,907,588	\$14,843,391
Union		\$10,953,330	\$979,928	\$3,701,264	\$15,634,522
Walthall	\$4,631,768	\$18,663,211	\$846,748		\$24,141,727
Warren	\$47,922,725	\$17,011,918	\$2,983,511	\$3,015,983	\$70,934,137
Washington	\$54,513,492	\$47,829,186	\$2,128,422	\$1,964,117	\$106,435,217
Wayne	\$4,959,100	\$5,295,119	\$910,086	\$38,737	\$11,203,042
Webster Wilkinson	\$160,790 \$2,242,579	\$999,117 \$1,628,198	\$517,511 \$750,367	\$395,009	\$2,072,427 \$4,621,144
Winston	<i>₹2,242,319</i>	\$9,925,068	\$993,569	\$1,258,819	\$12,177,456
Yalobusha	\$2,366,718	\$3,424,626	\$743,009	\$230,389	\$6,764,742
Yazoo	\$4,373,451	\$13,253,875	\$1,652,381	\$8,302,253	\$27,581,960
*Subject To In Lieu Tax	\$464,900,000			\$70,146,145	\$535,046,145
Total	\$2,163,045,490	\$1,396,828,096	\$181,430,000	\$290,105,105	\$4,031,408,691
	. ,				

\*Grand Gulf & Private Railcar Assessments

# Assessment of Personal Property by Category Calendar Year 2020

County	Automobiles	Mobile Homes	Furniture & Fixtures	Machinery & Equipment	Leased Equipment	Inventories	Banks	In Lieu
Adams	\$41,692,956	\$1,178,632	\$13,575,051	\$13,509,033	\$6,029,297	\$9,470,377	\$0	\$20,515,730
Alcorn	\$39,393,780	\$748,581	\$19,236,421	\$13,440,134	\$1,992,174	\$24,183,218	\$178	\$0
Amite	\$24,988,307	\$2,017,329	\$1,052,450	\$14,447,240	\$1,106,210	\$1,279,060	\$0	\$0
Attala Benton	\$26,437,926 \$9,551,625	\$961,912 \$375,978	\$3,644,910 \$1,115,944	\$1,743,303 \$183,363	\$586,586 \$44,997	\$3,117,312 \$1,566,246	\$0 \$0	\$0 \$0
Bolivar	\$47,811,052	\$575,978	\$11,506,578	\$7,074,439	\$44,997 \$1,955,713	\$8,870,461	\$640,266	\$0 \$0
Calhoun	\$19,506,944	\$510,801	\$2,167,116	\$2,791,114	\$614,342	\$3,227,270	\$0 10,200	\$0
Carroll	\$21,308,682	\$528,849	\$1,094,016	\$648,860	\$364,299	\$567,606	\$190,397	\$0
Chickasaw	\$19,334,825	\$1,250,038	\$1,700,059	\$5,420,609	\$1,358,390	\$6,718,508	\$0	\$0
Choctaw Claiborne	\$13,139,176	\$552,022	\$540,887	\$78,433,769	\$14,607 \$505,577	\$5,548,314	\$0 \$0	\$0 \$0
Clarke	\$10,850,889 \$27,519,715	\$1,313,832 \$1,381,530	\$620,033 \$1,782,165	\$3,212,292 \$6,182,225	\$301,098	\$8,470,224 \$3,706,206	\$0 \$0	\$0 \$0
Clay	\$25,797,084	\$1,409,697	\$4,562,870	\$1,751,898	\$671,723	\$7,389,219	\$0	\$0
Coahoma	\$26,679,677	\$542,279	\$8,777,070	\$3,871,190	\$2,655,763	\$7,612,923	\$0	\$0
Copiah	\$36,312,819	\$2,547,620	\$6,355,841	\$12,593,134	\$1,356,947	\$4,302,267	\$0	\$0
Covington	\$32,238,757 \$317,927,360	\$2,132,904	\$7,550,735	\$29,480,064 \$70,237,553	\$1,600,824 \$0	\$26,888,658 \$72,068,975	\$0 \$0	\$0 \$26,573,519
Desoto Forrest	\$95,236,228	\$827,313 \$2,419,285	\$76,877,455 \$34,885,954	\$19,600,073	\$0 \$6,961,745	\$35,237,451	\$0 \$11,318	\$20,573,519 \$0
Franklin	\$13,787,912	\$1,401,265	\$614,010	\$1,499,210	\$1,608,450	\$569,990	\$0	\$0
George	\$41,022,528	\$1,707,075	\$2,277,760	\$524,990	\$1,664,110	\$2,592,460	\$0	\$0
Greene	\$17,011,839	\$1,025,728	\$1,774,540	\$19,623,410	\$301,260	\$8,077,340	\$0	\$0
Grenada	\$35,079,489	\$562,390	\$8,195,886	\$7,448,154	\$2,797,178	\$5,984,233	\$0	\$0
Hancock Harrison	\$75,280,277 \$282,517,397	\$1,305,345 \$3,764,252	\$16,776,017 \$113,648,948	\$39,417,227 \$52,546,723	\$2,123,132 \$21,213,952	\$9,129,431 \$56,905,446	\$0 \$0	\$0 \$0
Hinds	\$261,759,537	\$2,748,916	\$82,910,878	\$51,025,921	\$20,657,855	\$72,892,619	\$0 \$0	\$92,488
Holmes	\$17,915,010	\$1,464,690	\$4,211,664	\$1,779,435	\$574,874	\$2,429,238	\$0	\$0 \$0
Humphreys	\$8,477,396	\$294,645	\$1,361,054	\$894,282	\$250,517	\$889,045	\$0	\$0
Issaquena	\$2,442,302	\$196,379	\$33,753	\$445,464	\$153,796	\$8,430	\$0	\$0
Itawamba	\$31,697,628	\$746,713	\$2,487,206	\$6,444,376	\$249,587	\$4,014,296	\$0	\$0
Jackson Jasper	\$152,050,026 \$25,328,929	\$2,503,960 \$2,277,578	\$13,559,712 \$1,153,140	\$307,547,970 \$16,221,318	\$12,133,029 \$2,321,651	\$29,734,000 \$3,034,385	\$0 \$0	\$0 \$0
Jefferson	\$9,018,539	\$1,574,499	\$265,810	\$809,970	\$245,930	\$242,870	\$37,190	\$0 \$0
Jefferson Davis	\$14,755,724	\$1,171,159	\$2,021,628	\$254,102	\$1,248,874	\$595,971	\$0	\$44
Jones	\$94,104,632	\$5,710,946	\$12,765,253	\$36,299,538	\$3,887,377	\$38,605,874	\$0	\$0
Kemper	\$7,838,288	\$98,898	\$651,225	\$1,351,943	\$361,624	\$1,239,934	\$0	\$0
Lafayette	\$89,437,630	\$11,063,100	\$13,107,477	\$18,523,245	\$7,063,705	\$14,259,553	\$0	\$0
Lamar Lauderdale	\$108,358,157 \$99,935,989	\$2,663,408 \$3,209,778	\$26,870,096 \$36,999,588	\$423,207 \$4,403,105	\$3,009,285 \$2,778,794	\$17,571,262 \$29,594,396	\$0 \$0	\$27,876,073 \$9,928,874
Lawrence	\$19,254,403	\$924,586	\$1,356,713	\$33,748,268	\$1,183,861	\$4,148,374	\$0 \$0	\$3,432,252
Leake	\$27,287,164	\$1,311,888	\$2,091,501	\$2,634,440	\$1,935,681	\$8,552,647	\$130,316	\$0
Lee	\$137,110,554	\$2,447,518	\$31,080,600	\$45,658,069	\$15,537,141	\$60,731,211	\$0	\$27,506,452
Leflore	\$38,833,264	\$338,567	\$9,750,599	\$8,711,770	\$1,225,502	\$8,722,089	\$0	\$0
Lincoln	\$59,142,986	\$2,972,393	\$33,429,693	\$1,222,977	\$1,207,855	\$17,633,370	\$994	\$0
Lowndes Madison	\$90,247,017 \$278,220,782	\$2,465,408 \$1,354,086	\$43,880,867 \$66,681,140	\$229,651,022 \$55,675,610	\$2,881,207 \$7,412,560	\$63,214,467 \$49,782,940	\$0 \$530	\$107,839,134 \$50,684,090
Marion	\$33,006,293	\$2,126,485	\$5,038,714	\$3,133,297	\$833,237	\$5,332,314	\$0 \$0	\$0,000,000
Marshall	\$40,859,633	\$1,574,169	\$6,801,597	\$9,677,603	\$1,469,712	\$19,913,178	\$97	\$16,690,414
Monroe	\$49,702,663	\$2,309,947	\$4,148,877	\$24,762,996	\$3,523,201	\$28,484,580	\$0	\$0
Montgomery	\$14,281,430	\$221,138	\$1,345,329	\$615,669	\$285,994	\$1,448,213	\$0	\$0
Neshoba Newton	\$37,503,900 \$30,017,129	\$918,785	\$3,926,884	\$4,175,324	\$2,788,731	\$8,832,523	\$0 \$0	\$0 \$14,562,221
Noxubee	\$11,234,978	\$1,359,346 \$1,143,070	\$2,229,678 \$1,034,294	\$9,846,564 \$5,026,561	\$1,428,080 \$496,255	\$3,056,951 \$2,491,968	\$0 \$1	\$14,562,221 \$646
Oktibbeha	\$30,442,950	\$2,130,575	\$14,643,581	\$5,149,794	\$5,747,463	\$15,612,247	\$0	\$0 \$0
Panola	\$42,855,175	\$1,194,772	\$7,362,755	\$12,293,743	\$2,654,898	\$11,279,188	\$0	\$8,286,393
Pearl River	\$85,654,422	\$3,233,381	\$9,314,838	\$9,179,104	\$1,330,099	\$7,569,631	\$0	\$0
Perry	\$17,970,993	\$1,682,173	\$4,250,580	\$23,117,700	\$1,572,300	\$1,675,420	\$0	\$0
Pike Pontotoc	\$51,939,839 \$43,161,852	\$3,588,357 \$1,723,160	\$19,029,460 \$2,676,276	\$10,262,114 \$5,186,404	\$2,908,061 \$2,149,278	\$11,843,295 \$10,465,602	\$0 \$0	\$0 \$0
Prentiss	\$43,161,852 \$7,699,911	\$1,723,160 \$169,325	\$2,676,276 \$2,620,893	\$5,186,404 \$5,445,382	\$2,149,278 \$977,130	\$8,413,289	\$0 \$0	\$0 \$0
Quitman	\$7,628,136	\$177,207	\$409,876	\$780,246	\$399,328	\$934,918	\$367,302	\$0 \$0
Rankin	\$298,858,970	\$5,987,858	\$53,134,535	\$50,678,518	\$11,546,397	\$70,705,615	\$156	\$0
Scott	\$33,397,268	\$3,011,066	\$10,482,100	\$10,919,670	\$2,754,440	\$6,432,250	\$0	\$10,154,890
Sharkey Simpson	\$6,614,710	\$292,518	\$624,549 \$7,062,946	\$99,233 \$15,361	\$160,262 \$992,110	\$1,755,774	\$0 \$0	\$0 \$34,618,531
Smith	\$37,975,726 \$26,094,944	\$2,395,564 \$1,430,321	\$1,020,770	\$17,524,090	\$1,957,980	\$6,908,162 \$11,597,640	\$0 \$0	\$7,051,080
Stone	\$25,050,451	\$745,694	\$2,352,960	\$5,241,490	\$1,867,050	\$2,854,900	\$0 \$0	\$0,051,000 \$0
Sunflower	\$30,214,475	\$211,688	\$4,319,865	\$5,252,577	\$1,309,787	\$11,513,338	\$0	\$0
Tallahatchie	\$15,678,983	\$579,956	\$1,019,494	\$1,064,237	\$574,883	\$1,209,266	\$0	\$0
Tate	\$35,672,838	\$326,947	\$3,225,607	\$6,103,021	\$889,887	\$4,079,665	\$4,608	\$0
Tippah Tishomingo	\$24,667,883 \$25,188,290	\$857,498 \$472,524	\$3,335,102 \$6,414,774	\$10,668,953	\$844,308 \$2,037,397	\$4,344,193 \$12,490,448	\$10,741	\$55 \$0
Tunica	\$25,188,290 \$13,382,086	\$472,534 \$357,313	\$0,414,774 \$24,034,905	\$12,953,255 \$2,112,114	\$2,037,397 \$1,395,050	\$12,490,448	\$186,310 \$0	ډ \$13,174,723
Union	\$36,956,298	\$1,779,592	\$5,782,185	\$3,978,454	\$2,441,956	\$11,309,449	\$0	\$56,390,671
Walthall	\$19,937,218	\$1,530,967	\$2,125,528	\$706,328	\$414,195	\$1,363,143	\$0	\$0
Warren	\$69,534,575	\$1,649,441	\$25,710,609	\$80,405,690	\$5,594,672	\$29,708,958	\$0	\$8,101,321
Washington	\$59,837,011	\$1,039,763	\$6,715,706	\$18,755,291	\$3,175,045	\$25,813,976	\$0	\$0 \$0
Wayne Webster	\$34,793,307 \$16,227,280	\$2,397,463 \$618,717	\$1,954,046 \$1,436,247	\$10,643,819 \$816,204	\$2,237,133 \$342,505	\$5,687,888 \$1,701,477	\$28 \$0	\$0 \$0
Wilkinson	\$16,227,280 \$8,268,117	\$1,289,328	\$1,436,247 \$749,197	\$816,204 \$862,181	\$342,505 \$1,325,233	\$1,701,477 \$933,193	\$0 \$0	\$0 \$0
Winston	\$27,430,269	\$1,226,669	\$1,981,636	\$3,601,909	\$2,197,699	\$9,557,440	\$0 \$0	\$8,481,545
Yalobusha	\$15,180,892	\$364,830	\$697,965	\$4,595,315	\$147,458	\$2,755,700	\$0	\$0
Yazoo	\$30,564,866	\$1,287,522	\$10,775,978	\$9,988,896	\$2,799,511	\$7,574,256	\$0	\$0
Total	\$4,269,128,962	\$131,921,506	\$986,792,649	\$1,615,045,146	\$219,717,804	\$1,112,121,269	\$1,580,432	\$451,961,146
142					Mississippi D	epartment of Revenu	e Annual Report	Fiscal Year 2021

Mississippi Department of Revenue Annual Report Fiscal Year 2021

142

# Assessment of Personal Property by Category Calendar Year 2020

Miscellaneous	Sec. §27-39-329 & School Tax	Total Assessed Value	Total True Value	Number of Parcels	Personal Excluding Auto & Mobile Home	Average Value Per Parcel	County
			Vulue	orraceis		i ci i di cet	county
\$0	• • • •	\$110,679,308	\$598,885,529	1,240	\$63,099,488	\$50,887	Adams
\$105,362 \$0		\$119,445,585 \$57,001,446	\$664,991,184 \$215,974,575	1,109 367	\$58,957,487 \$17,884,960	\$53,163 \$48,733	Alcorn Amite
\$80,095	. , ,	\$38,135,588	\$166,110,651	656	\$9,172,206	\$13,982	Attala
\$0		\$12,838,153	\$53,748,959	211	\$2,910,550	\$13,794	Benton
\$0 \$340,574	. , ,	\$88,738,920 \$35,329,412	\$432,222,525 \$170,505,953	1,252 555	\$30,047,457 \$9,140,416	\$24,000 \$16,469	Bolivar Calhoun
\$11,516		\$24,972,086	\$95,451,457	255	\$2,876,694	\$11,281	Carroll
\$0	\$1,398,591	\$37,181,020	\$183,423,962	805	\$15,197,566	\$18,879	Chickasaw
\$127,933 \$787	\$0 \$0	\$98,356,708 \$24,973,634	\$611,913,991 \$130,321,238	281 368	\$84,665,510 \$12,808,913	\$301,301 \$34,807	Choctaw Claiborne
\$9,681	\$0 \$2,049,689	\$42,932,309	\$194,443,943	700	\$11,981,375	\$34,807 \$17,116	Clarke
\$182,236		\$42,066,224	\$422,657,741	669	\$14,557,946	\$21,761	Clay
\$165,950		\$51,648,272	\$255,388,987	916	\$23,082,896	\$25,200	Coahoma
\$0 \$0		\$70,445,332 \$99,965,370	\$348,592,726 \$558,973,215	972 734	\$24,608,189 \$65,520,281	\$25,317 \$89,265	Copiah Covington
\$3,185,524	. ,	\$602,455,375	\$2,956,611,296	4,711	\$248,943,026	\$52,843	Desoto
\$1,006		\$234,238,030	\$1,244,132,154	2,695	\$96,697,547	\$35,880	Forrest
\$240 \$430		\$19,481,077 \$49,789,353	\$83,913,233	288 552	\$4,291,900 \$7,059,750	\$14,902 \$12,789	Franklin George
\$430 \$50		\$49,789,353 \$47,902,527	\$195,184,022 \$262,642,598	330	\$29,776,600	\$90,232	Greene
\$196,495	\$11,469,400	\$71,733,225	\$361,289,511	899	\$24,621,946	\$27,388	Grenada
\$789,062		\$154,222,609	\$777,216,080	1,146	\$68,234,869	\$59,542	Hancock
\$0 \$4,902,183		\$537,750,658 \$506,291,721	\$2,643,279,731 \$2,502,720,537	6,572 7,574	\$244,315,069 \$232,481,944	\$37,175 \$30,695	Harrison Hinds
\$173,192		\$28,796,243	\$132,257,864	504	\$9,168,403	\$18,191	Holmes
\$0		\$12,263,080	\$53,495,797	309	\$3,394,898	\$10,987	Humphreys
\$0 \$0	. ,	\$3,364,886 \$64,492,369	\$14,291,554 \$324,290,096	86 624	\$641,443 \$13,195,465	\$7,459 \$21,147	Issaquena Itawamba
\$677,548		\$867,779,762	\$5,278,364,994	3,615	\$363,652,259	\$100,595	Jackson
\$65,118,458	\$14,766,948	\$130,222,407	\$537,820,227	723	\$87,848,952	\$121,506	Jasper
\$7,208,210		\$19,403,018	\$75,258,959	253	\$8,809,980	\$34,822	Jefferson
\$0 \$414,819	\$1,542,824 \$14,857,463	\$21,590,326 \$206,645,902	\$94,749,711 \$1,063,956,946	398 2,251	\$4,120,619 \$91,972,861	\$10,353 \$40,859	Jefferson Davis Jones
\$146,368,492		\$157,910,404	\$1,026,608,412	317	\$149,973,218	\$473,102	Kemper
\$0	• • • •	\$161,944,671	\$709,410,737	1,728	\$52,953,980	\$30,645	Lafayette
\$64,547 \$0		\$186,836,035 \$190,206,999	\$884,379,546 \$934,560,269	2,223 3,174	\$75,814,470 \$83,704,757	\$34,105 \$26,372	Lamar Lauderdale
\$0 \$0		\$64,614,861	\$366,584,326	476	\$43,869,468	\$92,163	Lawrence
\$0	\$5,465,529	\$49,409,166	\$218,539,661	678	\$15,344,585	\$22,632	Leake
\$0 \$255 405		\$369,484,440	\$2,006,193,732	3,899	\$180,513,473	\$46,297	Lee
\$355,495 \$0		\$81,734,591 \$125,288,657	\$415,452,646 \$638,114,451	1,182 1,167	\$28,765,455 \$53,494,889	\$24,336 \$45,840	Leflore Lincoln
\$13,781,191	\$16,868,108	\$570,828,421	\$3,504,927,786	2,060	\$461,247,888	\$223,907	Lowndes
\$12,730		\$527,577,408	\$2,589,756,507	4,590	\$230,249,600	\$50,163	Madison
\$10,087 \$235	\$1,524,149 \$20,978,957	\$51,004,576 \$117,965,595	\$230,009,419 \$650,238,520	821 936	\$14,347,649 \$54,552,836	\$17,476 \$58,283	Marion Marshall
\$0		\$139,866,402	\$766,766,851	1,665	\$60,919,654	\$36,588	Monroe
\$386,197		\$18,583,970	\$76,288,138	458	\$4,081,402	\$8,911	Montgomery
\$41 \$0	\$8,017,914 \$0	\$66,164,102 \$62,499,969	\$316,080,933 \$316,500,132	840 685	\$19,723,503 \$31,123,494	\$23,480 \$45,436	Neshoba Newton
\$13,152,125		\$35,021,635	\$152,195,845	547	\$22,201,850	\$40,588	Noxubee
\$0		\$74,422,103	\$311,566,912	1,667	\$41,153,085	\$24,687	Oktibbeha
\$700,335		\$89,040,102	\$450,749,700	1,060	\$42,577,312	\$40,167	Panola Decel Diver
\$12,219 \$0		\$116,927,266 \$50,269,166	\$494,001,299 \$275,222,133	1,367 350	\$27,405,891 \$30,616,000	\$20,048 \$87,474	Pearl River Perry
\$29		\$105,425,076	\$529,700,644	1,612	\$44,042,959	\$27,322	Pike
\$501	\$11,594,462	\$76,957,535	\$369,177,404	794	\$20,478,061	\$25,791	Pontotoc
\$72,527 \$0		\$35,808,505 \$10,709,561	\$220,703,575 \$46,391,836	915 273	\$17,529,221 \$2,891,670	\$19,158 \$10,592	Prentiss Quitman
\$0 \$0		\$511,656,697	\$2,414,847,312	5,027	\$186,065,221	\$37,013	Rankin
\$0		\$99,443,084	\$551,624,019	1,050	\$40,743,350	\$38,803	Scott
\$245,622 \$5,559		\$9,792,668 \$92,974,764	\$43,235,437 \$493,245,954	252 784	\$2,885,440 \$49,602,669	\$11,450 \$63,269	Sharkey Simpson
\$0,55%		\$66,676,825	\$357,526,650	423	\$39,151,560	\$92,557	Smith
\$0	\$2,752,630	\$40,865,175	\$188,930,067	520	\$12,316,400	\$23,685	Stone
\$739,529	\$4,816,904	\$58,378,163	\$288,872,382	924	\$23,135,096	\$25,038	Sunflower
\$126,908 \$192,378	\$0 \$9,088,001	\$20,253,727 \$59,582,952	\$82,761,349 \$278,309,900	398 526	\$3,994,788 \$14,495,166	\$10,037 \$27,557	Tallahatchie Tate
\$1,087,276	\$8,243,514	\$54,059,523	\$278,170,376	1,043	\$20,290,628	\$19,454	Tippah
\$0 \$424-212		\$75,373,098	\$418,526,267	601	\$34,082,184	\$56,709	Tishomingo
\$424,212 \$0		\$64,307,129 \$131,256,080	\$384,107,167 \$751,852,793	447 1,043	\$44,232,059 \$79,902,715	\$98,953 \$76,609	Tunica Union
\$372	\$0	\$26,077,751	\$107,394,244	385	\$4,609,566	\$11,973	Walthall
\$479,968	\$0	\$221,185,234	\$1,242,786,310	1,472	\$150,001,218	\$101,903	Warren
\$627,382 \$28,506		\$126,780,059 \$62,950,529	\$645,743,178 \$303,692,366	2,213 1,086	\$55,087,400 \$20,551,420	\$24,893 \$18,924	Washington Wayne
\$136,123	\$992,157	\$22,270,710	\$94,380,302	367	\$4,432,556	\$12,078	Webster
\$4,652,281	\$0	\$18,079,530	\$77,462,209	382	\$8,522,085	\$22,309	Wilkinson
\$146,311 \$6,363	\$39,299 \$17,193,303	\$54,662,777 \$40,941,826	\$272,984,072 \$222,342,288	684 440	\$25,966,540 \$8,202,801	\$37,963 \$18,643	Winston Yalobusha
\$0,303 \$26,974,435		\$111,223,843	\$222,342,288 \$549,191,081	782	\$58,113,076	\$74,313	Yazoo
\$294,481,327	\$955,675,054	\$10,038,425,295	\$52,253,189,083	100,953	\$4,681,699,773	\$46,375	Total
oi Department of R	evenue Annual Repo	rt Fiscal Year 2021					

\$294,481,327 \$955,675,054 \$10,038,425,29! Mississippi Department of Revenue Annual Report Fiscal Year 2021

# Assessment of Real Property by Category Calendar Year 2020

#### Revised March 2022

		Class 1	Cultivatable	Building & Improvements	Uncultivatible	Urban	Urban
County	Class 1 Land	Improvements	Land	on County Lands	Lands	Real Estate	Improvements
Adams	\$9,389,804	\$58,246,898	\$8,026,821	\$31,602,415	\$6,279,395	\$12,151,685	\$54,042,838
Alcorn	\$4,618,818	\$65,643,230	\$4,005,348	\$19,180,969	\$4,258,695	\$9,121,971	\$36,648,360
Amite	\$2,216,742	\$23,898,468	\$4,947,865	\$16,175,699	\$13,080,900	\$929,894	\$5,063,335
Attala	\$4,545,252	\$34,753,143	\$4,425,305	\$10,389,747	\$11,716,747	\$4,746,203	\$15,691,540
Benton	\$1,057,648	\$12,368,934	\$4,362,252	\$6,315,601	\$3,742,289	\$867,796	\$3,218,279
Bolivar Calhoun	\$10,085,519 \$2,029,027	\$56,459,941 \$25,799,749	\$55,184,978 \$4,868,459	\$29,257,183 \$10,920,289	\$3,045,946 \$7,292,447	\$18,242,567 \$2,151,811	\$52,795,422 \$12,594,916
Carroll	\$2,818,217	\$22,718,131	\$12,046,692	\$10,920,289	\$8,803,647	\$426,609	\$2,275,164
Chickasaw	\$2,428,740	\$24,510,420	\$5,324,635	\$7,131,735	\$5,156,409	\$2,542,924	\$15,036,098
Choctaw	\$1,775,731	\$14,571,918	\$2,200,795	\$6,371,864	\$6,994,977	\$898,353	\$3,220,139
Claiborne	\$1,165,155	\$9,020,005	\$3,480,566	\$6,632,326	\$8,736,820	\$718,651	\$4,079,411
Clarke	\$3,442,280	\$30,001,238	\$4,235,134	\$11,349,920	\$10,843,234	\$2,693,013	\$10,082,922
Clay	\$6,435,487	\$37,992,887	\$5,804,818	\$10,446,451	\$4,887,929	\$11,576,575	\$33,230,488
Coahoma	\$4,115,639	\$25,577,852	\$47,931,815	\$15,770,662	\$1,610,418	\$9,126,849	\$34,535,815
Copiah Covington	\$5,267,893 \$3,057,872	\$43,015,483 \$33,578,401	\$6,756,333 \$3,779,611	\$16,731,859 \$15,358,445	\$13,382,561 \$6,629,150	\$4,084,016 \$1,661,620	\$18,076,983 \$17,772,792
Desoto	\$144,119,438	\$585,126,054	\$28,045,631	\$23,869,818	\$1,658,702	\$1,001,020	\$399,303,023
Forrest	\$27,577,765	\$129,157,898	\$8,509,174	\$27,028,837	\$6,713,079	\$51,008,894	\$149,838,803
Franklin	\$1,220,946	\$13,109,851	\$2,234,559	\$6,932,037	\$7,482,564	\$665,979	\$3,594,002
George	\$5,006,726	\$47,947,472	\$5,138,381	\$19,334,995	\$6,553,668	\$2,241,535	\$8,465,531
Greene	\$1,917,557	\$18,857,040	\$2,061,336	\$14,113,025	\$12,368,584	\$641,448	\$3,122,043
Grenada	\$8,410,694	\$48,061,289	\$5,653,120	\$11,589,259	\$4,115,952	\$9,629,209	\$36,107,262
Hancock	\$28,496,880	\$134,264,994	\$24,425,351	\$58,620,978	\$5,186,033	\$57,711,001	\$97,756,848
Harrison	\$120,412,380	\$424,355,745	\$44,908,374	\$80,818,853	\$3,601,596	\$250,945,266	\$623,926,865
Hinds	\$120,289,852	\$327,700,063	\$20,680,817	\$33,176,373	\$13,444,328	\$191,633,043	\$464,500,363
Holmes	\$1,693,737 \$1,213,383	\$14,115,323	\$23,312,590	\$9,705,059	\$8,996,426 \$1,305,522	\$1,953,123	\$8,258,530
Humphreys Issaguena	\$1,213,383 \$165,684	\$10,057,469 \$1,310,157	\$18,511,224 \$10,641,362	\$8,655,398 \$4,320,223	\$3,398,876	\$1,123,215 \$121,123	\$4,638,948 \$367,662
Itawamba	\$4,110,209	\$42,727,775	\$5,248,015	\$10,158,762	\$6,131,479	\$2,453,862	\$16,638,372
Jackson	\$73,406,199	\$334,044,631	\$27,681,900	\$99,400,185	\$38,413,403	\$76,773,817	\$202,055,443
Jasper	\$3,133,773	\$31,193,125	\$4,810,324	\$16,599,237	\$10,929,556	\$2,103,910	\$10,687,072
Jefferson	\$778,910	\$8,896,318	\$3,134,991	\$7,945,231	\$9,934,161	\$452,342	\$2,528,533
Jefferson Davis	\$1,619,784	\$19,337,443	\$2,863,911	\$9,507,604	\$8,177,282	\$1,082,894	\$4,929,989
Jones	\$15,257,055	\$129,297,127	\$9,899,811	\$47,610,981	\$10,177,057	\$18,089,885	\$82,291,970
Kemper	\$736,457	\$13,335,813	\$2,179,279	\$7,374,182	\$12,177,158	\$353,110	\$2,976,616
Lafayette	\$40,978,409	\$166,488,204	\$15,817,187	\$54,791,374	\$10,618,517	\$88,155,595	\$221,025,856
Lamar	\$32,361,909	\$184,181,603	\$25,961,866	\$66,746,413	\$8,176,272	\$31,482,377	\$85,009,819
Lauderdale Lawrence	\$31,638,685 \$1,800,894	\$165,718,632 \$23,068,910	\$17,010,035 \$3,266,918	\$40,095,933 \$15,753,855	\$9,011,824 \$7,397,364	\$38,540,241	\$129,883,540
Leake	\$3,558,875	\$31,647,700	\$3,867,721	\$16,536,691	\$7,397,364 \$8,560,177	\$1,037,195 \$4,589,359	\$5,522,320 \$11,957,564
Lee	\$51,017,249	\$244,940,266	\$13,855,108	\$50,331,875	\$5,670,186	\$80,245,935	\$213,148,647
Leflore	\$7,689,647	\$41,123,156	\$47,821,214	\$23,819,338	\$2,240,052	\$12,271,933	\$43,178,709
Lincoln	\$9,381,758	\$68,988,484	\$6,603,295	\$22,146,113	\$8,984,710	\$13,778,786	\$41,630,517
Lowndes	\$21,173,580	\$121,212,581	\$16,898,992	\$99,904,881	\$4,378,725	\$26,472,288	\$76,128,903
Madison	\$125,679,744	\$502,452,966	\$59,178,094	\$121,265,480	\$9,748,340	\$113,945,082	\$308,915,479
Marion	\$5,351,169	\$43,010,785	\$6,370,336	\$17,045,867	\$8,515,349	\$7,078,058	\$18,547,103
Marshall	\$12,634,269	\$70,247,872	\$23,555,924	\$33,490,336	\$6,542,288	\$6,892,282	\$32,091,042
Monroe Montgomery	\$10,131,828 \$1,900,060	\$67,283,948 \$18,178,792	\$8,621,210 \$3,157,191	\$16,711,789 \$5,834,445	\$8,935,102 \$5,951,074	\$7,737,522 \$2,431,948	\$27,215,504 \$10,079,296
Neshoba	\$5,954,760	\$50,618,774	\$4,100,368	\$19,108,674	\$7,257,630	\$7,998,132	\$26,685,685
Newton	\$3,374,517	\$37,790,075	\$3,821,078	\$11,267,675	\$7,246,534	\$2,776,269	\$18,894,256
Noxubee	\$1,371,924	\$11,278,110	\$7,058,737	\$8,502,174	\$7,519,949	\$1,460,184	\$5,372,147
Oktibbeha	\$26,231,327	\$102,882,089	\$12,718,190	\$52,699,949	\$5,328,092	\$39,309,875	\$108,332,109
Panola	\$11,059,189	\$56,427,503	\$21,974,089	\$17,695,191	\$6,498,492	\$9,716,958	\$39,915,058
Pearl River	\$18,953,767	\$123,599,651	\$19,248,170	\$50,507,057	\$11,621,106	\$14,083,620	\$48,992,257
Perry	\$1,736,755	\$19,732,149	\$2,022,680	\$7,808,538	\$6,391,242	\$1,415,900	\$4,211,180
Pike Pontotoc	\$13,619,473	\$61,664,974	\$5,823,116	\$28,781,920	\$12,166,219	\$19,247,220	\$50,645,427
Pontotoc Prentiss	\$8,975,013 \$3,589,255	\$51,459,786 \$43,519,130	\$8,360,207 \$3,715,694	\$18,433,695 \$8,556,564	\$4,568,307 \$5,456,197	\$4,969,974 \$4,897,242	\$25,518,949 \$27,150,267
Quitman	\$973,252	\$6,501,386	\$24,320,940	\$4,032,726	\$1,376,334	\$1,020,281	\$3,329,040
Rankin	\$112,613,772	\$534,315,448	\$48,911,723	\$98,626,016	\$8,252,075	\$138,320,997	\$340,261,102
Scott	\$3,795,268	\$38,060,953	\$5,466,030	\$22,320,557	\$5,876,738	\$5,814,258	\$29,005,848
Sharkey	\$586,209	\$5,164,296	\$18,128,546	\$3,660,439	\$1,131,750	\$869,192	\$4,004,820
Simpson	\$4,926,272	\$41,035,077	\$4,706,262	\$17,302,780	\$9,404,022	\$6,493,422	\$21,014,863
Smith	\$2,488,552	\$30,683,201	\$2,930,358	\$14,083,662	\$8,258,384	\$1,447,104	\$6,143,827
Stone	\$4,328,976	\$30,198,051	\$3,730,255	\$11,404,233	\$5,560,630	\$4,659,710	\$13,473,340
Sunflower Tallahatchie	\$3,406,515	\$28,551,063	\$49,701,844	\$10,644,798	\$1,642,656	\$8,507,450	\$30,226,945
Tate	\$1,444,260 \$17,380,364	\$13,408,180 \$62,940,462	\$40,466,777 \$12,147,431	\$8,956,047 \$4,612,423	\$5,105,853 \$2,896,463	\$1,274,818 \$5,672,048	\$21,788,012 \$18,514,473
Tippah	\$3,418,224	\$35,459,522	\$2,766,287	\$12,129,911	\$5,680,780	\$3,450,900	\$14,695,341
Tishomingo	\$5,139,944	\$38,274,361	\$12,813,948	\$29,113,393	\$5,196,231	\$3,015,778	\$15,323,430
Tunica	\$1,714,283	\$10,383,823	\$38,991,678	\$69,211,519	\$1,545,277	\$546,748	\$2,705,722
Union	\$4,123,900	\$55,331,043	\$5,049,162	\$18,166,495	\$5,328,780	\$4,769,623	\$31,142,556
Walthall	\$2,719,700	\$26,921,551	\$3,597,043	\$14,087,505	\$5,759,215	\$1,145,073	\$4,977,449
Warren	\$18,713,096	\$103,984,122	\$16,489,883	\$41,927,104	\$9,705,711	\$34,294,154	\$96,592,826
Washington	\$8,367,813	\$65,930,238	\$41,401,458	\$20,777,435	\$1,900,377	\$16,260,625	\$76,228,572
Wayne	\$3,696,791	\$39,161,753	\$3,884,566	\$16,830,061	\$11,163,998	\$5,927,394	\$16,450,948
Webster	\$2,194,513	\$21,752,365	\$3,192,658	\$6,124,357	\$6,484,558	\$1,352,874	\$9,009,803
Wilkinson Winston	\$1,269,993 \$3,861,921	\$10,560,916 \$35,873,088	\$4,185,116 \$3,811,527	\$10,993,641 \$11,197,834	\$11,464,672 \$7,732,802	\$1,308,152 \$4,335,846	\$3,843,033 \$15,907,904
Yalobusha	\$3,001,599	\$35,873,088 \$21,141,668	\$3,811,527 \$4,338,681	\$8,613,826	\$7,732,802 \$4,832,019	\$4,335,846 \$1,479,404	\$6,372,512
Yazoo	\$5,646,807	\$34,412,532	\$33,358,656	\$15,406,535	\$11,099,653	\$6,613,199	\$18,314,495
Total	\$1,290,083,333	\$6,448,613,524	\$1,152,539,826	\$1,999,633,499	\$603,409,716	\$1,697,757,085	\$4,819,730,872
14			· •				Report Fiscal Year 2

# Assessment of Real Property by Category Calendar Year 2020

					Total Acreage	
In Lieu	Sec. §27-39-329 & School Tax	Total Assessed Value of Realty	True Value	Number of Parcels	Subject to Taxation	County
\$1,427,582	\$810,870	\$181,978,308	\$1,438,644,347	17,817	226,894	County Adams
\$0	\$3,243,093	\$146,720,484	\$1,212,305,850	22,000	236,872	Alcorn
\$0	\$0	\$66,312,903	\$529,123,667	16,872	419,186	Amite
\$0 524 844 484	\$526,526	\$86,794,463	\$709,630,384	16,874	449,324	Attala
\$31,811,481 \$0	\$0 \$2,542,968	\$63,744,280 \$227,614,524	\$469,696,303 \$1,739,210,203	8,887 24,052	200,797 512,985	Benton Bolivar
\$0 \$0	\$2,828,601	\$68,485,299	\$549,326,010	13,915	351,312	Calhoun
\$0	\$219,429	\$60,486,062	\$488,357,479	10,743	393,970	Carroll
\$0	\$527,202	\$62,658,163	\$507,494,727	13,484	279,721	Chickasaw
\$78,502,169	\$0 \$0	\$114,535,946	\$818,060,182	9,357	242,017 295,042	Choctaw
\$0 \$0	\$0 \$2,895,944	\$33,832,934 \$75,543,685	\$259,486,300 \$615,068,560	8,320 16,490	414,001	Claiborne Clarke
\$0	\$144,231	\$110,518,866	\$1,001,219,644	13,092	251,836	Clay
\$0	\$612,670	\$139,281,720	\$1,027,517,014	16,037	326,591	Coahoma
\$0	\$1,342,888	\$108,658,016	\$885,283,810	21,961	462,998	Copiah
\$0 \$17,525,473	\$0 \$91,892,781	\$81,837,891 \$1,439,260,787	\$667,664,663 \$12,025,890,227	16,750 75,708	255,072 245,103	Covington Desoto
\$0 \$0	\$13,032,427	\$412,866,877	\$3,274,828,089	41,729	204,403	Forrest
\$0	\$0	\$35,239,938	\$282,678,930	9,425	262,128	Franklin
\$0	\$0	\$94,688,308	\$807,726,890	18,763	260,436	George
\$0 \$0	\$218,920 \$2,317,175	\$53,299,953 \$125,883,960	\$424,547,463 \$1,027,459,351	13,158 15,888	409,356 203,821	Greene Grenada
\$0 \$0	\$16,896,278	\$423,358,363	\$3,364,906,769	52,008	203,821	Hancock
\$0	\$25,647,139	\$1,574,616,218	\$12,313,425,624	107,517	214,081	Harrison
\$3,076,290	\$614,027	\$1,175,115,156	\$9,773,189,967	116,013	524,159	Hinds
\$0 \$0	\$528,513	\$68,563,301	\$509,776,744	15,759	448,261	Holmes
\$0 \$0	\$0 \$0	\$45,505,159 \$20,325,087	\$340,923,350 \$140,413,418	8,926 2,986	261,857 230,277	Humphreys Issaguena
\$0 \$0	\$4,479,243	\$91,947,717	\$769,077,598	16,467	308,750	Itawamba
\$0	\$7,864,298	\$859,639,876	\$7,089,294,781	86,262	304,542	Jackson
\$0	\$0	\$79,456,997	\$650,191,515	19,924	402,309	Jasper
\$0 \$0	\$0 \$0	\$33,670,486 \$47,518,907	\$256,702,740 \$386,618,700	8,233 14,432	318,891 253,623	Jefferson Jefferson Davis
\$0 \$0	\$0 \$2,770,665	\$47,518,907 \$315,394,551	\$2,584,538	40,684	376,850	Jones
\$0	\$63,656	\$39,196,271	\$308,216,035	12,233	461,095	Kemper
\$0	\$4,864,562	\$602,739,704	\$4,709,780,570	30,610	307,640	Lafayette
\$0 \$220-234	\$1,509,672	\$435,429,931	\$3,624,619,240	33,957	290,113	Lamar
\$329,236 \$399,684	\$1,386,660 \$0	\$433,614,786 \$58,247,140	\$3,548,622,964 \$471,206,202	46,337 12,822	393,523 271,310	Lauderdale Lawrence
\$0 \$0	\$437,649	\$81,155,736	\$658,352,053	16,615	352,745	Leake
\$16,221,288	\$13,340,977	\$688,771,531	\$5,578,291,047	42,700	250,586	Lee
\$0	\$2,562,628	\$180,706,677	\$1,367,410,972	16,961	359,085	Leflore
\$0 \$6,223,588	\$1,369,570 \$838,152	\$172,883,233 \$373,231,690	\$1,414,059,043 \$2,962,831,811	25,329 31,373	352,239 277,107	Lincoln Lowndes
\$10,117,217	\$7,710,599	\$1,259,013,001	\$10,487,141,173	55,177	403,784	Madison
\$0	\$231,715	\$106,150,382	\$868,829,370	200,007	326,511	Marion
\$22,958,085	\$52,817,705	\$261,229,803	\$2,017,805,821	25,270	391,611	Marshall
\$789,496 \$0	\$1,965,254 \$0	\$149,391,653 \$47,532,806	\$1,253,958,645 \$383,810,423	28,306 10,647	433,666 251,985	Monroe Montgomery
\$0 \$0	\$1,212,057	\$122,936,080	\$1,008,110,966	19,702	319,499	Neshoba
\$2,373,125	\$0	\$87,543,529	\$720,804,535	17,470	346,694	Newton
\$0	\$420,251	\$42,983,476	\$328,698,537	10,149	419,475	Noxubee
\$0 \$160 734	\$3,535,774 \$1,344,304	\$351,037,405	\$2,770,594,350	23,767	241,443	Oktibbeha
\$160,734 \$0	\$1,344,304 \$0	\$164,791,518 \$287,005,628	\$1,323,551,489 \$2,388,457,103	24,266 44,603	397,135 468,982	Panola Pearl River
\$0	\$0 \$0	\$43,318,444	\$360,324,520	11,299	232,687	Perry
\$0	\$150,162	\$192,098,511	\$1,531,575,959	27,616	240,705	Pike
\$0	\$3,055,972	\$125,341,903	\$1,037,040,199	19,791	302,785	Pontotoc
\$0 \$0	\$91,533 \$30,747	\$96,975,882 \$41,584,706	\$803,500,487 \$302,143,613	17,876 8,395	249,799 241,620	Prentiss Quitman
\$0 \$0	\$17,871,961	\$1,299,173,094	\$10,698,370,876	77,627	426,538	Rankin
\$0	\$2,046,102	\$112,385,754	\$888,710,549	21,110	281,394	Scott
\$0	\$192,570	\$33,737,822	\$244,079,641	4,929	200,849	Sharkey
\$21,314,333 \$2,183,684	\$864,213 \$193,961	\$127,061,244 \$68,412,733	\$1,000,236,919 \$566,615,354	21,095 16,762	351,059 326,144	Simpson Smith
\$0	\$13,693	\$73,368,888	\$604,209,748	13,563	210,126	Stone
\$0	\$1,109,196	\$133,790,467	\$998,454,987	16,457	412,120	Sunflower
\$0	\$61,653	\$92,505,600	\$666,207,679	11,368	303,073	Tallahatchie
\$0 \$0	\$7,594,008	\$131,757,672	\$1,146,111,745	16,858	234,256	Tate
\$0 \$0	\$2,642,370 \$2,106,521	\$80,243,335 \$110,983,606	\$671,173,099 \$884,581,050	17,213 16,863	271,690 231,418	Tippah Tishomingo
\$1,556,954	\$4,724,447	\$131,380,451	\$916,260,951	6,432	272,619	Tunica
\$39,670,441	\$7,095,603	\$170,677,603	\$1,335,996,661	19,618	244,052	Union
\$0 \$6662-381	\$0 50	\$59,207,536	\$493,481,862	14,502	248,883	Walthall
\$662,381 \$0	\$0 \$1,955,507	\$322,369,277 \$232,822,025	\$2,558,119,225 \$1,799,760,802	26,741 30,957	340,831 403,609	Warren Washington
\$0 \$0	\$101,223	\$97,216,734	\$790,926,940	16,999	412,556	Washington
\$0	\$1,052,232	\$51,163,360	\$420,907,921	9,847	261,356	Webster
\$0	\$0	\$43,625,523	\$330,273,180	10,680	405,097	Wilkinson
\$7,050,396 \$0	\$999,813 \$2,804,205	\$90,771,131 \$52,673,914	\$737,584,558 \$431,932,406	16,212 12,586	325,970 231,223	Winston Yalobusha
\$0 \$0	\$2,804,205 \$111,179	\$124,963,056	\$966,545,036	19,948	515,259	Yazoo
\$264,353,637	\$334,435,944	\$18,610,557,436	\$147,738,604,153	2,142,178	26,268,516	Total
mont of Povonuo	Annual Report Fiscal Ve	ar 2021				

#### Revised March 2022

46	Personal	Personal Property \$ 77-39-370 A	Real Property	Real Property	Real Property s 77-39-379 fi	Public Service	Total Excluding \$ 77-39-379 A	Total \$ 77-39-379 #	Total
County	Class 3	School Tax	Class 1	Class 2	School Tax	Class 4	School Tax	School Tax	Assessment
Adams	\$105,971,076	\$4,708,232	\$67,636,702	\$113,530,736	\$810,870	\$19,101,306	\$306,239,820	\$5,519,102	\$311,758,922
Alcorn	\$99,099,848	\$20,345,737	\$70,262,048	\$73,215,343	\$3,243,093	\$12,833,649	\$255,410,888	\$23,588,830	\$278,999,718
Amite	\$44,890,596	\$12,110,850	\$26,115,210	\$40,197,693	\$0	\$13,341,549	\$124,545,048	\$12,110,850	\$136,655,898
Attala	\$36,572,044	\$1,563,544	\$39,298,395	\$46,969,542	\$526,526	\$85,089,817	\$207,929,798	\$2,090,070	\$210,019,868
Benton	\$12,838,153	\$0	\$13,426,582	\$50,317,698	\$0	\$6,822,650	\$83,405,083	\$0	\$83,405,083
Bolivar	\$78,371,104	\$10,367,816	\$66,545,460	\$158,526,096	\$2,542,968	\$28,441,892	\$331,884,552	\$12,910,784	\$344,795,336
Calhoun	\$29,158,161	\$6,171,251	\$27,828,776	\$37,827,922	\$2,828,601	\$5,749,389	\$100,564,248	\$8,999,852	\$109,564,100
Carroll	<b>\$24,714,225</b>	\$257,861	<b>\$25,536,348</b>	\$34,730,285	\$219,429	\$3,923,193	\$88,904,051	\$477,290	\$89,381,341
Chickasaw	\$35,782,429	\$1,398,591	\$26,939,160	\$35,191,801	\$527,202	\$3,343,594	\$101,256,984	\$1,925,793	\$103,182,777
Choctaw	\$98,356,708	\$0	\$16,347,649	\$98,188,297	\$0	\$76,235,654	\$289,128,308	\$0	\$289,128,308
Claiborne	\$24,973,634	\$0	\$10,185,160	\$23,647,774	\$0	\$18,515,701	\$77,322,269	\$0	\$77,322,269
Clarke	\$40,882,620	\$2,049,689	\$33,443,518	\$39,204,223	\$2,895,944	\$73,358,607	\$186,888,968	\$4,945,633	\$191,834,601
Clay	\$41,764,727	\$301,497	\$44,428,374	\$65,946,261	\$144,231	\$10,358,700	\$162,498,062	\$445,728	\$162,943,790
Coahoma	\$50,304,852	\$1,343,420	\$29,693,491	\$108,975,559	\$612,670	\$28,476,993	\$217,450,895	\$1,956,090	\$219,406,985
Copiah	\$63,468,628	\$6,976,704	\$48,283,376	\$59,031,752	\$1,342,888	\$59,148,546	\$229,932,302	\$8,319,592	\$238,251,894
Covington	\$99,891,942	\$73,428	\$36,636,273	\$45,201,618	\$0	\$96,436,744	\$278,166,577	\$73,428	\$278,240,005
Desoto	\$567,697,699	\$34,757,676	\$729,245,492	\$618,122,514	\$91,892,781	\$53,926,573	\$1,968,992,278	\$126,650,457	\$2,095,642,735
Forrest	\$194,353,060	\$39,884,970	\$156,735,663	\$243,098,787	\$13,032,427	\$71,888,533	\$666,076,043	\$52,917,397	\$718,993,440
Franklin	\$19,481,077	\$0	\$14,330,797	\$20,909,141	\$0	\$15,658,433	\$70,379,448	\$0	\$70,379,448
George	\$49,789,353	\$0	\$52,954,198	\$41,734,110	\$0	\$48,083,688	\$192,561,349	\$0	\$192,561,349
Greene	\$47,814,167	\$88,360	\$20,774,597	\$32,306,436	\$218,920	\$27,149,992	\$128,045,192	\$307,280	\$128,352,472
Grenada	\$60,263,825	\$11,469,400	\$56,471,983	\$67,094,802	\$2,317,175	\$24,955,654	\$208,786,264	\$13,786,575	\$222,572,839
Hancock	\$144,820,491	\$9,402,118	\$162,761,874	\$243,700,211	\$16,896,278	\$52,139,186	\$603,421,762	\$26,298,396	\$629,720,158
Harrison	\$530,596,718	\$7,153,940	\$544,768,125	\$1,004,200,954	\$25,647,139	\$224,340,369	\$2,303,906,166	\$32,801,079	\$2,336,707,245
Hinds Wis	\$496,990,397	\$9,301,324	\$447,989,915	\$726,511,214	\$614,027	\$270,985,949	\$1,942,477,475	\$9,915,351	\$1,952,392,826
Holmes	\$28,548,103	\$248,140	\$15,809,060	<b>\$52,225,728</b>	<b>\$528,513</b>	\$32,917,830	\$129,500,721	\$776,653	\$130,277,374
년 Humphreys	\$12,166,939	\$96,141	\$11,270,852	\$34,234,307	\$0	\$27,911,214	\$85,583,312	\$96,141	\$85,679,453
g Issaquena	\$3,280,124	\$84,762	\$1,475,841	\$18,849,246	\$0	\$6,850,817	\$30,456,028	\$84,762	\$30,540,790
tawamba	\$45,639,806	\$18,852,563	\$46,837,984	\$40,630,490	\$4,479,243	\$5,471,386	\$138,579,666	\$23,331,806	\$161,911,472
ackson	\$518,206,245	\$349,573,517	\$407,450,830	\$444,324,748	\$7,864,298	\$471,271,716	\$1,841,253,539	\$357,437,815	\$2,198,691,354
o Jasper	\$115,455,459	\$14,766,948	\$34,326,898	\$45,130,099	\$0	\$65,255,023	\$260,167,479	\$14,766,948	\$274,934,427
a Jefferson	\$19,403,018	\$0	\$9,675,228	\$23,995,258	\$0	\$7,410,184	\$60,483,688	\$0	\$60,483,688
a Jefferson Davis	\$20,047,502	\$1,542,824	\$20,957,227	\$26,561,680	\$0	\$38,343,968	\$105,910,377	\$1,542,824	\$107,453,201
and Jones	\$191,788,439	\$14,857,463	\$144,554,182	\$168,069,704	\$2,770,665	\$58,378,787	\$562,791,112	\$17,628,128	\$580,419,240
uv Kemper	\$157,910,404	\$0	\$14,072,270	\$25,060,345	\$63,656	\$298,658,335	\$495,701,354	\$63 <b>,</b> 656	\$495,765,010
e Lafayette	\$153,454,710	\$8,489,961	\$207,466,613	\$390,408,529	\$4,864,562	\$8,661,478	\$759,991,330	\$13,354,523	\$773, 345, 853
a Lamar	\$186,836,035	\$0	\$216,543,512	\$217,376,747	\$1,509,672	\$32,142,796	\$652,899,090	\$1,509,672	\$654,408,762
Eauderdale	\$186,850,524	\$3,356,475	\$197,357,317	\$234,870,809	\$1,386,660	\$85,267,371	\$704,346,021	\$4,743,135	\$709,089,156
Lawrence	\$64,048,457	\$566,404	\$24,869,804	\$33,377,336	\$0	\$14,726,226	\$137,021,823	\$566,404	\$137,588,227
po Leake	\$43,943,637	<b>\$5,465,529</b>	\$35,206,575	\$45,511,512	\$437,649	\$6,620,102	\$131,281,826	\$5,903,178	\$137,185,004
Lee Aea	\$320,071,545	\$49,412,895	\$295,957,515	\$379,473,039	\$13,340,977	\$17,172,924	\$1,012,675,023	\$62,753,872	\$1,075,428,895
z Leflore	\$67,937,286	\$13,797,305	\$48,812,803	\$129,331,246	\$2,562,628	\$23,397,750	\$269,479,085	\$16,359,933	\$285,839,018
021									

#### Ad Valorem Assessments for All Counties Calendar Year 2020

Total Assessment	\$320,096,656	\$4,608,305 \$4,947 354 044	21,042,331,041 6476 476 775	\$1/0,120,775 \$305 377 571	C 240 003 050	707,147,995,009	אן אל 1, 104, 03/ רבז ראר רמאל	2193,242,323	\$102,104,913 \$04 EEO E74	470,700,174	\$290,260.347	\$437,474,021	\$130,773,473	\$328,960,705	\$204,765,469	\$134,970,381	\$81,400,456	\$1,882,543,697	\$222,829,129	\$54,504,832	\$268,657,723	\$160,202,720	\$125,191,774	\$218,399,846	\$132,169,591	\$210,333,448	\$138,071,905	\$189,591,042	\$210,530,971	\$317,568,205	\$109,427,014	\$614,488,648	\$466,037,301	\$171,370,305	\$75,506,497	\$66,326,197	\$157,611,364	\$100,380,482	\$263,768,859	\$32,145,345,277	
Total § 27-39-329 & School Tax	\$11,047,959	\$17,706,260 \$75 442 530	64 765 86A	573 706 667	200,071,01¢	240,077,372 CO	טל 150 טרר טל	116,622,6¢	0¢07 7000	54 757 VOC	53.757.147	\$633,572	\$0	\$6,004,083	\$14,650,434	\$10,501,581	\$43,295	\$38,616,609	\$24,337,502	\$192,570	\$3,865,018	\$193,961	\$2,766,323	\$5,926,100	\$61,653	\$16,682,009	\$10,885,884	\$17,736,611	\$11,060,118	\$19,713,078	\$0	\$0	\$12,771,392	<b>\$5,309,562</b>	\$2,044,389	\$0	\$1,039,112	\$19,997,508	\$21,369,558	\$3	\$1,290,110,998
Total Excluding § 27-39-329 & 1 School Tax	\$309,048,697	74 042 007 EAD	200,000,0010,1¢	\$321 525 000	707, L2L, 12C¢	524 1,094,407 574 124 575	ζ484 042 EF2	2104,012,032	¢00,407,522	050,140,045 5470,117,472	5286.503.200	\$436,840,449	\$130,773,473	\$322,956,622	\$190,115,035	\$124,468,800	\$81,357,161	\$1,843,927,088	\$198,491,627	\$54,312,262	\$264,792,705	\$160,008,759	\$122,425,451	\$212,473,746	\$132,107,938	\$193,651,439	\$127,186,021	\$171,854,431	\$199,470,853	\$297,855,127	\$109,427,014	\$614,488,648	\$453,265,909	\$166,060,743	\$73,462,108	\$66,326,197	\$156,572,252	\$80,382,974	\$242,399,301	\$30,855,234,279	0,
Public Service Class 4	\$21,924,766	500,048,194	518 071 817 518 071 817	516,971,017 516 177 172	C11,121,014	200,733,004 CE 047 824	100,140,000	74,142,341 747 474 44E	C14,121,21¢	C14,4UU,C1¢	\$36.428.727	\$33,541,127	\$37,185,863	\$31,437,118	\$2,466,031	\$2,185,994	\$29,106,189	\$71,713,906	\$11,000,291	\$10,974,342	\$48,621,715	\$25,113,162	\$10,957,711	\$26,231,216	\$19,410,264	\$18,992,824	\$3,769,047	\$3,234,338	\$14,843,391	\$15,634,522	\$24,141,727	\$70,934,137	\$106,435,217	\$11,203,042	\$2,072,427	\$4,621,144	\$12,177,456	\$6,764,742	\$27,581,960	¢,	\$3,496,362,546
Real Property § 27-39-329 & School Tax	\$1,369,570	57 710 EDD	571,715 5721 715	¢Ε7 817 705	CU1,110,2CC	402,204,1¢ مې	0¢	700,212,1¢		53 535 77A	\$1.344.304	\$0	\$0	\$150,162	\$3,055,972	\$91,533	\$30,747	\$17,871,961	\$2,046,102	\$192,570	\$864,213	\$193,961	\$13,693	\$1,109,196	\$61,653	\$7,594,008	\$2,642,370	\$2,106,521	\$4,724,447	\$7,095,603	\$0	\$0	\$1,955,507	\$101,223	\$1,052,232	\$0	\$999,813	\$2,804,205	\$111,179	\$334,435,944	•
Real Property Class 2	\$93,143,421	\$230,007,377	2023, 107, 072 CET EEE 712	6175 570 057	104,620,021¢	27 157 051	721,433,734 775 150 190	700,120,409	240,5/0,93/ 620,042,404	227,212,712,171 5718 288 715	595.960.522	\$144,452,210	\$21,849,540	\$116,663,902	\$61,851,132	\$49,775,964	\$34,079,321	\$634,371,913	\$68,483,431	\$27,794,747	\$80,235,682	\$35,047,019	\$38,828,168	\$100,723,693	\$77,591,507	\$43,842,838	\$38,723,219	\$65,462,780	\$114,557,898	\$104,127,057	\$29,566,285	\$199,672,059	\$156,568,467	\$54,256,967	\$26,164,250	\$31,794,614	\$50,036,309	\$25,636,442	\$84,792,538		\$10,537,424,63
Real Property Class 1	\$78,370,242	5142,380,101	017,132,134,110 CAR 364 054	587 887 141	202,002,141 277 445 772	0//,C14,//¢	λεν,υ/υ/δ,032 δεν ετη τη 1	7 44 47 4 50,00¢	241,104,392 647 250 034	512,000,014 5170 112 116	567.486.692	\$142,553,418	\$21,468,904	\$75,284,447	\$60,434,799	\$47,108,385	\$7,474,638	\$646,929,220	\$41,856,221	\$5,750,505	\$45,961,349	\$33,171,753	\$34,527,027	\$31,957,578	\$14,852,440	\$80,320,826	\$38,877,746	\$43,414,305	\$12,098,106	\$59,454,943	\$29,641,251	\$122,697,218	\$74,298,051	\$42,858,544	\$23,946,878	\$11,830,909	\$39,735,009	\$24,233,267	\$40,059,339	\$7,738,696,857	
Personal Property § 27-39-329 & School Tax	\$9,678,389	510,808,1U8 517 752 040	C1 F74 140	¢γη 078 057	104,014,014 001 100 203	240,734,130 50		50,UI7,914	UÇ TCT 1113	5405 402	\$2.412.843	\$633,572	\$0	\$5,853,921	\$11,594,462	\$10,410,048	\$12,548	\$20,744,648	\$22,291,400	\$0	\$3,000,805	ŝ	\$2,752,630	\$4,816,904	ŝ	\$9,088,001	\$8,243,514	\$15,630,090	\$6,335,671	\$12,617,475	ŝ	ŝ	\$10,815,885	\$5,208,339	\$992,157	ŝ	\$39,299	\$17,193,303	\$21,258,379		\$955,675,054
Personal Class 3	\$115,610,268	¢EDD 974 449	CAD ARD A77	247,400,427 COK 086 638	5447 CCO C445	¢107,732,204 ¢10 ε02 070	016,200,01¢	230, 140, 100 622, 400, 020	\$07,499,909 Сри ето вое	572 776 610	586.627.259	\$116,293,694	\$50,269,166	\$99,571,155	\$65,363,073	\$25,398,457	\$10,697,013	\$490,912,049	\$77,151,684	\$9,792,668	\$89,973,959	\$66,676,825	\$38,112,545	\$53,561,259	\$20,253,727	\$50,494,951	\$45,816,009	\$59,743,008	\$57,971,458	\$118,638,605	\$26,077,751	\$221,185,234	\$115,964,174	\$57,742,190	\$21,278,553	\$18,079,530	\$54,623,478	\$23,748,523	\$89,965,464	\$9,082,750,241	
Atuno Mississippi Dep													20 Perry	<sup>1</sup> Pike	Pontotoc	Prentiss	Quitman	Rankin	Scott	Sharkey	Simpson	Smith	Stone	Sunflower	Tallahatchie	Tate	Tippah	Tishomingo	Tunica	Union	Walthall	Warren	Washington	Wayne	Webster	Wilkinson	Winston	Yalobusha	Yazoo	Total	147

#### Ad Valorem Assessments for All Counties Calendar Year 2020

Telephone Companies	2020	2019	2018	2017	2016
AT&T Communications	\$6,300,000	\$6,200,000	\$5,600,000	\$4,400,000	\$4,400,000
Bellsouth Telecommunications, Inc.	\$151,400,000	\$164,500,000	\$178,300,000	\$204,800,000	\$231,700,000
Centurylink Commnications, Llc (Fka Centurytel Fiber Company II, LLC)	\$12,200,000	\$13,300,000	\$13,300,000	\$1,680,000	\$1,740,000
Delta Telephone Company				\$1,460,000	\$1,490,000
Franklin Telephone Company	\$6,600,000	\$6,400,000	\$6,200,000	\$4,540,000	\$4,670,000
Level 3 Communications, Inc.				\$7,800,000	\$7,100,000
MCI Metro Access Transmission Services, LLC	\$1,100,000	\$1,050,000	\$1,030,000	\$870,000	\$800,000
MCI Worldcom Network Services, Inc. (MCICS)	\$1,560,000	\$1,400,000	\$1,300,000	\$1,290,000	\$1,800,000
Network Telephone Corporation	\$120,000	\$120,000	\$130,000	\$270,000	\$400,000
Qwest Communications, Inc.					
Sprint Communications	\$540,000	\$540,000	\$540,000	\$760,000	\$900,000
Windstream-Kentucky Data Link	\$1,610,000	\$1,660,000	\$1,640,000	\$1,760,000	\$1,810,000
Total Telephone	\$181,430,000	\$195,170,000	\$208,040,000	\$229,630,000	\$256,810,000
Electric Companies	2020	2019	2018	2017	2016
Entergy Mississippi, Inc. (Fka MP&L)	\$639,300,000	\$549,100,000	\$555,510,000	\$558,000,000	\$526,000,000
Gulf Power Company	\$113,000,000	\$115,100,000	\$116,900,000	\$121,100,000	\$119,100,000
Mississippi Power Company	\$945,845,490	\$888,710,953	\$873,097,432	\$769,946,214	\$738,042,767
System Energy Resources, Inc Grand Gulf	\$464,900,000	\$459,500,000	\$459,500,000	\$486,000,000	\$504,000,000
Total Electric	\$2,163,045,490	\$2,012,410,953	\$2,005,007,432	\$1,935,046,214	\$1,887,142,767
Airlines	2020	2019	2018	2017	2016
Air Wisconsin Airlines	\$26,960	\$62,880	\$6,330	\$43,580	\$135,360
Allegiant Air LLC	\$56,900	\$27,030	\$14,750		
Airtran Airways					
Allegiant Air LLC					
Envoy Air, Inc. (Fka American Eagle)	\$32,460	\$36,800	\$538,300	\$262,760	\$527,090
Atlantic Southeast Airline					
Boutique Air, Inc.	\$968,860	\$1,421,880	\$113,270	\$57,450	\$16,990
Chautauqua Airlines					
Colgan Air Inc					
Comair					
Express Jet Airlines (Continental Express)	\$108,170	\$105,760	\$338,710	\$1,264,280	\$1,463,200
Delta Airlines Inc.	\$978,320	\$402,970	\$811,210	\$896,700	\$1,425,960
Endeavor Air Inc. Fka Pinnacle Airlines (Northwest Airlink) (Express Airlines I)	\$636,530	\$258,800	\$5,140	\$21,360	
Fedex Express (Fka Federal Express Corporation)					\$90
Frontier Airlines, Inc.	\$196,100	\$47,470			
Martinaire, Inc.	\$39,540	\$41,560	\$43,340	\$20,610	
Mesa Airlines (U.S. Air Exp.) (Air Midwest)	\$1,594,250	\$1,621,720	\$1,014,690	\$836,670	
Mesaba Airlines					
Minnesota Airlines, LLC Dba Sun Country Airlines	\$597,150	\$1,361,460	\$1,155,410	\$1,011,900	\$1,821,440
Piedmont Airlines, Inc.	\$1,620				
PSA Airlines	\$1,429,740	\$1,220,130	\$1,711,920	\$1,333,500	\$1,580,370
Republic Airline, Inc.				\$750	

Airlines continued next page 148

2015	2014	2013	2012	2011	Telephone Companies
\$5,200,000	\$5,400,000	\$5,400,000	\$5,600,000	\$5,900,000	AT&T Communications
\$259,600,000	\$282,900,000	\$267,000,000	\$282,000,000	\$296,600,000	Bellsouth Telecommunications, Inc.
\$1,940,000	\$690,000	\$640,000	\$610,000	\$550,000	Centurylink Commnications, Llc (Fka Centurytel Fiber Company II, LLC)
\$1,540,000	\$1,470,000	\$1,500,000	\$1,520,000	\$1,700,000	Delta Telephone Company
\$4,500,000	\$5,000,000	\$5,000,000	\$4,900,000	\$4,900,000	Franklin Telephone Company
\$6,700,000	\$4,200,000	\$4,100,000	\$4,200,000	\$4,000,000	Level 3 Communications, Inc.
\$800,000	\$600,000	\$500,000			MCI Metro Access Transmission Services, LLC
\$2,400,000	\$2,600,000	\$2,500,000	\$2,800,000	\$3,600,000	MCI Worldcom Network Services, Inc. (MCICS)
\$530,000	\$560,000	\$370,000	\$390,000	\$180,000	Network Telephone Corporation
	\$1,280,000	\$1,240,000	\$1,260,000	\$540,000	Qwest Communications, Inc.
\$1,000,000	\$1,400,000	\$2,200,000	\$2,200,000	\$2,600,000	Sprint Communications
\$1,720,000	\$1,760,000	\$1,610,000	\$610,000		Windstream-Kentucky Data Link
\$285,930,000	\$307,860,000	\$292,060,000	\$306,090,000	\$320,570,000	Total Telephone
2015	2014	2013	2012	2011	Electric Companies
\$509,000,000	\$486,000,000	\$479,000,000	\$435,800,000	\$407,800,000	Entergy Mississippi, Inc. (Fka MP&L)
\$78,600,000	\$66,800,000	\$54,400,000	\$46,800,000	\$40,500,000	Gulf Power Company
\$603,134,397	\$608,084,039	\$526,418,200	\$450,124,378	\$414,988,688	Mississippi Power Company
\$512,000,000	\$480,000,000	\$471,000,000	\$449,000,000	\$460,000,000	System Energy Resources, Inc Grand Gulf
\$1,702,734,397	\$1,640,884,039	\$1,530,818,200	\$1,381,724,378	\$1,323,288,688	Total Electric
2015	2014	2013	2012	2011	Airlines
\$403,200	\$430,560	\$364,030			Air Wisconsin Airlines
					Allegiant Air LLC
				\$64,670	Airtran Airways
	\$1,630	\$128,500	\$170,720	\$194,740	Allegiant Air LLC
\$1,059,970	\$1,250,060	\$1,031,980	\$1,044,520	\$1,159,980	Envoy Air, Inc. (Fka American Eagle)
			\$3,597,650	\$2,967,940	Atlantic Southeast Airline
					Boutique Air, Inc.
	\$390	\$21,500			Chautauqua Airlines
			\$526,180		Colgan Air Inc
			\$101,650	\$415,480	Comair
\$2,177,560	\$3,170,950	\$3,298,310	\$1,083,340	\$1,727,670	Express Jet Airlines (Continental Express)
\$1,253,520	\$813,960	\$1,134,420	\$756,850	\$500,480	Delta Airlines Inc.
	\$31,110	\$906,400	\$797,710	\$1,650,320	Endeavor Air Inc. Fka Pinnacle Airlines (Northwest Airlink) (Express Airlines I)
\$110		\$160	\$150	\$8,690	Fedex Express (Fka Federal Express Corporation)
					Martinaire, Inc.
\$350	\$4,230				Mesa Airlines (U.S. Air Exp.) (Air Midwest)
			\$1,374,430	\$1,011,510	Mesaba Airlines
					Minnesota Airlines, LLC Dba Sun Country Airlines
					Piedmont Airlines, Inc.
\$1,328,690	\$1,314,020	\$1,269,090	\$1,300,140	\$1,376,900	PSA Airlines
\$638,820	\$1,004,690	\$484,490			Republic Airline, Inc.

Airlines continued	2020	2019	2018	2017	2016
Silver Airways					
Skywest, Inc.	\$186,530	\$4,530	\$128,970		
Southwest Airlines Company					
Songbird Airway					\$1,750
United Parcel Service Company	\$1,002,980	\$1,015,120	\$967,400	\$1,076,180	\$2,075,390
United Airlines, Inc. (Fka United Continental Holdings, Inc.)	\$6,850	\$3,200	\$7,810	\$3,350	\$15,270
Xtra Airways (TEM Enterprises)			\$11,230	\$56,880	\$19,570
Total Airline	\$7,862,960	\$7,631,310	\$6,868,480	\$6,885,970	\$9,082,480
Railroads	2020	2019	2018	2017	2016
Burlington Northern Santa Fe Railway	\$23,200,000	\$21,800,000	\$21,300,000	\$20,000,000	\$18,500,000
CSX Transportation, Inc.	\$11,800,000	\$10,300,000	\$9,000,000	\$8,770,000	\$9,020,000
Grand Trunk Railroad (CN/LCR)	\$93,900,000	\$92,950,000	\$90,890,000	\$91,100,000	\$91,920,000
Kansas City Southern Railway	\$38,200,000	\$39,000,000	\$37,500,000	\$36,500,000	\$35,410,000
Norfolk Southern Corp.	\$30,200,000	\$27,850,000	\$28,100,000	\$27,800,000	\$26,700,000
Alabama & Gulf Coast Railroad	\$730,000	\$668,000	\$650,000	\$571,000	\$475,000
Alabama Southern Railroad, Inc.	\$270,000	\$198,000	\$199,000	\$139,000	\$101,000
Columbus & Greenville Railway	\$6,450,000	\$6,000,000	\$5,400,000	\$5,700,000	\$5,415,000
Gloster Southern RR					
Grenada Railway, LLC	\$2,340,000	\$4,250,000	\$6,450,000	\$2,025,000	\$1,740,000
M & B Railroad, LLC	\$796,000	\$774,000	\$760,000	\$745,000	\$734,000
Meridian Southern Railway LLC	\$140,000	\$130,000	\$128,000	\$120,000	\$108,000
Mississippi Central RR	\$178,000	\$159,000	\$152,000	\$163,000	\$152,000
Mississippi Export RR	\$2,700,000	\$2,233,000	\$2,080,000	\$2,067,000	\$2,180,000
Mississippi & Skuna Valley RR (Donated To County)					
Mississippi Southern Railroad, Inc.	\$150,000	\$140,000	\$118,000	\$71,030	\$65,250
Ripley & New Albany Railroad (Fka MS & TN RR)	\$217,000	\$167,000	\$157,000	\$119,000	\$119,000
Natchez Railway, LLC	\$435,000	\$420,000	\$480,000	\$534,000	\$534,000
Redmont Railway Company, Inc.					
Vicksburg Southern Railroad	\$390,000	\$270,000	\$251,000	\$217,500	\$156,000
Private Rail Car Assessment	\$70,146,145	\$67,848,878	\$68,350,603	\$67,346,306	\$55,061,458
Total Railroad	\$282,242,145	\$275,157,878	\$271,965,603	\$263,987,836	\$248,390,708

2015	2014	2013	2012	2011	Airlines Continued
\$122,890	\$94,750	\$94,750			Silver Airways
					Skywest, Inc.
	\$1,320,120	\$2,209,170	\$1,528,190	\$1,395,880	Southwest Airlines Company
					Songbird Airway
\$2,163,480	\$2,193,780	\$2,119,770	\$2,008,600	\$2,019,650	United Parcel Service Company
\$11,770					United Airlines, Inc. (Fka United Continental Holdings, Inc.)
\$3,650					Xtra Airways (TEM Enterprises)
\$9,164,010	\$11,630,250	\$13,062,570	\$14,290,130	\$14,493,910	Total Airline
2015	2014	2013	2012	2011	Railroads
\$17,100,000	\$16,500,000	\$15,500,000	\$12,700,000	\$11,900,000	Burlington Northern Santa Fe Railway
\$8,600,000	\$8,400,000	\$8,400,000	\$8,500,000	\$7,900,000	CSX Transportation, Inc.
\$88,800,000	\$81,200,000	\$77,700,000	\$72,500,000	\$69,900,000	Grand Trunk Railroad (CN/LCR)
\$33,400,000	\$29,900,000	\$26,500,000	\$23,200,000	\$20,900,000	Kansas City Southern Railway
\$27,100,000	\$26,800,000	\$26,300,000	\$24,700,000	\$23,900,000	Norfolk Southern Corp.
\$480,000	\$460,000	\$460,000	\$450,000	\$450,000	Alabama & Gulf Coast Railroad
\$84,000	\$52,000	\$46,000	\$46,000	\$44,000	Alabama Southern Railroad, Inc.
\$5,700,000	\$5,500,000	\$4,500,000	\$3,150,000	\$1,950,000	Columbus & Greenville Railway
			\$108,000	\$136,000	Gloster Southern RR
\$1,500,000	\$1,580,000	\$1,670,000	\$1,730,000	\$1,860,000	Grenada Railway, LLC
\$710,000	\$700,000	\$710,000	\$710,000	\$620,000	M & B Railroad, LLC
\$99,000	\$92,000	\$101,000	\$101,000	\$91,000	Meridian Southern Railway LLC
\$174,000	\$183,000	\$170,000	\$184,000	\$190,000	Mississippi Central RR
\$2,300,000	\$2,200,000	\$2,600,000	\$2,900,000	\$2,900,000	Mississippi Export RR
				\$19,000	Mississippi & Skuna Valley RR (Donated To County)
\$61,000	\$93,000	\$95,000	\$107,000	\$108,000	Mississippi Southern Railroad, Inc.
\$109,000	\$109,000	\$99,000	\$105,000	\$90,000	Ripley & New Albany Railroad (Fka MS & TN RR)
\$620,000	\$640,000	\$620,000	\$680,000	\$810,000	Natchez Railway, LLC
		\$40,000	\$50,000	\$50,000	Redmont Railway Company, Inc.
\$97,000	\$88,800	\$75,600	\$67,500	\$71,000	Vicksburg Southern Railroad
\$52,437,421	\$47,118,681	\$40,758,554	\$33,223,336	\$33,439,667	Private Rail Car Assessment
\$239,371,421	\$221,616,481	\$206,345,154	\$185,211,836	\$177,328,667	Total Railroad

Oil & Gas Companies	2020	2019	2018	2017	2016
Gas Distribution Companies					
Atmos Energy (Fka Mississippi Valley Gas Company)	\$106,403,196	\$95,577,255	\$87,130,000	\$76,000,000	\$73,790,000
Centerpoint Energy - Entex (Fka Reliant Energy-Entex)	\$25,900,000	\$20,400,000	\$17,100,000	\$16,400,000	\$15,500,000
Mississippi River Gas, LLC	\$290,000	\$270,000	\$250,000	\$280,000	\$292,000
Willmut Gas & Oil Company	\$4,300,000	\$3,300,000	\$3,100,000	\$3,200,000	\$3,330,000
Total Gas Distribution	\$136,893,196	\$119,547,255	\$107,580,000	\$95,880,000	\$92,912,000
Gas Transmission Companies					
ANR Pipeline Company	\$23,200,000	\$19,300,000	\$13,800,000	\$12,500,000	\$10,700,000
Columbia Gulf Transmission Company	\$39,300,000	\$32,300,000	\$23,200,000	\$21,600,000	\$21,600,000
Southcross Energy (Crosstex Energy) (Aim Pipeline Company) (Mississippi Fuel)	\$37,300,000	\$3,400,000	\$7,600,000	\$7,600,000	\$7,600,000
Destin Pipeline Company, LLC	\$23,200,000	\$22,600,000	\$27,400,000	\$30,537,359	\$37,700,000
Chandeleur Pipe Line, LLC	\$470,000	\$550,000	\$690,000	\$690,000	\$690,000
Florida Gas Transmission Company	\$22,400,000	\$22,200,000	\$22,900,000	\$23,100,000	\$23,300,000
Gulf South Pipeline Company (Fka Koch Gateway)	\$151,000,000	\$151,000,000	\$164,000,000	\$175,100,000	\$182,300,000
Gulfstream Natural Gas System	\$13,000,000	\$12,900,000	\$12,600,000	\$12,900,000	\$13,200,000
American Midstream (MIDLA)	\$13,000,000	\$1,130,000	\$1,260,000	\$780,000	\$500,000
	\$280,000	\$170,000	\$1,200,000	\$169,000	
American Midstream (Alatenn) (Fka Midcoast)	. ,			\$189,000	\$169,000 \$29,300,000
Fayetteville Express Pipeline LLC	\$22,700,000	\$25,600,000	\$28,200,000		
Midcontinent Express Pipeline	\$53,700,000	\$63,600,000	\$66,800,000	\$74,100,000	\$87,000,000
Petal Gas Storage, LLC					
Enable Gas Transmission (Fka Centerpoint Energy Transmission)	\$44,900	\$43,100	\$42,900	\$44,700	\$41,300
Southeast Supply Header	\$157,400,000	\$161,500,000	\$173,500,000	\$179,800,000	\$185,300,000
Southern Natural Gas Company	\$133,200,000	\$132,200,000	\$130,000,000	\$133,500,000	\$133,300,000
Tennessee Gas Pipeline Company	\$122,200,000	\$113,500,000	\$111,000,000	\$106,900,000	\$97,800,000
Texas Eastern Transmission Corporation	\$83,400,000	\$80,200,000	\$73,800,000	\$71,400,000	\$65,400,000
Texas Gas Transmission Corporation	\$97,800,000	\$104,100,000	\$101,300,000	\$95,400,000	\$98,500,000
Transco Gas Pipeline	\$49,700,000	\$46,000,000	\$41,200,000	\$41,300,000	\$38,600,000
Trunkline Gas Company	\$8,900,000	\$8,400,000	\$8,400,000	\$7,600,000	\$7,790,000
Total Gas Transmission	\$1,002,794,900	\$1,000,693,100	\$1,007,865,900	\$1,023,221,059	\$1,040,790,300
Liquid Pipeline Companies					
Cal-KY Pipeline	\$13,200,000	\$12,300,000	\$12,500,000	\$13,200,000	\$13,100,000
Capline System	\$13,000,000	\$10,400,000	\$11,300,000	\$11,100,000	\$10,400,000
Centennial Pipeline LLC	\$1,390,000	\$1,390,000	\$1,390,000	\$1,390,000	\$1,390,000
Chunchula Pipeline Company, LLC (EPC)					
Colonial Pipeline Company	\$87,900,000	\$88,400,000	\$83,800,000	\$80,600,000	\$83,600,000
Dixie Pipeline Company	\$3,250,000	\$3,150,000	\$3,180,000	\$2,680,000	\$2,650,000
Energy Transfer Crude Oil Company, LLC	\$29,500,000	\$29,500,000	\$23,800,000		
Genesis Crude Oil LP (Fka Howell Pipeline)	\$2,100,000	\$2,100,000	\$2,100,000	\$2,400,000	\$2,600,000
Mid-Valley Pipeline Company	\$7,300,000	\$7,100,000	\$7,300,000	\$7,300,000	\$6,800,000
Parkway Pipeline LLC	\$15,000,000	\$15,500,000	\$16,400,000	\$17,000,000	\$17,200,000
Plains Pipeline	\$26,100,000	\$22,800,000	\$19,500,000	\$17,900,000	\$21,500,000
Plantation Pipeline Company	\$30,000,000	\$26,600,000	\$24,400,000	\$22,400,000	\$21,600,000
Tri-States NGL Pipeline, LLC	\$28,400,000	\$21,900,000	\$18,200,000	\$16,500,000	\$15,500,000
Total Liquid Pipeline	\$257,140,000	\$241,140,000	\$223,870,000	\$192,470,000	\$196,340,000
Total Oil & Gas	\$1,396,828,096	\$1,361,380,355	\$1,339,315,900	\$1,311,571,059	\$1,330,042,300
Total Public Service & Transportation Assessments (Including Grand Gulf) 152	\$4,031,408,691	\$3,851,750,496 Mississippi	\$3,831,197,415	\$3,747,121,079	\$3,731,468,255

152

2015	2014	2013	2012	2011	Oil & Gas Companies
					Gas Distribution Companies
\$70,630,000	\$65,020,000	\$61,450,000	\$58,590,000	\$54,010,000	Atmos Energy (Fka Mississippi Valley Gas Company)
\$12,800,000	\$11,700,000	\$11,700,000	\$11,600,000	\$11,200,000	Centerpoint Energy - Entex (Fka Reliant Energy-Entex)
\$215,000	\$209,000	\$209,000	\$238,000	\$275,000	Mississippi River Gas, LLC
\$3,350,000	\$3,320,000	\$3,240,000	\$3,160,000	\$3,080,000	Willmut Gas & Oil Company
\$86,995,000	\$80,249,000	\$76,599,000	\$73,588,000	\$68,565,000	Total Gas Distribution
					Gas Transmission Companies
\$9,900,000	\$10,100,000	\$10,400,000	\$11,100,000	\$11,200,000	ANR Pipeline Company
\$18,300,000	\$18,000,000	\$16,700,000	\$15,800,000	\$14,600,000	Columbia Gulf Transmission Company
\$8,400,000	\$9,100,000	\$9,400,000	\$10,500,000	\$11,000,000	Southcross Energy (Crosstex Energy) (Aim Pipeline Company) (Mississippi Fuel)
\$37,370,000	\$29,945,000	\$30,605,000	\$38,500,000	\$39,500,000	Destin Pipeline Company, LLC
\$690,000	\$690,000	\$690,000	\$690,000		Chandeleur Pipe Line, LLC
\$22,800,000	\$22,600,000	\$24,000,000	\$24,600,000	\$22,500,000	Florida Gas Transmission Company
\$184,600,000	\$153,800,000	\$154,700,000	\$153,200,000	\$158,500,000	Gulf South Pipeline Company (Fka Koch Gateway)
\$13,200,000	\$13,100,000	\$13,100,000	\$12,800,000	\$12,500,000	Gulfstream Natural Gas System
\$480,000	\$540,000	\$540,000	\$540,000	\$540,000	American Midstream (MIDLA)
\$169,000	\$173,000	\$170,000	\$169,000	\$169,000	American Midstream (Alatenn) (Fka Midcoast)
\$34,100,000	\$33,800,000	\$32,800,000	\$29,600,000	\$27,100,000	Fayetteville Express Pipeline LLC
\$89,300,000	\$92,000,000	\$94,000,000	\$97,400,000	\$100,000,000	Midcontinent Express Pipeline
	\$23,600,000	\$25,900,000	\$26,400,000	\$26,400,000	Petal Gas Storage, LLC
\$36,900	\$39,000	\$45,900	\$48,300	\$47,100	Enable Gas Transmission (Fka Centerpoint Energy Transmission)
\$185,900,000	\$179,000,000	\$179,500,000	\$172,700,000	\$164,300,000	Southeast Supply Header
\$137,700,000	\$132,800,000	\$127,800,000	\$121,400,000	\$97,300,000	Southern Natural Gas Company
\$85,500,000	\$78,800,000	\$67,800,000	\$62,500,000	\$56,600,000	Tennessee Gas Pipeline Company
\$55,800,000	\$46,500,000	\$44,400,000	\$43,800,000		
				\$44,000,000	Texas Eastern Transmission Corporation
\$100,500,000	\$97,300,000	\$101,200,000	\$100,500,000	\$102,300,000	Texas Gas Transmission Corporation
\$38,600,000	\$41,400,000	\$46,700,000	\$48,400,000	\$43,200,000	Transco Gas Pipeline
\$9,240,000	\$9,410,000	\$9,120,000	\$8,950,000	\$8,800,000	Trunkline Gas Company
\$1,032,585,900	\$992,697,000	\$989,570,900	\$979,597,300	\$940,556,100	Total Gas Transmission
					Liquid Pipeline Companies
\$14,100,000	\$10,200,000				Cal-KY Pipeline
\$11,500,000	\$12,000,000	\$11,900,000	\$15,300,000	\$15,300,000	Capline System
\$2,800,000	\$2,700,000	\$2,900,000	\$3,500,000	\$4,100,000	Centennial Pipeline LLC
\$510,000	\$460,000	\$460,000	\$470,000	\$440,000	Chunchula Pipeline Company, LLC (EPC)
\$81,000,000	\$78,400,000	\$72,700,000	\$66,100,000	\$66,000,000	Colonial Pipeline Company
\$2,700,000	\$2,500,000	\$2,500,000	\$3,300,000	\$3,700,000	Dixie Pipeline Company
					Energy Transfer Crude Oil Company, LLC
\$3,600,000	\$4,200,000	\$3,400,000	\$3,100,000	\$3,000,000	Genesis Crude Oil LP (Fka Howell Pipeline)
\$7,500,000	\$8,700,000	\$7,700,000	\$7,600,000	\$4,600,000	Mid-Valley Pipeline Company
\$17,900,000	\$19,100,000				Parkway Pipeline LLC
\$23,100,000	\$18,500,000	\$5,700,000	\$5,300,000	\$5,200,000	Plains Pipeline
\$21,600,000	\$20,500,000	\$18,800,000	\$16,900,000	\$15,000,000	Plantation Pipeline Company
\$15,800,000	\$15,300,000	\$16,100,000	\$20,500,000	\$14,500,000	Tri-States NGL Pipeline, LLC
\$202,110,000	\$192,560,000	\$142,160,000	\$142,070,000	\$131,840,000	Total Liquid Pipeline
\$1,321,690,900	\$1,265,506,000	\$1,208,329,900	\$1,195,255,300	\$1,140,961,100	Total Oil & Gas
\$3,558,890,728	\$3,447,496,770 partment of Revenue	\$3,250,615,824	\$3,082,571,644	\$2,976,642,365	Total Public Service & Transportation Assessments (Including Grand Gulf) 153

Revised N	rh 2022	
Revised W 0202	<ul> <li>5311, 758, 795, 354</li> <li>5278, 999, 718</li> <li>5278, 999, 718</li> <li>5210, 019, 868</li> <li>5210, 019, 868</li> <li>5334, 795, 336</li> <li>5334, 795, 336</li> <li>539, 381, 341</li> <li>5103, 182, 777</li> <li>5289, 128, 331, 341</li> <li>5103, 182, 777</li> <li>5289, 128, 334, 601</li> <li>5103, 182, 777</li> <li>5289, 128, 334, 601</li> <li>5103, 182, 777</li> <li>5289, 128, 352, 472</li> <li>5223, 572, 338</li> <li>5103, 453</li> <li>5107, 453, 201</li> <li>560, 483, 688</li> <li>5709, 089, 156</li> </ul>	\$137,185,004 \$1,075,428,895 \$285,839,018
2019	<ul> <li>\$305, 292, 285, 285</li> <li>\$272, 851, 770</li> <li>\$139, 860, 643</li> <li>\$208, 306, 266</li> <li>\$82, 421, 350</li> <li>\$89, 519, 356</li> <li>\$89, 519, 338</li> <li>\$102, 509, 557</li> <li>\$301, 351, 955</li> <li>\$703, 172, 303</li> <li>\$69, 106, 554</li> <li>\$132, 811, 335</li> <li>\$69, 106, 554</li> <li>\$132, 811, 335</li> <li>\$69, 106, 554</li> <li>\$132, 811, 335</li> <li>\$503, 177, 660</li> <li>\$123, 851, 591</li> <li>\$214, 859, 779</li> <li>\$236, 921, 771</li> <li>\$214, 859, 779</li> <li>\$2236, 901, 660</li> <li>\$123, 851, 591</li> <li>\$22, 292, 921, 771</li> <li>\$132, 811, 335</li> <li>\$524, 106, 573</li> <li>\$524, 923, 681</li> <li>\$513, 851, 591</li> <li>\$524, 923, 681</li> <li>\$558, 384, 535</li> <li>\$558, 334, 535</li> <li>\$558, 344, 535</li> </ul>	\$129,049,323 \$1,018,764,864 \$280,139,571
2018	<ul> <li>\$298,845,310</li> <li>\$263,674,376</li> <li>\$120,861,068</li> <li>\$205,624,376</li> <li>\$80,975,747</li> <li>\$383,940,850</li> <li>\$99,779,401</li> <li>\$297,903,492</li> <li>\$794,839,827</li> <li>\$794,839,827</li> <li>\$794,839,827</li> <li>\$794,839,827</li> <li>\$794,839,903,492</li> <li>\$794,839,903,492</li> <li>\$794,839,903,492</li> <li>\$719,26,094,733</li> <li>\$211,273,813</li> <li>\$211,273,813</li> <li>\$213,706,695,504</li> <li>\$137,796,467</li> <li>\$595,564,773</li> <li>\$670,985,082</li> <li>\$555,564,773</li> <li>\$5595,564,773</li> <li>\$5595,564,773</li> <li>\$5595,564,773</li> <li>\$5595,564,773</li> <li>\$5595,564,773</li> <li>\$5595,564,773</li> <li>\$5595,564,773</li> </ul>	\$128,421,021 \$1,014,194,660 \$273,770,594
2017	<ul> <li>\$501, 93, 930, 930, 536</li> <li>\$265, 635, 365</li> <li>\$118, 536, 664</li> <li>\$200, 374, 919</li> <li>\$78, 635, 327</li> <li>\$78, 635, 320</li> <li>\$715, 080</li> <li>\$275, 025, 959</li> <li>\$78, 055, 796</li> <li>\$101, 541, 271</li> <li>\$88, 563, 435</li> <li>\$88, 795, 525</li> <li>\$18, 577, 050</li> <li>\$229, 224, 616</li> <li>\$229, 224, 616</li> <li>\$229, 224, 616</li> <li>\$229, 237, 118, 335</li> <li>\$182, 201, 437</li> <li>\$128, 333, 283</li> <li>\$214, 254, 439</li> <li>\$584, 333, 283</li> <li>\$128, 374, 119</li> <li>\$582, 795, 525</li> <li>\$214, 254, 439</li> <li>\$527, 922, 546</li> <li>\$214, 254, 338</li> <li>\$527, 922, 546</li> <li>\$21, 152, 764, 338</li> <li>\$527, 330, 061</li> <li>\$523, 350, 061</li> <li>\$553, 459, 210</li> <li>\$553, 459, 210</li></ul>	\$122,265,556 \$971,260,717 \$272,544,965
2016	<ul> <li>\$2/3,096,690,140</li> <li>\$75,239,160</li> <li>\$75,239,160</li> <li>\$75,239,160</li> <li>\$75,239,160</li> <li>\$717,812,476</li> <li>\$95,527,116</li> <li>\$95,527,116</li> <li>\$95,527,116</li> <li>\$2290,276,259</li> <li>\$95,527,116</li> <li>\$2214,338,857</li> <li>\$1775,776,950</li> <li>\$663,368,356</li> <li>\$655,694,895</li> <li>\$1775,776,950</li> <li>\$663,368,356</li> <li>\$655,694,895</li> <li>\$1775,776,950</li> <li>\$663,368,356</li> <li>\$5179,540,403</li> <li>\$2218,641,020</li> <li>\$513,535</li> <li>\$5176,572,731</li> <li>\$2219,134,235</li> <li>\$5179,540,403</li> <li>\$2219,134,235</li> <li>\$5179,540,403</li> <li>\$2219,134,235</li> <li>\$5179,540,403</li> <li>\$2219,134,235</li> <li>\$5179,536</li> <li>\$663,368,538</li> <li>\$119,691,835</li> <li>\$5179,535</li> <li>\$527,620,692</li> <li>\$519,338,032</li> <li>\$1932,921,835</li> <li>\$519,338,032</li> <li>\$519,338,032</li> <li>\$519,338,032</li> <li>\$519,338,032</li> <li>\$519,338,032</li> <li>\$519,338,032</li> <li>\$5106,712,762</li> <li>\$524,165,011</li> <li>\$2265,930,868</li> <li>\$614,289,962</li> <li>\$5137,550,940</li> <li>\$5137,550,940</li> <li>\$5137,550,940</li> <li>\$5137,550,940</li> </ul>	\$121,199,650 \$961,308,995 \$262,191,325
2015	<ul> <li>2.1/2, 930, 499</li> <li>5.239, 598, 649</li> <li>5733, 3355, 695</li> <li>5792, 535, 695</li> <li>5792, 511</li> <li>592, 043, 251</li> <li>5226, 969, 461</li> <li>5124, 313, 244</li> <li>5126, 703, 661, 140</li> <li>5126, 703, 661, 140</li> <li>5126, 703, 661, 140</li> <li>5124, 313, 244</li> <li>513, 516, 836</li> <li>5139, 761, 028</li> <li>5104, 775</li> <li>5191, 148, 432</li> <li>5220, 881, 787</li> <li>5139, 761, 028</li> <li>5106, 828, 566</li> <li>5106, 828, 566</li> <li>5115, 595</li> <li>5136, 511, 559</li> <li>5135, 412, 493</li> </ul>	\$119,308,435 \$902,338,630 \$256,357,932
2014	<ul> <li>\$254,986,415</li> <li>\$231,094,646</li> <li>\$98,229,325</li> <li>\$185,714,916</li> <li>\$77,806,786</li> <li>\$91,160,481</li> <li>\$75,806,786</li> <li>\$91,160,481</li> <li>\$75,806,786</li> <li>\$91,160,291</li> <li>\$288,942,305</li> <li>\$71,667,399</li> <li>\$139,891,730</li> <li>\$225,593,477</li> <li>\$162,761,903</li> <li>\$117,911,109</li> <li>\$1397,073,303</li> <li>\$117,911,109</li> <li>\$13,897,073,303</li> <li>\$117,911,109</li> <li>\$13,897,073,303</li> <li>\$117,911,109</li> <li>\$13,897,073,303</li> <li>\$117,911,109</li> <li>\$13,649,287,752</li> <li>\$553,798,745</li> <li>\$144,501</li> <li>\$194,287,752</li> <li>\$554,201</li> <li>\$194,287,752</li> <li>\$555,5244,201</li> <li>\$17,883,649</li> <li>\$225,5544,201</li> <li>\$194,287,752</li> <li>\$555,710,912</li> <li>\$203,703,739</li> <li>\$203,703,739</li> <li>\$205,031,962</li> <li>\$551,159,441</li> <li>\$551,159,441</li> <li>\$551,159,441</li> <li>\$551,159,441</li> <li>\$551,159,441</li> <li>\$5205,031,962</li> <li>\$551,159,441</li> <li>\$510,623,312</li> <li>\$510,623,312</li> <li>\$620,275,710</li> <li>\$620,275,710</li> </ul>	\$118,901,043 \$888,320,220 \$251,638,590
2013	<ul> <li>5247,482,500</li> <li>5247,482,500</li> <li>594,502,597</li> <li>594,502,597</li> <li>570,982,341</li> <li>570,982,341</li> <li>570,982,341</li> <li>5321,272,272</li> <li>583,205,582</li> <li>574,132,079</li> <li>5225,934,325</li> <li>5138,548,696</li> <li>5138,784,290</li> <li>5225,997,855</li> <li>5138,784,290</li> <li>558,540,862</li> <li>5138,784,290</li> <li>5138,784,290</li> <li>558,540,862</li> <li>5138,784,290</li> <li>5146,602,478</li> <li>5160,797,910</li> <li>5105,728,931</li> <li>522,105,682</li> <li>558,540,862</li> <li>5138,696</li> <li>522,105,020,294</li> <li>5146,602,478</li> <li>5160,797,910</li> <li>5105,7296,431</li> <li>517,167,208</li> <li>513,449,038</li> <li>5525,198,695</li> <li>5521,957,700</li> <li>5113,013,282</li> <li>5131,013,282</li> <li>5131,013,282</li> </ul>	\$119,494,241 \$834,344,437 \$248,275,884
2012	<ul> <li>\$242, 855, 663</li> <li>\$225, 265, 829</li> <li>\$95, 205, 172</li> <li>\$214, 274, 672</li> <li>\$68, 740, 747</li> <li>\$291, 846, 870</li> <li>\$68, 740, 747</li> <li>\$291, 426, 931</li> <li>\$74, 296, 780</li> <li>\$90, 966, 661</li> <li>\$50, 887, 904</li> <li>\$193, 198, 138</li> <li>\$197, 021, 253</li> <li>\$566, 8879, 066</li> <li>\$138, 198, 138</li> <li>\$197, 021, 253</li> <li>\$513, 397, 059</li> <li>\$159, 033, 503</li> <li>\$510, 473, 879</li> <li>\$513, 397, 059</li> <li>\$192, 192, 675</li> <li>\$543, 397, 059</li> <li>\$114, 029, 133</li> <li>\$510, 933, 503</li> <li>\$114, 029, 133</li> <li>\$513, 368, 584</li> <li>\$17, 708, 892, 493</li> <li>\$149, 294, 787, 149</li> <li>\$513, 368, 584</li> <li>\$514, 566</li> <li>\$538, 569, 467, 383</li> <li>\$5125, 647, 383</li> <li>\$5125, 647, 383</li> <li>\$5125, 647, 383</li> </ul>	\$87,668,995 \$849,109,078 \$238,576,629
County 154	Adams Adams Attala Attala Benton Benton Bolivar Carroll Carrolu Carboun Clarke Clarke Clarke Clarke Clarke Clarke Clarke Clarke Clarke Clarke Clarke Clarke Clarke Clarke Conington Desoto Forrest Forrest Forrest Hancock Hancock Hancock Hancock Hancock Hancock Hancock Hancock Hancock Hancock Hancock Hancock Lavea Clarke Clar	Leake Lee t Fiscal Year


# Total Assessments for all Counties Calendar Years 2012 through 2020

2020	\$320,096,656 \$974,608,305 \$1,842,351,041 \$176,126,775 \$395,322.571	5395, 522, 571 5349, 993, 859 571, 164, 637 5193, 242, 523 5162, 164, 913 591, 559, 524 5433, 343, 740	2200,260,347 \$437,474,021 \$130,773,473 \$328,960,705 \$204,765,469 \$134,970,381 \$81,400,456	\$1,882,543,697 \$24,697,729 \$54,504,832 \$268,657,723 \$160,202,720 \$125,191,774 \$125,191,774 \$132,169,591 \$138,071,905 \$138,071,905 \$138,071,905 \$138,071,905 \$138,071,905 \$138,071,905 \$109,427,014 \$171,370,305 \$109,427,014 \$171,370,305 \$157,611,364 \$157,611,364 \$157,611,364 \$157,611,364 \$157,611,364 \$157,611,364 \$157,611,364 \$157,611,364	\$263,768,859 <b>\$32,145,345,277</b>
2				2	-
2019	\$315,925,206 \$995,307,023 \$1,812,444,387 \$175,146,059 \$350.819.076	\$357,770,757 \$357,770,757 \$69,445,343 \$188,061,443 \$155,161,839 \$76,898,345 \$48,646,931	\$284,119,233 \$429,756,347 \$124,117,553 \$124,117,553 \$124,432 \$1323,674,432 \$151,088,930 \$137,082,930 \$83,042,367	<pre>&gt;1,//15,//1,//6 \$223,285,432 \$54,139,053 \$269,041,678 \$164,355,794 \$131,482,420 \$131,482,420 \$137,259,998 \$137,259,998 \$137,259,998 \$137,259,998 \$137,259,998 \$137,259,998 \$137,259,998 \$137,259,995,530 \$109,089,048 \$593,887,321 \$497,300 \$156,497,300 \$156,497,300</pre>	\$235,070,443
2018	\$315,064,367 \$931,947,435 \$1,765,891,236 \$175,349,477 \$334,735,477	5334, / 35, 4/ / \$336, 905, 278 \$68, 581, 400 \$137, 885, 900 \$75, 644, 725 \$437, 654, 008	\$275,892,604 \$213,755 \$124,436,881 \$316,374,320 \$189,691,665 \$127,791,195 \$81,457,798	<ul> <li>&gt;1,6/1,540,354</li> <li>\$215,092,340</li> <li>\$51,659,495</li> <li>\$551,659,495</li> <li>\$155,994,111</li> <li>\$155,994,111</li> <li>\$121,533,774</li> <li>\$125,533,610</li> <li>\$125,440,102</li> <li>\$135,006,107</li> <li>\$140,102</li> <li>\$236,037</li> <li>\$160,166</li> <li>\$236,037</li> <li>\$161,360</li> <li>\$236,037</li> <li>\$161,360</li> <li>\$236,037</li> <li>\$161,360</li> <li>\$247,946,101</li> <li>\$564,720,873</li> <li>\$153,386,120</li> <li>\$596,827,511</li> </ul>	\$231,724,158 \$30,645,300,089
2017	\$296,335,382 \$930,672,905 \$1,693,919,407 \$174,634,174 \$299,962.515	516,245,962,517 \$345,088,761 \$67,917,368 \$187,090,547 \$145,189,287 \$74,922,496 \$407,450,135	\$270,116,186 \$405,179 \$120,343,435 \$313,888,510 \$187,535,641 \$140,308,281 \$77,435,479	<pre>&gt;1,642,462,918 \$198,323,780 \$51,161,046 \$268,314,988 \$158,483,983 \$120,691,714 \$189,668,475 \$124,873,801 \$188,464,108 \$132,138,833 \$176,314,456 \$232,571,310 \$285,647,417 \$105,095,419 \$64,108,121 \$134,979,033 \$664,188,121 \$136,094,004 \$253,434</pre>	\$228,639,825 \$3
2016	\$281,683,798 \$1,002,935,931 \$1,620,741,124 \$169,297,890 \$295,781,049	5255,781,049 5336,537,370 566,537,370 5179,464,943 5129,503,681 573,427,040 5386,373,281	\$270,588,888 \$401,020,310 \$118,921,674 \$307,834,073 \$180,014,635 \$141,385,333 \$75,303,039	\$1,591,967,687 \$49,216,205 \$49,216,205 \$253,327,158 \$150,427,831 \$115,704,449 \$176,612,120 \$133,109,504 \$174,146,497 \$121,446,497 \$1237,090,161 \$237,090,161 \$237,090,161 \$237,090,161 \$237,090,161 \$237,090,161 \$237,090,161 \$237,090,161 \$237,090,161 \$237,090,161 \$237,090,161 \$287,815,877 \$102,769,491 \$68,375,415 \$68,375,415 \$68,375,259 \$88,035,259	\$29,196,352,604
2015	\$285,042,691 \$1,034,806,884 \$1,566,456,640 \$166,323,428 \$275,893.497	52.5, 693, 497 5338, 891, 161 563, 919, 578 5168, 702, 973 5123, 459, 480 568, 116, 840 5370, 475, 404	\$272,185,679 \$368,834,621 \$116,701,217 \$296,017,167 \$175,494,737 \$121,567,340 \$75,818,702	\$1,55,546,235 \$47,374,295 \$47,374,295 \$255,188,060 \$148,739,649 \$116,212,239 \$116,212,239 \$116,212,239 \$178,039,347 \$126,412,480 \$160,591,830 \$160,591,830 \$259,988,076 \$259,988,076 \$259,988,076 \$259,988,076 \$215,268,333 \$117,776,409 \$611,676,662 \$415,568,333 \$159,202,890 \$66,404,797 \$66,404,797 \$66,8033 \$125,369,537 \$86,813,222 \$86,813,222	\$205,396,131 \$
2014	\$268,888,330 \$1,018,755,514 \$1,505,038,727 \$168,037,939 \$240,672,399	5240,6/2,399 5321,115,746 563,136,281 5169,896,274 5121,615,678 568,228,914 5357 979,085	\$260,566,502 \$361,345,896 \$105,879,535 \$291,135,793 \$174,638,058 \$133,910,807 \$73,090,483	\$1,531,136,493 \$45,517,791 \$25,517,791 \$239,937,208 \$145,722,929 \$111,746,584 \$111,746,584 \$111,746,584 \$119,926,180 \$157,451,664 \$119,926,180 \$157,451,664 \$261,892,238 \$279,892,737 \$100,625,124 \$598,386,674 \$110,625,124 \$135,426,140 \$91,724,828 \$91,724,828 \$120,687,017 \$120,687,017 \$120,687,017 \$155,426,350 \$120,687,017 \$155,426,350 \$120,687,017 \$155,426,350 \$120,687,017 \$155,426,360 \$120,687,017 \$155,426,350 \$120,687,017 \$155,426,350 \$120,687,017 \$155,426,350 \$155,426,360 \$156,426,360 \$156,426,426,426,426,426,426,426,426,426,42	\$193,817,258 \$27,278,254,745
2013	\$271,938,608 \$1,009,533,390 \$1,440,387,164 \$157,582,816 \$236,964.780	526,964,780 5315,289,829 562,519,532 5164,163,057 5115,439,513 566,837,187 5342 468,610	\$251,600,781 \$366,106,027 \$104,449,025 \$285,961,329 \$170,246,843 \$131,806,367 \$70,343,765	\$1,490,206,167 \$176,402,673 \$44,113,162 \$240,007,908 \$137,580,602 \$111,167,478 \$176,510,521 \$167,036,786 \$119,881,841 \$153,144,530 \$255,867,526 \$273,127,870 \$255,867,526 \$273,127,870 \$95,342,772 \$599,869,379 \$45,004 \$124,899,704 \$78,865,064	\$190,749,480 \$:
2012	\$261,667,056 \$957,128,847 \$1,360,513,131 \$145,370,408 \$232,607,024	\$24,500,024 \$313,080,224 \$61,485,907 \$162,323,517 \$111,646,853 \$64,528,143 \$336,973,746	\$322,520,685 \$352,743,797 \$106,747,220 \$278,870,851 \$175,572,974 \$131,052,016 \$67,714,269	\$1,456,501,829 \$42,065,163 \$229,579,502 \$129,579,502 \$112,578,550 \$112,578,550 \$114,437,119 \$172,872,680 \$119,053,355 \$148,419,875 \$237,754,888 \$237,754,888 \$237,754,888 \$237,754,888 \$237,769,289 \$122,214,197 \$57,769,289 \$122,214,197 \$57,769,289 \$122,214,197 \$57,769,289 \$122,214,197 \$57,769,289	\$182,283,657 <b>\$26,189,551,662</b>
County I iddississ	Lincoln Lowndes Aarion Aarshall		Liscal Action Perry Pontotoc Prentiss Quitman	Kankin Scott Sharkey Simpson Smith Stone Sunflower Tallahatchie Tallahatchie Tallahatchie Tippah Tishomingo Union Walthall Washington Washington Washington Washer Washington	Yazoo Grand

# Total Assessments for all Counties Calendar Years 2012 through 2020

Mississippi Department of Revenue Annual Report Fiscal Year 2021

155



Mississippi Delta

#### **Contact and Mailing Information**

#### Mailing Addresses

Income Tax (for refund) P.O. Box 23058 Jackson, MS 39225-3058

**Other Tax Returns** P.O. Box 23050 Jackson, MS 39225-3050

**Review Board** P.O. Box 22828 Jackson, MS 39225 Fax: 601-923-7844 Correspondence P.O. Box 1033 Jackson, MS 39215-1033

Motor Vehicle Licensing P.O. Box 1140 Jackson, MS 39215-1140

Titles P.O. Box 1383 Jackson, MS 39215-1383

#### Frequently Called Phone Numbers

Call Center	601-923-7700
Bankruptcy	601-923-7393
Income Tax Refund	601-923-7801
Liens, collections	601-923-7391
Registration	601-923-7700
Review Board	601-923-7440
Titles (Motor Vehicles)	601-923-7200

#### **Taxpayer Service Offices**

Clinton Office Mailing Address: P.O.Box 1033 Jackson, MS 39215-1033 Physical Address: 500 Clinton Center Drive Clinton, MS 39056 Phone: (601)923-7300 Fax: (601)923-7318

Hattiesburg Office Mailing Address: P.O.Box 1709 Hattiesburg, MS 39403-1709 Physical Address: 17 JM Tatum Industrial Dr. Ste 2 Hattiesburg, MS 39401 Phone: (601)545-1261 Fax: (601)584-4051

Gulf Coast Office Mailing Address: 1141 Bayview Avenue., Ste 400 Biloxi, MS 39530-1601 Physical Address: 1141 Bayview Avenue Ste 400 Biloxi, MS 39530-1601

1141 Bayview Avenue., Ste 400 Biloxi, MS 39530-1601 Phone: (228)436-0554 Fax: (228)436-0964 Hernando Office Mailing Address: 2631 McIngvale Road, Suite 116 Hernando, MS 38632 Physical Address: 2631 McIngvale Road, Suite 116 Hernando, MS 38632 Phone: (662)449-5150 Fax: (662)449-5163

Meridian Office Mailing Address: P.O.Box 5794 Meridian, MS 39302 Physical Address: 900A Highway 19 South Meridian, MS 39301 Phone: (601)483-2273 Fax: (601)693-2473

#### Alcoholic Beverage Control

<b>Physical Address</b> 1286 Gluckstadt Road Madison, MS 39110	<b>Mailing Address</b> P.O. Box 540 Madison, MS 39130-0540		
Phone: 601-856-1301	ABC Permit Bureau		
Fax: 601-856-1390	601-923-7690		



#### www.dor.ms.gov

@MSDeptofRevenue
@MSAlcoholicBeverageControl

Y

@MSDeptofRevenue

Mississippi Department of Revenue P.O. Box 22828 Jackson, MS 39225 500 Clinton Center, Clinton, MS 39056

(601) 923-7700

www.dor.ms.gov

Date of Publication: January 2022

Annual Report Compiled by Aaron Robinson