

Taxes and Fees Administered by the Department of Revenue

Sales Tax §27-65-13 Alcoholic Beverages Excise Tax §27-71-7 Use Tax §27-67-5 Alcoholic Beverages Permit Fees §27-7-5 Amusement or Admissions Tax §27-65-22 Alcoholic Beverages Mark-up \$27-7-11 Contractor's Tax §21-65-21 Native Wine §67-5-13 Casual Auto Sales §27-65-201 Beer and Light Wine \$27-71-307 City Utility Tax §21-33-201 Beer Permits §27-71-303 Motor Vehicle Rental Tax §27-65-231 Tobacco, Cigarettes §27-69-13(a) Occupancy Tax, various Other Tobacco Products §27-69-13(b) Tourism and Economic Development Taxes (78 Levies) Non-Settling Tobacco Manufacturers §27-70-5 Waste Tire Disposal Fee §17-17-423(1) Insurance Premium §27-15-103 Income Tax §27-7-5 State Fire Academy Tax §45-11-5(1) S Corporations §27-8-7 County and Municipal Volunteer Fire Department Franchise §27-13-5, §27-13-7 Tax §45-11-5(3) Withholding §27-7-305 Fireman and Police Tax §21-29-229 Estimate Payments §27-7-319 Gaming §75-76-183 Withholding Gaming Winnings §27-7-901, §27-7-903 License Fee (Gaming Manufacturer, Seller or Distributor) §75-76-79 Estate Tax §27-9-5 Gasoline §27-55-11 License Fee Based on Number of Games §75-76-191 Aviation Fuel §27-55-11 Gross Revenue Fee §75-76-177 Un-dyed Diesel §27-55-519, §27-55-521 Municipal/County Fee §75-76-195 Dyed Diesel §27-55-519 City/County Gross Revenue Tax (14 local levies) Aircraft Fuel §27-55-519 Gas Severance §27-25-703 Compressed Gas/Motor Fuel §27-59-11 Oil Severance §27-25-503 Compressed Natural Gas / Motor Fuel §27-59-11 Timber Severance §27-25-1 Lubricating Oil §27-57-11 E- 911 §19-5-357 Environmental Protection Fee §49-17-407(2) Prepaid Wireless Charge §19-5-343 Fantasy Contest Act Fee §97-33-317 Propane Education §75-57-119 Compressed Gas §27-59-307 Hazardous Waste §17-17-53 Compressed Gas §27-59-49 Installment Loan (Finance Privilege) §27-21-3 Locomotive Fuel §27-59-307, §27-59-321 Non hazardous Waste §17-17-219 Sea Wall §65-33-47 Municipal Gas Utility §77-11-201 Compressed Gas §27-59-11(3), §27-59-11(4) Railroad Regulatory §77-9-493 International Fuel Tax Agreement (IFTA) \$27-61-20 Statewide Privilege Tax Telephones §27-15-153 Titles Motor Vehicles and Manufactured Homes §63-21-3 Statewide Privilege Tax Railroad §27-15-157 International Registration Plan (IRP) §27-19-143 Statewide Privilege Tax Pipeline §27-15-165 Road and Bridge Privilege Tax \$27-19-1 Statewide Privilege Tax Electrical Company §27-15-155 Private carrier of passengers \$27-19-5 \$27-19-5 Utility Regulatory Tax §77-3-87 Church or School Bus §27-19-9 Homestead Exemption §27-33-1 Trailer Tags §27-19-17 Industrial Exemptions §27-31-101 Dealer Tags \$27-19-309(7) Nuclear in lieu Tax §27-35-309 Registration \$27-19-43(3)(a) and (b) Rail Car in Lieu §27-35-515

Legislative Tag Credit §27-51-101

TVA in lieu §27-37-303

Mississippi Department of Revenue

Table Of Contents

Letter from the Commissioner	5	Alcoholic Beverages	109
		Collections and Transfers	
		Breakdown of Cost on Average Purchase	
		Product Sales and Collections by County	
Agency Overview	7	Permit Fee Distributions	
Employee Honors		Collections and Volume Sales Since 1967	
Mission & Goals		Wet Dry Listing	
Organization			
		Petroleum Taxes	119
Receipts and Transfers Summary	15	Collections and Transfers	
General Fund Transfers		Distributions to Municipalities	
Special Fund Transfers		Distributions to Counties	
		Quantities and Collections by Fuel Type	
Sales Tax	23		
Summary of Collections & Transfers			
Transfers to Municipalities		Road and Bridge Privilege Taxes	131
Special Tax Transfers to Counties and Cities		Receipts and Distributions	
City Utility and Motor Vehicle Rental Tax Payments		Motor Vehicle Registrations	
Classification of Sales by Industry Groups		Special Plates	
Classification of Sales by City & County		Titles	
Income Tax	93	Property Taxes	139
Summary of Receipts & Transfers		Homestead Exemption	
Individual Income and Coporate Statistics		In Lieu (TVA, Rail Car, Nuclear)	
Individual Income Reported County		Ad Valorem Assessments	
Corporate and Franchise Reported by County			
Gaming and Severance Taxes	103	Contact Information	167
Gaming Receipts and Transfers			
Severance Taxes Receipts and Transfers			
Severance Tax Transfers to Counties			

Follow us on Social Media





To the Governor, Legislature, and the People of Mississippi:

I am pleased to present this annual report of activities of the Mississippi Department of Revenue for the Fiscal Year Ending June 30, 2018. This report provides a general overview and statistical data for the taxes administered by the agency.

The dedicated employees of the Department remains focused on its mission to collect revenue and fairly administer the ad valorem, revenue, local option, and motor vehicle laws of Mississippi. The agency continues to implement best practices in agency processes and improve its technology platforms to provide long-term benefits for the citizens.

We hope that the Annual Report provides you with helpful information.

Sincerely,

Herb Frierson

Commissioner of Revenue

Herb Frierron





Employee of the Year Rosa Wactor

Rosa Wactor was selected as the 2018 Employee of the Year. Rosa can often be found at the front counter, helping taxpayers sort out their questions in a calm and timely manner.

She is a tax analyst in the Titles bureau and has worked at the agency for 10 years.

Rosa was not only complimented by her coworkers, but also received praise from taxpayers on her positive attitude.

We are proud to have Rosa on our team and thank her for her hard-working attitude.



Pictured: Herb Frierson, Rosa Wactor, Tony Lawler

DOR Employees of the Month



Back: Herb Frierson, Jeffrey Cornelius, Jessica Donelson, Mark Ford Front: Abigail Garner, Nicolette Floyd, Joe Ann Thomas, Rosa Wactor

Not pictured: Phillip Griffin, Dorothy Sanders, Jonathan Allen, Brittany Cameron, Kelvin Taylor

DOR Employees Honored for Years of Service



Forty Years Service

Herb Frierson with Kathy Waterbury

Thirty Years Service

Front: Catherine Nickols, Lanell Strait

Back: Herb Frierson, Laura Wallace, James Meadows





Twenty-Five Years Service

Herb Frierson, Billy Saxton, Shane Miller

> Not Pictured: Kerryn DeVerteuil

DOR Employees Honored for Years of Service

Twenty Years Service



Front: Glynis Johnson, Erica Willis, Katresa Young, Misty Lancaster

Back: Herb Frierson, Darrell Mosley, Mickey Yates

Not Pictured: Irene Harris, Nicole Riley, Clara Sanders, Jacqueline Sherman, Alan Sumrall, Gregory Watkins

Fifteen Years Service



Front: Cathy Holloway, Mildred Bell, Joe Ann Thomas, Elisa Wells, Kesha Smith
Back: Herb Frierson, Jerry Harris, Felicia Miles, Jerrod Pitts, David Smith
Not Pictured: Jason Counts, Cheryl Easley, Tony Ingram, Yolanda Roberts, Richard Sommers, Susan
Thorn

NOISSID

Department of Revenue

Mission, Vision, Philosophy, and Goals

The Department of Revenue is guided by our vision, philosophy and goals. Our objective is to ensure that revenue is available to fund government programs. The Department's statutory responsibilities include the following requirements:

Administer the Revenue Laws

Administer the State's Motor Vehicle Registration and Title Laws

Ensure Equalization of Property Values

Administer Local Option Alcoholic Beverage Laws

The Mission of the Department of Revenue is to be the mechanism for the citizens of the State of Mississippi to fund their public services through the accurate collection of revenue, the efficient administration of revenue and licensing systems, and the fair and equitable enforcement of all Mississippi tax laws, rules and regulations.

The Mississippi Department of Revenue works to have each employee committed to accomplish the Mission with integrity; to instill public confidence in government; to continuously improve our performance; and to provide a positive and professional workplace for our taxpayers (customers) and each other.

The Department of Revenue is accountable to all in the collection of revenue according to the provisions of Mississippi law. We will not assess or collect any tax or fee that is not lawfully due. We strive to work with our taxpayers (customers) to achieve the highest level of voluntary compliance.

The Department of Revenue has four basic goals that connect our Mission to our Vision.

- Improve voluntary compliance with all Mississippi tax laws, rules and regulations.
- Make the DOR the most innovative, efficient agency in the state.
- Hire and sustain a skilled, professional, and motivated work force.
- Provide the highest level of quality service to the citizens of Mississippi.

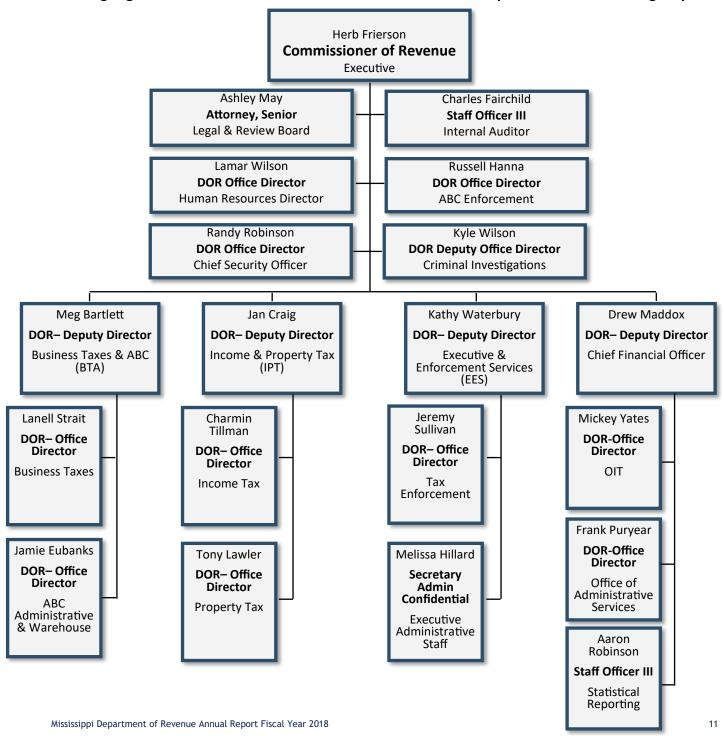
[&]quot;There is hereby created a Department of Revenue the head of which shall be the Commissioner of Revenue" MCA § 27-3-1

Agency Organization

The Commissioner of Revenue is the Executive Director of the Department. He is appointed by the Governor and confirmed by the Senate to serve a term of six years. Assisting the Commissioner includes the Associate Commissioner of Income and Property Tax, Associate Commissioner of Business Taxes and ABC, Associate Commissioner of Agency Support, Associate Commissioner for Executive Support and Enforcement, Chief Legal Counsel, Chief of ABC Enforcement, Human Resources Director, and the Internal Auditor.

The DOR accomplishes its mission through various programs focused on implementing tax laws, processing tax revenue, and providing services to state government and the general public. The agency is an interconnected organization dedicated to continuous improvement.

The following organization chart identifies the functional areas that complete the work of the agency:



Executive Staff



Front: Drew Maddox, Jan Craig, Herb Frierson, Meg Bartlett

Back: Rusty Hanna, Randall Robinson, Ashley May, Lamar Wilson, Kathy Waterbury, Charles Fairchild

Meg Bartlett serves as the Associate Commissioner for Business Taxes and ABC. She is responsible for the direction of the Office of Business Taxes and Transaction Tax Audit, Office of Alcoholic Beverage Control, and for oversight of the district offices located across the state.

Office of Business Tax administers Sales and Use Taxes, Beer and Tobacco, Special City and County Levies, Petroleum Taxes and similar taxes. The Office provides taxpayer service through performing error resolution and technical assistance functions. They are responsible for managing taxpayer accounts, developing forms and filing guidelines, and administering the International Fuel Tax Agreement (IFTA) and the International Registration Plan (IRP).

Business and Transaction Tax Audit is performed by field personnel located in district offices across the state. District auditors perform most of their work inside Mississippi, but also examine business taxes for taxpayers whose records are located outside the state.

Alcoholic Beverage Control (ABC) is responsible for the ensuring of an orderly system for the convenient distribution of alcoholic beverages through the state controlled system. ABC includes: warehouse shipping and receiving, accounts receivable and payable, inventory management, liquor order processing, and customer service.

Jan Craig, CPA, serves as the Associate Commissioner for Income and Property Tax and is responsible for the direction of the Office of Income Tax, the Office of Property Tax and Customer Service.

Office of Income Tax administers Individual Income, Withholding, and Corporate and Franchise Taxes. The office provides taxpayer service through performing error resolution and technical assistance. They are responsible for managing taxpayer accounts, developing forms and filing guidelines, and issuing tax refunds.

Income Tax Audit is comprised of both Field Audit and Office Audit personnel. Field audit is performed outside Mississippi for Corporate Income and Franchise Taxes. Office audit includes examination and verification of income tax returns.

Property Tax ensures the fair and uniform property values for Mississippians. Property Tax Division is responsible for measuring county assessor performance for compliance and providing technical training. They administer the reimbursement to the counties for Homestead Reimbursement.

Motor Vehicle Bureau provides services used by nearly every citizen of the State. They are responsible for maintaining motor vehicle registration information, administering the motor vehicle network, and issuing titles. This bureau also administers license tags for all vehicles and licenses dealers.

Customer Service is responsible for providing customer assistance through the agency's Taxpayer Access Point (TAP) and responding to phones calls and written correspondence. Duties include answering general questions, assisting with registration and licensing of new businesses, and providing assistance with online services.

Charles Fairchild, performs internal audit functions by making financial and operational audits of DOR offices and providing performance measurement reporting. He performs other investigations and reviews as needed, including evaluating and providing reasonable assurance that DOR systems are functioning as expected and enable the agency's objectives and goals to be met.

Executive Staff

Rusty Hanna serves as Chief of ABC Enforcement and is responsible for the direction of ABC Permit and ABC Enforcement.

ABC Permit serves to receive, review and process all applications for ABC Permits and applications submitted for managers of ABC licensed businesses. The permit department also processes annual renewals for the approximately 2,000 licensed ABC businesses.

ABC Enforcement serves to enforce the Local Option Alcoholic Beverage Control Laws/Regulations and Beer/Light Wine Laws. Enforcement includes a wide range of duties to ensure fair and equitable enforcement of laws and regulations on businesses that manufacture, import, distribute or sell alcoholic beverages and beer light/wine. These duties include:; conducting criminal investigations, executing search warrants, making arrests, and testifying in criminal and civil court. These criminal investigations require Agents to maintain confidential informants and to work in undercover capacity to investigate activities of illicit manufacture, possession, transportation, and sale of alcoholic beverages and beer/light wine. Enforcement Agents also routinely assists local, state and federal law enforcement agencies.

Drew Maddox serves as Chief Financial Officer for the Agency. He is responsible for direction of the Office of Administrative Services and the Office of Information Technology.

Within this Office he assists with tracking pending legislation and advising Executive Staff concerning legislative issues affecting the Department.

Office of Administrative Services provides support to the agency through return and payment processing, financial reporting and related support services for the agency. Accounting manages the agency budget, provides efficient and accurate distribution of tax funds, and provides financial reporting of tax collections and disbursements. Purchasing is responsible for procuring goods and services required by the DOR and coordinates building facility maintenance and security. Print Shop is responsible for records management, mail services, and printing agency forms and publications. Processing is responsible for opening, batching, scanning, imaging and processing tax returns and payments. They ensure a daily tax deposit of the funds received that day.

Office of Information Technology serves and supports the technology foundation for the agencies functional units. Agency technology allows for timely, efficient and secure transfer of information to employees, taxpayers and other agencies. The Office provides application development and maintains various systems allowing DOR to meet the legislative mandates. They also provide technical services to the agency's end users, manage the agency network, and are responsible for oversight of DOR's technology infrastructure.

Ashley May, Esq., serves as the Chief Legal Council for the Department. The Legal Division, Review Board, and Office of Tax Policy and Economic Development are under her direction.

Legal Division provides legal guidance, support and representation to the Department and the Commissioner. They represent the agency in administrative hearings and court proceedings. The Bankruptcy Section of the Legal Division is responsible for the administration of bankruptcy cases, claims, and payments for the Mississippi Department of Revenue.

Review Board provides the first level of administration review for taxpayer appeals on matters administered by the DOR. Its purpose is to resolve disputed tax matters in an informal and consistent manner by conducting hearings with taxpayers.

Tax Policy and Economic Development develops administrative tax policy and rules for the DOR. The section is responsible for monitoring response of letter rulings and declaratory opinions. This unit is also responsible for oversight of tax incentive programs.

Kathy Waterbury is the Associate Commissioner for Executive Support and Enforcement.

Executive Support: In this role, Kathy is the Communications Director and Government Affairs Liaison for the Department: representing the agency at the State Capitol during legislative sessions and hearings. Executive Support tracks pending legislation and advises Executive Staff concerning legislative issues affecting the Department and coordinates the responses regarding constituent issues for legislative and other government officials.

Enforcement includes field personnel responsible for the collection of delinquent tax liabilities and the Criminal Investigations Section which investigates tax evasion, improper or fraudulent tax activity, and related issues.

Lamar Wilson serves as Director of the Office of Human Resources. As director, Lamar and his staff manage the entire employee life-cycle including: recruiting, onboarding, the provision of benefits, training and development, and career-long engagement.

The Office of Human Resources also provides strategic planning in the areas of staffing, succession planning and compensation. Human Resources at the DOR serves in a consultant role with management and leads the creation and communication of agency policy as it relates to our team of employees.



Receipts and Transfers Summary

General Fund Receipts	page 17
Transfers & Disbursements by Tax	page 18
Selected Special Fund Transfers	page 21





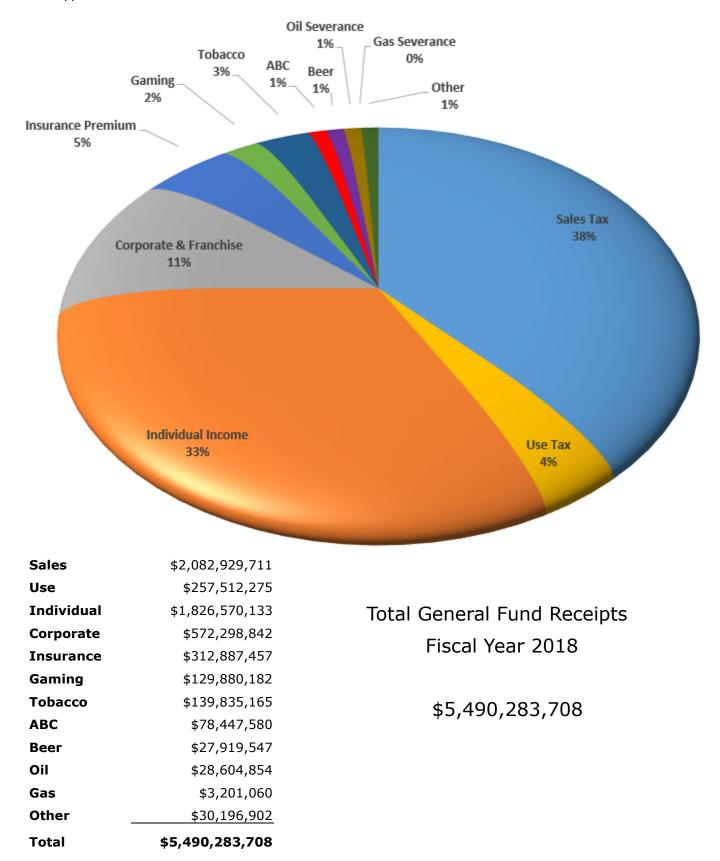




Mississippi Department of Revenue Annual Report Fiscal Year 2018

General Fund Receipts

Tax Revenues collected by the DOR provide support for state operations by funding programs and services that benefit all citizens of Mississippi. DOR collected 98% of the State's General Fund for Fiscal Year 2018.



[&]quot;All funds collected by the Commissioner of Revenue and by the Department of Revenue under the provisions of any law are designated as public funds of the State of Mississippi. All such funds shall be deposited in the State Treasury on the same day in which the funds are collected..." MCA § 27-3-57

Total Transfers and Distributions of Agency Collections

Tax Type	Total Transfers	Transfers to General Fund	Transfers to Special Funds	Amounts to Speci	al Funds
Sales Tax	\$3,120,586,877	\$2,082,929,711	\$1,037,657,166	\$19,999,992 \$439,459,463 \$7,552,403 \$14,858,585 \$42,000,000 \$299,156,337 \$200,516 \$192,953,068 \$34,893 \$7,420,434 \$790,424 \$533,599 \$17,565 \$7,879,888 \$1,800,000 \$3,000,000	Public School Building Municipalities Motor Vehicle Rental Sales Tax Four-Lane Construction School Ad Valorem Education Enhancement Fund MS Fair Commission MV Ad Valorem Reduction MS Dept. of Agriculture Telecommunications Airport Parking Incentive Fund, Economic Redevelopment Incentive Fund, MDA Incentive Fund -Tourism Job Training Grant, MDA State Aid Road Total Special Funds
Use Tax	\$337,832,826	\$257,512,275	\$80,320,551	\$44,181,930 \$4,000,000 \$32,138,621 \$80,320,551	MV Ad Valorem Reduction School Ad Valorem Education Enhancement Total Special Funds
Individual Income	\$2,230,925,426	\$1,826,570,133	\$404,355,293 _	\$10,103,358 \$5,658,626 \$3,805,626 \$0 \$511,100 \$384,276,583 \$404,355,293	Advantage Job Incentive Production Company Rebate MMEIA Rebate Fund SMART Business Incentive Withheld Tax Collection Fee Refund Account Total Special Funds
Corporate & Franchise	\$662,575,252	\$572,298,842	\$90,276,411 _	\$22,367 \$90,254,044 \$90,276,411	Incentive Fund, Economic Redevelopment Refund Account Total Special Funds
Insurance Premium	\$330,135,846	\$312,887,457	\$17,248,388 _	\$8,535,664 \$8,494,280 \$218,444 \$17,248,388	Municipalities Counties City of Jackson Total Special Funds
Gaming Taxes	\$249,155,618	\$129,880,182	\$119,275,436 _	\$33,000,000 \$3,000,000 \$48,092,764 \$35,182,672 \$119,275,436	Highway Bond Sinking Fund Gulf Coast Aquarium Fund Gaming Licenses and Taxes (Municipalities) Gaming Licenses and Taxes (Counties) Total Special Funds
Tobacco Tax	\$139,835,165	\$139,835,165	\$0	\$0	
Beer & Light Wine	\$27,919,547	\$27,919,547	\$0	\$0	
Alcoholic Beverages	\$89,985,822	\$78,447,580	\$11,538,243 _	\$7,873,568 \$2,832,209 \$317,115 \$515,350 \$11,538,243	Department of Mental Health Municipalities Counties ABC Sales & Service Outside State Agencies Total Special Funds
Oil Severance	\$38,555,935	\$28,604,854	\$9,951,081	\$9,951,081	Counties
Gas Severance	\$4,832,391	\$3,201,060	\$1,631,330	\$1,631,330	Counties
Sub Totals this page	\$7,232,340,705	\$5,460,086,806	\$1,772,253,899		

Total Transfers and Distributions of Agency Collections

Тах Туре	Total Transfers	Transfers to General Fund	Transfers to Special Funds	Amounts to Speci	al Funds
Finance Privilege	\$10,526,189	\$10,526,189	\$0	\$0	
Privilege	\$133,195,139	\$7,796,747	\$125,398,392	\$55,610,223 \$19,496,361 \$27,779,076 \$13,533,182 \$257,733 \$526,642 \$118,364 \$591,899 \$1,621,185 \$5,863,727 \$125,398,392	Dept. of Transportation Four-Lane Highway Project Counties Trauma Care Fund MS Burn Care Fund New Capitol R & R DOR Special Tag Fees Mailing Fees Apportioned Tags Distinctive License Tag Fee Total Special Funds
Nuclear In Lieu	\$20,000,000	\$1,200,000	\$18,800,000 —	\$11,246,526 \$7,553,474 \$18,800,000	Counties Municipalities Total Special Funds
Petroleum	\$435,680,640	\$976,845 *	\$434,703,796	\$299,690,510 \$55,215,766 \$3,050,000 \$46,793,085 \$3,587,030 \$6,377,455 \$821,690 \$110,924 \$1,544,779 \$1,286,361 \$5,750,000 \$4,023 \$167,995 \$10,304,178 \$434,703,796	Dept. of Transportation State Aid Road Fund Dept. of Marine Resources Counties Road Protection Counties Sea Wall Coast Counties Department of Environmental Quality Propane Education Fund Municipalities Aeronautics Commission Dept. of Wildlife Conservation DOR Collection Fee Railroad Revitalization Fund IFTA Total Special Funds
TVA In Lieu	\$20,289,930	\$2,105,645 *	\$18,184,286 _	\$9,393,739 \$4,203,453 \$4,587,093 \$18,184,286	Counties Municipalities School Districts Total Special Funds
Statewide Privilege	\$627,915	\$627,915*	\$0	\$0	
Timber Severance	\$3,889,098	\$11,727 *	\$3,877,371 —	\$3,097,440 \$779,931 \$3,877,371	Timber Resources Counties Total Special Funds
Interest on Deposit	\$27	\$27*	\$0	\$0	
Miscellaneous General Fund Fees	\$192,560	\$192,560*	\$0	\$0	
Public Utility Regulatory Fund	\$6,579,952	\$6,579,952*	\$0	\$0	
Municipal Gas Utility Regulation	\$25,159	\$25,159 *	\$0	\$0	
Railroad Regulation	\$207,743	\$6,743 *	\$201,000	\$201,000	Railroad Regulation
Fantasy Sports	\$147,394	\$147,394*	\$0	\$0	
Sub Totals this page	\$631,361,747	\$30,196,902	\$601,164,844		

Total Transfers and Distributions of Agency Collections

Тах Туре	Total Transfers	Transfers to General Fund	Transfers to Special Funds	Amounts to Speci	al Funds
Casual Auto Sales	\$6,494,967		\$6,494,967	\$6,494,967	MV Ad Valorem Tax Reduction
Titles	\$10,557,763		\$10,557,763	\$10,557,763	DOR Collection Fee
ATV and Motorcycle Sales	\$1,276,823		\$1,276,823	\$1,276,823	Trauma Care Fund
Prepaid Wireless	\$8,524,102		\$8,524,102 —	\$8,353,617 \$170,485 \$8,524,102	CMRS Board DOR Collection Fee Total Special Funds
E911 Minimum Standards	\$1,418,803		\$1,418,803	\$1,418,803	E911 Minimum Standards Service Charge
Railcar In Lieu	\$8,743,037		\$8,743,037 —	\$8,461,666 \$281,370 \$8,743,037	Counties DOR Collection Fee Total Special Funds
City Utility Tax	\$520,474		\$520,474 —	\$494,451 \$26,023 \$520,474	Gross City Utility Tax DOR Collection Fee Total Special Funds
Special Levy	\$101,546,135		\$101,546,135 -	\$97,819,476 \$456,036 \$534,218 \$2,736,405 \$101,546,135	Cities / Counties / Local Government Occupancy Mississippi Telecommunication Facility DOR Collection Fee Total Special Funds
Non-Hazardous Waste Tax	\$4,305,915		\$4,305,915	\$4,305,915	Environmental Protection Trust
Hazardous Waste Tax	\$46,336		\$46,336 —	\$32,435 \$13,901 \$46,336	MS Department of Environmental Quality Counties Total Special Funds
Waste Tire	\$2,828,786		\$2,828,786 -	\$2,687,346 \$141,439 \$2,828,786	Environmental Protection Trust DOR Collection Fee Total Special Funds
Other Collections and Transfers	\$42,190,998 \$1,923 \$1,226,475 \$424,693		\$43,844,089	\$42,190,998 \$1,923 \$1,226,475 \$424,693	Refund of Tax Collections Collection Fees Warrant Fees Sales and Services, outside
Sub Totals this page	\$190,107,229	\$0	\$190,107,229	\$43,844,089	Total Other Transfers
Sub Totals, page 18	\$7,232,340,705	\$5,460,086,806	\$1,772,253,899		
Sub Totals , page19	\$631,361,747	\$30,196,902	\$601,164,844		
Total Transfers	\$8,053,809,680	\$5,490,283,708	\$2,563,525,972		

Notes

- 1. Amounts denoted with an asterisk (*) are included as "miscellaneous" taxes on schedules A and B.
- 2. Finance Privilege Tax is also known as the Installment Loan Tax.
- 3. Amounts paid to the counties and cities are found in the Sales Tax section of the Annual Report.

[&]quot;...The Commissioner of Revenue shall determine amounts due all municipalities, counties and such special funds as provided by law and shall certify to the State Treasurer at the end of each month the amount due each municipality, county or special fund..." MCA § 27-3-57

Selected Special Fund Transfers

Transfers Made	for Local Government Support			
		FY2018	FY2017	
	Municipalities			
	Sales Tax	\$439,459,463	\$434,675,180	
	Gaming Taxes and Permits	\$48,092,764	\$48,185,398	
	Insurance Premium (fire protection)	\$8,535,664	\$7,892,988	
	ABC Permits	\$2,832,209	\$2,719,561	
	In Lieu Property Taxes	\$11,756,928	\$12,327,097	
	City Special Levies	\$72,335,540	\$68,281,258	
	City Utility Tax	\$494,451	\$527,644	
	Total Transfers	\$583,507,019	\$574,609,125	
		, ,	, , , , , ,	
	Counties			
		*	4	
	Gaming Taxes and Permits	\$35,182,672	\$36,717,976	
	Insurance Premium (fire protection)	\$8,494,280	\$7,892,988	
	ABC Permits	\$317,115	\$305,925	
	Oil Severance	\$9,951,081	\$9,091,513	
	Gas Severance	\$1,631,330	\$1,830,734	
	Timber Severance	\$779,931	\$777,265	
	License Tags (big trucks)	\$27,779,076	\$27,055,178	
	In Lieu Property Taxes	\$29,101,931	\$28,275,838	
	MV Rental Sales Tax	\$7,552,403	\$6,705,308	
	County Special Levies	\$25,939,972	\$25,231,525	
	Hazardous Waste Tax	\$13,901	\$12,527	
	Total Transfers	\$146,743,693	\$143,896,777	
		4 1 15,1 15,215	4,	
Transfers Made	to Support Transportation			
		FY2018	FY2017	source
	Dept. of Transportation	\$355,300,733	\$358,455,880	Motor Fuel Tax, Tag Fees
	Four Lane Highway Project	\$34,354,946	\$30,500,313	Tags, Sales Tax
	State Aid Road	\$58,215,766	\$58,454,113	Motor Fuel, Sales Tax
	Road Construction Bond Sinking Fund	\$33,000,000	\$29,250,000	Gaming
	Counties (designated road use)	\$56,757,570	\$57,735,044	Motor Fuel Taxes
	Municipalities (road use)	\$1,544,779	\$1,591,714	Motor Fuel Taxes
	Total Transfers	\$539,173,793	\$535,987,064	motor ruet raxes
	Total Transfers	2339,173,793	\$333,767,004	
Transfers Made	to Support Education			
		FY2018	FY2017	source
	Public School Building Fund	\$19,999,992	\$19,999,992	Sales Tax
	Schoold Ad Valorem Reduction Fund	\$46,000,000	\$46,000,000	Sales Tax, Use Tax
	Education Enhancement	\$331,294,958	\$325,635,295	Sales Tax, Use Tax
	Department of Education (Support Teachers)	\$36,936	\$36,384	Specialty Plate
	TVA in Lieu Schools Allocation	\$4,587,093	\$5,008,800	Property Tax
	Total Transfers	\$401,918,979	\$396,680,471	Froperty Tax
		¥ 101,710,717	4 070,000,	
Transfers Made	to Ad Valorem Reduction Fund (Vehicle Tag Cr	edit)		
. I alibioi b made		,		
		FY 2018	FY 2017	
		40.40.400.004	An	
	Tax Transfers to Fund	\$243,629,966	\$245,840,672	source
				Sales, Use, Casual
				Auto Sales Taxes
	Reimbursement Payments to Counties	\$221,154,795	\$233,418,335	
	To a Constitution of the C	F =~/		
	Tag Credit Percentage	5.5%	6.0%	
		•-		
	Transfers from the Fund Made by Legislation	-\$7,400,000	-\$15,000,000	
	to the State Capitol Improvement Fund.	(April 2018)	(April 2017)	



Sales Tax

Sales Tax Summary	page 25
Diversions/Transfers to Cities	page 26
Special Tax Collections	page 28
City Utility Tax	page 29
Motor Vehicle Rental Tax	page 29
Classification of Sales by Industry Groups	page 30
Sales and Tax by Industry and City	page 38
Sales and Tax by Industry and County	page 80

MISSISSIPPI STATE CAPITOL

HAS BEEN DESIGNATED

NATIONAL HISTORIC LANDMARK

THIS SITE POSSESSES NATIONAL SIGNIFICANCE AS AN EXCEPTIONAL EXAMPLE OF THE BEAUX ARTS STYLE, VIVIDLY ILLUSTRATING THE NATIONWIDE SPREAD OF ACADEMIC CLASSICAL REVIVAL ARCHITECTURE IN THE EARLY 20TH CENTURY, IT IS NOTABLE AMONG STATE CAPITOLS FOR ITS UNITY OF DESIGN AND CONSTRUCTION HAVING BEEN BUILT BY A SINGLE GENERAL CONTRACTOR, UNDER THE DIRECTION OF A SINGLE ARCHITECT, WITHIN A SINGLE THREE-YEAR PROGRAM OF CONSTRUCTION LED BY GOVERNOR A.H. LONGINO.









Mississippi Department of Revenue Annual Report Fiscal Year 2018

Sales Tax Supports the General Fund, Education, Municipalities, and Special Funds

All sales of tangible personal property in the State of Mississippi are subject to the regular retail trade rate of sales tax (7%) unless law exempts the item or provides a reduced rate of tax for an item. The tax is based on gross proceeds of sales or gross income, depending on the type of business. Additionally, many services are subject to sales tax. Installation labor is taxable when connected to the sale of tangible personal property.

Each month, the DOR distributes and transfers the sales tax collected during the prior month to various Treasury Funds. The State General Fund receives the largest portion; however, Sales Tax is also an important revenue source for Municipal Governments and for Education in our state. Money transferred to the Motor Vehicle Ad Valorem Reduction Fund is used to reimburse the counties for the credit on motor vehicle license plates annually provided to each vehicle owner.

Sales Tax Transfers	FY 2018	FY 2017	Change				
General Fund	\$2,082,929,711	\$2,055,230,431	1.35%				
Municipalities	\$439,459,463	\$434,675,180	1.10%				
Education Enhancement Fund	\$299,156,337	\$296,419,812	0.92%				
MV Ad Valorem Reduction	\$192,953,068	\$196,377,314	-1.74%				
School Ad Valorem	\$42,000,000	\$42,000,000	0.00%				
Public School Building	\$19,999,992	\$19,999,992	0.00%				
State Aid Road	\$3,000,000	\$3,000,000	0.00%				
Motor Vehicle Rental Sales Tax	\$7,552,403	\$6,705,308	12.63%				
Four-Lane Construction	\$14,858,585	\$16,255,527	-8.59%				
MS Fair Commission	\$200,516	\$232,532	-13.77%				
MS Dept. of Agriculture	\$34,893	\$97,043	-64.04%				
Airport Parking	\$790,424	\$787,675	0.35%				
Telecommunications	\$7,420,434	\$7,894,490	-6.00%				
Incentive Fund, Economic Development	\$533,599						
Incentive Fund, MDA	\$17,565	\$275,171	-93.62%				
Incentive Fund -Tourism	\$7,879,888	\$6,336,931	24.35%				
Job Training Grant, MDA	\$1,800,000	\$1,800,000	0.00%				
Total Sales Tax Transfers	\$3,120,586,877	\$3,088,087,406	1.05%				
1% 1%							
	■ Transportat	ion Funds					
	■ Other Speci	al Funds					
67%	■ Motor Vehicle Ad Valorem Tax Reduction F						
	■Education F	unds					
	■Municipaliti	■Municipalities (City Diversion)					

■State General Fund

[&]quot;There is hereby levied and assessed, and shall be collected, privilege taxes for the privilege of engaging or continuing in business or doing business within this state to be determined by the application of rates against gross proceeds of sales or gross income or values..." MCA § 27-65-13

Diversions To Cities from Sales Tax Collections FY 2018 Compared with FY 2017

City	FY2018	FY2017	Change	City	FY2018	FY2017	Change
Abbeville	\$57,302	\$59,801	-4.18%	Duncan	\$6,293	\$6,033	4.31%
Aberdeen	\$828,197	\$846,029	-2.11%	Durant	\$426,123	\$491,943	-13.38%
Ackerman	\$286,840	\$281,878	1.76%	East Mississippi CC	\$2,601	\$2,573	1.07%
Alcorn State Univ.	\$11,424	\$10,709	6.68%	Ecru	\$122,935	\$163,827	-24.96%
Algoma	\$29,684	\$30,091	-1.35%	Eden	\$1,204	\$874	37.69%
Alligator	\$4,577	\$5,225	-12.42%	Edwards	\$79,099	\$67,992	16.34%
Amory	\$1,925,005	\$2,000,559	-3.78%	Ellisville	\$947,995	\$961,304	-1.38%
Anguilla	\$24,132	\$33,297	-27.53%	Enterprise	\$72,219	\$73,277	-1.44%
Arcola	\$15,319	\$15,937	-3.88%	Ethel	\$29,020	\$28,460	1.97%
Artesia	\$9,878	\$9,941	-0.63%	Eupora	\$425,367	\$435,396	-2.30%
Ashland	\$157,424	\$163,416	-3.67%	Falcon	\$3,029	\$1,480	104.64%
Baldwyn	\$529,620	\$545,694	-2.95%	Falkner	\$66,499	\$72,898	-8.78%
Bassfield	\$157,878	\$146,639	7.66%	Farmington	\$137,365	\$33,053	315.58%
Batesville	\$4,543,673	\$4,510,912	0.73%	Fayette	\$203,306	\$214,765	-5.34%
Bay Springs	\$671,590	\$675,644	-0.60%	Flora Florence	\$365,959	\$357,798	2.28% 2.11%
Bay St. Louis Beaumont	\$1,633,580 \$108,697	\$1,504,680 \$98,447	8.57% 10.41%	Flowood	\$866,060 \$11,904,092	\$848,197 \$11,519,832	3.34%
Beauregard	\$2,684	\$2,825	-4.99%	Forest	\$2,316,958	\$2,369,167	-2.20%
Belmont	\$323,702	\$315,346	2.65%	French Camp	\$15,390	\$17,277	-10.92%
Belzoni	\$431,559	\$485,370	-11.09%	Friars Point	\$30,770	\$36,174	-14.94%
Benoit	\$27,397	\$35,081	-21.90%	Fulton	\$1,546,144	\$1,602,001	-3.49%
Bentonia	\$151,610	\$151,001	0.40%	Gattman	\$1,987	\$1,407	41.25%
Beulah	\$4,467	\$3,800	17.56%	Gautier	\$2,240,429	\$2,258,574	-0.80%
Big Creek	\$4,048	\$3,447	17.41%	Georgetown	\$45,625	\$40,306	13.20%
Biloxi	\$12,224,117	\$12,522,283	-2.38%	Glen	\$41,957	\$31,994	31.14%
Blue Mountain	\$127,569	\$134,163	-4.91%	Glendora	\$5,802	\$4,192	38.39%
Blue Springs	\$27,040	\$30,265	-10.65%	Gloster	\$141,215	\$150,205	-5.99%
Bolton	\$158,948	\$154,039	3.19%	Golden	\$52,996	\$58,618	-9.59%
Booneville	\$1,917,408	\$1,915,014	0.13%	Goodman	\$40,609	\$44,891	-9.54%
Boyle	\$201,793	\$200,473	0.66%	Greenville	\$6,034,204	\$6,309,783	-4.37%
Brandon	\$5,884,409	\$5,653,324	4.09%	Greenwood	\$4,567,138	\$4,627,462	-1.30%
Braxton	\$19,004	\$19,158	-0.80%	Grenada	\$4,434,970	\$4,416,349	0.42%
Brookhaven	\$5,713,473	\$5,794,678	-1.40%	Gulfport	\$21,574,457	\$20,729,109	4.08%
Brooksville	\$117,072	\$123,681	-5.34%	Gunnison	\$10,241	\$9,858	3.89%
Bruce Bude	\$510,015 \$145,741	\$521,480	-2.20% 5.37%	Guntown	\$200,890	\$212,856	-5.62%
Burnsville	\$145,761 \$176,528	\$138,338 \$170,813	3.35%	Hatley Hattiesburg	\$16,990 \$22,437,865	\$3,719 \$21,799,675	356.85% 2.93%
Byhalia	\$770,328 \$721,967	\$746,555	-3.29%	Hazlehurst	\$1,363,552	\$1,323,881	3.00%
Byram	\$2,675,066	\$2,616,625	2.23%	Heidelberg	\$209,417	\$220,085	-4.85%
Caledonia	\$177,719	\$170,571	4.19%	Hernando	\$3,625,497	\$3,448,922	5.12%
Calhoun City	\$292,006	\$306,224	-4.64%	Hickory	\$79,540	\$70,125	13.43%
Canton	\$3,056,788	\$2,973,063	2.82%	Hickory Flat	\$78,457	\$71,116	10.32%
Carrollton	\$79,466	\$80,997	-1.89%	Hinds Jr. College	\$11,185	\$9,258	20.81%
Carthage	\$1,747,522	\$1,772,625	-1.42%	Hollandale	\$181,926	\$179,447	1.38%
Cary	\$13,497	\$12,365	9.15%	Holly Springs	\$1,355,030	\$1,370,106	-1.10%
Centreville	\$237,287	\$234,624	1.13%	Horn Lake	\$5,009,827	\$4,710,063	6.36%
Charleston	\$346,648	\$338,290	2.47%	Houlka	\$101,066	\$103,601	-2.45%
Chunky	\$8,709	\$8,222	5.92%	Houston	\$1,066,076	\$1,096,643	-2.79%
Clarksdale	\$2,652,643	\$2,791,748	-4.98%	Indianola	\$1,848,656	\$2,001,918	-7.66%
Cleveland	\$3,782,458	\$3,726,552	1.50%	Inverness	\$64,651	\$64,253	0.62%
Clinton	\$4,638,402	\$4,599,260	0.85%	Isola	\$24,797	\$27,038	-8.29%
Coahoma Coahoma CC	\$7,385	\$7,334	0.70%	Itta Bena	\$138,870	\$144,931 \$862,736	-4.18%
Coffeeville	\$1,995 \$124,584	\$2,649 \$130,723	-24.69% -4.70%	luka Jackson	\$843,642 \$29,251,769	\$28,896,097	-2.21% 1.23%
Coldwater	\$231,468	\$252,611	-8.37%	Jonestown	\$25,236	\$32,118	-21.43%
Collins	\$1,640,028	\$1,507,924	8.76%	Jumpertown	\$16,410	\$4,951	231.44%
Columbia	\$3,207,010	\$3,232,846	-0.80%	Kilmichael	\$70,183	\$66,885	4.93%
Columbus	\$9,763,544	\$9,808,521	-0.46%	Kosciusko	\$2,227,495	\$2,113,228	5.41%
Como	\$197,304	\$188,053	4.92%	Kossuth	\$50,790	\$40,065	26.77%
Corinth	\$6,002,142	\$6,228,262	-3.63%	Lake	\$220,959	\$123,424	79.02%
Courtland	\$17,809	\$19,530	-8.81%	Lambert	\$28,732	\$31,243	-8.04%
Crawford	\$18,281	\$18,248	0.18%	Laurel	\$8,772,235	\$8,257,347	6.24%
Crenshaw	\$59,385	\$61,833	-3.96%	Leakesville	\$325,967	\$314,192	3.75%
Crosby	\$12,190	\$8,859	37.60%	Learned	\$8,060	\$8,117	-0.71%
Crowder	\$23,303	\$24,060	-3.15%	Leland	\$508,900	\$513,313	-0.86%
Cruger	\$4,768	\$4,749	0.41%	Lena	\$26,175	\$21,861	19.73%
Crystal Springs	\$785,184	\$745,958	5.26%	Lexington	\$400,494	\$416,303	-3.80%
D'Iberville	\$7,524,918	\$7,270,127	3.50%	Liberty	\$258,779	\$267,213	-3.16%
D'Lo Docatur	\$19,688 \$145,554	\$26,482 \$147,462	-25.66% -1.20%	Long Beach	\$1,479,284 \$19,050	\$1,410,643	4.87%
Decatur DeKalb	\$145,554 \$229,011	\$147,462 \$211,311	-1.29% 8.38%	Louin Louise	\$19,050 \$14,730	\$29,316 \$15,143	-35.02% -2.73%
Derma	\$229,011 \$102,415	\$93,250	9.83%	Louisville	\$14,730	\$15,143	-2.73% -2.90%
Diamondhead	\$593,941	\$562,708	5.55%	Lucedale	\$2,193,675	\$2,196,520	-2.90%
Doddsville	\$8,004	\$7,871	1.69%	Lula	\$13,770	\$34,548	-60.14%
Drew	\$86,634	\$91,282	-5.09%	Lumberton	\$166,526	\$169,165	-1.56%
Duck Hill	\$48,378	\$47,102	2.71%	Lyon	\$24,613	\$26,415	-6.82%
Dumas	\$13,249	\$15,334	-13.59%	Maben	\$97,451	\$94,383	3.25%

[&]quot;...18-1/2% of the total sales tax revenue collected during the preceding month...shall be allocated...to the municipality..." MCA §27-65-75

Diversions To Cities from Sales Tax Collections FY 2018 Compared with FY 2017

DIVEISIONS		TV2047		Concettions i i	Zoto Compared	DV2047	OT/
City	FY2018	FY2017	Change		City FY2018	FY2017	Change
Macon	\$574,956	\$604,832	-4.94%	Ripley	\$1,405,928		2.63%
Madison	\$8,325,247	\$8,305,595	0.24%	Rolling Fork			-6.45%
Magee	\$2,134,403	\$2,087,699	2.24%	Rosedale	\$125,054		-1.20%
Magnolia	\$497,518	\$416,348	19.50%	Roxie	\$19,171		-4.25%
Mantachie	\$223,526	\$223,143	0.17%	Ruleville	\$237,115	\$235,978	0.48%
Mantee	\$26,297	\$30,172	-12.85%	Sallis	\$18,814	\$20,829	-9.67%
Marietta	\$54,297	\$57,398	-5.40%	Saltillo	\$862,580	\$812,472	6.17%
Marion	\$229,328	\$234,540	-2.22%	Sandersville	e \$219,332	\$394,829	-44.45%
Marks	\$191,499	\$205,055	-6.61%	Sardis	\$319,570	\$314,033	1.76%
Mathiston	\$187,534	\$185,523	1.08%	Satartia	\$4,043	\$4,524	-10.63%
Mayersville	\$9,444	\$10,496	-10.03%	Schlater	\$12,565	\$11,846	6.07%
McComb	\$5,726,081	\$5,851,711	-2.15%	Scooba	\$96,171	\$95,978	0.20%
McCool	\$8,201	\$14,038	-41.58%	Sebastopol			-3.72%
McLain	\$46,098	\$54,065	-14.74%	Seminary	\$162,684	. ,	0.96%
Meadville	\$141,093	\$143,885	-1.94%	Senatobia	\$2,245,844		-0.30%
Mendenhall	\$640,071	\$624,228	2.54%	Shannon	\$137,005		-10.86%
Meridian	\$13,913,744	\$13,987,125	-0.52%	Shaw	\$79,078		-5.60%
	\$84,697	\$85,636	-1.10%	Shelby	\$114,642		-0.77%
Merigold				•			
Metcalfe	\$11,241	\$10,993	2.26%	Sherman	\$410,026		12.81%
MS Gulf Coast CC	\$4,886	\$5,600	-12.75%	Shubuta	\$45,518		-3.36%
MS State University	\$542,151	\$442,197	22.60%	Shuqualak	\$28,293		-15.74%
MS Valley State Univ.	\$7,546	\$7,942	-4.99%	Sidon	\$6,475		-0.40%
Mize	\$116,021	\$91,976	26.14%	Silver City	\$4,927		-5.34%
Monticello	\$503,935	\$514,991	-2.15%	Silver Creek	k \$31,961	\$30,944	3.29%
Montrose	\$6,905	\$1,878	267.60%	Slate Spring	gs \$2,055	\$1,994	3.03%
Moorhead	\$92,517	\$99,861	-7.35%	Sledge	\$18,061	\$17,955	0.59%
Morgan City	\$6,749	\$6,037	11.80%	Smithville	\$68,417	7 \$71,199	-3.91%
Morton	\$474,179	\$507,994	-6.66%	Snow Lake			9.73%
Moss Point	\$2,014,760	\$1,827,838	10.23%	Soso	\$118,073		-6.99%
Mound Bayou	\$45,534	\$45,822	-0.63%	Southaven	\$14,527,884		0.59%
Mt. Olive	\$109,546	\$121,718	-10.00%	Southwest /			14.66%
Myrtle	\$54,403	\$58,686	-7.30%	Starkville	\$6,962,566		0.13%
Natchez	\$5,260,073	\$5,422,130	-2.99%	State Line	\$124,272		-11.01%
Nettleton	\$366,354	\$350,287	4.59%	Stonewall	\$69,984		-3.39%
New Albany	\$3,380,812	\$3,290,543	2.74%	Sturgis	\$35,236		11.91%
New Augusta	\$136,004	\$146,664	-7.27%	Summit	\$460,014		3.01%
New Hebron	\$84,292	\$83,145	1.38%	Sumner	\$45,925		-1.56%
Newton	\$993,371	\$1,024,110	-3.00%	Sumrall	\$573,130	\$570,302	0.50%
No. Carrollton	\$40,330	\$36,871	9.38%	Sunflower	\$36,089	\$38,885	-7.19%
Noxapater	\$93,813	\$100,527	-6.68%	Sylvarena	\$2,576	\$2,978	-13.50%
Oakland	\$79,876	\$76,840	3.95%	Taylor	\$27,781	\$28,079	-1.06%
Ocean Springs	\$5,062,705	\$4,970,455	1.86%	Taylorsville	\$306,211	\$332,831	-8.00%
Okolona	\$281,699	\$301,066	-6.43%	Tchula	\$70,376	\$82,917	-15.13%
Olive Branch	\$10,514,450	\$9,887,898	6.34%	Terry	\$325,482		-11.14%
Osyka	\$65,334	\$62,522	4.50%	Thaxton	\$41,908		-5.27%
Oxford	\$9,664,196	\$9,408,362	2.72%	Tishomingo			7.40%
Pace	\$6,051	\$6,205	-2.47%	Toccopola	\$18,111		408.38%
Pachuta	\$20,596	\$21,307	-3.34%	Tremont	\$14,831		-9.38%
Paden	\$985	\$796	23.72%	Tunica	\$418,384		25.17%
Pascagoula	\$5,361,508	\$5,206,884	2.97%	Tupelo	\$20,813,528		0.87%
Pass Christian	\$1,375,837	\$1,369,241	0.48%	Tutwiler	\$49,326		-7.06%
Paulding	\$1,896	\$2,377	-20.25%	Tylertown	\$662,143		-4.91%
Pearl	\$9,969,397	\$9,987,565	-0.18%	Union	\$298,745		-8.93%
Pelahatchie	\$375,196	\$385,567	-2.69%	Univ. of Mis			1.65%
Petal	\$2,641,576	\$2,578,356	2.45%	Utica	\$99,771		-8.19%
Philadelphia	\$4,323,344	\$4,181,659	3.39%	Vaiden	\$108,503		3.54%
Picayune	\$4,805,398	\$4,832,167	-0.55%	Vardaman	\$132,433		-4.83%
Pickens	\$74,758	\$79,326	-5.76%	Verona	\$299,759	\$193,007	55.31%
Pittsboro	\$20,406	\$20,556	-0.73%	Vicksburg	\$7,933,697	\$7,879,652	0.69%
Plantersville	\$71,116	\$55,775	27.50%	Walls	\$91,631	\$88,314	3.76%
Polkville	\$15,570	\$13,694	13.70%	Walnut	\$249,369	\$227,108	9.80%
Pontotoc	\$2,468,304	\$2,437,748	1.25%	Walnut Gro	ove \$63,947	\$67,550	-5.33%
Pope	\$38,999	\$39,487	-1.24%	Walthall	\$15,587	\$14,672	6.24%
Poplarville	\$892,637	\$776,021	15.03%	Water Valle			-1.07%
Port Gibson	\$341,328	\$328,894	3.78%	Waveland	\$2,438,790		0.10%
Potts Camp	\$86,430	\$91,390	-5.43%	Waynesboro			-2.29%
Prentiss	\$403,802	\$417,916	-3.38%	Webb	\$84,909		-2.52%
Puckett	\$110,846	\$101,141	9.60%	Weir	\$39,827		6.03%
Purvis	\$1,009,000	\$1,041,897	-3.16%	Wesson	\$161,583		4.33%
Quitman	\$545,958 \$400,406	\$553,640	-1.39%	West Point	\$12,420		-4.20%
Raleigh	\$199,496	\$187,947	6.14%	West Point			-5.76%
Raymond	\$233,680	\$232,492	0.51%	Wiggins	\$1,907,428		0.69%
Renova	\$50,155	\$24,608	103.82%	Winona	\$1,070,802		1.55%
Richland	\$5,697,207	\$5,666,900	0.53%	Winstonville			7.98%
Richton	\$344,855	\$350,981	-1.75%	Woodland	\$68,601		16.14%
Ridgeland	\$13,406,830	\$13,278,626	0.97%	Woodville	\$352,613		-4.36%
Rienzi	\$48,785	\$54,919	-11.17%	Yazoo City	\$1,980,271	\$1,771,121	11.81%
				Totals	\$439,424,210	\$434,620,950	1.11%
	44 44 4 4 4 4 4 4 4 4 4 4 4 4 4 4 4 4 4			to and how the amount at a selection			

Transfer to Cities and Counties from Special Tax Collections

Most Special Taxes are imposed on the gross receipts of hotels, motels, restaurants and/or bars within certain cities or counties; however, the cities of Jackson and Tupelo impose a tax on retail sales and services subject to the general rate of state sales tax with certain exceptions. Revenues are dedicated to certain purposes as authorized by the enacting legislation and the tax rates vary by location. All special taxes are in addition to the regular Sales Tax. More information about these taxes can be found by visiting our website.

website.							
City or County	FY 2018	FY 2017	Change	City or County	FY 2018	FY 2017	Change
Aberdeen Special Tax	\$87,815	\$88,526	-0.80%	Magee Special Tax	\$306,872	\$257,711	19.08%
Adams County Convention	\$1,322,824	\$1,334,036	-0.84%	McComb Special Tax	\$226,781	\$239,828	-5.44%
Baldwyn Special Tax	\$140,285	\$135,480	3.55%	Meridian Special Tax	\$2,545,918	\$1,154,667	120.49%
Batesville Tourism and Economic Dev.	\$1,217,870	\$1,265,484	-3.76%	Montgomery County Coliseum & Tourism	\$112,852	\$85,313	32.28%
Bay Springs Special Tax	\$3,129	\$3,578	-12.54%	Moss Point Special Tax	\$295,700	\$251,657	17.50%
Booneville Special Tax	\$249,820			MS Gulf Coast Convention & Visitors Bur.	\$4,140,200	\$3,883,413	6.61%
Brandon Special Tax	\$1,139,415	\$1,065,370	6.95%	Natchez Special Tax (occupancy)	\$385,904	\$386,135	-0.06%
Brookhaven Special Tax	\$85,856	\$143,732	-40.27%	New Albany Special Tax	\$824,700	\$803,288	2.67%
Byhalia Tourism, Parks & Recreation	\$9,345	\$3,856	142.37%	Newton Special Tax (occupancy)	\$10,182	\$12,090	-15.78%
Byram Special Tax	\$32,347			Ocean Springs Tax	\$1,407,400	\$1,338,836	5.12%
Canton Tourist & Convention	\$631,533	\$607,849	3.90%	Oxford Stadium Tax	\$3,148,141	\$3,012,095	4.52%
Carthage Special Tax	\$312,340	\$123,959	151.97%	Oxford Tourism	\$480,914	\$461,559	4.19%
Cleveland Special Tax	\$885,268	\$831,078	6.52%	Pascagoula Special Tax	\$992,507	\$452,761	119.21%
Clinton Special Tax	\$191,257	\$171,392	11.59%	Pearl Special Tax	\$703,571	\$705,251	-0.24%
Coahoma County Special Tax	\$392,699	\$386,892	1.50%	Philadelphia Tourism	\$78,165	\$100,913	-22.54%
Columbus Tourism	\$2,155,066	\$2,092,288	3.00%	Picayune Special Tax	\$479,481	\$463,235	3.51%
Como Special Tax	\$70,227	\$69,873	0.51%	Pontotoc Special Tax	\$438,500	\$413,764	5.98%
Como Special Tax (Occupancy)	\$408	\$460	-11.26%	Rankin County Special Tax	\$1,044,714	\$1,028,138	1.61%
Corinth Tourism	\$1,365,792	\$1,341,796	1.79%	Richland Special Tax	\$409,969	\$410,809	-0.20%
Desoto County Special Tax	\$8,860,893	\$8,455,687	4.79%	Ridgeland Special Tax	\$1,690,518	\$1,653,888	2.21%
Florence Special Tax	\$333,857	\$315,581	5.79%	Ripley Special Tax	\$306,467	\$298,075	2.82%
Flowood Special Tax	\$2,802,200	\$2,630,433	6.53%	Sardis Special Tax	\$114,047	\$110,518	3.19%
Fulton Special Tax	\$53,341	\$65,243	-18.24%	Senatobia Special Tax	\$489,656	\$448,114	9.27%
Greenwood Tourism Commission	\$442,737	\$441,388	0.31%	Southaven Special Tax	\$692,928	\$1,866,053	-62.87%
Grenada Tourism	\$534,868	\$557,901	-4.13%	Starkville Tourism and Convention Tax	\$2,032,639	\$1,965,815	3.40%
Hancock County Special Tax	\$139,284	\$127,291	9.42%	Starkville-Oktibbeha Tourism	\$261,611	\$332,964	-21.43%
Harrison County Coliseum-Convention Ctr	\$4,295,766	\$4,128,947	4.04%	Stone County Special Tax	\$409,244	\$435,266	-5.98%
Hattiesburg Special Tax	\$5,960,318	\$5,674,928	5.03%	Tishomingo County Promotion Tax	\$21,251	\$22,575	-5.87%
Hernando Tourism	\$34,277	\$34,775	-1.43%	Tunica County Special Tax	\$1,628,847	\$1,648,509	-1.19%
Holly Springs Tourism	\$329,623	\$337,030	-2.20%	Tupelo Convention & Tourism Promotion	\$4,377,528	\$4,258,471	2.80%
Horn Lake Special Tax (occupancy)	\$59,542	\$318,607	-81.31%	Tupelo Water Facilities	\$3,458,172	\$3,355,244	3.07%
Houston Special Tax	\$201,605	\$118,948	69.49%	Vicksburg Special Tax	\$1,512,660	\$536,097	182.16%
Indianola Tourism Commission	\$454,380	\$441,026	3.03%	Warren County Tourism	\$1,155,933	\$1,185,418	-2.49%
Jackson (city) Convention Center	\$4,522,217	\$4,535,402	-0.29%	Washington County Board of Sup.	\$209,195	\$216,555	-3.40%
Jackson (city) Infrastructure	\$14,546,292	\$13,976,331	4.08%	Washington County Tourist Promotion	\$688,517	\$710,733	-3.13%
Jackson (city) Tourism	\$3,518,599	\$3,533,350	-0.42%	West Point Special Tax	\$272,429	\$265,547	2.59%
Kosciusko Tourist Promotion	\$30,596	\$32,998	-7.28%	West Point-Clay County Special Tax	\$272,427	\$263,636	3.33%
Lauderdale County Tourism	\$735,836	\$815,728	-9.79%	Winona Special Tax	\$172,981	\$104,604	65.37%
Laurel Special Tax	\$1,644,118	\$1,487,840	10.50%	Yazoo County Special Tax	\$535,350	\$517,908	3.37%
Louisville Special Tax	\$36,645	\$42,950	-14.68%				
Lowndes County Special Tax	\$110,356	\$117,298	-5.92%				
				Total Special Tax Transfers	\$98,275,512	\$93,512,783	3.65%
Minimized Description (CD		and Francisk	2040	The state of the s			20

City Utility Tax Payments

City	Amount	City	Amount	City	Amount
Abbeville	\$768	Hattiesburg	\$7,683	Picayune	\$18,312
Biloxi	\$76,134	Hollandale	\$3,721	Puckett	\$456
Centreville	\$907	Lake	\$574	Richton	\$2,210
Clinton	\$27,043	Laurel	\$40,365	Ridgeland	\$34,965
Coffeeville	\$1,232	Liberty	\$400	Shelby	\$1,902
Coldwater	\$3,234	McComb	\$21,366	Starkville	\$36,661
Columbus	\$51,122	Natchez	\$34,783	Sunflower	\$987
Ellisville	\$5,104	New Augusta	\$11	Tupelo	\$16,350
Forest	\$11,559	Newton	\$8,775	Waynesboro	\$11,552
Grenada	\$26,307	Oxford	\$49,969	Total Payments	\$494,451

[&]quot;... there is hereby levied upon... all telephone or communication utilities as defined by Section 77-3-1 ... an additional tax of two per cent of the gross amount of revenue made and collected on local business from customers within the corporate limits of any municipality..." MCA § 21-33-203

Motor Vehicle Rental Tax Diversions

Count	y Amount	County	Amount	County	Amount
Adams	\$93,098	Itawamba	*	Panola	*
Alcorn	\$120,432	Jackson	\$194,786	Pearl River	*
Bolivar	*	Jones	\$131,043	Pike	\$78,139
Chickasaw	*	Lafayette	*	Prentiss	*
Coahoma	*	Lamar	*	Rankin	\$1,634,533
Covington	*	Lauderdale	\$269,904	Scott	*
Desoto	\$465,479	Lee	*	Stone	*
Forrest	\$298,242	Leflore	\$61,973	Sunflower	*
George	*	Lincoln	*	Tate	*
Grenada	\$60,570	Lowndes	*	Tippah	*
Hancock	*	Madison	\$321,611	Tunica	*
Harrison	\$1,368,785	Monroe	*	Warren	\$118,551
Hinds	\$847,879	Neshoba	*	Washington	*
Holmes	*	Newton	*	Winston	*
		Oktibbeha	*		
				Total Payments	\$6,065,024
*All Other Payments The amounts paid to counties where there are three or less taypovers are grouped				All Other Payments *	\$1,493,077
The amounts paid to counties where there are three or less taxpayers are grouped together in order to protect the confidentiality of each taxpayer's financial information.				Total Payments	\$7,558,101

[&]quot;...In addition to the sales tax ... levied upon ...the business of renting motor vehicles under rental agreements with a term of not more than thirty (30) continuous days each, a tax at the rate of six percent (6%) of the gross proceeds ...derived from the rental of motor vehicles..." MCA § 27-65-231

	Number of	Gross Tax	Gross Sales
Industry Type	Taxpayers	Collections	Reported
Agriculture, Forestry, Fishing, and Hunting			
Aquaculture	7	16,040	249,797
Cattle Ranching and Farming	20	66,083	944,042
Fishing	7	4,101	58,584
Fruit and Tree Nut Farming	5	9,448	134,978
Greenhouse, Nursery, and Floriculture Production	72	233,881	3,341,153
Hog and Pig Farming	4	18,999	271,409
Hunting and Trapping	9	28,998	414,258
Logging	10	72,064	1,029,484
Oilseed and Grain Farming	36	129,910	1,855,854
Other Animal Production	22	155,383	3,225,371
Other Crop Farming	38	92,969	1,530,970
Poultry and Egg Production	4	2,389	34,131
Support Activities for Animal Production	10	195,250	2,820,822
Support Activities for Crop Production	36	310,972	5,849,687
Support Activities for Forestry	12	12,163	173,752
Timber Tract Operations	4	68,584	979,778
Vegetable and Melon Farming	8	7,921	118,421
		.,	
Total Agriculture, Forestry, Fishing, and Hunting	304	\$1,425,155	\$23,032,490
Mining, Quarrying, and Oil and Gas Extraction			
Metal Ore Mining	6	11,594	165,630
Nonmetallic Mineral Mining and Quarrying	152	2,542,202	44,984,350
Oil and Gas Extraction	55	1,190,498	18,767,618
Support Activities for Mining	465	7,369,513	105,778,137
Total Mining, Quarrying, and Oil and Gas Extraction	678	\$11,113,807	\$169,695,735
Utilities			
Electric Power Generation, Transmission and Distribution	110	65,627,633	1,007,334,536
Natural Gas Distribution	54	6,257,272	93,509,901
Water, Sewage and Other Systems	605	6,240,669	95,457,241
Total Utilities	769	\$78,125,573	\$1,196,301,679
Construction			
Building Equipment Contractors	3,307	40,407,284	670,526,057
Building Finishing Contractors	383	4,781,783	84,773,771
Foundation, Structure, and Building Exterior Contractors	706	6,739,055	119,299,334
Highway, Street, and Bridge Construction	193	23,665,493	658,977,029
Land Subdivision	8	371,409	6,689,290
Nonresidential Building Construction	2,127	76,617,239	2,145,357,755
Other Heavy and Civil Engineering Construction	1,575	22,230,429	536,583,880
Other Specialty Trade Contractors	1,353	14,803,983	276,842,535
Residential Building Construction	490	7,180,170	180,049,287
Utility System Construction	303	14,735,290	385,873,214
Total Construction	10,445	\$211,532,136	\$5,064,972,151

	Number of	Gross Tax	Gross Sales
Industry Type	Taxpayers	Collections	Reported
Manufacturing			·
Aerospace Product and Parts Manufacturing	8	283,855	4,055,069
Agriculture, Construction, and Mining Machinery Manufacturing	79	1,786,081	76,041,326
Animal Food Manufacturing	11	13,991	199,876
Animal Slaughtering and Processing	50	301,649	4,309,277
Apparel Accessories and Other Apparel Manufacturing	37	99,272	1,418,176
Architectural and Structural Metals Manufacturing	408	5,347,264	76,483,997
Audio and Video Equipment Manufacturing	16	123,435	1,763,360
Bakeries and Tortilla Manufacturing	240	2,088,072	29,829,607
Basic Chemical Manufacturing	30	1,354,407	21,028,196
Beverage Manufacturing	79	632,736	8,888,900
Boiler, Tank, and Shipping Container Manufacturing	23	43,016	614,513
Cement and Concrete Product Manufacturing	120	5,773,964	82,486,307
Clay Product and Refractory Manufacturing	38	1,234,041	17,629,158
Coating, Engraving, Heat Treating, and Allied Activities	24	31,314	622,616
Commercial and Service Industry Machinery Manufacturing	41	149,816	2,814,797
Communications Equipment Manufacturing	37	636,577	9,093,961
Computer and Peripheral Equipment Manufacturing	34	630,593	9,008,472
Converted Paper Product Manufacturing	27	416,808	5,954,401
Cut and Sew Apparel Manufacturing	119	280,025	4,009,309
Cutlery and Hand Tool Manufacturing	17	27,794	397,223
Dairy Product Manufacturing	36	339,264	4,846,634
Electric Lighting Equipment Manufacturing	19	91,949	1,313,559
Electrical Equipment Manufacturing	17	250,391	13,506,828
Engine, Turbine, and Power Transmission Equipment Manufacturing	14	215,571	3,331,675
Fabric Mills	18	3,564	50,911
Fiber, Yarn, and Thread Mills	7	12,916	184,516
Forging and Stamping	5	14,808	211,544
Fruit and Vegetable Preserving and Specialty Food Manufacturing	15	15,072	215,317
Glass and Glass Product Manufacturing	13	11,787	168,389
Grain and Oilseed Milling	6	763	10,900
Hardware Manufacturing	8	16,255	232,217
Household and Institutional Furniture and Kitchen Cabinet Manufacturing	136	1,268,219	18,117,412
Household Appliance Manufacturing	10	55,493	792,764
Industrial Machinery Manufacturing	37	740,264	45,065,593
Iron and Steel Mills and Ferroalloy Manufacturing	11	173,835	2,483,355
Machine Shops; Turned Product; and Screw, Nut, and Bolt Manufacturing	73	446,519	6,420,683
Manufacturing and Reproducing Magnetic and Optical Media	6	237,281	3,389,732
Medical Equipment and Supplies Manufacturing	126	1,009,239	14,417,702
Metalworking Machinery Manufacturing	25	183,923	7,858,639
Motor Vehicle Body and Trailer Manufacturing	23	388,553	5,972,107
Motor Vehicle Manufacturing	13	79,168	1,130,974
Motor Vehicle Parts Manufacturing	31	126,068	1,807,053
Navigational, Measuring, Electro Medical, and Control Instruments Manufacturing	=	250,350	3,582,464
Office Furniture (including Fixtures) Manufacturing	37	209,597	2,994,248
Other Chemical Product and Preparation Manufacturing	44	199,325	2,847,495
Other Electrical Equipment and Component Manufacturing	26	397,095	6,188,636
Other Fabricated Metal Product Manufacturing	183	719,307	10,638,267
Other Food Manufacturing	97	288,893	4,127,038
Other Furniture Related Product Manufacturing	13	192,754	2,753,630
Other General Purpose Machinery Manufacturing	99	879,982	12,949,117
Other Hissellaneous Manufacturing	8	51,311	733,015
Other Miscellaneous Manufacturing	501	4,358,876	69,117,152
Other Nonmetallic Mineral Product Manufacturing	127	1,962,795	28,039,924
Other Textsle Product Mills	42	83,329	1,193,221
Other Transportation Equipment Manufacturing	6	133,050	1,914,717
Other Wood Product Manufacturing Mississippi Department of Revenue Annual Report Fiscal Year 2018	187	1,200,815	17,154,505
mississippi pepartificiti of nevertue Affiliat Report FISCAL Teal 2016			31

	Number of	Gross Tax	Gross Sales
Industry Type	Taxpayers	Collections	Reported
Manufacturing, continued	Гахраўстэ	Concentions	Reported
Paint, Coating, and Adhesive Manufacturing	72	53,682	766,879
Pesticide, Fertilizer, and Other Agricultural Chemical Manufacturing	13	80,821	1,154,585
Petroleum and Coal Products Manufacturing	69	494,337	7,339,289
Pharmaceutical and Medicine Manufacturing	27	786,196	11,231,366
Plastics Product Manufacturing	68	332,547	4,750,676
Printing and Related Support Activities	674	5,257,647	75,184,706
Pulp, Paper, and Paperboard Mills	10	0	0
Resin, Synthetic Rubber, and Artificial Synthetic Fibers and Filaments Manufacturing	27	57,230	817,566
Rubber Product Manufacturing	36	3,649,424	52,380,348
Sawmills and Wood Preservation	83	992,889	15,312,963
Seafood Product Preparation and Packaging	12	41,877	598,249
Semiconductor and Other Electronic Component Manufacturing	19	83,045	1,186,356
Ship and Boat Building	91	1,564,406	22,348,664
Soap, Cleaning Compound, and Toilet Preparation Manufacturing	47	97,878	1,398,263
Spring and Wire Product Manufacturing	14	133,512	1,910,907
Steel Product Manufacturing from Purchased Steel	8	360,248	5,146,398
Sugar and Confectionery Product Manufacturing	9	42,775	611,078
Textile and Fabric Finishing and Fabric Coating Mills	19	30,608	437,254
Textile Furnishings Mills	15	345,872	4,941,034
Tobacco Manufacturing	20	3,448	49,261
Veneer, Plywood, and Engineered Wood Product Manufacturing	14	50,197	717,551
Ventilation, Heating, Air-Conditioning, and Commercial Refrigeration Equipment Mfg	67	743,325	10,637,493
Total Manufacturing	4,922	\$53,065,058	\$871,331,361
Retail Trade			
Automobile Dealers	3,043	228,545,288	4,577,613,674
Automotive Parts, Accessories, and Tire Stores	1,364	53,421,709	777,278,309
Beer, Wine, and Liquor Stores	776	28,349,645	404,994,922
Book Stores and News Dealers	81	576,573	8,236,762
Building Material and Supplies Dealers	1,666	247,211,321	3,535,876,639
Clothing Stores	3,161	67,571,023	965,740,153
Department Stores	539	376,227,310	5,374,759,648
Direct Selling Establishments	750	12,395,419	183,799,710
Electronic Shopping and Mail-Order Houses	511	2,428,372	35,124,723
Electronics and Appliance Stores	1,443	66,635,469	952,748,956
Florists	682	5,375,386	76,794,010
Furniture Stores	983	37,245,651	533,890,181
Gasoline Stations	1,756	70,140,532	1,002,881,523
Grocery Stores	2,759	250,345,613	3,576,710,998
Health and Personal Care Stores	1,385	38,039,004	543,436,247
Home Furnishings Stores	326	5,855,240	83,652,229
Jewelry, Luggage, and Leather Goods Stores	363	8,752,720	125,038,854
Lawn and Garden Equipment and Supplies Stores	523	12,758,704	217,680,423
Office Supplies, Stationery, and Gift Stores	1,620	21,346,784	305,133,187
Other General Merchandise Stores	1,469	119,233,165	1,707,516,808
Other Miscellaneous Store Retailers	7,989	125,684,234	1,880,696,791
Other Motor Vehicle Dealers	631	19,458,984	319,398,829
Shoe Stores	269	12,311,328	175,876,108
Specialty Food Stores	936	17,505,982	250,085,459
Sporting Goods, Hobby, and Musical Instrument Stores	1,086	30,008,767	429,284,096
Used Merchandise Stores	1,286	7,741,742	110,634,387
Vending Machine Operators	259	3,588,465	46,561,114
Total Retail Trade	37,656	\$1,868,754,430	\$28,201,444,738

		Number of	Gross Tax	Gross Sales
	Industry Type	Taxpayers	Collections	Reported
Wholesale '		. ,		•
	Agricultural supplies merchant wholesalers	10	118,784	1,861,573
	Apparel, Piece Goods, and Notions Merchant Wholesalers	57	315,561	4,508,011
	Beer, Wine, and Distilled Alcoholic Beverage Merchant Wholesalers	40	36,426,161	520,373,732
	Beverage Merchant Wholesalers	24	26,053,883	371,900,708
	Business-to-Business Electronic Markets, and Agents and Brokers	9	27,872	398,173
	Chemical and Allied Products Merchant Wholesalers	80	1,817,652	26,666,743
	Cigarette and Tobacco Product Merchant Wholesalers	12	4,959	70,837
	Computer and Communications Equipment and Supplies Merchant Wholesalers	13	92,696	1,329,460
	Construction, Forestry, Mining, and Industrial Machinery, Equipment and Supplies	148	4,050,450	58,160,496
	Drugs and Druggists' Sundries Merchant Wholesalers	38	788,320	11,261,707
	Electrical, Plumbing, Heating and Air-Conditioning Equipment and Supplies Merchant	563	12,582,428	186,163,080
	Farm Product Merchant Wholesalers	7	24,525	350,351
	Farm Product Raw Material Merchant Wholesalers	19	1,818	59,357
	Farm, Lawn and Garden Machinery and Equipment Merchant Wholesalers	195	20,412,042	427,341,213
	Food Merchant Wholesalers	42	239,580	3,426,553
	Furniture and Home Furnishing Merchant Wholesalers	98	608,425	8,691,782
	Grocery and Related Product Merchant Wholesalers	186	4,292,786	61,337,120
	Hardware, and Plumbing and Heating Equipment and Supplies Merchant Wholesalers	120	2,272,148	32,562,090
	Home Furnishings Merchant Wholesalers	31	139,888	1,998,405
	Household Appliances and Electrical and Electronic Goods Merchant Wholesalers	351	8,309,709	138,859,184
	Lumber and Other Construction Materials Merchant Wholesalers	136	3,169,408	45,277,252
	Lumber, Millwork, Hardware and Other Building Supplies Merchant Wholesalers	113	3,315,145	48,089,656
	Machinery, Equipment, and Supplies Merchant Wholesalers	909	29,646,987	643,595,572
	Metal and Mineral (except Petroleum) Merchant Wholesalers	33	348,169	5,057,737
	Miscellaneous Durable Goods Merchant Wholesalers	540	4,648,321	67,113,022
	Miscellaneous Nondurable Goods Merchant Wholesalers	355	4,075,783	60,537,606
	Motor Vehicle and Motor Vehicle Parts and Supplies Merchant Wholesalers	2,391	15,762,816	439,823,584
	Motor Vehicle Merchant Wholesalers	156	4,385,283	71,019,233
	New Motor Vehicle Parts and Accessories Merchant Wholesalers	44	171,013	2,461,517
	Other Machinery, Equipment and Supplies Merchant Wholesalers	146	1,902,668	34,629,178
	Other Miscellaneous Merchant Wholesalers	16 38	19,876	283,945
	Paper and Paper Product Merchant Wholesalers Paper, Paper Product and Disposable Plastic Product Merchant Wholesalers	38	201,176 1,481,031	2,873,942 21,269,336
	Personal goods merchant wholesalers	30 11	21,325	304,641
	Petroleum and Petroleum Products Merchant Wholesalers	9	63,567	949,558
	Petroleum and Petroleum Products Merchant Wholesalers	284	3,304,856	51,025,877
	Pharmaceuticals, Toiletries, Cosmetics and Sundries Merchant Wholesalers	41	141,309	2,018,695
	Professional and Commercial Equipment and Supplies Merchant Wholesalers	1,408	34,016,160	486,656,434
	Recyclable Material Merchant Wholesalers	1,400	17,382	248,311
	Textile, Clothing and Footwear Merchant Wholesalers	47	207,741	2,967,727
	Used Motor Vehicle Parts and Accessories Merchant Wholesalers	17	357,657	5,559,578
	Wholesale Electronic Markets and Agents and Brokers	94	1,407,778	23,265,353
	Wholesake Electronic Markets and Agents and brokers	7-1	1,407,770	
	Total Wholesale Trade	8,882	\$227,245,136	\$3,872,348,328
Real Estate	and Rental and Leasing			
	Activities Related to Real Estate	80	2,175,971	31,297,550
	Automotive Equipment Rental and Leasing	485	10,722,852	186,794,665
	Commercial and Industrial Machinery and Equipment Rental and Leasing	416	21,932,181	354,047,479
	Consumer Goods Rental	834	33,824,953	489,879,719
	General Rental Centers	106	1,751,940	25,080,563
	Lessors of Nonfinancial Intangible Assets (except Copyrighted Works)	5	28,396	405,653
	Lessors of Real Estate	369	3,179,421	45,501,402
	Offices of Real Estate Agents and Brokers	30	123,212	1,760,178
	Total Real Estate and Rental and Leasing	2,325	\$73,738,926	\$1,134,767,209

	Number of	Gross Tax	Gross Sales
Industry Type	Taxpayers	Collections	Reported
Information			
Cable and Other Subscription Programming	40	8,361,640	119,452,001
Data Processing, Hosting, and Related Services	69	1,836,084	26,233,194
Motion Picture and Video Industries	60	5,415,901	77,370,012
Newspaper, Periodical, Book, and Directory Publishers	89	262,821	3,758,270
Other Information Services	34	886,518	12,664,549
Other Telecommunications	217	2,583,419	36,905,987
Radio and Television Broadcasting	7	300	4,286
Satellite Telecommunications	24	23,417	334,535
Software Publishers	79	1,394,022	19,914,603
Sound Recording Industries	16	10,078	143,968
Wired Telecommunications Carriers	273	115,008,112	1,642,974,035
Wireless Telecommunications Carriers (except Satellite)	103	46,384,124	662,630,340
B 6 1 16 17 17 17 17 17 17 17 17 17 17 17 17 17	1,011	\$182,166,436	\$2,602,385,778
Professional, Scientific, and Technical Services	47	3/5 050	F 0/4 /42
Accounting, Tax Preparation, Bookkeeping, and Payroll Services	47	365,959	5,861,612
Advertising, Public Relations, and Related Services	139	1,253,127	17,906,656
Architectural, Engineering, and Related Services	180	602,851	8,750,262
Computer Systems Design and Related Services	437	5,463,213	78,059,712
Legal Services	6	8,988	128,403
Management, Scientific, and Technical Consulting Services	133	522,890	7,470,306
Other Professional, Scientific, and Technical Services	628	2,229,904	31,910,195
Scientific Research and Development Services	45	1,994,020	28,486,001
Specialized Design Services	305	1,173,789	16,768,410
Total Professional, Scientific, and Technical Services	1,920	\$13,614,740	\$195,341,557
Management of Companies and Enterprises			
	18	240 152	2 464 057
Management of Companies and Enterprises	10	240,152	3,464,057
Total Management of Companies and Enterprises	18	\$240,152	\$3,464,057
Administrative, Support, Waste Management and Remediation Services			
Business Support Services	120	3,055,914	43,687,855
Employment Services	10	90,019	1,285,987
Facilities Support Services	32	1,280,741	18,296,301
Investigation and Security Services	336	9,115,816	130,286,724
Office Administrative Services	24	105,950	1,513,574
Other Support Services	65	262,113	3,758,893
Remediation and Other Waste Management Services	91	680,792	9,725,597
Services to Buildings and Dwellings	1,175	15,458,219	221,916,965
Travel Arrangement and Reservation Services	10	217,385	3,105,501
Waste Collection	34	221,500	3,164,281
Waste Treatment and Disposal	14	90,563	1,293,763
Total Administrative, Support, Waste Management, Remediation Services	1,911	\$30,579,013	\$438,035,439
Educational Services			
Business Schools and Computer and Management Training	21	38	3,805
Colleges, Universities, and Professional Schools	62	785	11,218
Educational Support Services	16	0	0
Elementary and Secondary Schools	57	0	0
Junior Colleges	29	0	0
Other Schools and Instruction	96	3,778	53,965
Technical and Trade Schools	6	0	0
Total Educational Services	287	\$4,601	\$68,988

Sales and Tax by industry (Jioup		
	Number of	Gross Tax	Gross Sales
Industry Type	Taxpayers	Collections	Reported
Health Care and Social Assistance	. ,		•
Child Day Care Services	14	0	0
Community Food and Housing, and Emergency and Other Relief Services	20	0	0
Continuing Care Retirement Communities and Assisted Living Facilities for the Elderly	12	0	0
General Medical and Surgical Hospitals	40	55,911	798,729
Home Health Care Services	46	0	0
Individual and Family Services	38	18	250
Medical and Diagnostic Laboratories	23	150,978	2,156,832
Nursing Care Facilities (Skilled Nursing Facilities)	21	0	0
Offices of Dentists	15	0	0
			-
Offices of Other Health Practitioners	370	5,180	74,007
Offices of Physicians	117	52,746	753,514
Other Ambulatory Health Care Services	9	0	0
Outpatient Care Centers	6	0	0
Residential Intellectual / Developmental Disability, Mental Health, Substance Abuse Facilities	11	461	6,582
Vocational Rehabilitation Services	23	0	0
Total Health Care and Social Assistance	765	\$265,294	\$3,789,914
rotal realth care and social Assistance	703	7203,274	43,707,71 4
Auto Entantainment and Description			
Arts, Entertainment, and Recreation	420	4 020 407	4 4 00 4 0 40
Amusement Parks and Arcades	138	1,038,187	14,831,249
Gambling Industries	28	1,834,445	26,206,357
Independent Artists, Writers, and Performers	187	85,371	1,219,586
Museums, Historical Sites, and Similar Institutions	85	156,724	2,238,918
Other Amusement and Recreation Industries	573	5,841,515	83,450,211
Performing Arts Companies	48	33,808	482,968
Promoters of Performing Arts, Sports, and Similar Events	1,369	209,519	2,993,132
Spectator Sports	40	135,883	1,941,189
Speciator Sports	40	155,005	1,741,107
Total Arts, Entertainment, and Recreation	2,468	\$9,335,453	\$133,363,609
Accommodation and Food Services			
	855	2 027 200	E4 47E 493
Drinking Places (Alcoholic Beverages)		3,827,298	54,675,683
Restaurants and Other Eating Places	7,773	301,131,248	4,302,247,911
RV (Recreational Vehicle) Parks and Recreational Camps	46	325,915	4,655,925
Special Food Services	579	2,687,104	38,387,205
Traveler Accommodation	1,289	73,973,913	1,056,773,202
Total Accommodation and Food Services	10,542	\$381,945,477	\$5,456,739,926
Other Services			
Automotive Repair and Maintenance	3,503	87,115,438	1,248,569,148
Business, Professional, Labor, Political, and Similar Organizations	165	294,327	4,335,523
Civic and Social Organizations	106	0	0
Commercial / Industrial Machinery, Equipment (except Automotive and Electronic) Repair / Maintenance	321	3,346,457	52,078,635
Death Care Services	58	84,414	1,205,914
Dry-cleaning and Laundry Services	354	5,879,265	84,165,135
Electronic and Precision Equipment Repair and Maintenance	323	2,381,885	34,287,568
Grant Making and Giving Services	27	0	0
			-
Other Personal Services	261	1,889,619	27,020,889
Personal and Household Goods Repair and Maintenance	876	6,476,382	101,036,778
Personal Care Services	560	689,469	9,849,553
Private Households	5	0	0
Religious Organizations	83	0	0
Social Advocacy Organizations	23	1,351	90,034
Total Other Camines (course Bubble Administrative		\$400.4E0.404	\$4 E40 400 471
Total Other Services (except Public Administration)	6,665	\$108,158,606	\$1,562,639,176
Mississippi Department of Revenue Appual Report Fiscal Year 2018			35

•	Number of	Gross Tax	Gross Sales
Industry Type	Taxpayers	Collections	Reported
Public Administration			•
Administration of Air and Water Resource and Solid Waste Management Programs	34	0	0
Administration of Economic Programs	62	840,416	13,502,216
Administration of Human Resource Programs	7	0	0
Executive, Legislative, and Other General Government Support	40	234,854	3,657,411
Justice, Public Order, and Safety Activities	23	0	0
Municipal Protective Services	6	324,948	5,174,793
Other Local, Municipal and Regional Public Administration	78	2,549,692	40,868,145
, ,		, ,	, ,
Total Public Administration	250	\$3,949,910	\$63,202,566
Finance and Insurance			
Activities Related to Credit Intermediation	36	295,804	4,225,768
Agencies, Brokerages, and Other Insurance Related Activities	46	102,071	1,458,156
Depository Credit Intermediation	36	1,106,397	16,501,601
Insurance Carriers	18	273,094	6,837,908
Monetary Authorities-Central Bank	36	647,346	9,248,620
Non-depository Credit Intermediation	317	1,867,064	27,008,486
Other Financial Investment Activities	9	54,365	776,641
Other Investment Activities Other Investment Pools and Funds	9	9,686	207,392
Securities and Commodity Contracts Intermediation	4	130,209	1,914,970
Securities and Commodity Contracts Intermediation	4	130,209	1,914,970
Total Finance and Insurance	511	\$4,486,035	\$68,179,541
Transportation and Warehousing			
Freight Transportation Arrangement	5	1,211	58,808
General Freight Trucking	55	649,194	9,274,269
Inland Water Transportation	5	854	12,200
Local Messengers and Local Delivery	7	11,142	159,178
Nonscheduled Air Transportation	12	15,212	217,320
Other Pipeline Transportation	4	3,941	56,299
Other Support Activities for Transportation	18	962,135	26,555,685
Other Transit and Ground Passenger Transportation	11	136,983	3,114,062
Pipeline Transportation of Natural Gas	5	0	0
Rail Transportation	8	115,740	1,653,432
Scenic and Sightseeing Transportation, Land	6	8,288	118,402
Scenic and Sightseeing Transportation, Water	4	3,641	52,012
Scheduled Air Transportation	8	15,503	463,827
Specialized Freight Trucking	42	427,321	6,104,583
	30	*	
Support Activities for Pail Transportation		141,441	2,020,588
Support Activities for Rail Transportation	11	59,888	1,050,628
Support Activities for Road Transportation	118	567,093	8,110,974
Support Activities for Water Transportation	10	158,787	2,268,380
Taxi and Limousine Service	5	3,917	55,954
Warehousing and Storage	97	1,267,570	18,169,341
Total Transportation and Warehousing	461	\$4,549,859	\$79,515,942
	Number of	Gross Tax	Gross Sales
	Taxpayers	Collections	Reported
			•
TOTAL	92,790	\$3,264,295,797	\$51,140,620,184
Total of industry groups having less than four taxpayers*	73	\$389,640	\$5,566,284
GRAND TOTAL	92,863	\$3,264,685,437	\$51,146,186,467

^{*}Industry groups with less than four taxpayers are not published in order to protect confidentiality of taxpayer information.

Mississippi Department of Revenue Annual Report Fiscal Year 2018









Mississippi Department of Revenue Annual Report Fiscal Year 2018

		Agriculture,	Mining,							
	Total for	Forestry, Fishing,	Quarrying,	Utilities	Construction	Manufacturing	Wholesale Trade	Retail Trade	Transportation &	Information
	City	and Hunting	Oil & Gas Extraction						Warehousing	
Abbeville										
Number of Taxpayers	9							7		
Gross Tax	284,335							212,360		
Gross Sales	4,061,925							3,033,717		
Aberdeen										
Number of Taxpayers	188				14	6	4	98		
Gross Tax	4,184,842				188,955	68,668	74,695	2,836,657		
Gross Sales	60,871,214				2,699,351	982,143	1,210,574			
Ackerman	22,211,211				_,,,,,,,,,	,	-,,	,,.		
Number of Taxpayers	67							35		
Gross Tax										
	1,422,430							988,513		
Gross Sales	20,915,013							14,542,856		
Alcorn State University										
Number of Taxpayers										
Gross Tax										
Gross Sales										
Algoma										
Number of Taxpayers	7									
Gross Tax	146,267									
Gross Sales	2,089,760									
Alligator										
Number of Taxpayers	5							4		
Gross Tax	22,906							13,975		
Gross Sales	327,922							199,637		
Amory	321,322							100,001		
Number of Taxpayers	291				16	19	19	139		
Gross Tax	10,821,586				166,662		146,259			384,83
Gross Sales	163,341,665				2,380,891	2,198,397	2,150,409	123,893,905		5,497,58
Anguilla										
Number of Taxpayers	13							6		
Gross Tax	122,895							76,126		
Gross Sales	1,759,654							1,087,512		
Arcola										
Number of Taxpayers	16									
Gross Tax	79,429									
Gross Sales	1,158,054									
Artesia										
Number of Taxpayers	13									
Gross Tax	54,079									
Gross Sales	788,834									
Ashland	. 55,504									
Number of Taxpayers	35							24		
Gross Tax										
	769,650							660,952		
Gross Sales	11,020,105							9,442,167		
Baldwyn										
Number of Taxpayers	144					7		94		
Gross Tax	2,897,000					52,575		1,872,965		
Gross Sales	43,582,121					806,863		28,251,186		
Bassfield										
Number of Taxpayers	38							21		
Gross Tax	803,027							596,082		
Gross Sales	11,634,725							8,515,461		
Batesville										
Number of Taxpayers	431				26	20	30	217		
Gross Tax	25,426,457				275,182		2,120,735			
Gross Sales	381,403,497				3,947,578		30,672,360			
	JO1,4UJ,497				3,947,578	3,140,103	30,072,360	211,122,261		
Bay Springs										
Number of Taxpayers	103					5		52		
Gross Tax	3,651,650					46,067		2,780,851		
Gross Sales	54,606,488					1,095,364		41,345,881		

					Arts,	Health Care &		Administrative Support,	Management of	Professional,	Real Estate,	
	Public	ner	dations	ent, Accommodat		Social	Educational		Companies &	Scientific, &	Real Estate,	Finance &
	Administration			on & Food Serv		Assistance		& Remediation Services		Technical Services	Leasing	Insurance
Abb												
Number of Taxpayers												
Gross Tax												
Gross Sales												
Aben												
Number of Taxpayers	4	19	35									
Gross Tax		164,674	450,030	450								
Gross Sales		,372,612	429,004									
Acke	304,000	,372,012	429,004	0,428								
		0										
Number of Taxpayers		8	8									
Gross Tax		49,117	149,407									
Gross Sales		709,828	134,386	2,134								
Alcorn State Unive												
Number of Taxpayers												
Gross Tax												
Gross Sales												
Alg												
Number of Taxpayers												
Gross Tax												
Gross Sales												
Allię												
Number of Taxpayers												
Gross Tax												
Gross Sales												
A												
Number of Taxpayers		18	38	5	5	14)	10	
Gross Tax		150,664	284,644		18,686						73,635	
Gross Sales		,152,341	352,057		266,947	(1,051,925	
		, 132,341	332,037	,947 10,332	200,947					,	1,031,923	
Ang												
Number of Taxpayers												
Gross Tax												
Gross Sales												
A												
Number of Taxpayers			4									
Gross Tax			5,314	5								
Gross Sales			75,918	75								
Ar												
Number of Taxpayers			5									
Gross Tax			173									
Gross Sales			2,475	2								
Ash												
Number of Taxpayers												
Gross Tax												
Gross Sales												
Balo												
Number of Taxpayers		11	19									
Gross Tax		111,735	451,922	AEA								
Gross Sales												
		,596,209	456,024	0,450								
Bass												
Number of Taxpayers			5									
Gross Tax			57,541									
Gross Sales			822,010	822								
Bate												
Number of Taxpayers		39	63	7	7			8		4	4	
		604,004	685,853		127			18,041		16,015	217,949	
Gross Tax				127 2,685				257.721	1	228,780	3,113,564	
Gross Tax Gross Sales		,628,622	369,333		1,807			257,731		220,700	0,110,001	
		,628,622	369,333					257,731		220,700	0,110,001	
Gross Sales Bay Sp										220,700	0,110,001	
Gross Sales		,628,622 10 93,909	369,333 14 319,099	,807 38,369				257,731 5 56,467		220,700	0,110,001	

		Agriculture,	Mining,							
	Total for	Forestry, Fishing,	Quarrying,	Utilities	Construction	Manufacturing	Wholesale Trade	Retail Trade	Transportation &	Information
	City	and Hunting	Oil & Gas Extraction						Warehousing	
Bay St. Louis										
Number of Taxpayers	541				29	15	19	161		
Gross Tax	8,737,154				292,677	67,959	48,553	3,914,737		
Gross Sales	125,575,848				4,181,098	970,849	693,618	56,647,786		
Beaumont										
Number of Taxpayers	22							16		
Gross Tax	542,057							440,726		
Gross Sales	7,744,719							6,297,108		
Beauregard	.,,							,,,,,,,,,,,,,,,,,,,,,,,,,,,,,,,,,,,,,,,		
Number of Taxpayers										
Gross Tax										
Gross Sales										
Belmont										
Number of Taxpayers	76						7	46		
Gross Tax	1,755,845						46,897	1,217,665		
Gross Sales	25,341,890						680,614	17,554,300		
Belzoni										
Number of Taxpayers	92				4		7	49		
Gross Tax	2,161,600				53,277		113,335	1,369,774		
Gross Sales	34,163,404				773,937	•	3,521,719	20,874,167		
Benoit										
Number of Taxpayers	10									
Gross Tax	145,222									
Gross Sales	2,428,286									
Bentonia	2,420,200									
	20				5			13		
Number of Taxpayers	29									
Gross Tax	767,206				319,541			331,070		
Gross Sales	11,031,780				4,564,875	i		4,797,703		
Beulah										
Number of Taxpayers										
Gross Tax										
Gross Sales										
Big Creek										
Number of Taxpayers										
Gross Tax										
Gross Sales										
Biloxi										
Number of Taxpayers	1,473	7			75	41	79	552	15	1
Gross Tax	72,081,124	2,793			684,050		1,255,050			2,844,10
Gross Sales	1,041,611,006	39,901			9,792,253		21,073,573	479,215,515		40,630,00
Blue Mountain	1,011,011,000	00,001			0,702,200	0,000,210	21,010,010	170,210,010	001,001	10,000,00
Number of Taxpayers	25							14		
Gross Tax	644,879							542,147		
Gross Sales	9,413,302							7,925,487		
Blue Springs										
Number of Taxpayers	9				4					
Gross Tax	138,761				14,055	i				
Gross Sales	2,009,810				200,782	!				
Bolton										
Number of Taxpayers	29						4	10		
Gross Tax	854,718						120,749	394,240		
Gross Sales	14,259,982						3,759,783	5,633,853		
Booneville										
Number of Taxpayers	313				14	15	11	187		
Gross Tax	10,083,348				195,965		36,618			
Gross Sales	145,654,554				2,799,506		613,689			
	140,004,004				2,799,500	0,505,690	013,089	30,311,098		
Boyle	,						_			
Number of Taxpayers	38						7			
Gross Tax	1,110,340						315,048			
Gross Sales	27,519,154						15,097,515	7,363,377		

				Arts,	Health Care &		Administrative Support,	Management of	Professional,	Real Estate,	
	Public	Other	Accommodations			Educational		Companies &	Scientific, &	Rental &	Finance &
	Administration	Services A	& Food Services	& Recreation	Assistance	Services	& Remediation Services	Enterprises	Technical Services	Leasing	Insurance
Bay St. I Number of Taxpayers		33	102	130		8	6		6	20	
Gross Tax		248,063		53,150		0	12,993		29,311	111,602	
Gross Tax Gross Sales		3,543,756		759,285		0	185,618		418,727	1,594,313	
Beau		3,343,730	41,979,090	733,203		Ü	100,010		410,727	1,004,010	
Number of Taxpayers											
Gross Tax											
Gross Sales											
Beaure											
Number of Taxpayers											
Gross Tax											
Gross Sales											
Bel											
Number of Taxpayers		5	12								
Gross Tax		18,403	315,126								
Gross Sales		262,907	4,501,797								
Ве											
Number of Taxpayers			17								
Gross Tax			257,367								
Gross Sales			3,676,668								
В											
Number of Taxpayers			4								
Gross Tax			5,721								
Gross Sales			81,721								
Ben											
Number of Taxpayers											
Gross Tax											
Gross Sales											
Be											
Number of Taxpayers											
Gross Tax											
Gross Sales											
Big C											
Number of Taxpayers											
Gross Tax											
Gross Sales											
E											
Number of Taxpayers	4	97		170	20	5	19		21	65	4
Gross Tax	202,473	1,905,338		1,402,889	5,150	0	100,089		53,364	1,117,648	8,501
Gross Sales	2,892,474	27,238,414	377,990,271	20,041,265	73,575	0	1,429,839		762,343	15,966,402	121,444
Blue Mou											
Number of Taxpayers		4	4								
Gross Tax		2,632	2,541								
Gross Sales		37,597	36,305								
Blue Sp											
Number of Taxpayers											
Gross Tax											
Gross Sales											
В											
Number of Taxpayers											
Gross Tax											
Gross Sales											
Boone											
Number of Taxpayers		17	45							7	
Gross Tax		619,498	1,332,402							41,351	
Gross Sales		8,908,420	19,034,313							598,764	
E											
Number of Taxpayers		6									
Gross Tax		23,928									
Gross Sales		348,114									

		Agriculture,	Mining,							
	Total for	Forestry, Fishing,	Quarrying,	Utilities	Construction	Manufacturing	Wholesale Trade	Retail Trade	Transportation &	Information
	City	and Hunting	Oil & Gas Extraction						Warehousing	
Brandon									_	
Number of Taxpayers	686				67	27	59	296		
Gross Tax	41,066,543				1,189,104					
Gross Sales	657,679,686				16,987,199					
Braxton	00.,0.0,000				10,007,100	1,000,010	12,000,020	100,000,020		
Number of Taxpayers	7									
Gross Tax	104,493									
Gross Sales	1,494,466									
Brookhaven			_							
Number of Taxpayers	578		5		25					
Gross Tax	37,629,055		37,239		405,098					1,297,10
Gross Sales	573,643,085		531,991		5,788,501	3,583,095	14,310,362	436,345,970		18,530,02
Brooksville										
Number of Taxpayers	32					5		17		
Gross Tax	578,972					11,340		408,652		
Gross Sales	8,414,926					162,005		5,944,472		
Bruce										
Number of Taxpayers	93						7	54		
Gross Tax	2,582,660						103,408	2,130,160		
Gross Sales	39,958,878						4,238,784	30,717,712		
Bude										
Number of Taxpayers	28							14		
Gross Tax	771,413							606,880		
Gross Sales	11,046,307							8,669,709		
Burnsville	11,040,507							0,009,709		
	FO						4	28		
Number of Taxpayers	50						·			
Gross Tax	918,096						39,360			
Gross Sales	13,373,156						562,289	9,838,038		
Byhalia										
Number of Taxpayers	166				18	3 11	10	81		
Gross Tax	3,931,196				439,612	34,017	102,798	2,365,537		
Gross Sales	57,056,102				6,280,169	575,679	1,512,298	34,550,778		
Byram										
Number of Taxpayers	253				13	3 11	20	111		
Gross Tax	14,627,029				230,059	32,631	431,800	9,721,270		
Gross Sales	214,708,354				3,386,927	466,157	6,226,036	144,298,730		
Caledonia										
Number of Taxpayers	39							16		
Gross Tax	991,521							586,666		
Gross Sales	14,164,592							8,380,939		
Calhoun City										
Number of Taxpayers	81					8		47		
Gross Tax	1,681,075					24,895		1,251,442		
Gross Sales	26,721,213					355,644		20,574,984		
	20,121,213					333,044		20,374,984		
Canton						, -				
Number of Taxpayers	479				17					
Gross Tax	16,053,491				96,039					
Gross Sales	241,595,575				1,371,987	1,410,436	16,590,922	158,962,902		
Carrollton										
Number of Taxpayers	18							10		
Gross Tax	389,077							266,962		
Gross Sales	5,560,593							3,813,737		
Carthage										
Number of Taxpayers	207				9	5	14	110		
Gross Tax	9,399,835				29,768	143,145	608,916	6,863,404		
Gross Sales	145,663,847				494,428					
Cary										
Number of Taxpayers	6									
Gross Tax	68,530									
Gross Sales	1,010,144									
			port Fiscal Voor 2019							42

	Pool Estato	Professional	Management of	Administrative Support		Hoalth Caro 8	Arto				
Finance &	Real Estate, Rental &	Professional, Scientific, &	Companies &	Administrative Support, Waste Management,	Educational	Health Care & Social	Arts,	Accommodations	Other	Public	
Insurance		Technical Services		& Remediation Services		Assistance		& Food Services		Administration	
ili Suruli CC	Louding	recimical oci vices	Litterprises	a remediation dervices	CCIVICCS	Addistance	a recreation	a i oou oci vices	CCIVICCS	Administration	Brand
	9	29		20	5	8	3 17	86	50		Number of Taxpayers
	137,418	65,378		184,426	0	536	176,522	4,062,884	2,183,313		Gross Tax
	1,963,117	933,967		2,634,655	0	7,656	2,521,736	58,041,202	31,196,052		Gross Sales
											Braxt
											Number of Taxpayers
											Gross Tax
											Gross Sales
											Brookhav
4	17	10		8		7	' 10	85	51		Number of Taxpayers
804	240,555	20,387		116,161		o	20,232	3,669,451	1,945,968		Gross Tax
11,490	3,436,496	291,237		1,659,444		C	289,022	52,420,725	27,831,681		Gross Sales
											Brooksv
											Number of Taxpayers
											Gross Tax
											Gross Sales
											Bru
								13	9		Number of Taxpayers
								146,992	17,804		Gross Tax
								2,099,883	265,874		Gross Sales
											Bu
								6			Number of Taxpayers
								33,875			Gross Tax
								483,922			Gross Sales
											Burnsv
								9			Number of Taxpayers
								57,605			Gross Tax
								822,926			Gross Sales
											Byha
							5	17	17		Number of Taxpayers
							2,545	282,862	192,985		Gross Tax
							36,363	4,040,891	2,760,709		Gross Sales
											Byra
4				5			5	48	28		Number of Taxpayers
0				180,090			17,743	2,077,349	742,888		Gross Tax
0				2,572,717			253,468	29,676,412	10,612,682		Gross Sales
											Caledon
								4	7		Number of Taxpayers
								109,682	11,538		Gross Tax
								1,566,887	164,835		Gross Sales
											Calhoun C
								12	5		Number of Taxpayers
								174,861	14,033		Gross Tax
								2,498,020	200,470		Gross Sales
											Can
	12	8		9		6	5 11	69	28		Number of Taxpayers
	97,688	74,641		30,618		0			344,601		Gross Tax
	1,395,547	1,066,293		437,406		0			4,922,875		Gross Sales
	,,-	,,					.,		,- ,-		Carrollt
											Number of Taxpayers
											Gross Tax
											Gross Sales
											Cartha
		7						27	20		Number of Taxpayers
		9,706						1,031,636	214,948		Gross Tax
		138,661						14,737,655	3,070,685		Gross Sales
											C:
											Number of Taxpayers
											Gross Tax
											Gross Sales

		Agriculture,	Mining,							
	Total for	Forestry, Fishing,	Quarrying,	Utilities	Construction	Manufacturing	Wholesale Trade	Retail Trade	Transportation &	Information
	City	and Hunting	Oil & Gas Extraction	• · · · · · · · · · · · · · · · · · · ·		g		Trotain Trado	Warehousing	
Centreville	,									
Number of Taxpayers	37							23		
Gross Tax	1,253,044							1,018,663		
Gross Sales	18,272,202							14,818,879		
Charleston										
Number of Taxpayers	103						4	55		
Gross Tax	1,832,538						139,844			
Gross Sales	26,709,640						2,375,045			
Chunky							_,-,-,-,-	,,		
Number of Taxpayers	9							4		
Gross Tax	42,146							12,999		
Gross Sales	602,087							185,695		
	002,007							165,095		
Clarksdale	507				_					_
Number of Taxpayers	507				7		32			
Gross Tax	14,414,035				17,157		752,935			1,003,833
Gross Sales	235,137,139				245,093	6,554,469	26,835,796	138,355,064		14,340,467
Cleveland										
Number of Taxpayers	511				21		40			
Gross Tax	20,875,253				609,924		445,904			
Gross Sales	324,364,525				9,070,137	9,995,680	15,532,286	213,423,706		
Clinton										
Number of Taxpayers	595				37	7 21	59	274		
Gross Tax	29,690,811				237,723	113,889	310,366	21,402,518		
Gross Sales	424,945,482				3,397,297	7 1,638,539	4,433,799	306,192,513		
Coahoma										
Number of Taxpayers	7							4		
Gross Tax	38,340							20,972		
Gross Sales	567,470							318,433		
Coahoma Community College										
Number of Taxpayers										
Gross Tax										
Gross Sales										
Coffeeville										
Number of Taxpayers	47							27		
Gross Tax	661,261							548,955		
Gross Sales	9,456,708							7,842,217		
Coldwater								, ,		
Number of Taxpayers	68					4		31		
Gross Tax	1,502,499					147,688		892,250		
Gross Sales	22,914,425					2,110,835		13,959,843		
Collins	22,014,420					2,110,000		10,000,040		
Number of Taxpayers	164					10	7	89		
Gross Tax	8,734,583					55,411	213,168			
Gross Sales	145,754,231					791,583	5,495,395			
	143,734,231					791,303	3,433,333	104,334,104		
Columbia Number of Taypayers	001		-				^^	474		
Number of Taxpayers	361		7		15		1 550 036			
Gross Tax	17,306,789		262,857		202,456		1,559,936			
Gross Sales	260,970,118		3,755,100		2,916,140	7,846,169	28,066,179	158,122,348		
Columbus								_		
Number of Taxpayers	1,180				71		72			
Gross Tax	53,948,053				873,221		2,195,183		14,287	
Gross Sales	815,947,756				12,474,860	7,713,099	34,736,602	567,016,876	204,101	29,516,264
Como										
Number of Taxpayers	56				4	4	4	24		
Gross Tax	1,073,076				42,792	6,038	223,091	366,016		
Gross Sales	19,168,931				611,320	86,251	6,973,262	5,272,677		
Corinth										
Number of Taxpayers	689				29	32	40	370		;
Gross Tax	33,376,784				357,796	303,060	1,228,599	23,779,922		1,177,494
i .	496,229,766				5,128,663	4,357,738	23,548,976	352,455,532		16,821,344

				Arts,	Health Care &		Administrative Support,	Management of	Professional,	Real Estate,	
	Public	Other	ccommodations		Social	Educational		Companies &	Scientific, &	Rental &	Finance &
	Administration			& Recreation	Assistance		& Remediation Services	Enterprises	Technical Services	Leasing	nsurance
Centre	Administration	Jervices P	x i ood deivices	a recreation	Assistance	OCI VICES	& Remediation Services	Litterprises	recinical services	Leasing	iisui aiice
umber of Taxpayers			7								
ross Tax			22,799								
ross Sales			325,703								
Charle											
umber of Taxpayers		8	22								
ross Tax		17,933	184,009								
ross Sales		256,192	2,628,706								
Chi		200,102	2,020,700								
umber of Taxpayers											
ross Tax											
ross Sales											
Clarks											
umber of Taxpayers		47	98	15			11		9	12	
ross Tax		248,415	1,942,641	30,394			160,298		18,917	196,774	
ross Sales		3,630,294	27,752,021	434,195			2,289,965		270,240	2,811,064	
Cleve					_		_				
umber of Taxpayers		34	76	18	6		6			12	4
ross Tax		607,792	2,777,437	64,880	0		103,901				0
ross Sales		8,983,517	39,677,677	926,852	0		1,484,296		442,055	2,301,940	7
Cli											
umber of Taxpayers		38	94	10	6	4	12		26	4	
ross Tax		726,428	4,185,513	75,933	6,389	0	157,233			120,826	
ross Sales		10,377,545	59,793,040	1,084,751	91,269	0	2,246,184		2,375,876	1,726,080	
Coah											
umber of Taxpayers											
ross Tax											
ross Sales											
Coahoma Commi Col											
umber of Taxpayers											
ross Tax											
ross Sales											
Coffee											
umber of Taxpayers			11								
ross Tax			10,242								
ross Sales			146,313								
Coldw											
umber of Taxpayers		20	6								
ross Tax		85,339	56,959								
ross Sales		1,224,509	813,706								
Co											
umber of Taxpayers		9	29	4							
ross Tax		566,936	1,082,836	123,481							
ross Sales		8,170,363	15,469,091	1,764,010							
Colur		3, 17 3,303	.0,-00,001	1,704,010							
umber of Taxpayers		26	55	6			6			7	6
ross Tax		881,316	1,817,935	2,856			80,267			128,535	709
ross Sales		12,623,195	25,970,505	40,799			1,147,610			1,836,219	31,348
Colun		=-									_
umber of Taxpayers		76	181	76	10		17				7
ross Tax		1,782,718	7,240,861	66,086	0		308,082		204,479		8,034
ross Sales		25,479,831	103,440,876	944,083	0		4,401,173		2,921,129	9,679,715	114,767
С											
umber of Taxpayers		4	12								
ross Tax		38,293	262,439								
ross Sales		547,037	3,749,128								
Со											
umber of Taxpayers		48	109	17	7		6		5	12	6
ross Tax		739,684	4,582,566	31,372	186		112,688		4,554	284,123	993
		10,567,784	65,465,226	448,169	2,664		1,609,828		65,057	4,250,168	14,187

		Agriculture,	Mining,							
	Total for	Forestry, Fishing,	Quarrying,	Utilities	Construction	Manufacturing	Wholesale Trade	Retail Trade	Transportation &	Information
	City	and Hunting	Oil & Gas Extraction			_			Warehousing	
Courtland		-								
Number of Taxpayers										
Gross Tax										
Gross Sales										
Crawford										
	13							6		
Number of Taxpayers	13									
Gross Tax	96,171							42,535		
Gross Sales	1,377,222							607,646		
Crenshaw										
Number of Taxpayers	25							14		
Gross Tax	340,882							248,541		
Gross Sales	4,958,351							3,633,666		
Crosby										
Number of Taxpayers	7									
Gross Tax	74,621									
Gross Sales	1,066,824									
Crowder	•									
Number of Taxpayers	8									
Gross Tax	117,533									
Gross Sales	1,681,402									
Cruger										
Number of Taxpayers	4									
Gross Tax	24,866									
Gross Sales	355,930									
Crystal Springs										
Number of Taxpayers	168				g	9	9	79		
Gross Tax	4,364,964				62,983	7,485	225,489	2,961,396		
Gross Sales	66,222,723				899,759	106,923	4,286,612	45,066,639		
Decatur										
Number of Taxpayers	44							25		
Gross Tax	748,484							520,779		
								7,458,932		
Gross Sales	10,741,891							7,456,952		
DeKalb										
Number of Taxpayers	55							31		
Gross Tax	1,220,832							944,225		
Gross Sales	19,736,411							14,696,229		
Derma										
Number of Taxpayers	17							9		
Gross Tax	552,968							477,064		
Gross Sales	8,419,234							6,815,200		
Diamondhead										
Number of Taxpayers	140				15	7	8	48		
Gross Tax	3,252,448				72,351					
Gross Sales	46,568,795				1,033,586					
D'Iberville	.0,000,100				.,555,556	370,002	202,020	20,322,104		
	400				0.7		40	400		
Number of Taxpayers	463				27					4 5 1 5 1 5
Gross Tax	44,577,265				187,740					1,516,20
Gross Sales	676,914,255				2,682,004	8,946,968	3,239,366	505,215,749		21,660,04
D'Lo										
Number of Taxpayers	16							9		
Gross Tax	165,044							45,656		
Gross Sales	2,365,394							653,942		
Doddsville										
Number of Taxpayers	5									
Gross Tax	48,999									
Gross Sales	700,672									
Drew	100,012									
Number of Taxpayers	26							14		
Gross Tax	470,160							244,206		
Gross Sales	6,908,013							3,668,904		

					Auto	Health Care 9		Administrative Compart	Managament of	Drofossional	Bool Estate	
	Public	Other	nodations	Accon	Arts, Entertainment,	Health Care & Social	Educational	Administrative Support, Waste Management,	Companies &	Professional, Scientific, &	Real Estate, Rental &	Finance &
	Administration	ervices			& Recreation	Assistance		& Remediation Services		Technical Services		Insurance
Court	Administration	ervices	Services	& F00	& Recreation	Assistance	Services	& Remediation Services	Enterprises	recriffical Services	Leasing	insurance
Number of Taxpayers												
Gross Tax												
Gross Sales												
Crav												
Number of Taxpayers					4							
Gross Tax					(
Gross Sales)	(
Crens												
Number of Taxpayers			4									
Gross Tax			17,585									
Gross Sales			251,216									
Cr												
Number of Taxpayers												
Gross Tax												
Gross Sales												
Cro												
Number of Taxpayers												
Gross Tax												
Gross Sales												
Cr												
Number of Taxpayers												
Gross Tax												
Gross Sales												
Crystal Spi												
Number of Taxpayers		14	25		2	4		4				
Gross Tax		128,051	479,890		961	2,003		8,253				
Gross Sales	7	1,829,297	6,855,564)	13,729	28,616		117,898				
De												
Number of Taxpayers	4	4	7									
Gross Tax	6	12,846	105,673									
Gross Sales	4	183,514	1,509,620									
De												
Number of Taxpayers	8	8	7									
Gross Tax	0	43,380	41,104									
Gross Sales	4	645,524	587,193									
De												
Number of Taxpayers												
Gross Tax												
Gross Sales												
Diamondi	0	40	20									
Number of Taxpayers		10	26		11	4		4				
Gross Tax		65,320	883,977		57,509	18		34,258				
Gross Sales	7	933,147	2,628,249	3	821,558	250		489,393				
D'Ibe												
Number of Taxpayers	0	50	86)	30					6	7	7
Gross Tax	6	1,555,086	6,799,561	ļ	212,414					24,718	127,844	0
Gross Sales	9	22,215,519	7,136,587	ļ.	3,034,484				i	353,113	1,826,347	1
Number of Taxpayers												
Gross Tax												
Gross Sales												
Dodds												
Number of Taxpayers												
Gross Tax												
Gross Sales												
ſ												
Number of Taxpayers			4									
									T. Control of the Con			
Gross Tax			6,484									

		Agriculture,	Mining,								
	Total for	Forestry, Fishing,	Quarrying,	Utilities	Construction	Manufactu	iring Who	olesale Trade	Retail Trade	Transportation &	Information
	City	and Hunting	Oil & Gas Extraction				•			Warehousing	
Duck Hill	•									3	
Number of Taxpayers	16								9		
Gross Tax	272,442								186,873		
Gross Sales	3,970,614								2,669,610		
Dumas	0,010,011								2,000,010		
Number of Taxpayers	8										
Gross Tax	64,405										
Gross Sales											
	1,101,373										
Duncan											
Number of Taxpayers	11								6		
Gross Tax	33,110								4,693		
Gross Sales	476,118								67,044		
Durant											
Number of Taxpayers	63						4	7	38		
Gross Tax	2,202,542					39	9,156	79,112	1,284,818		
Gross Sales	32,808,843					559	9,377	1,139,609	19,018,091		
East Mississippi CC											
Number of Taxpayers											
Gross Tax											
Gross Sales											
Ecru											
Number of Taxpayers	50								32		
Gross Tax	713,650								483,961		
Gross Sales	10,299,560								6,936,890		
Eden	,,								2,222,222		
Number of Taxpayers											
Gross Tax											
Gross Sales											
Edwards											
Number of Taxpayers	29								10		
Gross Tax	400,972								252,789		
Gross Sales	5,744,074								3,622,397		
Ellisville											
Number of Taxpayers	161		5			5	5	6	75		
Gross Tax	5,157,249		186,819		36,894	4 11	1,656	80,217	3,016,293		
Gross Sales	76,950,525		2,668,843		527,062	2 166	6,519	1,509,291	45,994,628		
Enterprise											
Number of Taxpayers	21								12		
Gross Tax	343,080								233,453		
Gross Sales	4,901,145								3,335,036		
Ethel											
Number of Taxpayers	9								5		
Gross Tax	157,603								128,169		
Gross Sales	2,252,705								1,830,989		
Eupora	, , , , ,								,,		
Number of Taxpayers	107							4	66		
Gross Tax	2,262,144							13,927	1,402,023		
Gross Sales	32,440,314										
	32,440,314							199,088	20,111,341		
Falcon											
Number of Taxpayers											
Gross Tax											
Gross Sales											
Falkner											
Number of Taxpayers	15								6		
Gross Tax	352,476								265,242		
Gross Sales	5,434,450								4,118,184		
Farmington											
ramingion											
Number of Taxpayers	24						4		9		
	24 332,306					2	4 2,374		9 197,315		

	D1 5-4-4-	Professional,	M	Adi-i-tth 0		1114-0	A 4				
Finance &	Real Estate, Rental &	Scientific, &	Companies &	Administrative Support	, Educational	Health Care & Social	Arts,	Accommodations	Other	Public	
Insurance	Leasing	Technical Services		& Remediation Services		Assistance		& Food Services		Administration	
	Lousing	Teeliniear eer viees	Litterprises	a remediation dervices	oci vices	Assistance	a recication	a i dou dei vices	CCIVICCS	Administration	Duck
											Number of Taxpayers
											Gross Tax
											Gross Sales
											Dum
											Number of Taxpayers
											Gross Tax
											Gross Sales
											Dunc
											Number of Taxpayers
											Gross Tax
											Gross Sales
											Dur
								4	6		Number of Taxpayers
								25,637	618,999		Gross Tax
								366,243	8,842,840		Gross Sales
											East Mississippi
											Number of Taxpayers
											Gross Tax
											Gross Sales
											E
								5	7		Number of Taxpayers
								100,335	6,471		Gross Tax
								1,433,359	92,438		Gross Sales
											Ed
											Number of Taxpayers
											Gross Tax
											Gross Sales
											Edwar
								7	5		Number of Taxpayers
								8,375	25,208		Gross Tax
								119,645	360,110		Gross Sales
											Ellisv
								32	14		Number of Taxpayers
								1,016,012	296,293		Gross Tax
								14,514,461	4,240,137		Gross Sales
											Enterpr
											Number of Taxpayers
											Gross Tax
											Gross Sales
											Et
											Number of Taxpayers
											Gross Tax
											Gross Sales
											Eupo
4								15	8		Number of Taxpayers
14,443								413,071	25,136		Gross Tax
206,335	5							5,901,010	398,502		Gross Sales
											Falc
											Number of Taxpayers
											Gross Tax
											Gross Sales
											Falkı
											Number of Taxpayers
											Gross Tax
											Gross Sales
											Farmingt
											Number of Taxpayers
											Gross Tax
											Gross Sales

		Agriculture,	Mining,							
	Total for	Forestry, Fishing,	Quarrying,	Utilities	Construction	Manufacturing	Wholesale Trade	Retail Trade	Transportation &	Information
	City	and Hunting	Oil & Gas Extraction						Warehousing	
Fayette										
Number of Taxpayers	48							28		
Gross Tax	1,031,836							754,938		
Gross Sales	14,768,212							10,784,834		
Flora										
Number of Taxpayers	92				7	6		47		
Gross Tax	1,962,862				31,110			1,325,752		
Gross Sales	28,943,227				444,432			19,710,852		
	20,943,221				444,432	202,200		19,710,632		
Florence	450						45			
Number of Taxpayers	158				8					
Gross Tax	4,979,371				54,277					
Gross Sales	75,697,663				775,380	1,356,569	2,827,044	41,036,409		
Flowood										
Number of Taxpayers	925		4		77	42	62	387	7	
Gross Tax	66,002,846		0		940,914	1,170,956	3,521,297	43,448,096	170,378	1,396,2
Gross Sales	973,821,784		0		15,316,710	16,769,211	54,683,829	644,555,893	2,437,699	19,946,0
Forest										
Number of Taxpayers	283				12	10	15	163		
Gross Tax	12,793,878				136,280	136,000	352,726	9,285,475		
Gross Sales	197,850,981				1,948,719		7,707,614			
French Camp										
Number of Taxpayers										
Gross Tax										
Gross Sales										
Friars Point	10									
Number of Taxpayers	16							8		
Gross Tax	224,524							47,745		
Gross Sales	3,223,854							682,077		
Fulton										
Number of Taxpayers	201				11	12	8	97		
Gross Tax	8,329,812				140,768	6,383	75,798	6,126,411		
Gross Sales	125,533,815				2,013,996	217,344	1,333,314	92,560,276		
Gattman										
Number of Taxpayers										
Gross Tax										
Gross Sales										
Gautier										
Number of Taxpayers	317				22	19	20	149		
Gross Tax	11,878,061				568,443					
Gross Sales	175,550,377				8,120,615					
Georgetown	110,000,011				3,120,013	2,002,000	1,010,100	120,040,379		
	44									
Number of Taxpayers	11							400.450		
Gross Tax	227,477							190,459		
Gross Sales	3,256,001							2,720,846		
Glen										
Number of Taxpayers	11							7		
Gross Tax	231,141							169,268		
Gross Sales	3,324,613							2,439,365		
Glendora										
Number of Taxpayers	8									
Gross Tax	29,211									
Gross Sales	418,323									
Gloster	,.20									
Number of Taxpayers	26							20		
	36									
Gross Tax	761,718							592,945		
Gross Sales	10,994,934							8,568,397		
Golden										
Number of Taxpayers	22							13		
Gross Tax	288,155							203,437		
Gross Sales	4,290,326							3,078,731		

	5 15 11			*******							
F: 9	Real Estate,	Professional, Scientific, &		Administrative Support,		Health Care &	Arts,	A	Other	D b.li-	
Finance & Insurance	Rental & Leasing	Scientific, & Technical Services	Companies & Enterprises	Waste Management, & Remediation Services	Educational	Social Assistance		Accommodations & Food Services		Public Administration	
ilisurance	Leasing	recillical Services	Enterprises	a Remediation Services	Services	Assistance	& Recreation	& Food Services	Services .	Aummistration	Fayet
								10			Number of Taxpayers
								53,036			Gross Tax
								757,658			Gross Sales
											Flo
								12	6		Number of Taxpayers
								233,496	63,033		Gross Tax
								3,335,656	900,470		Gross Sales
											Floren
	5	5						20	26		Number of Taxpayers
	33,718	1,307						1,051,846	276,698		Gross Tax
	481,681	18,679						15,026,373	3,960,023		Gross Sales
											Flowo
5	18	35		25	5	31	5	150	57		Number of Taxpayers
7,373	673,148	233,427		1,119,081	0	66,000	92,385	10,428,035	1,449,008		Gross Tax
105,324	9,616,405	3,334,671		16,029,516	0	942,856	1,319,791	148,971,922	20,700,115		Gross Sales
											Fore
								43	24		Number of Taxpayers
								1,518,457	510,887		Gross Tax
								21,692,236	7,298,388		Gross Sales
											French Car
											Number of Taxpayers
											Gross Tax
											Gross Sales
											Friars Po
											Number of Taxpayers
											Gross Tax
											Gross Sales
											Fult
							8	32	22		Number of Taxpayers
							23,813	1,163,468	192,062		Gross Tax
							340,180	16,620,978	2,743,741		Gross Sales
											Gattm
											Number of Taxpayers
											Gross Tax
											Gross Sales
											Gaut
	17	9		6	i		10	40	18		Number of Taxpayers
	95,856	6,839		34,900)		39,950	1,354,373	207,111		Gross Tax
	1,369,376	97,695		498,569)		570,721	19,348,179	2,958,722		Gross Sales
											Georgeto
											Number of Taxpayers
											Gross Tax
											Gross Sales
											GI
											Number of Taxpayers
											Gross Tax
											Gross Sales
											Glend
								5			Number of Taxpayers
								1,685			Gross Tax
								24,071			Gross Sales
								•			Glos
								7			Number of Taxpayers
								9,633			Gross Tax
								137,616			Gross Sales
								137,310			Gold
											Number of Taxpayers
											Gross Tax
											Gross Tax Gross Sales
					ear 2018						Gross Sales

		Agriculture,	Mining,							
	Total for	Forestry, Fishing,	Quarrying,	Utilities	Construction	Manufacturing	Wholesale Trade	Retail Trade	Transportation &	Information
	City	and Hunting	Oil & Gas Extraction						Warehousing	
Goodman	•								3	
Number of Taxpayers	18							12		
Gross Tax	216,770							96,174		
Gross Sales	3,102,974							1,375,249		
Greenville										
Number of Taxpayers	1,050				35	43	84	494	7	
Gross Tax	33,014,047				423,276		740,098		95,084	1,558,73
Gross Sales	490,737,916				6,046,795		11,410,544			22,267,61
Greenwood	,,				,,,,,,,,,,,,,,,,,,,,,,,,,,,,,,,,,,,,,,,	,,,,,,,,,,,,,,,,,,,,,,,,,,,,,,,,,,,,,,,	,,		,,,,,,,,	,,
Number of Taxpayers	701				28	26	41	357	7	
Gross Tax	27,399,607				140,783		2,644,278			
Gross Sales	447,013,929				2,031,691		62,708,171			
Grenada	447,013,929				2,031,091	0,304,400	02,700,171	273,227,714	2,333,230	
	F30				25	29	21	255		
Number of Taxpayers	539				25		31			
Gross Tax	25,514,884				199,402		768,058			860,40
Gross Sales	398,886,650				2,848,603	3,757,930	18,640,128	279,081,324		12,291,49
Gulfport										
Number of Taxpayers	2,332				180		160			2
Gross Tax	130,871,627	1,380			2,108,358		7,277,315			4,608,94
Gross Sales	1,944,909,684	19,716			30,963,036	34,683,960	107,735,589	1,237,749,687	4,851,664	65,843,10
Gunnison										
Number of Taxpayers	8									
Gross Tax	54,788									
Gross Sales	789,785									
Guntown										
Number of Taxpayers	41							25		
Gross Tax	1,050,266							721,474		
Gross Sales	15,228,049							10,362,479		
Hatley										
Number of Taxpayers	5									
Gross Tax	95,353									
Gross Sales	1,363,493									
Hattiesburg										
Number of Taxpayers	2,031				72	84	106	966	11	2
Gross Tax	131,713,074				589,044	1,762,366	6,723,649	88,150,602		4,688,85
Gross Sales	1,982,807,831				8,427,550		119,034,204			66,983,69
Hazlehurst	.,,,				2,121,000		,	,,,,,,,,,,,,,,,,,,,,,,,,,,,,,,,,,,,,,,,	,	,,
Number of Taxpayers	165				5	4	9	79		
Gross Tax	7,069,252				152,003		231,916			
Gross Sales	101,685,278				2,185,850		3,318,213			
Heidelberg	101,003,270				2,100,000	132,413	3,310,213	71,043,400		
Number of Taxpayers	38						4	21		
							•			
Gross Tax	1,070,547						192,314			
Gross Sales	15,366,705						2,747,339	7,817,186		
Hernando						_		_		
Number of Taxpayers	497			5			40			
Gross Tax	19,560,662			385,129			745,914			
Gross Sales	287,616,244			5,697,903	9,764,576	3,720,715	16,286,960	193,345,509		
Hickory										
Number of Taxpayers	21							14		
Gross Tax	450,757							304,884		
Gross Sales	9,099,860							6,984,979		
Hickory Flat										
Number of Taxpayers	17							9		
Gross Tax	398,634							267,223		
Gross Sales	5,796,962							3,863,471		
Hinds Community College										
Number of Taxpayers										
Gross Tax										
Gross Sales										
		Payanua Annual Pa								F2

				Arts,	Health Care &		of Administrative Support,	ofessional, Manage	Real Estate,	
	Public	Other	Accommodations	Entertainment,	Social	Educational	Waste Management,	ientific, & Comp	Rental &	Finance &
	Administration	Services A	& Food Services	& Recreation	Assistance	Services	& Remediation Services	ical Services Enter	Leasing T	Insurance
Good										
Number of Taxpayers										
Gross Tax										
Gross Sales										
Gree										
Number of Taxpayers		108	159	66	8		13	9	10	
Gross Tax		1,328,587	4,294,666	134,141	0		224,385	34,482	197,253	
Gross Sales		19,953,637	61,352,590	1,916,304	0		3,205,887	492,605	2,817,900	
Green										
Number of Taxpayers		55	90	53	4		12	5	7	8
Gross Tax		1,210,615	2,596,172	21,241	0		48,646	31,468	395,352	33,488
Gross Sales		17,305,094	37,088,167	303,440	0		694,938	449,544	6,334,813	478,394
Gre		,000,001	01,000,101	000,110	· ·		551,555	. 10,0	0,001,010	110,001
Number of Taxpayers		62	83	19	7		5		6	7
Gross Tax		1,084,948	3,157,908	29,969	0		176,260		622,651	1,810
Gross Sales		15,690,675	45,112,966	428,135	0		2,517,995		8,895,018	25,855
Gu										
Number of Taxpayers	4	229	352	81	33	10	36	29	74	7
Gross Tax	0	5,223,574	17,717,118	483,807	24,250	0	1,017,125	218,173	3,013,176	4,498
Gross Sales	0	74,719,769	253,101,693	6,911,533	346,434	0	14,530,351	3,116,750	45,847,892	64,263
Guni										
Number of Taxpayers			4							
Gross Tax			1,702							
Gross Sales			24,319							
Gun										
Number of Taxpayers		4	6							
Gross Tax		36,072	108,048							
Gross Sales		515,311	1,543,542							
Н		0.0,0	1,010,012							
Number of Taxpayers										
Gross Tax										
Gross Sales										
Hatties										
Number of Taxpayers		112	393	87	28	13	42	35	30	22
Gross Tax		3,205,177	19,448,981	332,515	15,912	0	852,908	695,273	1,989,299	52,098
Gross Sales		45,803,571	277,842,579	4,750,212	227,321	0	12,184,401	9,932,467	33,155,015	744,253
Hazle										
Number of Taxpayers		20	35							
Gross Tax		173,373	909,940							
Gross Sales		2,476,754	12,999,141							
Heide										
Number of Taxpayers			5							
Gross Tax			68,034							
Gross Sales			971,913							
Hern			21.1,2.10							
Number of Taxpayers		33	61	17		11	9	13	6	
Gross Tax		236,485	2,649,787	8,804		0	34,889	25,697	8,419	
Gross Sales		3,378,364	37,854,103	125,767		0	498,412	367,101	120,272	
Hid										
Number of Taxpayers										
Gross Tax										
Gross Sales										
Hickory										
Number of Taxpayers										
Gross Tax										
Gross Sales										
Hinds Community Co										
Number of Taxpayers										
Gross Tax										
Gross Sales										

	Total for	Forgetry Fishing	Ouarning	Utilities	Construction	Manufacturina	Wholesale Trade	Retail Trade	Transportation 0	Information
	City	Forestry, Fishing, and Hunting	Quarrying, Oil & Gas Extraction	Utilities	Construction	Manutacturing	Wholesale Trade	Retail Frade	Transportation & Warehousing	information
Hollandale	,									
Number of Taxpayers	58							23		
Gross Tax	1,221,439							605,100		
Gross Sales	19,313,361							8,837,512		
	19,515,501							0,037,312		
Holly Springs					45			400		
Number of Taxpayers	239				15		11	132		
Gross Tax	7,127,016				55,814		43,993	4,982,666		
Gross Sales	102,194,911				797,349	3,015,987	628,902	71,515,537		
Horn Lake										
Number of Taxpayers	432				28	22	47	175		
Gross Tax	32,291,555				400,904	485,927	952,951	22,444,769		
Gross Sales	463,645,595				5,882,479	6,944,619	14,972,316	321,139,786		
Houlka										
Number of Taxpayers	23							11		
Gross Tax	574,872							446,401		
Gross Sales	8,850,512							7,014,478		
Houston										
Number of Taxpayers	173				7	5	13	96		
Gross Tax	6,093,260				44,089		181,525			
Gross Sales					629,848			67,402,605		
	95,706,528				029,648	503,529	4,027,927	07,402,000		
Indianola						_				
Number of Taxpayers	264				8		19			
Gross Tax	9,381,997				81,184		463,184	6,386,374		
Gross Sales	149,919,050				1,159,773	2,749,468	15,902,702	96,123,909		
Inverness										
Number of Taxpayers	29							10		
Gross Tax	344,186							85,830		
Gross Sales	5,354,349							1,389,436		
Isola										
Number of Taxpayers	15							5		
Gross Tax	112,479							52,206		
Gross Sales	1,718,960							854,954		
Itta Bena										
Number of Taxpayers	48							24		
Gross Tax	704,453							472,746		
Gross Sales	10,322,666							6,888,866		
	10,322,600							0,000,000		
luka						_				
Number of Taxpayers	147				6		13			
Gross Tax	4,502,997				34,420		133,218			
Gross Sales	70,106,247				491,717	5,473,124	3,909,012	43,035,310		
Jackson										
Number of Taxpayers	4,981	7	18		231	174	849	2,044	21	3
Gross Tax	177,555,627	1,443	687,964		2,795,781	2,503,250	10,358,161	105,600,776	18,863	10,297,60
Gross Sales	2,736,663,459	20,618	9,828,062		39,975,022	35,890,951	175,416,253	1,675,492,438	269,472	147,108,68
Jonestown										
Number of Taxpayers	20							12		
Gross Tax	157,816							72,662		
Gross Sales	2,270,922							1,044,408		
Jumpertown	, -,							,,,,,,,,,,,,,,,,,,,,,,,,,,,,,,,,,,,,,,,		
Number of Taxpayers	4									
Gross Tax	100,338									
Gross Sales	1,456,919									
Kilmichael										
Number of Taxpayers	18							12		
Gross Tax	352,123							292,145		
Gross Sales	5,036,335							4,173,493		
Kosciusko										
Number of Taxpayers	292				15	11	14	164		
Gross Tax	11,599,368				212,609	177,054	443,732	8,217,211		
					1					

								l			
		0.11		Arts,	Health Care &		Administrative Support,		Professional,	Real Estate,	
	Public Administration	Other Services	Accommodations		Social	Educational	Waste Management, & Remediation Services	Companies &	Scientific, &	Rental &	Finance & Insurance
Holland	Administration	Services /	& Food Services	& Recreation	Assistance	Services	& Remediation Services	Enterprises	Technical Services	Leasing	insurance
Number of Taxpayers		8	16								
Gross Tax		56,394	44,635								
Gross Sales		1,206,253	637,638								
Holly Spri		,,,,,,,,,,,,,,,,,,,,,,,,,,,,,,,,,,,,,,,									
Number of Taxpayers		11	44	7	4						
Gross Tax		87,213	1,030,042	1,731	2,586						
Gross Sales		1,245,898	14,714,891	24,730	36,940						
Horn L		1,243,090	14,714,091	24,730	30,940						
Number of Taxpayers		54	69				6	,	7	10	
Gross Tax		970,317	5,100,040				44,550		15,744	176,078	
Gross Sales		13,861,677	72,857,712				636,431		224,918	2,548,949	
Hou		_									
Number of Taxpayers		5									
Gross Tax		33,228									
Gross Sales		475,301									
Hous											
Number of Taxpayers		14	22								
Gross Tax		336,741	638,075								
Gross Sales		7,336,844	9,115,362								
Indiar											
Number of Taxpayers		21	46	9							
Gross Tax		133,017	1,149,929	9,128							
Gross Sales		2,057,107	16,427,556	130,394							
Invern											
Number of Taxpayers		5	6								
Gross Tax		11,630	32,483								
Gross Sales		182,808	464,044								
ls											
Number of Taxpayers			5								
Gross Tax			956								
Gross Sales			13,657								
Itta B			10,007								
Number of Taxpayers		4	7								
Gross Tax		19,584	27,820								
Gross Sales		282,480	397,423								
I		40									
Number of Taxpayers		10	705 444								
Gross Tax		28,668	785,114								
Gross Sales		409,539	11,215,913								
Jack											
Number of Taxpayers		412		162	37	26	84		112	60	14
Gross Tax		8,715,493	25,286,306	396,021	44,673	0	1,673,034		992,370	2,298,590	118,880
Gross Sales	8,818,360	125,307,507	361,225,493	5,657,447	638,191	0	23,900,479	5	14,176,715	34,360,320	1,698,292
Jonesto											
Number of Taxpayers											
Gross Tax											
Gross Sales											
Jumperto											
Number of Taxpayers											
Gross Tax											
Gross Sales											
Kilmich											
Number of Taxpayers											
Gross Tax											
Gross Sales											
Kosciu											
		26	47								
Number of Taxpayers										02.709	
Gross Tax		474,589	1,320,688							92,708	
Gross Sales		6,938,667	18,866,972							1,324,402	

		Agriculture,	Mining,							
	Total for	Forestry, Fishing,	Quarrying,	Utilities	Construction	Manufacturing	Wholesale Trade	Retail Trade	Transportation &	Information
	City	and Hunting	Oil & Gas Extraction						Warehousing	
Kossuth								_		
Number of Taxpayers	8							5		
Gross Tax	252,369							213,985		
Gross Sales	3,616,591							3,056,926		
Lake										
Number of Taxpayers	19							8		
Gross Tax	806,365							598,058		
Gross Sales	11,551,478							8,575,665		
Lambert										
Number of Taxpayers	22							12		
Gross Tax	152,101							73,441		
Gross Sales	2,178,763							1,049,156		
Laurel										
Number of Taxpayers	853		17		38	42	62	434	6	
Gross Tax	49,952,276		776,851		591,594		4,701,628	30,749,519		1,821,16
Gross Sales	759,670,882		11,097,871		8,524,755		72,364,251	472,830,389		26,016,609
	755,070,002		11,007,071		0,324,733	29,001,200	72,504,251	472,030,303	200,433	20,010,00
Leakesville										
Number of Taxpayers	62							32		
Gross Tax	1,643,506							1,215,145		
Gross Sales	23,550,852							17,431,374		
Learned										
Number of Taxpayers										
Gross Tax										
Gross Sales										
Leland										
Number of Taxpayers	138				5	6	9	55		
Gross Tax	2,907,652				38,949	1,467	471,063	1,461,601		
Gross Sales	53,084,290				556,409	20,964	15,489,577	23,537,766		
Lena										
Number of Taxpayers	7									
Gross Tax	125,926									
Gross Sales	1,798,945									
Lexington	1,700,010									
Number of Taxpayers	104					4	5	59		
Gross Tax	2,072,234					1,349		1,549,612		
Gross Sales	31,195,605					19,272	3,154,449	22,198,259		
Liberty										
Number of Taxpayers	56					4		36		
Gross Tax	1,291,928					8,037		921,041		
Gross Sales	19,306,997					114,808		13,627,541		
Long Beach										
Number of Taxpayers	380				41	17	17	134		
Gross Tax	8,084,011				296,301	35,133	132,754	3,720,418		
Gross Sales	117,267,125				4,232,874	501,907	1,896,480	54,902,688		
Louin										
Number of Taxpayers	6							5		
Gross Tax	99,683							50,324		
Gross Sales	1,424,046							718,909		
Louise	1,727,040							, 10,309		
	_									
Number of Taxpayers	90 297									
Gross Tax	80,287									
Gross Sales	1,149,244									
Louisville										
Number of Taxpayers	258				13	12	15			
Gross Tax	10,092,021				138,940	100,291	357,727	7,072,323		
Gross Sales	153,318,380				1,984,852	1,445,135	5,917,414	109,203,852		
Lucedale										
Number of Taxpayers	203					9	7	108		
Gross Tax	12,479,153					40,693				
Gross Sales	192,764,686					581,324				

	Doel C-4: 1	Dunfei- '	Mana	Administrativa 2		Health O. C	A4				
	Real Estate,	Professional,		Administrative Support,		Health Care &	Arts,		0.11		
Finance &	Rental &	Scientific, &	Companies &	-	Educational	Social		Accommodations	Other	Public	
Insurance	Leasing	Technical Services	Enterprises	& Remediation Services	Services	Assistance	& Recreation	& Food Services	Services	Administration	Kossu
											Number of Taxpayers
											Gross Tax
											Gross Sales
											Lai
											Number of Taxpayers
											Gross Tax
											Gross Sales
								_			Lamb
								6			Number of Taxpayers
								3,844			Gross Tax
								54,908			Gross Sales
											Lau
6	7	13		11		11	23	126	47		Number of Taxpayers
1	249,993	40,828		202,580		3,225	66,641	5,609,795	2,308,277		Gross Tax
13	3,571,323	583,261		2,894,004		46,077	952,019	80,139,925	33,065,033		Gross Sales
											Leakesv
								9	9		Number of Taxpayers
								123,647	98,193		Gross Tax
								1,766,382	1,402,755		Gross Sales
											Learn
											Number of Taxpayers
											Gross Tax
											Gross Sales
											Lela
							18	25	12		Number of Taxpayers
							1,000		141,901		Gross Tax
							14,281	3,654,938	2,150,995		Gross Sales
							14,201	3,034,930	2,100,000		Le
											Number of Taxpayers
											Gross Tax
											Gross Sales
									_		Lexing
								17	7		Number of Taxpayers
								149,383	32,782		Gross Tax
								2,134,040	468,311		Gross Sales
											Libe
								6			Number of Taxpayers
								101,963			Gross Tax
								1,456,614			Gross Sales
											Long Bea
	20	9		8			25	70	30		Number of Taxpayers
	187,657	4,245		609,715			1,002	1,631,760	379,669		Gross Tax
	2,680,817	60,644		8,710,212			14,319	23,310,860	5,430,614		Gross Sales
											Lo
											Number of Taxpayers
											Gross Tax
											Gross Sales
											Lou
											Number of Taxpayers
											Gross Tax
											Gross Sales
	-	_									Louisy
	4	5						35	23		Number of Taxpayers
	102,169	7,741						1,211,772	462,020		Gross Tax
	1,616,119	110,587						17,311,024	6,600,291		Gross Sales
											Luced
	4					4		43	16		Number of Taxpayers
	96,276					0		1,387,511	291,317		Gross Tax
			1			0		19,821,583	4,161,675		Gross Sales

		Agriculture,	Mining,								
	Total for	Forestry, Fishing,	Quarrying,	Utilities	Construction	Manufac	turing W	holesale Trade	Retail Trade	Transportation &	Information
	City	and Hunting	Oil & Gas Extraction							Warehousing	
Lula											
Number of Taxpayers	8										
Gross Tax	26,080										
Gross Sales	373,958										
Lumberton											
Number of Taxpayers	38								21		
Gross Tax	885,892								577,202		
Gross Sales	12,677,919								8,266,376		
Lyon											
Number of Taxpayers	12								8		
Gross Tax	129,439								62,758		
Gross Sales	1,857,622								896,546		
Maben	1,001,022								000,010		
Number of Taxpayers	24				4				14		
Gross Tax	480,553				27,910				338,028		
Gross Sales	6,978,043				398,719	,			4,896,559		
Macon											
Number of Taxpayers	121						11		62		
Gross Tax	2,918,359						30,199		2,104,149		
Gross Sales	42,466,766					5	95,322		30,337,324		
Madison											
Number of Taxpayers	765				83	3	36	65	325		!
Gross Tax	50,624,006				662,842	2 4	62,229	231,245	38,919,109		3,075,68
Gross Sales	730,090,652				10,442,423	8,2	92,620	3,439,216	559,737,697		43,938,33
Magee											
Number of Taxpayers	245				7	7	6	15	130		
Gross Tax	11,595,607				53,554		12,307	675,175			
Gross Sales	170,394,469				765,062		75,809	12,808,769	114,132,544		
Magnolia	,,					-	,	,,	,,		
Number of Taxpayers	76								39		
Gross Tax	2,114,683								1,047,490		
Gross Sales	40,734,871								15,115,360		
Mantachie											
Number of Taxpayers	46								22		
Gross Tax	1,213,415								911,338		
Gross Sales	17,785,290								13,023,804		
Mantee											
Number of Taxpayers	6										
Gross Tax	148,989										
Gross Sales	2,141,449										
Marietta											
Number of Taxpayers	9								5		
Gross Tax	266,205								189,174		
Gross Sales	3,843,632								2,702,489		
Marion									,		
Number of Taxpayers	54							4	26		
Gross Tax	1,188,350							59,169	667,881		
Gross Tax Gross Sales											
_	17,492,184							883,501	10,014,030		
Marks											
Number of Taxpayers	77								46		
Gross Tax	1,020,448								659,885		
Gross Sales	15,131,635								9,957,846		
Mathiston											
Number of Taxpayers	32								12		
Gross Tax	996,106								594,290		
Gross Sales	14,320,152								8,492,081		
Mayersville											
Number of Taxpayers	4										
Gross Tax	40,465										
l .	591,378				1						

	Real Estate,	Professional,	Management of	Administrative Support,		Health Care &	Arts,				
Finance &	Rental &	Scientific, &	Companies &		Educational			Accommodations	Other	Public	
nsurance		Technical Services		& Remediation Services		Assistance		& Food Services		Administration	
											L
											Number of Taxpayers
											Gross Tax
											Gross Sales
											Lumbe
								7	4		Number of Taxpayers
								75,510	11,545		Gross Tax
								1,078,716	164,922		Gross Sales
											L
											Number of Taxpayers
											Gross Tax
											Gross Sales
											Ma
											Number of Taxpayers
											Gross Tax
											Gross Sales
											Ma
								23	11		Number of Taxpayers
								306,132	146,721		Gross Tax
								4,373,312	2,258,665		Gross Sales
											Mad
	9	46		22	6	13	3 19	85	37		Number of Taxpayers
	42,224	442,169		154,434	0	188	127,442	5,473,502	293,536		Gross Tax
	603,203	6,316,705		2,206,197	0	2,691	1,820,606	78,192,879	4,193,366		Gross Sales
											Ma
4	5			4				45	22		Number of Taxpayers
0	165,602			16,559				1,808,736	170,758		Gross Tax
3				236,555				25,839,088	2,440,985		Gross Sales
·	2,000,112			200,000				20,000,000	2,110,000		Magr
								5 14	6		Number of Taxpayers
							(14,204		Gross Tax
							(3,725,857	205,551		Gross Sales
											Manta
								9			Number of Taxpayers
								136,926			Gross Tax
								1,956,092			Gross Sales
											Ma
											Number of Taxpayers
											Gross Tax
											Gross Sales
											Mar
											Number of Taxpayers
											Gross Tax
											Gross Sales
											Ma
								8	8		Number of Taxpayers
								74,164	192,348		Gross Tax
											Gross Tax Gross Sales
								1,059,492	2,747,830		
											N
								18	7		Number of Taxpayers
								165,816	10,793		Gross Tax
								2,368,805	154,189		Gross Sales
											Math
								6	4		Number of Taxpayers
								81,121	30,603		Gross Tax
								1,158,872	437,179		Gross Sales
								,,-12	2.,0		Mayers
											Number of Taxpayers
											Gross Tax
											Gross Sales

		Agriculture,	Mining,							
	Total for	Forestry, Fishing,	Quarrying,	Utilities	Construction	Manufacturing	Wholesale Trade	Retail Trade	Transportation &	Information
	City	and Hunting	Oil & Gas Extraction						Warehousing	
McComb	,									
Number of Taxpayers	578			4	21	13	21	313		
Gross Tax	31,663,351			639,550	200,241	141,131	1,349,959	22,592,175		1,122,46
Gross Sales	475,124,618			9,510,369	2,860,588	2,016,155	22,763,946	341,681,013		16,035,25
McCool										
Number of Taxpayers	4									
Gross Tax	42,455									
Gross Sales	607,248									
McLain										
Number of Taxpayers	8							6		
Gross Tax	244,278							213,854		
Gross Sales	3,489,822							3,055,053		
Meadville										
Number of Taxpayers	35							19		
Gross Tax	723,981							498,929		
Gross Sales	10,419,541							7,146,499		
Mendenhall	, ,							,,,,,,,,,,,,,,,,,,,,,,,,,,,,,,,,,,,,,,,		
Number of Taxpayers	141				11	5	5	74		
Gross Tax	3,373,461				45,949		140,947			
Gross Sales	51,749,053				656,415			35,909,071		
Meridian	31,148,033				000,415	328,108	4,133,341	33,909,071		
	4.450			8	70	58	87	677	9	1
Number of Taxpayers	1,456									
Gross Tax	78,208,331			2,019,109				50,373,720		2,364,06
Gross Sales	1,180,436,819			28,984,017	12,524,601	17,111,332	86,045,226	769,513,202	2,058,368	33,772,39
Merigold										
Number of Taxpayers	9									
Gross Tax	462,662									
Gross Sales	6,621,309									
Metcalfe										
Number of Taxpayers	8									
Gross Tax	62,851									
Gross Sales	920,014									
Mississippi Gulf Coast CC										
Number of Taxpayers										
Gross Tax										
Gross Sales										
Mississippi State University										
Number of Taxpayers	21									
Gross Tax	2,505,778									
Gross Sales	35,796,825									
MS Valley State University										
Number of Taxpayers										
Gross Tax										
Gross Sales										
Mize										
Number of Taxpayers	20							7		
Gross Tax	619,494							277,724		
Gross Sales	9,000,869							4,113,158		
Monticello										
Number of Taxpayers	108				4	6		56		
Gross Tax	2,549,640				9,840	18,605		1,695,472		
Gross Sales	36,705,617				140,572	360,799		24,344,809		
Montrose										
Number of Taxpayers										
Gross Tax										
Gross Sales										
Moorhead										
	31						5	15		
Number of Taxpayers										
Number of Taxpayers Gross Tax	489,500						23,167	341,596		

			T	At	1114-0		A d1-1-44' 0 :	M	Daniforni i	De-LECT.	
				Arts,	Health Care &		Administrative Support,		Professional,	Real Estate,	
	Public	Other	Accommodations		Social	Educational	· ·	Companies &	Scientific, &	Rental &	Finance &
McC	Administration	Services /	& Food Services	& Recreation	Assistance	Services	& Remediation Services	Enterprises	Technical Services	Leasing	nsurance
Number of Taxpayers		52	96	17	8		7		4	12	4
Gross Tax		791,971		26,229	0		125,779		28,620	226,366	12,710
Gross Sales		11,316,493		374,704	0		1,796,839		408,851	3,233,799	181,566
Mc		11,510,495	02,343,037	374,704	O		1,730,033		400,031	3,233,788	101,500
Number of Taxpayers											
Gross Tax											
Gross Sales											
Mo											
Number of Taxpayers											
Gross Tax											
Gross Sales											
Mead											
Number of Taxpayers			4								
Gross Tax			28,627								
Gross Sales			408,956								
Mende											
Number of Taxpayers		13	23								
Gross Tax		98,352	315,656								
Gross Sales		1,405,032	4,509,373								
Meri											
Number of Taxpayers		118	225	59	31	7	23		26	29	14
Gross Tax		2,628,282	11,408,098	86,480	15,297	0	386,162		192,224	997,759	2,954
Gross Sales		37,576,868	162,972,831	1,235,425	218,526	0	5,516,603		2,746,062	19,834,773	42,194
Meri											
Number of Taxpayers											
Gross Tax											
Gross Sales											
Met											
Number of Taxpayers											
Gross Tax											
Gross Sales											
Mississippi Gulf Coas											
Number of Taxpayers											
Gross Tax											
Gross Sales											
Mississippi State Unive											
Number of Taxpayers						13					
Gross Tax						785					
Gross Sales						11,218					
MS Valley State Unive						,2.10					
Number of Taxpayers											
Gross Tax											
Gross Tax Gross Sales											
North an of Townson			_								
Number of Taxpayers			5								
Gross Tax			70,037								
Gross Sales			1,000,528								
Monti											
Number of Taxpayers		12	17								
Gross Tax		57,356	403,241								
Gross Sales		819,375	5,760,581								
Mont											
Number of Taxpayers											
Gross Tax											
Gross Sales											
Moort											
1110011											
Number of Taxpayers			8								
			8 46,240								

		Agriculture,	Mining,							
	Total for	Forestry, Fishing,	Quarrying,	Utilities	Construction	Manufacturing	Wholesale Trade	Retail Trade	Transportation &	Information
	City	and Hunting	Oil & Gas Extraction						Warehousing	
Morgan City										
Number of Taxpayers										
Gross Tax										
Gross Sales										
Morton										
Number of Taxpayers	109				7	4	4	61		
Gross Tax	2,484,174				43,682		11,889			
Gross Sales	38,635,587				624,035	3,394,581	169,848	23,571,831		
Moss Point										
Number of Taxpayers	362				23		25			
Gross Tax	11,312,306				265,388		1,350,143			
Gross Sales	173,865,439				3,791,258	502,538	20,790,997	91,596,341		
Mound Bayou										
Number of Taxpayers	20							12		
Gross Tax	246,718							91,204		
Gross Sales	3,540,330							1,306,951		
Mt. Olive										
Number of Taxpayers	35						5	16		
Gross Tax	536,740						14,309	353,848		
Gross Sales	7,842,791						204,407	5,208,390		
Myrtle	** ***							.,,		
Number of Taxpayers	14							7		
Gross Tax	272,084							181,694		
Gross Sales										
	3,965,178							2,606,380		
Natchez										
Number of Taxpayers	940		26		28		41			
Gross Tax	29,234,439		184,522		203,319		1,400,153			
Gross Sales	442,932,127		2,636,030		2,923,214	5,392,563	21,095,135	284,708,871	67,965	22,230,39
Nettleton										
Number of Taxpayers	79					10		37		
Gross Tax	1,925,217					25,740		1,153,361		
Gross Sales	31,640,871					367,717		16,510,150		
New Albany										
Number of Taxpayers	401				20	14	20	201		
Gross Tax	18,574,299				293,493	108,621	1,033,598	12,819,293		
Gross Sales	277,551,707				4,192,760	3,102,730	15,335,926	191,298,163		
New Augusta										
Number of Taxpayers	12							7		
Gross Tax	648,233							496,208		
Gross Sales	9,541,592							7,369,791		
New Hebron	J,J41,J32							1,303,191		
Number of Taxpayers	17							10		
Gross Tax	423,795							315,506		
Gross Sales	6,060,434							4,507,229		
Newton										
Number of Taxpayers	142				4	10	4	83		
Gross Tax	5,220,669				13,328	33,388	1,300	3,917,737		
Gross Sales	76,075,179				191,165	476,977	18,573	56,880,540		
North Carrollton										
Number of Taxpayers	22							12		
Gross Tax	213,895							139,362		
Gross Sales	3,132,748							1,990,888		
Noxapater										
Number of Taxpayers	16							12		
Gross Tax	470,100							358,524		
Gross Sales	7,642,802							5,121,765		
Oakland										
Number of Taxpayers	24							12		
Gross Tax	429,184							337,213		
Gross Sales	6,149,539							4,834,074		

itate, Professional, Il & Scientific, & ing Technical Servic	Companies &	f Administrative Support, Waste Management, & Remediation Services	Educational Services	Health Care & Social Assistance		Accommodations & Food Services	Other Services	Public Administration	Morgan Ci Number of Taxpayers
	1	=							
•									
									Number of Taxpayers
									Gross Tax
									Gross Sales
									Morte
						16	13		Number of Taxpayers
						394,827	34,978		Gross Tax
						5,640,389	499,689		Gross Sales
									Moss Po
	9				12	2 75	33		Number of Taxpayers
7,2					8,932		355,615		Gross Tax
103,2					127,602		5,080,215		Gross Sales
100,2					.27,002	01,100,077	0,000,210		Mound Bay
									Number of Taxpayers
									Gross Tax
									Gross Sales
									Mt. OI
									Number of Taxpayers
									Gross Tax
						627,386			Gross Sales
									Myr
									Number of Taxpayers
									Gross Tax
									Gross Sales
									Natch
13	7	19	14	1.	1 72	2 218	74	4	Number of Taxpayers
02,561 50,4	49	126,226	0		0 218,104	4,844,721	614,579	53,040	Gross Tax
05,273 720,7	06	1,803,229	0		0 3,115,765	69,210,293	8,952,807	757,709	Gross Sales
									Nettlet
						11	13		Number of Taxpayers
						226,628	92,843		Gross Tax
									Gross Sales
									New Alba
6	9				5 14	62	31		Number of Taxpayers
									Gross Tax
									Gross Sales
7 00,2					0 01,010	00,007,200	0,200,100		New Augus
									Number of Taxpayers
									Gross Tax
									Gross Sales
									New Hebi
									Number of Taxpayers
									Gross Tax
									Gross Sales
									New
	4					18	14		Number of Taxpayers
3,1	04					658,562	138,004		Gross Tax
44,3	46					9,408,029	1,971,483		Gross Sales
									North Carroll
							4		Number of Taxpayers
							42,857		Gross Tax
							684,439		Gross Sales
									Noxapa
									Number of Taxpayers
									Gross Tax
									Gross Sales
									Oakla
						5			Number of Taxpayers
	1			1		اد			radiliber of Taxpayers
						37,390			Gross Tax
)	6 89,052 805,185 50,44 720,70 6 89,052 52,80 755,22	6 9 89,052 52,866 305,185 755,226	6 9 89,052 52,866 305,185 755,226	102,561 50,449 126,226 0 105,273 720,706 1,803,229 0 6 9 89,052 52,866 305,185 755,226	102,561 50,449 126,226 0 105,273 720,706 1,803,229 0 6 9 89,052 52,866 305,185 755,226	102,561 50,449 126,226 0 0 218,104 105,273 720,706 1,803,229 0 0 3,115,765 6 9 89,052 52,866 0 6,392 305,185 755,226 0 91,310	102,561 50,449 126,226 0 0 218,104 4,844,721 105,273 720,706 1,803,229 0 0 3,115,765 69,210,293 11 11 226,628 3,237,549 6 9 5 14 62 89,052 52,866 0 0 6,392 2,729,105 105,185 755,226 0 91,310 38,987,208 18 3,104 4,346 18 658,562 9,408,029	13 7 19 14 11 72 218 74 102,561 50,449 126,226 0 0 218,104 4,844,721 614,579 105,273 720,706 1,803,229 0 0 3,115,765 69,210,293 8,952,807 11 13 226,628 92,843 3,237,549 1,326,331 6 9 5 14 62 31 89,052 52,866 0 6,392 2,729,105 437,555 105,185 765,226 0 91,310 38,987,208 6,250,783	13 7 19 14 11 72 218 74 4 102.561 50.440 126.226 0 0 218.104 4.844.721 614.579 53.040 105.273 720.706 1,803.229 0 0 3,115,765 69,210.293 6.892.807 757,709 11 13 226.626 92.433 3.237.549 1,326.331 6 9 5 14 62 31 9.80.052 52.868 0 6.392 2,720.105 437.555 0 91.310 38.987.208 6.250.733 4 3.104 4 3.104 4 4.346 4 4.346 4 4.2.657 684.439

		Agriculture,	Mining,							
	Total for City	Forestry, Fishing, and Hunting	Quarrying, Oil & Gas Extraction	Utilities	Construction	Manufacturing	Wholesale Trade	Retail Trade	Transportation & Warehousing	Information
Ocean Springs	,									
Number of Taxpayers	862				48	29	37	314	4	,
Gross Tax	27,691,188				354,232	315,170	465,525	17,917,696	33,320	1,829,34
Gross Sales	399,111,947				5,060,454		6,650,360	259,444,199		26,133,42
Okolona										
Number of Taxpayers	76					4		49		
Gross Tax	1,527,149					1,522		1,163,529		
Gross Sales	22,277,966					21,743		16,739,587		
Olive Branch	,,					,,				
Number of Taxpayers	1,020				81	84	120	393	10	
Gross Tax	66,994,065				1,141,100		4,326,211	42,793,150		2,664,81
Gross Sales	987,749,109				16,301,429		65,946,766	637,283,036		38,068,82
	907,749,109				10,301,429	12,130,773	05,940,700	037,283,030	032,000	30,000,02
Osyka	40									
Number of Taxpayers	18							10		
Gross Tax	294,460							174,197		
Gross Sales	4,212,378							2,488,522		
Oxford										
Number of Taxpayers	969				61		34	421		14
Gross Tax	59,226,002				371,414	238,180	991,138	37,360,693		4,127,389
Gross Sales	870,064,099				5,352,316	3,407,589	15,461,648	556,348,584		58,962,70
Pace										
Number of Taxpayers	5									
Gross Tax	31,587									
Gross Sales	453,034									
Pachuta										
Number of Taxpayers	14							9		
Gross Tax	122,647							66,370		
Gross Sales	1,752,115							948,136		
Paden	1,7 02,1 10							0.10,100		
Number of Taxpayers										
Gross Tax										
Gross Sales										
Pascagoula	200				45	10	10			
Number of Taxpayers	692				45		40			;
Gross Tax	29,949,361				269,761		716,193			1,526,274
Gross Sales	447,895,350				3,906,376	5,736,798	10,362,911	308,788,323		21,803,912
Pass Christian										
Number of Taxpayers	206				20	12	10	56		
Gross Tax	12,593,692				175,322	165,560	50,028	10,773,231		
Gross Sales	180,865,796				3,419,850	2,365,137	714,681	153,943,879		
Paulding										
Number of Taxpayers										
Gross Tax										
Gross Sales										
Pearl										
Number of Taxpayers	928				58	59	101	424	7	
Gross Tax	60,306,817				1,051,905	1,206,738	4,465,590	39,857,885	76,870	
Gross Sales	887,143,497				15,027,211	17,492,827	70,951,023	585,015,976	1,098,146	
Pelahatchie	• 1									
Number of Taxpayers	59				5		7	32		
Gross Tax	1,951,558				151,850		168,667	1,153,183		
Gross Sales	29,914,886				2,169,287		2,409,529	18,439,314		
	20,014,000				2,103,207		2,703,323	10,438,314		
Petal	244									
Number of Taxpayers	344				18		28			
Gross Tax	14,027,202				238,306		249,185			907,22
Gross Sales	201,655,194				3,406,263	1,110,217	3,632,311	145,134,616		12,960,39
Philadelphia										
Number of Taxpayers	409				24	16	24	221		
Gross Tax	23,459,132				537,603	200,205	1,644,020	16,499,463		

	Real Estate,	Professional,	Management of Administrative Support,		Health Care &	Arts,				
Finance &	Rental &	Scientific, &	Companies & Waste Management,	Educational	Social	Entertainment,	Accommodations	Other	Public	
Insurance	Leasing	Technical Services	Enterprises & Remediation Services	Services	Assistance	& Recreation	& Food Services	Services	Administration	
										Ocean Spring
	33		14		12		184	65		Number of Taxpayers
	181,501	51,265	126,989		653		5,158,094	606,296		Gross Tax
	2,592,876	732,355	1,814,128		9,331	756,701	73,687,053	8,661,374		Gross Sales
							9	,		Okolon
							9	20,000		Number of Taxpayers
							94,534	22,826		Gross Tax Gross Sales
							1,350,480	326,086		Olive Brand
5	26	18	22	4	6	16	152	71		Number of Taxpayers
4,898	1,187,932		231,935				9,194,175	1,936,721		Gross Tax
69,965	17,014,404	689,703					131,345,356	27,673,333		Gross Sales
00,000	,,	000,700	5,5.6,552			1,001,011	101,010,000	27,070,000		Osyl
								4		Number of Taxpayers
								26,927		Gross Tax
								384,677		Gross Sales
								001,011		Oxfo
6	24	44	18	5	11	34	208	55		Number of Taxpayers
5,609	95,011	423,832					12,087,128	1,680,044		Gross Tax
80,130	1,357,300	6,054,741	4,719,460				172,673,251	24,000,627		Gross Sales
	,,	.,,	, ,,,,,			-,,	,,,,,,	,,,,,,		Pac
										Number of Taxpayers
										Gross Tax
										Gross Sales
										Pachu
										Number of Taxpayers
										Gross Tax
										Gross Sales
										Pade
										Number of Taxpayers
										Gross Tax
										Gross Sales
										Pascagou
8	20	8	7		4	37	108	60		Number of Taxpayers
57,882	253,959	9,404	278,351		0	146,119	3,965,547	1,043,174		Gross Tax
826,888	3,627,982	134,349	3,976,446		0	2,087,414	56,650,673	14,902,484		Gross Sales
										Pass Christia
	11	4	5	4		24	35	12	9	Number of Taxpayers
	13,487	2,834	4,063	0		82,914	648,634	164,457	0	Gross Tax
	192,671	40,482	58,046	0		1,184,492	9,266,196	2,349,381	0	Gross Sales
										Pauldir
										Number of Taxpayers
										Gross Tax
										Gross Sales
										Pea
7	26	16	21		6	14	107	72		Number of Taxpayers
155,187	884,732	34,613	1,062,569		0	176,990	6,148,436	2,317,203		Gross Tax
2,216,959	12,639,712	494,476	15,234,463		0	2,528,429	87,834,805	33,378,738		Gross Sales
										Pelahatch
							5			Number of Taxpayers
							117,542			Gross Tax
							1,679,173			Gross Sales
										Pe
		11	5			9	39	37		Number of Taxpayers
		146,584	18,438			18,432	1,720,597	345,777		Gross Tax
		2,098,899				263,320	24,579,957	4,946,832		Gross Sales
						,	,	,		Philadelph
4	8	5	4		5		62	30		Number of Taxpayers
			10,942		0		2,399,688	461,107		
130,797	257,203	20,240	10,542		0		2,399,000	401,107		Gross Tax

		Agriculture,	Mining,							
	Total for	Forestry, Fishing,	Quarrying,	Utilities	Construction	Manufacturing	Wholesale Trade	Retail Trade	Transportation &	Information
	City	and Hunting	Oil & Gas Extraction						Warehousing	
Picayune	•									
Number of Taxpayers	558				24	29	48	270		
Gross Tax	31,701,863				70,609	110,215	928,207	24,370,386		1,016,22
Gross Sales	469,347,710				1,008,704		15,202,900	362,272,635		14,517,50
Pickens										
Number of Taxpayers	25							18		
Gross Tax	386,039							271,323		
Gross Sales	5,535,659							3,876,048		
Pittsboro	2,222,222							,,,,,,,,,,		
Number of Taxpayers	7							4		
Gross Tax	117,364							63,899		
Gross Sales	1,676,815							912,846		
	1,070,013							912,040		
Plantersville	40									
Number of Taxpayers	18							11		
Gross Tax	338,271							174,921		
Gross Sales	4,954,923							2,529,433		
Polkville										
Number of Taxpayers										
Gross Tax										
Gross Sales										
Pontotoc										
Number of Taxpayers	325				8	23	17	176		
Gross Tax	13,277,733				67,915	110,968	460,249	9,802,460		
Gross Sales	199,983,234				970,308	1,585,258	13,571,533	142,394,217		
Pope										
Number of Taxpayers	11							6		
Gross Tax	235,790							152,123		
Gross Sales	3,370,769							2,173,187		
Poplarville										
Number of Taxpayers	167				8	6	11	89		
Gross Tax	4,231,008				35,123		567,209	2,466,744		
Gross Sales	71,883,766				501,762		19,407,552	35,375,338		
Port Gibson										
Number of Taxpayers	81					5		36		
Gross Tax	1,759,197					1,243		1,160,458		
Gross Sales	25,196,051					17,758		16,595,991		
Potts Camp	23, 190,031					17,730		10,595,991		
	25							40		
Number of Taxpayers	25							16		
Gross Tax	449,405							317,591		
Gross Sales	6,487,349							4,557,033		
Prentiss										
Number of Taxpayers	97							54		
Gross Tax	2,093,035							1,565,207		
Gross Sales	30,345,717							22,743,559		
Puckett										
Number of Taxpayers	22							18		
Gross Tax	625,978							480,470		
Gross Sales	9,746,536							7,471,717		
Purvis										
Number of Taxpayers	123				8	6		65		
Gross Tax	5,032,752				212,392	61,944		3,419,092		
Gross Sales	78,266,623				3,034,177	884,919		54,906,501		
Quitman										
Number of Taxpayers	102					5	5	61		
Gross Tax	2,971,291					85,464	31,029	1,993,138		
Gross Sales	43,056,336					1,220,916	511,848			
					1		,			
Raleigh	47				6	i		25		
	47 1,043,659				6 48,136			25 674,283		

		011		Arts,	Health Care &		Administrative Support,		Professional,	Real Estate,	
	Public	Other	Accommodations		Social	Educational	.	Companies &	Scientific, &	Rental &	inance &
Pica	Administration	Services A	& Food Services	& Recreation	Assistance	Services	& Remediation Services	Enterprises	Technical Services	Leasing	nsurance
Number of Taxpayers		47	83	9	7		4		5	6	9
Gross Tax		905,825					88,430		33,878	151,232	39,439
Gross Sales		12,940,355			0		1,263,292		483,973	2,160,462	563,415
Pic		12,340,555	40,203,312	310,741			1,200,232		400,973	2,100,402	303,413
Number of Taxpayers			4								
Gross Tax			6,098								
Gross Sales			87,109								
Pitts											
Number of Taxpayers											
Gross Tax											
Gross Sales											
Planter											
Number of Taxpayers											
Gross Tax											
Gross Sales											
Pol											
Number of Taxpayers											
Gross Tax											
Gross Sales											
Pon											
Number of Taxpayers		36	44	4					4	5	
Gross Tax		364,871		7,439					3,988	65,882	
Gross Sales		5,286,267		106,272					56,967	941,165	
1		0,200,201	22,001,010	.00,2.2					00,007	011,100	
Number of Taxpayers											
Gross Tax											
Gross Sales											
Popla		_									
Number of Taxpayers		7	32								
Gross Tax		49,117	660,300								
Gross Sales		701,677	9,432,854								
Port Gi											
Number of Taxpayers		4	22								
Gross Tax		54,675	218,635								
Gross Sales		781,070	3,123,352								
Potts C											
Number of Taxpayers											
Gross Tax											
Gross Sales											
Pre											
Number of Taxpayers		11	20								
Gross Tax		32,994	224,179								
Gross Sales		471,338	3,202,563								
Pu											
Number of Taxpayers											
Gross Tax											
Gross Sales											
P. Number of Toynover		_	2.								
Number of Taxpayers		8	21								
Gross Tax		222,484	642,249								
Gross Sales		3,191,471	9,174,984								
Qui											
Number of Taxpayers		10	14								
Gross Tax		97,257	441,015								
Gross Sales		1,389,381	6,300,216								
Ra											
Number of Taxpayers			5								
Gross Tax			75,044								

		Agriculture,	Mining,							
	Total for	Forestry, Fishing,	Quarrying,	Utilities	Construction	Manufacturing	Wholesale Trade	Retail Trade	Transportation &	Information
	City	and Hunting	Oil & Gas Extraction						Warehousing	
Raymond										
Number of Taxpayers	35							20		
Gross Tax	1,246,000							704,832		
Gross Sales	17,981,851							10,076,476		
Renova										
Number of Taxpayers	14							5		
Gross Tax	277,468							157,208		
Gross Sales	4,028,925							2,245,822		
Richland										
Number of Taxpayers	328				30					
Gross Tax	34,950,677				965,269					
Gross Sales	527,771,924				13,789,923	12,337,945	193,856,217	186,627,634		
Richton										
Number of Taxpayers	57					5	4	32		
Gross Tax	1,782,991					18,185	9,218	1,258,229		
Gross Sales	25,726,241					259,780	131,687	18,216,916		
Ridgeland										
Number of Taxpayers	1,430		10		92	. 61	124	679		2
Gross Tax	75,694,600		687,404		1,434,305			42,893,490		2,468,72
Gross Sales	1,124,501,967		9,820,055		20,498,576			653,533,894		35,267,46
Rienzi	.,.24,001,007		3,020,033		20,700,070	11,710,133	70,702,001	300,000,094		55,207,40
Number of Taxpayers	13							8		
Gross Tax	248,786							138,018		
Gross Sales	3,555,110							1,971,691		
Ripley										
Number of Taxpayers	267				11	12	14	161		
Gross Tax	7,901,667				115,312	9,520	172,601	5,765,258		
Gross Sales	120,528,897				1,651,462	135,998	3,867,484	88,514,326		
Rolling Fork										
Number of Taxpayers	65						6	31		
Gross Tax	1,967,850						309,009	1,241,325		
Gross Sales	40,957,621						16,772,179	18,011,025		
Rosedale										
Number of Taxpayers	35							15		
Gross Tax	626,165							484,912		
Gross Sales	9,179,509							7,031,000		
Roxie	0,110,000							7,001,000		
Number of Taxpayers	8							5		
Gross Tax	101,563							23,524		
Gross Sales	1,453,565							337,102		
Ruleville										
Number of Taxpayers	56							33		
Gross Tax	1,244,942							793,480		
Gross Sales	18,254,034							11,763,892		
Sallis										
Number of Taxpayers	6									
Gross Tax	101,390									
Gross Sales	1,449,332									
Saltillo										
Number of Taxpayers	143				13	7	11	70		
Gross Tax	5,366,793				22,854			3,337,826		
Gross Sales	87,700,070				326,483					
Sandersville	2. ,. 30,0.0				323, .00	2,230,100	2,202,200	2 ,,30 ,,. 17		
	20		E							
Number of Taxpayers	28		5					4 042 047		
Gross Tax	1,289,463		80,246					1,043,247		
Gross Sales	18,460,450		1,146,365					14,903,529		
Sardis										
Number of Taxpayers	78						4	38		
Gross Tax	1,615,196						19,133	1,003,396		
Gross Sales	23,644,951				1		273,331	14,870,158		

	Real Estate,	Professional,	Management of	Administrative Support,		Health Care &	Arts,				
Finance &	Rental &	Scientific, &	Companies &		Educational	Social		Accommodations	Other	Public	
Insurance	Leasing	Technical Services	Enterprises	& Remediation Services		Assistance		& Food Services	Services	Administration	
											Raymor
								7			Number of Taxpayers
								262,856			Gross Tax
								3,755,090			Gross Sales
											Renov
											Number of Taxpayers
											Gross Tax
											Gross Sales
											Richlar
	7			8				35	33		Number of Taxpayers
	1,066,118			652,494				1,721,626	3,569,138		Gross Tax
	18,234,369			9,321,349				24,594,663	51,030,416		Gross Sales
											Richte
								5			Number of Taxpayers
								112,711			Gross Tax
								1,610,164			Gross Sales
											Ridgela
8	20	40		28	6	17	17	192	108		Number of Taxpayers
3,001	4,070,531	409,230		757,023	0	17,121	136,551	11,830,240	3,392,092		Gross Tax
42,877	58,150,436	5,859,953		10,814,614	0	244,590	1,950,722	169,003,429	48,477,678		Gross Sales
											Rier
											Number of Taxpayers
											Gross Tax
											Gross Sales
											Ripl
				5			6	32	15		Number of Taxpayers
				6,022			7,014		251,504		Gross Tax
				86,025			100,198		3,595,105		Gross Sales
							,	,,	2,222,122		Rolling Fo
								12	6		Number of Taxpayers
								156,385	38,790		Gross Tax
								2,234,072	735,569		Gross Sales
								2,204,072	700,000		Roseda
								11			Number of Taxpayers
								27,678			Gross Tax
								395,394			Gross Sales
								393,394			Rox
											Number of Taxpayers Gross Tax
											Gross Tax Gross Sales
								40			Rulevi
								12			Number of Taxpayers
								100,468			Gross Tax
								1,435,251			Gross Sales
											Sal
											Number of Taxpayers
											Gross Tax
											Gross Sales
											Salt
	5						4		7		Number of Taxpayers
	367,720						426		102,314		Gross Tax
	5,569,894						6,088	5,925,388	1,461,630		Gross Sales
											Sandersv
								4			Number of Taxpayers
								31,900			Gross Tax
								455,715			Gross Sales
											Sare
								20	4		North and Tarran
							4	20			Number of Taxpayers
							30,499		6,860		Gross Tax

		Agriculture,	Mining,								
	Total for	Forestry, Fishing,	Quarrying,	Utilities	Construction	Manufa	cturing W	holesale Trade	Retail Trade	Transportation &	Information
	City	and Hunting	Oil & Gas Extraction				g			Warehousing	
Satartia	,										
Number of Taxpayers											
Gross Tax											
Gross Sales											
Schlater											
	7										
Number of Taxpayers	7								6		
Gross Tax	66,708								41,409		
Gross Sales	1,067,756								703,819		
Scooba											
Number of Taxpayers	14								7		
Gross Tax	395,263								309,524		
Gross Sales	5,665,813								4,421,778		
Sebastopol											
Number of Taxpayers	25								16		
Gross Tax	1,004,668								886,342		
Gross Sales	14,675,428								12,675,409		
Seminary											
Number of Taxpayers	34								23		
Gross Tax	832,103								648,958		
Gross Sales	11,894,669								9,270,828		
Senatobia	, ,								5,2,5,520		
Number of Taxpayers	284				11	1	14	20	141		
Gross Tax											
	12,984,527				40,460		146,555	879,585			
Gross Sales	189,254,722				577,993	3 2,	,093,647	12,587,643	129,257,430		
Shannon											
Number of Taxpayers	62						9	8			
Gross Tax	1,922,800						7,144	1,004,197	751,899		
Gross Sales	28,052,573						441,917	14,345,668	10,835,857		
Shaw											
Number of Taxpayers	37								23		
Gross Tax	396,003								273,132		
Gross Sales	6,051,415								4,290,364		
Shelby											
Number of Taxpayers	48							5	22		
Gross Tax	596,831							12,341	422,200		
Gross Sales	9,036,322							176,302	6,522,635		
Sherman											
Number of Taxpayers	27								14		
Gross Tax	2,256,110								693,984		
Gross Sales	36,249,971								10,655,047		
Shubuta	30,210,071								.0,000,047		
Number of Taxpayers	10								4		
Gross Tax	220,923								119,514		
Gross Sales	3,256,197								1,707,341		
Shuqualak											
Number of Taxpayers	19								9		
Gross Tax	111,571								57,525		
Gross Sales	1,728,029								938,309		
Sidon											
Number of Taxpayers											
Gross Tax											
Gross Sales											
Silver City											
Number of Taxpayers	4										
Gross Tax	25,052										
Gross Sales	358,727										
Silver Creek	550,727										
	40										
Number of Taxpayers	12								50.077		
Gross Tax	164,741								50,977		
Gross Sales	2,357,922		port Fiscal Voor 2019						728,243		70

	Real Estate,	Professional,	Management of	Administrative Suppor	t.	Health Care &	Arts,				
Finance &	Rental &	Scientific, &	Companies &	Waste Management,		Social		Accommodations	Other	Public	
Insurance		Technical Services		& Remediation Service		Assistance		& Food Services	Services	Administration	
											Sata
											Number of Taxpayers
											Gross Tax
											Gross Sales
											Schl
											Number of Taxpayers
											Gross Tax
											Gross Sales
											Sco
								4			Number of Taxpayers
								42,320			Gross Tax
								604,572			Gross Sales
								004,572			Sebast
											Number of Taxpayers
											Gross Tax
											Gross Sales
											Semi
											Number of Taxpayers
											Gross Tax
											Gross Sales
											Senat
	5				5		6	39	26	8	Number of Taxpayers
	107,041				0		4,606	1,755,180	417,197	. 0	Gross Tax
	1,529,158				0		65,795	25,073,994	5,960,178	0	Gross Sales
											Shar
								4	6	i	Number of Taxpayers
								3,220	14,878		Gross Tax
								45,998	212,550	ı	Gross Sales
											SI
								5			Number of Taxpayers
								4,360			Gross Tax
								62,291			Gross Sales
								02,231			Sh
								15			Number of Taxpayers
								15			
								15,580			Gross Tax
								222,578			Gross Sales
											Sher
								4			Number of Taxpayers
								86,975			Gross Tax
								1,242,499			Gross Sales
											Shu
											Number of Taxpayers
											Gross Tax
											Gross Sales
											Shuqu
								6			Number of Taxpayers
								4,824			Gross Tax
								68,911			Gross Sales
											S
											Number of Taxpayers
											Gross Tax
											Gross Tax Gross Sales
											Silver
											Number of Taxpayers
											Gross Tax
											Gross Sales
											Silver C
											Number of Taxpayers
											Gross Tax
											Gross Sales

		Agriculture,	Mining,							
	Total for	Forestry, Fishing,	Quarrying,	Utilities	Construction	Manufacturing \	Wholesale Trade	Retail Trade	Transportation &	Information
	City	and Hunting	Oil & Gas Extraction						Warehousing	
Slate Springs										
Number of Taxpayers										
Gross Tax										
Gross Sales										
Sledge										
Number of Taxpayers	8							5		
Gross Tax	93,112							63,812		
Gross Sales	1,333,302							911,601		
Smithville										
Number of Taxpayers	15							11		
Gross Tax	350,213							221,896		
Gross Sales	5,021,514							3,169,947		
Snow Lake Shores										
Number of Taxpayers										
Gross Tax										
Gross Sales										
Soso										
Number of Taxpayers	23				4			13		
Gross Tax	606,681				155,574			369,862		
Gross Sales	8,722,999				2,222,484			5,339,869		
Southaven										
Number of Taxpayers	1,414				75	67	161	657	8	14
Gross Tax	87,093,529				1,087,696	355,039	1,870,366	59,580,369	1,721	3,926,607
Gross Sales	1,283,563,742				15,538,512	5,107,407	31,045,000	884,622,586	24,589	56,094,384
Southwest Mississippi CC										
Number of Taxpayers										
Gross Tax										
Gross Sales										
Starkville										
	7.47				40	20	22	200		_
Number of Taxpayers	747				43		33	326		
Gross Tax	38,320,568				401,526		1,429,153	23,038,995		2,040,015
Gross Sales	554,800,486				5,736,092	6,608,071	20,496,192	335,503,240		29,143,078
State Line										
Number of Taxpayers	22							18		
Gross Tax	624,013							462,359		
Gross Sales	9,674,374							6,605,131		
Stonewall										
Number of Taxpayers	27							13		
Gross Tax	364,790							286,155		
Gross Sales	5,237,964							4,114,603		
Sturgis	0,201,004							7,117,003		
Number of Taxpayers	20							13		
Gross Tax	196,091							91,095		
Gross Sales	2,827,755							1,301,360		
Summit										
Number of Taxpayers	102				8	10		55		
Gross Tax	2,415,544				67,617	122,955		1,306,052		
Gross Sales	42,914,372				968,914	5,217,778		20,445,646		
Sumner										
Number of Taxpayers	16							11		
Gross Tax	226,963							72,844		
Gross Sales	7,820,885							1,040,624		
	7,020,000							1,040,024		
Sumrall					_					
Number of Taxpayers	77				5			44		
					210,508			2,213,123		
Gross Tax	3,069,952									
Gross Tax Gross Sales	3,069,952 44,135,871				3,007,260			31,851,843		
								31,851,843		
Gross Sales								31,851,843 11		
Gross Sales Sunflower	44,135,871									

		Arts,	re &	Не		Administrative Support,	Management of	Professional,	Real Estate,	
lations Other	Accommodation				Educational		Companies &	Scientific, &	Rental &	inance &
	& Food Service					& Remediation Services		Technical Services		nsurance
203	20	36	15	-	4	28		17	23	7
348,909 2,884,7	13,648,90	187,902	0)	0	827,038		72,311	396,987	67,837
984,411 41,211,2	194,984,41	2,684,310	0)	0	11,814,826		1,033,021	6,023,703	969,098
144	1/	13	13			18		23	15	5
		37,453	0			376,310		209,623		38,677
								2,994,609		
026,984 12,769,3	114,926,98	535,050	0			5,381,125		2,994,609	5,507,020	552,527
15,3										
219,1										
10	1									
39,950 156,7										
	1,999,28									
2,200,0	1,000,20									
10	1									
	238,17									
238,172 62,9				1						
	3,402,45									
	3,402,45									
	3,402,45									
	3,402,45									

		Agriculture,	Mining,							
	Total for	Forestry, Fishing,	Quarrying,	Utilities	Construction	Manufacturing W	holesale Trade	Retail Trade	Transportation &	Information
	City	and Hunting	Oil & Gas Extraction						Warehousing	
Sylvarena										
Number of Taxpayers										
Gross Tax										
Gross Sales										
Taylor										
Number of Taxpayers	13							5		
Gross Tax	148,268							55,593		
Gross Sales	2,118,120							794,186		
Taylorsville										
Number of Taxpayers	59					5		26		
Gross Tax	1,571,359					21,368		1,097,295		
Gross Sales	30,606,227					305,254		23,789,152		
Tchula										
Number of Taxpayers	32							18		
Gross Tax	391,526							292,694		
Gross Sales	5,712,823							4,253,326		
Terry										
Number of Taxpayers	59					7	9	25		
Gross Tax	2,083,096					3,710	403	1,667,300		
Gross Sales	35,723,185					53,002	5,761	29,766,730		
Thaxton										
Number of Taxpayers	10				4			4		
Gross Tax	231,802				23,207			146,390		
Gross Sales	3,312,147				331,532			2,091,287		
The Univ. of Mississippi										
Number of Taxpayers	24									
Gross Tax	2,049,016									
Gross Sales	29,271,663									
Tishomingo										
Number of Taxpayers	36							23		
Gross Tax	787,903							595,876		
Gross Sales	11,434,099							8,623,967		
Toccopola										
Number of Taxpayers	4									
Gross Tax	41,930									
Gross Sales	599,079									
Tremont										
Number of Taxpayers	11							5		
Gross Tax	78,678							27,302		
Gross Sales	1,174,266							398,742		
Tunica										
Number of Taxpayers	116				4			69		
Gross Tax	2,022,885				43,773			1,459,983		
Gross Sales	29,340,998				625,330			21,160,808		
	20,070,030				023,330			21,100,000		
Tupelo										
Number of Taxpayers	2,340				110		184	987		2
Gross Tax	122,297,577				1,501,786	1,602,865	6,274,804	81,111,847	7,402	7,820,51
Gross Sales	1,853,472,455				21,459,853	23,698,221	113,730,536	1,228,021,640	105,742	111,721,66
1										
Tutwiler								7		
	11				I .					
Tutwiler								158,776		
Tutwiler Number of Taxpayers Gross Tax	243,764							158,776 2.278,785		
Tutwiler Number of Taxpayers Gross Tax Gross Sales								158,776 2,278,785		
Tutwiler Number of Taxpayers Gross Tax Gross Sales Tylertown	243,764 3,498,789					_		2,278,785		
Tutwiler Number of Taxpayers Gross Tax Gross Sales Tylertown Number of Taxpayers	243,764 3,498,789 131					7	4	2,278,785 77		
Tutwiler Number of Taxpayers Gross Tax Gross Sales Tylertown	243,764 3,498,789					7 25,138	4 247,261	2,278,785		
Tutwiler Number of Taxpayers Gross Tax Gross Sales Tylertown Number of Taxpayers	243,764 3,498,789 131							2,278,785 77		
Tutwiler Number of Taxpayers Gross Tax Gross Sales Tylertown Number of Taxpayers Gross Tax	243,764 3,498,789 131 3,345,190					25,138	247,261	2,278,785 77 2,145,107		
Tutwiler Number of Taxpayers Gross Tax Gross Sales Tylertown Number of Taxpayers Gross Tax Gross Tax Gross Sales	243,764 3,498,789 131 3,345,190					25,138	247,261	2,278,785 77 2,145,107		
Tutwiler Number of Taxpayers Gross Tax Gross Sales Tylertown Number of Taxpayers Gross Tax Gross Sales Union	243,764 3,498,789 131 3,345,190 49,312,193					25,138 374,993	247,261 3,904,029	2,278,785 77 2,145,107 31,367,234		

	Real Estate,	Professional	Management of	Administrative Support		Health Care &	Arto				
Finance &	Rental &	Professional, Scientific, &	Companies &	Administrative Support, Waste Management,	Educational	Social	Arts,	Accommodations	Other	Public	
Insurance	Leasing	Technical Services	Enterprises	& Remediation Services		Assistance		& Food Services	Services	Administration	
	_										Sylvarer
											Number of Taxpayers
											Gross Tax
											Gross Sales
											Taylo
											Number of Taxpayers
											Gross Tax
											Gross Sales
											Taylorsvil
								8	6		Number of Taxpayers
								105,945	114,696		Gross Tax
								1,513,499	1,678,473		Gross Sales
											Tchu
								9			Number of Taxpayers
								20,415			Gross Tax
								291,648			Gross Sales
											Ter
								4	6		Number of Taxpayers
								8,798	65,000		Gross Tax
								125,680	928,566		Gross Sales
											Thaxto
											Number of Taxpayers
											Gross Tax
											Gross Sales
											The Univ. of Mississip
		20									Number of Taxpayers
		1,747,825									Gross Tax
		24,968,933									Gross Sales
											Tishoming
								5			Number of Taxpayers
								5,509			Gross Tax
								78,705			Gross Sales
								,			Тоссоро
											Number of Taxpayers
											Gross Tax
											Gross Sales
											Tremo
											Number of Taxpayers
											Gross Tax
											Gross Sales
											Tunio
								19	15		Number of Taxpayers
								292,473	15,643		Gross Tax
								4,178,184	267,615		Gross Sales
								7,170,104	201,010		Tupe
17	78	3 43		42	2 7	4	1 122	2 415	122		Number of Taxpayers
119,386	1,893,657			394,216					4,216,044		Gross Tax
1,883,453	30,677,156			5,631,656					63,023,060		Gross Sales
1,003,433	JU,011,130	2,001,011		5,031,050	, u	204,578	o 3,232,838	2 10,200,661	03,023,060		
											Tutwil
											Number of Taxpayers
											Gross Tax
											Gross Sales
											Tylertov
		4						18	7		Number of Taxpayers
		3,716						383,688	27,208		Gross Tax
		53,081						5,481,257	388,682		Gross Sales
											Unio
								7	5		Number of Taxpayers
								112,420	34,886		Gross Tax
								1,606,003	498,371		Gross Sales

Utica Number of Taxpayers	Total for City	Forestry, Fishing, and Hunting	Quarrying, Oil & Gas Extraction	Utilities	Construction	Manufacturing V	viiolesale frade	Retail Trade	Transportation & Warehousing	Information
Number of Taxpayers	City	and numing	Oli & Gas Extraction						wateriousing	
Number of Taxpayers										
	31							17		
Gross Tax	505,930							347,799		
Gross Sales	7,321,498							5,052,801		
Vaiden										
Number of Taxpayers	32							14		
Gross Tax	533,970							411,654		
Gross Sales	7,634,150							5,882,384		
Vardaman										
Number of Taxpayers	29							18		
Gross Tax	706,795							575,864		
Gross Sales	10,968,988							8,678,827		
Verona										
Number of Taxpayers	79				9	5	12	29		
Gross Tax	1,272,097				27,845		55,704	850,274		
Gross Sales	18,598,922				397,784	116,033	822,677	12,321,177		
	10,000,022				391,104	1 10,000	022,011	12,021,1//		
Vicksburg	000					4.5			_	
Number of Taxpayers	932				56		59	441	7	
Gross Tax	48,088,625				456,313		831,941	33,222,575		1,897,3
Gross Sales	719,801,719				6,518,750	4,820,893	19,019,947	499,402,624	289,157	27,105,5
Walls										
Number of Taxpayers	28				4			13		
Gross Tax	481,654				31,393			241,087		
Gross Sales	6,948,729				448,466			3,499,714		
Walnut										
Number of Taxpayers	41							23		
Gross Tax	1,246,460							956,005		
Gross Sales	17,907,929							13,717,058		
Walnut Grove										
Number of Taxpayers	21							14		
Gross Tax	323,519							211,097		
Gross Sales										
	5,197,972							3,591,929		
Walthall										
Number of Taxpayers										
Gross Tax										
Gross Sales										
Water Valley										
Number of Taxpayers	130				7	5	5	70		
Gross Tax	2,745,992				24,346	6,521	7,630	1,961,387		
Gross Sales	39,607,147				347,797	93,164	236,037	28,160,119		
Waveland										
Number of Taxpayers	241				31	17	10	94		
Gross Tax	18,732,955				94,218		107,317	16,673,538		
Gross Sales	272,114,179				1,345,965		1,533,107	242,423,768		
Waynesboro	-,, 0				1,210,000	.,,.	.,,	, .20,, 50		
Number of Taxpayers	305	4			11	12	23	168		
Gross Tax	11,047,158	122,520			100,582		218,690	7,393,782		
Gross Sales	166,021,267	2,537,084			1,436,890	1,312,633	5,392,593	110,273,192		
Webb										
Number of Taxpayers	22							13		
Gross Tax	451,569							320,437		
Gross Sales	8,099,963							5,103,319		
Weir										
Number of Taxpayers	10							8		
Gross Tax	212,697							156,535		
	3,048,928							2,236,219		
Gross Sales	-,0,020				1			_,0,10		
Gross Sales Wesson										
Wesson	40						6	22		
	48 816,520						6 4,323	22 572,202		

	Real Estate,	Professional,	Management of	Administrative Suppor	t,	Health Care &	Arts	5,				
inance &	Rental &	Scientific, &	Companies &	Waste Management,	Educational	Social	Entertain	nment, A	Accommodations	Other	Public	
nsurance	Leasing	Technical Services	Enterprises	& Remediation Service	s Services	Assistance	& Recre	ation 8	& Food Services	Services	Administration	
												Ut
									6			Number of Taxpayers
									24,789			Gross Tax
									354,133			Gross Sales
												Vaid
									11		1	Number of Taxpayers
									34,913	11,778		Gross Tax
									498,761	168,25	9	Gross Sales
									_			Vardam
									5			Number of Taxpayers
									37,417			Gross Tax
									534,528			Gross Sales
									0			Vero
									126.060		3	Number of Taxpayers Gross Tax
									126,069 1,800,987	37,20		Gross Sales
									1,000,967	531,56	2	Vicksbu
0	10	12			7		_	24	176	G	2	Number of Taxpayers
8 96,141	12 272,238	13 22,444		142,57	7		5 0 1	24 41,727	7,788,350	6: 1,339,11		Gross Tax
		320,629										Gross Sales
1,373,447	4,017,108	320,629		2,036,84	*1	'	0 2,0	24,667	111,262,482	19,130,15	2	Gross Sales Wa
									5			Number of Taxpayers
									10,248			Gross Tax
									146,400			Gross Sales
									140,400			Walr
									7			Number of Taxpayers
									120,135			Gross Tax
									1,716,210			Gross Sales
									1,710,210			Walnut Gro
									5			Number of Taxpayers
									22,503			Gross Tax
									321,472			Gross Sales
									321,472			Walth
												Number of Taxpayers
												Gross Tax
												Gross Sales
												Water Vall
									18	1:	2	Number of Taxpayers
									272,919	77,20		Gross Tax
									3,898,839	1,102,97		Gross Sales
												Wavela
	8							15	38	18	3	Number of Taxpayers
	113,880							3	1,009,727	201,84		Gross Tax
	1,809,254							40	14,424,664	2,883,47	7	Gross Sales
												Waynesbo
					5				37	28	3	Number of Taxpayers
				47,79	91				1,305,155	227,52	1	Gross Tax
				682,72	25				18,645,066	3,268,16)	Gross Sales
												We
												Number of Taxpayers
												Gross Tax
												Gross Sales
												W
												Number of Taxpayers
			I .									Gross Tax
												Gross Sales
												Gross Sales Wess
									8 46,826	25,43	3	

		Agriculture,	Mining,							
	Total for	Forestry, Fishing,	Quarrying,	Utilities	Construction	Manufacturing	Wholesale Trade	Retail Trade	Transportation &	Information
	City	and Hunting	Oil & Gas Extraction						Warehousing	
West										
Number of Taxpayers										
Gross Tax										
Gross Sales										
West Point										
Number of Taxpayers	303				20	18	16	137		
Gross Tax	13,222,660				174,242	96,917	1,425,569	7,975,981		
Gross Sales	195,767,589				2,497,767	1,384,535	20,390,043	119,978,269		
Wiggins										
Number of Taxpayers	212				14	11	7	95		
Gross Tax	10,574,067				106,023	89,899	158,579	7,891,881		
Gross Sales	162,064,319				1,514,616	2,406,936	3,930,700	120,717,791		
Winona										
Number of Taxpayers	166				11	11	5	76		
Gross Tax	5,267,059				56,113	134,968	265,442	3,259,584		
Gross Sales	79,523,629				801,608	1,928,121	7,004,273	47,477,727		
Winstonville										
Number of Taxpayers	6									
Gross Tax	29,517									
Gross Sales	422,708									
Woodland										
Number of Taxpayers	8							4		
Gross Tax	376,641							209,365		
Gross Sales	6,915,173							4,523,772		
Woodville										
Number of Taxpayers	82					4		43		
Gross Tax	1,792,190					10,355		1,218,651		
Gross Sales	27,235,713					147,928		17,811,547		
Yazoo City										
Number of Taxpayers	372	4			20	16	23	191	4	
Gross Tax	11,006,148	6,074			44,738	28,040	1,039,882	7,023,971	20,717	
Gross Sales	174,320,656	86,772			639,120	400,698	24,487,511	106,727,356	295,950	
Total For Cities										
Number of Taxpayers	56,064	115	161	258	2,974	2,444	4,165	25,969	275	390
Gross Tax	\$2,548,093,212	\$657,852	\$4,178,548	\$59,368,751	\$33,968,304	\$30,679,061	\$121,517,065	\$1,665,823,123	\$2,309,541	\$122,873,315
Gross Sales	\$38,280,066,784	\$11,358,967	\$59,954,208	\$896,461,783	\$491,040,123	\$480,053,902	\$2,138,896,665	\$25,122,303,491	\$33,834,181	\$1,755,334,08
Non City										
Number of Taxpayers	36,726	189	517	511	7,471	2,478	4,717	11,687	186	621
Gross Tax	\$716,202,585	\$767,303	\$6,935,259	\$18,756,822	\$177,563,832		\$105,728,071	\$202,931,307		\$59,293,121
Gross Sales	\$12,860,553,399	\$11,673,523	\$109,741,527					\$3,079,141,247		\$847,051,697
Total For State				. ,		. ,		, , ,		
Number of Taxpayers	92,790	304	678	769	10,445	4,922	8,882	37,656	461	1,01
Gross Tax	\$3,264,295,797	\$1,425,155	\$11,113,807	\$78,125,573	\$211,532,136	\$53,065,058	\$227,245,136	\$1,868,754,430		\$182,166,436
Gross Sales	\$51,140,620,184	\$23,032,490		\$1,196,301,679		\$871,331,361	\$3,872,348,328			\$2,602,385,778
2.222 22.00		,,, ,,,	Ţ.00,000,700	, , , . , . , . ,	, , , , , , , , , , , , , , , , , , , ,	,,	+1,1.2,0.0,020	,==,== ,, ,, 00	Ţ. J,J.O,J-Z	, _, _ , _ , _ , _ , _ , _ , _ , _ , _

				Arts,	Health Care &		Administrative Support,	Management of	Professional,	Real Estate,	
	Public	Other	Accommodations			Educational		Companies &	Scientific, &	Rental &	Finance &
	Administration		& Food Services	•	Assistance		& Remediation Services	Enterprises	Technical Services		Insurance
We											
Number of Taxpayers											
Gross Tax											
Gross Sales											
West Poir											
Number of Taxpayers		34	45		4		6		4	4	
Gross Tax		574,511	1,671,913		0		20,232		1,438	51,536	
Gross Sales		8,275,824	23,884,477		0		289,032		20,539	736,222	
Wiggin											
Number of Taxpayers		20	31	5	4		4		6	8	
Gross Tax		267,631	1,239,496	10,493	0		53,337		3,792	61,571	
Gross Sales		3,823,293	17,707,091	149,896	0		761,963		54,169	879,584	
Winon											
Number of Taxpayers		14	33								
Gross Tax		258,927	740,626								
Gross Sales		3,743,350	10,580,373								
Winstonvill											
Number of Taxpayers			4								
Gross Tax			10,754								
Gross Sales			153,628								
Woodlan											
Number of Taxpayers											
Gross Tax											
Gross Sales											
Woodvill											
Number of Taxpayers		8	16								
Gross Tax		97,152	157,371								
Gross Sales		2,019,649	2,248,158								
Yazoo Cit											
Number of Taxpayers		22	69	9			4				
Gross Tax		246,684	1,480,009	7,254			8,164				
Gross Sales		4,004,837	21,142,986	103,633			116,627				
Total For Citie											
Number of Taxpayers	159	4,358	8,862	1,957	580	216	853	10	964	1,022	332
Gross Tax	\$3,616,636	\$85,887,122	\$356,056,934	\$6,581,813	\$223,356	\$3,883	\$15,079,483	\$57,278	\$7,719,637	\$30,085,293	\$1,406,216
Gross Sales	\$57,633,880	\$1,238,604,922	\$5,086,518,014	\$94,025,901	\$3,190,798	\$55,468	\$215,529,018	\$851,565	\$110,299,178	\$463,777,837	\$20,342,801
Non Cit											
Number of Taxpayers	91	2,307	1,680	511	185	71	1,058	8	956	1,303	179
Gross Tax	\$333,274	\$22,271,484	\$25,888,543	\$2,753,640	\$41,938	\$718	\$15,499,530	\$182,874	\$5,895,103	\$43,653,633	\$3,079,819
Gross Sales	\$5,568,685	\$324,034,255	\$370,221,912	\$39,337,708	\$599,116	\$13,520	\$222,506,421	\$2,612,492	\$85,042,378	\$670,989,372	\$47,836,740
Total For Stat											
Number of Taxpayers	250	6,665	10,542	2,468	765	287	1,911	18	1,920	2,325	511
Gross Tax	\$3,949,910	\$108,158,606	\$381,945,477	\$9,335,453	\$265,294	\$4,601	\$30,579,013	\$240,152	\$13,614,740	\$73,738,926	\$4,486,035
Gross Sales	\$63,202,566	\$1,562,639,176	\$5,456,739,926	\$133,363,609	\$3,789,914	\$68,988	\$438,035,439	\$3,464,057	\$195,341,557	\$1,134,767,209	\$68,179,541

	T-4:17	Agriculture,	Mining,	14:22	0	Manufact	M/L-1 1	D-4:" T :	T	luda
	Total for	Forestry, Fishing,	Quarrying,	Utilities	Construction	Manufacturing	Wholesale Trade	Retail Trade	Transportation &	Information
	County	and Hunting	Oil & Gas Extraction						Warehousing	
Adams	4.040	4	54		F.4	44	05	474	-	44
Number of Taxpayers	1,240	4	51		54	44	4.704.353			1:550.55
Gross Tax	34,339,584	2,830	446,540		1,822,839	632,946	1,764,353	19,657,268		1,556,55
Gross Sales	535,983,039	40,422	6,411,305		44,828,032	9,044,242	26,724,388	301,461,829	67,965	22,236,42
Alcorn										
Number of Taxpayers	995			8	62		59	518		(
Gross Tax	37,009,911			1,027,178	1,292,928	342,399	1,366,460	25,385,349		1,376,27
Gross Sales	561,794,017			15,217,489	29,997,484	4,919,731	25,847,031	376,568,033		19,661,00
Amite										
Number of Taxpayers	231			6	27	14	9	114		
Gross Tax	3,594,194			143,609	444,699	25,272	36,181	2,261,439		
Gross Sales	57,901,648			2,130,164	11,523,693	619,960	861,803	33,008,958		
Attala										
Number of Taxpayers	452			9	32	22	28	225		
Gross Tax	13,222,513			239,753	677,283	252,026	473,982	8,991,014		
Gross Sales	201,418,624			3,450,491	14,225,817	3,650,473	7,603,113	134,555,770		
Benton										
Number of Taxpayers	118				8	6	9	74		
Gross Tax	1,722,921				272,849	17,733	896	1,186,816		
Gross Sales	28,228,357				6,837,823	253,781	12,802	17,536,647		
Bolivar										
Number of Taxpayers	1,008	5		14	50	31	137	458	5	
Gross Tax	27,589,946	4,994		686,865	2,270,198	920,754	830,044	16,725,300		
Gross Sales	457,129,223	244,037		10,490,320	53,242,934	14,499,582	32,683,643	256,944,853		
	457,129,225	244,037		10,430,320	33,242,334	14,455,502	32,000,040	230,944,033	110,013	
Calhoun	200	-		44	40	40	40	470		
Number of Taxpayers	326	5		11	18		19	172		207.40
Gross Tax	6,824,954	19,019		183,008	458,663	71,388	378,932	4,702,284		397,13
Gross Sales	116,656,902	276,968		2,621,489	10,431,054	1,128,170	16,808,553	70,597,568		5,673,344
Carroll										
Number of Taxpayers	207			5	27	5	19	86		
Gross Tax	1,887,703			39,302	275,851	20,353	25,907	991,323		
Gross Sales	29,228,192			573,026	5,558,522	305,908	539,177	14,268,948		
Chickasaw										
Number of Taxpayers	416	5		11	32	22	30	213		4
Gross Tax	9,538,758	1,055		427,759	410,455	64,818	380,846	6,414,498		526,230
Gross Sales	153,885,041	22,319		6,786,805	9,063,882	2,032,430	7,865,102	98,617,679		7,517,569
Choctaw										
Number of Taxpayers	157			7	12	8	8	68		
Gross Tax	2,599,814			98,461	412,906	1,382	88,362	1,349,030		
Gross Sales	43,222,964			1,676,227	11,236,163	19,739	1,292,183	19,702,678		
Claiborne										
Number of Taxpayers	202			5	9	8	6	86		
Gross Tax	2,707,827			67,496	434,271	3,702	263	1,391,291		
Gross Sales	44,429,441			1,009,471	11,853,098	52,881	5,150	19,896,294		
Clarke										
Number of Taxpayers	296		8	6	21	13	21	149		
Gross Tax	5,445,826		528,192	160,245	297,850	111,819	58,093	2,857,041		
Gross Sales	82,090,714		7,546,235	2,514,696	6,639,965		908,344	41,391,542		
	02,090,714		7,540,255	2,514,090	0,039,903	1,907,393	900,344	41,391,342		
Clay	450					00	22	000		
Number of Taxpayers	459				41	23	20	208		
Gross Tax	14,839,632				887,683	114,633	1,440,937	8,637,360		
Gross Sales	228,363,588				21,679,824	1,682,873	20,609,576	129,445,695		
Coahoma										
Number of Taxpayers	680	4		12	27	27	43	315	4	•
Gross Tax	16,936,467	22,816		453,571	651,314	207,747	857,711	9,756,725	193,869	1,143,20
Gross Sales	280,871,112	605,474		6,574,488	17,562,303	7,089,964	28,674,470	147,370,804	2,790,135	16,331,46
Copiah										
Number of Taxpayers	621		4	8	49	31	35	275	4	
					I					
Gross Tax	14,188,880		71,247	308,549	1,117,625	38,278	466,645	9,196,772	27,855	

	Real Estate,	Professional,	Management of Administrative Support,		Health Care &	Arts,				
Finance &	Rental &	Scientific, &	Companies & Waste Management,	Educational	Social	Entertainment,	Accomodations	Other	Public	
Insurance	Leasing	Technical Services	Enterprises & Remediation Services	Services	Assistance	& Recreation	& Food Services	Services	Administration	
										Adam
	21	9	27	14	15	80	251	105	5	Number of Taxpayers
	525,930	59,060	381,307	0	o	238,421	5,449,687	1,020,415	53,040	Gross Tax
	11,268,974	843,710	5,520,483	0	0	3,406,007	77,852,677	14,750,574	757,709	Gross Sales
										Alcon
6	17				14			81		Number of Taxpayers
993	390,915				186			967,931		Gross Tax
14,187	6,306,149	163,586	1,851,454		2,664	448,169	66,616,139	13,841,674		Gross Sales
			_					40		Amite
			4				24	19		Number of Taxpayers
			9,751				142,777 2,039,665	85,999 1,228,560		Gross Tax Gross Sales
			139,301				2,039,665	1,220,500		
	6	4	4			5	66	41		Attala Number of Taxpayers
	94,352					7,404		490,876		Gross Tax
	1,347,887					105,767		7,171,328		Gross Sales
	1,547,007	130,712	1,974,409			100,707	20,092,392	7,171,320		Bento
							8	8		Number of Taxpayers
							20,204	69,101		Gross Tax
							288,631	999,948		Gross Sales
							200,001	000,010		Boliva
4	14	18	9	4	6	3 28	152	67		Number of Taxpayers
0	203,229							869,555		Gross Tax
7	3,135,669			0				13,055,323		Gross Sales
	-,,	,,,,,,,,,,,,,,,,,,,,,,,,,,,,,,,,,,,,,,,	,,,,,,,,,,,,,,,,,,,,,,,,,,,,,,,,,,,,,,,			.,,,,,,,	,,	,,		Calhou
		4					40	27		Number of Taxpayers
		1,985					429,166	153,306		Gross Tax
		28,355					6,130,948	2,356,399		Gross Sales
										Carrol
			6				25	22		Number of Taxpayers
			104,690				98,411	99,371		Gross Tax
			1,495,566				1,405,871	1,500,617		Gross Sales
										Chickasav
	9	4					35	38		Number of Taxpayers
	36,693	9,071					741,592	500,587		Gross Tax
	586,591	129,584					10,594,177	10,309,555		Gross Sales
										Choctav
		7					11	18		Number of Taxpayers
		9,015					149,407	108,435		Gross Tax
		128,789					2,134,386	1,557,742		Gross Sales
										Claiborne
			5			7		10		Number of Taxpayers
			61,355			443		67,715		Gross Tax
			906,134			6,330	6,398,922	967,357		Gross Sales
										Clarke
		8					23	34		Number of Taxpayers
		235,271					590,109	202,524		Gross Tax
		3,994,650					8,430,125	2,893,207	111,217	Gross Sales
	_		_		_		٠.			Clay
	5				5			509 631		Number of Taxpayers
	51,836				0			598,631		Gross Tax
	740,507	20,539	611,232		C	482,971	25,679,975	8,620,397		Gross Sales
	40	40	40			^-	440			Coahom
	13 232,015					27 290,364		58 430 501		Number of Taxpayers
	3,506,056					4,148,057		430,501 6,260,236		Gross Tax Gross Sales
	3,300,036	214,525	2,291,439			4, 140,007	23,400,133	0,200,230	3,010,349	Gross Sales Copial
5	6	9	6		7	' 11	86	74	4	Number of Taxpayers
349	96,592				2,003			439,307		Gross Tax
4,989	1,379,883				28,616			6,275,812		Gross Sales
-,503			of Revenue Annual Report Fiscal Yea		20,010	. 21,002	21,004,070	0,270,012	20,001	81

	Total for	Forgetry Fishing	Quarning	Utilities	Construction	Manufacturic~	Wholesale Trade	Retail Trade	Transportation o	Information
	County	Forestry, Fishing, and Hunting	Quarrying, Oil & Gas Extraction	Utilities	Construction	wanuracturing	Wholesale Trade	Retail Frage	Transportation & Warehousing	information
Covington	County	und Hunding	On a Gas Extraction						varenousing	
Number of Taxpayers	460	4	5	5	33	27	26	237	4	
Gross Tax	13,225,123	11,645	21,097	108,190	1,626,577		390,053	7,657,271	103,279	
Gross Sales	236,792,431	166,354	301,381	1,904,074	43,121,310		9,710,033	132,585,808		
Desoto	200,702,401	100,004	001,001	1,004,014	40,121,010	1,001,421	3,710,000	102,000,000	1,470,410	
Number of Taxpayers	4,044	17	6	11	324	243	483	1,676	28	3
Gross Tax	223,074,200	110,418	54,420	5,260,403	13,068,623		8,369,287	141,737,278		9,322,36
Gross Sales	3,401,793,681	1,878,849	777,427	76,827,961	318,306,238	30,478,906	135,229,284	2,087,763,912	814,148	133,176,69
Forrest										
Number of Taxpayers	2,287	4	4	9	139		164	1,025		2
Gross Tax	92,037,186	4,247	34,160	3,308,682	7,688,536		8,950,922	45,739,534	37,501	4,966,11
Gross Sales	1,509,039,356	60,666	488,002	54,082,238	198,981,488	27,061,192	167,456,427	709,751,470	535,727	70,944,47
Franklin										
Number of Taxpayers	149		5	4	15	8	5	71	4	
Gross Tax	3,409,892		35,389	75,313	1,127,671	24,643	5,301	1,448,606	14,500	
Gross Sales	62,302,135		523,010	1,120,144	29,489,496	384,812	75,736	20,767,874	248,658	
George										
Number of Taxpayers	469	8		5	38	23	30	220		
Gross Tax	16,942,100	7,111		936,233	704,083	104,583	912,258	11,244,932		
Gross Sales	269,166,427	133,127		13,600,652	16,463,193	1,494,049	24,090,276	169,923,613		
Greene										
Number of Taxpayers	160			5	13	4	9	80		
Gross Tax	3,157,232			73,585	386,635		25,764	2,067,039		
Gross Sales	50,391,559			1,054,841	10,417,252		436,028	29,623,434		
Grenada	00,001,000			1,001,011	10,111,202	202,000	100,020	20,020,101		
Number of Taxpayers	707			5	39	39	48	323		
Gross Tax	27,808,921			581,254			809,396	18,669,865		860,40
					1,017,316					
Gross Sales	444,529,362			8,598,771	25,714,355	5,578,431	19,426,707	293,000,088		12,291,49
Hancock				_						
Number of Taxpayers	1,362	6		7	137		57	443		
Gross Tax	39,478,712	27,470		1,819,456	2,397,277		205,297	24,679,094		1,187,56
Gross Sales	607,498,019	392,422		27,454,135	56,993,452	7,524,236	2,934,160	358,956,345	25,458,729	16,965,16
Harrison										
Number of Taxpayers	5,739	16	10	14	509	248	333	2,206	52	4
Gross Tax	301,407,641	5,577	300,689	8,036,749	19,886,870	4,404,870	12,920,377	168,320,451	541,513	11,670,00
Gross Sales	4,687,968,974	79,667	5,528,762	115,647,048	515,824,523	63,257,155	199,891,050	2,525,575,929	8,704,554	166,715,33
Hinds										
Number of Taxpayers	6,820	11	23	17	383	256	1,130	2,754	24	5
Gross Tax	303,701,549	6,643	700,986	12,367,429	19,229,007	2,856,355	38,170,572	145,378,454	55,203	33,299,74
Gross Sales	4,789,440,439	94,898	10,014,089	183,995,633	480,814,562	41,008,533	585,375,688	2,269,168,791	900,846	475,710,57
Holmes										
Number of Taxpayers	393		4	14	10	9	32	204	4	
Gross Tax	6,434,844		40,988	219,048	513,519		480,471	3,697,663		
Gross Sales	102,883,632		630,974	3,229,895	14,319,678		8,423,159	53,713,640		
Humphreys	. 32,000,002		030,314	3,223,033	17,010,070	1,700,000	0,720,109	00,7 10,040	-50,+51	
Number of Taxpayers	044			_	40	^	40	00		
	211			6	16		13	1.065.418		
Gross Tax	3,230,835			97,297	225,435		133,271	1,965,418		
Gross Sales	53,102,924			1,433,385	5,059,713	599,596	4,495,477	29,937,802		
Issaquena										
Number of Taxpayers	17						5	7		
Gross Tax	244,940						5,138	27,095		
Gross Sales	6,299,006						166,523	387,072		
Itawamba										
Number of Taxpayers	468			10	54	28	20	209		
Gross Tax	12,124,040			250,225	1,019,359	129,481	133,404	8,024,254		
Gross Sales	189,829,215			4,661,587	23,656,543	2,289,604	2,264,479	120,044,208		
Jackson										
Number of Taxpayers	3,133	4		9	267	150	179	1,311	15	2
Gross Tax	103,760,314	300		2,307,042	9,638,344		2,847,133	62,260,655		5,145,5
	,. 50,0 17	230		.,,	-,-50,017	.,,	_,, , .50	,00,000	30,004	-,,0

				Arts,	Health Care &		Administrative Support,	Management of	Professional,	Real Estate,	
	Public	Other	Accomodations	•	Social	Educational	-	Companies &	Scientific, &	Rental &	Finance &
	Administration	Services	& Food Services	& Recreation	Assistance	Services	& Remediation Services	Enterprises	Technical Services	Leasing	Insurance
Coving										_	
Number of Taxpayers		35		9						7	
Gross Tax		925,843		146,931					3,609	98,341	
Gross Sales		13,493,071	20,586,875	2,099,007					51,562	1,404,869	
Des											
Number of Taxpayers	6	298	519	78	29	21	92		80	81	14
Gross Tax	421,527	6,815,753	31,307,410	650,781	(0	1,294,715		253,546	2,114,409	106,210
Gross Sales	6,590,894	97,392,083	447,248,709	9,296,876	(0	18,502,101		3,622,087	32,370,215	1,517,292
For											
Number of Taxpayers	6	162	353	98	19	14	52		41	34	17
Gross Tax	155,361	3,751,239	11,961,426	235,524	(0	763,545		782,704	1,799,423	36,472
Gross Sales	2,219,449	53,617,318	170,877,514	3,364,630	(0	10,907,779		11,186,326	26,983,637	521,024
Fran											
Number of Taxpayers		7	13	5							
Gross Tax		16,218	69,573	1,791							
Gross Sales		231,688	993,901	25,580							
Geo											
Number of Taxpayers		45	62		4		5			12	
Gross Tax		483,990	1,638,569		(6,537			108,221	
Gross Sales		7,048,530	23,408,127		(93,386			1,546,012	
Gree											
Number of Taxpayers		16	15	4							
Gross Tax		158,479	135,763	34,354							
Gross Sales		2,351,857	1,939,468	490,769							
Grena											
Number of Taxpayers		82	101	22	8		6		5	11	7
Gross Tax		1,201,053	3,260,683	30,298	(188,811		3,774	687,042	1,810
Gross Sales		17,382,665		432,830	(2,697,304			10,104,047	25,855
Hanc		,,	,,,,,,,,,,,,,,,,,,,,,,,,,,,,,,,,,,,,,,,	,,,,,			,,			., . ,	-,
Number of Taxpayers	6	86	239	184	10	8	28		21	45	5
Gross Tax		638,840		124,520	18	0	145,271			237,964	33,132
Gross Sales		9,163,221	91,681,409	1,778,861	250	0	2,075,297			3,581,872	473,310
Harris	7 00, 1 10	0,100,221	01,001,100	1,110,001	200		2,0.0,20.		707,002	0,001,012	,0.10
Number of Taxpayers	20	499	895	379	59	25	98		83	228	19
Gross Tax		10,343,160		2,433,923	29,40	0	1,882,801			5,631,709	334,907
Gross Sales		147,917,739		34,770,324	420,009	0	26,897,158			88,062,008	7,720,942
Hi	2,032,474	147,517,755	773,200,031	34,770,324	420,000	U	20,037,130		4,743,314	00,002,000	1,120,542
Number of Taxpayers	10	553	905	195	50	38	133		159	93	22
Gross Tax		10,672,556		542,212	51,062	0	2,594,485			3,453,014	118,889
Gross Sales		153,321,472		7,745,890		0	37,064,073			53,104,309	
	0,900,232	155,521,472	462,330,660	7,745,090	729,460	U	37,004,073		17,261,495	55,104,509	1,698,418
Holn Number of Taxpayers		20	62	6							
		30		6							
Gross Tax		681,588		2,070							
Gross Sales		9,796,197	4,020,468	29,566							
Humphr				_							
Number of Taxpayers		13		5							
Gross Tax		64,795		1,214							
Gross Sales		1,001,080	4,196,034	17,347							
Issaque											
Number of Taxpayers											
Gross Tax											
Gross Sales											
Itawan											
Number of Taxpayers		48	54	11			9		6	5	
Gross Tax		349,295	1,453,636	26,530			59,626		2,019	19,374	
Gross Sales		5,005,000	20,766,236	378,996			851,802		28,844	276,770	
Jacks											
Number of Taxpayers		239	500	164	27	6	48		61	106	19
		2,958,170	15,005,197	329,026	1,114	0	789,698		101,713	832,684	191,593
Gross Tax		2,000,	10,000,101	020,020	1,11-	١	100,000		101,710	,	- 1

		Agriculture,	Mining,		_				_	
	Total for County	Forestry, Fishing, and Hunting	Quarrying, Oil & Gas Extraction	Utilities	Construction	Manufacturing	Wholesale Trade	Retail Trade	Transportation & Warehousing	Information
Jasper	County	and Hunding	Oli & Gas Extraction						wateriousing	
Number of Taxpayers	284	5	10	11	27	16	17	125		
Gross Tax	6,984,644	3,765	128,016	152,534	979,526	321,712		3,890,100		570,49
Gross Sales	115,038,608	53,783	1,828,801	2,347,354	25,989,039	5,033,147	4,442,648			8,149,96
Jefferson	113,030,000	33,703	1,020,001	2,047,004	25,505,055	0,000,147	4,442,040	37,209,403		0,143,30
Number of Taxpayers	123			_	7	6	6	57		
, ,				5 40 050		6				
Gross Tax	2,065,133			540,050	173,575	16,169				
Gross Sales	34,206,765			9,789,046	4,719,829	230,985	67,613	15,242,757		
Jefferson Davis										
Number of Taxpayers	217			5	12	7	16	111		
Gross Tax	3,563,504			77,186	511,411	2,489	113,969	2,250,054		
Gross Sales	55,903,517			1,156,407	11,679,308	35,556	1,799,042	32,541,851		
Jones										
Number of Taxpayers	1,773		60	20	157	100	143	786	11	1
Gross Tax	70,720,426		1,905,112	2,094,755	5,809,916	2,065,288	5,372,500	38,822,343	244,061	2,262,47
Gross Sales	1,121,848,886		27,315,500	29,928,912	136,903,765	38,047,901	82,636,310	596,867,858	3,486,586	32,321,01
Kemper										
Number of Taxpayers	138			4	17	6	9	66		
Gross Tax	2,614,842			64,100	770,495	35,020	48,549			
Gross Sales	59,415,027			1.029.097	29,501,999	1,750,342				
Lafayette	39,413,027			1,023,037	23,301,333	1,730,042	1,002,210	21,545,287		
•	4.454	_		40	400	50	05			4
Number of Taxpayers	1,454	5		10	168	56				1 000 04
Gross Tax	77,137,767	362		1,731,147	10,618,608	421,826		40,709,503		4,223,34
Gross Sales	1,254,221,283	5,173		24,730,674	277,614,069	6,683,319	17,713,053	605,089,956		60,333,48
Lamar										
Number of Taxpayers	1,557	7	8	12	134	84	92	734		12
Gross Tax	90,891,265	5,828	104,917	316,727	3,335,584	885,203	938,006	69,207,039		1,319,05
Gross Sales	1,368,616,251	83,262	1,498,814	4,677,319	71,721,300	12,767,371	14,238,545	1,028,155,155		18,843,63
Lauderdale										
Number of Taxpayers	2,146			18	163	93	141	945	16	2
Gross Tax	91,702,306			2,598,383	5,266,599	1,292,428	5,781,727	55,691,907	150,840	3,128,61
Gross Sales	1,434,938,261			38,313,364	132,067,943	18,645,211	91,306,911	847,062,269	2,154,850	44,694,52
Lawrence										
Number of Taxpayers	261			6	18	17	12	129		
Gross Tax	4,087,253			98,152	314,821	49,135	90,919	2,516,315		
Gross Sales	63,236,721			1,474,041	8,865,226	853,211	1,298,846			
Leake	00,200,121			.,,	0,000,220	555,211	1,200,010	00,100,110		
	379			10	38	15	29	180		
Number of Taxpayers										
Gross Tax	11,594,437			622,409	545,763	162,432		7,669,501		
Gross Sales	181,454,560			8,994,478	11,325,316	2,690,594	15,985,653	114,948,405		
Lee										
Number of Taxpayers	3,564	6		13	222		284			5
Gross Tax	154,324,147	79,402		3,040,434	5,413,890	3,311,025	10,741,740		56,462	12,355,23
Gross Sales	2,402,915,640	1,134,320		52,834,228	121,377,170	66,523,081	184,317,104	1,429,107,228	806,593	176,503,29
Leflore										
Number of Taxpayers	953	4		7	49	47	64	462	11	
Gross Tax	31,171,451	6,211		1,043,718	904,000	541,204	2,790,946	18,458,230	207,466	
Gross Sales	519,300,971	216,917		15,663,893	21,594,778	11,076,333	65,596,611	293,014,654	2,963,798	
Lincoln										
Number of Taxpayers	936		10	4	90	43	62	426		
Gross Tax	44,777,861		413,500	578,478	1,825,343	492,315				1,297,10
Gross Sales	703,411,810		5,908,483	8,658,077	37,497,843	13,170,821	33,987,431	483,932,829		18,530,02
Lowndes	. 50,711,010		0,000,403	3,000,011	J1, 15∓, 15	70, 170,021	00,007,701	100,002,029		10,000,02
	4 007	-	-	40	450	00	400	777	10	
Number of Taxpayers	1,837	7	5	10	159	92				2 250 62
Gross Tax	67,202,779	12,574	28,759	2,120,504	4,964,106	1,055,324	3,419,135			2,256,63
Gross Sales	1,075,404,130	179,632	410,842	34,681,694	120,345,447	15,176,242	64,014,898	632,999,677	1,184,290	32,237,61
Madison										
Number of Taxpayers	3,497	11	14	10	320	161	345	1,545	10	3
Gross Tax	160,952,904	73,069	890,136	2,499,626	9,760,978	2,102,141	6,924,573	97,747,493	9,234	6,804,36
Oroco rax										

	Real Estate,	Professional,	Management of Administrative Suppo	t,	Health Care &	Arts,				
Finance &	Rental &	Scientific, &	Companies & Waste Management,	Education	al Social	Entertainment,	Accomodations	Other	Public	
Insurance	Leasing	Technical Services	Enterprises & Remediation Servic	es Services	Assistance	& Recreation	& Food Services	Services	Administration	
										Jasp
				6		5	5 23	21		Number of Taxpayers
			64,0	58		2,547	427,786	106,552	2	Gross Tax
			915,1	12		36,387	6,111,231	1,563,731		Gross Sales
										Jeffers
							24	12		Number of Taxpayers
							89,820	17,731		Gross Tax
							1,283,137	253,301	l	Gross Sales
										Jefferson Da
							31	25	5	Number of Taxpayers
							286,867	50,643	3	Gross Tax
							4,098,103	723,468	3	Gross Sales
										Jon
13	25	31		33	4 1	4 33	198	126	6	Number of Taxpayers
6,693	489,865	60,189	392,5	71	0 3,22	5 124,366	7,208,017	3,639,822	9,175	Gross Tax
95,618	7,553,532	859,837	5,608,1	55	0 46,07	7 1,776,651	102,971,326	52,297,957	131,067	Gross Sales
										Kemp
							18	15	5	Number of Taxpayers
							88,100	59,546	5	Gross Tax
							1,258,576	876,478	3	Gross Sales
										Lafaye
7	31	82		30	9 1	1 4	238	99)	Number of Taxpayers
6,793	275,566	2,193,293	435,4	72	0 1	8 242,952	12,676,427	2,121,485	5	Gross Tax
97,039	4,784,776	31,332,762	6,221,0	22	0 25	7 3,470,745	181,091,814	30,306,923	3	Gross Sales
										Lan
8	27	49		45	2	3 18	3 202	96	5	Number of Taxpayers
17,735	789,413	178,481	520,6	43	44,21	1 258,713	11,039,090	1,920,327	,	Gross Tax
253,352	16,764,501	2,549,726	7,437,7	53	631,59	1 3,695,900	157,701,291	27,449,683	3	Gross Sales
										Lauderda
14	45	32		50	7 3	7 8	282	198	3	Number of Taxpayers
2,954	1,417,972	194,881	561,8	51	0 15,29		3 12,013,251	3,438,811		Gross Tax
42,194	26,751,261	2,784,017	8,026,4		0 218,52			49,155,854		Gross Sales
										Lawren
				7			5 35	23	3	Number of Taxpayers
			40,8	36		4,876		180,976	3	Gross Tax
			583,3			69,663		2,625,426	5	Gross Sales
										Lea
		9		5			39	33	3	Number of Taxpayers
		10,230	29,7	69			1,177,682	283,381		Gross Tax
		146,147	425,2				16,824,030	4,053,204		Gross Sales
							-,-,,-	,,		L
21	130	64		65	8 4	8 143	527	204	;	Number of Taxpayers
199,986	2,909,485	661,104			0 14,32			4,703,000		Gross Tax
3,034,880	46,401,509	9,444,348			0 204,57			69,994,715		Gross Sales
.,,	, ,	2,,540	.,,,,,,,,		25.,07	2,300,00-	,- 10,000	,,-		Leflo
9	12	7		14		6 65	5 120	71		Number of Taxpayers
33,488	662,751	33,145				0 29,320		1,452,764		Gross Tax
478,394	14,917,302	473,500				0 29,320		20,776,126		Gross Sales
710,034	17,011,002	473,300	1,172,3	- 1		+10,000	. 55,010,241	20,110,120	•	Linco
4	ne.	22		15		7 10) 100	109	1	Number of Taxpayers
4	25									
804	334,179	89,816				0 20,232		2,614,083		Gross Tax
11,490	5,206,140	1,283,084	2,419,6	+ ∠		0 289,022	2 54,346,236	38,120,132	_	Gross Sales
-				0.7					_	Lowno
8	37	36		37	5 1			152		Number of Taxpayers
8,034	822,664	244,981	506,8			0 117,599		2,462,491		Gross Tax
114,767	13,877,333	3,499,730	7,240,2	40	0	0 1,679,985	112,563,697	35,198,043	0	Gross Sales
										Madis
16	59	126			17 4			235		Number of Taxpayers
42,531	4,746,784	1,035,312	1,179,7		96 17,31			5,468,956		Gross Tax
607,589	69,543,093	14,803,986	16,853,2	21 2,8	247,28	0 4,671,145	300,756,668	78,147,151	3,941,202	Gross Sales

		Agriculture,	Mining,						_	
	Total for	Forestry, Fishing,	Quarrying,	Utilities	Construction	Manufacturing	Wholesale Trade	Retail Trade	Transportation &	Information
	County	and Hunting	Oil & Gas Extraction						Warehousing	
Marion										
Number of Taxpayers	671	4	30	15				296		
Gross Tax	21,794,000	75,708	670,240	1,420,783	1,104,735			11,965,401		
Gross Sales	342,287,298	1,300,343	9,574,852	26,434,886	25,124,715	14,262,276	28,976,128	178,349,760		
Marshall										
Number of Taxpayers	731	7			77	39	56	362	8	
Gross Tax	16,609,527	17,403			2,576,292	462,623	306,503	9,532,897	27,342	
Gross Sales	267,691,685	248,618			61,797,926	8,545,221	5,812,721	138,135,654	392,110	
Monroe										
Number of Taxpayers	839		6	11	78	49	43	389	5	
Gross Tax	19,999,811		60,233	271,070	1,276,266	315,424	521,644	13,034,082	1,770	766,68
Gross Sales	311,124,753		860,470	3,882,527	26,508,033	5,557,284	11,644,524	196,206,026	25,293	10,952,65
Montgomery										
Number of Taxpayers	267			9	19	16	15	115		
Gross Tax	6,712,089			155,243	454,157	139,467	328,078	3,922,266		
Gross Sales	105,417,207			2,357,421	10,432,680		8,876,120	56,980,855		
Neshoba				,,	,,,,,,,,,,,,,,,,,,,,,,,,,,,,,,,,,,,,,,,	,	-,,	, ,		
Number of Taxpayers	619	4			57	27	37	311	4	
Gross Tax	25,619,259	918			1,114,855			17,346,597	4,533	
Gross Tax Gross Sales										
	416,154,734	13,110			21,947,179	3,250,587	35,827,209	276,216,021	64,764	
Newton										
Number of Taxpayers	433			8	36		22	222		
Gross Tax	9,642,433	20,927		245,044	886,040			6,405,625		
Gross Sales	152,359,716	298,956		4,111,224	22,683,675	1,454,517	1,613,361	95,253,814		
Noxubee										
Number of Taxpayers	282	4		6	25	25	11	128		
Gross Tax	4,577,482	10,163		104,141	364,635	175,085	58,739	2,844,263		
Gross Sales	71,389,056	165,836		1,651,505	7,817,562	4,450,663	980,080	41,209,931		
Oktibbeha										
Number of Taxpayers	1,042			13	87	43	45	438		8
Gross Tax	48,593,104			929,445	5,063,890	495,175	1,445,287	26,620,577		2,161,89
Gross Sales	765,063,477			14,055,039	132,813,039	7,087,398		388,798,182		30,884,243
Panola										
Number of Taxpayers	850	7	4	9	72	44	64	396		
Gross Tax	33,077,688	5,819	16,220	821,016				20,886,689		
Gross Sales	526,670,035		253,532	12,225,714	44,579,147			317,842,501		
Pearl River	520,070,035	63,133	253,532	12,225,7 14	44,579,147	4,761,065	59,555,466	317,042,501		
									_	
Number of Taxpayers	1,271	6	15	8	101		123	586		1.
Gross Tax	42,401,809	3,011	72,935	810,718	1,411,555		1,705,937	30,363,435		1,555,426
Gross Sales	653,265,913	43,014	1,041,925	11,976,008	30,687,873	3,142,493	37,947,858	456,353,721	228,536	22,220,374
Perry										
Number of Taxpayers	179			4	16	11	8	99		
Gross Tax	4,093,309			118,692	690,884	25,402	18,904	2,453,931		
Gross Sales	66,269,157			1,695,674	16,723,388	362,883	270,056	35,684,731		
Pike										
Number of Taxpayers	1,160	4	7	12	80	45	58	580		
Gross Tax	45,733,433	3,972	176,503	1,221,679	2,732,579	460,324	4,499,581	27,364,454		1,684,698
Gross Sales	733,337,875	56,747	3,834,974	20,116,359	69,641,328	10,131,646	83,622,149	412,939,067		24,067,120
Pontotoc										
Number of Taxpayers	677			14	57	42	34	337		
Gross Tax	20,138,021			613,203	723,747			13,017,216		
Gross Sales	313,172,770			10,292,668	15,498,593			189,636,743		
	515,112,110			10,202,000	10,780,083	۷,231,039	20,040,430	100,000,140		
Prentiss Number of Taypayora				40		00	40	200		
Number of Taxpayers	575			12				322		
Gross Tax	13,874,776			315,119			38,594	9,020,234	9,007	
Gross Sales	213,063,189			5,152,986	21,574,350	2,250,674	675,070	133,818,454	128,669	
Quitman										
Number of Taxpayers	159			8	6		9	82		
O T	1,833,204			72,375	434,057		9,206	889,894		
Gross Tax	,									

				Arts,	Health Care &		Administrative Support,	Management of	Professional,	Real Estate,	
	Public	Other	Accomodations	Entertainment,	Social	Educationa	Waste Management,	Companies &	Scientific, &	Rental &	Finance &
	dministration	Services /	& Food Services	& Recreation	Assistance	Services	& Remediation Services	Enterprises	Technical Services	Leasing	Insurance
Mario											
Number of Taxpayers		59	76	8	4		10		4	10	6
Gross Tax		1,035,287	1,964,064	6,156	0		103,777			150,667	709
Gross Sales		14,912,423	28,058,064	87,941	0		1,483,462		590,797	2,152,386	31,348
Marsh					_				_		
Number of Taxpayers		55	80	18	5		8		5		
Gross Tax		456,312	1,573,119	25,478	2,586		127,109		429		
Gross Sales		6,522,536	22,473,132	363,970	36,940		1,815,839		6,128		
Monro	6	76	0.0	10	15		12		44	47	
Number of Taxpayers Gross Tax		76 1,194,550	98 2,031,327	12 22,479	15		13 88,047			17 86,261	
Gross Sales		17,566,994	29,410,492	321,129	0		1,257,808			1,232,874	
Montgome	4,557,500	17,500,554	25,410,452	321,129	Ü		1,237,000		1,019,407	1,232,074	
Number of Taxpayers		23	43	4	5		5				
Gross Tax		379,273	757,469	16,935	0		23,221				
Gross Sales		5,462,586	10,820,984	241,928	0		331,731				
Neshol		-,·,	,,	,			22.,.2.				
Number of Taxpayers	5	57	67	5	7		7		8	10	4
Gross Tax	0	695,644	2,532,668	48,428	0		29,250			311,652	130,797
Gross Sales	0	9,999,854	36,180,966	691,822	0		421,270			7,919,616	1,923,381
Newto							·		· · · · · · · · · · · · · · · · · · ·		
Number of Taxpayers		38	41	7			8		7	5	
Gross Tax		329,891	1,028,912	18,274			20,531		4,903	88,202	
Gross Sales		4,712,723	14,698,737	261,051			293,305		70,037	1,260,035	
Noxube											
Number of Taxpayers		27	39	5							
Gross Tax		248,429	421,874	4,717							
Gross Sales		4,084,529	6,026,777	67,391							
Oktibbel											
Number of Taxpayers		94	166	19	17	1	26		30	28	5
Gross Tax		1,301,966	9,088,011	58,031	0	78	396,507		214,463	698,160	38,677
Gross Sales		18,651,923	129,827,673	829,021	0	11,21	5,669,655		3,063,753	10,704,899	552,527
Pano											
Number of Taxpayers		69		18			17			9	
Gross Tax		748,452	3,328,671	58,089			105,621			224,410	
Gross Sales	2,580,607	10,692,172	47,552,437	829,836			1,508,874		303,988	3,205,857	
Pearl Riv		440		40	40		47		10	40	
Number of Taxpayers Gross Tax		112	141	19	10		17			16 240,179	9
Gross Tax Gross Sales		1,598,493 22,944,475	4,112,739 58,753,413	39,485 564,064	0		154,659 2,209,408			3,756,346	39,439 563,415
Per		22,944,473	36,733,413	304,004			2,209,400		832,990	3,730,340	303,413
Number of Taxpayers		14	12								
Gross Tax		98,410	253,507								
Gross Sales		1,414,089	3,621,522								
Pil											
Number of Taxpayers	7	101	154	32	11		25		9	21	4
Gross Tax		1,725,192	5,092,383	27,747	0		207,633			430,308	12,710
Gross Sales	120,679	24,762,008	72,748,329	396,389	0		2,978,470		1,081,998	6,523,592	181,566
Pontote											
Number of Taxpayers		75	67	6			10		11	12	
Gross Tax		1,039,583	1,875,409	9,027			147,006		64,233	880,546	
Gross Sales		14,940,387	26,791,557	128,953			2,102,431		918,759	15,396,694	
Prenti											
Number of Taxpayers		50	60	9			6		4	9	
Gross Tax		811,440	1,763,006	56,183			56,966		86,592	60,726	
Gross Sales		11,788,547	25,185,805	802,610			813,793		1,237,029	875,549	
Quitma											
Number of Taxpayers		11	31								
Gross Tax		15,388	173,710								
Gross Sales		219,822	2,481,565								

		Agriculture,	Mining,							
	Total for	Forestry, Fishing,	Quarrying,	Utilities	Construction	Manufacturing	Wholesale Trade	Retail Trade	Transportation &	Information
	County	and Hunting	Oil & Gas Extraction						Warehousing	
Rankin										
Number of Taxpayers	4,375	10	14	34	432	231	465	1,792	26	33
Gross Tax	240,678,806	63,681	229,027	3,746,050	14,639,730	4,542,813	22,051,660	138,106,567	322,728	8,729,586
Gross Sales	3,741,223,957	909,728	3,271,820	58,910,577	332,153,008	65,827,340	350,717,623	2,099,997,547	5,103,364	124,708,369
Scott										
Number of Taxpayers	625			10	59	28	37	308	6	
Gross Tax	19,144,872			420,930	1,526,190	276,926	408,029	12,741,796	26,920	
Gross Sales	311,732,938			6,740,352	37,961,678	6,508,612	8,501,120	198,099,844	384,572	
Sharkey										
Number of Taxpayers	127				10		16	53		
Gross Tax	2,528,004				290,488		326,368	1,340,572		
Gross Sales	53,125,779				8,109,360		17,047,185	19,516,585		
Simpson										
Number of Taxpayers	650		5	11	49	17	49	314		
Gross Tax	16,979,130		76,851	338,637	696,821	97,169		11,094,450		
Gross Sales	255,840,069		1,097,878	5,653,759	13,209,189	2,163,533		161,561,944		
Smith	200,040,000		1,007,070	0,000,700	10,200,100	2,100,000	17,710,100	101,001,044		
	0.40	_	-	4.4	20	47	40	00		
Number of Taxpayers	246	5	5	14	32			99		
Gross Tax	5,409,603	5,560	238,449	1,015,666	959,959	29,174		2,258,656		
Gross Sales	105,429,825	79,425	3,406,410	22,218,961	24,886,634	416,778	463,391	41,272,967		
Stone										
Number of Taxpayers	405			6	41	23		171		
Gross Tax	12,045,149			233,401	568,892	198,506	175,961	8,530,692		
Gross Sales	188,967,778			3,575,940	12,949,505	4,828,706	4,188,009	130,012,495		
Sunflower										
Number of Taxpayers	557			5	27	17	62	265	5	
Gross Tax	13,620,721			470,924	733,711	152,824	974,144	8,157,459	62,992	
Gross Sales	226,177,470			6,985,369	18,199,179	4,960,607	28,029,576	122,962,140	899,883	
Tallahatchie										
Number of Taxpayers	251			8	23	5	10	122		
Gross Tax	3,739,331			119,550	528,096	106,044	259,928	1,990,662		
Gross Sales	67,853,811			1,759,459	14,394,547	6,004,779	5,177,942	29,494,404		
Tate										
Number of Taxpayers	577			5	55	31	53	258		
Gross Tax	16,586,622			359,892	1,012,463			10,501,433		
Gross Sales	255,137,511			5,570,842	25,301,144	4,597,224		156,254,636		
Tippah				5,5.5,5.=		.,,	, ,	,,		
Number of Taxpayers	513			11	32	26	22	272		
Gross Tax	11,752,120			416,369	777,268	19,907		7,918,590		
Gross Sales	187,310,712			5,949,954	20,981,289	465,143	4,546,661	120,849,138		
Tishomingo										_
Number of Taxpayers	537			10	24			282	6	5
Gross Tax	10,606,209			396,856	592,117	399,010		6,088,047	20,303	477,441
Gross Sales	166,934,461			5,946,622	15,912,315	9,491,917	10,280,692	87,720,807	290,048	6,820,588
Tunica										
Number of Taxpayers	341			4	11	8	13	160		
Gross Tax	10,764,762			124,333	139,434	139,809	491,082	2,791,158		
Gross Sales	180,032,322			1,803,788	2,731,703	8,423,954	23,549,614	42,259,710		
Union										
Number of Taxpayers	673			7	66	32	38	311	4	4
Gross Tax	22,186,426			12,253	1,829,474	141,224	1,100,279	13,953,504	23,979	602,680
Gross Sales	350,812,189			182,850	45,396,926	3,744,412	16,816,410	208,425,327	342,564	8,609,711
Walthall										
Number of Taxpayers	296		4		23	21	16	147		
Gross Tax	4,472,869		46,654		382,799			2,593,833		
Gross Sales	68,115,549		927,148		7,602,809	1,071,170		38,112,164		
Warren	00,110,049		521,140		7,002,009	1,071,170	4,000,083	55,112,104		
	4 200		4		440		00	EF7	7	40
Number of Taxpayers	1,226		4	1 496 677				557	7 20 244	1074.512
Gross Tax	55,180,363		79,703	1,486,677	4,077,991	380,255		34,991,071	20,241	1,974,512
Gross Sales	874,088,946		1,156,359	22,001,775	109,564,083	5,565,130	32,348,070	525,291,290	289,157	28,207,317

				Arts,	Health Care &		Administrative Support,	Management of	Professional,	Real Estate,	
	Public	Other	Accomodations			Educational	,	Companies &	Scientific, &	Rental &	Finance &
Deal	Administration	Services	& Food Services	& Recreation	Assistance	Services	& Remediation Services	Enterprises	Technical Services	Leasing	Insurance
Rank Number of Taxpayers	7	323	471	60	57	17	151		124	109	19
Gross Tax		10,978,027	25,235,574	732,757	66,536	0	6,142,751		507,363	4,367,788	192,835
Gross Sales	334,399	157,386,661	360,508,202	10,467,956	950,512	0	87,851,123		7,248,046	72,122,897	2,754,786
Sco	004,000	107,000,001	000,000,202	10,401,000	000,012	Ü	07,001,120		7,240,040	72,122,007	2,704,700
Number of Taxpayers	4	63	72	6			5		7	10	4
Gross Tax	17,037	769,682		20,094			48,574		10,111	161,063	0
Gross Sales		11,045,328	29,820,769	287,054			693,919		144,441	2,300,897	0
Sharke	,	,,	==,===,:==						,	_,,	-
Number of Taxpayers		11	22								
Gross Tax		55,364	213,670								
Gross Sales		1,022,087	3,052,430								
Simpso		,- ,	,,,,,,,,,,,,,,,,,,,,,,,,,,,,,,,,,,,,,,,								
Number of Taxpayers		67	80	4			14			20	4
Gross Tax		517,802		1,170			31,427			219,617	0
Gross Sales		7,410,737		16,720			448,964			3,158,369	3
Smi			, , , , ,								
Number of Taxpayers		24	25	4			4				
Gross Tax		276,812		600			24,268				
Gross Sales		4,009,477	3,866,924	8,571			346,690				
Stor		,,	.,,								
Number of Taxpayers		33	42	13	5		10		10	10	
Gross Tax		307,251		18,927	0		54,393		11,526	67,421	
Gross Sales		4,389,298	20,220,559	270,381	0		794,493		164,658	963,164	
Sunflow											
Number of Taxpayers		40	89	21			5		4	5	
Gross Tax		382,739	1,484,151	31,784			41,789		388	124,642	
Gross Sales		5,671,513	21,202,155	454,057			596,991		5,544	1,786,608	
Tallahatch											
Number of Taxpayers		26	41				6				
Gross Tax		92,127	218,819				78,631				
Gross Sales		1,316,100	3,125,992				1,123,302				
Та											
Number of Taxpayers	8	68	54	8		5	9			8	
Gross Tax	0	589,558	1,828,625	4,719		0	86,921			146,610	
Gross Sales	0	8,451,041	26,123,211	67,420		0	1,241,726			2,263,133	
Tippa											
Number of Taxpayers		47	55	7			10			10	
Gross Tax		402,542	1,198,495	7,173			106,887			138,492	
Gross Sales		5,762,676	17,121,360	102,473			1,526,963			1,988,020	
Tishoming											
Number of Taxpayers		37	64	11			4		5	8	
Gross Tax		317,592	1,270,443	376,829			60,165		14,637	44,382	
Gross Sales		4,703,628	18,149,192	5,383,267			859,496		209,103	634,024	
Tunio											
Number of Taxpayers		31	86	6					4	6	
Gross Tax		51,744	6,667,706	106,900					66,071	3,484	
Gross Sales		864,693	95,252,941	1,527,146					943,867	60,028	
Unio											
Number of Taxpayers	5	67	74	18	5		5		19	7	9
Gross Tax	572,612	596,388	2,901,123	8,008	0		162,006		60,772	155,391	49,949
Gross Sales	10,724,595	8,621,630	41,444,620	114,396	0		2,314,370		868,171	2,252,896	713,557
Waltha											
Number of Taxpayers		30	28						6	6	
Gross Tax		120,338	495,991						3,764	53,086	
Gross Sales		1,736,661	7,085,591						53,771	758,372	
Warre											
Number of Taxpayers		97	193	28	6		13		16	18	8
Gross Tax		1,499,613	7,819,525	162,706	0		160,928		23,104	665,877	96,141
Gross Sales		21,423,046	111,707,841	2,324,367	0		2,298,970		330,058	10,161,192	1,373,447


		Agriculture,	Mining,							
	Total for	Forestry, Fishing,	Quarrying,	Utilities	Construction	Manufacturing	Wholesale Trade	Retail Trade	Transportation &	Information
	County	and Hunting	Oil & Gas Extraction						Warehousing	
Washington										
Number of Taxpayers	1,575	6		8	76	59	163	684	8	
Gross Tax	43,118,284	37,481		1,324,587	1,762,817	517,444	3,165,128	26,165,461	95,084	1,985,26
Gross Sales	680,704,298	605,355		20,446,250	41,618,482	9,418,607	66,811,487	393,470,761	1,358,342	28,360,96
Wayne										
Number of Taxpayers	486	5	12	6	33	19	37	242		
Gross Tax	14,217,737	152,891	621,716	255,152	753,685	190,601	611,156	8,712,269		
Gross Sales	220,529,533	2,970,965	8,970,077	3,922,547	18,443,815	3,412,380	11,785,721	129,131,640		
Webster										
Number of Taxpayers	255			5	22	10	15	131		
Gross Tax	4,141,338			99,576	266,529	100,585	213,252	2,319,937		
Gross Sales	62,910,035			1,425,602	5,963,497	1,505,089	3,222,972	33,255,937		
Wilkinson										
Number of Taxpayers	212		4	6	12	10	4	107	4	
Gross Tax	3,641,612		34,836	98,615	339,030	17,804	182,443	2,317,261	18,226	
Gross Sales	61,684,263		865,104	1,444,668	8,464,273	254,341	5,757,213	34,958,013	260,375	
Winston										
Number of Taxpayers	418			8	35	25	20	211		
Gross Tax	12,124,078			23,945	915,578	206,666	380,869	7,767,890		700,65
Gross Sales	192,052,862			365,369	21,589,044	3,904,097	6,248,004	119,285,761		10,009,34
Yalobusha										
Number of Taxpayers	313			8	24	14	15	146		
Gross Tax	4,440,943			137,301	356,922	9,707	10,258	3,016,916		
Gross Sales	67,553,453			2,084,503	8,721,214	138,674	273,583	43,306,935		
Yazoo										
Number of Taxpayers	623	7	5	10	63	31	41	282	6	
Gross Tax	13,446,721	7,758	1,501	476,178	926,226	102,606	1,139,752	7,988,944	23,690	
Gross Sales	219,220,654	111,594	32,496	7,513,294	20,184,592	1,525,680	28,245,048	120,762,536	338,425	
Total For Counties										
Number of Taxpayers	77,982	291	410	696	6,089	3,735	6,278	34,334	418	56
Gross Tax	\$3,017,802,823	\$1,376,404	\$9,322,115	\$77,928,677	\$197,267,410	\$41,342,391	\$174,854,197	\$1,785,574,092	\$4,086,441	\$152,213,34
Gross Sales	\$47,447,380,067	\$22,336,038	\$144,026,408	\$1,193,488,709	\$4,849,727,456	\$685,478,345	\$3,049,027,070	\$26,960,789,107	\$72,700,602	\$2,174,477,37
Out Of State										
Number of Taxpayers	14,808	13	268	73	4,356	1,187	2,604	3,322	43	45
Gross Tax	\$246,492,974	\$48,752	\$1,791,692	\$196,896	\$14,264,725	\$11,722,667	\$52,390,939	\$83,180,338	\$463,417	\$29,953,09
Gross Sales	\$3,693,240,116	\$696,452	\$25,669,326	\$2,812,970	\$215,244,695	\$185,853,016	\$823,321,259	\$1,240,655,631	\$6,815,341	\$427,908,40
Total For State										
Number of Taxpayers	92,790	304	678	769	10,445	4,922	8,882	37,656	461	1,01
Gross Tax	\$3,264,295,797	\$1,425,155	\$11,113,807	\$78,125,573	\$211,532,136			\$1,868,754,430	\$4,549,859	\$182,166,43
Gross Sales	\$51,140,620,184	\$23,032,490	\$169,695,735			\$871,331,361				\$2,602,385,77

				Arts,	Health Care &		Administrative Support,	Management of	Professional,	Real Estate,	
	Public	Other	Accomodations	•		Educational		Companies &	Scientific, &	Rental &	Finance &
	Administration		& Food Services	•	Assistance		& Remediation Services	Enterprises	Technical Services		Insurance
Washington	Administration	Cervices	u i ood oci vices	W recordation	Addistance	CCIVICCS	a remediation oct vices	Litterprises	Teenmear Gervices	Louding	mourance
Number of Taxpayers	7	156	225	105	9	4	22		16	15	
Gross Tax	112,850	1,864,899	4,669,208	398,103	0	0	566,549		42,482	292,746	
Gross Sales	1,612,145	28,173,916	66,703,183	5,687,186	0	0	8,093,937		606,892	4,686,017	
Wayne											
Number of Taxpayers		49	51				10			7	
Gross Tax		341,100	1,435,581				90,098			118,719	
Gross Sales		4,937,390	20,508,304				1,287,117			1,805,730	
Webste											
Number of Taxpayers		25	23				7				4
Gross Tax		203,677	503,190				38,809				14,443
Gross Sales		2,953,140	7,188,432				554,419				206,335
Wilkinson											
Number of Taxpayers		15	42								
Gross Tax		175,607	282,267								
Gross Sales		3,140,424	4,032,393								
Winston											
Number of Taxpayers		39	47						6	6	
Gross Tax		559,199	1,252,009						7,741	272,780	
Gross Sales		7,988,555	17,885,841						110,587	4,141,311	
Yalobusha											
Number of Taxpayers	4	27	45	5			6		4	6	
Gross Tax	0	88,128	356,265	1,941			62,959		20,408	8,305	
Gross Sales	0	1,258,977	5,089,506	27,731			899,415		291,538	118,646	
Yazo											
Number of Taxpayers		43	87	16			12		6	9	
Gross Tax		308,258	1,535,012	9,306			25,523		20,280	59,174	
Gross Sales		5,147,680	21,928,746	132,942			364,614		337,487	845,341	
Total For Counties											
Number of Taxpayers	236	6,355	10,504	2,406	687	253	1,431	12	1,383	1,545	358
		\$105,864,415	\$380,922,065	\$9,059,923	\$252,116	\$4,079	\$22,795,469	\$66,574	\$9,420,634	\$39,668,375	\$1,834,192
Gross Sales	\$63,202,566	\$1,529,434,447	\$5,442,119,751	\$129,427,471	\$3,601,651	\$58,268	\$326,748,760	\$984,362	\$135,281,677	\$635,076,707	\$29,393,299
Out Of State											
. ,	14	310	38	62	78	34	480	6	537	780	153
	\$0	\$2,294,191	\$1,023,412	\$275,530	\$13,178	\$522	\$7,783,544	\$173,579	\$4,194,106	\$34,070,551	\$2,651,843
	\$0	\$33,204,729	\$14,620,175	\$3,936,138	\$188,263	\$10,720	\$111,286,679	\$2,479,695	\$60,059,880	\$499,690,502	\$38,786,243
Total For State											
	250	6,665	10,542	2,468	765	287	1,911	18		2,325	511
	\$3,949,910	\$108,158,606	\$381,945,477	\$9,335,453	\$265,294	\$4,601	\$30,579,013	\$240,152	\$13,614,740	\$73,738,926	\$4,486,035
Gross Sales	\$63,202,566	\$1,562,639,176	\$5,456,739,926	\$133,363,609	\$3,789,914	\$68,988	\$438,035,439	\$3,464,057	\$195,341,557	\$1,134,767,209	\$68,179,541



Income Tax

Income Tax Summary	page 95
Who Pays Income Tax?	page 96
Individual Check-Offs & Offsets	page 97
Individual Income by County	page 98
Corporate & Franchise by Industry	page 99
Corporate Tax Credits	page 99
Corporate & Franchise by County	page 100









Mississippi Department of Revenue Annual Report Fiscal Year 2018

Income Taxes Support the State General Fund

Mississippi enacted the state's first income tax in 1912. At that time, the tax rate was ½ of 1% imposed on all net income in excess of \$2,500. Over 100 years later, the laws have been amended numerous times providing exemptions, deductions, exclusions, inclusions and various filing status classifications. Income tax is imposed on the net taxable income of individuals, corporations, estates and trusts.

The chart below provides the amounts transferred to the State's General Fund and which revenues are utilized by other agencies to provide services to the citizens of Mississippi, such as education and public safety.

Individual Income Tax	FY 2018	FY 2017	Change
General Fund	\$1,826,570,133	\$1,781,661,110	2.52%
Income Tax Withheld Job Incentive / Advantage	\$10,103,358	\$24,503,374	-58.77%
Income Tax Production Company Rebate	\$5,658,626	\$12,559,869	-54.95%
MS Major Economic Impact Authority Rebate Fund	\$3,805,626	\$4,352,743	-12.57%
Tax Refunds	\$384,276,583	\$397,658,967	-3.37%
Income Tax Withheld Collection Fee	\$511,100	\$757,836	-32.56%
Total Individual Income Tax Transfers	\$2,230,925,426	\$2,221,493,898	0.42%
Corporate and Franchise Tax	FY 2018	FY 2017	
General Fund	\$572,298,842	\$563,983,230	1.47%
Economic Redevelopment Incentive Corporate Fund	\$22,367	\$0	
Tax Refunds	\$90,254,044	\$125,157,089	-27.89%
Total Corporate Tax Transfers	\$662,575,252	\$689,140,319	-3.85%



1%

Corporate and Franchise Transfers



"There is hereby assessed and levied...upon the entire net income of every resident individual, corporation, association, trust or estate...a tax at the following rates:

On the first Five Thousand Dollars (\$ 5,000.00) of taxable income, or any part thereof, at the rate of three percent (3%); On the next Five Thousand Dollars (\$ 5,000.00) of taxable income, or any part thereof, at the rate of four percent (4%); and On all taxable income in excess of Ten Thousand Dollars (\$ 10,000.00), at the rate of five percent (5%.)"

■State General Fund

Who Pays Income Tax?



Income Level of			Number of	
Taxpayers	Tax Paid	%	Taxpayers	%
Less than \$30k	\$101,233,319	6.21%	438,273	36.06%
\$30k to \$40K	\$98,754,265	6.06%	151,338	12.45%
\$40k to \$50K	\$99,215,699	6.08%	112,222	9.23%
\$50k to \$60K	\$95,591,008	5.86%	88,403	7.27%
\$60k to \$70K	\$91,447,673	5.61%	72,917	6.00%
\$70k to \$100K	\$246,009,961	15.09%	155,526	12.80%
\$100k to \$200K	\$402,283,926	24.67%	152,436	12.54%
\$200k to \$1M	\$331,977,279	20.36%	41,740	3.43%
Over \$1M	\$164,278,868	10.07%	2,557	0.21%
	\$1,630,791,998	100%	1,215,412	100%

81.7% of Individual Income tax is paid by those making over \$50,000 annually. They represent 42% of the total number of taxpayers.

55% of the tax is paid by those making over \$100,000 annually. They represent 16% of the total number of taxpayers.

438,273 taxpayers (36%) reported income of less than \$30,000 annually. Together they paid 6.21% of the total tax.

Corporate Income Tax based on tax year 2016

	Number of Corporate Taxpayers	Total Income Tax Liability	Tax Due
	39,263	Zero	\$0
	16,194	Less than \$150	\$326,037
	1,603	From \$150 to \$350	\$382,659
	12,324	Over \$350	\$287,526,650
Tota	69,384		\$288,235,346

18% of taxpayers pay 99% of the Corporate Income Tax.

Individual Income

Voluntary Check Offs

An Individual Income Taxpayer may designate a portion of an income tax refund to authorized organizations.

Organization	FY 2018	FY 2017
Wildlife Heritage Fund	\$9,934	\$10,121
Educational Trust Fund	\$11,927	\$17,982
Commission for Volunteer Service Fund	\$4,739	\$4,580
MS Burn Care Fund	\$18,704	\$20,020
Military Family Relief Fund	\$112,057	\$0
MS Wildlife, Fisheries and Parks Foundation	\$23,411	\$22,453
MS Bicentennial Celebration Fund	\$1,734	\$3,029
Total Checkoffs	\$182,506	\$78,185

Offsets

An Individual Income Tax refund may be offset or reduced by a taxpayer's delinquent debt due to state agencies or universities.

Organization	FY 2018	FY 2017
Institute of Higher Learning	\$70,103	\$77,247
University of Mississippi	\$181,021	\$156,239
Jackson State University	\$3,334	\$6,783
Department of Human Services	\$3,123,433	\$706,444
Medicaid	\$0	\$0
MS Dept of Employment Security	\$1,177,665	\$1,504,542
Collection Fee (DOR)	\$347,590	\$239,840
Total Offsets	\$4,903,146	\$2,688,095

782,903 Individual Tax Refunds Issued

\$376,498,887 Returned to MS Taxpayers

(Tax Year 2016 filed in Calendar 2017)

Individual Income Tax by County

County	Returns Filed	Gross Income Tax	Net Taxable Income	County	Returns Filed	Gross Income Tay	Net Taxable Income
County	i ileu	Gross income rax	Net Taxable Illcome	County	i ileu	Gross income rax	Net Taxable Illcome
Adams	10,869	\$14,580,335	\$314,811,352	Marshall	12,301	\$11,538,223	\$257,953,904
Alcorn	12,013	\$15,998,020	\$348,851,519	Monroe	12,316	\$14,561,167	\$321,677,988
Amite	3,707	\$4,750,112	\$103,552,886	Montgomery	3,788	\$3,580,308	\$80,047,278
Attala	6,532		\$149,791,584	Neshoba	9,121	\$10,958,839	\$240,660,557
Benton	2,593	\$2,159,457	\$48,604,743	Newton	7,310	\$8,153,359	\$180,888,415
Bolivar	11,407	\$13,744,157	\$299,932,449	Noxubee	3,426	\$3,490,363	\$76,823,246
Calhoun	5,185	\$4,824,753	\$108,721,182	Oktibbeha	15,309	\$21,262,527	\$461,647,427
Carroll	3,019	\$4,277,716	\$92,876,362	Panola	12,463	\$13,009,427	\$286,452,584
Chickasaw	6,586	\$6,364,573	\$142,042,719	Pearl River	17,375	\$22,701,765	\$494,880,474
Choctaw	3,123	\$3,070,981	\$68,615,908	Perry	3,865	\$4,112,696	\$91,115,107
Claiborne	2,896	\$2,326,730	\$52,122,364	Pike	13,769	\$15,125,609	\$331,229,422
Clarke	5,454	\$6,841,550	\$149,746,541	Pontotoc	10,801	\$12,067,937	\$270,206,343
Clay	7,159	\$8,218,564	\$180,088,786	Prentiss	9,066	\$9,150,352	\$205,322,088
Coahoma	7,660	\$7,765,243	\$170,113,376	Quitman	2,350	\$1,595,955	\$36,233,703
Copiah	9,825	\$10,184,440	\$225,703,193	Rankin	55,631	\$102,491,469	\$2,209,829,876
Covington	6,797	\$7,120,478	\$157,522,798	Scott	9,516	\$9,752,081	\$217,654,791
Desoto	64,894	\$105,547,441	\$2,284,878,950	Sharkey	1,343	\$1,394,922	\$30,692,087
Forrest	28,950	\$42,666,731	\$920,042,664	Simpson	8,961	\$10,027,660	\$221,427,347
Franklin	2,688	\$3,403,141	\$74,531,521	Smith	4,943	\$6,188,522	\$135,973,739
George	8,028	\$11,747,004	\$255,513,781	Stone	5,771	\$6,846,876	\$150,772,249
Greene	3,276	\$4,189,837	\$91,833,884	Sunflower	7,477	\$7,034,803	\$155,322,766
Grenada	8,296	\$9,888,690	\$216,948,576	Tallahatchie	3,960	\$3,107,418	\$69,885,858
Hancock	14,646	\$20,467,036	\$444,078,488	Tate	9,520	\$11,314,851	\$249,339,486
Harrison	68,672	\$90,331,938	\$1,967,073,591	Tippah	7,919	\$8,138,457	\$182,346,753
Hinds	90,166	\$119,437,625	\$2,589,163,776	Tishomingo	6,814	\$7,267,054	\$162,670,260
Holmes	5,940	\$4,213,604	\$95,645,966	Tunica	3,716	\$2,767,763	\$62,245,901
Humphreys	2,693	\$2,292,766	\$50,947,710	Union	9,918	\$11,544,320	\$256,586,328
Issaquena	480	\$533,732	\$11,658,178	Walthall	4,536	\$4,495,223	\$99,513,878
Itawamba	7,664	\$8,801,391	\$196,690,496	Warren	17,145	\$23,661,263	\$513,842,381
Jackson	48,820	\$75,449,184	\$1,630,880,796	Washington	16,233	\$18,250,732	\$398,321,025
Jasper	5,768	\$6,190,341	\$137,034,344	Wayne	7,120	\$9,389,735	\$203,562,896
Jefferson	2,304	\$1,760,754	\$39,667,374	Webster	3,303	\$4,024,140	\$88,764,505
Jefferson Davis	4,096	\$3,612,677	\$80,492,237	Wilkinson	2,362	\$2,120,143	\$47,082,957
Jones	22,657	\$32,444,133	\$703,486,581	Winston	6,113	\$6,857,951	\$151,193,980
Kemper	2,811	\$2,382,783	\$53,745,532	Yalobusha	4,842	\$4,319,890	\$97,095,732
Lafayette	16,733	\$34,783,540	\$737,926,247	Yazoo	7,937	\$8,757,579	\$192,630,560
Lamar	19,383	\$43,475,609	\$921,689,425				
Lauderdale	27,223		\$906,230,854	Total For Counties	1,036,606	\$1,462,420,779	\$31,731,203,325
Lawrence	4,435		\$137,147,897				
Leake	7,128		\$181,761,058	Total Out-Of-State	128,055	\$146,841,273	\$3,154,197,700
Lee	34,278		\$1,170,064,785				
Leflore	9,480		\$276,428,792	GRAND TOTAL	1,164,661	\$1,609,262,052	\$34,885,401,025
Lincoln	11,958		\$378,739,247				
Lowndes	20,531	\$28,120,619	\$609,606,842				
Madison	40,850		\$2,486,684,514				
Marion	8,593	\$10,842,919	\$235,617,571				

Corporate Income and Franchise

By Industry Group

Industry Group	Number of			Taxes Before		Taxes After
	Taxpayers	Income Tax	Franchise Tax	Credits	Tax Credits	Credits
Agricultural	3,407	\$1,355,073	\$3,527,270	\$4,882,344	\$3,009	\$4,879,335
Mining	1,006	\$1,066,604	\$7,367,172	\$8,433,777	\$131,128	\$8,302,649
Construction	6,890	\$8,593,447	\$6,812,590	\$15,406,037	\$485,338	\$14,920,699
Manufacturing	6,334	\$126,417,965	\$89,969,225	\$216,387,190	\$27,941,028	\$188,446,162
Public Utilities	2,001	\$3,794,052	\$23,530,216	\$27,324,268	\$5,768,843	\$21,555,425
Wholesale & Retail Trade	8,568	\$85,468,737	\$47,559,383	\$133,028,120	\$20,393,055	\$112,635,065
Finance, Insurance & Real Estate	9,237	\$52,151,612	\$45,328,317	\$97,479,929	\$8,498,616	\$88,981,313
Services	19,245	\$76,692,125	\$48,031,638	\$124,723,762	\$16,356,875	\$108,366,887
Miscellaneous	12,696	\$4,000,667	\$4,268,560	\$8,269,227	\$43,495	\$8,225,732
	69.384	\$359,540,282	\$276,394,371	\$635,934,653	\$79,621,387	\$556,313,266
Totals	07,304	7337,340,202	7210,374,371	2033,734,033	7/7,021,30/	7550,515,200

Corporate Income Tax Credits

Type of Credit	FY 2018	# Accounts	FY 2017	# Accounts	FY 2016	# Accounts
Finance Company Privilege	\$767,946	43	\$586,749	53	\$698,789	58
Jobs Tax	\$9,953,463	27	\$14,504,157	33	\$9,092,351	31
Ad Valorem	\$20,068,427	646	\$16,024,119	715	\$12,110,475	766
Gaming	\$6,720,617	10	\$12,676,433	12	\$8,816,199	9
Manufacturing Investment	\$7,114,092	26	\$3,737,110	29	\$11,234,110	24
Bank Share	\$189,349	7	\$373,020	11	\$382,785	11
Rural Economic Development (RED)	\$8,168,986	22	\$13,174,153	28	\$11,027,973	33
Broadband Technology	\$17,678,036	53	\$15,070,168	56	\$9,428,329	62
New Market	\$4,903,682	12	\$4,169,851	8	\$5,627,660	10
* All Other Credits	\$4,056,789	14	\$6,165,861	24	\$1,322,405	10
Total Corporate Credits	\$79,621,387	860	\$86,481,621	969	\$69,741,076	1,014

*All Other Credits

The amounts of credits taken by three or less taxpayers are grouped together in order to protect the confidentiality of each taxpayer's financial information. The below listing provides the remaining Corporate Tax Credits available of which nine have been utilized at least once in the past three years.

Airport Cargo Charges Credit	Historical Rehab Credit	Prekindergarten Credit
Brownfield	Import Credit	Premium Retaliatory Insurance Credit
Child Care Credit	Insurance Guaranty Fund	R & D Skills
Enterprise Tax Credit	Job Training Credit	Reforestation
Export Credit	Land Donation	TANF Credit
Financial Institution New Jobs Tax Credit	National Headquarters Credit	

The above statistics are based on the Tax Year as reported.

Corporate Income and Franchise Tax by County

	Number of			Taxes Before		Taxes After
County	Taxpayers	Income Tax	Franchise Tax	Credits	Tax Credits	Credits
Adams	406	\$77,762	\$368,905	\$446,667	\$12,380	\$434,287
Alcorn	508	\$160,742	\$486,052	\$646,794	\$77,994	\$568,800
Amite	96	\$12,994	\$39,117	\$52,110	\$1,130	\$50,980
Attala	166	\$28,079	\$197,846	\$225,925	\$7,830	\$218,095
Benton	46	\$11,545	\$15,763	\$27,307	\$0	\$27,307
Bolivar	739	\$712,970	\$464,717	\$1,177,688	\$110,418	\$1,067,270
Calhoun	224	\$84,965	\$181,322	\$266,287	\$1,436	\$264,851
Carroll	68	\$18,675	\$46,239	\$64,914	\$8,123	\$56,791
Chickasaw	286	\$30,327	\$234,445	\$264,772	\$14,239	\$250,533
Choctaw	70	\$383	\$45,604	\$45,987	\$0	\$45,987
Claiborne	80	\$2,869	\$4,376,527	\$4,379,396	\$0	\$4,379,396
Clarke	91	\$14,175	\$57,541	\$71,717	\$0	\$71,717
Clay	162	\$191,983	\$227,577	\$419,560	\$2,060	\$417,500
Coahoma	635	\$785,860	\$672,414	\$1,458,274	\$13,096	\$1,445,178
Copiah	274	\$160,179	\$172,327	\$332,505	\$4,550	\$327,955
Covington	208	\$137,964	\$252,176	\$390,140	\$48,635	\$341,505
Desoto	1,144	\$1,074,591	\$918,166	\$1,992,757	\$15,994	\$1,976,763
Forrest	963	\$1,303,860	\$1,850,371	\$3,154,231	\$183,303	\$2,970,928
Franklin	703 70	\$1,303,860	\$1,830,371	\$3,134,231	\$7,481	\$143,086
George	185	\$107,712	\$137,676	\$245,388	\$0 \$0	\$245,388
Greene	85	\$6,171	\$24,941	\$31,111	\$0	\$31,111
Grenada	247	\$504,150	\$325,160	\$829,309	\$69,779	\$759,530
Hancock	387	\$294,501	\$390,389	\$684,890	\$253,545	\$431,345
Harrison	2,276	\$874,208	\$2,206,536	\$3,080,744	\$66,470	\$3,014,274
Hinds	3,675	\$11,017,114	\$13,080,112	\$24,097,226	\$2,566,864	\$21,530,362
Holmes	131	\$19,389	\$115,438	\$134,827	\$6,152	\$128,675
Humphreys	145	\$46,781	\$249,406	\$296,187	\$0	\$296,187
Issaquena	26	\$15,558	\$15,709	\$31,267	\$0	\$31,267
Itawamba	234	\$68,493	\$264,399	\$332,892	\$3,359	\$329,533
Jackson	1,370	\$710,826	\$1,270,416	\$1,981,242	\$857,854	\$1,123,388
Jasper	139	\$431,725	\$316,349	\$748,073	\$22,679	\$725,394
Jefferson	37	\$108,824	\$53,946	\$162,770	\$0	\$162,770
Jefferson Davis	73	\$28,389	\$38,554	\$66,943	\$4,544	\$62,399
Jones	665	\$7,781,386	\$1,457,318	\$9,238,704	\$1,417,433	\$7,821,271
Kemper	55	\$102,392	\$61,887	\$164,278	\$2,415	\$161,863
Lafayette	733	\$455,023	\$380,223	\$835,246	\$17,131	\$818,115
Lamar	764	\$152,312	\$383,103	\$535,416	\$17,238	\$518,178
Lauderdale	976	\$408,099	\$1,511,706	\$1,919,805	\$102,098	\$1,817,707
Lawrence	90	\$18,819	\$50,055	\$68,873	\$0	\$68,873
Leake	124	\$44,427	\$71,581	\$116,009	\$4,717	\$111,292
Lee	1,441	\$5,698,401	\$5,162,906	\$10,861,307	\$1,402,155	\$9,459,152
Leflore	553	\$1,357,538	\$2,072,908	\$3,430,446	\$93,651	\$3,336,795
Lincoln	535	\$282,725	\$478,832	\$761,557	\$35,430	\$726,127
Lowndes	764	\$741,955	\$764,424	\$1,506,380	\$44,128	\$1,462,252
Madison	2,747	\$8,616,140	\$4,128,654	\$12,744,794	\$4,584,295	\$8,160,499
Marion	376	\$163,498	\$560,587	\$724,085	\$100,759	\$623,326
Mississippi Department	of Revenue Annual Rep	oort Fiscal Year 2018				

Corporate Income and Franchise Tax by County

	Number of			Taxes Before		Taxes After
County	Taxpayers	Income Tax	Franchise Tax	Credits	Tax Credits	Credits
Marshall	175	\$152,804	\$904,527	\$1,057,332	\$9,022	\$1,048,310
Monroe	341	\$331,008	\$244,007	\$575,015	\$103,881	\$471,134
Montgomery	85	\$23,287	\$92,191	\$115,478	\$0	\$115,478
Neshoba	253	\$1,508,947	\$524,473	\$2,033,420	\$67,785	\$1,965,635
Newton	160	\$28,820	\$88,651	\$117,471	\$5,884	\$111,587
Noxubee	84	\$31,282	\$73,581	\$104,863	\$0	\$104,863
Oktibbeha	420	\$1,775,007	\$168,896	\$1,943,903	\$26,180	\$1,917,723
Panola	302	\$450,169	\$346,362	\$796,531	\$24,907	\$771,624
Pearl River	467	\$83,026	\$286,085	\$369,111	\$11,612	\$357,499
Perry	62	\$5,880	\$48,322	\$54,202	\$0	\$54,202
Pike	501	\$421,536	\$497,161	\$918,697	\$102,076	\$816,621
Pontotoc	273	\$854,680	\$428,253	\$1,282,933	\$688,396	\$594,537
Prentiss	311	\$211,152	\$102,494	\$313,646	\$76,294	\$237,352
Quitman	89	\$12,994	\$161,385	\$174,379	\$45,320	\$129,059
Rankin	3,073	\$2,167,989	\$2,252,161	\$4,420,150	\$167,778	\$4,252,372
Scott	319	\$249,509	\$320,858	\$570,367	\$13,302	\$557,065
Sharkey	235	\$48,922	\$132,345	\$181,266	\$0	\$181,266
Simpson	264	\$130,914	\$429,991	\$560,905	\$344	\$560,561
Smith	99	\$28,413	\$64,890	\$93,303	\$9,485	\$83,818
Stone	193	\$154,236	\$236,266	\$390,502	\$2,409	\$388,093
Sunflower	503	\$795,430	\$689,170	\$1,484,600	\$475,272	\$1,009,328
Tallahatchie	110	\$71,009	\$94,169	\$165,178	\$48,090	\$117,088
Tate	129	\$78,367	\$107,649	\$186,017	\$2,250	\$183,767
Tippah	245	\$415,538	\$341,884	\$757,422	\$301,167	\$456,255
Tishomingo	206	\$26,835	\$225,831	\$252,666	\$35,232	\$217,434
Tunica	306	\$68,837	\$371,202	\$440,039	\$5,124	\$434,915
Union	254	\$925,361	\$320,541	\$1,245,903	\$266,000	\$979,903
Walthall	148	\$17,401	\$74,868	\$92,269	\$8,093	\$84,176
Warren	696	\$357,495	\$993,758	\$1,351,253	\$17,910	\$1,333,343
Washington	975	\$659,632	\$831,644	\$1,491,277	\$46,526	\$1,444,751
Wayne	231	\$599,946	\$512,501	\$1,112,447	\$20,096	\$1,092,351
Webster	98	\$67,439	\$39,022	\$106,461	\$5,103	\$101,358
Wilkinson	72	\$13,609	\$42,745	\$56,355	\$0	\$56,355
Winston	195	\$37,314	\$513,612	\$550,927	\$12,403	\$538,524
Yalobusha	92	\$99,976	\$103,493	\$203,470	\$0	\$203,470
Yazoo	312	\$213,780	\$269,707	\$483,486	\$56,979	\$426,507
Total For Counties	37,347	\$58,032,264	\$59,218,345	\$117,250,609	\$14,836,285	\$102,414,324
Total Out-Of-State	32,037	\$301,507,643	\$217,175,124	\$518,682,766	\$64,785,102	\$453,897,664
Grand Total	69,384	\$359,539,907	\$276,393,469	\$635,933,376	\$79,621,387	\$556,311,989



Gaming and Severance

Gaming Tax Collections and Transfers page 105

Severance Tax Collections and Transfers page 106

Severance Distributions to Counties page 107









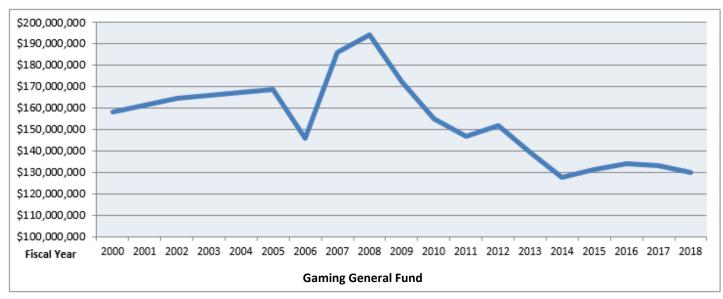
Mississippi Department of Revenue Annual Report Fiscal Year 2018

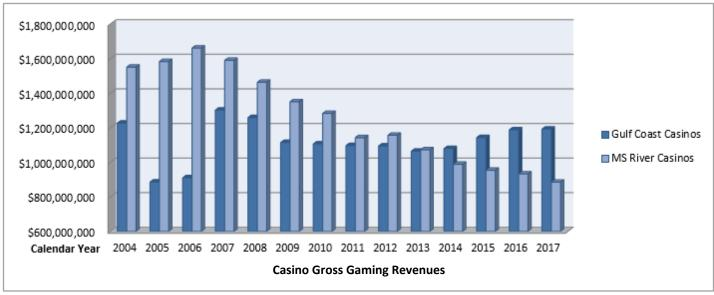
Gaming Taxes

All legal gaming conducted in Mississippi is subject to taxation. All establishments where gaming is conducted and where gambling devices are operated, and manufacturers, sellers and distributors of certain gambling devices and equipment are subject to tax.

Transfers from Gaming Tax Collections Fiscal Year 2018 14% \$129,880,182 State General Fund Highway Construction Bond Sinking Fund \$33,000,000 19% 52% Catfish Row Museum Construction Fund \$0 \$0 EE Bass Cultural Arts Center Fund \$3,000,000 Gulf Coast Aquarium Fund 15% \$48,092,764 Municipalities Counties \$35,182,672 **Total Transfers** \$249,155,618

■State General Fund ■ Highway Construction Bond and Other Funds ■ Municipalities ■ Counties





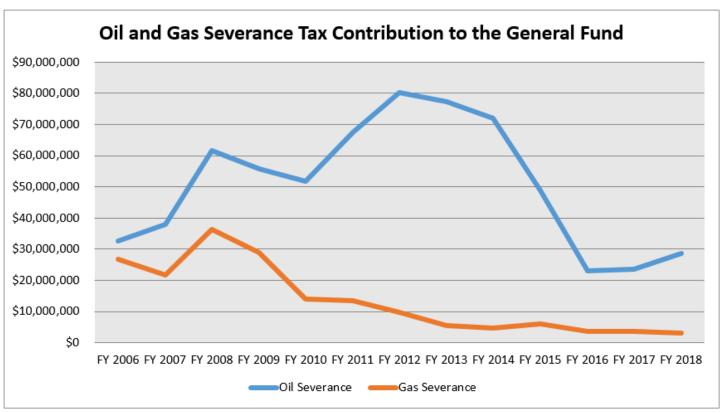
Hurricane Katrina, August 29, 2005 impacted all Coast casinos. The economic recession impacted 2008, 2009, and 2010. The Mississippi River Flood occurred during 2011 and impacted most river casinos.

Severance Taxes

Severance Taxes are imposed on persons who remove or extract certain natural resources from within the soil or waters of Mississippi. Oil and Gas are taxed at 6% of the value determined at the point of production. The tax rates for Timber Severance are determined upon type, quantity or weight of timber products produced and vary by the type of product.

FY 2018 Transfers with Comparison to Prior Year

	FY 2018	FY 2017	Change
Timber Severance Tax			
General Fund	\$11,727	\$5,606	109.19%
Counties	\$779,931	\$777,265	0.34%
Forest Resources	\$3,097,440	\$3,087,691	0.32%
Timber Severance Tax Transfers	\$3,889,098	\$3,870,562	0.48%
Oil Severance Tax			
on severalise rax			
General Fund	\$28,604,854	\$23,599,127	21.21%
Counties	\$9,951,081	\$9,091,513	9.45%
Oil Severance Tax Transfers	\$38,555,935	\$32,690,639	17.94%
Gas Severance Tax			
General Fund	\$3,201,060	\$3,667,740	-12.72%
Counties	\$1,631,330	\$1,830,734	
Gas Severance Tax Transfers	\$4,832,391	\$5,498,473	-12.11%
■St	ate General Fur	nd Countie	s ■ Fore



Severance Tax Distributions to Counties

County	Gas Severance	Oil Severance	Timber Severance	Total Payments	County	Gas Severance	Oil Severance	Timber Severance	Total Payments
Adams	\$13,186	\$518,870	\$4,032	\$536,088	Leflore		\$6,577	\$158	\$6,735
Alcorn			\$4,273	\$4,273	Lincoln	\$57	\$463,760	\$17,357	\$481,175
Amite	\$8,182	\$685,363	\$30,003	\$723,548	Lowndes	\$8,785	\$12,332	\$2,760	\$23,877
Attala			\$28,919	\$28,919	Madison			\$9,244	\$9,244
Benton			\$1,146	\$1,146	Marion	\$118,797	\$34,852	\$13,514	\$167,163
Bolivar			\$1,057	\$1,057	Marshall			\$2,028	\$2,028
Calhoun			\$12,401	\$12,401	Monroe	\$50,850	\$32,068	\$11,014	\$93,932
Carroll			\$10,451	\$10,451	Montgomery			\$88'8\$	\$8,888
Chickasaw	\$8,882	\$1,084	\$5,308	\$15,273	Neshoba			\$18,588	\$18,588
Choctaw			\$13,355	\$13,355	Newton			\$16,065	\$16,065
Claiborne	\$1,386		\$10,994	\$12,380	Noxubee			\$14,861	\$14,861
Clarke	\$2,845	\$327,082	\$30,283	\$360,211	Oktibbeha	\$131,318		\$7,710	\$139,028
Clay	\$11,213	\$1,396	\$5,933	\$18,542	Panola			\$3,588	\$3,588
Coahoma			869\$	\$69\$	Pearl River	\$19,715	\$16,647	\$4,998	\$44,360
Copiah			\$20,483	\$20,483	Perry	\$3,717	\$147,043	\$14,474	\$165,234
Covington	\$129,440	\$390,469	\$10,051	\$529,959	Pike	\$65	\$350,649	\$8,251	\$358,965
Desoto			\$772	\$772	Pontotoc	\$4,745		\$5,371	\$10,116
Forrest	\$13,114	\$16,738	\$6,439	\$36,291	Prentiss			\$6,522	\$6,522
Franklin	\$498	\$257,528	\$21,020	\$279,045	Quitman			\$1	\$1
George			\$3,111	\$3,111	Rankin		\$9,837	\$18,627	\$28,464
Greene	\$22,033	\$55,640	\$19,683	\$97,356	Scott		\$1,217	\$20,500	\$21,717
Grenada			\$8,121	\$8,121	Sharkey			\$177	\$177
Hancock			\$1,488	\$1,488	Simpson	\$8,130	\$132,419	\$12,406	\$152,955
Harrison			\$2,399	\$2,399	Smith	\$126,463	\$488,171	\$16,421	\$631,054
Hinds	\$5,603	\$119,283	\$7,132	\$132,017	Stone			\$5,781	\$5,781
Holmes		\$221	\$7,994	\$8,215	Sunflower			\$0	\$0
Humphreys			\$64	\$64	Tallahatchie			\$947	\$947
Issaquena			\$2,141	\$2,141	Tate			\$693	\$693
Itawamba	\$13		\$9,355	\$9,368	Tippah			\$3,951	\$3,951
Jackson			\$3,752	\$3,752	Tishomingo			\$8,405	\$8,405
Jasper	\$68,76\$	\$1,238,869	\$14,819	\$1,351,583	Tunica			\$72	\$72
Jefferson	\$5,253	\$49,766	\$13,594	\$68,613	Union	\$87,413		\$3,926	\$91,339
Jefferson Davis	\$228,344	\$110,797	\$11,104	\$350,245	Walthall	\$17,618	\$10,836	\$10,613	\$39,067
Jones	\$108,094	\$1,531,599	\$11,033	\$1,650,726	Warren	\$5,695	\$7,571	\$6,191	\$19,457
Kemper	\$12,684		\$25,337	\$38,022	Washington			\$658	\$658
Lafayette			\$4,520	\$4,520	Wayne	\$31,386	\$1,064,168	\$21,617	\$1,117,171
Lamar	\$193,541	\$226,020	\$10,427	\$429,987	Webster			\$13,040	\$13,040
Lauderdale			\$16,354	\$16,354	Wilkinson	\$5,479	\$442,196	\$15,987	\$463,661
Lawrence	\$15,742	\$28,598	\$13,736	\$58,076	Winston			\$18,639	\$18,639
Leake			\$18,327	\$18,327	Yalobusha			\$4,832	\$4,832
Lee	\$7,313		\$1,482	\$8,795	Yazoo	\$125,838	\$1,171,419	\$4,462	\$1,301,720

\$12,362,343

\$779,931

\$9,951,081

Grand Totals \$1,631,330



Alcoholic Beverages

ABC Collections and Transfers	page 111
Breakdown of Cost on Average Purchase	page 112
Product Sales and Collections by County	page 113
Permit Fees Distributed to Counties and Municipalities	page 115
Collections and Volume Sales Since 1967	page 116
Wet Dry Map for Alcoholic Beverages	page 117









Mississippi Department of Revenue Annual Report Fiscal Year 2018

ABC Collections and Transfers

The Mississippi Alcoholic Beverage Control was created for the purpose of enforcing the liquor laws and for the distribution of alcohol products in this state. Along with 17 other states, Mississippi is a control state meaning it exercises complete control over the wholesale distribution of alcoholic beverages. All legal alcohol entering Mississippi from manufacturers must be shipped directly to the ABC's Liquor Distribution Center from which ABC sells the products to licensed retailers for ultimate sale to the public.

An alcoholic beverage is either a distilled spirit or a wine product that contains more than 5% alcohol by weight. Beer and light wine products are not included and are not distributed by the ABC. The excise tax on sparkling wine and champagne is \$1.00 per gallon, other wines are 35 cents per gallon, and distilled spirits are \$2.50 per gallon. Additionally, all alcoholic beverage products are subject to an additional 27%% markup on the wholesale purchase of alcoholic beverages. A permit is required to sell alcohol in this state.

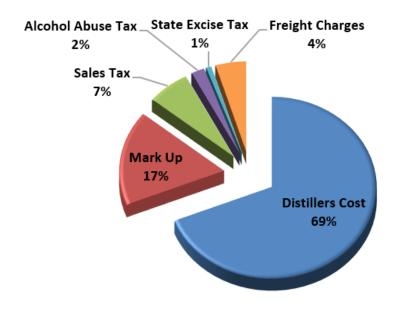
The below collections result from the operations of the Liquor Distribution Center and the licensing of retail businesses.

		Fiscal Year 2018	Fiscal Year 2017
Collections and Source		442.050.004	* * * * * * * *
	Net Proceeds from Sales	\$63,858,394	\$62,054,742
	Excise Tax	\$12,871,422	\$12,739,090
	Permit Filing Fees	\$87,140	\$88,565
	Permit License Fees	\$4,313,431	\$4,177,639
	Alcohol Abuse Tax	\$7,828,701	\$7,599,823
	Sales Tax	\$25,264,938	\$24,563,382
	Interest Earned	\$0	\$0
	Miscellaneous	\$0	\$0
	Permit Fines	\$8,500	\$16,000
	Total Collections	\$114,232,526	\$111,239,242
Transfers			
	Profit	\$64,224,415	\$61,864,120
	Excise Tax	\$12,962,134	\$12,708,518
	Permit Fees	\$1,252,032	\$1,227,582
	Other Interest	\$0	\$0
	Miscellaneous	\$0	\$1,193
	Permit Fines	\$9,000	\$14,500
	Transferred to General Fund	\$78,447,580	\$75,815,913
	Cities and Counties (Permit Fees)	\$3,149,324	\$3,025,486
	Department of Mental Health (Alcohol Abuse)	\$7,873,568	\$7,576,339
	Department of Revenue (Sales Tax)	\$25,412,805	\$24,488,884
	Total Transfers	\$114,883,277	\$110,906,622

Collections are transferred the month following collection. June 2017 collections were transferred in July 2017, which is the first month of Fiscal Year 2018.

[&]quot;...It shall specifically be the duty of the Commissioner of Revenue, and he shall have power and authority...to administer and enforce the "Local Option Alcoholic Beverage Control Law," being Section 67-1-1 et seq..." MCA § 27-3-31

Breakdown of Cost Based on Average Purchases FY 2018



WINE Average Cost for a 750 ml bottle of distilled spirits

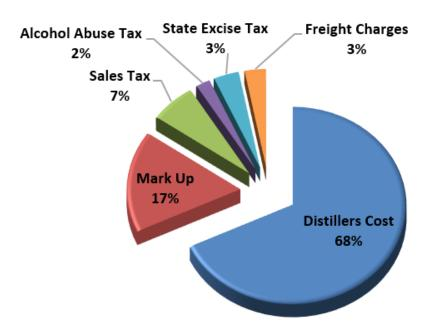
\$8.87

Distillers Cost	\$6.12
Mark Up	\$1.50
Sales Tax	\$0.58
Alcohol Abuse Tax	\$0.18
State Excise Tax	\$0.07
Freight Charges	\$0.42
Average Cost	\$8.87

SPIRITS Average Cost for a 750 ml bottle of distilled spirits

\$13.72

Distillers Cost	\$9.33
Mark Up	\$2.29
Sales Tax	\$0.90
Alcohol Abuse Tax	\$0.28
State Excise Tax	\$0.50
Freight Charges	\$0.42
Average Cost	\$13.72



ABC Product Sales and Tax Collections by County

Taxes Collected by ABC from the Sale of Product

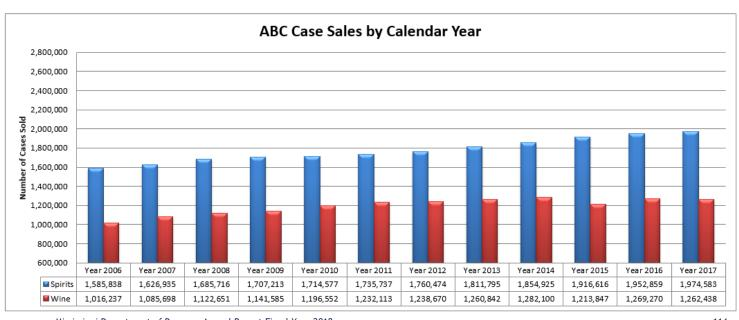
County	Number of Permits	ABC Gross Sales	7% Sales Tax	Excise Tax	Alcohol Abuse Tax	Total Sales and Tax	Retail Cost of Product
	remits	Jules			Abuse Tux	Collections	Troduct
				*	***		
Adams	51	\$3,740,931	\$261,865	\$138,676	\$80,568	\$4,222,040	\$4,002,797
Alcorn	22	\$3,658,974	\$256,128	\$149,824	\$78,301	\$4,143,228	\$3,915,102
Amite	2	\$301,990	\$21,139	\$14,216	\$6,431	\$343,776	\$323,129
Attala	7	\$1,351,671	\$94,617	\$58,818	\$28,825	\$1,533,931	\$1,446,288
Bolivar	26	\$4,793,758	\$335,563	\$175,606	\$103,708	\$5,408,635	\$5,129,321
Calhoun	2	\$588,728	\$41,211	\$30,974	\$12,405	\$673,319	\$629,939
Carroll	4	\$469,545	\$32,868	\$20,290	\$10,069	\$532,773	\$502,414
Chickasaw	2	\$970,040	\$67,903	\$45,713	\$20,681	\$1,104,336	\$1,037,943
Claiborne	5	\$707,213	\$49,505	\$29,186	\$15,188	\$801,092	\$756,718
Clarke	4	\$237,906	\$16,653	\$9,565	\$5,107	\$269,233	\$254,560
Clay	11	\$2,235,733	\$156,502	\$83,029	\$48,234	\$2,523,499	\$2,392,235
Coahoma	21	\$3,346,485	\$234,254	\$140,299	\$71,618	\$3,792,656	\$3,580,739
Copiah	14	\$2,551,868	\$178,631	\$109,775	\$54,538	\$2,894,811	\$2,730,498
DeSoto	118	\$30,300,289	\$2,121,022	\$1,055,588	\$656,166	\$34,133,064	\$32,421,311
Forrest	82	\$13,418,804	\$937,007	\$468,932	\$291,344	\$15,116,087	\$14,355,811
Grenada	15	\$2,828,975	\$198,028	\$116,790	\$60,593	\$3,204,386	\$3,027,003
Hancock	62	\$6,988,525	\$478,964	\$245,347	\$150,177	\$7,863,014	\$7,467,490
Harrison	276	\$39,824,665	\$2,722,384	\$1,300,469	\$863,360	\$44,710,877	\$42,547,049
Hinds	180	\$51,321,136	\$3,582,612	\$1,693,475	\$1,115,189	\$57,712,412	\$54,903,748
Holmes	9	\$1,539,980	\$107,799	\$72,510	\$32,712	\$1,753,000	\$1,647,779
Humphreys	5	\$618,786	\$43,315	\$28,440	\$13,185	\$703,726	\$662,101
Issaquena	1	\$1,176	\$82	\$45	\$26	\$1,329	\$1,259
Itawamba	4	\$682,699	\$47,789	\$30,578	\$14,528	\$775,594	\$730,488
Jackson	132	\$17,942,158	\$1,255,953	\$644,293	\$386,697	\$20,229,101	\$19,198,110
Jasper	3	\$492,458	\$34,472	\$21,624	\$10,562	\$559,116	\$526,930
Jefferson	4	\$569,126	\$39,839	\$26,752	\$12,142	\$647,859	\$608,964
Jefferson Davis	4	\$1,347,560	\$94,329	\$61,109	\$28,783	\$1,531,780	\$1,441,889
Jones	22	\$6,465,293	\$452,571	\$276,709	\$138,081	\$7,332,654	\$6,917,864
Kemper	2	\$360,286	\$25,220	\$17,875	\$7,652	\$411,032	\$385,505
Lafayette	100	\$14,930,560	\$1,045,140	\$437,841	\$325,664	\$16,739,205	\$15,975,699
Lamar	44	\$6,552,865	\$458,701	\$201,337	\$142,147	\$7,355,050	\$7,011,566
Lauderdale	56	\$10,295,084	\$711,924	\$399,741	\$221,123	\$11,627,872	\$11,007,009
Lawrence	4	\$247,439	\$17,321	\$9,668	\$5,342	\$279,771	\$264,760
Lee	84	\$14,944,959	\$1,046,148	\$557,248	\$321,495	\$16,869,851	\$15,991,107
Leflore	26	\$4,465,966	\$312,618	\$178,541	\$95,842	\$5,052,967	\$4,778,584
Lincoln	16	\$2,852,477	\$199,673	\$112,091	\$61,213	\$3,225,455	\$3,052,151
Lowndes	39	\$6,914,418	\$473,218	\$252,261	\$150,189	\$7,790,086	\$7,387,636
Madison	121	\$32,071,799	\$2,245,026	\$887,202	\$699,940	\$35,903,967	\$34,316,825
Marion	8	\$1,900,273	\$133,019	\$79,517	\$40,596	\$2,153,406	\$2,033,293
Marshall	12	\$2,526,438	\$176,851	\$110,554	\$53,942	\$2,867,785	\$2,703,289
Monroe	6	\$1,420,368	\$99,426	\$61,672	\$30,385	\$1,611,851	\$1,519,793
Montgomery	5	\$779,608	\$54,573	\$33,947	\$16,668	\$884,796	\$834,181
Neshoba	14	\$3,618,404	\$253,288	\$151,189	\$77,752	\$4,100,634	\$3,871,693
Noxubee	4	\$936,083	\$65,526	\$41,687	\$20,026	\$1,063,322	\$1,001,609
Mississip	pi Department of Re	evenue Annual Report F					113

ABC Product Sales and Tax Collections by County

Taxes Collected by ABC from the Sale of Product

County	Number of Permits	ABC Gross Sales	7% Sales Tax	Excise Tax	Alcohol Abuse Tax	Total Sales and Tax Collections	Retail Cost of Product
Oktibbeha	49	\$8,335,117	\$583,458	\$303,411	\$179,642	\$9,401,628	\$8,918,575
Panola	22	\$3,765,085	\$263,556	\$161,639	\$80,499	\$4,270,779	\$4,028,641
Pearl River	12	\$96,131	\$6,729	\$3,867	\$2,058	\$108,785	\$102,860
Perry	2	\$407,041	\$28,493	\$17,563	\$8,693	\$461,790	\$435,533
Pike	32	\$4,548,265	\$318,379	\$180,428	\$97,667	\$5,144,738	\$4,866,643
Pontotoc	4	\$1,226,175	\$85,832	\$56,912	\$26,026	\$1,394,945	\$1,312,008
Quitman	4	\$445,065	\$31,155	\$18,411	\$9,590	\$504,220	\$476,220
Rankin	58	\$967,534	\$66,873	\$28,226	\$21,029	\$1,083,661	\$1,034,406
Sharkey	1	\$492,094	\$34,447	\$23,418	\$10,460	\$560,419	\$526,541
Smith	1	\$38,783	\$2,715	\$1,410	\$837		\$41,497
Stone	3	\$1,016,175	\$71,132	\$41,871	\$21,715	\$1,150,894	\$1,087,308
Sunflower	23	\$2,915,895	\$204,113	\$119,601	\$62,643	\$3,302,251	\$3,120,008
Tallahatchie	6	\$677,005	\$47,390	\$31,089	\$14,399	\$769,884	\$724,396
Tate	6	\$2,092,888	\$146,502	\$85,623	\$50,406	\$2,375,420	\$2,239,391
Tippah	6	\$1,056,232	\$73,936	\$49,650	\$22,399	\$1,202,217	\$1,130,168
Tishomingo	3	\$620,281	\$43,420	\$30,523	\$13,099	\$707,322	\$663,701
Tunica	29	\$4,170,846	\$291,960	\$153,390	\$90,246	\$4,706,441	\$4,462,805
Union	8	\$1,696,795	\$118,776	\$73,001	\$36,206	\$1,924,777	\$1,815,570
Warren	50	\$7,091,682	\$496,419	\$259,260	\$153,591	\$8,000,952	\$7,588,100
Washington	40	\$7,997,064	\$559,795	\$316,095	\$171,900	\$9,044,854	\$8,556,859
Wayne	8	\$1,278,463	\$89,492	\$61,566	\$27,190	\$1,456,710	\$1,367,955
Wilkinson	5	\$413,353	\$28,935	\$17,951	\$8,857	\$469,096	\$442,288
Winston	7	\$1,369,839	\$95,889	\$65,643	\$29,028	\$1,560,398	\$1,465,728
Yalobusha	7	\$871,246	\$60,987	\$38,385	\$18,536	\$989,154	\$932,233
Yazoo	11	\$2,578,124	\$180,469	\$113,691	\$55,084	\$2,927,368	\$2,758,593
Totals	2,026	\$360,280,676	\$25,111,529	\$12,833,623	\$7,790,995	\$405,973,080	\$385,392,205

Note: Common Carrier & Native Wineries are included in the county classifications.



ABC Permit Fees Distributed to Counties and Municipalities

Counties Municipalities

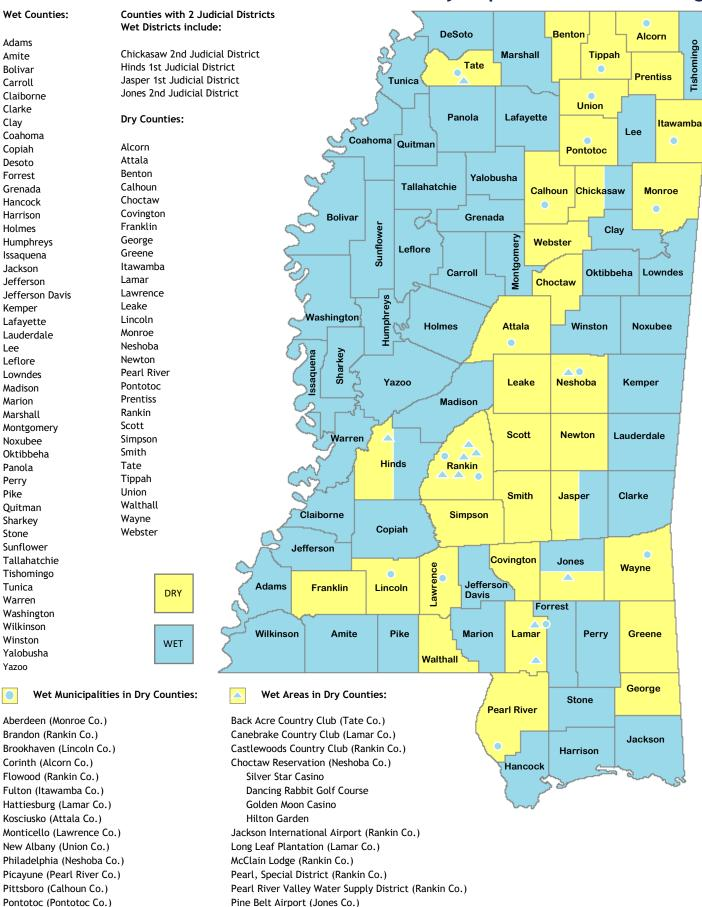
Adams	\$2,925	Abbeville	\$0	Guntown	\$2,250	Plantersville	\$450
Amite	\$2,723	Aberdeen	\$3,825	Hattiesburg	\$151,350	Pontotoc	\$4,050
Bolivar	\$0	Alligator	\$0 \$0	Hazlehurst	\$5,400	Pope	\$900
Calhoun	\$0	Anguilla	\$0	Heidelburg	\$900	Port Gibson	\$2,700
Carroll	\$0	Baldwyn	\$2,025	Hernando	\$15,975	Potts Camp	\$900
Chickasaw	\$225	Bassfield	\$1,800	Hollandale	\$2,700	Prentiss	\$1,800
Claiborne	\$225	Batesville	\$10,800	Holly Springs	\$5,175	Quitman	\$1,800
Clarke	\$0	Bay St. Louis	\$55,350	Horn Lake	\$11,025	Richton	\$900
Clay	\$450	Beaumont	\$900	Indianola	\$10,575	Ridgeland	\$138,675
Coahoma	\$5,550	Belmont	\$450	Inverness	\$900	Ripley	\$3,150
Copiah	\$0	Belzoni	\$3,600	Isola	\$0	Rollingfork	\$1,350
Desoto	\$1,350	Benoit	\$0	Itta Bena	\$900	Rosedale	\$900
Forrest	\$1,125	Benton	\$0	luka	\$900	Ruleville	\$1,125
Grenada	\$0	Bentonia	\$900	Jackson	\$330,649	Saltillo	\$1,800
Hancock	\$32,635	Biloxi	\$510,300	Jonestown	\$900	Sardis	\$1,800
Harrison	\$13,500	Boyle	\$1,125	Kilmichael	\$900	Schlater	\$900
Hinds	\$2,700	Brandon	\$5,175	Kosciusko	\$5,400	Scooba	\$0
Holmes	\$0	Brookhaven	\$15,300	Lambert	\$1,800	Senatobia	\$5,625
Humphreys	\$0	Brooksville	\$1,800	Laurel	\$22,706	Shannon	\$1,800
Issaquena	\$450	Burnsville	\$900	Leland	\$3,375	Shaw	\$1,800
Jackson	\$19,575	Byhalia	\$1,800	Lexington	\$1,800	Shelby	\$1,800
Jasper	\$1,800	Byram	\$7,751	Liberty	\$900	Shugualak	\$0
Jefferson	\$900	Caledonia	\$900	Long Beach	\$16,875	Silver City	\$225
Jefferson Davis	\$0	Canton	\$22,500	Louise	\$0	Soso	\$1,800
Jones	\$0	Carrollton	\$1,350	Louisville	\$4,950	Southaven	\$54,207
Kemper	\$0	Centreville	\$900	Lula	\$0	Starkville	\$67,125
Lafayette	\$9,700	Charleston	\$2,250	Maben	\$900	Sturgis	\$900
Lamar	\$4,050	Clarksdale	\$15,975	Macon	\$1,800	Summit	\$3,150
Lauderdale	\$0	Cleveland	\$17,950	Madison	\$36,825	Sumner	\$900
Lee	\$2,085	Clinton	\$12,150	Magnolia	\$2,250	Sunflower	\$1,800
Leflore	\$1,575	Coffeeville	\$0	Marion	\$2,250	Taylor	\$1,725
Lowndes	\$1,350	Columbia	\$6,975	Marks	\$2,250	Tchula	\$900
Madison	\$15,075	Columbus	\$34,650	Mccomb	\$25,425	Terry	\$1,800
Marion	\$0	Como	\$4,950	Meridian	\$54,250	Tunica	\$4,200
Marshall	\$2,250	Corinth	\$18,375	Merigold	\$2,925	Tupelo	\$75,175
Monroe	\$60	Crawford	\$900	Monticello	\$1,800	Tutwiler	\$900
Montgomery	\$0	Crenshaw	\$900	Moorehead	\$900	Vaiden	\$1,800
Neshoba	\$30,450	Crystal Springs	\$1,350	Moss Point	\$17,775	Verona	\$1,800
Noxubee	\$0	Dekalb	\$1,800	Mound Bayou	\$900	Vicksburg	\$52,425
Oktibbeha	\$3,150	Diamondhead	\$13,050	Natchez	\$48,510	Water Valley	\$3,600
Panola	\$0	D'Iberville	\$59,400	Nesbit	\$0	Waveland	\$6,225
Pearl River	\$10	Drew	\$1,800	Nettleton	\$1,350	Waynesboro	\$4,050
Perry	\$0	Durant	\$1,800	New Albany	\$7,125	Webb	\$0
Pike	\$2,250	Enterprise	\$450	North Carrollton	\$0	Wesson	\$900
Pontotoc	\$0	Fayette	\$2,700	Noxapater	\$0	West	\$0
Quitman	\$0	Flora	\$2,250	Oakland	\$900	West Point	\$9,925
Rankin	\$9,375	Flowood	\$55,672	Ocean Springs	\$63,825	Wiggins	\$2,250
Sharkey	\$0	Friars Point	\$900	Okolona	\$1,800	Winona	\$3,825
Stone	\$0	Fulton	\$1,800	Olive Branch	\$32,190	Winstonville	\$900
Sunflower	\$675	Gautier	\$11,925	Oxford	\$192,451	Woodville	\$1,800
Tallahatchie	\$450	Georgetown	\$900	Pascagoula	\$27,600	Yazoo City	6750
Tate	\$0	Glendora	\$0	Pass Christian	\$18,000	-	
Tishomingo	\$0	Gloster	\$900	Pearl	\$12,600		
Tunica	\$143,550	Goodman	\$1,800	Petal	\$7,200		
Warren	\$450	Greenville	\$34,200	Philadelphia	\$8,100		
Washington	\$5,175	Greenwood	\$22,485	Picayune	\$7,875		
Wilkinson	\$900	Grenada	\$13,050	Pickens	\$900		
Winston	\$0	Gulfport	\$173,838	Pittsboro	\$1,350	Total Municipalities	\$2,832,209
Yalobusha	\$225		,		. ,	•	. , ,
Yazoo	\$0						
	• •						
Total Counties	\$316,215						
	•						

ABC Gross Revenue Collections and Volume Sales Since 1967

Number of Cases Sold	759, 373 898, 832 1,061, 396 1,191, 768 1,313,110 1,534, 748 1,627,104 1,640,151 1,797, 456 1,954,095 2,059,957 2,113,954 1,955,516 1,935,543 1,855,216 1,875,436 1,935,543 1,846,528 1,875,436 1,924,249 1,948,881 2,003,085 2,039,630 2,03	2,961,424 3,089,226 3,170,735 3,197,406 3,282,441
Total Revenue	\$11,246,363 \$11,246,363 \$11,946,045 \$11,946,045 \$11,550,516 \$19,009,747 \$21,273,091 \$22,625,192 \$23,410,667 \$22,714,387 \$28,351,476 \$31,944,7070 \$40,280,420 \$40,280,420 \$41,380,801 \$44,980,671 \$43,874,921 \$44,980,671 \$43,874,921 \$44,980,671 \$43,874,921 \$44,980,671 \$43,874,921 \$43,277,591 \$44,980,671 \$43,874,921 \$43,277,591 \$44,980,671 \$43,874,921 \$43,277,591 \$44,980,671 \$43,874,980,671 \$43,874,980,671 \$43,647,551 \$43,647,551 \$43,647,551 \$44,980,671 \$45,644,551 \$45,644,551 \$45,644,551 \$45,646,526 \$55,105,655,526 \$55,105,938,941 \$82,853,009 \$82,853,009 \$82,853,009 \$82,488,229 \$95,362,438 \$99,45,149	\$106,456,098 \$105,519,375 \$106,574,200 \$111,239,242 \$114,232,526 \$2,869,378,686
Refund of Prior Warrant T	11.12 00.00 00	\$0 \$0 \$0 \$0 \$1.13
R Permit o	\$5,600 \$4,000 \$7,500 \$7,500 \$3,500 \$3,500	\$11,750 \$10,000 \$3,000 \$16,000 \$8,500
Misc.		\$5 \$0 \$1,193 \$0 \$0 \$0
Interest Earned	\$11,074 \$558,887 \$521,660 \$21,660 \$431,807 \$431,807 \$48,702 \$48,702 \$113 \$113 \$135 \$135 \$136 \$136 \$136 \$136 \$136 \$136 \$136 \$136	311.96 8 8 8 8 8 4 8 4 8 4 8 8 8 8 8 8 8 8 8 8
Permit ID Fees E	\$58,47 \$33,469 \$532,894 \$6,666 \$6 \$6 \$6 \$6 \$6 \$6 \$6 \$6 \$6 \$6 \$6 \$6	\$0
Warehouse Pe Surcharge Fe	\$177,378 \$1,224,341 \$1,239,211 \$1,210,797 \$1,252,836 \$1,221,726 \$723,144	\$3.266.160
Alcohol War Abuse Tax Surc		\$6,691,056 \$7,157,153 \$7,371,914 \$7,599,823 \$7,828,701
Sales Tax	\$1,147,824 \$2,320,442 \$2,620,758 \$2,854,554 \$3,193,897 \$3,193,897 \$3,193,897 \$3,401,796 \$3,505,894 \$4,758,703 \$4,17,451 \$5,550,878 \$5,107,166 \$6,194,795 \$7,287,706 \$7,327,801 \$1,747,977 \$11,77,977 \$11,77,977 \$11,707,80,333 \$11,77,971 \$11,009,033 \$11,009,033 \$11,009,033 \$11,009,037 \$11,009,037 \$11,009,037	\$21,756,871 \$23,185,457 \$23,868,993 \$24,563,382 \$25,264,938
Excise Tax Sa	54,087,917 54,830,794 55,633,854 56,191,212 56,668,581 57,347,164 57,763,130 57,347,164 57,763,130 57,954,870 58,561,649 59,134,862 510,083,470 510,465,404 510,465,404 510,256,646 510,256,640 510,256,640 510,247,680 510,247,680 511,273,564 511,502,405 511,502,405	\$11,965,220 \$12,515,225 \$12,639,827 \$12,739,090 \$12,871,422 \$486,161,111
Permit Fees Ex		\$5,711,625 \$5,965,585 \$3,930,466 \$4,266,204 \$4,400,570 \$167,235,041 \$
Net Proceeds from Sales Pe	\$4,828,867 \$5,567,423 \$6,681,861 \$7,520,372 \$8,153,146 \$9,267,250 \$9,919,741 \$10,423,278 \$11,679,390 \$12,116,939 \$12,160,508 \$13,479,476 \$17,712,639 \$13,712,639 \$13,712,639 \$13,712,639 \$1,870,269 \$41,672,116 \$41,672,116 \$11,672,116 \$11,672,116 \$11,672,116 \$11,672,116 \$11,672,116 \$11,672,116 \$11,672,116 \$11,672,116 \$11,672,116 \$11,672,116 \$11,672,116 \$11,672,116 \$11,672,116 \$11,672,116 \$11,672,116 \$11,672,116 \$11,672,116 \$11,672,117	\$60,319,567 \$56,685,955 \$58,758,806 \$62,054,742 \$63,858,394 \$1,479,905,379
Fiscal Year	\$ \$ \$ \$ \$ \$ \$ \$ \$ \$ \$ \$ \$ \$ \$ \$ \$ \$ \$	2014 2015 2016 2017 2018 Totals

Sales Tax rate was 5% 1967 through November, 1983; 6% December, 1983 through May, 1992; and 7% June 1992 to present date. Warehouse Surcharge was repealed February 1, 1988 when the loan for construction of the Liquor Distribution Center was paid in full. Beginning March 3, 1999, ABC no longer required employee ID cards and discontinued permittee ID fees. Prior to FY 2007, Miscellaneous and Permit Fines are included in the Net Proceeds of Sales.

Wet Dry Map for Alcoholic Beverages



Providence Hill (Hinds Co.)

Ripley (Tippah Co.)

Senatobia (Tate Co.) Waynesboro (Wayne Co.)



Petroleum Tax

Collections and Transfers	page 121
Distributions to Municipalities	page 122
Distributions to Counties	page 124
Quantities and Collections by Fuel Type	page 126









Mississippi Department of Revenue Annual Report Fiscal Year 2018

Petroleum Transfers

Mississippi Department of Transportation (MDOT) State Aid Road Program		\$299,690,510 \$55,215,766
Harrison County Road Protection	\$1,911,596	
Hancock County Road Protection	\$416,846	
Jackson County Road Protection	\$1,258,588	
Total Coastal Road Protection		\$3,587,030
Municipal Aid	\$1,544,779	\$1,544,779
County Distribution 5/14ths - Motor Fuel Tax		\$46,793,085
Harrison County Seawall	\$3,398,666	
Hancock County Seawall	\$741,119	
Jackson County Seawall	\$2,237,671	
Total Seawall Tax		\$6,377,455
Mississippi Aeronautics Commission		\$1,286,361
Department of Marine Resources		\$3,050,000
Department of Environmental Quality		\$821,690
MS Propane Education		\$110,924
Fire Marshall's Office		\$0
General Fund (Penalty Dyed-Diesel Fuel)		\$26,276
General Fund (Natural Gas)		\$663,201
General Fund (Compressed Gas)		\$287,368
Department of Wildlife, Fisheries and Parks		\$5,750,000
Locomotive Fuel Railroad Revitalization Fund		\$167,995
Total Transfers		\$425,372,440

Petroleum Tax Distributions to Municipalities From The Municipal Aid Fund

The municipal aid fund receives gasoline and special fuel taxes from the 5/14ths and 9/14ths share.

Municipality	FY 2018	FY 2017	Municipality	FY 2018	FY 2017	Municipality	FY 2018	FY 2017
Abbeville	\$1,283	\$1,283	Coahoma	\$1,107	\$1,107	Golden	\$585	\$585
Aberdeen	\$4,873	\$4,873	Coffeeville	\$2,772	\$2,772	Goodman	\$4,158	\$4,158
Ackerman	\$4,624	\$4,624	Coldwater	\$5,136	\$5,136	Greenville	\$25,568	\$25,568
Algoma	\$1,770	\$1,770	Collins	\$7,920	\$7,920	Greenwood	\$13,202	\$13,202
Alligator	\$598	\$598	Columbia	\$6,538	\$6,538	Grenada	\$13,004	\$13,004
Amory	\$6,352	\$6,352	Columbus	\$22,003	\$22,003	Gulfport	\$31,104	\$41,948
Anguilla	\$2,223	\$2,223	Como	\$3,837	\$3,837	Gunnison	\$1,300	\$1,300
Arcola	\$1,015	\$1,015	Corinth	\$13,564	\$13,564	Guntown	\$6,119	\$6,119
Artesia	\$1,320	\$1,320	Courtland	\$1,533	\$1,533	Hatley	\$1,416	\$1,416
Ashland	\$1,743	\$1,743	Crawford	\$1,923	\$1,923	Hattiesburg	\$29,304	\$37,992
Baldwyn	\$3,102	\$3,102	Crenshaw	\$2,655	\$2,655	Hazlehurst	\$3,481	\$3,481
Bassfield	\$778	\$778	Crosby	\$974	\$974	Heidelberg	\$2,199	\$2,199
Batesville	\$6,946	\$6,946	Crowder	\$2,136	\$2,136	Hernando	\$13,995	\$13,995
Bay Springs	\$5,470	\$5,470	Cruger	\$1,158	\$1,158	Hickory	\$1,623	\$1,623
Bay St. Louis	\$9,198	\$9,198	Crystal Springs	\$4,380	\$4,380	Hickory Flat	\$1,841	\$1,841
Beaumont	\$2,912	\$2,912	D Iberville	\$6,458	\$6,458	Hollandale	\$7,599	\$7,599
Beauregard	\$958	\$958	D Lo	\$1,384	\$1,384	Holly Springs	\$7,647	\$7,647
Belmont	\$6,189	\$6,189	Decatur	\$5,638	\$5,638	Horn Lake	\$17,017	\$25,890
Belzoni	\$6,845	\$6,845	DeKalb	\$3,492	\$3,492	New Houlka	\$1,917	\$1,917
Benoit	\$1,371	\$1,371	Derma	\$3,075	\$3,075	Houston	\$3,599	\$3,599
Bentonia	\$1,293	\$1,293	Doddsville	\$288	\$288	Indianola	\$9,276	\$9,276
Beulah	\$1,001	\$1,001	Drew	\$5,661	\$5,661	Inverness	\$2,993	\$2,993
Big Creek	\$462	\$462	Duck Hill	\$2,242	\$2,242	Isola	\$2,184	\$2,184
Biloxi	\$29,990	\$29,990	Dumas	\$1,439	\$1,439	Itta Bena	\$6,019	\$6,019
Blue Mountain	\$2,818	\$2,818	Duncan	\$1,216	\$1,216	luka	\$3,008	\$3,008
Blue Springs	\$684	\$684	Durant	\$8,019	\$8,019	Jackson	\$25,273	\$43,661
Bolton	\$1,488	\$1,488	Ecru	\$2,685	\$2,685	Jonestown	\$3,813	\$3,813
Booneville	\$8,684	\$8,684	Eden	\$303	\$303	Jumpertown	\$1,470	\$1,470
Boyle	\$1,869	\$1,869	Edwards	\$2,714	\$2,714	Kilmichael	\$2,141	\$2,141
Brandon	\$18,846	\$18,846	Ellisville	\$3,306	\$3,306	Kosciusko	\$6,889	\$6,889
Braxton	\$560	\$560	Enterprise	\$1,611	\$1,611	Kossuth	\$627	\$627
Brookhaven	\$11,647	\$11,647	Ethel	\$1,254	\$1,254	Lake	\$992	\$992
Brooksville	\$3,669	\$3,669	Eupora	\$6,728	\$6,728	Lambert	\$4,914	\$4,914
Bruce	\$5,817	\$5,817	Falcon	\$501	\$501	Laurel	\$13,780	\$13,780
Bude	\$3,255	\$3,255	Falkner	\$1,574	\$1,574	Leakesville	\$2,750	\$2,750
Burnsville	\$2,867	\$2,867	Farmington	\$6,558	\$6,558	Learned	\$247	\$247
Byhalia	\$3,987	\$3,987	Fayette	\$4,943	\$4,943	Leland	\$3,331	\$3,331
Byram	\$6,385	\$6,385	Flora	\$5,540	\$5,540	Lena	\$444	\$444
Caledonia	\$3,123	\$3,123	Florence	\$3,595	\$3,595	Lexington	\$5,193	\$5,193
Calhoun City	\$5,322	\$5,322	Flowood	\$6,792	\$6,792	Liberty	\$2,230	\$2,230
Canton	\$11,451	\$11,451	Forest	\$5,646	\$5,646	Long Beach	\$10,070	\$10,070
Carrollton	\$582	\$582	French Camp	\$533	\$533	Louin	\$848	\$848
Carthage	\$4,724	\$4,724	Friars Point	\$3,525	\$3,525	Louise	\$609	\$609
Cary	\$959	\$959	Fulton	\$3,934	\$3,934	Louisville	\$6,586	\$6,586
Centreville	\$5,157	\$5,157	Gattman	\$264	\$264	Lucedale	\$8,952	\$8,952
Charleston	\$6,579	\$6,579	Gautier	\$14,965	\$14,965	Lula	\$875	\$875
Chunky	\$998	\$998	Georgetown	\$840	\$840	Lumberton	\$6,387	\$6,387
Clarksdale	\$15,596	\$15,596	Glen	\$1,236	\$1,236	Lyon	\$1,028	\$1,028
Cleveland	\$9,938	\$9,938	Glendora	\$453	\$453	Maben	\$2,667	\$2,667
Clinton	\$14,014	\$14,014	Gloster	\$2,940	\$2,940	Macon	\$8,304	\$8,304
Mississippi	Department of	Revenue Annual I	Report Fiscal Year 2018					122

Petroleum Tax Distributions to Municipalities From The Municipal Aid Fund

The municipal aid fund receives gasoline and special fuel taxes from the 5/14ths and 9/14ths share.

Municipality	FY 2018	FY 2017	Municipality	FY 2018	FY 2017	Municipality	FY 2018	FY 2017
Madison	\$20,968	\$20,968	Philadelphia	\$7,427	\$7,427	Soso	\$1,148	\$1,148
Magee	\$4,378	\$4,378	Picayune	\$10,125	\$10,125	Southaven	\$21,100	\$24,363
Magnolia	\$7,260	\$7,260	Pickens	\$3,471	\$3,471	Starkville	\$18,937	\$23,727
Mantachie	\$3,504	\$3,504	Pittsboro	\$606	\$606	State Line	\$1,730	\$1,730
Mantee	\$711	\$711	Plantersville	\$3,393	\$3,393	Stonewall	\$3,332	\$3,332
Marietta	\$784	\$784	Polkville	\$2,499	\$2,499	Sturgis	\$8,164	\$778
Marion	\$4,160	\$4,160	Pontotoc	\$5,236	\$5,236	Summit	\$5,115	\$5,115
Marks	\$5,205	\$5,205	Pope	\$645	\$645	Sumner	\$948	\$948
Mathiston	\$2,138	\$2,138	Poplarville	\$8,682	\$8,682	Sumrall	\$4,352	\$4,352
Mayersville	\$1,675	\$1,675	Port Gibson	\$4,799	\$4,799	Sunflower	\$3,405	\$3,405
McComb	\$11,904	\$11,904	Potts Camp	\$1,602	\$1,602	Sylvarena	\$336	\$336
McCool	\$405	\$405	Prentiss	\$3,311	\$3,311	Taylor	\$986	\$986
McLain	\$1,351	\$1,351	Puckett	\$928	\$928	Taylorsville	\$4,059	\$4,059
Meadville	\$1,375	\$1,375	Purvis	\$6,661	\$6,661	Tchula	\$6,288	\$6,288
Mendenhall	\$7,669	\$7,669	Quitman	\$7,114	\$7,114	Terry	\$2,790	\$2,790
Meridian	\$30,584	\$30,584	Raleigh	\$4,386	\$4,386	Thaxton	\$1,929	\$1,929
Merigold	\$1,262	\$1,262	Raymond	\$5,074	\$5,074	Tishomingo	\$1,038	\$1,038
Metcalfe	\$3,001	\$3,001	Renova	\$1,921	\$1,921	Toccopola	\$738	\$738
Mize	\$1,020	\$1,020	Richland	\$6,001	\$6,001	Tremont	\$1,424	\$1,424
Monticello	\$4,811	\$4,811	Richton	\$3,271	\$3,271	Tunica	\$3,154	\$3,154
Montrose	\$429	\$429	Ridgeland	\$20,879	\$20,879	Tupelo	\$20,335	\$29,995
Moorhead	\$7,065	\$7,065	Rienzi	\$951	\$951	Tutwiler	\$3,304	\$3,304
Morgan City	\$7,003	\$7,003	Ripley	\$5,359	\$5,359	Tylertown	\$4,928	\$4,928
Morton	\$3,439	\$3,439	Rolling Fork	\$6,563	\$6,563	Union	\$6,088	\$6,088
Moss Point	\$11,042	\$11,042	Rosedale	\$5,385	\$5,385	Utica	\$17,666	\$9,909
Mound Bayou	\$4,407	\$4,407	Roxie	\$1,522	\$1,522	Vaiden	\$2,248	\$2,248
Mt. Olive	\$3,007	\$3,007	Ruleville	\$2,611	\$2,611	Vardaman	\$3,948	\$3,948
Myrtle	\$1,470	\$3,007 \$1,470	Sallis	\$402	\$402	Verona	\$7,550	\$2,610
Natchez	\$13,712	\$13,712	Saltillo	\$4,126	\$4,126	Vicksburg	\$20,713	\$2,010
Nettleton	\$5,852	\$5,852	Sandersville	\$2,056	\$2,056	Walls	\$20,865	\$20,713
New Albany	\$3,832 \$7,478	\$3,632 \$7,478	Sardis	\$5,109	\$5,109	Walnut	\$20,863	\$2,361
•	\$1,972	\$1,972	Satartia	\$162	\$3,109	Walnut Grove	\$5,733	\$5,733
New Augusta New Hebron	\$1,369			\$911	\$102 \$911	Walthall	\$3,733 \$441	\$5,733 \$441
Newton	\$1,369	\$1,369 \$2,350	Schlater Scooba	\$2,196				
		\$3,350			\$2,196	Water Valley	\$3,369	\$3,369
No. Carrollton	\$1,449 \$1,446	\$1,449 \$1,446	Sebastopol Seminary	\$833	\$833	Waveland	\$6,392	\$6,392
Noxapater	\$1,446	\$1,446 \$1,446	,	\$962	\$962	Waynesboro	\$5,009	\$5,009
Oakland	\$1,614	\$1,614	Senatobia	\$8,110	\$8,110	Webb	\$1,695 \$1,406	\$1,695 \$1,406
Ocean Springs	\$14,054	\$14,054	Shannon	\$5,149	\$5,149 \$5,443	Weir	\$1,406	\$1,406
Okolona	\$8,244	\$8,244	Shaw	\$5,612	\$5,612	Wesson	\$5,656	\$5,656
Olive Branch	\$14,424	\$29,311	Shelby	\$6,408	\$6,408	West	\$555	\$555
Osyka	\$1,320	\$1,320	Sherman	\$1,949	\$1,949	West Point	\$11,231	\$11,231
Oxford	\$18,789	\$18,789	Shubuta	\$1,351	\$1,351	Wiggins	\$4,360	\$4,360
Pace	\$788	\$788	Shuqualak	\$1,503	\$1,503	Winona	\$5,009	\$5,009
Pachuta	\$799	\$799	Sidon	\$1,495	\$1,495	Winstonville	\$549	\$549
Paden	\$355	\$355	Silver City	\$1,032	\$1,032	Woodland	\$383	\$383
Pascagoula	\$18,043	\$18,043	Silver Creek	\$643	\$643	Woodville	\$3,357	\$3,357
Pass Christian	\$6,923	\$3,140	Slate Springs	\$330	\$330	Yazoo City	\$9,901	\$9,901
Pearl	\$21,786	\$21,786	Sledge	\$1,635	\$1,635			
Pelahatchie	\$3,919	\$3,919	Smithville	\$2,767	\$2,767		.	.
Petal Mississip	\$16,264 pi Department	\$8,423 of Revenue Annu	Snow Lake Shores ual Report Fiscal Year 2018	\$977	\$977	Total	\$1,544,779	\$1,591,714 123

Petroleum Tax Distributions to Counties

Fiscal Year 2018

Fiscal Year 2017

County	County Share	Surplus	Total	County Share	Surplus	Total
	Percentage of \$190,000			Percentage of \$190,000		
				I .		
Adams	\$183,091	\$349,236	\$532,327	\$183,091	\$340,733	\$523,824
Alcorn	\$181,152	\$352,151	\$533,303	\$181,152	\$343,577	\$524,729
Amite	\$188,865	\$341,239	\$530,104	\$188,865	\$332,930	\$521,795
Attala	\$185,956	\$365,328	\$551,284	\$185,956	\$356,433	\$542,389
Benton	\$189,162	\$252,415	\$441,577	\$189,162	\$246,269	\$435,432
Bolivar Calhoun	\$180,984	\$449,424	\$630,407	\$180,984	\$438,482 \$307,671	\$619,465
	\$186,740	\$315,349	\$502,089	\$186,740		\$494,411
Carroll Chickasaw	\$189,214	\$309,167	\$498,382	\$189,214	\$301,640	\$490,854
Choctaw	\$186,025 \$188,763	\$304,873 \$254,377	\$490,898	\$186,025	\$297,450 \$248,183	\$483,475 \$436,946
Claiborne	\$188,763	\$254,377	\$443,140	\$188,763		\$436,946
Clarke	\$189,119 \$187.301	\$273,797 \$345,395	\$462,915 \$532,786	\$189,119 \$187,391	\$267,131 \$336,986	\$456,249 \$524,376
Clarke	\$187,391					
Coahoma	\$183,640	\$295,736	\$479,376	\$183,640	\$288,536 \$339,154	\$472,176
	\$180,600	\$347,618 \$410,199	\$528,218	\$180,600	\$339,134 \$400,212	\$519,755
Copiah	\$184,942 \$187,814		\$595,141	\$184,942		\$585,153
Covington Desoto	\$187,816	\$292,765 \$813,130	\$480,582 \$933,502	\$187,816	\$285,637	\$473,454
	\$120,372			\$120,372	\$793,333	\$913,704
Forrest	\$170,705	\$502,470	\$673,175	\$170,705	\$490,236	\$660,941
Franklin	\$188,870	\$285,744	\$474,614	\$188,870	\$278,787	\$467,657
George Greene	\$188,356	\$318,190	\$506,546	\$188,356	\$310,443	\$498,799
	\$189,076	\$341,855	\$530,931	\$189,076	\$333,532	\$522,608
Grenada	\$182,636	\$303,000	\$485,635	\$182,636	\$295,623	\$478,258
Hancock	\$181,172	\$393,362	\$574,534	\$181,172	\$383,785	\$564,957
Harrison	\$154,816	\$927,618	\$1,082,433	\$154,816	\$905,033	\$1,059,848
Hinds	\$163,112	\$1,202,339	\$1,365,450	\$163,112	\$1,173,065	\$1,336,177
Holmes	\$185,193	\$368,928	\$554,121	\$185,193	\$359,946	\$545,139 \$430,478
Humphreys	\$188,040	\$257,405	\$445,445	\$188,040	\$251,138	\$439,178
Issaquena	\$189,692	\$227,701	\$417,393	\$189,692	\$222,157	\$411,849
Itawamba	\$186,867	\$333,351	\$520,218	\$186,867	\$325,235	\$512,102
Jackson	\$162,959	\$791,727	\$954,686	\$162,959	\$772,451	\$935,410
Jasper	\$188,357	\$343,115	\$531,472	\$188,357	\$334,761	\$523,118
Jefferson Jefferson Davis	\$189,092	\$274,435	\$463,527	\$189,092	\$267,753	\$456,845
Jones	\$189,249	\$266,254	\$455,503 \$710,930	\$189,249	\$259,772 \$515,603	\$449,021 \$698,063
Kemper	\$182,460 \$189,052	\$528,469 \$339,833	\$528,885	\$182,460 \$189,052	\$331,559	\$520,611
Lafayette	\$178,943	\$441,283	\$620,226	\$178,943	\$430,539	\$609,482
Lamar	\$184,013	\$440,540	\$624,554	\$184,013	\$429,814	\$613,828
Lauderdale	\$176,679	\$575,130	\$751,809	\$176,679	\$561,128	\$737,807
Lawrence	\$170,077	\$272,857	\$461,604	\$170,077	\$266,214	\$454,960
Leake	\$186,433	\$346,141	\$532,574	\$186,433	\$337,713	\$524,146
Lee	\$168,328	\$527,274	\$695,601	\$168,328	\$514,436	\$682,764
Leflore	\$181,982	\$378,712	\$560,693	\$181,982	\$369,491	\$551,473
Lincoln	\$183,730	\$386,380	\$570,110	\$183,730	\$376,973	\$560,702
Lowndes	\$177,119	\$457,175	\$634,294	\$177,119	\$446,044	\$623,163
Madison	\$162,047	\$630,981	\$793,027	\$162,047	\$615,618	\$777,665
Marion	\$186,298	\$348,693	\$534,991	\$186,298	\$340,203	\$526,501
Marshall	\$184,643	\$421,641	\$606,283	\$184,643	\$411,375	\$596,018
Monroe	\$183,180	\$434,396	\$617,576	\$183,180	\$423,820	\$607,000
Montgomery	\$186,358	\$260,343	\$446,701	\$186,358	\$254,004	\$440,363
Neshoba	\$185,504	\$364,213	\$549,717	\$185,504	\$355,346	\$540,850
Newton	\$185,750	\$337,583	\$523,333	\$185,750	\$329,364	\$540,830 \$515,114
Noxubee	\$187,754	\$337,563	\$525,333 \$515,426	\$187,754	\$319,694	\$507,448
Oktibbeha	\$176,097	\$403,220	\$579,316	\$176,097	\$393,402	\$569,499
Panola	\$183,925	\$403,220	\$577,310	\$183,925	\$398,238	\$582,163
Pearl River	\$183,925	\$512,076	\$695,176	\$183,100	\$499,609	\$682,709
Perry	\$188,502	\$319,370	\$507,872	\$188,502	\$311,594	\$500,096
Pike	\$181,323	\$366,140	\$547,463	\$181,323	\$357,226	\$538,548
	of Revenue Annual Rer			1 7101,323	,,,,,,,,,,,,,,,,,,,,,,,,,,,,,,,,,,,,,,,	JJJ0,J 4 0

Petroleum Tax Distributions to Counties

Fiscal Year 2018 Fiscal Year 2017

County	County Share	Surplus	Total	County Share	Surplus	Total
	Percentage of \$190,000			Percentage of \$190,000		
				1		
Pontotoc	\$185,765	\$348,846	\$534,611	\$185,765	\$340,353	\$526,117
Prentiss	\$183,593	\$313,431	\$497,023	\$183,593	\$305,799	\$489,392
Quitman	\$187,649	\$250,243	\$437,891	\$187,649	\$244,150	\$431,799
Rankin	\$160,546	\$810,609	\$971,155	\$160,546	\$790,873	\$951,419
Scott	\$184,527	\$367,992	\$552,519	\$184,527	\$359,032	\$543,560
Sharkey	\$188,210	\$244,462	\$432,672	\$188,210	\$238,510	\$426,720
Simpson	\$185,755	\$360,746	\$546,501	\$185,755	\$351,963	\$537,718
Smith	\$187,950	\$332,038	\$519,988	\$187,950	\$323,954	\$511,904
Stone	\$187,531	\$293,561	\$481,092	\$187,531	\$286,414	\$473,944
Sunflower	\$181,117	\$392,241	\$573,357	\$181,117	\$382,691	\$563,807
Tallahatchie	\$186,613	\$330,104	\$516,716	\$186,613	\$322,067	\$508,679
Tate	\$184,464	\$324,021	\$508,485	\$184,464	\$316,132	\$500,596
Tippah	\$185,461	\$312,234	\$497,694	\$185,461	\$304,632	\$490,092
Tishomingo	\$186,270	\$295,218	\$481,488	\$186,270	\$288,031	\$474,301
Tunica	\$189,421	\$270,594	\$460,014	\$189,421	\$264,006	\$453,426
Union	\$185,541	\$320,210	\$505,750	\$185,541	\$312,413	\$497,954
Walthall	\$189,095	\$275,800	\$464,895	\$189,095	\$269,085	\$458,180
Warren	\$179,563	\$436,600	\$616,163	\$179,563	\$425,970	\$605,533
Washington	\$176,559	\$475,833	\$652,392	\$176,559	\$464,248	\$640,807
Wayne	\$187,017	\$386,677	\$573,693	\$187,017	\$377,262	\$564,279
Webster	\$188,025	\$261,096	\$449,121	\$188,025	\$254,739	\$442,764
Wilkinson	\$188,443	\$317,867	\$506,310	\$188,443	\$310,128	\$498,571
Winston	\$186,005	\$335,158	\$521,163	\$186,005	\$326,998	\$513,003
Yalobusha	\$187,287	\$280,199	\$467,485	\$187,287	\$273,376	\$460,663
Yazoo	\$184,750	\$438,179	\$622,928	\$184,750	\$427,510	\$612,260
Total	\$14,981,137	\$31,811,948	\$46,793,085	\$14,981,137	\$31,037,414	\$46,018,550

This schedule is based on month of collection.

Section 27-5-101 sets forth the distribution of the taxes to the counties from gasoline and special fuels. The counties share is derived from the "base" rate of tax. For gasoline, the base tax is the first 7 cents per gallon, and for un-dyed diesel, the base rate is the first 10 cents per gallon. After specified transfers are made from the base tax collections, 5/14ths of the remainder is distributed to the counties. The law provides that a portion of the counties share is shared with the municipalities within that county.

The following is the distribution of 5/14ths between the counties:

- 1. Pay each county \$190,000 annually. The municipalities share is paid from the \$190,000 and is paid from the municipal aid fund.
- 2. Annually, the remainder is divided according to the following formula (This split is listed as "surplus" in the above chart):
 - 1/3 share split evenly among all the counties;
 - 1/3 share split based upon the population of each county;
 - 1/3 share split based on the square miles of each county.

The 9/14ths share provides a monthly transfer of \$83,333.33 to the Municipal Aid Fund; 50% of the tax on gasoline collected in the three coastal counties is returned to those counties for Road Protection; amounts specified to retire the bond sinking funds; and the remainder for the benefit of the State Highway Fund.

The additional tax **is 11 cents** a gallon on gas and **8 cents a gallon** on diesel. The amount of tax collections from the first 2 cents per gallon of the additional tax is used exclusively for the construction, reconstruction and maintenance of highways or the payment of interest and principal on bonds. Of the remaining additional tax:

- 23 1/4% is for the State Aid Road Fund
- The remainder to the State Highway Fund

All motor fuels including gasoline, diesel, kerosene, fuel oil, compressed gas, natural gas and lubricating oil, are subject to Petroleum Excise Taxes. These taxes are collected from petroleum product distributors, interstate motor carriers, and persons using petroleum products.

The Gross Gallons, Exempt Sales, 2% Allowance, Net Taxable Gallons, Government Exemptions, and Tax Due (Total Tax) will reflect the return totals for the return period. Collections will reflect the total collected during that period.

Automotive Gasoline

Net Taxable Gallons	1,722,464,683	Tax (including Penalty and Credit)	\$302,416,630
2% Allowance	34,449,293		
Exempt Sales	2,615,541,951	Government Exemption	\$1,793,510
Gross Gallons	4,338,006,634		

Total Collections \$302,242,203

Special Fuels

	Gallons	Tax	
Dyed Diesel & Kerosene	110,509,944	\$6,390,297	5.75 cents
Fuel Oil	-5,902	\$89	5.75 cents
Undyed Diesel Fuel	633,350,869	\$114,104,163	18 cents (road use)
Jet Fuel	25,491,014	\$1,338,279	5.25 cents
Subtotal		\$121,832,827	
Government Exemptions		\$1,256,232	
Authorized Credits		\$397,273	
Total Tax		\$120,179,323	
Total Collections		\$121,456,261	

Special Fuel Contractor's Direct Pay Permits

	Gallons	Tax	
Dyed Diesel & Kerosene	723,820	\$41,620	5.75 cents
Fuel Oil	7,636	\$439	5.75 cents
Undyed Diesel Fuel	494,444	\$89,000	18 cents (road use)
Dyed Diesel Fuel	602,290	\$73,781	12.25 cents
Total Tax		\$204,840	

Total Collections \$195,205

Aviation Gasoline

Gross Gallons Exempt Sales 2% Allowanxce	3,587,429 1,956,500 32,618	Government Exemption	\$4,808
Net Taxable Gallons	1,630,929	Tax (including Penalty and Credit)	\$97,594
	Total Collections	\$97,143	

Environmental Protection Fee

Type of Fuel	Gallons	Fees	
Auto Gasoline Gallons	294,016,396	\$1,176,066	Section 49-17-4407 (2a) & (2b) imposes an additional
Aviation Gasoline Gallons	356,860	\$1,427	fee of 4/10ths of 1 cent on gasoline and special fuel for the support of the Groundwater Trust Fund. The law
Diesel & Kerosene Gallons	114,594,150	\$458,377	provides that when the balance in the Trust Fund
Fuel Oil Gallons	21,360,264	\$85,441	exceeds \$10 million, then the imposition of the fee is suspended until the balance falls below \$6 million.
Jet Fuel Gallons	4,407,227	\$17,629	
Total Tax		\$1,738,939	

Total Collections \$1,749,279

Compressed Gas

	Gallons	Tax	
Compressed Gas	116,403,818	\$407,413	.35 cents
Highway Use Compressed Gas	62,925	\$10,540	16.75 cents
Natural Gas	3,329,630	\$599,333	18 cents (road use)
Subtotal		\$1,017,287	
Government Exemptions		\$769	
Total Tax		\$1,015,925	
Compressed Gas Decal Fees		\$53,707	
Total Collections		\$1,020,922	

Natural Gas, Compressed Gas & Locomotive Fuel Collections

	Quantity Tax		
Natural Gas	17,430,969	\$522,929	3 cents per MCF
Natural Gas	1,269,923	\$152,391	12 cents per MCF
Compressed Gas	101,700	\$509	1/2 cents per MCF
Compressed Gas	143,815	\$2,876	2 cents per MCF
Locomotive Fuel	22,458,582	\$168,440	3/4 cents per gallon
Total Tax		\$847,144	
Total Collections		\$849,012	

Crankcase Lubricating Oil (Motor Oil)

The tax on lubricating oil is 2 cents per quart, or 8 cents	Net Taxable Gallons	10,061,598
per gallon. The revenue is designated for the State	_	****
Highway Fund to construct or reconstruct highways under	Tax	\$804,928
the Four Lane Highway Program Section 27-57-1 & 37	Total Collections	\$876,384

Seawall Tax Collections

Section 65-33-47 imposes an additional tax on gasoline in Harrison, Hancock and Jackson Counties for the support and maintenance of the Seawall. The tax is 3 cents per gallon and is only imposed on gasoline.

	Gallons	Tax
Harrison County	112,886,892	\$3,386,607
Jackson County	75,471,281	\$2,264,138
Hancock County	24,786,538	\$743,596
Total Tax		\$6,394,341
		*
Total Collections		\$6,388,763

International Fuel Tax Agreement (IFTA)

Mississippi Fuel Purchases by	Α-	Taxable Fuel	B - Tax Paid Fuel	Net Tax Fuel Gallons	*Excess MS Excise Tax
Mississippi Based Carriers	(Ga	allons used in MS)	(Gallons purchased in MS)	(A - B)	(interest included)
Diesel / Gasoline / CNG		76,934,711	103,609,027	(26,746,026)	(\$4,814,501)

IFTA Non Clearinghouse payments	\$1,763
IFTA Clearinghouse payments	\$10,299,013

^{*} Excess MS Excise Tax is used to make IFTA Clearinghouse payments.

IFTA is a compact of the 48 contiguous States, the IRS, the 10 Canadian provinces, and the federal government of Canada.

A motor carrier licensed under IFTA reports to its home state all miles traveled in all jurisdictions, total fuel consumed, and the total fuel purchased. IFTA apportions tax collections among the states based on miles traveled and the fuel used by carriers within each state according to each state's tax rates.

THE DOR collects the taxes from Mississippi based licensees on behalf of all member jurisdictions and makes a payment to IFTA for taxes collected for those jurisdictions. Likewise, the DOR receives payments from other states who collect Mississippi taxes from their licensees.

Mississippi is a payout state. That means carriers purchase more fuel in the State than they consume and why the amount "collected" is a negative. The offset to the payout is the amounts collected in the other fuel categories: Automotive, Special Fuels, Compressed Gas, and Natural Gas, Compressed Gas & Locomotive Fuels.



Privilege Taxes and Titles

Privilege Tax Receipts and Disbursements	page 133
Registrations Issued by the Counties	page 134
Vehicle Fees and Tax Receipts	page 135
Vehicle Registrations by County	page 136
Titles	page 137









Mississippi Department of Revenue Annual Report Fiscal Year 2018

Privilege Tax Receipts and Disbursements

Disbursements

Department of Transportation	\$55,610,223
Four Lane Highway Project	\$19,496,361
Counties	\$27,779,076
General Fund	\$7,796,747
License Tag Acquisition Fund	\$0
Mississippi Department Of Revenue	\$118,364
Mississippi Burn Center	\$257,733
Mississippi Dept Of Archives And History	\$526,642
Mississippi Trauma Care Fund	\$13,533,182
Organizations For Specialty Plates	\$5,863,727
Mailing Expenses	\$591,899

Beginning in fiscal year 2018, the reports for Privilege have changed to reflect revised reports in MARVIN. The Interstate and intrastate receipts will be reported for collection months within the fiscal year, with the exception of Additional Privilege by County, will be based on transfer month.

Motor vehicle operates on a three month cycle: registration month, collection month and diversion month. This section indicates values for the collection month in the fiscal year and registration statistics for the respective months beginning in June preceding the fiscal year.

Total Disbursements \$131,573,954

Organizations Receiving Payments from Specialty License Plates Total: \$5,863,727

	42 7/0		40.740		
4-H Club Foundation, Inc.	\$3,768	Jackson County Animal Shelter	\$2,760	Navy Marine Corps Relief Society	\$18,192
Afganistan Veteran	\$18,456	Jackson Zoological Society	\$6,384	New Orleans Saints	\$194,700
Afterschool Alliance of MS	\$408	Heroines of Hericho	\$7,416	NM Aff of the SGK Breast Cancer Fdn.	\$67,344
Alpha Kappa Alpha Sorority	\$35,304	Jones County School District	\$4,344	Oak Grove High School	\$7,680
Alpha Phi Alpha	\$4,536	Kappa Alpha Psi	\$12,576	Ocean Springs Athletic Foundation	\$23,376
Animal Care Fund	\$58,700	Kemp's Ridley Sea Turtle Preservation	\$9,624	Olive Branch High School	\$1,512
Autism Awareness in MS	\$38,040	Knights of Columbus of Mississippi	\$4,824	Omega Psi Phi Fraternity	\$15,432
Baptist Memorial Hospital	\$15,708	Lafayette County School Endowment Fund	\$9,072	Oxford School District	\$12,912
Bayou Bengal Booster Club of Miss	\$103,532	Lanier High School National Alumni Association	\$12,360	Pearl River Valley Water Supply District	\$20,472
Bicycle Advocacy Group of MS	\$16,224	Law Enf Officers & Fire Fighters Death Benefits	\$14,736	Pearl School District	\$7,176
Big Red Athletic Foundation	\$19,392	LeBonheur Childrens Hospital Foundation	\$20,064	Petal Education Foundation	\$15,720
Blues Heritage Fund	\$18,888	M W Stringer GL, F & A Mason, Prince Hall Affiliated	\$25,464	Phi Beta Sigma	\$8,736
Board of Contractors	\$6,984	Madison Central Jaguar Booster Club	\$5,616	Profession of Pharmacy	\$8,064
Boy Scouts of America	\$7,680	Methodist Healthcare Foundation	\$15,708	Professional Fire Fighters of MS	\$49,056
Catch A Dream Foundation	\$8,808	Mississippi Toughtest Kids Foundation	\$7,584	Professional Hair Designers Inc.	\$19,896
Cattleman's Association	\$42,539	MS Academy of Family Physicians Foundation	\$9,144	Race Plates	\$76,965
Central MS Down Syndrome Society	\$6,840	MS Athletic Commission	\$3,384	Rankin County School District	\$3,600
Choose Life	\$146,976	MS Blood Services, Inc.	\$3,648	Realtor's Association	\$192
City of Natchez	\$8,112	MS Children's Museum	\$10,076	Ridgeland High School Athletic	\$2,304
CM Stl Mag Aff of the SGK Breast Cancer	\$67,344	MS Commission Volunteer Service	\$1,665	Seafood Fund	\$17,780
Conservation Education	\$7,100	MS Dental Hygienists Association	\$9,576	Sons of Confederate Veterans	\$16,440
Create Foundation Inc	\$6,192	MS Department of Education	\$36,936	South Panola	\$6,024
Delta Sigma Theta	\$40,464	MS Donate Life	\$12,888	St. Jude Children's Research Hospital	\$72,840
Delta Waterfowl Foundation	\$18,336	Ms Emergency Services Association	\$24,552	St. Martin High School Buzz Club	\$9,648
Diabetic Foundation of MS	\$7,344	MS Farm Bureau Foundation & Relief Fund Inc.	\$60,144	Stone County School District	\$48
Ducks Unlimited	\$64,920	MS Forestry Association	\$19,272	Sunflower School	\$32,112
Dynamic Dyslexia Design	\$8,832	MS Friends of the Med	\$120	Tupelo Elvis Presley Fan Club	\$35,520
Electric Power Associations	\$56,016	MS Golf Association	\$240	Universities	\$1,860,964
Fannie Lou Hamer Cancer	\$28,632	MS Law Enforcement Officers Assoc. Retired	\$24,912	University of Mississippi Medical Center	\$4,392
Fire Fighters Association	\$90,221	MS Loggers Association, Inc.	\$14,688	Vancleave Home Run Club	\$6,888
Friends of Children's Hospital	\$349,122	MS Moto Steps	\$5,760	Veterans Home	\$278,886
Germantown High School	\$7,464	MS Nurses Foundation	\$403,960	Veterans Nursing Home Fund	\$41,232
Gold Star	\$1,104	MS Public Broadcasting	\$10,848	Vietnam Veteran	\$35,455
Grand Lodge	\$30,792	MS State Equine Association	\$19,680	West Lauderdale Touchdown Club	\$4,416
Gulf Coast Regional Tourism Partnership	\$456	MS Tennis Association	\$10,464	Wildlife Enforcement Officers	\$8,498
Gulfport Police PAL	\$792	MS Troopers Assoc, Inc.	\$6,720	Wildlife Heritage	\$469,160
Gulfport School District	\$8,400	MS Wildlife Federation	\$17,928	Wildlife Turkey Federation	\$21,912
Habitat for Humanity	\$64,632	MS Wing of the Civil Air Patrol	\$1,248	Zeta Phi Beta, Inc	\$17,784
Hattiesburg School District	\$5,424	MS Youth Soccer Association	\$4,680	 , -	Ţ.,,, ,
Honoring Veterans	\$20,472	NASCAR	\$3,668		
Institute for Marine Mammal Studies	\$38,400	National Rifle Association	\$12,312		
	755, 100		Ţ,J		

Registrations (License Plates and/or Decals) Issued by Mississippi Counties

Motorcycles	47,417
Regular Passenger	1,446,523
Pickups	529,232
Trailers	226,952
Specialty Plates	605,681

Total County Issued Tags 2,855,805

Specialty, Military, University or Personalized Plates Issued Total: 605,681

4-H Club Foundation	162	Kemp's Ridley Sea Turtle	132	Retired Armed Forces: (continued)	
Active Forces Reserves	918	Killed in Action Surving Spouse	19	Merchant Marine	5
Afghanistan Veteran	794	Knights of Columbus MS	204	Navy	4,757
Air Medal	297	Lafayette County Schools	376	National Guard	2,941
AKA	1,507	Lanier High School	523	Retired Armed Forces Reserve	438
Alpha Phi Alpha	389	Law Enforcement:		Retired Law Enforcement	615
Amateur Radio	823	Police	748	Retired Troopers	284
Ambulance	467	Sheriff	598	Ridgeland High School	94
American Legion	4	State	312	School Bus	1,335
*Antique	20,673	LeBonheur Hospital	839	Silver Star	14
Autism Awareness	1,624	Legislative:		Soil Conservation	271
B-10 Property Carriers 10,000 LBS	89,976	House of Representatives-MS	34	Sons of Confederate Veteran	692
Bicycle Advocacy	664	House of Representatives-US	4	South Panola School District	241
Biloxi Indians	791	Senate-US	2	St. Jude Children's Research Hospital	3080
Blair E. Batson Children's Hospital	4,677	Senate-MS	10	St. Martins Yellow Jackets	408
Board of Contractors	295	Lt. Govenor/Governor & Ex Gov/Lt. Gov		Stone County School District	129
Boy Scouts of America	316	Madison Jaguars	218	Street Rod	23
Breast Cancer Awareness	5,677	Marine Corps	793	Sunflower Schools	1,344
Bronze Star	937	Medal of Honor	1	Support Teachers	1,546
Catch A Dream	359	Mixed Martial Arts	141	Taxi	448
Cattleman's Foundation	2,182	MS Afterschool Alliance	19	Tupelo Elvis Fan Club	1,488
Choose Life	6,169	MS Association of Emergency Services	1,026	Tupelo School District	262
Church Bus	5,886	MS Blood Services	150	Universities and Colleges: In State	
Civil Air Patrol	46	MS Blues Foundation	778	Alcorn State University	2,050
Colon Cancer Prevention	212	MS Children's Museum	222	Belhaven College	190
Combat Veteran	9	MS Family Physicians	388	Delta State University	816
Delta Sigma Theta	1,695	MS Golf Association	130	Jackson State University	3,509
Delta Waterfowl	748	MS Law Enforcement Officers Association	422	Millsaps College	327
Dental Hygenist	407	MS Loggers Association	625	Mississippi College	401
Diabetics Foundation	1,207	MS MOTO Steps	249	Mississippi State University	22,925
Disabled	113,625	MS Nurses Foundation	10,497	Mississippi University for Women	317
Disabled Veteran	11,180	MS Organ Donor	535	Mississippi Valley State University	1,104
Disabled Veteran less 100%	105	MS Public Broadcasting	337	Rust College	168
Distinguished Flying Cross	92	MS State Equine Association	838	Tougaloo College	663
Down Syndrome Awareness	292	MS Tennis Association	448	University of Mississippi	18,977
Ducks Unlimited	2,693	MS Toughest Kids	326	University of Southern Mississippi	5,922
Dyslexia Awareness	368	M W Stringer Lodge	1,068	William Carey College	413
Electric Power Association	2,339	NASCAR:		Universities and Colleges: Out of State	
Ex-Prisoner of War	5	Generic	1,738	Auburn University	800
F-10 Farm Property Carrier	10,481	Drivers	7,456	Louisiana State University	2,422
Fannie Lou Hamer Fund	1,218	Robert Burroughs	32	University of Alabama	3,823
Farm Families	2,588	National Guard	5,664	University of Memphis	706
Fire Fighter	2,175	National Rifle	515	Vancleave School District	309
Fleet	5,691	National Wild Turkey Federation	923	Vanity	94,794
Fleet Rental Trailer	2,326	Navy & Marine Corp	75	Veteran	8,549
Forestry Association	820	New Orleans Saints	4,442	Veteran of Foreign Wars	4
Friends of Jackson County Animal Shelter	136	Oak Grove High School	312	Vietnam Veteran	1,217
Germantown High School	319	Ocean Springs Atheletic Association	963	Volunteer Services	64
Gold Star	69	Olive Branch School	60	West Jones High School	185
Governor		Omega Psi Phi	661	West Lauderdale Knights	187
Grand Lodge	1,258	Oxford School District	541	Wildlife:	
Gulf Coast Regional Tourism Partnership	271	Pearl Harbor	1	Bass	2,397
Gulfport Police	30	Pearl River Valley	867	Butterfly	3,252
Gulfport School District	360	Pearl School District	290	Deer	6,574
Hattiesburg School District	229	Petal School District	667	Eagle	196
Hearing Impaired	66	Phi Beta Sigma	363	Hummingbird	3,265
Hearse	545	Profession of Pharmacy	314	Lab	3155
Heroines of Jericho	303	Professional Fire Fighters	2,064	Mallard	1544
Historic Natchez	342	Professional Hair Designers, Inc.	836	Rabbit	724
Historical	124	Purple Heart	932	Speckled Trout	1011
Honoring Fallen Officers	643	Rankin County School District	147	Turkey	2244
Honoring Veterans	868	Realtor's Association	1,247	Wildlife Enforcement	227
I Care for Animals	2,350	Retired Armed Forces:		Wildlife Federation	691
Institute for Marine Mammal Studies	1,633	Air Force	6,962	Youth Soccer Association	187
Iraq Veteran	1,727	Army	7,777	Zeta Phi Beta	769
Jackson Zoo	269	Coast Guard	362		
Kappa Alpha Psi	535	Marine	979		
•					

 $^{^{\}ast}$ Adjusted from previous years to reflect vehicles currently registered.

Vehicle Fees and Tax Receipts Collected by Department of Revenue

Interstate Vehicle Fee and Tax Receipts for Apportioned Trucks, Trailers and Buses

	Classification	Number of Decals and Plates	Decal and Plate Fees	Privilege Tax	Total Collections
Carriers based in I	AS				
	Privilege Tax Additional Privilege Penalties Trauma Care Fund Fees: Decal / Plate / Permanent Trailer Mailing Fees	43,103	\$163,930 \$860,483 \$91,201	\$11,936,475 \$3,899,013 \$24,414	\$11,936,475 \$3,899,013 \$24,414 \$163,930 \$860,483 \$91,201
	Total Carriers in MS	43,103	\$1,115,614	\$15,859,903	\$16,975,517
Carriers based out	Privilege Tax			\$32,657,470	\$32,657,470
	Additional Privilege			\$13,996,052	\$13,996,052
	Total Carriers outside MS			\$46,653,522	\$46,653,522
Total Interstate		43,103	\$1,115,614	\$62,513,425	\$63,629,039

Intrastate Vehicle Fee and Tax Receipts

	Classification	Number of Decals and Plates	Decal and Plate Fees	Privilege Tax	Total Collections
State Issued Tags					
	Privilege Tax	66,305	\$803,984	\$15,290,757	\$16,094,741
	Additional Privilege			\$5,719,051	\$5,719,051
	Trauma Care Fund		\$285,335		\$285,335
	Mailing Fees		\$359,274		\$359,274
	Miscellaneous Expense		\$3,624		\$3,624
	Sub Total	66,305	\$1,452,216	\$21,009,808	\$22,462,025
	Government Tags	4,746	\$35,782		\$35,782
	Sheriff Office Tags	456	\$4,606		\$4,606
	Dealer Tags	7,678	\$45,201	\$316,994	\$362,195
	Dealer Permits	2,921		\$279,116	\$279,116
	Temporary Tags	52,293		\$261,463	\$261,463
	In Transit Tags	5,700		\$11,400	\$11,400
	Sub Total	73,794	\$85,589	\$868,973	\$954,561
	Total State Issued Plates	140,099	\$1,537,805	\$21,878,781	\$23,416,586
County Issued Tags	Regular Tags	2,250,124	\$38,322,175		\$38,322,175
	Special Fee Tags	605,681	\$12,175,817		\$12,175,817
	Total County Issued Plates	2,855,805	\$50,497,992		\$50,497,992
Total Intrastate		2,995,904	\$52,035,797	\$21,878,781	\$73,914,578

Motor Vehicle Registrations by County

County	Number	County	Number	County	Number	County	Number
Adams	28,999	Grenada	21,908	Leflore	24,528	Scott	27,721
Alcorn	34,640	Hancock	48,353	Lincoln	36,485	Sharkey	3,787
Amite	16,413	Harrison	188,832	Lowndes	58,159	Simpson	27,206
Attala	19,381	Hinds	200,908	Madison	113,703	Smith	17,239
Benton	8,922	Holmes	15,108	Marion	24,179	Stone	18,632
Bolivar	27,039	Humphreys	6,530	Marshall	37,606	Sunflower	18,942
Calhoun	14,362	Issaquena	1,650	Monroe	34,895	Tallahatchie	10,600
Carroll	11,892	Itawamba	23,016	Montgomery	10,757	Tate	28,105
Chickasaw	16,191	Jackson	144,545	Neshoba	27,629	Tippah	21,284
Choctaw	9,321	Jasper	17,082	Newton	20,945	Tishomingo	21,617
Claiborne	8,318	Jefferson	7,100	Noxubee	9,045	Tunica	9,259
Clarke	17,816	Jefferson Davis	12,655	Oktibbeha	34,524	Union	27,486
Clay	19,041	Jones	64,405	Panola	32,358	Walthall	15,241
Coahoma	17,529	Kemper	9,076	Pearl River	60,025	Warren	44,970
Copiah	28,416	Lafayette	42,991	Perry	13,366	Washington	37,491
Covington	21,342	Lamar	57,757	Pike	38,626	Wayne	21,607
Desoto	179,420	Lauderdale	64,886	Pontotoc	31,259	Webster	10,791
Forrest	61,293	Lawrence	13,726	Prentiss	23,018	Wilkinson	8,266
Franklin	9,230	Leake	19,733	Quitman	5,988	Winston	18,011
George	25,039	Lee	82,329	Rankin	167,096	Yalobusha	12,893
Greene	11,840					Yazoo	21,432

Total: 2,855,805

Additional Privilege Tax Collected on Vehicles in Excess of 10,000 Pounds

County	Amount	County	Amount	County	Amount	County	Amount
Adams	\$383,271	Grenada	\$106,607	Leflore	\$271,168	Scott	\$279,694
Alcorn	\$307,311	Hancock	\$117,193	Lincoln	\$278,498	Sharkey	\$53,835
Amite	\$136,150	Harrison	\$1,144,983	Lowndes	\$503,049	Simpson	\$148,574
Attala	\$157,707	Hinds	\$1,581,487	Madison	\$381,035	Smith	\$146,413
Benton	\$50,177	Holmes	\$83,028	Marion	\$726,876	Stone	\$173,285
Bolivar	\$330,756	Humphreys	\$73,183	Marshall	\$281,812	Sunflower	\$173,929
Calhoun	\$164,313	Issaquena	\$35,066	Monroe	\$208,683	Tallahatchie	\$109,476
Carroll	\$88,852	Itawamba	\$164,282	Montgomery	\$92,413	Tate	\$219,864
Chickasaw	\$143,625	Jackson	\$680,973	Neshoba	\$223,859	Tippah	\$326,332
Choctaw	\$42,402	Jasper	\$161,734	Newton	\$161,986	Tishomingo	\$174,240
Claiborne	\$36,213	Jefferson	\$36,379	Noxubee	\$92,257	Tunica	\$49,287
Clarke	\$125,408	Jefferson Davis	\$92,772	Oktibbeha	\$116,051	Union	\$250,919
Clay	\$201,959	Jones	\$948,001	Panola	\$339,159	Walthall	\$169,118
Coahoma	\$134,391	Kemper	\$41,538	Pearl River	\$239,845	Warren	\$262,217
Copiah	\$147,679	Lafayette	\$195,025	Perry	\$91,769	Washington	\$307,542
Covington	\$237,475	Lamar	\$329,485	Pike	\$270,052	Wayne	\$195,330
Desoto	\$968,947	Lauderdale	\$400,904	Pontotoc	\$263,397	Webster	\$65,949
Forrest	\$709,191	Lawrence	\$59,846	Prentiss	\$186,220	Wilkinson	\$56,194
Franklin	\$79,955	Leake	\$213,167	Quitman	\$47,501	Winston	\$115,713
George	\$182,760	Lee	\$566,049	Rankin	\$3,206,432	Yalobusha	\$77,558
Greene	\$73,478					Yazoo	\$141,078

Total: \$23,212,334

Titles

Receipts and Transfers with Comparison to Prior Year

Fiscal Year 2018 Fiscal Year 2017

Title Fees \$10,598,909 \$10,777,647

Fiscal Year 2018: Issued 893,525 Motor Vehicle Titles



[&]quot;...The Department of Revenue shall have charge of all the affairs of administering the laws of the state relative to vehicle registration and titling and manufactured housing titling..." MCA §63-21-3



Property Tax

Homestead Exemption

Applications by County & School Districts Reimbursements by County & School Exempt Assessed Value by County & Page 143 Tax Loss County & Page 144 Tax Loss Page 145

In Lieu

TVA Diversions to Counties &	page 146
TVA Diversions to	page 147
Rail Car In Lieu Distributions by	page 148
Grand Gulf Nuclear In Lieu	page 149

Ad Valorem Assessments

2017 Ad Valorem Assessments, Total Mississippi	page 150
Public Utilities Assessments by Class	page 151
Assessment of Personal Property by Category	page 152
Assessment of Real Property by Category	page 154
Ad Valorem Assessments, All Counties	page 156
Public Service and Transportation Assessments	page 158
Total All Counties 2009	page 164









Mississippi Department of Revenue Annual Report Fiscal Year 2018

Homestead Exemption Applications

Number of applications filed for regular Homestead Exemption and the number of applications filed for those over 65 and/or disabled. Elderly and Disabled are NOT included in the Totals for Regular Applicants.

	By County					By Separate Sc	By Separate School District		
County	Regular Applicants	Elderly & Disabled	County	Regular Applicants	Elderly & Disabled	Separate School District	Regular Applicants	Elderly & Disabled	
Adams	3,437	3,607	Lincoln	4,499	3,771	Aberdeen	934	1,176	
Alcorn	4,363	4,427	Lowndes	7,079	5,689	Amory	1,243	1,236	
Amite	1,713	1,572	Madison	18,416	7,316	Baldwyn	644	625	
Attala	2,370	2,454	Marion	2,928	3,051	Bay St Louis	1,899	1,643	
Benton	998	1,205	Marshall	4,637	3,997	Biloxi	3,093	2,740	
Bolivar	3,330	3,112	Monroe	4,770	4,595	Booneville	585	605	
Calhoun	1,829	1,908	Montgomery	1,351	1,451	Brookhaven	2,220	2,019	
Carroll	1,492	1,511	Neshoba	3,309	2,758	Canton	1,793	1,560	
Chickasaw	2,050	2,115	Newton	2,818	2,543	Clarksdale	1,115	1,240	
Choctaw	1,049	1,078	Noxubee	1,000	1,315	Clinton	5,194	2,325	
Claiborne	901	900	Oktibbeha	4,931	3,108	Columbia	1,073	1,119	
Clarke	2,221	2,115	Panola	3,843	3,781	Columbus	2,694	2,899	
Clay	2,133	2,260	Pearl River	6,888	6,721	Corinth	1,414	1,623	
Coahoma	2,082	2,117	Perry	1,447	1,349	Durant	177	261	
Copiah	3,338	3,212	Pike	4,317	4,406	Forest	764	690	
Covington	2,498	2,002	Pontotoc	4,322	3,118	Greenville	2,313	2,775	
Desoto	27,059	13,379	Prentiss	3,262	3,220	Greenwood	1,497	1,367	
Forrest	7,769	6,191	Quitman	707	1,005	Grenada	2,578	2,649	
Franklin	1,033	1,042	Rankin	25,156	12,942	Gulfport	3,176	3,192	
George	3,178	2,487	Scott	3,079	2,464	Hattiesburg	2,439	2,324	
Greene	1,564	1,332	Sharkey	404	471	Hazlehurst	1,129	1,176	
Grenada	2,578	2,649	Simpson	3,276	2,840	Holly Spring	1,201	1,182	
Hancock	6,155	5,263	Smith	2,228	1,906	Houston	1,287	1,206	
Harrison	21,814	16,476	Stone	2,260	1,907	Jackson	17,452	8,815	
Hinds	31,336	14,553	Sunflower	2,270	2,213	Kosciusko	1,393	1,369	
Holmes	1,508	1,982	Tallahatchie	1,136	1,414	Laurel	1,314	1,601	
Humphreys	757	956	Tate	3,600	3,014	Long beach	2,134	1,695	
Issaquena	115	137	Tippah	2,875	2,795	Louisville	2,257	2,396	
Itawamba	3,361	2,967	Tishomingo	2,735	2,833	McComb	1,551	1,772	
Jackson	18,602	14,225	Tunica	666	484	Meridian	3,607	3,317	
Jasper	2,155	2,100	Union	3,666	3,073	Moss Point	1,969	3,026	
Jefferson	773	851	Walthall	1,771	2,053	New Albany	1,276	1,161	
Jefferson Davis	1,441	1,744	Warren	6,158	4,423	Ocean Spring	4,832	2,828	
Jones	7,380	7,134	Washington	4,507	4,804	Okolona	517	644	
Kemper	995	1,166	Wayne	2,631	2,120	Oxford	3,515	1,855	
Lafayette	6,311	3,617	Webster	1,359	1,258	Pascagoula	4,457	3,560	
Lamar	8,659	4,408	Wilkinson	834	947	Pass Christian	1,544	1,313	
Lauderdale	9,361	7,232	Winston	2,254	2,383	Pearl	2,726	1,945	
Lawrence	1,727	1,670	Yalobusha	1,542	1,938	Petal	3,166	1,906	
Leake	2,459	2,277	Yazoo	2,443	2,412	Philadelphia	742	700	
Lee	11,885	8,102				Picayune	2,502	2,666	
Leflore	2,643	2,534	Totals	375,796	285,957	Pontotoc	1,677	1,259	
						Richton	443	434	
						Senatobia	1,139	782	
						Tupelo	5,438	3,819	
						West Point	2,133	2,260	
	Cale	endar	<i>Year 2017</i>			Winona	565	608	
	25.74					Yazoo City	953	1,034	
							400 711	00.00=	

^{*} Drew Separate School District was consolidated into Sunflower County School District July 1, 2012

109,764

90,397

141

Totals

^{*} Indianola Separate School Distrist was consolidated into Sunflower County Consolidated School District July 1, 2014

^{*} Starkville Separate School District was consolidated into Oktibbeha Consolidated School District July 1, 2015

^{*} Clay County School was consolidated into West Point Consolidated School District on July 1, 2015

Homestead Exemption Reimbursements

By County

By Separate School District

		•	-,			by separate se	ilooi Bistilet
County	County A Regular Applicants	Municipality Elderly & Disabled	County	County Regular Applicants	Municipality Elderly & Disabled	Separate School District	Combined Regular, Elderly & Disabled
Adams	\$654,732	\$294,281	Lincoln	\$571,960	\$204,212	Aberdeen	\$97,831
Alcorn	\$676,165	\$305,949	Lowndes	\$927,254		Amory	\$114,948
Amite	\$305,311	\$33,497	Madison	\$2,236,110		Baldwyn	\$58,683
Attala	\$303,311	\$127,812	Marion	\$454,805		Bay St Louis	\$166,078
Benton	\$204,520	\$20,869	Marshall	\$691,862		Biloxi	\$292,090
Bolivar	\$598,764	\$370,730	Monroe	\$653,010		Booneville	\$59,950
Calhoun	\$347,341	\$94,189	Montgomery	\$205,898		Brookhaven	\$220,625
Carroll	\$278,981	\$27,504	Neshoba	\$496,819		Canton	\$155,909
Chickasaw	\$270,501	\$118,773	Newton	\$498,171	\$110,117	Clarksdale	\$143,041
	. ,						\$349,478
Choctaw	\$204,792	\$36,331	Noxubee	\$215,178		Clinton	
Claiborne Clarke	\$167,370	\$23,260	Oktibbeha Panola	\$373,489		Columbia Columbus	\$101,510
	\$403,087	\$93,705		\$708,494			\$320,382
Clay	\$204,175	\$177,571	Pearl River	\$1,030,639		Corinth	\$140,880
Coahoma	\$323,535	\$282,490	Perry	\$219,281		Durant	\$20,343
Copiah	\$502,068	\$172,141	Pike	\$657,306		Forest	\$76,493
Covington	\$418,172	\$35,765	Pontotoc	\$555,436		Greenville	\$299,159
Desoto	\$3,759,134	\$321,628	Prentiss	\$516,804		Greenwood	\$177,198
Forrest	\$854,870	\$597,546	Quitman	\$159,398		Grenada	\$242,937
Franklin	\$192,844	\$25,830	Rankin	\$3,323,956		Gulfport	\$362,884
George	\$526,469	\$27,896	Scott	\$447,764		Hattiesburg	\$258,959
Greene	\$269,012	\$22,951	Sharkey	\$81,335		Hazlehurst	\$106,645
Grenada	\$242,937	\$191,149	Simpson	\$568,343		Holly Springs	\$110,497
Hancock	\$891,011	\$448,466	Smith	\$384,096		Houston	\$115,467
Harrison	\$2,686,999	\$1,992,147	Stone	\$387,171	\$36,981	Jackson	\$1,952,793
Hinds	\$2,695,344	\$2,486,016	Sunflower	\$416,697		Kosciusko	\$127,922
Holmes	\$304,055	\$109,367	Tallahatchie	\$236,921	\$69,587	Laurel	\$180,666
Humphreys	\$159,210	\$66,154	Tate	\$525,446	\$80,975	Long beach	\$207,650
Issaquena	\$23,401	\$2,388	Tippah	\$526,962		Louisville	\$215,912
Itawamba	\$588,137	\$61,199	Tishomingo	\$517,620	\$59,979	McComb	\$191,009
Jackson	\$2,090,857	\$986,923	Tunica	\$106,846	\$15,293	Meridian	\$422,472
Jasper	\$395,394	\$33,381	Union	\$513,816	\$36,334	Moss Point	\$311,410
Jefferson	\$150,816	\$24,956	Walthall	\$355,373	\$41,144	New Albany	\$112,610
Jefferson Davis	\$295,908	\$22,560	Warren	\$1,052,095	\$309,802	Ocean Springs	\$356,033
Jones	\$1,213,742	\$326,140	Washington	\$629,612	\$629,560	Okolona	\$53,791
Kemper	\$200,826	\$21,083	Wayne	\$441,501	\$66,556	Oxford	\$249,366
Lafayette	\$673,529	\$178,149	Webster	\$242,960	\$45,352	Pascagoula	\$449,941
Lamar	\$1,201,760	\$116,959	Wilkinson	\$165,490	\$30,718	Pass Christian	\$132,819
Lauderdale	\$1,220,545	\$564,839	Winston	\$215,462	\$95,301	Pearl	\$243,158
Lawrence	\$315,717	\$36,444	Yalobusha	\$323,475	\$91,061	Petal	\$235,485
Leake	\$440,162	\$53,458	Yazoo	\$359,606		Philadelphia	\$66,961
Lee	\$1,401,552	\$668,484				Picayune	\$239,847
Leflore	\$364,974	\$244,823	Totals	\$51,992,658	\$17,453,259	Pontotoc	\$135,782
						Richton	\$40,511
						Senatobia	\$89,317
						Tupelo	\$429,581
Calendar Year 2017					West Point	\$204,175	
					Winona	\$57,291	
						Yazoo City	\$92,245
						Totals	\$10,790,735

^{*} Drew Separate School District was consolidated into Sunflower County School District July 1, 2012

^{*} Indianola Separate School Distrist was consolidated into Sunflower County Consolidated School District July 1, 2014

^{*} Starkville Separate School District was consolidated into Oktibbeha Consolidated School District July 1, 2015

^{*} Clay County School was consolidated into West Point Consolidated School District on July 1, 2015

Exempt Assessed Values Homestead Exemption

By County

By Separate School District

	Dy Co.	by Separate School District			
	Exempt Assessed		Exempt Assessed		Exempt Assessed
County	Value	County	Value	Separate School District	Value
Adams	\$39,372,971	Lincoln	\$50,043,898	Aberdeen	\$11,073,122
Alcorn	\$50,217,082	Lowndes	\$79,445,658	Amory	\$14,299,919
Amite	\$19,160,801	Madison	\$184,673,656	Baldwyn	\$7,353,973
Attala	\$27,271,745	Marion	\$34,534,228	Bay St Louis	\$25,300,447
Benton	\$10,365,278	Marshall	\$52,399,856	Biloxi	\$41,532,652
Bolivar	\$38,012,046	Monroe	\$52,257,622	Booneville	\$6,681,855
Calhoun	\$20,702,438	Montgomery	\$14,962,978	Brookhaven	\$25,992,744
Carroll	\$17,025,162	Neshoba	\$36,403,254	Canton	\$19,864,781
Chickasaw	\$20,959,610	Newton	\$29,513,763	Clarksdale	\$17,484,201
Choctaw	\$12,403,870	Noxubee	\$11,046,479	Clinton	\$53,016,220
Claiborne	\$8,558,056	Oktibbeha	\$53,507,810	Columbia	\$13,043,971
Clarke	\$24,459,066	Panola	\$42,419,264	Columbus	\$33,165,693
Clay	\$27,841,891	Pearl River	\$86,643,349	Corinth	\$18,172,179
Coahoma	\$21,422,036	Perry	\$15,768,321	Durant	\$1,689,386
Copiah	\$34,945,884	Pike	\$49,442,168	Forest	\$7,802,128
Covington	\$25,386,695	Pontotoc	\$41,174,953	Greenville	\$25,493,488
Desoto	\$294,111,620	Prentiss	\$35,172,957	Greenwood	\$16,921,721
Forrest	\$87,900,695	Quitman	\$6,906,105	Grenada	\$32,190,190
Franklin	\$11,586,088	Rankin	\$263,139,761	Gulfport	\$42,276,558
	\$34,544,945	Scott	\$29,133,746	Hattiesburg	\$28,779,071
George				Hazlehurst	
Greene Grenada	\$16,500,854 \$32,190,190	Sharkey	\$4,516,252 \$33,664,004	Holly Springs	\$11,745,343 \$14,342,156
Hancock		Simpson Smith		Houston	
Harrison	\$80,609,897 \$262,505,944	Stone	\$24,288,249	Jackson	\$12,951,609 \$154,763,826
Hinds		Sunflower	\$24,216,001	Kosciusko	
	\$286,311,777	Tallahatchie	\$23,587,557		\$16,498,248
Holmes	\$14,204,479		\$12,328,973	Laurel	\$17,098,125
Humphreys	\$8,835,410	Tate	\$41,532,215	Long beach	\$26,740,888
Issaquena	\$1,350,739	Tippah	\$30,066,868	Louisville McComb	\$27,743,571
Itawamba	\$35,242,828	Tishomingo	\$31,679,894		\$18,973,541
Jackson	\$214,081,779	Tunica Union	\$6,140,924 \$38,283,069	Meridian Moss Point	\$39,997,292
Jasper Jefferson	\$24,918,432	Walthall			\$27,870,768
Jefferson Davis	\$7,784,095 \$17,559,215		\$21,925,781	New Albany	\$14,344,328
	\$89,834,470	Washington	\$67,904,312	Ocean Springs	\$55,387,306
Jones	\$11,631,531	Washington	\$48,674,290 \$28,464,242	Okolona Oxford	\$5,664,997 \$38,428,568
Kemper		Wayne			
Lafayette	\$67,123,056	Webster	\$16,133,304	Pass Christian	\$49,294,736
Lamar Lauderdale	\$89,095,725	Wilkinson	\$9,049,481	Pass Christian	\$19,478,087
	\$103,964,336	Winston	\$27,743,571	Pearl	\$29,912,956
Lawrence	\$20,596,478	Yalobusha	\$18,136,539	Petal	\$33,086,020
Leake	\$26,406,811	Yazoo	\$26,946,905	Philadelphia	\$8,925,462
Lee	\$136,057,691	Tatala	¢4.404.743.3E3	Picayune	\$32,566,570
Leflore	\$29,787,380	Totals	\$4,106,713,353	Pontotoc	\$16,834,546
				Richton	\$5,068,329
				Senatobia	\$13,542,058
_		Tupelo West Point	\$66,193,564		
Co	alendar Year .	West Point	\$27,841,891		
				Winona Variou City	\$6,290,091
				Yazoo City	\$10,105,072
				Totals	\$1,237,824,247

^{*} Drew Separate School District was consolidated into Sunflower County School District July 1, 2012

^{*} Indianola Separate School Distrist was consolidated into Sunflower County Consolidated School District July 1, 2014

^{*} Starkville Separate School District was consolidated into Oktibbeha Consolidated School District July 1, 2015

^{*} Clay County School was consolidated into West Point Consolidated School District on July 1, 2015

Homestead Exemption Actual Tax Loss Combined County and Municipal School Districts Calendar Year 2017

County	Regular	Elderly & Disabled	County	Regular	Elderly & Disabled
Adams	\$774,619	\$2,292,165	Lincoln	\$1,108,293	\$2,473,751
Alcorn	\$1,030,247	\$2,924,248	Lowndes	\$1,819,321	\$3,277,844
Amite	\$399,718	\$709,383	Madison	\$5,291,378	\$4,762,641
Attala	\$546,426	\$1,448,705	Marion	\$694,006	\$2,105,415
Benton	\$191,364	\$669,224	Marshall	\$1,145,769	\$3,110,520
Bolivar	\$819,660	\$2,070,725	Monroe	\$1,096,293	\$2,692,059
Calhoun	\$411,204	\$1,182,539	Montgomery	\$296,688	\$939,277
Carroll	\$342,246	\$883,247	Neshoba	\$802,750	\$1,845,846
Chickasaw	\$428,472	\$1,204,400	Newton	\$632,337	\$1,658,985
Choctaw	\$248,148	\$505,654	Noxubee	\$201,525	\$650,948
Claiborne	\$167,422	\$508,846	Oktibbeha	\$1,342,552	\$2,474,621
Clarke	\$510,233	\$1,178,397	Panola	\$872,748	\$2,652,428
Clay	\$549,498	\$1,497,351	Pearl River	\$1,783,124	\$4,853,523
Coahoma	\$442,650	\$1,040,908	Perry	\$335,208	\$835,472
Copiah	\$727,862	\$1,911,586	Pike	\$1,010,997	\$3,007,984
Covington	\$573,125	\$956,960	Pontotoc	\$981,684	\$2,146,951
Desoto	\$7,867,470	\$9,628,778	Prentiss	\$724,371	\$2,128,212
Forrest	\$1,998,703	\$4,795,156	Quitman	\$118,404	\$596,537
Franklin	\$234,739	\$599,646	Rankin	\$7,011,530	\$8,434,011
George	\$787,398	\$1,833,423	Scott	\$657,827	\$1,528,220
Greene	\$368,949	\$927,798	Sharkey	\$87,295	\$274,962
Grenada	\$663,768	\$1,517,752	Simpson	\$737,801	\$1,552,715
Hancock	\$1,734,204	\$3,559,600	Smith	\$524,918	\$1,124,289
Harrison	\$5,998,012	\$10,423,174	Stone	\$539,391	\$1,427,044
Hinds	\$7,068,900	\$13,137,439	Sunflower	\$496,008	\$1,329,709
Holmes	\$251,358	\$1,035,269	Tallahatchie	\$223,818	\$777,027
Humphreys	\$156,894	\$784,412	Tate	\$922,362	\$2,767,558
Issaquena	\$24,983	\$70,764	Tippah	\$626,366	\$1,708,284
Itawamba	\$766,367	\$2,055,638	Tishomingo	\$633,938	\$1,499,715
Jackson	\$4,922,682	\$10,088,761	Tunica	\$145,206	\$245,729
Jasper	\$510,709	\$1,238,122	Union	\$854,280	\$2,070,121
Jefferson	\$150,125	\$435,569	Walthall	\$405,609	\$2,092,300
Jefferson Davis	\$313,466	\$1,272,794	Warren	\$1,609,089	\$4,368,427
Jones	\$1,870,450	\$5,761,754	Washington	\$1,006,293	\$2,837,305
Kemper	\$214,863	\$385,688	Wayne	\$631,573	\$1,149,069
Lafayette	\$1,732,847	\$2,339,071	Webster	\$335,730	\$883,657
Lamar	\$2,389,260	\$5,490,184	Wilkinson	\$175,263	\$447,624
Lauderdale	\$2,386,098	\$5,026,353	Winston	\$538,668	\$1,460,437
Lawrence	\$425,289	\$1,160,897	Yalobusha	\$319,566	\$1,259,341
Leake	\$553,807	\$1,367,839	Yazoo	\$551,700	\$1,564,382
Lee	\$3,272,513	\$5,638,208			
Leflore	\$636,624	\$1,599,780	Total	\$94,755,051	\$196,173,148

Homestead Exemption Actual Tax Loss Municipalities: \$33,323,145

Municipality	Amount	Municipality	Amount	Municipality	Amount	Municipality	Amount
Abbeville	\$2,324	Duncan	\$7,626	Macon	\$89,154	Roxie	\$5,562
Aberdeen	\$2,324	Durant	\$48,696	Madison	\$465,053	Ruleville	\$99,084
Ackerman	\$49,779	Ecru	\$13,255	Magee	\$43,784	Sallis	\$1,158
Alligator	\$523	Eden	\$13,233 \$0	Magnolia	\$43,139	Saltillo	\$72,770
Amory	\$223,189	Edwards	\$19,315	Mantachie	\$13,137	Sandersville	\$13,194
Anguilla	\$20,696	Ellisville	\$74,205	Mantee	\$0	Sardis	\$42,919
Arcola	\$8,932	Enterprise	\$20,648	Marietta	\$2,852	Satartia	\$0
Artesia	\$4,610	Ethel	\$5,690	Marion	\$18,276	Schlater	\$0
Ashland	\$8,993	Eupora	\$35,390	Marks	\$58,400	Scooba	\$7,768
Baldwyn (Lee Cnty)	\$36,989	Falcon	\$1,016	Mathiston (Choctaw Cnty)	\$10,219	Sebastapol	\$2,045
Baldwyn (Prentiss Cnty)	\$33,929	Falkner	\$0	Mathiston (Webster Cnty)	\$1,376	Seminary	\$3,284
Bassfield	\$1,396	Farmington	\$55,127	Mayersville	\$6,687	Senatobia	\$108,628
Batesville	\$146,520	Fayette	\$43,969	Mccomb	\$248,763	Shannon	\$22,621
Bay Springs	\$28,928	Flora	\$28,801	Mccool	\$1,025	Shaw (Bolivar Cnty)	\$1,214
Bay St Louis	\$215,529	Florence	\$45,876	Mclain	\$8,643	Shaw (Sunflower Cnty)	\$64,349
Beaumont	\$16,610	Flowood	\$71,237	Meadville	\$8,232	Shelby	\$64,774
Beauregard	\$1,309	Forest	\$28,411	Mendenhall	\$49,059	Sherman (Lee Cnty)	\$264
Belmont	\$31,107	Friars Point	\$30,121	Meridian	\$958,561	Sherman (Pontotoc Cnty)	\$3,518
Belzoni	\$126,873	Fulton	\$72,070	Merigold	\$30,669	Sherman (Union Cnty)	\$7,741
Benoit	\$7,021	Gattman	\$771	Metcalfe	\$13,606	Shubuta	\$12,302
Bentonia	\$3,232	Gautier	\$445,128	Mize	\$4,924	Shuqulak	\$15,464
Beulah	\$7,389	Georgetown	\$5,904	Monticello	\$55,684	Sidon	\$0
Big Creek	\$2,162	Glen	\$0	Montrose	\$1,089	Silver Creek	\$2,973
Biloxi	\$708,519	Glendora	\$2,208	Moorehead	\$61,267	Silver City	\$2,761
Blue Mountain	\$7,808	Gloster	\$23,048	Morgan City	\$0	Slate Springs	\$1,213
Blue Springs	\$2,101	Golden	\$3,501	Morton	\$55,167	Sledge	\$12,782
Bolton	\$8,498	Goodman	\$7,254	Moss Point	\$572,541	Smithville	\$18,511
Booneville	\$198,207	Greenville	\$963,782	Mound Bayou	\$47,477	Snow Lake Shores	\$8,448
Boyle	\$8,649	Greenwood	\$367,057	Mt. Olive	\$19,830	Soso	\$0
Brandon	\$584,876	Grenada	\$542,536	Myrtle	\$9,233	Southaven	\$1,253,281
Braxton	\$1,230	Gulfport	\$1,142,547	N Carrollton	\$11,116	Starkville	\$244,872
Brookhaven	\$285,215	Gunnison	\$9,540	Natchez	\$476,731	State line (Greene Cnty)	\$3,163
Brooksville	\$38,559	Guntown	\$23,980	Nettleton (Lee Cnty)	\$23,567	State line (Wayne Cnty)	\$3,125
Bruce	\$26,777	Hatley	\$11,249	Nettleton (Monroe Cnty)	\$23,316	Stonewall	\$32,668
Bude	\$15,267	Hattiesburg (Forrest Cnty)	\$850,753	New Albany	\$33,938	Sturgis	\$7,913
Burnsville	\$11,262	Hattiesburg (Lamar Cnty)	\$84,611	New Augusta	\$11,039	Summit	\$41,801
Byhalia	\$18,117	Hazlehurst	\$94,682	New Hebron	\$7,762	Sumner	\$18,643
Byram	\$182,945	Heidelberg	\$10,430	Newton	\$70,414	Sumrall	\$28,959
Caledonia	\$3,492	Hernando	\$396,474	Noxapater	\$8,177	Sunflower	\$22,969
Calhoun City	\$42,606	Hickory	\$4,271	Oakland	\$10,084	Sylvarena	\$0
Canton	\$252,606	Hickory Flat	\$5,682	Ocean Springs	\$371,930	Taylor	\$2,858
Carrollton	\$11,240	Hollandale	\$86,113	Okolona	\$73,413	Taylorsville Tchula	\$37,310
Carthage	\$54,771 \$8,284	Holly Springs Horn Lake	\$150,947 \$488,634	Olive Branch	\$886,495 \$11,005	Terry	\$17,827 \$15,980
Cary Centreville (Amite Cnty)	\$2,678	Houlka	\$9,681	Osyka Oxford	\$215,886	Thaxton	\$13,980
Centreville (Wilkinson Cntv)	\$23,785	Houston	\$76,367	Pace	\$16,303	Tishomingo	\$6,989
Charleston	\$87,384	Indianola	\$227,209	Pachuta	\$6,003	Toccopola	\$0,707
Chunky	\$3,430	Inverness	\$43,204	Paden	\$825	Tremont	\$0 \$0
Clarksdale	\$584,304	Isola	\$25,255	Pascagoula	\$485,426	Tunica	\$16,592
Cleveland	\$301,047	Itta Bena	\$45,549	Pass Christian	\$246,311	Tupelo	\$827,313
Clinton	\$745,795	luka	\$39,361	Paulding	\$0	Tutwiler	\$19,357
Coahoma	\$3,131	Jackson (Hinds Cnty)	\$941	Pearl	\$404,621	Tylertown	\$71,813
Coffeeville	\$27,038	Jackson (Madison Cnty)	\$4,176,271	Pelahatchie	\$17,764	Union (Neshoba Cnty)	\$7,427
Coldwater	\$29,393	Jonestown	\$33,793	Petal	\$295,297	Union (Newton Cnty)	\$27,965
Collins	\$17,592	Jumpertown	\$4,479	Philidelphia	\$80,132	Union (Pontotoc Cnty)	\$0
Columbia	\$96,387	Kilmichael	\$27,788	Picayune	\$305,121	Utica	\$9,170
Columbus	\$596,030	Kosciusko	\$144,529	Pickens	\$17,725	Vaiden	\$17,354
Como	\$29,460	Kossuth	\$0	Pittsboro	\$1,769	Vardaman	\$21,904
Corinth	\$882,755	Lake (Newton)	\$540	Plantersville	\$23,402	Verona	\$40,466
Courtland	\$2,565	Lake (Scott)	\$2,639	Polkville	\$0	Vicksburg	\$415,412
Crawford	\$7,940	Lambert	\$54,435	Pontotoc	\$0	Walls	\$10,674
Crenshaw (Panola Cnty)	\$9,393	Laurel	\$370,292	Pope	\$1,915	Walnut	\$3,216
Crenshaw (Quitman Cnty)	\$2,099	Leakesville	\$16,942	Poplarville	\$77,858	Walnut Grove	\$2,320
Crosby (Amite Cnty)	\$2,887	Learned	\$1,231	Port Gibson	\$31,108	Walthall	\$846
Crosby (Wilkinson Cnty)	\$3,021	Leland	\$94,899	Potts Camp	\$14,229	Water Valley	\$86,975
Crowder (Panola Cnty)	\$4,979	Lena	\$1,047	Prentiss	\$44,570	Waveland	\$161,007
Crowder (Quitman Cnty)	\$9,014	Lexington	\$49,544	Puckett	\$0	Waynesboro	\$76,902
Cruger	\$4,658	Liberty	\$13,274	Purvis	\$54,547	Webb	\$16,352
Crystal Springs	\$121,015	Long Beach	\$459,986	Quitman	\$65,269	Weir	\$5,809
D Lo	\$4,541	Louin	\$1,411	Raleigh	\$18,719	Wesson (Copiah Cnty)	\$26,713
Decatur	\$31,339	Louise	\$7,039	Raymond	\$16,269	Wesson (Lincoln Cnty)	\$868
Dekalb	\$19,929	Louisville	\$94,472	Renova	\$15,910	West	\$3,720
Derma	\$16,939	Lucedale	\$30,145	Richland	\$61,129	West Point	\$279,951
Diamondhead	\$394,756	Lula	\$4,338	Richton	\$25,693	Wiggins	\$47,006
D'Iberville	\$148,603	Lumberton (Lamar Cnty)	\$49,332	Ridgeland	\$209,727	Winona	\$137,636
Doddsville	\$4,408	Lumberton (Pearl River Cnty)	\$0	Rienzi	\$15,763	Winstonville	\$12,489
Drew	\$58,501	Lyon	\$18,054	Ripley	\$32,496	Woodland	\$0
Duck Hill	\$28,049	Maben (Oktibbeha Cnty)	\$11,499	Rolling Fork	\$85,273	Woodville	\$22,891
Dumas	\$0	Maben (Webster Cnty)	\$5,696	Rosedale	\$74,137	Yazoo	\$324,171

Tennessee Valley Authority Payments to Counties and Municipalities

Alcorn \$289,178 Abbeville \$3,197 Louisville Attalla \$20,187 Aberdeen \$140,850 Maben Benton \$0 Ackerman \$9,817 Macon Calhoun \$56,875 Algoma \$4,891 Mantachie Chickasaw \$81,814 Amory \$112,758 Mantee Choctaw \$0 Artesia \$2,108 Marietta Clay \$106,024 Ashland \$10,978 Mathiston Desoto \$0 Baldwyn \$44,944 Myrtle Grenada \$579,797 Batesville \$191,453 Nettleton Itawamba \$127,191 Belmont \$23,745 New Albany Kemper \$87,235 Big Creek \$867 Noxapater Lafayette \$348,226 Blue Mountain \$8,370 Oakland Leake \$151,840 Blue Springs \$3,020 Okolona Lee \$360,183 Booneville \$132,901 Olive Branch	\$70,580 \$4,312 \$26,316 \$9,322 \$1,082 \$4,218 \$4,438 \$3,694 \$15,938 \$97,086 \$4,556 \$53 \$15,014 \$516,107 \$240,820
Benton \$0 Ackerman \$9,817 Macon Calhoun \$56,875 Algoma \$4,891 Mantachie Chickasaw \$81,814 Amory \$112,758 Mantee Choctaw \$0 Artesia \$2,108 Marietta Clay \$106,024 Ashland \$10,978 Mathiston Desoto \$0 Baldwyn \$44,944 Myrtle Grenada \$579,797 Batesville \$191,453 Nettleton Itawamba \$127,191 Belmont \$23,745 New Albany Kemper \$87,235 Big Creek \$867 Noxapater Lafayette \$348,226 Blue Mountain \$8,370 Oakland Leake \$151,840 Blue Springs \$3,020 Okolona Lee \$360,183 Booneville \$132,901 Olive Branch Lowndes \$2,485,585 Brooksville \$4,858 Oxford Marshall \$191,519 Bruce \$43,528 Paden	\$26,316 \$9,322 \$1,082 \$4,218 \$4,438 \$3,694 \$15,938 \$97,086 \$4,556 \$53 \$15,014 \$516,107
Calhoun \$56,875 Algoma \$4,891 Mantachie Chickasaw \$81,814 Amory \$112,758 Mantee Choctaw \$0 Artesia \$2,108 Marietta Clay \$106,024 Ashland \$10,978 Mathiston Desoto \$0 Baldwyn \$44,944 Myrtle Grenada \$579,797 Batesville \$191,453 Nettleton Itawamba \$127,191 Belmont \$23,745 New Albany Kemper \$87,235 Big Creek \$867 Noxapater Lafayette \$348,226 Blue Mountain \$8,370 Oakland Leake \$151,840 Blue Springs \$3,020 Okolona Lee \$360,183 Booneville \$132,901 Olive Branch Lowndes \$2,485,585 Brooksville \$4,858 Oxford Marshall \$191,519 Bruce \$43,528 Paden	\$9,322 \$1,082 \$4,218 \$4,438 \$3,694 \$15,938 \$97,086 \$4,556 \$53 \$15,014 \$516,107
Chickasaw \$81,814 Amory \$112,758 Mantee Choctaw \$0 Artesia \$2,108 Marietta Clay \$106,024 Ashland \$10,978 Mathiston Desoto \$0 Baldwyn \$44,944 Myrtle Grenada \$579,797 Batesville \$191,453 Nettleton Itawamba \$127,191 Belmont \$23,745 New Albany Kemper \$87,235 Big Creek \$867 Noxapater Lafayette \$348,226 Blue Mountain \$8,370 Oakland Leake \$151,840 Blue Springs \$3,020 Okolona Lee \$360,183 Booneville \$132,901 Olive Branch Lowndes \$2,485,585 Brooksville \$4,858 Oxford Marshall \$191,519 Bruce \$43,528 Paden	\$1,082 \$4,218 \$4,438 \$3,694 \$15,938 \$97,086 \$4,556 \$53 \$15,014 \$516,107
Choctaw \$0 Artesia \$2,108 Marietta Clay \$106,024 Ashland \$10,978 Mathiston Desoto \$0 Baldwyn \$44,944 Myrtle Grenada \$579,797 Batesville \$191,453 Nettleton Itawamba \$127,191 Belmont \$23,745 New Albany Kemper \$87,235 Big Creek \$867 Noxapater Lafayette \$348,226 Blue Mountain \$8,370 Oakland Leake \$151,840 Blue Springs \$3,020 Okolona Lee \$360,183 Booneville \$132,901 Olive Branch Lowndes \$2,485,585 Brooksville \$4,858 Oxford Marshall \$191,519 Bruce \$43,528 Paden	\$4,218 \$4,438 \$3,694 \$15,938 \$97,086 \$4,556 \$53 \$15,014 \$516,107
Clay \$106,024 Ashland \$10,978 Mathiston Desoto \$0 Baldwyn \$44,944 Myrtle Grenada \$579,797 Batesville \$191,453 Nettleton Itawamba \$127,191 Belmont \$23,745 New Albany Kemper \$87,235 Big Creek \$867 Noxapater Lafayette \$348,226 Blue Mountain \$8,370 Oakland Leake \$151,840 Blue Springs \$3,020 Okolona Lee \$360,183 Booneville \$132,901 Olive Branch Lowndes \$2,485,585 Brooksville \$4,858 Oxford Marshall \$191,519 Bruce \$43,528 Paden	\$4,438 \$3,694 \$15,938 \$97,086 \$4,556 \$53 \$15,014 \$516,107
Desoto \$0 Baldwyn \$44,944 Myrtle Grenada \$579,797 Batesville \$191,453 Nettleton Itawamba \$127,191 Belmont \$23,745 New Albany Kemper \$87,235 Big Creek \$867 Noxapater Lafayette \$348,226 Blue Mountain \$8,370 Oakland Leake \$151,840 Blue Springs \$3,020 Okolona Lee \$360,183 Booneville \$132,901 Olive Branch Lowndes \$2,485,585 Brooksville \$4,858 Oxford Marshall \$191,519 Bruce \$43,528 Paden	\$3,694 \$15,938 \$97,086 \$4,556 \$53 \$15,014 \$516,107
Grenada \$579,797 Batesville \$191,453 Nettleton Itawamba \$127,191 Belmont \$23,745 New Albany Kemper \$87,235 Big Creek \$867 Noxapater Lafayette \$348,226 Blue Mountain \$8,370 Oakland Leake \$151,840 Blue Springs \$3,020 Okolona Lee \$360,183 Booneville \$132,901 Olive Branch Lowndes \$2,485,585 Brooksville \$4,858 Oxford Marshall \$191,519 Bruce \$43,528 Paden	\$15,938 \$97,086 \$4,556 \$53 \$15,014 \$516,107
Itawamba \$127,191 Belmont \$23,745 New Albany Kemper \$87,235 Big Creek \$867 Noxapater Lafayette \$348,226 Blue Mountain \$8,370 Oakland Leake \$151,840 Blue Springs \$3,020 Okolona Lee \$360,183 Booneville \$132,901 Olive Branch Lowndes \$2,485,585 Brooksville \$4,858 Oxford Marshall \$191,519 Bruce \$43,528 Paden	\$97,086 \$4,556 \$53 \$15,014 \$516,107
Kemper \$87,235 Big Creek \$867 Noxapater Lafayette \$348,226 Blue Mountain \$8,370 Oakland Leake \$151,840 Blue Springs \$3,020 Okolona Lee \$360,183 Booneville \$132,901 Olive Branch Lowndes \$2,485,585 Brooksville \$4,858 Oxford Marshall \$191,519 Bruce \$43,528 Paden	\$4,556 \$53 \$15,014 \$516,107
Lafayette \$348,226 Blue Mountain \$8,370 Oakland Leake \$151,840 Blue Springs \$3,020 Okolona Lee \$360,183 Booneville \$132,901 Olive Branch Lowndes \$2,485,585 Brooksville \$4,858 Oxford Marshall \$191,519 Bruce \$43,528 Paden	\$53 \$15,014 \$516,107
Leake \$151,840 Blue Springs \$3,020 Okolona Lee \$360,183 Booneville \$132,901 Olive Branch Lowndes \$2,485,585 Brooksville \$4,858 Oxford Marshall \$191,519 Bruce \$43,528 Paden	\$15,014 \$516,107
Lee \$360,183 Booneville \$132,901 Olive Branch Lowndes \$2,485,585 Brooksville \$4,858 Oxford Marshall \$191,519 Bruce \$43,528 Paden	\$516,107
Lowndes \$2,485,585 Brooksville \$4,858 Oxford Marshall \$191,519 Bruce \$43,528 Paden	
Marshall \$191,519 Bruce \$43,528 Paden	\$240.820
	, -,
Monroe \$418,573 Burnsville \$9,996 Philadelphia	\$559
	\$132,919
Neshoba \$198,100 Byhalia \$27,061 Pittsboro	\$1,815
Newton \$35,966 Caledonia \$10,260 Plantersville	\$7,202
Noxubee \$95,127 Calhoun City \$15,104 Pontotoc	\$85,076
Oktibbeha \$138,936 Carthage \$2,035 Potts Camp	\$5,179
Panola \$124,558 Coffeeville \$7,618 Rienzi	\$2,183
Pontotoc \$137,145 Columbus \$319,127 Ripley	\$62,318
Prentiss \$83,546 Corinth \$167,429 Saltillo	\$46,016
Quitman \$2,267 Courtland \$22 Scooba	\$6,562
Rankin \$121,110 Crawford \$1,661 Sebastopol	\$4,800
Scott \$87,676 Crowder \$3,731 Shannon	\$14,126
Tallahatchie \$35,703 Dekalb \$12,116 Sherman	\$5,688
Tate \$49,138 Derma \$5,054 Shuqualak	\$2,142
Tippah \$142,001 Dumas \$2,360 Slate Springs	\$765
Tishomingo \$2,364,335 Ecru \$25,431 Smithville	\$5,573
Tunica \$142 Eupora \$28,757 Snow Lake Shores	\$2,007
Union \$200,128 Falkner \$2,555 Southaven	\$12,383
Webster \$42,144 Farmington \$12,201 Starkville	\$343,219
Winston \$72,168 Flowood \$6,270 Sturgis	\$1,616
Yalobusha \$70,744 Forest \$5,406 Taylor	\$2,306
French Camp \$2,341 Thaxton	\$3,745
Total \$9,305,161 Fulton \$85,432 Tishomingo	\$3,689
Gattman \$619 Toccopola	\$1,183
Glenn \$2,638 Tremont	\$3,377
Golden \$3,724 Tupelo	\$667,924
Grenada \$11,821 Union	\$594
Guntown \$15,877 Vardaman	\$12,415
Hatley \$3,478 Verona	\$16,648
Hickory Flat \$4,749 Walnut	\$6,797
Holly Springs \$93,585 Walnut Grove	\$11,239
Houlka \$6,021 Walthall	\$992
Houston \$53,826 Water Valley	\$53,245
luka \$37,227 Weir	\$1,949
Jumpertown \$2,953 West Point	\$100,631
Kosciusko \$363 Woodland	\$1,252
Kossuth \$2,865	• •
Lake \$1,725 Total	\$4,375,392

Note: Beginning in fiscal year 2016 the Department of Revenue remits an annual payment in December from TVA collections instead of prior fiscal years bi-annual payments in June and December.

Tennessee Valley Authority Payments to School Districts

Total	\$2,693,244	Total	\$1,893,850
		MEST LOUIT 33D	\$70,200
ומנטטעאוומ	ŞU	West Point SSD	\$70,205
Winston Yalobusha	\$0 \$0	Union SPD Water Valley SPD	\$12,221 \$29,225
Webster CSD	\$24,968	Tupelo SSD	\$178,243
Union CSD	\$56,202	Tippah South SPD	\$50,720
Tunica CSD	\$47	Tippah North SPD	\$25,705
Tishomingo CSD	\$815,247	Tallahatchie West SPD	\$4,270
Tate CSD	\$9,824	Tallahatchie East SPD	\$7,631
Scott CSD	\$23,847	Starkville SSD	\$163,259
Rankin CSD	\$34,751	Senatobia SSD	\$6,556
Quitman CSD	\$1,632	Pontotoc SSD	\$32,978
Prentiss CSD	\$50,570	Philadelphia SSD	\$22,715
Pontotoc CSD	\$53,656	Pearl SSD	\$7,709
Oktibbeha CSD	\$0	Panola South SPD	\$76,996
Noxubee CSD	\$42,980	Panola North SPD	\$28,716
Newton CSD	\$6,678	Oxford SSD	\$117,514
Neshoba CSD	\$77,890	Okolona SSD	\$14,505
Monroe CSD	\$95,028	Newton SPD	\$3,926
Marshall CSD	\$71,302	New Albany SSD	\$46,081
Lowndes CSD	\$570,760	Nettleton Line SPD	\$40,930
Lee CSD	\$174,287	Louisville SSD	\$49,590
Leake CSD	\$53,558	Kosciusko SSD	\$4,497
Lafayette CSD	\$80,669	Houston SSD	\$32,669
Kemper CSD	\$35,304	Holly Springs SSD	\$34,479
Itawamba CSD	\$75,160	Grenada SSD	\$197,206
Desoto CSD	\$176,163	Forest SSD	\$8,787
Clay CSD	\$0	Corinth SSD	\$66,278
Choctaw CSD	\$6,040	Columbus SSD	\$386,787
Chickasaw CSD	\$8,989	Coffeeville SPD	\$14,661
Calhoun CSD	\$45,474	Booneville SSD	\$25,811
Benton CSD	\$5,911	Baldwyn SSD	\$17,383
Attalla CSD	\$2,353	Amory SSD	\$66,992
Alcorn CSD	\$93,953	Aberdeen SSD	\$48,605

CSD - County School District

Note: Beginning in fiscal year 2016 the Department of Revenue remits an annual payment in December from TVA collections instead of prior fiscal years bi-annual payments in June and December.

SSD - Separate School District

SPD- Special School District

Rail Car In Lieu Distributions to Counties

County	Distribution	County	Distribution
Adams	\$50,994	Leflore	\$202,584
Alcorn	\$207,873	Lincoln	\$208,481
Amite	\$0	Lowndes	\$307,634
Attala	\$0	Madison	\$178,365
Benton	\$87,512	Marion	\$81,110
Bolivar	\$0	Marshall	\$232,345
Calhoun	\$0	Monroe	\$313,202
Carroll	\$91,055	Montgomery	\$123,575
Chickasaw	\$43,883	Neshoba	\$108,391
Choctaw	\$53,069	Newton	\$162,624
Claiborne	\$0	Noxubee	\$74,277
Clarke	\$139,746	Oktibbeha	\$79,566
Clay	\$111,529	Panola	\$99,761
Coahoma	\$115,654	Pearl River	\$127,143
Copiah	\$89,410	Perry	\$57,397
Covington	\$73,695	Pike	\$148,832
Desoto	\$134,710	Pontotoc	\$6,453
Forrest	\$240,570	Prentiss	\$50,083
Franklin	\$103,304	Quitman	\$87,892
George	\$120,285	Rankin	\$231,232
Greene	\$28,040	Scott	\$88,904
Grenada	\$83,311	Sharkey	\$0
Hancock	\$99,508	Simpson	\$93,206
Harrison	\$222,476	Smith	\$36,265
Hinds	\$342,406	Stone	\$46,995
Holmes	\$166,800	Sunflower	\$66,431
Humphreys	\$0	Tallahatchie	\$124,334
Issaquena	\$0	Tate	\$49,678
Itawamba	\$32,140	Tippah	\$46,666
Jackson	\$264,460	Tishomingo	\$162,548
Jasper	\$88,297	Tunica	\$48,033
Jefferson	\$0	Union	\$104,089
Jeff Davis	\$2,607	Walthall	\$0
Jones	\$138,810	Warren	\$178,593
Kemper	\$76,023	Washington	\$97,230
Lafayette	\$63,572	Wayne	\$39,226
Lamar	\$72,986	Webster	\$64,761
Lauderdale	\$409,319	Wilkinson	\$0
Lawrence	\$110,086	Winston	\$77,744
Leake	\$0	Yalobusha	\$60,864
Lee	\$183,224	Yazoo	\$147,794

Total County Disbursements \$8,461,666 3% Administration Fee \$281,370 Total Collections \$8,743,037

Grand Gulf Nuclear In Lieu Disbursements

County	Amount		Municipality	Amount	Municipality	Amount
Adams	\$87,690	I	Alligator	\$1,000	Lula	\$2,077
			•			
Amite	\$43,826		Anguilla	\$4,271	Lyon	\$166
Attala	\$73,390		Arcola	\$2,786	Madison	\$260,848
Bolivar	\$98,946		Beauregard	\$1,602	Magee	\$41,465
Calhoun	\$87		Belzoni	\$19,875	Magnolia	\$65,533
Carroll	\$6,619		Benoit	\$2,976	Marks	\$12,971
Choctaw	\$648		Bentonia	\$2,390	McComb	\$150,723
Claiborne	\$7,900,972		Beulah	\$1,601	McCool	\$799
Coahoma	\$22,977		Bolton	\$5,539	Meadville	\$8,373
Copiah	\$117,359		Boyle	\$4,647	Mendenhall	\$25,076
Covington	\$1,318		Brandon	\$164,510	Merigold	\$4,724
Desoto	\$245,850		Braxton	\$1,066	Metcalfe	\$837
Franklin	\$14,500		Brookhaven	\$171,780	Mize	\$3,205
Grenada	\$85,776		Bude	\$11,115	Monticello	\$17,292
Hinds	\$265,526		Byram	\$80,053	Moorhead	\$15,194
Holmes	\$29,082		Canton	\$49,721	Morgan City	\$1,035
Humphreys	\$23,357		Carrollton	\$2,504	Morton	\$58,656
	\$15,792		Carrotton	\$44,359	Mound Bayou	\$10,614
Issaquena			•			
Jefferson Davis	\$6,902		Cary	\$2,812	Mt. Olive	\$7,258
Jefferson	\$276		Centreville	\$14,008	Natchez	\$182,729
Lawrence	\$5,089		Charleston	\$21,294	New Hebron	\$3,902
Leake	\$9,177		Clarksdale	\$15,619	North Carrollton	\$4,648
Leflore	\$18,700		Cleveland	\$123,703	Oakland	\$2,842
Lincoln	\$137,839		Clinton	\$188,673	Osyka	\$4,063
Madison	\$618,666		Coahoma	\$1,604	Pace	\$2,395
Montgomery	\$14,129		Coldwater	\$13,334	Pearl	\$200,989
Panola	\$49,931		Como	\$9,326	Pelahatchie	\$26,463
Pike	\$164,024		Courtland	\$2,718	Pickens	\$20,721
Quitman	\$24,111		Crenshaw	\$5,584	Pope	\$2,322
Rankin	\$371,082		Crosby	\$1,739	Port Gibson	\$175,447
Scott	\$5,181		Cruger	\$1,882	Prentiss	\$15,140
Sharkey	\$6,257		Crystal Springs	\$43,674	Raleigh	\$12,568
Simpson	\$39,756		D'Lo	\$2,813	Raymond	\$17,694
Smith	\$5,471		Doddsville	\$827	Renova	\$3,108
Sunflower	\$64,089		Drew	\$11,259	Richland	\$120,122
Tallahatchie	\$31,628		Duck Hill	\$3,943	Ridgeland	\$342,313
Tate	\$90,945		Duncan	\$2,462	Rolling Fork	\$20,361
Tunica	\$199,646		Durant	\$2,100	Rosedale	\$12,128
Walthall	\$10,663		Eden	\$658	Roxie	\$2,104
Warren	\$220,256		Edwards	\$4,412	Ruleville	\$23,636
Warren	\$67,595		Ethel	\$4,412 \$2,488	Sallis	\$2,141
5						
Webster	\$2,993		Falcon	\$625	Sardis	\$15,507
Wilkinson	\$26,336		Fayette	\$14,540	Schlater	\$2,024
Yalobusha	\$4,821		Flora	\$15,160	Senatobia	\$110,633
Yazoo	\$17,241		Florence	\$25,157	Shaw	\$9,663
	•		Flowood	\$394,583	Shelby	\$13,030
Total Counties	\$11,246,526		Friars Point	\$7,864	Sidon	\$1,879
			Georgetown	\$2,650	Silver City	\$1,616
			Glendora	\$1,270	Silver Creek	\$1,723
			Gloster	\$64,396	Sledge	\$2,969
			Goodman	\$9,035	Southaven	\$548,774
			Greenville	\$339,309	Summit	\$19,860
			Greenwood	\$2,765	Sumner	\$3,402
			Grenada	\$161,989	Sunflower	\$4,324
			Gunnison	\$3,356	Tchula	\$11,115
			Hazlehurst	\$57,672	Terry	\$8,479
			Hernando	\$126,323	Tunica	\$14,335
			Hollandale	\$12,389	Tutwiler	\$6,148
			Horn Lake	\$176,631	Tylertown	\$19,865
				\$85,371		
			Indianola		Utica Vaidon	\$3,692 \$4,554
			Inverness	\$6,792	Vaiden Vicksburg	\$4,554 \$551,778
			Isola	\$3,953	Vicksburg	\$551,778
Total Payments To Coun	ities	\$11,246,526	Jackson	\$1,604,810	Walls	\$8,321
•			Jonestown	\$5,547	Webb	\$4,669
Total Payments To Muni	cipatities	\$7,553,474	Kilmichael	\$5,303	Wesson	\$16,871
Total Payments To Gene	eral Fund	\$1,200,000	Kosciusko	\$9,349	West	\$1,866
			Lambert	\$6,736	Winona	\$31,760
Total Disbursements		\$20,000,000	Learned	\$780	Winstonville	\$1,544
			Leland	\$1,758	Woodville	\$14,648
			Lexington	\$18,989	Yazoo City	\$8,654
			Liberty	\$9,320	Tatal M 12-12-12-12-12-12-12-12-12-12-12-12-12-1	Ć7 FF2 474
			Louise	\$1,945	Total Municipalities	\$7,553,474

Ad Valorem Assessment Calendar Year 2017

Personal Property									
		Assessed Valuation							
Species	Assessed Value	Percentage of Assessed Value	Subject Only to § 27-65-13 & School Tax	Percentage of Assessed Value	Sum of Valuations Including § 27-65-13 & School Tax				
A. Automobiles	\$3,990,009,324	48.41%							
B. Mobile Homes	\$121,125,077	1.47%							
1. Furniture & Fixtures	\$843,251,564	10.23%							
2. Machinery & Equipment	\$1,522,773,047	18.48%							
3. Leased Equipment	\$207,775,167	2.52%							
4. Inventories	\$1,023,700,165	12.42%							
5. Banks	\$1,675,170	0.02%							
6. In Lieu	\$423,733,194	5.14%							
7. Miscellaneous	\$108,039,465	1.31%							
C: Total Value	\$8,242,082,173	100.00%	\$937,710,262	11.38%	\$9,179,792,435				
D: Personal Property Valuation as a Percentage of Total Assessment: 28.28%									

Real Property							
Species	Assessed Value	Percentage of Assessed Value	Assessed Valuation Subject Only to § 27-65-13 & School Tax	Percentage of Assessed Value	Sum of Valuations Including § 27-65-13 & School Tax		
1. Class 1 Lands	\$1,237,494,044	7.21%					
2. Class 1 Improvements	\$6,018,281,959	35.07%					
3. Cultivatable Land	\$1,122,510,179	6.54%					
4. Building & Improvements County Lands	\$1,845,754,305	10.76%					
5. Uncultivatable Land	\$612,534,936	3.57%					
6. Real Estate In Cities, Towns & Villages	\$1,640,709,848	9.56%					
7. Building & Improvements thereon	\$4,437,200,276	25.86%					
8. In Lieu (§ 27-31-104)	\$246,292,976	1.44%					
A. Total	\$17,160,778,523	100.00%	\$314,229,195	1.83%	\$17,475,007,718		
B: Real Property Valuation as a Percentage of Total Assessment: 58.87%							

Public Utilitites					
Species	Assessed Value	Percentage of Assessed Value	Assessed Valuation Subject Only to § 27-65-13 & School Tax	Percentage of Assessed Value	Sum of Valuations Including § 27-65-13 & School Tax
1. Electric*	\$1,935,046,214	51.65%			
2. Oil & Gas	\$1,310,881,059	34.99%			
3. Telephone	\$229,630,000	6.13%			
4. Transportation**	\$270,873,806	7.23%			
5. Total	\$3,746,431,079	100.00%			\$3,746,431,079
6. Public Utility Valuation as a Pero		12.85%			

Summary	
1. Total Assessment (Excluding 27-39-329 & School Taxes)	\$29,149,291,775
2. Total Assessment Subject To 27-39-329 And School Tax Only:	\$1,251,939,457
3. Grand Total Assessment (Sum Of Valuations Subject To All Taxes)	\$30,401,231,232

^{*} Includes \$486,000,000 assessed value subject to in-lieu tax only.

^{**} Includes \$67,346,306 assessed value subject to in-lieu tax only.

Assessment of Public Utilities by Class for Calendar Year 2017

County	Electric	Oil & Gas	Telephone	Transportation	Total
ADAMS	\$11,328,313	\$3,332,384	\$2,549,447	\$118,151	\$17,328,295
ALCORN	\$0	\$5,896,850	\$3,097,718	\$3,841,921	\$12,836,489
AMITE	\$4,222,202	\$5,861,644	\$1,050,751	\$0 60	\$11,134,597
ATTALA BENTON	\$38,507,618 \$0	\$38,275,347 \$4,229,264	\$1,718,865 \$1,035,518	\$0 \$1,230,178	\$78,501,830 \$6,494,960
BOLIVAR	\$10,444,418	\$11,522,802	\$1,903,537	\$1,230,178	\$23,870,757
CALHOUN	\$9,969	\$4,790,662	\$13	\$0	\$4,800,644
CARROLL	\$1,010,677	\$1,385,311	\$1,014,761	\$408,074	\$3,818,823
CHICKASAW CHOCTAW	\$0 \$1,855,410	\$1,426,909	\$1,090,346	\$688,680	\$3,205,935
CLAIBORNE	\$6,505,024	\$4,045,507 \$12,294,370	\$1,108,005 \$1,051,564	\$942,581 \$0	\$7,951,503 \$19,850,958
CLARKE	\$7,995,610	\$65,514,889	\$1,573,970	\$2,651,743	\$77,736,212
CLAY	\$871	\$7,158,169	\$1,130,101	\$1,276,913	\$9,566,054
CONTAIL	\$3,714,763	\$23,505,377	\$1,806,304	\$0 \$4.358.555	\$29,026,444
COPIAH COVINGTON	\$5,698,159 \$2,910,841	\$49,504,489 \$81,226,029	\$2,106,789 \$1,723,341	\$6,258,555 \$3,810,250	\$63,567,992 \$89,670,461
DESOTO	\$30,829,468	\$10,527,426	\$3,438,744	\$2,417,418	\$47,213,056
FORREST	\$21,772,404	\$32,370,629	\$6,618,458	\$5,423,800	\$66,185,291
FRANKLIN	\$8,041,056	\$4,101,870	\$1,732,716	\$233,602	\$14,109,244
GEORGE GREENE	\$2,999,341 \$1,502,232	\$41,593,968 \$26,977,607	\$2,869,527 \$243,310	\$3,418,546 \$1,272,522	\$50,881,382 \$29,995,671
GRENADA	\$9,484,784	\$4,549,805	\$1,598,268	\$271,928	\$15,904,785
HANCOCK	\$10,564,046	\$25,196,640	\$4,318,829	\$2,075,517	\$42,155,032
HARRISON	\$159,358,593	\$9,687,552	\$19,332,325	\$6,957,302	\$195,335,772
HINDS HOLMES	\$145,523,485 \$6,607,366	\$72,437,143 \$16,786,709	\$34,831,072 \$1,568,613	\$11,131,051 \$6,565,538	\$263,922,751 \$31,528,226
HUMPHREYS	\$1,866,639	\$24,582,788	\$754,365	\$0,505,538 \$0	\$27,203,792
ISSAQUENA	\$165,081	\$6,036,020	\$217,763	\$0	\$6,418,864
ITAWAMBA	\$0	\$5,063,873	\$84,768	\$575	\$5,149,216
JACKSON	\$371,228,790	\$68,872,135	\$8,066,877	\$5,095,979	\$453,263,781
JASPER JEFFERSON	\$7,563,185 \$2,467,365	\$56,250,191 \$3,756,624	\$407,139 \$621,213	\$2,508,384 \$0	\$66,728,899 \$6,845,202
JEFFERSON DAVIS	\$1,338,984	\$38,769,787	\$130,831	\$12,507	\$40,252,109
JONES	\$15,615,007	\$27,438,208	\$3,175,902	\$4,582,241	\$50,811,358
KEMPER	\$207,282,311	\$5,712,398	\$1,361,597	\$1,309,225	\$215,665,531
LAFAYETTE LAMAR	\$0 \$7,930,227	\$4,604,749 \$11,696,086	\$3,801,308 \$2,488,312	\$34,556 \$2,841,180	\$8,440,613 \$24,955,805
LAUDERDALE	\$40,514,200	\$21,946,318	\$6,447,436	\$8,490,538	\$77,398,492
LAWRENCE	\$1,840,477	\$12,649,478	\$938,372	\$787,831	\$16,216,158
LEAKE	\$2,009,073	\$2,508,913	\$1,661,139	\$900	\$6,180,025
LEE LEFLORE	\$0 \$3,369,784	\$6,063,601 \$6,150,778	\$6,193,289 \$3,729,881	\$4,611,308 \$8,929,686	\$16,868,198 \$22,180,129
LINCOLN	\$9,647,152	\$2,251,361	\$2,767,198	\$6,558,486	\$21,224,197
LOWNDES	\$0	\$16,314,205	\$4,617,527	\$5,917,403	\$26,849,135
MADISON	\$30,661,412	\$10,921,612	\$7,216,356	\$2,782,326	\$51,581,706
MARION MARSHALL	\$2,569,978	\$14,633,018	\$1,665,060 \$2,507,206	\$393,213	\$19,261,269
MONROE	\$0 \$0	\$6,908,504 \$42,281,795	\$3,150,090	\$4,165,769 \$7,049,401	\$13,581,479 \$52,481,286
MONTGOMERY	\$2,786,383	\$416,893	\$1,233,585	\$555,747	\$4,992,608
NESHOBA	\$230,699	\$334,287	\$2,038,918	\$1,817,007	\$4,420,911
NEWTON	\$5,517,054	\$412,501	\$1,539,481	\$2,744,071	\$10,213,107
NOXUBEE OKTIBBEHA	\$0 \$0	\$10,452,181 \$3,355,421	\$1,050,996 \$3,385,029	\$1,288,154 \$1,394,113	\$12,791,331 \$8,134,563
PANOLA	\$5,124,103	\$17,527,458	\$2,491,578	\$1,709,711	\$26,852,850
PEARL RIVER	\$8,723,778	\$12,614,356	\$4,632,625	\$4,986,499	\$30,957,258
PERRY	\$2,780,240 \$8,516,459	\$34,342,113	\$1,346,567	\$1,077,860	\$39,546,780
PIKE PONTOTOC	\$0,516,459 \$0	\$10,211,074 \$788,251	\$2,868,478 \$1,906,113	\$6,247,656 \$268,416	\$27,843,667 \$2,962,780
PRENTISS	\$0	\$265,389	\$1,335,602	\$891,051	\$2,492,042
QUITMAN	\$1,934,723	\$18,581,594	\$446,436	\$6,636,115	\$27,598,868
RANKIN	\$25,579,697	\$25,743,120	\$9,473,906	\$10,131,953	\$70,928,676
SCOTT SHARKEY	\$5,896,695 \$1,970,162	\$569,729 \$7,218,264	\$1,939,346 \$532,692	\$1,446,032 \$0	\$9,851,802 \$9,721,118
SIMPSON	\$4,412,598	\$44,200,754	\$2,252,272	\$3,773,336	\$54,638,960
SMITH	\$2,040,552	\$24,991,333	\$669,290	\$165,312	\$27,866,487
STONE	\$4,492,484	\$1,699,605	\$2,902,903	\$833,078	\$9,928,070
SUNFLOWER TALLAHATCHIE	\$8,240,513 \$2,979,409	\$8,695,599 \$6,842,474	\$1,265,943 \$870,417	\$680,134 \$5,249,943	\$18,882,189 \$15,942,243
TATE	\$4,675,820	\$3,631,793	\$2,401,503	\$1,485,186	\$12,194,302
TIPPAH	\$0	\$2,181,247	\$1,746,831	\$57,239	\$3,985,317
TISHOMINGO	\$0	\$66,979	\$1,232,512	\$2,197,965	\$3,497,456
TUNICA UNION	\$6,095,390 \$0	\$3,470,587 \$3,135,991	\$1,019,676 \$1,685,677	\$3,853,731 \$3,345,517	\$14,439,384 \$8,167,185
WALTHALL	\$3,835,169	\$18,244,700	\$1,005,077	\$3,343,517 \$0	\$23,091,103
WARREN	\$81,151,968	\$21,098,163	\$3,682,244	\$2,730,031	\$108,662,406
WASHINGTON	\$53,674,091	\$36,213,760	\$2,673,723	\$940,669	\$93,502,243
WAYNE	\$3,283,617 \$140,272	\$6,257,713	\$1,388,022 \$775,130	\$33,360 \$349,078	\$10,962,712 \$1,967,502
WEBSTER WILKINSON	\$149,272 \$1,860,128	\$694,022 \$1,735,702	\$775,130 \$926,650	\$349,078 \$0	\$1,967,502 \$4,522,480
WINSTON	\$0	\$9,647,369	\$1,448,476	\$1,201,004	\$12,296,849
YALOBUSHA	\$2,185,557	\$2,997,960	\$997,979	\$204,229	\$6,385,725
YAZOO	\$3,953,338	\$12,630,883	\$1,941,645	\$8,167,525	\$26,693,391
Subject To In Lieu Tax*	\$486,000,000			\$67,346,306	\$553,346,306
Total	\$1,935,046,214	\$1,310,881,059	\$229,630,000	\$270 873 904	\$3 746 424 070
· Juai	1,733,040,214	۶۱,۵۱۵,۵۵۱,۵۵۶	\$227,030,000	\$270,873,806	\$3,746,431,079

^{*}Grand Gulf & Private Railcar Assessments

Assessment of Personal Property by Category Calendar Year 2017

County	Automobiles	Mobile Homes	Furniture & Fixtures	Machinery & Equipment	Leased Equipment	Inventories	Banks	In Lieu
Adams	\$41,830,511	\$1,297,084	\$15,985,893	\$10,303,637	\$7,458,895	\$10,724,051	\$0	\$17,194,703
Alcorn	\$37,477,660	\$613,702	\$11,356,840	\$10,880,405	\$1,626,443	\$23,647,154	\$0	\$0
Amite	\$23,139,345	\$1,793,558	\$917,923	\$12,609,524	\$1,351,202	\$1,153,056	\$0	\$0
Attala Benton	\$25,087,252 \$8,749,758	\$831,591 \$393,364	\$2,915,417 \$968,624	\$3,162,994 \$231,867	\$520,441 \$20,572	\$3,380,172 \$998,189	\$0 \$0	\$0 \$0
Bolivar	\$43,851,002	\$447,687	\$11,042,300	\$5,609,249	\$1,770,895	\$10,942,143	\$567,839	\$0 \$0
Calhoun	\$18,084,890	\$378,306	\$2,173,191	\$2,510,563	\$418,070	\$3,398,984	\$0	\$0 \$0
Carroll	\$19,478,047	\$459,967	\$888,715	\$627,550	\$439,850	\$431,456	\$58,864	\$0
Chickasaw	\$17,249,678	\$1,085,713	\$1,572,652	\$4,920,226	\$1,145,535	\$7,192,977	\$0	\$0
Choctaw Claiborne	\$12,429,191 \$10,473,861	\$572,819 \$1,113,400	\$463,150 \$671,239	\$136,234,697 \$1,290,004	\$466,775 \$330,959	\$5,586,744 \$11,074,262	\$0 \$0	\$0 \$0
Clarke	\$25,112,631	\$1,113,400	\$603,514	\$1,290,004	\$325,317	\$1,918,430	\$0 \$0	\$0 \$0
Clay	\$24,837,099	\$1,200,368	\$3,658,882	\$26,230,170	\$719,788	\$7,031,555	\$0 \$0	\$0
Coahoma	\$27,497,337	\$464,157	\$10,424,504	\$1,687,767	\$3,631,964	\$6,387,274	\$0	\$0
Copiah	\$34,956,094	\$2,713,771	\$5,366,495	\$9,765,980	\$1,481,196	\$5,839,334	\$0	\$0
Covington	\$28,402,578 \$283,322,408	\$2,123,607 \$856,875	\$2,936,701 \$60,399,472	\$23,766,991 \$51,879,859	\$1,423,535 \$398	\$12,543,166 \$63,021,990	\$0 \$0	\$0 \$10,673,706
Desoto Forrest	\$78,937,126	\$2,701,657	\$24,311,749	\$18,250,854	\$396 \$7,043,832	\$44,668,166	\$10,684	\$19,673,706 \$0
Franklin	\$12,354,410	\$1,054,118	\$1,277,731	\$1,676,152	\$939,349	\$942,056	\$10,001	\$0
George	\$33,325,780	\$1,683,730	\$2,142,901	\$472,666	\$1,557,833	\$2,623,092	\$0	\$0
Greene	\$16,769,682	\$1,261,454	\$1,906,830	\$5,378,050	\$165,830	\$675,050	\$0	\$0 \$0
Grenada	\$24,589,536 \$65,678,276	\$546,976	\$4,029,564	\$10,395,019	\$2,766,896	\$7,006,589	\$0 \$0	\$0 \$0
Hancock Harrison	\$65,678,276	\$1,478,320 \$4,675,038	\$15,428,801 \$109,892,816	\$34,881,206 \$46,305,131	\$1,921,299 \$16,299,839	\$8,065,069 \$55,525,304	\$0 \$0	\$0 \$0
Hinds	\$255,981,473	\$2,778,120	\$72,966,720	\$43,298,027	\$19,420,451	\$70,026,793	\$0 \$0	\$0 \$0
Holmes	\$18,542,280	\$1,512,429	\$3,355,222	\$1,432,589	\$728,854	\$3,362,488	\$0	\$0
Humphreys	\$8,784,861	\$242,049	\$1,227,550	\$809,535	\$229,539	\$943,648	\$0	\$0 \$0
Issaquena	\$2,191,390	\$171,650	\$24,009	\$450,473	\$97,587	\$5,962	\$0	\$0 \$0
Itawamba	\$29,613,054	\$707,510	\$1,905,659	\$6,490,815	\$417,039	\$2,780,483	\$0 \$0	\$0 \$0
Jackson Jasper	\$142,925,711 \$22,933,371	\$2,653,002 \$2,179,708	\$12,911,411 \$1,332,556	\$301,271,274 \$11,836,572	\$10,927,602 \$7,014,904	\$27,092,469 \$3,475,176	\$0 \$0	\$0 \$0
Jefferson	\$8,755,674	\$986,295	\$231,910	\$729,300	\$281,670	\$328,090	\$242,970	\$0 \$0
Jefferson Davis	\$15,499,149	\$1,067,564	\$2,315,717	\$319,349	\$188,276	\$709,146	\$0	\$329
Jones	\$88,549,395	\$6,068,659	\$12,049,235	\$28,751,528	\$3,590,411	\$27,583,457	\$0	\$0
Kemper	\$7,395,095	\$120,723	\$625,663	\$12,521,204	\$782,661	\$1,125,214	\$0	\$0
Lafayette Lamar	\$77,883,102 \$94,655,352	\$1,611,745 \$2,857,169	\$12,126,610 \$24,225,861	\$17,335,469 \$618,019	\$6,235,297 \$2,822,688	\$12,313,870 \$19,592,512	\$0 \$0	\$0 \$0
Lauderdale	\$91,590,514	\$3,049,694	\$32,631,400	\$4,879,413	\$3,550,325	\$27,817,275	\$0 \$0	\$0 \$0
Lawrence	\$19,232,840	\$971,787	\$1,554,700	\$34,321,536	\$1,085,712	\$3,301,353	\$0	\$4,041,506
Leake	\$26,925,719	\$1,295,832	\$2,477,801	\$3,091,617	\$1,515,316	\$2,508,641	\$130,316	\$0
Lee	\$128,504,466	\$2,396,669	\$25,722,925	\$35,408,607	\$12,181,456	\$55,605,238	\$0	\$19,413,578
Leflore Lincoln	\$35,432,079 \$56,222,072	\$417,447 \$2,721,245	\$7,691,638	\$8,357,785	\$1,183,834	\$11,768,649	\$0 \$333	\$0 \$0
Lowndes	\$84,026,725	\$2,731,365 \$2,101,471	\$24,575,645 \$15,854,963	\$1,723,192 \$217,293,590	\$1,467,132 \$5,352,443	\$9,157,993 \$47,431,534	\$333 \$0	\$152,331,683
Madison	\$256,433,752	\$1,473,989	\$60,415,820	\$44,767,160	\$4,719,990	\$52,277,500	\$60	\$51,648,490
Marion	\$31,261,624	\$2,064,350	\$4,718,200	\$2,409,749	\$1,269,111	\$5,104,867	\$0	\$0
Marshall	\$35,168,374	\$1,459,881	\$5,372,471	\$7,140,565	\$1,534,554	\$6,709,105	\$128	\$16,711,231
Monroe	\$45,333,412	\$2,325,278	\$4,623,080	\$27,080,465	\$3,832,801	\$28,161,007	\$0 60	\$7,565,644
Montgomery Neshoba	\$13,624,324 \$37,986,300	\$332,473 \$1,335,670	\$1,233,440 \$3,622,381	\$532,163 \$3,571,445	\$369,598 \$2,314,519	\$1,603,937 \$8,663,219	\$0 \$0	\$0 \$0
Newton	\$27,213,265	\$1,212,915	\$1,534,664	\$16,629,710	\$1,071,227	\$2,960,603	\$0	\$793,652
Noxubee	\$10,176,721	\$839,050	\$791,427	\$3,694,979	\$500,944	\$2,566,568	\$1,417	\$0
Oktibbeha	\$53,451,131	\$1,989,017	\$9,584,008	\$5,637,409	\$5,374,072	\$12,611,207	\$0	\$0
Panola	\$40,894,400	\$1,053,216	\$6,823,866	\$11,092,875	\$1,634,459	\$10,159,801	\$0 60	\$9,340,535
Pearl River Perry	\$72,483,298 \$17,033,386	\$3,391,423 \$1,647,872	\$8,009,939 \$1,345,780	\$6,195,373 \$16,457,320	\$1,092,112 \$1,555,470	\$7,063,348 \$1,850,570	\$0 \$0	\$0 \$0
Pike	\$50,586,009	\$3,629,897	\$14,010,446	\$10,128,232	\$2,778,212	\$12,392,827	\$0 \$0	\$0
Pontotoc	\$37,402,390	\$1,699,306	\$2,242,314	\$4,096,576	\$3,715,637	\$11,917,163	\$0	\$0 \$0
Prentiss	\$22,465,656	\$993,525	\$3,158,945	\$5,268,159	\$1,035,229	\$7,806,729	\$0	\$0
Quitman	\$7,406,119	\$121,183	\$391,494	\$712,998	\$281,594	\$708,912	\$257,292	\$0 \$0
Rankin Scott	\$289,487,381 \$31,859,343	\$5,631,145 \$2,622,683	\$43,935,769 \$10,249,180	\$36,722,422 \$8,324,330	\$11,922,167 \$2,659,370	\$70,892,878 \$6,558,880	\$0 \$0	\$0 \$0
Sharkey	\$5,665,027	\$326,570	\$684,283	\$153,334	\$131,327	\$2,224,031	\$0 \$0	\$0 \$0
Simpson	\$33,638,248	\$2,060,138	\$5,712,638	\$19,572	\$1,033,473	\$7,686,124	\$0	\$36,139,677
Smith	\$23,773,876	\$1,409,894	\$907,340	\$13,269,850	\$1,751,840	\$17,659,460	\$0	\$5,746,040
Stone	\$21,196,040	\$738,131	\$2,645,217	\$5,863,330	\$1,510,302	\$3,321,537	\$0 60	\$0 60
Sunflower Tallahatchie	\$28,389,750 \$14,332,942	\$262,916 \$484,786	\$3,593,356 \$1,008,121	\$4,664,110 \$1,017,387	\$1,247,415 \$618,497	\$9,323,507 \$1,100,144	\$0 \$211,334	\$0 \$0
Tate	\$31,682,246	\$336,861	\$3,300,656	\$4,581,162	\$615,012	\$4,750,039	\$0	\$0
Tippah	\$21,023,293	\$849,479	\$3,464,421	\$7,319,878	\$673,736	\$5,308,853	\$0	\$73
Tishomingo	\$24,037,710	\$411,827	\$2,901,148	\$12,176,829	\$1,267,972	\$13,426,499	\$190,112	\$18
Tunica	\$14,333,232	\$424,211	\$36,980,530	\$2,668,205	\$1,197,988	\$4,637,327	\$816	\$18,749,166
Union Walthall	\$33,931,221 \$19,287,495	\$1,571,248 \$1,433,910	\$5,288,528 \$1,917,675	\$2,128,125 \$606,908	\$2,048,773 \$605,286	\$9,544,850 \$1,865,578	\$0 \$0	\$50,135,467 \$0
Waithall Warren	\$19,287,495 \$67,542,276	\$1,433,910 \$1,656,753	\$1,917,675 \$26,096,207	\$606,908 \$55,771,499	\$605,286 \$4,941,483	\$1,865,578 \$23,692,116	\$0 \$0	\$0 \$14,247,696
Washington	\$52,650,329	\$857,920	\$5,693,611	\$15,171,483	\$2,876,668	\$24,911,632	\$0 \$0	\$14,247,090
Wayne	\$34,140,198	\$2,485,451	\$1,630,048	\$9,214,647	\$904,672	\$5,558,784	\$3,005	\$0
Webster	\$14,460,122	\$504,016	\$1,212,755	\$836,154	\$305,610	\$1,448,834	\$0	\$0 \$0
Winston	\$11,105,008	\$1,668,506	\$826,465	\$1,109,866	\$997,776	\$1,431,681	\$0 \$0	\$0 \$0
Winston Yalobusha	\$26,637,510 \$14,348,770	\$1,007,691 \$302,429	\$1,911,355 \$611,317	\$3,602,569 \$3,316,122	\$1,520,386 \$121,837	\$6,011,000 \$2,152,423	\$0 \$0	\$0 \$0
Yazoo	\$28,915,863	\$1,226,451	\$7,659,570	\$6,979,964	\$2,844,138	\$5,930,371	\$0 \$0	\$0 \$0
Total	\$3,990,009,324	\$121,125,077	\$843,251,564	\$1,522,773,047	\$207,775,167	\$1,023,700,165	\$1,675,170	\$423,733,194

Assessment of Personal Property by Category Calendar Year 2017

	Sec. §27-39-329 &	Total Assessed	Total True	Number	Perssonal Excluding Auto &	Average Value	
Miscellaneous	School Tax	Value	Value	of Parcels	Mobile Home	Per Parcel	County
\$0	\$1,393,768	\$106,188,542	\$568,488,577	\$1,281	\$61,667,179	\$48,140	Adams
\$136,430	\$24,812,355	\$110,550,989	\$612,080,932	\$1,100	\$47,647,272	\$43,316	Alcorn
\$197 \$62,950	\$0 \$1,427,292	\$40,964,805 \$37,388,109	\$195,967,475 \$165,626,125	\$376 \$683	\$16,031,902 \$10,041,974	\$42,638 \$14,703	Amite Attala
\$02,730	\$1,427,292	\$11,362,374	\$46,583,238	\$190	\$2,219,252	\$11,680	Benton
\$0	\$12,230,156	\$86,461,271	\$430,238,280	\$1,356	\$29,932,426	\$22,074	Bolivar
\$218,599	\$4,702,546	\$31,885,149	\$152,281,784	\$586	\$8,719,407	\$14,880	Calhoun
\$48,619	\$329,066	\$22,762,134	\$86,818,794	\$265	\$2,495,054	\$9,415	Carroll
\$0 \$58,693	\$1,568,448 \$0	\$34,735,229 \$155,812,069	\$174,069,182 \$997,314,734	\$822 \$272	\$14,831,390 \$142,810,059	\$18,043 \$525,037	Chickasaw Choctaw
\$1,355	\$0 \$0	\$24,955,080	\$131,454,270	\$380	\$13,367,819	\$35,178	Claiborne
\$12,513	\$2,860,584	\$44,277,523	\$211,474,572	\$722	\$14,689,442	\$20,345	Clarke
\$172,504	\$75,316	\$63,925,682	\$345,649,166	\$646	\$37,812,899	\$58,534	Clay
\$375,926	\$3,233,471	\$53,702,400	\$266,354,832	\$934	\$22,507,435	\$24,098	Coahoma
\$0 \$0	\$4,926,304 \$146,440	\$65,049,174 \$71,343,018	\$371,140,758 \$380,944,721	\$928 \$760	\$22,453,005 \$40,670,393	\$24,195 \$53,514	Copiah Covington
\$2,219,085	\$21,807,584	\$503,181,377	\$2,410,134,479	\$4,630	\$197,194,510	\$42,591	Desoto
\$21,972	\$47,024,018	\$222,970,058	\$1,223,343,298	\$2,498	\$94,307,257	\$37,753	Forrest
\$157	\$0	\$18,243,973	\$80,445,077	\$278	\$4,835,445	\$17,394	Franklin
\$470 \$60	\$0 \$15,216,740	\$41,806,472	\$167,623,815	\$575 \$324	\$6,796,962 \$8,125,820	\$11,821 \$25,080	George Greene
\$15,915,410	\$10,117,878	\$41,373,696 \$75,367,868	\$219,927,533 \$367,435,765	\$938	\$40,113,478	\$42,765	Grenada
\$606,408	\$10,070,801	\$138,130,180	\$701,673,283	\$1,005	\$60,902,783	\$60,600	Hancock
\$0	\$7,819,439	\$499,890,376	\$2,468,026,478	\$6,576	\$228,023,090	\$34,675	Harrison
\$4,131,973	\$3,050,765	\$471,654,322	\$2,292,190,186	\$7,730	\$209,843,964	\$27,147	Hinds
\$485,156	\$10,525 \$75,834	\$29,429,543	\$134,386,078	\$550 \$310	\$9,364,309	\$17,026	Holmes
\$0 \$0	\$112,949	\$12,313,016 \$3,054,020	\$52,803,837 \$13,055,503	\$319 \$85	\$3,210,272 \$578,031	\$10,064 \$6,800	Humphreys Issaquena
\$5,126,609	\$16,294,127	\$63,335,296	\$306,430,230	\$625	\$16,720,605	\$26,753	Itawamba
\$667,859	\$369,381,171	\$867,830,499	\$5,309,117,623	\$3,626	\$352,870,615	\$97,317	Jackson
\$66,581,983	\$14,136,112	\$129,490,382	\$564,819,942	\$690	\$90,241,191	\$130,784	Jasper
\$0 \$52,673	\$0 \$976,590	\$11,555,909 \$21,128,793	\$47,844,223 \$89,194,754	\$249 \$394	\$1,813,940 \$3,585,490	\$7,285 \$9,100	Jefferson Jefferson Davis
\$336,027	\$16,183,576	\$183,112,288	\$925,583,707	\$2,316	\$72,310,658	\$31,222	Jones
\$0	\$0	\$22,570,560	\$131,350,934	\$340	\$15,054,742	\$44,279	Kemper
\$0	\$5,443,408	\$132,949,501	\$626,719,446	\$1,641	\$48,011,246	\$29,257	Lafayette
\$50,898	\$0	\$144,822,499	\$649,965,410	\$2,348	\$47,309,978	\$20,149	Lamar
\$0 \$0	\$5,249,663 \$0	\$168,768,284 \$64,509,434	\$819,820,179 \$365,953,334	\$3,412 \$462	\$68,878,413 \$44,304,807	\$20,187 \$95,898	Lauderdale Lawrence
\$0 \$0	\$214,240	\$38,159,482	\$164,643,978	\$659	\$9,723,691	\$14,755	Leake
\$0	\$53,582,454	\$332,815,393	\$1,787,363,905	\$4,007	\$148,331,804	\$37,018	Lee
\$158,596	\$7,176,190	\$72,186,218	\$363,134,167	\$1,204	\$29,160,502	\$24,220	Leflore
\$0	\$14,239,645	\$110,117,377	\$546,709,001	\$1,193	\$36,924,295	\$30,951	Lincoln
\$4,644,270 \$15,890	\$21,150,076 \$17,603,600	\$550,186,755 \$489,356,251	\$3,387,822,616 \$2,407,572,202	\$2,135 \$4,435	\$442,908,483 \$213,844,910	\$207,451 \$48,218	Lowndes Madison
\$2,261	\$1,034,204	\$47,864,366	\$2,407,372,202	\$823	\$13,504,188	\$16,408	Marion
\$1,400	\$8,982,907	\$83,080,616	\$436,642,852	\$880	\$37,469,454	\$42,579	Marshall
\$0	\$24,425,267	\$143,346,954	\$804,534,758	\$1,747	\$71,262,997	\$40,792	Monroe
\$202,338	\$0	\$17,898,273	\$73,905,278	\$468	\$3,941,476	\$8,422	Montgomery
\$36 \$0	\$6,550,040 \$0	\$64,043,610 \$51,416,036	\$300,336,276 \$251,963,838	\$858 \$647	\$18,171,600 \$22,989,856	\$21,179 \$35,533	Neshoba Newton
\$2,363	\$734,253	\$19,307,722	\$94,795,687	\$524	\$7,557,698	\$14,423	Noxubee
\$0	\$501,591	\$89,148,435	\$416,152,298	\$1,674	\$33,206,696	\$19,837	Oktibbeha
\$175,104	\$2,364,788	\$83,539,044	\$420,606,099	\$1,056	\$39,226,640	\$37,146	Panola
\$37,368	\$0 60	\$98,272,861	\$413,541,299	\$1,310	\$22,398,140	\$17,098	Pearl River
\$14,610 \$51	\$0 \$5,139,398	\$39,905,008 \$98,665,072	\$209,253,923 \$489,146,764	\$365 \$1,681	\$21,223,750 \$39,309,768	\$58,147 \$23,385	Perry Pike
\$6,715	\$11,817,198	\$72,897,299	\$354,456,289	\$815	\$21,978,405	\$26,967	Pontotoc
\$1,915,467	\$6,205,059	\$48,848,769	\$244,387,934	\$1,935	\$19,184,529	\$9,914	Prentiss
\$63,946	\$9,428	\$9,952,966	\$41,664,615	\$286	\$2,416,236	\$8,448	Quitman
\$0	\$22,806,898	\$481,398,660	\$2,249,253,903	\$5,099	\$163,473,236	\$32,060	Rankin
\$0 \$236,575	\$19,969,680 \$0	\$82,243,466 \$9,421,147	\$442,086,552 \$43,924,163	\$1,115 \$275	\$27,791,760 \$3,429,550	\$24,925 \$12,471	Scott Sharkey
\$11,693	\$1,984,411	\$88,285,974	\$476,445,540	\$790	\$50,603,177	\$64,055	Simpson
\$0	\$0	\$64,518,300	\$350,873,651	\$410	\$39,334,530	\$95,938	Smith
\$1,715	\$1,990,616	\$37,266,888	\$177,792,409	\$553	\$13,342,101	\$24,127	Stone
\$675,440	\$3,881,942	\$52,038,436	\$252,286,678	\$939	\$19,503,828	\$20,771	Sunflower
\$132,028 \$75,246	\$0 \$7,197,891	\$18,905,239 \$52,539,113	\$78,256,424 \$244,648,008	\$433 \$555	\$4,087,511 \$13,322,115	\$9,440 \$24,004	Tallahatchie Tate
\$323,968	\$8,941,068	\$47,904,769	\$249,287,360	\$1,113	\$17,090,929	\$15,356	Tippah
\$0	\$9,282,226	\$63,694,341	\$344,503,141	\$618	\$29,962,578	\$48,483	Tishomingo
\$251,550	\$714,903	\$79,957,928	\$485,273,614	\$469	\$64,485,582	\$137,496	Tunica
\$0	\$11,434,664	\$116,082,876	\$660,781,570	\$987	\$69,145,743	\$70,056	Union
\$12,326 \$786,713	\$0 \$0	\$25,729,178 \$194,734,743	\$107,236,199 \$1,073,090,704	\$386 \$1,430	\$5,007,773 \$125,535,714	\$12,974 \$87,787	Walthall Warren
\$807,228	\$13,899,552	\$116,868,423	\$603,621,388	\$2,109	\$49,460,622	\$23,452	Washington
\$29,051	\$5,843,771	\$59,809,627	\$284,929,928	\$1,111	\$17,340,207	\$15,608	Wayne
\$65,123	\$613,499	\$19,446,113	\$81,428,249	\$358	\$3,868,476	\$10,806	Webster
\$0 \$104.738	\$0 \$545 734	\$17,139,302	\$78,265,675	\$346	\$4,365,788	\$12,618	Wilkinson
\$104,728 \$1,140	\$565,734 \$17,491,945	\$41,360,973 \$38,345,983	\$186,944,699 \$207,808,050	\$636 \$424	\$13,150,038 \$6,202,839	\$20,676 \$14,629	Winston Yalobusha
\$0	\$28,684,198	\$82,240,555	\$451,884,156	\$766	\$23,414,043	\$30,567	Yazoo
\$108,039,465	\$937,710,262	\$9,179,792,435	\$47,658,478,667	102,536	\$4,130,947,772	\$40,288	Total

Assessment of Real Property by Category Calendar Year 2017

				Building &			
County	Class 1 Land	Class 1 Improvements	Cultivatable Land	Improvements on County Lands	Uncultivatible Lands	Urban Real Estate	Urban Improvements
Adams	\$9,459,414	\$57,440,964	\$7,909,794	\$31,622,439	\$6,411,480	\$12,026,603	\$50,766,205
Alcorn	\$4,727,884	\$65,766,398	\$3,861,662	\$16,043,970	\$4,323,430	\$8,652,542	\$33,834,993
Amite Attala	\$2,216,271 \$4,312,720	\$23,706,068 \$33,720,608	\$5,543,005 \$4,573,984	\$15,148,049 \$9,849,802	\$13,547,287 \$11,542,934	\$904,751 \$4,639,638	\$5,237,817 \$15,311,349
Benton	\$1,019,688	\$10,631,076	\$3,979,357	\$5,442,559	\$3,995,416	\$902,738	\$2,995,678
Bolivar	\$9,905,934	\$53,501,922	\$60,081,743	\$25,701,657	\$3,290,923	\$17,701,690	\$47,450,800
Calhoun	\$2,037,439	\$24,867,413	\$4,726,412	\$10,160,929	\$7,672,134	\$2,117,438	\$13,273,713
Carroll Chickasaw	\$2,812,042 \$2,432,548	\$22,285,894 \$23,373,878	\$11,707,671 \$5,154,057	\$10,195,277 \$6,350,607	\$9,130,023 \$5,270,652	\$405,780 \$2,563,726	\$2,116,460 \$14,287,755
Choctaw	\$1,767,978	\$14,171,246	\$2,178,834	\$5,945,290	\$6,961,536	\$902,169	\$3,233,165
Claiborne	\$1,109,783	\$8,986,498	\$3,556,923	\$6,006,879	\$8,905,430	\$712,804	\$3,971,441
Clarke Clay	\$3,517,572 \$6,263,879	\$29,205,684 \$36,861,029	\$3,835,921 \$9,364,394	\$10,248,071 \$24,039,345	\$11,555,099 \$4,135,782	\$2,588,405 \$11,581,689	\$9,133,563 \$32,116,950
Coahoma	\$4,410,767	\$26,035,616	\$45,547,933	\$16,060,131	\$1,642,465	\$8,507,229	\$32,671,332
Copiah	\$5,353,192	\$40,535,880	\$4,841,403	\$16,724,766	\$12,106,264	\$3,907,964	\$17,137,981
Covington Desoto	\$3,116,880 \$135,439,341	\$31,903,037 \$522,866,985	\$3,688,235 \$24,716,423	\$14,053,783 \$18,942,427	\$6,907,468 \$1,678,852	\$1,634,826 \$134,554,063	\$14,800,627 \$313,153,014
Forrest	\$26,925,017	\$120,942,643	\$8,320,212	\$26,219,445	\$6,818,946	\$51,616,980	\$141,888,207
Franklin	\$1,226,820	\$13,084,128	\$2,214,232	\$6,662,288	\$7,771,834	\$605,375	\$3,505,889
George	\$4,788,995	\$45,111,711	\$5,114,211	\$17,608,061	\$6,730,197	\$2,196,679	\$7,963,729
Greene Grenada	\$1,929,226 \$8,209,502	\$18,821,219 \$46,342,141	\$1,921,310 \$5,536,939	\$10,409,167 \$11,137,136	\$13,452,960 \$4,270,374	\$542,525 \$9,456,269	\$3,014,006 \$35,775,478
Hancock	\$27,104,176	\$128,713,269	\$23,931,949	\$50,281,573	\$5,610,184	\$57,783,952	\$90,237,217
Harrison	\$112,602,621	\$383,457,703	\$44,183,142	\$72,953,471	\$3,615,034	\$247,270,522	\$601,075,036
Hinds Holmes	\$121,512,056 \$1,714,232	\$368,324,653 \$13,745,075	\$19,847,551 \$23,336,570	\$33,287,881 \$9,005,763	\$13,849,342 \$9,319,438	\$189,426,832 \$1,941,963	\$458,645,025 \$8,280,765
Humphreys	\$1,714,232	\$10,185,755	\$16,945,058	\$8,056,580	\$1,341,501	\$1,069,620	\$4,283,562
Issaquena	\$189,745	\$1,452,892	\$10,750,671	\$3,981,114	\$3,132,496	\$122,284	\$315,589
Itawamba	\$3,998,945	\$40,842,745	\$5,279,877	\$10,034,462	\$6,195,236	\$2,389,294	\$16,254,937
Jackson Jasper	\$69,382,029 \$2,889,184	\$312,050,556 \$29,967,989	\$29,165,970 \$4,567,898	\$97,724,153 \$16,009,993	\$38,812,411 \$10,873,100	\$78,950,036 \$2,031,312	\$195,633,310 \$10,143,372
Jefferson	\$784,880	\$8,850,021	\$3,558,405	\$7,366,551	\$10,283,847	\$449,519	\$2,657,436
Jefferson Davis	\$1,641,169	\$19,561,611	\$2,827,969	\$9,138,804	\$8,368,845	\$1,093,270	\$4,989,228
Jones Kemper	\$15,131,000 \$733,184	\$125,762,559 \$12,213,999	\$9,835,810 \$2,170,386	\$45,495,755 \$6,191,086	\$10,497,405 \$12,584,343	\$18,057,363 \$342,505	\$72,085,694 \$2,582,929
Lafayette	\$37,356,118	\$145,573,462	\$18,475,904	\$57,508,604	\$10,344,731	\$78,277,131	\$188,343,267
Lamar	\$27,605,741	\$168,085,003	\$20,978,951	\$57,964,651	\$7,534,970	\$23,608,718	\$78,102,872
Lauderdale	\$32,036,613	\$159,866,685	\$16,564,715	\$35,270,609	\$9,375,828	\$38,412,334	\$116,250,264
Lawrence Leake	\$1,844,441 \$3,689,073	\$23,595,958 \$30,193,178	\$3,292,840 \$4,153,246	\$15,216,442 \$15,435,181	\$7,656,116 \$8,592,840	\$1,038,382 \$4,439,410	\$5,256,410 \$11,347,660
Lee	\$50,606,382	\$216,589,544	\$12,177,807	\$44,428,588	\$5,312,034	\$77,103,066	\$189,724,305
Leflore	\$7,831,586	\$41,472,322	\$47,697,756	\$22,688,736	\$1,785,073	\$11,956,513	\$42,202,993
Lincoln Lowndes	\$9,312,822 \$20,734,472	\$65,223,130 \$115,463,317	\$6,321,201 \$15,369,417	\$20,143,985 \$70,836,050	\$9,349,080 \$3,918,746	\$13,513,860 \$27,402,944	\$40,045,096 \$74,145,199
Madison	\$115,352,046	\$445,894,995	\$56,483,773	\$111,558,024	\$10,297,596	\$106,928,663	\$292,943,645
Marion	\$5,458,811	\$43,879,106	\$6,243,364	\$16,983,530	\$8,889,313	\$6,809,283	\$19,052,814
Marshall	\$12,277,610	\$67,017,443	\$21,889,924	\$30,138,843	\$6,118,190	\$6,575,125	\$27,875,192
Monroe Montgomery	\$10,016,980 \$1,901,520	\$64,227,377 \$17,922,697	\$8,448,280 \$3,075,883	\$15,540,877 \$4,517,233	\$9,129,719 \$6,168,687	\$7,922,472 \$2,398,706	\$30,798,952 \$9,011,006
Neshoba	\$5,910,152	\$48,296,920	\$4,089,101	\$17,631,626	\$7,503,413	\$7,862,903	\$26,231,552
Newton	\$3,390,900	\$35,305,040	\$3,795,806	\$10,607,224	\$7,452,656	\$2,821,776	\$17,349,195
Noxubee Oktibbeha	\$1,385,367 \$22,870,375	\$11,609,235 \$91,264,351	\$6,812,243 \$11,738,050	\$8,274,776 \$44,329,853	\$7,805,192 \$5,472,373	\$1,390,381 \$33,463,879	\$4,947,526 \$92,527,675
Panola	\$10,930,985	\$53,772,857	\$20,269,792	\$17,492,099	\$6,266,933	\$9,605,878	\$38,347,270
Pearl River	\$18,759,160	\$120,144,555	\$19,338,487	\$48,592,706	\$11,296,917	\$13,884,782	\$45,962,075
Perry Pike	\$1,789,437	\$18,628,423	\$1,968,214	\$6,407,746	\$6,832,541	\$1,394,702	\$3,870,584
Pontotoc	\$13,722,188 \$8,963,278	\$60,809,041 \$45,403,897	\$5,688,467 \$6,252,203	\$27,181,538 \$16,307,664	\$12,421,419 \$6,313,341	\$18,276,820 \$4,827,732	\$49,082,035 \$21,278,929
Prentiss	\$3,516,215	\$39,295,179	\$3,477,277	\$6,954,299	\$5,348,635	\$4,807,706	\$24,960,434
Quitman	\$985,315	\$6,564,915	\$22,959,876	\$3,575,753	\$1,409,226	\$1,023,793	\$3,335,401
Rankin Scott	\$106,389,624 \$3,810,439	\$431,672,263 \$34,423,031	\$44,995,200 \$5,460,529	\$73,121,679 \$17,744,986	\$8,580,782 \$6,020,964	\$139,722,714 \$5,756,578	\$272,170,015 \$26,495,913
Sharkey	\$621,543	\$5,031,684	\$17,073,312	\$3,617,780	\$1,146,819	\$821,367	\$3,516,307
Simpson	\$4,915,967	\$39,958,627	\$4,711,235	\$16,411,678	\$9,759,707	\$6,398,015	\$19,629,956
Smith Stone	\$2,520,677 \$4,205,001	\$29,973,001 \$29,945,733	\$2,982,743 \$3,693,974	\$14,338,713 \$11,012,604	\$8,516,285 \$5,722,764	\$1,411,751 \$4,542,519	\$6,162,065 \$13,804,388
Sunflower	\$3,448,494	\$27,767,611	\$48,591,551	\$10,154,870	\$3,722,704 \$1,441,544	\$6,693,033	\$30,326,885
Tallahatchie	\$1,435,508	\$13,346,038	\$37,747,462	\$9,077,350	\$5,304,876	\$1,263,362	\$21,790,070
Tate	\$16,512,774	\$58,896,200	\$11,997,525	\$4,820,246	\$3,000,696	\$5,768,169	\$18,556,075
Tippah Tishomingo	\$3,337,699 \$5,248,397	\$34,817,653 \$38,534,567	\$3,617,281 \$13,453,334	\$12,087,699 \$28,429,561	\$5,666,775 \$4,050,442	\$3,415,029 \$2,739,784	\$14,834,092 \$14,299,745
Tunica	\$1,712,072	\$10,536,203	\$39,678,027	\$78,004,171	\$1,547,245	\$519,824	\$2,725,498
Union	\$3,899,008	\$51,792,002	\$4,833,210	\$16,518,607	\$5,331,285	\$4,751,411	\$27,191,542
Walthall	\$2,726,004	\$25,391,768	\$3,900,813	\$12,776,491	\$5,553,718	\$1,098,562	\$4,827,782
Warren Washington	\$18,005,353 \$8,594,693	\$103,659,598 \$66,132,085	\$15,904,491 \$39,001,071	\$45,524,008 \$20,082,166	\$9,793,497 \$1,945,042	\$34,206,813 \$15,984,298	\$96,576,680 \$74,122,315
Wayne	\$3,691,054	\$38,239,259	\$3,704,036	\$14,769,214	\$11,669,093	\$5,946,176	\$16,091,491
Webster	\$2,158,977	\$20,023,677	\$3,396,682	\$5,944,308	\$6,250,785	\$1,322,184	\$8,694,325
Wilkinson Winston	\$1,335,253 \$3,782,558	\$10,494,299 \$33,986,451	\$4,104,661 \$3,933,958	\$9,756,090 \$11,496,405	\$11,805,756 \$7,881,983	\$1,123,365 \$4,426,725	\$3,906,915 \$15,962,067
Yalobusha	\$3,003,564	\$20,014,125	\$4,158,298	\$6,247,941	\$5,025,837	\$1,400,327	\$5,924,975
Yazoo	\$5,958,698	\$32,256,589	\$33,232,298	\$14,131,837	\$11,318,804	\$6,000,528	\$15,774,572
Total	\$1,237,494,044	\$6,018,281,959 Annual Report Fiscal	\$1,122,510,179	\$1,845,754,305	\$612,534,936	\$1,640,709,848	\$4,437,200,276

Assessment of Real Property by Category Calendar Year 2017

	Sec. §27-39-329 &	Total Assessed		Number of	Total Acreage Subject to	
In Lieu	School Tax	Value of Realty	True Value	Parcels	Taxation	County
\$2,783,819	\$0	\$178,420,718	\$1,412,472,669	17,805	229,379	Adams
\$0	\$5,037,008	\$142,247,887	\$1,183,265,090	21,712	237,087	Alcorn
\$0	\$134,014	\$66,437,262	\$528,429,697	16,547	416,377	Amite
\$0 \$21 811 481	\$533,945 \$0	\$84,484,980 \$60,777,993	\$690,003,325	16,769 8,717	449,520 200,849	Attala Benton
\$31,811,481 \$0	\$2,473,523	\$220,108,192	\$444,004,263 \$1,678,710,933	23,798	514,384	Bolivar
\$0	\$0	\$64,855,478	\$522,047,289	13,708	351,347	Calhoun
\$0	\$240,767	\$58,893,914	\$476,281,287	10,636	393,985	Carroll
\$0	\$340,693	\$59,773,916	\$484,491,490	13,319	280,736	Chickasaw
\$76,102,169	\$0	\$111,262,387	\$794,876,765	9,235	242,779	Choctaw
\$0 \$0	\$0 \$3,154,534	\$33,249,758 \$73,238,849	\$225,303,125 \$597,304,130	8,203 16,441	295,127 415,648	Claiborne Clarke
\$0 \$0	\$3,134,334	\$124,755,989	\$975,451,324	13,018	251,917	Clay
\$0	\$972,733	\$135,848,206	\$1,007,136,017	15,981	326,863	Coahoma
\$0	\$0	\$100,607,450	\$823,640,400	21,429	460,356	Copiah
\$0	\$0	\$76,104,856	\$624,057,228	16,357	254,927	Covington
\$14,871,447 \$0	\$83,999,151 \$17,676,636	\$1,250,221,703	\$10,520,843,326	71,889	247,220	Desoto Forrest
\$0 \$0	\$17,676,636	\$400,408,086 \$35,070,566	\$3,168,945,434 \$281,484,090	41,124 9,257	204,846 262,162	Franklin
\$0 \$0	\$0	\$89,513,583	\$763,050,810	18,344	261,653	George
\$0	\$186,174	\$50,276,587	\$404,317,673	12,824	408,840	Greene
\$0	\$2,253,947	\$122,981,786	\$1,001,710,617	15,767	205,464	Grenada
\$0 \$0	\$20,385,751	\$404,048,071	\$3,213,025,036	52,016	230,210	Hancock
\$0 \$0	\$25,845,203 \$4,717,077	\$1,491,002,732 \$1,209,610,417	\$11,593,552,627 \$9,665,298,078	105,531 525,503	215,807 448,205	Harrison Hinds
\$0 \$0	\$72,544	\$67,416,350	\$500,964,148	15,580	448,205	Holmes
\$0	\$129,654	\$43,278,717	\$326,686,420	8,895	261,810	Humphreys
\$0	\$0	\$19,944,791	\$138,434,750	2,990	243,676	Issaquena
\$0	\$4,442,538	\$89,438,034	\$745,694,284	16,344	308,816	Itawamba
\$0 \$0	\$9,951,593	\$831,670,058	\$6,815,909,002	85,177	308,090	Jackson
\$0 \$0	\$320,244 \$0	\$76,803,092 \$33,950,659	\$621,502,015 \$258,635,990	19,063 8,138	402,137 318,582	Jasper Jefferson
\$0	\$0 \$0	\$47,620,896	\$388,117,490	14,198	253,678	Jefferson Davis
\$0	\$11,540,829	\$308,406,415	\$2,525,605,820	40,014	377,660	Jones
\$0	\$118,545	\$36,936,977	\$289,399,316	12,035	461,761	Kemper
\$0 \$0	\$2,828,701	\$538,707,918	\$4,201,112,880	28,975	308,309	Lafayette
\$0 \$0	\$0 \$7,444,104	\$383,880,906 \$415,221,152	\$3,211,454,700 \$3,407,818,673	32,830 46,014	289,632 391,335	Lamar Lauderdale
\$0 \$0	\$383,876	\$58,284,465	\$476,390,641	12,693	271,359	Lawrence
\$0	\$75,461	\$77,926,049	\$632,410,633	16,344	350,870	Leake
\$16,221,288	\$9,414,112	\$621,577,126	\$5,034,457,907	41,835	249,128	Lee
\$0 \$0	\$2,543,639	\$178,178,618	\$1,352,193,352	16,913	359,330	Leflore
\$13,814,943	\$1,084,634 \$11,951,927	\$164,993,808 \$353,637,015	\$1,348,411,913 \$2,811,572,729	24,878 30,978	352,576 275,908	Lincoln Lowndes
\$10,269,668	\$3,253,040	\$1,152,981,450	\$9,557,312,873	53,084	405,705	Madison
\$0	\$192,318	\$107,508,539	\$881,136,500	19,794	326,489	Marion
\$9,450,000	\$21,958,093	\$203,300,420	\$1,619,625,187	24,912	392,438	Marshall
\$789,496	\$2,386,368	\$149,260,521	\$1,242,513,695	28,036	434,026	Monroe
\$0 \$0	\$30,755 \$1,100,359	\$45,026,487 \$118,626,026	\$366,252,769 \$971,483,446	10,567 19,285	251,516 319,900	Montgomery Neshoba
\$2,837,547	\$1,100,337	\$83,560,144	\$686,021,023	17,214	346,358	Newton
\$0	\$598,723	\$42,823,443	\$328,780,792	10,030	419,356	Noxubee
\$0	\$3,500,581	\$305,167,137	\$2,414,864,530	22,873	241,072	Oktibbeha
\$1,869,519	\$1,168,959	\$159,724,292	\$1,280,494,482	23,888	397,184	Panola
\$0 \$0	\$197,378 \$0	\$278,176,060 \$40,891,647	\$2,317,431,197 \$340,645,280	43,991 11,036	469,468 233,338	Pearl River Perry
\$0 \$0	\$198,263	\$187,379,771	\$1,497,607,001	26,964	240,451	Pike
\$0	\$2,328,518	\$111,675,562	\$925,706,629	19,347	302,566	Pontotoc
\$0	\$607,725	\$88,967,470	\$735,787,722	17,536	249,689	Prentiss
\$0 \$0	\$29,366	\$39,883,645	\$291,054,193	8,271	241,027	Quitman
\$0 \$0	\$13,483,305 \$6,516,072	\$1,090,135,582 \$106,228,512	\$9,061,110,170 \$835,592,219	75,758 20,773	428,322 281,598	Rankin Scott
\$0	\$189,969	\$32,018,781	\$232,295,184	4,877	200,788	Sharkey
\$21,718,058	\$1,886,811	\$125,390,054	\$985,473,750	20,793	351,169	Simpson
\$0	\$193,961	\$66,099,196	\$548,935,189	16,422	326,385	Smith
\$0 \$0	\$569,773	\$73,496,756	\$603,807,978	13,322	209,827	Stone
\$0 \$0	\$323,862 \$61,653	\$128,747,850 \$90,026,319	\$962,365,794 \$649,443,191	16,363 11,262	410,705 393,075	Sunflower Tallahatchie
\$0 \$0	\$2,179,008	\$121,730,693	\$1,062,893,345	16,592	234,504	Tate
\$0	\$2,472,519	\$80,248,747	\$662,136,702	17,049	272,459	Tippah
\$0	\$2,366,829	\$109,122,659	\$873,209,090	16,584	231,541	Tishomingo
\$1,556,954	\$1,894,004	\$138,173,998	\$962,051,347	6,384	273,527	Tunica
\$41,534,206 \$0	\$5,546,085 \$0	\$161,397,356 \$56,275,138	\$1,261,583,047 \$468,853,832	19,027 14,203	244,404 249,527	Union Walthall
\$662,381	\$0 \$0	\$324,332,821	\$2,567,768,632	26,477	341,771	Warren
\$0	\$1,901,103	\$227,762,773	\$1,767,462,541	30,888	403,610	Washington
\$0	\$96,371	\$94,206,694	\$767,767,790	16,705	413,376	Wayne
\$0 \$0	\$505,699	\$48,296,637	\$395,915,590	9,742	260,672	Webster
\$0 \$0	\$0 \$966,035	\$42,526,339 \$82,436,182	\$322,933,023 \$675,464,962	10,571 15,925	405,182 326,054	Wilkinson Winston
\$0 \$0	\$3,846,659	\$82,436,182 \$49,621,726	\$407,533,041	12,485	231,206	Yalobusha
\$0	\$1,032,553	\$119,705,879	\$925,423,510	19,765	515,066	Yazoo
\$246,292,976	\$314,229,195	\$17,475,007,718	\$140,623,212,632	2,338,619	26,313,901	Total
oi Department of	Revenue Annual Report	Fiscal Voar 2018				

Ad Valorem Assessments for All Counties Calendar Year 2017

٨	Personal	Personal Property § 27-39-329 &	Real Property	Real Property	Real Property § 27-39-329 &	Public Service	Total Excluding § 27-39-329 &	Total § 27-39-329 &	Total
County	Class 3	School Tax	Class 1	Class 2	School Tax	Class 4	School Tax	School Tax	Assessment
dams Adams	\$104,794,774	\$1,393,768	\$66,900,378	\$111,520,340	\$0	\$17,328,295	\$300,543,787	\$1,393,768	\$301,937,555
a Alcorn	\$85,738,634	\$24,812,355	\$70,494,282	\$66,716,597	\$5,037,008	\$12,836,489	\$235,786,002	\$29,849,363	\$265,635,365
Amite	\$40,964,805	\$	\$25,922,339	\$40,380,909	\$134,014	\$11,134,597	\$118,402,650	\$134,014	\$118,536,664
d Attala	\$35,960,817	\$1,427,292	\$38,033,328	\$45,917,707	\$533,945	\$78,501,830	\$198,413,682	\$1,961,237	\$200,374,919
್ಲಿ Benton	\$11,362,374	\$	\$11,650,764	\$49,127,229	\$0	\$6,494,960	\$78,635,327	\$0	\$78,635,327
Bolivar	\$74,231,115	\$12,230,156	\$63,407,856	\$154,226,813	\$2,473,523	\$23,870,757	\$315,736,541	\$14,703,679	\$330,440,220
🖹 Calhoun	\$27,182,603	\$4,702,546	\$26,904,852	\$37,950,626	\$0	\$4,800,644	\$96,838,725	\$4,702,546	\$101,541,271
¬ Carroll	\$22,433,068	\$329,066	\$25,097,936	\$33,555,211	\$240,767	\$3,818,823	\$84,905,038	\$569,833	\$85,474,871
Chickasaw	\$33,166,781	\$1,568,448	\$25,806,426	\$33,626,797	\$340,693	\$3,205,935	\$95,805,939	\$1,909,141	\$97,715,080
Choctaw	\$155,812,069	\$0\$	\$15,939,224	\$95,323,163	\$0	\$7,951,503	\$275,025,959	\$0	\$275,025,959
claiborne	\$24,955,080	\$0\$	\$10,096,281	\$23,153,477	\$0	\$19,850,958	\$78,055,796	\$0	\$78,055,796
d Clarke	\$41,416,939	\$2,860,584	\$32,723,256	\$37,361,059	\$3,154,534	\$77,736,212	\$189,237,466	\$6,015,118	\$195,252,584
Clay	\$63,850,366	\$75,316	\$43,124,908	\$81,238,160	\$392,921	\$9,566,054	\$197,779,488	\$468,237	\$198,247,725
Coahoma	\$50,468,929	\$3,233,471	\$30,446,383	\$104,429,090	\$972,733	\$29,026,444	\$214,370,846	\$4,206,204	\$218,577,050
Copiah	\$60,122,870	\$4,926,304	\$45,889,072	\$54,718,378	\$0	\$63,567,992	\$224,298,312	\$4,926,304	\$229,224,616
Covington	\$71,196,578	\$146,440	\$35,019,917	\$41,084,939	\$0	\$89,670,461	\$236,971,895	\$146,440	\$237,118,335
Desoto	\$481,373,793	\$21,807,584	\$658,306,326	\$507,916,226	\$83,999,151	\$47,213,056	\$1,694,809,401	\$105,806,735	\$1,800,616,136
Forrest	\$175,946,040	\$47,024,018	\$147,867,660	\$234,863,790	\$17,676,636	\$66,185,291	\$624,862,781	\$64,700,654	\$689,563,435
Franklin	\$18,243,973	\$	\$14,310,948	\$20,759,618	\$0	\$14,109,244	\$67,423,783	\$0	\$67,423,783
George	\$41,806,472	\$0\$	\$49,900,706	\$39,612,877	\$0	\$50,881,382	\$182,201,437	\$0	\$182,201,437
Greene	\$26,156,956	\$15,216,740	\$20,750,445	\$29,339,968	\$186,174	\$29,995,671	\$106,243,040	\$15,402,914	\$121,645,954
Grenada	\$65,249,990	\$10,117,878	\$54,551,643	\$66,176,196	\$2,253,947	\$15,904,785	\$201,882,614	\$12,371,825	\$214,254,439
Hancock	\$128,059,379	\$10,070,801	\$155,817,445	\$227,844,875	\$20,385,751	\$42,155,032	\$553,876,731	\$30,456,552	\$584,333,283
Harrison	\$492,070,937	\$7,819,439	\$496,060,324	\$969,097,205	\$25,845,203	\$195,335,772	\$2,152,564,238	\$33,664,642	\$2,186,228,880
Hinds	\$468,603,557	\$3,050,765	\$489,836,709	\$715,056,631	\$4,717,077	\$263,922,751	\$1,937,419,648	\$7,767,842	\$1,945,187,490
Holmes	\$29,419,018	\$10,525	\$15,459,307	\$51,884,499	\$72,544	\$31,528,226	\$128,291,050	\$83,069	\$128,374,119
Humphreys	\$12,237,182	\$75,834	\$11,452,742	\$31,696,321	\$129,654	\$27,203,792	\$82,590,037	\$205,488	\$82,795,525
Issaquena	\$2,941,071	\$112,949	\$1,642,637	\$18,302,154	\$0	\$6,418,864	\$29,304,726	\$112,949	\$29,417,675
Itawamba	\$47,041,169	\$16,294,127	\$44,841,690	\$40,153,806	\$4,442,538	\$5,149,216	\$137,185,881	\$20,736,665	\$157,922,546
Jackson	\$498,449,328	\$369,381,171	\$381,432,585	\$440,285,880	\$9,951,593	\$453,263,781	\$1,773,431,574	\$379,332,764	\$2,152,764,338
Jasper	\$115,354,270	\$14,136,112	\$32,857,173	\$43,625,675	\$320,244	\$66,728,899	\$258,566,017	\$14,456,356	\$273,022,373
Jefferson	\$11,555,909	\$	\$9,634,901	\$24,315,758	\$0	\$6,845,202	\$52,351,770	\$0	\$52,351,770
Jefferson Davis	\$20,152,203	\$976,590	\$21,202,780	\$26,418,116	\$0	\$40,252,109	\$108,025,208	\$976,590	\$109,001,798
Jones	\$166,928,712	\$16,183,576	\$140,893,559	\$155,972,027	\$11,540,829	\$50,811,358	\$514,605,656	\$27,724,405	\$542,330,061
Kemper	\$22,570,560	\$	\$12,947,183	\$23,871,249	\$118,545	\$215,665,531	\$275,054,523	\$118,545	\$275,173,068
Lafayette	\$127,506,093	\$5,443,408	\$182,929,580	\$352,949,637	\$2,828,701	\$8,440,613	\$671,825,923	\$8,272,109	\$680,098,032
Lamar	\$144,822,499	\$	\$195,690,744	\$188,190,162	\$0	\$24,955,805	\$553,659,210	\$0	\$553,659,210
Lauderdale	\$163,518,621	\$5,249,663	\$191,903,298	\$215,873,750	\$7,444,104	\$77,398,492	\$648,694,161	\$12,693,767	\$661,387,928
Lawrence	\$64,509,434	\$	\$25,440,399	\$32,460,190	\$383,876	\$16,216,158	\$138,626,181	\$383,876	\$139,010,057
Leake	\$37,945,242	\$214,240	\$33,882,251	\$43,968,337	\$75,461	\$6,180,025	\$121,975,855	\$289,701	\$122,265,556
Fee	\$279,232,939	\$53,582,454	\$267,195,926	\$344,967,088	\$9,414,112	\$16,868,198	\$908,264,151	\$62,996,566	\$971,260,717
Leflore	\$65,010,028	\$7,176,190	\$49,303,908	\$126,331,071	\$2,543,639	\$22,180,129	\$262,825,136	\$9,719,829	\$272,544,965
156									

Ad Valorem Assessments for All Counties Calendar Year 2017

Total	Assessment	\$296,335,382	\$930,672,905	\$1,693,919,407	\$174,634,174	\$299,962,515	\$345,088,761	\$67,917,368	\$187,090,547	\$145,189,287	\$74,922,496	\$402,450,135	\$270,116,186	\$407,406,179	\$120,343,435	\$313,888,510	\$187,535,641	\$140,308,281	\$77,435,479	\$1,642,462,918	\$198,323,780	\$51,161,046	\$268,314,988	\$158,483,983	\$120,691,714	\$199,668,475	\$124,873,801	\$186,464,108	\$132,138,833	\$176,314,456	\$232,571,310	\$285,647,417	\$105,095,419	\$627,729,970	\$438,133,439	\$164,979,033	\$69,710,252	\$64,188,121	\$136,094,004	\$94,353,434	\$228,639,825	\$29.847.884.926	
Total § 27-39-329 &	School Tax	\$15,324,279	\$33,102,003	\$20,856,640	\$1,226,522	\$30,941,000	\$26,811,635	\$30,755	\$7,650,399	\$0	\$1,332,976	\$4,002,172	\$3,533,747	\$197,378	\$0	\$5,337,661	\$14,145,716	\$6,812,784	\$38,794	\$36,290,203	\$26,485,752	\$189,969	\$3,871,222	\$193,961	\$2,560,389	\$4,205,804	\$61,653	\$9,376,899	\$11,413,587	\$11,649,055	\$2,608,907	\$16,980,749	\$0	\$0	\$15,800,655	\$5,940,142	\$1,119,198	\$0	\$1,531,769	\$21,338,604	\$29,716,751	\$2	\$1,251,939,457
Total Excluding § 27-39-329 &	School Tax	\$281,011,103	\$897,570,902	\$1,673,062,767	\$173,407,652	\$269,021,515	\$318,277,126	\$67,886,613	\$179,440,148	\$145,189,287	\$73,589,520	\$398,447,963	\$266,582,439	\$407,208,801	\$120,343,435	\$308,550,849	\$173,389,925	\$133,495,497	\$77,396,685	\$1,606,172,715	\$171,838,028	\$50,971,077	\$264,443,766	\$158,290,022	\$118,131,325	\$195,462,671	\$124,812,148	\$177,087,209	\$120,725,246	\$164,665,401	\$229,962,403	\$268,666,668	\$105,095,419	\$627,729,970	\$422,332,784	\$159,038,891	\$68,591,054	\$64,188,121	\$134,562,235	\$73,014,830	\$198,923,074	\$28.595.945.469	
Public Service	Class 4	\$21,224,197	\$26,849,135	\$51,581,706	\$19,261,269	\$13,581,479	\$52,481,286	\$4,992,608	\$4,420,911	\$10,213,107	\$12,791,331	\$8,134,563	\$26,852,850	\$30,957,258	\$39,546,780	\$27,843,667	\$2,962,780	\$2,492,042	\$27,598,868	\$70,928,676	\$9,851,802	\$9,721,118	\$54,638,960	\$27,866,487	\$9,928,070	\$18,882,189	\$15,942,243	\$12,194,302	\$3,985,317	\$3,497,456	\$14,439,384	\$8,167,185	\$23,091,103	\$108,662,406	\$93,502,243	\$10,962,712	\$1,967,502	\$4,522,480	\$12,296,849	\$6,385,725	\$26,693,391		\$3,193,084,773
Real Property § 27-39-329 &	School Tax	\$1,084,634	\$11,951,927	\$3,253,040	\$192,318	\$21,958,093	\$2,386,368	\$30,755	\$1,100,359	\$0	\$598,723	\$3,500,581	\$1,168,959	\$197,378	\$0	\$198,263	\$2,328,518	\$607,725	\$29,366	\$13,483,305	\$6,516,072	\$189,969	\$1,886,811	\$193,961	\$569,773	\$323,862	\$61,653	\$2,179,008	\$2,472,519	\$2,366,829	\$1,894,004	\$5,546,085	\$0	\$0	\$1,901,103	\$96,371	\$505,699	\$0	\$966,035	\$3,846,659	\$1,032,553	\$314,229,195	
Real Property		\$89,373,222	\$205,487,299	\$588,481,369	\$57,978,304	\$102,047,274	\$72,629,796	\$25,171,515	\$63,318,595	\$44,864,204	\$29,230,118	\$187,531,830	\$93,851,491	\$139,074,967	\$20,473,787	\$112,650,279	\$54,979,869	\$45,548,351	\$32,304,049	\$538,590,390	\$61,478,970	\$26,175,585	\$78,628,649	\$33,411,557	\$38,776,249	\$97,207,883	\$75,183,120	\$44,142,711	\$39,620,876	\$62,972,866	\$124,031,719	\$100,160,261	\$28,157,366	\$202,667,870	\$151,134,892	\$52,180,010	\$25,608,284	\$30,696,787	\$43,701,138	\$22,757,378	\$80,458,039		\$9,905,002,520
Real Property	Class 1	\$74,535,952	\$136,197,789	\$561,247,041	\$49,337,917	\$79,295,053	\$74,244,357	\$19,824,217	\$54,207,072	\$38,695,940	\$12,994,602	\$114,134,726	\$64,703,842	\$138,903,715	\$20,417,860	\$74,531,229	\$54,367,175	\$42,811,394	\$7,550,230	\$538,061,887	\$38,233,470	\$5,653,227	\$44,874,594	\$32,493,678	\$34,150,734	\$31,216,105	\$14,781,546	\$75,408,974	\$38,155,352	\$43,782,964	\$12,248,275	\$55,691,010	\$28,117,772	\$121,664,951	\$74,726,778	\$41,930,313	\$22,182,654	\$11,829,552	\$37,769,009	\$23,017,689	\$38,215,287	\$7.255.776.003	
Personal Property § 27-39-329 &	School Tax	\$14,239,645	\$21,150,076	\$17,603,600	\$1,034,204	\$8,982,907	\$24,425,267	\$0	\$6,550,040	\$	\$734,253	\$501,591	\$2,364,788	\$0	\$0	\$5,139,398	\$11,817,198	\$6,202,029	\$9,428	\$22,806,898	\$19,969,680	\$0	\$1,984,411	\$	\$1,990,616	\$3,881,942	80	\$7,197,891	\$8,941,068	\$9,282,226	\$714,903	\$11,434,664	\$0	\$0\$	\$13,899,552	\$5,843,771	\$613,499	\$	\$565,734	\$17,491,945	\$28,684,198	S	\$937,710,262
Pe Personal	Class 3	\$95,877,732	\$529,036,679	\$471,752,651	\$46,830,162	\$74,097,709	\$118,921,687	\$17,898,273	\$57,493,570	\$51,416,036	\$18,573,469	\$88,646,844	\$81,174,256	\$98,272,861	\$39,905,008	\$93,525,674	\$61,080,101	\$42,643,710	\$9,943,538	\$458,591,762	\$62,273,786	\$9,421,147	\$86,301,563	\$64,518,300	\$35,276,272	\$48,156,494	\$18,905,239	\$45,341,222	\$38,963,701	\$54,412,115	\$79,243,025	\$104,648,212	\$25,729,178	\$194,734,743	\$102,968,871	\$53,965,856	\$18,832,614	\$17,139,302	\$40,795,239	\$20,854,038	\$53,556,357	\$8.242.082.173	
	County	iqqis	Del Lowndes	Madison	em: Marion	o Marshall	Monroe	a Montgomery	en Neshoba	uuy Newton	Noxubee	a Oktibbeha	Los Panola	si Pearl River	cal Perry	Yea Pike	Pontotoc	Prentiss	Quitman	Rankin	Scott	Sharkey	Simpson	Smith	Stone	Sunflower	Tallahatchie	Tate	Tippah	Tishomingo	Tunica	Union	Walthall	Warren	Washington	Wayne	Webster	Wilkinson	Winston	Yalobusha	Yazoo	Total	157

Telephone Companies	2017	2016	2015	2014	2013
AT&T Communications	\$4,400,000	\$4,400,000	\$5,200,000	\$5,400,000	\$5,400,000
Bellsouth Telecommunications, Inc.	\$204,800,000	\$231,700,000	\$259,600,000	\$282,900,000	\$267,000,000
Centurylink Commnications, Llc (Fka Centurytel Fiber Company II, LLC)	\$1,680,000	\$1,740,000	\$1,940,000	\$690,000	\$640,000
Delta Telephone Company	\$1,460,000	\$1,490,000	\$1,540,000	\$1,470,000	\$1,500,000
Franklin Telephone Company	\$4,540,000	\$4,670,000	\$4,500,000	\$5,000,000	\$5,000,000
Level 3 Communications, Inc.	\$7,800,000	\$7,100,000	\$6,700,000	\$4,200,000	\$4,100,000
MCI Metro Access Transmission Services, LLC	\$870,000	\$800,000	\$800,000	\$600,000	\$500,000
MCI Worldcom Network Services, Inc. (MCICS)	\$1,290,000	\$1,800,000	\$2,400,000	\$2,600,000	\$2,500,000
Network Telephone Corporation	\$270,000	\$400,000	\$530,000	\$560,000	\$370,000
Qwest Communications, Inc.				\$1,280,000	\$1,240,000
Sprint Communications	\$760,000	\$900,000	\$1,000,000	\$1,400,000	\$2,200,000
Windstream-Kentucky Data Link	\$1,760,000	\$1,810,000	\$1,720,000	\$1,760,000	\$1,610,000
Total Telephone	\$229,630,000	\$256,810,000	\$285,930,000	\$307,860,000	\$292,060,000
Electric Companies	2017	2016	2015	2014	2013
Entergy Mississippi, Inc. (Fka MP&L)	\$558,000,000	\$526,000,000	\$509,000,000	\$486,000,000	\$479,000,000
Gulf Power Company	\$121,100,000	\$119,100,000	\$78,600,000	\$66,800,000	\$54,400,000
Mississippi Power Company	\$769,946,214	\$738,042,767	\$603,134,397	\$608,084,039	\$526,418,200
System Energy Resources, Inc Grand Gulf	\$486,000,000	\$504,000,000	\$512,000,000	\$480,000,000	\$471,000,000
Total Electric	\$1,935,046,214	\$1,887,142,767	\$1,702,734,397	\$1,640,884,039	\$1,530,818,200
Airlines	2017	2016	2015	2014	2013
Airlines					
Air Wisconsin Airlines	\$43,580	\$135,360	\$403,200	\$430,560	\$364,030
	\$43,580 	\$135,360 	\$403,200 	\$430,560 	\$364,030
Air Wisconsin Airlines					
Air Wisconsin Airlines ABX Air, Inc. (Fka Airborne Express)					
Air Wisconsin Airlines ABX Air, Inc. (Fka Airborne Express) Airtran Airways					
Air Wisconsin Airlines ABX Air, Inc. (Fka Airborne Express) Airtran Airways Allegiant Air LLC				 \$1,630	 \$128,500
Air Wisconsin Airlines ABX Air, Inc. (Fka Airborne Express) Airtran Airways Allegiant Air LLC Envoy Air, Inc. (Fka American Eagle)				 \$1,630	 \$128,500
Air Wisconsin Airlines ABX Air, Inc. (Fka Airborne Express) Airtran Airways Allegiant Air LLC Envoy Air, Inc. (Fka American Eagle) Atlantic Southeast Airline	 \$262,760 	\$527,090	\$1,059,970	\$1,630 \$1,250,060 \$1,250,060	 \$128,500
Air Wisconsin Airlines ABX Air, Inc. (Fka Airborne Express) Airtran Airways Allegiant Air LLC Envoy Air, Inc. (Fka American Eagle) Atlantic Southeast Airline Boutique Air, Inc.	\$262,760 \$57,450	\$527,090 \$16,990	 \$1,059,970 	\$1,630 \$1,250,060 	\$128,500 \$1,031,980
Air Wisconsin Airlines ABX Air, Inc. (Fka Airborne Express) Airtran Airways Allegiant Air LLC Envoy Air, Inc. (Fka American Eagle) Atlantic Southeast Airline Boutique Air, Inc. Chautauqua Airlines	\$262,760 \$57,450	\$527,090 \$16,990	 \$1,059,970 	\$1,630 \$1,250,060 \$390	\$128,500 \$1,031,980 \$21,500
Air Wisconsin Airlines ABX Air, Inc. (Fka Airborne Express) Airtran Airways Allegiant Air LLC Envoy Air, Inc. (Fka American Eagle) Atlantic Southeast Airline Boutique Air, Inc. Chautauqua Airlines Colgan Air Inc	\$262,760 \$57,450 	\$527,090 \$16,990 	\$1,059,970 	\$1,630 \$1,250,060 \$390	\$128,500 \$1,031,980 \$21,500
Air Wisconsin Airlines ABX Air, Inc. (Fka Airborne Express) Airtran Airways Allegiant Air LLC Envoy Air, Inc. (Fka American Eagle) Atlantic Southeast Airline Boutique Air, Inc. Chautauqua Airlines Colgan Air Inc Comair	\$262,760 \$57,450 	\$527,090 \$16,990 	\$1,059,970 	\$1,630 \$1,250,060 \$390 	\$128,500 \$1,031,980 \$21,500
Air Wisconsin Airlines ABX Air, Inc. (Fka Airborne Express) Airtran Airways Allegiant Air LLC Envoy Air, Inc. (Fka American Eagle) Atlantic Southeast Airline Boutique Air, Inc. Chautauqua Airlines Colgan Air Inc Comair Continental Airlines	\$262,760 \$57,450 	\$527,090 \$16,990 	\$1,059,970 	\$1,630 \$1,250,060 \$390 	\$128,500 \$1,031,980 \$21,500
Air Wisconsin Airlines ABX Air, Inc. (Fka Airborne Express) Airtran Airways Allegiant Air LLC Envoy Air, Inc. (Fka American Eagle) Atlantic Southeast Airline Boutique Air, Inc. Chautauqua Airlines Colgan Air Inc Comair Continental Airlines Express Jet Airlines (Continental Express)	\$262,760 \$57,450 \$1,264,280	\$527,090 \$16,990 \$1,463,200	\$1,059,970 \$1,059,970 \$2,177,560	\$1,630 \$1,250,060 \$390 \$3,170,950	\$128,500 \$1,031,980 \$21,500 \$3,298,310
Air Wisconsin Airlines ABX Air, Inc. (Fka Airborne Express) Airtran Airways Allegiant Air LLC Envoy Air, Inc. (Fka American Eagle) Atlantic Southeast Airline Boutique Air, Inc. Chautauqua Airlines Colgan Air Inc Comair Continental Airlines Express Jet Airlines (Continental Express) Delta Airlines Inc.	\$262,760 \$57,450 \$1,264,280 \$896,700	\$527,090 \$16,990 \$1,463,200 \$1,425,960	\$1,059,970 \$1,059,970 \$2,177,560 \$1,253,520	\$1,630 \$1,250,060 \$390 \$3,170,950 \$813,960	\$128,500 \$1,031,980 \$21,500 \$3,298,310 \$1,134,420
Air Wisconsin Airlines ABX Air, Inc. (Fka Airborne Express) Airtran Airways Allegiant Air LLC Envoy Air, Inc. (Fka American Eagle) Atlantic Southeast Airline Boutique Air, Inc. Chautauqua Airlines Colgan Air Inc Comair Continental Airlines Express Jet Airlines (Continental Express) Delta Airlines Inc. Endeavor Air Inc. Fka Pinnacle Airlines (Northwest Airlink) (Express Airlines I) Fedex Express (Fka Federal Express Corporation) Martinaire, Inc.	\$262,760 \$57,450 \$1,264,280 \$896,700 \$21,360 \$20,610	\$527,090 \$16,990 \$1,463,200 \$1,425,960	\$1,059,970 \$1,059,970 \$2,177,560 \$1,253,520 \$110	\$1,630 \$1,250,060 \$390 \$3,170,950 \$813,960 \$31,110 	\$128,500 \$1,031,980 \$21,500 \$3,298,310 \$1,134,420 \$906,400
Air Wisconsin Airlines ABX Air, Inc. (Fka Airborne Express) Airtran Airways Allegiant Air LLC Envoy Air, Inc. (Fka American Eagle) Atlantic Southeast Airline Boutique Air, Inc. Chautauqua Airlines Colgan Air Inc Comair Continental Airlines Express Jet Airlines (Continental Express) Delta Airlines Inc. Endeavor Air Inc. Fka Pinnacle Airlines (Northwest Airlink) (Express Airlines I) Fedex Express (Fka Federal Express Corporation) Martinaire, Inc. Mesa Airlines (U.S. Air Exp.) (Air Midwest)	\$262,760 \$57,450 \$1,264,280 \$896,700 \$21,360 \$20,610 \$836,670	\$527,090 \$16,990 \$1,463,200 \$1,425,960 \$90	\$1,059,970 \$1,059,970 \$2,177,560 \$1,253,520 \$110 \$350	\$1,630 \$1,250,060 \$390 \$3,170,950 \$813,960 \$31,110 \$4,230	\$128,500 \$1,031,980 \$21,500 \$3,298,310 \$1,134,420 \$906,400 \$160
Air Wisconsin Airlines ABX Air, Inc. (Fka Airborne Express) Airtran Airways Allegiant Air LLC Envoy Air, Inc. (Fka American Eagle) Atlantic Southeast Airline Boutique Air, Inc. Chautauqua Airlines Colgan Air Inc Comair Continental Airlines Express Jet Airlines (Continental Express) Delta Airlines Inc. Endeavor Air Inc. Fka Pinnacle Airlines (Northwest Airlink) (Express Airlines I) Fedex Express (Fka Federal Express Corporation) Martinaire, Inc. Mesa Airlines (U.S. Air Exp.) (Air Midwest) Mesaba Airlines	\$262,760 \$57,450 \$1,264,280 \$896,700 \$21,360 \$20,610 \$836,670	\$527,090 \$16,990 \$1,463,200 \$1,425,960 \$90	\$1,059,970 \$1,059,970 \$2,177,560 \$1,253,520 \$110	\$1,630 \$1,250,060 \$390 \$3,170,950 \$813,960 \$31,110 	\$128,500 \$1,031,980 \$21,500 \$3,298,310 \$1,134,420 \$906,400 \$160
Air Wisconsin Airlines ABX Air, Inc. (Fka Airborne Express) Airtran Airways Allegiant Air LLC Envoy Air, Inc. (Fka American Eagle) Atlantic Southeast Airline Boutique Air, Inc. Chautauqua Airlines Colgan Air Inc Comair Continental Airlines Express Jet Airlines (Continental Express) Delta Airlines Inc. Endeavor Air Inc. Fka Pinnacle Airlines (Northwest Airlink) (Express Airlines I) Fedex Express (Fka Federal Express Corporation) Martinaire, Inc. Mesa Airlines (U.S. Air Exp.) (Air Midwest) Mesaba Airlines Minnesota Airlines, LLC Dba Sun Country Airlines	\$262,760 \$57,450 \$1,264,280 \$896,700 \$21,360 \$20,610 \$836,670	\$527,090 \$16,990 \$1,463,200 \$1,425,960 \$90	\$1,059,970 \$1,059,970 \$2,177,560 \$1,253,520 \$110 \$350	\$1,630 \$1,250,060 \$390 \$3,170,950 \$813,960 \$31,110 \$4,230	\$128,500 \$1,031,980 \$21,500 \$3,298,310 \$1,134,420 \$906,400 \$160
Air Wisconsin Airlines ABX Air, Inc. (Fka Airborne Express) Airtran Airways Allegiant Air LLC Envoy Air, Inc. (Fka American Eagle) Atlantic Southeast Airline Boutique Air, Inc. Chautauqua Airlines Colgan Air Inc Comair Continental Airlines Express Jet Airlines (Continental Express) Delta Airlines Inc. Endeavor Air Inc. Fka Pinnacle Airlines (Northwest Airlink) (Express Airlines I) Fedex Express (Fka Federal Express Corporation) Martinaire, Inc. Mesa Airlines (U.S. Air Exp.) (Air Midwest) Mesaba Airlines Minnesota Airlines, LLC Dba Sun Country Airlines Northwest Airlines, Inc.	\$262,760 \$57,450 \$1,264,280 \$896,700 \$21,360 \$20,610 \$836,670 \$1,011,900	\$527,090 \$16,990 \$1,463,200 \$1,425,960 \$90 \$1,821,440	\$1,059,970 \$1,059,970 \$2,177,560 \$1,253,520 \$110 \$350	\$1,630 \$1,250,060 \$390 \$3,170,950 \$813,960 \$31,110 \$4,230 	\$128,500 \$1,031,980 \$21,500 \$3,298,310 \$1,134,420 \$906,400 \$160
Air Wisconsin Airlines ABX Air, Inc. (Fka Airborne Express) Airtran Airways Allegiant Air LLC Envoy Air, Inc. (Fka American Eagle) Atlantic Southeast Airline Boutique Air, Inc. Chautauqua Airlines Colgan Air Inc Comair Continental Airlines Express Jet Airlines (Continental Express) Delta Airlines Inc. Endeavor Air Inc. Fka Pinnacle Airlines (Northwest Airlink) (Express Airlines I) Fedex Express (Fka Federal Express Corporation) Martinaire, Inc. Mesa Airlines (U.S. Air Exp.) (Air Midwest) Mesaba Airlines Minnesota Airlines, LLC Dba Sun Country Airlines	\$262,760 \$57,450 \$1,264,280 \$896,700 \$21,360 \$20,610 \$836,670 \$1,011,900	\$527,090 \$16,990 \$1,463,200 \$1,425,960 \$90 \$1,821,440	\$1,059,970 \$1,059,970 \$2,177,560 \$1,253,520 \$110 \$350	\$1,630 \$1,250,060 \$390 \$3,170,950 \$813,960 \$31,110 \$4,230 	\$128,500 \$1,031,980 \$21,500 \$3,298,310 \$1,134,420 \$906,400 \$160

2012	2011	2010	2009	2008	Telephone Companies
\$5,600,000	\$5,900,000	\$6,700,000	\$7,000,000	\$8,100,000	AT&T Communications
\$282,000,000	\$296,600,000	\$308,700,000	\$322,100,000	\$325,800,000	Bellsouth Telecommunications, Inc.
\$610,000	\$550,000	\$530,000	\$480,000	\$280,000	Centurylink Commnications, Llc (Fka Centurytel Fiber Company II, LLC)
\$1,520,000	\$1,700,000	\$2,080,000	\$2,800,000	\$2,930,000	Delta Telephone Company
\$4,900,000	\$4,900,000	\$5,500,000	\$7,000,000	\$7,900,000	Franklin Telephone Company
\$4,200,000	\$4,000,000	\$4,260,000	\$4,950,000	\$5,680,000	Level 3 Communications, Inc.
					MCI Metro Access Transmission Services, LLC
\$2,800,000	\$3,600,000	\$3,900,000	\$3,600,000	\$3,800,000	MCI Worldcom Network Services, Inc. (MCICS)
\$390,000	\$180,000	\$150,000	\$170,000	\$210,000	Network Telephone Corporation
\$1,260,000	\$540,000	\$500,000	\$540,000	\$580,000	Qwest Communications, Inc.
\$2,200,000	\$2,600,000	\$2,400,000	\$2,500,000	\$2,600,000	Sprint Communications
\$610,000					Windstream-Kentucky Data Link
\$306,090,000	\$320,570,000	\$334,720,000	\$351,140,000	\$357,880,000	Total Telephone
2012	2011	2010	2009	2008	Electric Companies
\$435,800,000	\$407,800,000	\$375,600,000	\$359,500,000	\$365,600,000	Entergy Mississippi, Inc. (Fka MP&L)
\$46,800,000	\$40,500,000	\$40,400,000	\$41,600,000	\$39,900,000	Gulf Power Company
\$450,124,378	\$414,988,688	\$397,100,000	\$391,300,000	\$378,400,000	Mississippi Power Company
\$449,000,000	\$460,000,000	\$470,000,000	\$490,000,000	\$510,000,000	System Energy Resources, Inc Grand Gulf
\$1,381,724,378	\$1,323,288,688	\$1,283,100,000	\$1,282,400,000	\$1,293,900,000	Total Electric
2012	2011	2010	2009	2008	Airlines
		\$730		\$196,320	Air Wisconsin Airlines
			\$35,850	\$107,230	ABX Air, Inc. (Fka Airborne Express)
	\$64,670	\$20,300	\$187,830	\$185,500	Airtran Airways
\$170,720	\$194,740	\$202,370	\$363,660	\$8,350	Allegiant Air LLC
\$1,044,520	\$1,159,980	\$1,309,510	\$1,400,510	\$1,684,190	Envoy Air, Inc. (Fka American Eagle)
\$3,597,650	\$2,967,940	\$2,250,500	\$2,246,770	\$2,765,620	Atlantic Southeast Airline
					Boutique Air, Inc.
					Chautauqua Airlines
\$526,180					Colgan Air Inc
\$101,650	\$415,480	\$274,290	\$293,550	\$262,460	Comair
					Continental Airlines
\$1,083,340	\$1,727,670	\$2,148,520	\$1,788,260	\$1,548,820	Express Jet Airlines (Continental Express)
\$756,850	\$500,480	\$523,920	\$668,630	\$1,049,010	Delta Airlines Inc.
\$797,710	\$1,650,320	\$2,572,570	\$2,683,510	\$2,388,400	Endeavor Air Inc. Fka Pinnacle Airlines (Northwest Airlink) (Express Airlines I)
\$150	\$8,690		\$4,590	\$2,900	Fedex Express (Fka Federal Express Corporation)
			\$48,830	\$110,560	Martinaire, Inc.
			\$1,570	\$423,620	Mesa Airlines (U.S. Air Exp.) (Air Midwest)
\$1,374,430	\$1,011,510	\$667,160	\$914,110	\$908,850	Mesaba Airlines
					Minnesota Airlines, LLC Dba Sun Country Airlines
			\$3,610	\$5,310	Northwest Airlines,Inc.
\$1,300,140	\$1,376,900	\$1,287,100	\$740,190	\$295,570	PSA Airlines
					Republic Airline, Inc.

Airlines continued	2017	2016	2015	2014	2013
Shuttle America Corporation					
Silver Airways			\$122,890	\$94,750	\$94,750
Skybus Airlines Inc.					
Southwest Airlines Company				\$1,320,120	\$2,209,170
Songbird Airway		\$1,750			
United Parcel Service Company	\$1,076,180	\$2,075,390	\$2,163,480	\$2,193,780	\$2,119,770
United Airlines, Inc. (Fka United Continental Holdings, Inc.)	\$3,350	\$15,270	\$11,770		
Xtra Airways (TEM Enterprises)	\$56,880	\$19,570	\$3,650		
Total Airline	\$6,885,970	\$9,082,480	\$9,164,010	\$11,630,250	\$13,062,570
Railroads	2017	2016	2015	2014	2013
Burlington Northern Santa Fe Railway	\$20,000,000	\$18,500,000	\$17,100,000	\$16,500,000	\$15,500,000
CSX Transportation, Inc.	\$8,770,000	\$9,020,000	\$8,600,000	\$8,400,000	\$8,400,000
Grand Trunk Railroad (CN/LCR)	\$91,100,000	\$91,920,000	\$88,800,000	\$81,200,000	\$77,700,000
Kansas City Southern Railway	\$36,500,000	\$35,410,000	\$33,400,000	\$29,900,000	\$26,500,000
Norfolk Southern Corp.	\$27,800,000	\$26,700,000	\$27,100,000	\$26,800,000	\$26,300,000
Alabama & Gulf Coast Railroad	\$571,000	\$475,000	\$480,000	\$460,000	\$460,000
Alabama Southern Railroad, Inc.	\$139,000	\$101,000	\$84,000	\$52,000	\$46,000
Columbus & Greenville Railway	\$5,700,000	\$5,415,000	\$5,700,000	\$5,500,000	\$4,500,000
Gloster Southern RR					
Grenada Railway, LLC	\$2,025,000	\$1,740,000	\$1,500,000	\$1,580,000	\$1,670,000
M & B Railroad, LLC	\$745,000	\$734,000	\$710,000	\$700,000	\$710,000
Meridian Southern Railway LLC	\$120,000	\$108,000	\$99,000	\$92,000	\$101,000
Mississippi Central RR	\$163,000	\$152,000	\$174,000	\$183,000	\$170,000
Mississippi Export RR	\$2,067,000	\$2,180,000	\$2,300,000	\$2,200,000	\$2,600,000
Mississippi & Skuna Valley RR (Donated To County)					
Mississippi Southern Railroad, Inc.	\$71,030	\$65,250	\$61,000	\$93,000	\$95,000
Ripley & New Albany Railroad (Fka MS & TN RR)	\$119,000	\$119,000	\$109,000	\$109,000	\$99,000
Natchez Railway, LLC	\$534,000	\$534,000	\$620,000	\$640,000	\$620,000
Redmont Railway Company, Inc.					\$40,000
Vicksburg Southern Railroad	\$217,500	\$156,000	\$97,000	\$88,800	\$75,600
Private Rail Car Assessment	\$67,346,306	\$55,061,458	\$52,437,421	\$47,118,681	\$40,758,554
Total Railroad	\$263,987,836	\$248,390,708	\$239,371,421	\$221,616,481	\$206,345,154

2012	2011	2010	2009	2008	Airlines Continued
					Shuttle America Corporation
					Silver Airways
				\$50,600	Skybus Airlines Inc.
\$1,528,190	\$1,395,880	\$2,525,490	\$1,609,310	\$2,131,530	Southwest Airlines Company
					Songbird Airway
\$2,008,600	\$2,019,650	\$1,960,210	\$1,972,880	\$1,923,820	United Parcel Service Company
					United Airlines, Inc. (Fka United Continental Holdings, Inc.)
			\$3,510		Xtra Airways (TEM Enterprises)
\$14,290,130	\$14,493,910	\$15,742,670	\$14,967,170	\$16,048,660	Total Airline
2012	2011	2010	2009	2008	Railroads
\$12,700,000	\$11,900,000	\$10,400,000	\$8,800,000	\$8,500,000	Burlington Northern Santa Fe Railway
\$8,500,000	\$7,900,000	\$6,600,000	\$6,200,000	\$5,700,000	CSX Transportation,Inc.
\$72,500,000	\$69,900,000	\$64,600,000	\$63,100,000	\$41,725,000	Grand Trunk Railroad (CN/LCR)
\$23,200,000	\$20,900,000	\$17,400,000	\$17,100,000	\$15,700,000	Kansas City Southern Railway
\$24,700,000	\$23,900,000	\$22,800,000	\$22,000,000	\$20,700,000	Norfolk Southern Corp.
\$450,000	\$450,000	\$450,000	\$430,000	\$430,000	Alabama & Gulf Coast Railroad
\$46,000	\$44,000	\$39,000	\$36,000	\$37,400	Alabama Southern Railroad, Inc.
\$3,150,000	\$1,950,000	\$1,540,000	\$970,000	\$600,000	Columbus & Greenville Railway
\$108,000	\$136,000	\$75,000	\$23,000	\$23,000	Gloster Southern RR
\$1,730,000	\$1,860,000	\$1,860,000			Grenada Railway, LLC
\$710,000	\$620,000	\$640,000	\$600,000	\$650,000	M & B Railroad, LLC
\$101,000	\$91,000	\$101,000	\$106,000	\$85,000	Meridian Southern Railway LLC
\$184,000	\$190,000	\$203,000	\$219,000	\$227,000	Mississippi Central RR
\$2,900,000	\$2,900,000	\$3,050,000	\$2,920,000	\$2,840,000	Mississippi Export RR
	\$19,000	\$63,000	\$65,000	\$68,000	Mississippi & Skuna Valley RR (Donated To County)
\$107,000	\$108,000	\$102,000	\$94,000	\$85,000	Mississippi Southern Railroad, Inc.
\$105,000	\$90,000	\$92,000	\$94,000	\$124,000	Ripley & New Albany Railroad (Fka MS & TN RR)
\$680,000	\$810,000	\$810,000			Natchez Railway, LLC
\$50,000	\$50,000				Redmont Railway Company, Inc.
\$67,500	\$71,000	\$73,000	\$71,000	\$84,000	Vicksburg Southern Railroad
\$33,223,336	\$33,439,667	\$36,775,214	\$36,574,142	\$37,282,022	Private Rail Car Assessment
\$185,211,836	\$177,328,667	\$167,673,214	\$159,402,142	\$134,860,422	Total Railroad

Oil & Gas Companies	2017	2016	2015	2014	2013
Gas Distribution Companies					
Atmos Energy (Fka Mississippi Valley Gas Company)	\$76,000,000	\$73,790,000	\$70,630,000	\$65,020,000	\$61,450,000
Centerpoint Energy - Entex (Fka Reliant Energy-Entex)	\$16,400,000	\$15,500,000	\$12,800,000	\$11,700,000	\$11,700,000
Mississippi River Gas, LLC	\$280,000	\$292,000	\$215,000	\$209,000	\$209,000
Willmut Gas & Oil Company	\$3,200,000	\$3,330,000	\$3,350,000	\$3,320,000	\$3,240,000
Total Gas Distribution	\$95,880,000	\$92,912,000	\$86,995,000	\$80,249,000	\$76,599,000
Gas Transmission Companies					
ANR Pipeline Company	\$12,500,000	\$10,700,000	\$9,900,000	\$10,100,000	\$10,400,000
Columbia Gulf Transmission Company	\$21,600,000	\$21,600,000	\$18,300,000	\$18,000,000	\$16,700,000
Southcross Energy (Crosstex Energy) (Aim Pipeline Company) (Mississippi Fuel)	\$7,600,000	\$7,600,000	\$8,400,000	\$9,100,000	\$9,400,000
Destin Pipeline Company, LLC	\$30,537,359	\$37,700,000	\$37,370,000	\$29,945,000	\$30,605,000
Florida Gas Transmission Company	\$23,100,000	\$23,300,000	\$22,800,000	\$22,600,000	\$24,000,000
Gulf South Pipeline Company (Fka Koch Gateway)	\$175,100,000	\$182,300,000	\$184,600,000	\$153,800,000	\$154,700,000
Gulfstream Natural Gas System	\$12,900,000	\$13,200,000	\$13,200,000	\$13,100,000	\$13,100,000
American Midstream (MIDLA)	\$780,000	\$500,000	\$480,000	\$540,000	\$540,000
American Midstream (Alatenn) (Fka Midcoast)	\$169,000	\$169,000	\$169,000	\$173,000	\$170,000
Fayetteville Express Pipeline LLC	\$28,200,000	\$29,300,000	\$34,100,000	\$33,800,000	\$32,800,000
Midcontinent Express Pipeline	\$74,100,000	\$87,000,000	\$89,300,000	\$92,000,000	\$94,000,000
Petal Gas Storage, LLC				\$23,600,000	\$25,900,000
Enable Gas Transmission (Fka Centerpoint Energy Transmission)	\$44,700	\$41,300	\$36,900	\$39,000	\$45,900
Southeast Supply Header	\$179,800,000	\$185,300,000	\$185,900,000	\$179,000,000	\$179,500,000
Southern Natural Gas Company	\$133,500,000	\$133,300,000	\$137,700,000	\$132,800,000	\$127,800,000
Tennessee Gas Pipeline Company	\$106,900,000	\$97,800,000	\$85,500,000	\$78,800,000	\$67,800,000
Texas Eastern Transmission Corporation	\$71,400,000	\$65,400,000	\$55,800,000	\$46,500,000	\$44,400,000
Texas Gas Transmission Corporation	\$95,400,000	\$98,500,000	\$100,500,000	\$97,300,000	\$101,200,000
Transco Gas Pipeline	\$41,300,000	\$38,600,000	\$38,600,000	\$41,400,000	\$46,700,000
Trunkline Gas Company	\$7,600,000	\$7,790,000	\$9,240,000	\$9,410,000	\$9,120,000
Total Gas Transmission	\$1,022,531,059	\$1,040,100,300	\$1,031,895,900	\$992,007,000	\$988,880,900
Liquid Pipeline Companies					
Cal-KY Pipeline	\$13,200,000	\$13,100,000	\$14,100,000	\$10,200,000	
Capline System	\$11,100,000	\$10,400,000	\$11,500,000	\$12,000,000	\$11,900,000
Centennial Pipeline LLC	\$1,390,000	\$1,390,000	\$2,800,000	\$2,700,000	\$2,900,000
Chunchula Pipeline Company, LLC (EPC)			\$510,000	\$460,000	\$460,000
Colonial Pipeline Company	\$80,600,000	\$83,600,000	\$81,000,000	\$78,400,000	\$72,700,000
Dixie Pipeline Company	\$2,680,000	\$2,650,000	\$2,700,000	\$2,500,000	\$2,500,000
Genesis Crude Oil LP (Fka Howell Pipeline)	\$2,400,000	\$2,600,000	\$3,600,000	\$4,200,000	\$3,400,000
Mid-Valley Pipeline Company	\$7,300,000	\$6,800,000	\$7,500,000	\$8,700,000	\$7,700,000
Parkway Pipeline LLC	\$17,000,000	\$17,200,000	\$17,900,000	\$19,100,000	
Plains Pipeline	\$17,900,000	\$21,500,000	\$23,100,000	\$18,500,000	\$5,700,000
Plantation Pipeline Company	\$22,400,000	\$21,600,000	\$21,600,000	\$20,500,000	\$18,800,000
Tri-States NGL Pipeline, LLC	\$16,500,000	\$15,500,000	\$15,800,000	\$15,300,000	\$16,100,000
Total Liquid Pipeline	\$192,470,000	\$196,340,000	\$202,110,000	\$192,560,000	\$142,160,000
Total Oil & Gas	\$1,310,881,059	\$1,329,352,300	\$1,321,000,900	\$1,264,816,000	\$1,207,639,900
Total Public Service & Transportation Assessments (Including Grand Gulf)	\$3,746,431,079	\$3,730,778,255	\$3,558,200,728	\$3,446,806,770	\$3,249,925,824

2012	2011	2010	2009	2008	Oil & Gas Companies
					Gas Distribution Companies
\$58,590,000	\$54,010,000	\$51,360,000	\$50,660,000	\$47,500,000	Atmos Energy (Fka Mississippi Valley Gas Company)
\$11,600,000	\$11,200,000	\$10,900,000	\$11,400,000	\$11,080,000	Centerpoint Energy - Entex (Fka Reliant Energy-Entex)
\$238,000	\$275,000	\$262,000	\$279,000	\$297,000	Mississippi River Gas, LLC
\$3,160,000	\$3,080,000	\$2,960,000	\$2,970,000	\$2,840,000	Willmut Gas & Oil Company
\$73,588,000	\$68,565,000	\$65,482,000	\$65,309,000	\$61,717,000	Total Gas Distribution
					Gas Transmission Companies
\$11,100,000	\$11,200,000	\$11,000,000	\$11,300,000	\$11,800,000	ANR Pipeline Company
\$15,800,000	\$14,600,000	\$15,300,000	\$16,400,000	\$14,400,000	Columbia Gulf Transmission Company
\$10,500,000	\$11,000,000	\$11,000,000	\$10,900,000	\$9,900,000	Southcross Energy (Crosstex Energy) (Aim Pipeline Company) (Mississippi Fuel)
\$38,500,000	\$39,500,000	\$40,300,000	\$39,400,000	\$39,400,000	Destin Pipeline Company, LLC
\$24,600,000	\$22,500,000	\$24,600,000	\$25,200,000	\$25,500,000	Florida Gas Transmission Company
\$153,200,000	\$158,500,000	\$154,800,000	\$140,000,000	\$51,000,000	Gulf South Pipeline Company (Fka Koch Gateway)
\$12,800,000	\$12,500,000	\$12,000,000	\$12,000,000	\$12,000,000	Gulfstream Natural Gas System
\$540,000	\$540,000	\$540,000	\$590,000	\$580,000	American Midstream (MIDLA)
\$169,000	\$169,000	\$174,000	\$180,000	\$180,000	American Midstream (Alatenn) (Fka Midcoast)
\$29,600,000	\$27,100,000				Fayetteville Express Pipeline LLC
\$97,400,000	\$100,000,000	\$97,500,000			Midcontinent Express Pipeline
\$26,400,000	\$26,400,000	\$24,300,000	\$22,900,000	\$21,000,000	Petal Gas Storage, LLC
\$48,300	\$47,100	\$41,000	\$31,200	\$30,800	Enable Gas Transmission (Fka Centerpoint Energy Transmission)
\$172,700,000	\$164,300,000	\$162,600,000	\$126,900,000	\$24,400,000	Southeast Supply Header
\$121,400,000	\$97,300,000	\$87,600,000	\$79,000,000	\$79,000,000	Southern Natural Gas Company
\$62,500,000	\$56,600,000	\$51,400,000	\$49,400,000	\$53,000,000	Tennessee Gas Pipeline Company
\$43,800,000	\$44,000,000	\$41,800,000	\$40,000,000	\$41,400,000	Texas Eastern Transmission Corporation
\$100,500,000	\$102,300,000	\$98,300,000	\$76,800,000	\$25,500,000	Texas Gas Transmission Corporation
\$48,400,000	\$43,200,000	\$43,500,000	\$40,600,000	\$39,600,000	Transco Gas Pipeline
\$8,950,000	\$8,800,000	\$8,800,000	\$8,500,000	\$8,200,000	Trunkline Gas Company
\$978,907,300	\$940,556,100	\$885,555,000	\$700,101,200	\$456,890,800	Total Gas Transmission
					Liquid Pipeline Companies
					Cal-KY Pipeline
\$15,300,000	\$15,300,000	\$16,100,000	\$16,300,000	\$16,700,000	Capline System
\$3,500,000	\$4,100,000	\$4,800,000	\$5,300,000	\$5,400,000	Centennial Pipeline LLC
\$470,000	\$440,000	\$440,000	\$440,000	\$430,000	Chunchula Pipeline Company, LLC (EPC)
\$66,100,000	\$66,000,000	\$64,600,000	\$64,100,000	\$62,400,000	Colonial Pipeline Company
\$3,300,000	\$3,700,000	\$3,600,000	\$3,600,000	\$3,800,000	Dixie Pipeline Company
\$3,100,000	\$3,000,000	\$3,200,000	\$2,900,000	\$2,850,000	Genesis Crude Oil LP (Fka Howell Pipeline)
\$7,600,000	\$4,600,000	\$3,800,000	\$3,700,000	\$3,600,000	Mid-Valley Pipeline Company
					Parkway Pipeline LLC
\$5,300,000	\$5,200,000	\$4,700,000	\$4,500,000	\$4,400,000	Plains Pipeline
\$16,900,000	\$15,000,000	\$14,200,000	\$14,800,000	\$14,500,000	Plantation Pipeline Company
\$20,500,000	\$14,500,000	\$7,800,000	\$7,400,000	\$7,500,000	Tri-States NGL Pipeline, LLC
\$142,070,000	\$131,840,000	\$123,240,000	\$123,040,000	\$121,580,000	Total Liquid Pipeline
\$1,194,565,300	\$1,140,961,100	\$1,074,277,000	\$888,450,200	\$640,187,800	Total Oil & Gas
\$3,081,881,644	\$2,976,642,365	\$2,875,512,884	\$2,696,359,512	\$2,442,876,882	Total Public Service & Transportation Assessments (Including Grand Gulf)

Total Assessments for all Counties Calendar Years 2009 through 2017

2016 2017	3,499 \$273,098,225 \$301,937,555 3,649 \$244,848,593 \$265,635,365 3,441 \$117,812,476 \$118,536,664 5,888 \$196,690,140 \$200,374,919 5,695 \$75,239,160 \$78,635,327	5,710 \$318,731,884 \$330,440,220 4,251 \$98,254,370 \$101,541,271 2,511 \$82,386,622 \$85,474,871 3,251 \$95,527,116 \$97,715,080 5,833 \$290,276,259 \$275,025,959 5,471 \$74,054,275 \$78,055,796	\$144,383,857 \$218,641,020 \$227,629,217 \$228,884,888 \$1,725,776,950 \$1,725,776,950 \$65,694,895 \$179,540,403 \$119,691,823 \$219,134,235 \$555,572,731	\$2,193,247,996 \$2 \$1,932,921,835 \$1 \$125,938,538 \$81,632,535 \$27,620,692 \$149,528,070 \$2,188,574,187 \$207,950,790 \$49,338,032 \$106,712,762 \$534,165,011 \$265,930,868 \$614,289,962 \$543,242,572 \$656,461,551 \$137,550,940 \$121,199,650	3,630 \$961,308,995 \$971,260,717 7,932 \$262,191,325 \$272,544,965
2015	\$272,930,499 \$239,598,649 \$102,798,441 \$192,336,888 \$73,355,695	\$307,076,710 \$94,244,251 \$94,662,511 \$92,043,251 \$277,925,833 \$76,956,471	₹	2,12, 22,	5902,338,630 5256,357,932
2014	\$254,986,415 \$231,094,646 \$98,229,325 \$185,714,916 \$72,379,977	\$298,373,053 \$85,219,371 \$75,806,786 \$91,160,481 \$288,942,305 \$71,667,399	₹	2 2 2	\$888,320,220 \$251,638,590
2013	\$247,482,300 \$224,300,825 \$94,502,597 \$185,946,019 \$70,982,341	\$321,272,272 \$83,205,582 \$74,132,079 \$92,901,759 \$257,934,325 \$72,176,335 \$183,548,696	\$138,784,290 \$205,997,825 \$208,037,674 \$222,105,648 \$1,643,505,682 \$637,774,611 \$58,540,862 \$160,797,910 \$105,798,931 \$216,330,081 \$540,343,114	\$2,015,020,294 \$1,890,989,151 \$116,602,478 \$78,894,648 \$24,789,702 \$129,855,924 \$1,657,296,431 \$198,642,994 \$43,440,860 \$97,553,724 \$517,167,208 \$134,499,038 \$521,957,700 \$610,797,876 \$119,494,241	\$834,344,437 \$248,275,884
2012	\$242,865,663 \$225,265,829 \$95,205,172 \$214,274,672 \$68,740,747	\$291,846,870 \$81,426,931 \$74,296,780 \$90,966,661 \$232,914,681 \$66,877,049 \$183,572,400	\$138,198,138 \$197,021,253 \$206,287,440 \$215,997,645 \$1,602,315,603 \$610,939,796 \$58,859,006 \$159,033,503 \$101,473,879 \$192,192,675 \$543,397,059	\$2,001,953,709 \$1,870,995,448 \$114,029,133 \$77,623,287 \$23,191,637 \$131,797,079 \$1,708,892,493 \$193,481,566 \$38,629,381 \$94,787,149 \$513,368,584 \$77,127,904 \$77,127,904 \$591,468,749 \$591,468,749 \$125,647,383 \$87,668,995	\$849,109,078 \$238,576,629
2011	\$238,784,898 \$228,848,088 \$94,516,398 \$187,347,689 \$68,001,690	\$313,352,976 \$82,114,511 \$73,119,988 \$90,077,134 \$231,320,750 \$68,618,894	\$138,766,938 \$195,603,947 \$205,529,437 \$206,282,658 \$1,573,224,279 \$598,725,597 \$58,535,057 \$156,131,859 \$99,887,380 \$181,755,567 \$549,041,797	\$2,006,691,249 \$1,862,955,957 \$113,636,190 \$74,731,662 \$21,365,392 \$124,327,682 \$1,582,995,965 \$162,832,653 \$38,593,365 \$92,101,608 \$503,059,809 \$52,370,106 \$479,719,098 \$479,719,265 \$599,939,516 \$124,271,562 \$118,738,978	\$815,449,838 \$235,306,750
2010	\$241,512,367 \$230,815,110 \$97,485,497 \$175,490,603 \$68,021,978	\$281,765,264 \$79,855,876 \$73,351,838 \$91,134,277 \$226,089,772 \$67,655,312	\$140,335,263 \$181,410 \$204,759,199 \$205,118,837 \$1,553,344,200 \$636,375,500 \$59,837,426 \$156,731,301 \$96,552,359 \$180,303,025 \$560,155,065	\$2,002,889,027 \$1,883,977,608 \$118,334,471 \$74,506,625 \$21,029,039 \$128,915,535 \$1,663,061,627 \$165,607,124 \$41,657,619 \$92,648,144 \$507,716,885 \$53,484,357 \$476,357,659 \$480,386,840 \$605,087,555 \$117,286,358	\$810,909,139 \$233,876,795
2009	\$243,320,620 \$239,374,981 \$99,361,166 \$176,588,678 \$69,083,976	\$273,035,748 \$78,569,641 \$74,687,566 \$89,460,124 \$210,425,338 \$66,499,450	\$140,255,782 \$179,568,235 \$201,603,552 \$199,811,087 \$1,572,474,660 \$625,551,991 \$61,831,703 \$152,790,353 \$139,416,099 \$181,547,645 \$528,654,186	\$1,988,959,815 \$1,861,137,822 \$121,800,309 \$68,900,176 \$21,081,435 \$123,973,439 \$1,648,881,049 \$159,115,884 \$43,584,241 \$90,851,479 \$479,790,534 \$473,231,269 \$478,391,088 \$478,391,088 \$478,391,088 \$478,391,088 \$478,391,088 \$478,391,088 \$478,391,088 \$478,391,088 \$478,391,088 \$478,391,088	\$811,198,404 \$236,352,646
County	Adams Alcorn Amite Attala Benton	Bolivar Calhoun Carroll Chickasaw Choctaw Claiborne	Coahoma Coahoma Coyington Coyington Forrest Franklin George Greene Greene	Harrison Hinds Hinds Holmes Humphreys Issaquena Itawamba Jackson Jasper Jefferson Jefferson Jefferson Laferson Lafayette Lamar Lawrence Leake	Lee Leflore

Total Assessments for all Counties Calendar Years 2009 through 2017

2017	\$296,335,382 \$930,672,905 \$1,693,919,407 \$174,634,174 \$299,962,515	\$45,088,761 \$67,917,368 \$187,090,547 \$145,189,287 \$74,922,496 \$402,450,135 \$270,116,186 \$407,406,179	\$120,343,435 \$313,888,510 \$187,535,641 \$140,308,281 \$77,435,479 \$1,642,462,918	\$51,61,046 \$568,314,988 \$158,483,983 \$120,691,714 \$199,668,475 \$124,873,801 \$186,464,108 \$132,138,833 \$176,314,456 \$232,571,310 \$232,571,310 \$627,729,970 \$438,133,439 \$164,979,033 \$69,710,252 \$64,188,121 \$136,094,004 \$94,353,434 \$228,639,825	77,100,110,12
2016	\$281,683,798 \$1,002,935,931 \$1,620,741,124 \$169,297,890 \$295,781,049	\$45,288,79 \$66,537,370 \$179,464,943 \$129,503,681 \$73,427,040 \$386,373,281 \$270,588,888 \$401,020,310	\$118,921,6/4 \$307,834,073 \$180,014,635 \$141,385,333 \$75,303,039 \$1,591,967,687		\$29,196,352,604
2015	\$285,042,691 \$1,034,806,884 \$1,566,456,640 \$166,323,428 \$275,893,497	\$33,891,161 \$63,919,578 \$168,702,973 \$123,459,480 \$68,116,840 \$370,425,404 \$272,185,679 \$368,834,621	\$116, /U1, 21, \$296, 017, 167 \$175, 494, 737 \$121, 567, 340 \$75, 818, 702 \$1, 557, 346, 235 \$1, 557, 346, 235	\$47,374,295 \$47,374,295 \$255,188,060 \$148,739,649 \$113,968,475 \$186,929,556 \$116,212,239 \$178,039,347 \$126,412,480 \$160,591,830 \$259,988,076 \$287,148,213 \$101,776,409 \$611,676,662 \$415,568,333 \$159,202,890 \$66,404,797 \$66,404,797 \$65,202,256 \$125,369,537 \$86,813,222 \$205,396,131	
2014	\$268,888,330 \$1,018,755,514 \$1,505,038,727 \$168,037,939 \$240,672,399	\$321,115,746 \$63,136,281 \$169,896,274 \$121,615,678 \$68,228,914 \$357,979,085 \$260,566,502 \$361,345,896	\$105,879,535 \$291,135,793 \$174,638,058 \$133,910,807 \$73,090,483 \$1,531,136,493		\$27,278,254,745
2013	\$271,938,608 \$1,009,533,390 \$1,440,387,164 \$157,582,816 \$236,964,780 \$315,280,890	\$415,289,829 \$62,519,532 \$164,163,057 \$115,439,513 \$66,837,187 \$342,468,610 \$251,600,781 \$366,106,027	\$104,449,025 \$285,961,329 \$170,246,843 \$131,806,367 \$70,343,765 \$1,490,206,167	\$44,113,162 \$240,007,908 \$137,580,602 \$111,167,478 \$176,510,521 \$108,044,759 \$167,036,786 \$119,881,841 \$153,144,530 \$255,867,526 \$273,127,870 \$95,342,772 \$595,869,379 \$409,336,027 \$153,120,993 \$62,403,445 \$153,120,993 \$56,606,711 \$124,899,704 \$78,865,064 \$190,749,480	
2012	\$261,667,056 \$957,128,847 \$1,360,513,131 \$145,370,408 \$232,607,024	\$413,080,224 \$61,485,907 \$162,323,517 \$111,646,853 \$64,528,143 \$336,923,746 \$322,520,685 \$352,743,797	\$106, /47, 220 \$278, 870, 851 \$175, 572, 974 \$131, 052, 016 \$67, 714, 269 \$1, 456, 507, 829 \$178, 273, 824		\$26,189,551,662
2011	\$265,111,533 \$907,886,499 \$1,366,262,748 \$143,627,196 \$223,455,628 \$308,518,002	\$308,518,002 \$62,103,662 \$162,145,822 \$109,757,508 \$65,004,210 \$330,275,356 \$312,958,667 \$317,178,713	\$105,711,025 \$283,343,649 \$170,281,386 \$129,064,764 \$65,264,808 \$1,439,772,130	\$40,267,304 \$228,894,710 \$126,705,362 \$109,901,493 \$172,135,194 \$102,633,373 \$167,201,266 \$117,780,469 \$145,402,677 \$242,046,533 \$205,756,808 \$93,905,053 \$613,217,085 \$387,766,336 \$148,521,680 \$63,336,043 \$60,475,772 \$117,597,633 \$71,623,875 \$117,597,633	
2010	\$257,691,039 \$911,171,951 \$1,368,418,768 \$142,871,063 \$224,949,716	\$307,257,606 \$57,671,701 \$160,564,843 \$111,473,897 \$63,541,129 \$327,570,689 \$272,002,719 \$374,542,204	\$107,724,311 \$284,173,285 \$168,587,046 \$132,601,702 \$46,912,096 \$1,432,119,584		\$25,667,614,569
5005	\$257,873,650 \$785,104,421 \$1,281,011,167 \$144,763,615 \$277,435,245	\$290,521,456 \$58,290,932 \$163,128,623 \$108,637,105 \$61,990,092 \$307,232,657 \$275,487,756 \$379,184,098	\$103,324,964 \$283,803,998 \$171,619,370 \$127,735,998 \$46,819,214 \$1,410,878,351	\$39,745,967 \$39,745,967 \$191,052,668 \$93,714,727 \$109,850,361 \$167,066,598 \$109,456,074 \$168,035,256 \$117,325,202 \$150,225,308 \$254,765,814 \$159,798,972 \$87,900,609 \$602,724,336 \$391,941,717 \$150,050,017 \$150,050,017 \$150,050,017 \$110,058,955 \$74,525,392 \$170,883,025	
County		Monroe Montgomery Montgomery Neshoba Newton Noxubee Portibbeha Panola	Perry Prike Pontotoc Quitman Rankin	Sharkey Sharkey Simpson Smith Stone Sunflower Tallahatchie Tippah Tishomingo Tunica Union Warren Washington Washington Washington Yalobusha Yazoo	Totals



Contact and Mailing Information

Mailing Addresses

Call Center 601-923-7700 Income Tax (for refund) Correspondence P.O. Box 23058 P.O. Box 1033 Jackson, MS 39225-3058 Jackson, MS 39215-1033 Bankruptcy 601-923-7393 Other Tax Returns Income Tax Refund **Motor Vehicle Licensing** 601-923-7801 P.O. Box 23050 P.O. Box 1140 Jackson, MS 39225-3050 Jackson, MS 39215-1140 Liens, collections 601-923-7391 **Review Board Titles** Registration 601-923-7700 P.O. Box 1383 P.O. Box 22828 Jackson, MS 39215-1383 Jackson, MS 39225 Review Board 601-923-7440 Fax: 601-923-7844

Taxpayer Service Offices

Main Office/Jackson District Mailing Address:

P.O.Box 1033 Jackson, MS 39215-1033

Physical Address:

500 Clinton Center Drive Clinton, MS 39056 **Phone:** (601)923-7300 **Fax:** (601)923-7318

Greenwood District Mailing Address:

P.O.Drawer D Greenwood, MS 38935-0420

Physical Address:

200 E. Washington St., Suite 125 Greenwood, MS 38930

Phone: (662)453-1742 Fax: (662)453-7981

Gulf Coast District Mailing Address:

1141 Bayview Avenue., Ste 400 Biloxi, MS 39530-1601

Physical Address:

1141 Bayview Avenue., Ste 400 Biloxi, MS 39530-1601

Phone: (228)436-0554 Fax: (228)436-0964

Hattiesburg District Mailing Address:

P.O.Box 1709 Hattiesburg, MS 39403-1709

Physical Address:

17 JM Tatum Industrial Dr. Ste 2 Hattiesburg, MS 39401

Phone: (601)545-1261 Fax: (601)584-4051

Hernando District
Mailing Address:

2631 McIngvale Road, Suite 116 Hernando, MS 38632

Titles (Motor Vehicles)

Frequently Called Phone Numbers

601-923-7200

Physical Address:

2631 McIngvale Road, Suite 116 Hernando, MS 38632

Phone: (662)449-5150 Fax: (662)449-5163

Meridian District Mailing Address:

P.O.Box 5794 Meridian, MS 39302

Physical Address:

900 Highway 19 South Meridian, MS 39301 **Phone:** (601)483-2273 **Fax:** (601)693-2473

Tupelo District Mailing Address:

P.O.Box 3000 Tupelo, MS 38803

Physical Address:

1935 McCullough Blvd. Tupelo, MS 38801 **Phone:** (662)842-4316 **Fax:** (662)842-5041

Alcoholic Beverage Control

Physical AddressMailing Address1286 Gluckstadt RoadP.O. Box 540Madison, MS 39110Madison, MS 39130-0540

Phone: 601-856-1301 ABC Permit Bureau

Fax: 601-856-1390 601-856-1330



www.dor.ms.gov



@MSDeptofRevenue@MSAlcoholicBeverageControl



@MSDeptofRevenue

Mississippi Department of Revenue P.O. Box 22828 Jackson, MS 39225 500 Clinton Center, Clinton, MS 39056

(601) 923-7700

www.dor.ms.gov

Date of Publication: December 2018

Annual Report Compiled by Aaron Robinson

Section Photos taken by Katie Lawson

Employee Honors and Service Award Photos taken by Kaitlin O'Dougherty