

Dealer Tags \$27-19-309(7)

Registration \$27-19-43(3)(a) and (b)

Propert\

Legislative Tag Credit §27-51-101

TVA in lieu §27-37-303

Alcohol, Beer, Tobacco

Insurance

Severance

Miscellaneous Taxes

Mississippi Department of Revenue

Table Of Contents

Letter from the Commissioner	5	Alcoholic Beverages	113
History of Mississippi Commissioners		Collections and Transfers	
Highlights of Past 100 Years		Breakdown of Cost on Average Purchase	
		Product Sales and Collections by County	
Agency Overview	11	Permit Fee Distributions	
Employee Honors		Collections and Volume Sales Since 1967	
Mission & Goals		Wet Dry Listing	
Organization			
		Petroleum Taxes	123
Receipts and Transfers Summary	19	Collections and Transfers	
General Fund Transfers		Distributions to Municipalities	
Special Fund Transfers		Distributions to Counties	
		Quantities and Collections by Fuel Type	
Sales Tax	27		
Summary of Collections & Transfers			
Transfers to Municipalities		Road and Bridge Privilege Taxes	135
Special Tax Transfers to Counties and Cities		Receipts and Distributions	
City Utility and Motor Vehicle Rental Tax Payments		Motor Vehicle Registrations	
Classification of Sales by Industry Groups		Special Plates	
Classification of Sales by City & County		Titles	
Income Tax	97	Property Taxes	143
Summary of Receipts & Transfers		Homestead Exemption	
Individual Income and Coporate Statistics		In Lieu (TVA, Rail Car, Nuclear)	
Individual Income Reported County		Ad Valorem Assessments	
Corporate and Franchise Reported by County			
Gaming and Severance Taxes	107	Contact Information	170
Gaming Receipts and Transfers			
Severance Taxes Receipts and Transfers			
Severance Tax Transfers to Counties			

Follow us on social media!



www.dor.ms.gov



@MSDeptofRevenue
@MSAlcoholicBeverageControl



@MSDeptofRevenue



To the Governor, Legislature, and the People of Mississippi:

In 1916, the Mississippi Legislature created the Board of State Tax Commissioners. This Board's sole purpose was to equalize the values of the various classes of property subject to property tax. At that time, the state received property taxes which were a significant portion of the state's revenue. The valuations of property across the state were fundamental to the accurate reporting and collection of the property tax.

As the years passed, collection of the state's income tax and a number of privilege taxes were added to the responsibilities of the State Tax Commissioners. The Board was re-organized in 1932 in order to address its various duties, including collection of the state's new sales tax which was one of the first retail sales tax levies enacted in the United States.

100 years later, the agency has been re-organized a few more times, had a name change, and added the collection of many numerous taxes, duties and responsibilities. Throughout the years, the Department of Revenue has remained focused on our mission to collect revenue and to fairly administer the ad valorem, revenue, local option, and motor vehicle laws of Mississippi. The Department continues its commitment to implementing best practices in agency processes and continually improving its technology platforms to provide long-term benefits for the citizens of the State of Mississippi.

We are pleased to submit this Annual Report for the Fiscal Year ending June 30, 2016, and hope that it provides you with helpful information.

Herb Frierson

Commissioner of Revenue

Herb Frierron



History of Mississippi Commissioners



Duncan Lafayette Thompson (pictured left) — Governor Theodore Bilbo appointed Duncan Lafayette Thompson, Oliver A. Luckett and Thomas Allen Rawls to the Board of State Tax Commissioners for four year terms as provided by the law. They organized in April and elected Mr. Thompson, Chairman. Upon completion of his first four year term of office he was reappointed by Governor Lee M. Russell to another four year term.

Cecil Edward Inman — After serving in WWI as Captain of Company B, 2nd Mississippi Infantry, Cecil Inman received an appointment as Special Agent of Inheritance Tax, United States Bureau of Internal Revenue. He held this appointment until April 1, 1924, when he was named Chairman of the Mississippi State Tax Commission by Governor Henry L. Whitfield. Additionally, he was the principal author of amended and modernized Income and Estate Tax Laws adopted by the 1924 Session of Legislature.

Thom _l April 4	n Lafayette pson 4, 1916 — 1, 1924	April 4	C. Frankl , 1928 — 9, 1932	Novem	onaghan ber 1, 1956 30, 1962	ı
1916	1924	1928	1932	1955	1962	
	Inman April	Edward 1 1, 1924 – 4, 1928	Apri	ed Holt Stone Alex McKeigney 1 29, 1932 — May 17, 1955 — 11, 1955 October 30, 1956	J. Dexter July 1, 19 April 28, 1	62 –

Lester C. Franklin — Once graduating from Cumberland University School of Law, Lester Franklin served as a State Senator while at Clarksdale. He was President of the Yazoo-Mississippi Valley Levee Board and moved to Jackson as Chairman of the Mississippi State Tax Commission.

Alfred Holt Stone — After practicing law for 4 years, Alfred Holt Stone was appointed to Chairman of the reorganized State Tax Commission on April 29, 1932 by Governor Mike Conner. Provision was made for the Chairman to employ, with the approval of the Governor, a secretary to the Commissioner. Mr. A.S. Coody, who had been with the Commission since 1918, was appointed Secretary.

Alex McKeigney — Governor Hugh White appointed Alex McKeigney to be Chairman of the State Tax Commission on May 17, 1955 to fill the unexpired term of the late Alfred Holt Stone. He was re-appointed by Governor J. P. Coleman and served until October 31, 1956 when he resigned to accept the position of Administrative Assistant to the President of Mississippi State University.

Noel Monaghan — On June 16, 1952, Noel Monaghan was named Ad Valorem Member of the Mississippi State Tax Commission . Four years later, he was appointed Chairman of the State Tax Commission by Governor J.P. Coleman. Upon being appointed Chairman, his vacated Ad Valorem position was filled by the appointment of Mr. Arny Rhoden.

J. Dexter Barr — In 1956, J. Dexter Barr was promoted to the position of Director of the State Department of Audit and continued in that capacity until he was appointed Chairman of the State Tax Commission, in 1962, by Governor Ross Barnett. He served for a six year term, during which period he served as President of the South Eastern Association of Tax Administrators from 1967-1968, and on the Executive Committee of the National Association of Tax Administrators.

Thomas Arny Rhoden— Governor J.P. Coleman appointed Arny Rhoden as Ad Valorem Commissioner to succeed Noel Monaghan on November 1, 1956. He later resigned to accept the position of Director of Federal Housing Administration (FHA). Upon resigning from the FHA, he was appointed Chairman of the State Tax Commission by Governor John Bell Williams. He served with distinction until January 10, 1974, when he resigned and became United States Marshall for the Southern District of Mississippi.



Charles R. Brady — After graduating college at Bowling Green University in Kentucky, Charles R. Brady returned to Mississippi as a field auditor for the State Tax Commission. Many years later, after Brady's service with the U.S. Corps, Governor Bill Waller appointed him to replace Arny Rhoden as Chairman of the Mississippi State Tax Commission.

A.C. "Butch" Lambert, Sr. (pictured left) — While working as Director of Employee and Public Relations for Rockwell International in Tupelo, Governor William Winter appointed A.C. "Butch" Lambert as Chairman of the Mississippi State Tax Commission. Unfortunately, during his term, he became ill and died January 28, 1985. The state legislature honored Mr. Lambert by naming the field at Mississippi Memorial Stadium "A.C. 'Butch' Lambert Field."

Rhode April	as Arny en 29, 1968 – Iry 9, 1974	A.C. "Bu Lambert July 1, 1 January	., Sr.	Edward H Buelow, June 1, 1 June 30,	Jr. 1992 —		J. Ed Morgan January 1, 2009 — June 30, 2016		
									Present
1968	1974	1980	1985	1992		2004	2009	2016	
	Charles R. Brady Dr. Charles Alvin January 11, 1974 Marx – June 30, 1980 January 31, 1985 – May 31, 1992		31, 1985		Joseph Lan Blount July 1, 200 December	4 —	Herb Fri July 1, 2 present		

Dr. Charles A. Marx — Governor Bill Allain nominated Dr. Charles A. Marx to fill the unfinished term of A.C. 'Butch' Lambert. Until his appointment, Dr. Marx served as Executive Assistant to Governor Bill Allain.

Edward H. Buelow, Jr. – After serving seventeen years in the Mississippi State Legislature, Edward H. Buelow was appointed by Governor Kirk Fordice to be Chairman of the Mississippi State Tax Commission.


Joseph L. Blount — Governor Haley Barbour appointed Joseph L. Blount to be Chairman of the Mississippi Tax Commission. Mr. Blount was instrumental in drafting the legislation to separate the appeals process from the daily

operations of the State Tax Commission creating the Board of Tax Appeals and the Department of Revenue.

J. Ed Morgan — To complete Mr. Blount's term, Governor Haley Barbour nominated John Edward Morgan. Then on July 1, 2009, Mr. Morgan was appointed for a six year term as Tax Commissioner. He was responsible for the implementation of the legislation creating a separate Board of Tax Appeals from the Department of Revenue.

Herb Frierson (pictured right) — After serving seven terms of legislative service as a member of the House of Representatives, Herb Frierson was appointed by Governor Phil Bryant as Commissioner of Revenue for the Mississippi Department of Revenue.





"Tax-payers often remark: 'I don't care how much I am taxed for Public Schools and Pensions because this comes back to us.'

"The following shows a fulfillent of such desire. Why not then support the Tax Commission in its efforts to equalize these burdens between the eighty-one counties? Advise it of any property untaxed or under-taxed.

"THE PEOPLE OF MISSISSIPPI,
"In Account with the Government of the State of Mississippi,

"By State Ad Valorem Taxes at 6 Mills, Received through Sheriffs		\$2,540,727,34
"To Expenses of Assessing same—paid to the Tax Assessors	\$ 80,000.00	, , ., .,
"To Common School Fund\$1,867,771.00 "To Agricultural High Schools92,500.00		
"To Chickasaw School Fund	ı	
"To Confederate Pension Fund" "By Balance Due by the People	462,500.00	29,182.15
"Total	\$2,569,909.49	\$2,569,909.49

"None of the Six Mill State Tax collected on the Value of Property is used by the State Government to defray the expenses thereof, but all such taxes are returned to the people for the Common School and Confederate Pension Funds.

"The State Government gives the Mississippi youth a college education; educates the Blind and Deaf; cares for and cures the Insane; cures the Afflicted; corrects Delinquent Children; pays the salaries of the State Officers, Judges and District Attorneys, and punishes the Criminals, without one cent of tax being imposed on property; such expenses are provided for out of Privilege Taxes, Sale of Penitentiary Products, Fees, Depository Interest, and other similar receipts.

"Jackson, Miss., June 28, 1916.

Highlights of past 100 Years

- The Board of State Tax Commissioners was created in 1916 by the legislature. The primary responsibility of the board was to ensure equality in the assessment of property taxes statewide.
- As the years passed, collection of certain privilege fees and taxes were added to the responsibilities of the State Tax Commissioners such as income tax.
- The income tax division of the State Tax Commission was authorized under the provisions of Chapter 132, Laws 1924, Chapter 72, Laws 1924, and commenced to function as such on May 1, 1924. Before 1924, the state's income tax enacted in 1912 was collected by the sheriff's of various counties.
- The Board was re-organized in 1932 in order to address its various duties including collection of the new sales tax which was one of the first retail sales tax levies enacted in the United States.
- Sales tax tokens were introduced in 1936 so that sales tax could be paid with a tenth of a cent or a half of a penny. Initially, 8 million one-mill aluminum tokens and 2 million five-mill brass tokens were purchased and distributed by the State Tax Commission. The original metal tokens were changed to fibre due to the shortage of metal at the beginning of World War II. Later, a white plastic translucent token replaced the one-mill sales token and a blue plastic token replaced the five-mill sales token. (Pictures of tax tokens can be seen throughout this annual report including the one pictured below.)
- The Mississippi Local Option Alcoholic Beverage Control Law was approved May 21, 1966, to take effect July 1, 1966, thus ending 59 years of statewide prohibition in the State of Mississippi. For the last 50 years the State Tax Commission has administered the enforcement, permitting, purchasing and distribution of all alcoholic beverages under this law.
- An act of the 2009 Legislature went into effect July 1, 2010 reorganizing the State Tax Commission. The reorganization placed all of the administrative functions of the agency known as the State Tax Commission into the Department of Revenue. Authority over the final administrative appeals was transferred to the independent Board of Tax Appeals.



Mississippi Sales Tax Five-Mill Brass 22m



Photographer: Hugh W. Shankle S. Congress St., Downtown Jackson, North Toward New Capitol Building 1959 Jackson, Mississippi (courtesy of MDAH)

Adrian Johnson has worked for our agency for 17 years. He is a Division Director over the Data Assembly Division: responsible for opening, prepping and batching mail for scanning; routing mail to tax areas; assigning correspondence cases; inputting returns that have been filed on old returns; researching tax information to identify taxpayers; and posting returns and payments to the correct periods. He is well versed in the processes that he is responsible for and has always been willing to take on new tasks in an effort to make the Data Processing Department more efficient. He identifies issues and offers solutions that are beneficial to the department as well as the agency. Adrian Johnson continues to prove his ability to take on the annual challenge of processing tax information as expediently as possible during our busiest tax season, income tax. Adrian coordinates the hands on training for additional employees each year to open and batch incoming mail from February through June. He is a true gentleman and exemplifies high standards of integrity, trust and respect for his coworkers.

Employees of the Year Adrian Johnson and Cheryl Brock



Pictured (I to r): Adrian Johnson, Branch Director; Commissioner Frierson; Cheryl Brock, Revenue Officer.

Adrian and Cheryl are true professionals and understand the concept of "ALL IN".

Cheryl Brock has also been with our Agency for 17 years and is currently serving as a Revenue Officer at the Clinton office. She is in charge of all out-of-state collection cases for the Agency. Her job is both challenging and time consuming due to the amount of work it takes to research the locations of these taxpayers and their correct contact information. We are inspired by her positive outlook and her tireless work ethic. Cheryl displays the ability and willingness to work with other Revenue Officers and other districts in order to complete the tasks at hand. She is ready and willing to assist coworkers in any way to provide maximum service within the collection department. Cheryl demonstrates high standards of integrity, trust, and respect for her coworkers and our taxpayers. Her patience and assistance is unparalleled especially taking into account the number of cases that she tackles on a daily basis. Regardless of how stressful Cheryl's day may be, she is always kind and understanding.

DOR Employees of the Month



Back Row: Meg Bartlett, Associate Commissioner; Todd McLemore, Division Director; Greg Watkins, Division Director; Mike McBrayer, Division Director; Adrian Johnson, Branch Director; Phillip Broome, Tax Auditor; Jan Craig, Associate Commissioner.

Front Row: Jamesina Reed, Tax Revenue Analyst; Patricia Grantham, Senior Legal Secretary; Glynis Johnson, Tax Revenue Analyst; Cheryl Brock, Revenue Officer; Yelena Zemtsova, Tax Revenue Analyst; Tamika Womack, Tax Revenue Analyst; Patricia Nelson, Tax Processor.

Not pictured: Georgia Johnson, Division Director; Darla Griffin, Bureau Director

DOR Employees Honored for Years of Service



Larry Allen
Thirty-Five Years Service

Pictured (l to r): Meg Bartlett, Associate Commissioner, Larry Allen, Deputy Office Director; Jan Craig, Associate Commissioner



Donna Hollingsworth
Thirty Years Service

Center: Donna Hollingsworth, Revenue Analyst

Not Pictured: Derrick Harris, Senior Tech Support; Johnnie McGee, Purchasing Chief; Dana Shipp, Division Director



Tonya Davis
Twenty-Five Years Service

Center: Tonya Davis, Division Director

Not Pictured: Robert Sims, Property Officer

DOR Employees Honored for Years of Service



Twenty Years Service

Back Row: Meg Bartlett, Associate Commissioner; Doyle Lilly, Tax Revenue Analyst; Jeoffrey Bynum, Chief Security Officer; Paul Thompson, Graphic Reproduction Specialist; Jan Craig Associate Commissioner.

Front Row: Katherine Greene, Tax Revenue Analyst; Geralline Wilkerson, Systems Manager; Lonia Key, Tax Revenue Analyst, Linda Wilks, Tax Revenue Analyst, LoAna Mc Lauren, Senior Programmer / Analyst.



Fifteen Years Service

Back Row: Meg Bartlett, Associate Commissioner; Jan Craig Associate Commissioner.

Front Row: Lakendra Moore, Branch Director; Kelvin Taylor, Tax Revenue Analyst; Christie McCleod, Revenue Officer; Robin Simon, Revenue Officer.

Not pictured: Sherrie Rawls, Tax Auditor; Jeremy Sullivan, Office Director; Sherry Blough, Tax Revenue Analyst; Sedrick Worthy, Warehouse Maintenance Tech.

Department of Revenue

Mission, Vision, Philosophy, and Goals

The Department of Revenue is guided by our vision, philosophy and goals. Our objective is to ensure that revenue is available to fund government programs. The Department's statutory responsibilities include the following requirements:

> Administer the Revenue Laws Administer the State's Motor Vehicle Registration and Title Laws Ensure Equalization of Property Values Administer Local Option Alcoholic Beverage Laws

The Mission of the Department of Revenue is to be the mechanism for the citizens of the State of Mississippi to fund their public services through the accurate collection of revenue, the efficient administration of revenue and licensing systems, and the fair and equitable enforcement of all Mississippi tax laws, rules and regulations.

The Mississippi Department of Revenue works to have each employee committed to accomplish the Mission with integrity; to instill public confidence in government; to continuously improve our performance; and to provide a positive and professional workplace for our taxpayers (customers) and each other.

The Department of Revenue is accountable to all in the collection of revenue according to the provisions of Mississippi law. We will not assess or collect any tax or fee that is not lawfully due. We strive to work with our taxpayers (customers) to achieve the highest level of voluntary compliance.

The Department of Revenue has four basic goals that connect our Mission to our Vision.

- Improve voluntary compliance with all Mississippi tax laws, rules and regulations.
- Make the DOR the most innovative, efficient agency in the state.
- Hire and sustain a skilled, professional, and motivated work force.
- Provide the highest level of quality service to the citizens of Mississippi.

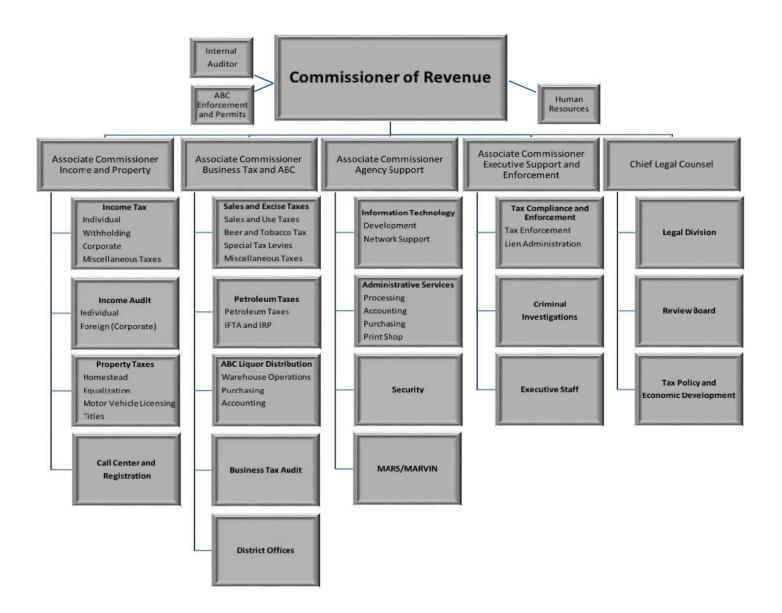
[&]quot;There is hereby created a Department of Revenue the head of which shall be the Commissioner of Revenue" MCA § 27-3-1

Agency Organization

The Commissioner of Revenue is the Executive Director of the Department. He is appointed by the Governor and confirmed by the Senate to serve a term of six years. Assisting the Commissioner includes the Associate Commissioner of Income and Property Tax, Associate Commissioner of Business Taxes and ABC, Associate Commissioner of Agency Support, Associate Commissioner for Executive Support and Enforcement, Chief Legal Counsel, Chief of ABC Enforcement, Human Resources Director, and the Internal Auditor.

The DOR accomplishes its mission through various programs focused on implementing tax laws, processing tax revenue, and providing services to state government and the general public. The agency is an interconnected organization dedicated to continuous improvement.

The following organization chart identifies the functional areas that complete the work of the agency:



Executive Staff

Meg Bartlett serves as the Associate Commissioner for Business Taxes and ABC. She is responsible for the direction of the Office of Business Taxes, Business and Transaction Tax Audit, Office of Alcoholic Beverage Control, and for oversight of the district offices located across the state.

Office of Business Tax administers Sales and Use Taxes, Beer and Tobacco, Special City and County Levies, Petroleum Taxes and similar taxes. The Office provides taxpayer service through performing error resolution and technical assistance functions. They are responsible for managing taxpayer accounts, developing forms and filing guidelines, and administering the International Fuel Tax Agreement (IFTA) and the International Registration Plan (IRP.)

Business and Transaction Tax Audit is performed by field personnel located in district offices across the state. District auditors perform most of their work inside Mississippi, but also examine business taxes for taxpayers whose records are located outside the state.

Alcoholic Beverage Control (ABC) is responsible for the ensuring of an orderly system for the convenient distribution of alcoholic beverages through the state controlled system. ABC includes warehouse shipping and receiving, accounts receivable and payable, inventory management, liquor order processing, and customer service.

Jan Craig, CPA, serves as the Associate Commissioner for Income and Property Tax and is responsible for the direction of the Office of Income Tax, the Office of Property Tax and Customer Service and Registration.

Office of Income Tax administers Individual Income, Withholding and Corporate and Franchise Taxes. The office provides tax-payer service through performing error resolution and technical assistance. They are responsible for managing taxpayer accounts, developing forms and filing guidelines, and issuing tax refunds.

Income Tax Audit is comprised of both Field Audit and Office Audit personnel. Field audit is performed outside Mississippi for Corporate and Franchise Taxes. Office audit includes examination and verification of Individual Income tax returns.

Property Tax ensures the fair and uniform property values for Mississippians. Property Tax Division is responsible for measuring county assessor performance for compliance and providing technical training. They administer the reimbursement to the counties for Homestead Exemption.

Motor Vehicle Licensing and Title Bureaus provide services used by nearly every citizen of the State. They are responsible for maintaining motor vehicle registration information, administering the motor vehicle network, and issuing titles.

Customer Service and Registration is responsible for providing customer assistance through the agency's Taxpayer Access Point (TAP) and responding to phone calls and written correspondence. Duties include answering general questions, assisting with registration and licensing of new businesses, and providing assistance with online services.

Charles Fairchild, performs internal audit functions by making financial and operational audits of DOR offices. He performs other investigations and reviews as needed, including evaluating and providing reasonable assurance that DOR systems are functioning as expected and enable the agency's objectives and goals to be met. He provides recommendations for improving the Department's operations with regard to developing more effective outcomes.

Rusty Hanna serves as Chief of ABC Enforcement and is responsible for the direction of ABC Permit and ABC Enforcement.

ABC Permit serves to receive and review applications for processing and the issuance of all ABC Liquor Permits and renewals.

ABC Enforcement serves to enforce the Local Option Alcoholic Beverage Control Laws, Prohibition Laws, and select Beer Laws. Enforcement includes a wide range of duties to ensure fair and equitable enforcement of laws and regulations on businesses that manufacture, import, distribute or sell alcoholic beverages. Other duties include; conducting criminal investigations, executing search warrants, arrests, and testifying in criminal and civil court. Criminal investigations entail undercover activities of the illicit manufacture, possession, transportation, and sale of alcoholic beverages. Also, enforcement routinely assists local, state and federal law enforcement agencies.

Executive Staff

Ashley May, Esq., serves as the Chief Legal Counsel for the Department. The Legal Division, Review Board, and Office of Tax Policy and Economic Development are under her direction.

Tax Policy and Economic Development develops administrative tax policy and rules for the DOR. The section is responsible for monitoring response of letter rulings and declaratory opinions. This unit is also responsible for oversight of tax incentive programs.

Review Board provides the first level of administrative review for taxpayer appeals on matters administered by the DOR. Its purpose is to resolve disputed tax matters in an informal and consistent manner by conducting hearings with taxpayers.

Legal Division provides legal guidance, support and representation to the Department of Revenue and Commissioner. They represent the agency in administrative hearings and court proceedings. The **Bankruptcy Section** is responsible for the administration of bankruptcy cases, claims, and payments for the Mississippi Department of Revenue.

Kathy Waterbury is the Associate Commissioner for Executive Support and Enforcement.

Executive Support: In this role, Kathy is the **Communications Director** and **Government Affairs Liaison** for the Department; representing the agency at the State Capitol during the legislative sessions and hearings. **Executive Support** tracks pending legislation and advises Executive Staff concerning legislative issues affecting the Department and coordinates the responses regarding constituent issues for legislative and other government officials.

Enforcement includes field personnel responsible for the collection of delinquent tax liabilities and the Criminal Investigations Section which investigates tax evasion, improper or fraudulent tax activity, and related issues.

Jennifer Wentworth serves as the Associate Commissioner for Agency Support. She is responsible for direction of the Office of Information Technology and the Office of Administrative Services.

Office of Information Technology serves and supports the technology foundation for the agency's functional units. Agency technology allows for timely, efficient and secure transfer of information to employees, taxpayers and other agencies. The Office provides application development and maintains various systems allowing DOR to meet the legislative mandates. They also provide technical services to the agency's end users, manage the agency network, and are responsible for oversight of DOR's technology infrastructure.

Office of Administrative Services provides support to the agency through return and payment processing, financial reporting and related support services for the agency. Accounting manages the agency budget, provides efficient and accurate distribution of tax funds, and provides financial reporting of tax collections and disbursements. Purchasing is responsible for procuring goods and services required by the DOR and coordinates building facility maintenance and security. Print Shop is responsible for records management, mail services, and printing agency forms and publications. Processing is responsible for opening, batching, scanning, imaging and processing tax returns and payments. They ensure a daily tax deposit of the funds received that day.

Lamar Wilson serves as Director of the Office of Human Resources. As Director, Lamar and his staff manage the entire employee life-cycle including recruiting, onboarding, the provision of benefits, training and development and career-long engagement.

The Office of Human Resources also provides strategic planning in the areas of staffing, succession planning and compensation. Human Resources at the DOR serves in a consultative role with management and leads the creation and communication of agency policy as it relates to our team of employees.



Mississippi Sales Tax One-Mill Aluminum 22mm

Receipts and Transfers Summary

General Fund Receipts	page 21
Transfers & Disbursements by Tax	page 22
Selected Special Fund Transfers	page 25





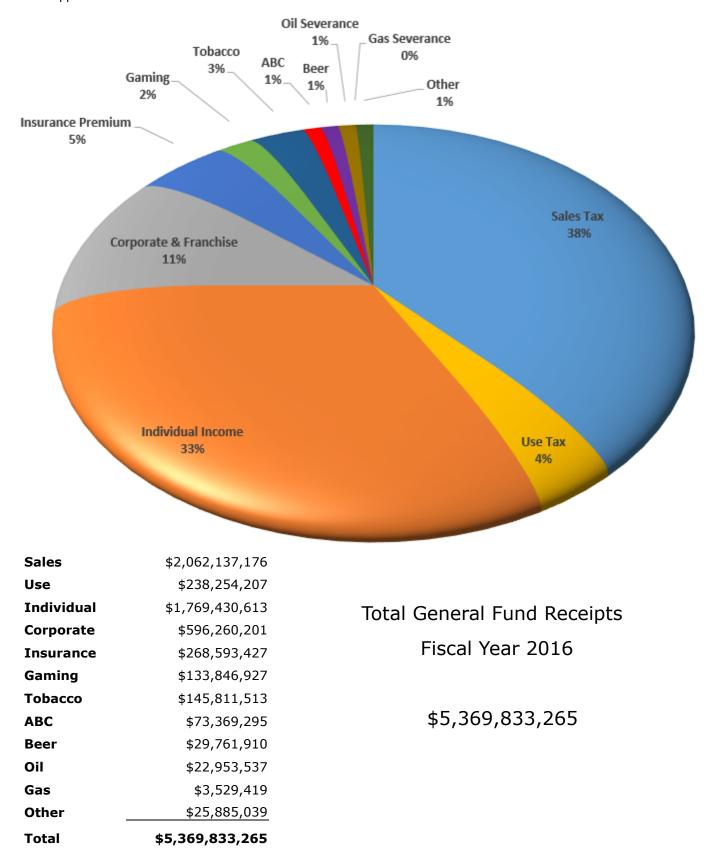
The Woolfolk State Office Building in Jackson, MS was built in 1949 and was the main office of the State Tax Commission until December 1, 1996. The building was renovated and restored from 1997-2001.

Photographer: Hugh W. Shankle Woolfolk State Office Building Exterior view. 1950's Jackson, Mississippi Hinds County

(courtesy of MDAH)

General Fund Receipts

Tax Revenues collected by the DOR provide support for state operations by funding programs and services that benefit all citizens of Mississippi. DOR collected 98% of the State's General Fund for Fiscal Year 2016.



[&]quot;All funds collected by the Commissioner of Revenue and by the Department of Revenue under the provisions of any law are designated as public funds of the State of Mississippi. All such funds shall be deposited in the State Treasury on the same day in which the funds are collected..." MCA § 27-3-57

Total Transfers and Distributions of Agency Collections

Тах Туре	Total Transfers	Transfers to General Fund	Transfers to Special Funds	Amounts to Spe	ecial Funds
Sales Tax	\$3,086,611,023	\$2,062,137,176	\$1,024,473,847	\$19,999,992 \$437,129,439 \$5,267,115 \$19,447,495 \$42,000,000 \$294,023,269 \$287,628 \$188,623,053 \$0 \$7,851,147 \$762,923 \$296,321 \$3,985,465 \$1,800,000 \$3,000,000	Public School Building Municipalities Motor Vehicle Rental Sales Tax Four-Lane Construction School Ad Valorem Education Enhancement Fund MS Fair Commission MV Ad Valorem Reduction MS Dept. of Agriculture Telecommunications Airport Parking Incentive Fund, MDA Incentive Fund -Tourism Job Training Grant, MDA State Aid Road Total Special Funds
Use Tax	\$310,971,952	\$238,254,207	\$72,717,745 -	\$39,260,362 \$4,000,000 \$29,457,382 \$72,717,745	MV Ad Valorem Reduction School Ad Valorem Education Enhancement Total Special Funds
Individual Income	\$2,174,352,488	\$1,769,430,613	\$404,921,875 -	\$22,426,961 \$4,981,409 \$4,879,281 \$62,225 \$793,629 \$371,778,371 \$404,921,875	Advantage Job Incentive Production Company Rebate MMEIA Rebate Fund SMART Business Incentive Withheld Tax Collection Fee Refund Account Total Special Funds
Corporate & Franchise	\$672,005,885	\$596,260,201	\$75,745,684	\$75,745,684	Refund Account
Insurance Premium	\$295,490,086	\$268,593,427	\$26,896,659 -	\$9,965,133 \$10,006,516 \$6,692,227 \$5,000 \$227,783 \$26,896,659	Municipalities Counties State Fire Academy Insurance Department Arson Reward City of Jackson Total Special Funds
Gaming Taxes	\$255,426,705	\$133,846,927	\$121,579,778 -	\$32,250,000 \$249,978 \$500,004 \$3,000,000 \$48,107,889 \$37,471,907 \$121,579,778	Highway Bond Sinking Fund Catfish Row Museum Construction Fund EE Bass Cultural Arts Center Fund Gulf Coast Aquarium Fund Gaming Licenses and Taxes (Municipalities) Gaming Licenses and Taxes (Counties) Total Special Funds
Tobacco Tax	\$145,811,513	\$145,811,513	\$0	\$0	
Beer & Light Wine	\$29,761,910	\$29,761,910	\$0	\$0	
Alcoholic Beverages	\$83,500,883	\$73,369,295	\$10,131,588 -	\$7,327,875 \$2,511,135 \$292,578 \$10,131,588	Department of Mental Health Municipalities Counties Total Special Funds
Oil Severance	\$32,055,408	\$22,953,537	\$9,101,871	\$9,101,871	Counties
Gas Severance	\$5,525,569	\$3,529,419	\$1,996,150	\$1,996,150	Counties
Sub Totals this page	\$7,091,513,422	\$5,343,948,225	\$1,747,565,196		

Total Transfers and Distributions of Agency Collections

Тах Туре	Total Transfers	Transfers to General Fund	Transfers to Special Funds	Amounts to Spe	cial Funds
Finance Privilege	\$11,047,117	\$11,047,117	\$0	\$0	
Privilege	\$130,927,325	\$9,388,719	\$121,538,605 -	\$54,996,539 \$15,910,873 \$26,895,324 \$11,092,445 \$388,619 \$524,592 \$114,585 \$438,452 \$2,495,436 \$3,082,434 \$5,599,306 \$121,538,605	Dept. of Transportation Four-Lane Highway Project Counties Trauma Care Fund MS Burn Care Fund New Capitol R & R DOR Special Tag Fees Mailing Fees License Plate Acquisition Apportioned Tags Distinctive License Tag Fee Total Special Funds
Estate	\$511,694	\$511,694	\$0	\$0	
Nuclear In Lieu	\$20,000,000	\$1,200,000	\$18,800,000	\$11,273,549 \$7,526,451 \$18,800,000	Counties Municipalities Total Special Funds
Petroleum	\$452,967,420	\$633,750 *	\$452,333,670	\$315,397,055 \$57,374,998 \$3,050,000 \$42,391,548 \$3,457,442 \$6,147,342 \$9,980,022 \$242,544 \$93,622 \$1,598,864 \$1,099,615 \$2,875,000 \$3,395 \$186,665 \$8,435,558 \$452,333,670	Dept. of Transportation State Aid Road Fund Dept. of Marine Resources Counties Road Protection Counties Sea Wall Coast Counties Department of Environmental Quality Fire Marshall Propane Education Fund Municipalities Aeronautics Commission Dept. of Wildlife Conservation DOR Collection Fee Railroad Revitalization Fund IFTA Total Special Funds
TVA In Lieu	\$13,866,101	\$2,264,070 *	\$11,602,032	\$5,997,047 \$2,694,289 \$2,910,696 \$11,602,032	Counties Municipalities School Districts Total Special Funds
Statewide Privilege	\$646,552	\$646,552 *	\$0	\$0	
Timber Severance	\$3,971,117	\$5,675 *	\$3,965,442 -	\$3,167,810 \$797,632 \$3,965,442	Timber Resources Counties Total Special Funds
Interest on Deposit	\$83	\$83 *	\$0	\$0	
Miscellaneous General Fund Fees	\$180,290	\$180,290 *	\$0	\$0	
Public Utility Regulatory Fund	\$8,355,735	\$7,088 *	\$8,348,646 -	\$5,884,233 \$2,464,413 \$8,348,646	Public Service Commission Regulation Fund Public Utilites Staff Regulation Fund Total Special Funds
Municipal Gas Utility Regulation	\$25,208	\$0 *	\$25,208	\$25,208	Municipal Gas Utility Regulation
Railroad Regulation	\$127,667	\$0 *	\$127,667	\$127,667	Railroad Regulation
Sub Totals this page	\$642,626,309	\$25,885,039	\$616,741,270		

Total Transfers and Distributions of Agency Collections

Тах Туре	Total Transfers	Transfers to General Fund	Transfers to Special Funds	Amounts to Spe	cial Funds
Casual Auto Sales	\$6,583,075	\$0	\$6,583,075	\$6,583,075	MV Ad Valorem Tax Reduction
Titles	\$10,364,116	\$0	\$10,364,116	\$10,364,116	DOR Collection Fee
ATV and Motorcycle Sales	\$1,429,280		\$1,429,280	\$1,429,280	Trauma Care Fund
Prepaid Wireless	\$6,821,606		\$6,821,606 -	\$6,685,174 \$136,432 \$6,821,606	CMRS Board DOR Collection Fee Total Special Funds
E911 Minimum Standards	\$1,446,322		\$1,446,322	\$1,446,322	E911 Minimum Standards Service Charge
Railcar In Lieu	\$6,715,726		\$6,715,726 —	\$6,513,927 \$201,799 \$6,715,726	Counties DOR Collection Fee Total Special Funds
City Utility Tax	\$615,745		\$615,745 _	\$584,959 \$30,786 \$615,745	Gross City Utility Tax DOR Collection Fee Total Special Funds
Special Levy	\$93,314,904		\$93,314,904	\$89,530,877 \$686,984 \$601,983 \$2,495,060 \$93,314,904	Cities / Counties / Local Gov. Project Occupancy Mississippi Telecommunication Facility DOR Collection Fee Total Special Funds
Non-Hazardous Waste Tax	\$4,211,383		\$4,211,383	\$4,211,383	Environmental Protection Trust
Hazardous Waste Tax	\$37,579		\$37,579 -	\$26,387 \$11,193 \$37,579	MS Department of Environmental Quality Counties Total Special Funds
Waste Tire	\$2,734,753		\$2,734,753 -	\$2,598,013 \$136,739 \$2,734,753	Environmental Protection Trust DOR Collection Fee Total Special Funds
Other Collections and Transfers					
	\$19,590,605 \$8,353 \$3,474,460 \$954,439 \$1,300		\$24,029,157 _	\$19,590,605 \$8,353 \$3,474,460 \$954,439 \$1,300	Refund of Tax Collections Collection Fees Warrant Fees Sales and Services, outside Mailing Fees
Sub Totals this page	\$158,303,645	\$0	\$158,303,645	\$24,029,157	Total Other Transfers
Sub Totals, page 22	\$7,091,513,422	\$5,343,948,225	\$1,747,565,196		
Sub Totals , page 23	\$642,626,309	\$25,885,039	\$616,741,270		
Total Transfers	\$7,892,443,376	\$5,369,833,265	\$2,522,610,111		

Notes:

- 1. Amounts denoted with an asterisk (*) are included as "miscellaneous" taxes on schedules A and B.
- 2. Finance Privilege Tax is also known as the Installment Loan Tax.
- 3. Amounts paid to the counties and cities are found in Sales Tax section of the Annual Report.

[&]quot;...The Commissioner of Revenue shall determine amounts due all municipalities, counties and such special funds as provided by law and shall certify to the State Treasurer at the end of each month the amount due each municipality, county or special fund..." MCA § 27-3-57

Selected Special Fund Transfers

Transfers made for Local Government Support		FY2016		FY2015			
Municipalities		112010		1 12013			
·							
Sales Tax		\$437,129,439		\$421,786,297			
Gaming Taxes and Permits		\$48,107,889		\$45,814,627			
Insurance Premium (fire protection)		\$9,965,133		\$8,103,981			
ABC Permits		\$2,511,135		\$2,545,555			
In Lieu Property Taxes		\$10,949,966		\$12,744,009			
City Special Levies		\$65,933,293		\$63,382,468			
City Utility Tax	_	\$584,959		\$558,471			
Total Transfers		\$575,181,815		\$554,935,409			
Counties							
Gaming Taxes and Permits		\$37,471,907		\$37,096,485			
Insurance Premium (fire protection)		\$10,006,516		\$8,103,982			
ABC Permits		\$292,578		\$308,985			
Oil Severance		\$9,101,871		\$16,242,652			
Gas Severance		\$1,996,150		\$2,830,274			
Timber Severance		\$797,632		\$753,769			
License Tags (big trucks)		\$26,895,324		\$26,880,682			
In Lieu Property Taxes		\$23,055,297		\$27,114,996			
MV Rental Sales Tax		\$5,267,115		\$6,942,350			
County Special Levies		\$24,284,568		\$22,373,072			
Hazardous Waste Tax	_	\$11,193		\$13,051			
Total Transfers		\$139,168,958		\$148,647,247			
Transfers Made to Support Transportation							
		FY2016		FY2015	source		
Dept. of Transportation		\$370,393,594		\$338,126,994	Motor Fuel Ta	ıx. Tag Fees	
Four Lane Highway Project		\$35,358,369		\$37,207,183	Tags, Sales Ta		
State Aid Road		\$60,374,998		\$57,081,933	Motor Fuel, Sa		
Road Construction Bond Sinking Fund		\$32,250,000		\$36,000,000	Gaming	ates rux	
Counties (designated road use)		\$51,996,332		\$41,265,933	Motor Fuel Ta	2941	
Municipalities (road use)		\$1,598,864		\$973,674	Motor Fuel Ta		
Total Transfers	-	\$551,972,156		\$510,655,717		cs	
Tours from the day to Constant Education							
Transfers Made to Support Education		FY2016		FY2015	source		
Public School Building Fund		\$19,999,992		\$19,999,992	Calaa T		
Schoold Ad Valorem Reduction Fund		\$46,000,000		\$46,000,000	Sales Tax		
Education Enhancement		\$323,480,651		\$316,474,195	Sales Tax, Use		
Department of Education (Support Teachers)		\$37,512		\$34,368	Sales Tax, Use		
TVA in Lieu Schools Allocation		\$2,910,696		\$5,114,881	Specialty Plat	ie .	
Total Transfers	-	\$392,428,851		\$387,623,436	Property Tax		
Total Transfers		7372,420,031		3307,023,430			
Transfers Made to Ad Valorem Reduction Fund	l (Vehicle Tag Cr	edit)					
	FY 2016	FY 2015	FY 2014	FY 2013	FY 2012	FY 2011	
Tax Transfers to Fund	\$234,466,490	\$220,983,679	\$214,407,060	\$201,730,962	\$182,987,716	\$166,776,171	source Sale, Use, Casual
							Auto Sales Taxes
Reimbursement Payments to Counties	\$230,500,892	\$225,716,739	\$203,011,465	\$197,816,190	\$178,984,271	\$136,530,785	
Tag Credit Percentage	6%	6.25%	6%	6%	5.75%	4.25%	<u>/</u>
. 25 0. 2410 1 01 00110050	3/0	3.23/0	0/0	3 /0	3.73/0	7.23/	-
Transfers from the Fund Made by Legislation			-\$17,000,000	-\$52,000,000			
			(May 2014)	(April 2013)			



Photographer: Winfred Moncrief Forrest County float. January 21, 1964, in downtown Jackson (Miss.). (courtesy of MDAH)

Sales Tax

Sales Tax Summary	page 29
Diversions/Transfers to Cities	page 30
Special Tax Collections	page 32
City Utility Tax	page 33
Motor Vehicle Rental Tax	page 33
Classification of Sales by Industry Groups	page 34
Sales and Tax by Industry and City	page 42
Sales and Tax by Industry and County	page 84



Photographer: Ralph Hargrove Fortification St. Ext. looking West. Nov. 2, 1964. Jackson, Mississippi Hinds County (courtesy of MDAH)



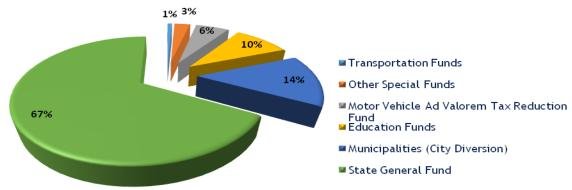
Mississippi Sales Tax One-Mill White Plastic 21mm

Sales Tax Supports the General Fund, Education, Municipalities, and Special Funds

All sales of tangible personal property in the State of Mississippi are subject to the regular retail trade rate of sales tax (7%) unless law exempts the item or provides a reduced rate of tax for an item. The tax is based on gross proceeds of sales or gross income, depending on the type of business. Additionally, many services are subject to sales tax. Installation labor is taxable when connected to the sale of tangible personal property.

Each month, the DOR distributes and transfers the sales tax collected during the prior month to various Treasury Funds. The State General Fund receives the largest portion; however, Sales Tax is also an important revenue source for Municipal Governments and for Education in our state. Money transferred to the Motor Vehicle Ad Valorem Reduction Fund is used to reimburse the counties for the credit on motor vehicle license plates annually provided to each vehicle owner.

Sales Tax Transfers	FY16	FY15	Change
General Fund	\$2,062,137,176.17	\$2,034,318,582.46	1.37%
Municipalities	\$437,129,439.35	\$421,786,296.82	3.64%
Education Enhancement Fund	\$294,023,269.05	\$288,934,455.57	1.76%
MV Ad Valorem Reduction	\$188,623,052.69	\$178,383,960.15	5.74%
School Ad Valorem	\$42,000,000.00	\$42,000,000.00	0.00%
Public School Building	\$19,999,992.00	\$19,999,992.00	0.00%
State Aid Road	\$3,000,000.00	\$3,000,000.00	0.00%
Motor Vehicle Rental Sales Tax	\$5,267,115.13	\$6,942,350.39	-24.13%
Four-Lane Construction	\$19,447,495.22	\$21,462,136.75	-9.39%
MS Fair Commission	\$287,627.96	\$681,765.56	-57.81%
MS Dept. of Agriculture	\$0.00	\$815,759.19	-100.00%
Airport Parking	\$762,923.34	\$753,903.98	1.20%
Telecommunications	\$7,851,147.04	\$7,650,113.45	2.63%
Incentive Fund, MDA	\$296,320.57	\$247,590.89	19.68%
Incentive Fund -Tourism	\$3,985,464.88	\$4,051,566.02	-1.63%
Job Training Grant, MDA	\$1,800,000.00	\$1,800,000.00	0.00%
Total Sales Tax Transfers	\$3,086,611,023.40	\$3,032,828,473.23	1.77%



[&]quot;There is hereby levied and assessed, and shall be collected, privilege taxes for the privilege of engaging or continuing in business or doing business within this state to be determined by the application of rates against gross proceeds of sales or gross income or values..." MCA § 27-65-13

Diversions To Cities from Sales Tax Collections FY 2016 Compared with FY 2015

City	EV2016	EV 2015	Change	City.	FV2016	EV 2015	Channa
City	FY2016	FY 2015	Change	City	FY2016	FY 2015	Change
Abbeville	\$61,493	\$64,047	-3.99%	Duncan	\$9,721	\$5,720	69.96%
Aberdeen	\$810,156	\$801,372	1.10%	Durant	\$348,393	\$317,919	9.59%
Ackerman	\$279,764	\$276,792	1.07%	East Mississippi CC	\$1,830	\$2,914	-37.19%
Alcorn State Univ.	\$14,910	\$12,454	19.72%	Ecru	\$284,118	\$178,092	59.53%
Algoma	\$30,039	\$28,759	4.45%	Eden	\$835	\$974	-14.25%
Alligator	\$6,168	\$6,891	-10.49%	Edwards	\$75,045	\$75,519	-0.63%
Amory	\$1,947,298	\$1,909,544	1.98%	Ellisville	\$925,865	\$1,144,909	-19.13%
Anguilla	\$31,661	\$31,898	-0.74%	Enterprise	\$73,427	\$62,082	18.27%
Arcola	\$17,958	\$19,403	-7.45%	Ethel	\$15,455	\$17,242	-10.37%
Artesia	\$10,562	\$11,784	-10.37%	Eupora	\$435,480	\$431,929	0.82%
Ashland	\$165,813	\$162,875	1.80%	Falcon	\$1,377	\$1,556	-11.46%
Baldwyn	\$536,268	\$524,861	2.17%	Falkner	\$65,337	\$63,226	3.34%
Bassfield	\$142,002	\$138,208	2.75%	Farmington	\$45,801	\$43,971	4.16%
Batesville	\$4,452,586	\$4,130,138	7.81%	Fayette	\$214,101	\$215,269	-0.54%
Bay Springs	\$682,039	\$653,333	4.39%	Flora	\$326,313	\$319,261	2.21%
Bay St. Louis	\$1,482,767	\$1,424,343	4.10%	Florence	\$889,291	\$844,910	5.25%
Beaumont	\$70,730	\$76,048	-6.99%	Flowood	\$11,664,054	\$10,965,658	6.37%
Beauregard	\$3,137	\$3,315	-5.36%	Forest	\$2,332,330	\$2,261,118	3.15%
Belmont	\$327,439	\$308,234	6.23%	French Camp	\$15,665	\$11,463	36.66%
Belzoni	\$486,678	\$498,159	-2.30%	Friars Point	\$23,916	\$24,979	-4.26%
Benoit	\$72,418	\$77,578	-6.65%	Fulton	\$1,552,610	\$1,496,900	3.72%
Bentonia	\$183,547	\$190,431	-3.61%	Gattman	\$1,700	\$2,405	-29.29%
Beulah	\$4,294	\$5,494	-21.85%	Gautier	\$2,251,205	\$2,120,181	6.18%
Big Creek	\$5,256	\$3,722	41.23%	Georgetown	\$42,979	\$41,619	3.27%
Biloxi	\$11,727,874	\$11,620,402	0.92%	Glen	\$25,341	\$23,679	7.02%
Blue Mountain	\$131,245	\$122,685	6.98%	Glendora	\$5,739	\$5,519	3.99%
Blue Springs	\$29,979	\$31,584	-5.08%	Gloster	\$152,273	\$156,733	-2.85%
Bolton	\$128,081	\$130,815	-2.09%	Golden	\$60,698	\$59,967	1.22%
Booneville	\$1,878,849	\$1,840,302	2.09%	Goodman	\$39,631	\$39,176	1.16%
Boyle	\$164,826	\$180,842	-8.86%	Greenville	\$6,509,394	\$6,325,025	2.91%
Brandon	\$5,437,560	\$5,102,300	6.57%	Greenwood	\$4,462,796	\$4,435,784	0.61%
Braxton	\$16,084	\$16,897	-4.81%	Grenada	\$4,332,004	\$4,267,067	1.52%
Brookhaven	\$5,715,601	\$5,567,994	2.65%	Gulfport	\$20,838,851	\$20,237,885	2.97%
Brooksville	\$129,022	\$118,021	9.32%	Gunnison	\$10,409	\$9,373	11.06%
Bruce	\$520,092	\$503,917	3.21%	Guntown	\$203,574	\$181,906	11.91%
Bude	\$135,833	\$141,163	-3.78%	Hatley	\$4,326	\$5,217	-17.08%
Burnsville	\$174,570	\$152,602	14.40%	Hattiesburg	\$22,524,300	\$22,097,270	1.93%
Byhalia	\$757,131	\$780,587	-3.00%	Hazlehurst	\$1,346,101	\$1,338,803	0.55%
Byram	\$2,222,249	\$1,794,609	23.83%	Heidelberg	\$242,620	\$297,034	-18.32%
Caledonia	\$170,530	\$156,280	9.12%	Hernando	\$3,236,552	\$3,032,603	6.73%
Calhoun City	\$324,346	\$320,252	1.28%	Hickory	\$63,111	\$70,447	-10.41%
Canton	\$2,906,526	\$2,873,289	1.16%	Hickory Flat	\$66,948	\$62,962	6.33%
Carrollton	\$82,101	\$77,260	6.27%	Hinds CC	\$8,227	\$8,518	-3.42%
Carthage	\$1,716,718	\$1,617,091	6.16%	Hollandale	\$171,464	\$173,619	-1.24%
Cary	\$13,202	\$13,341	-1.04%	Holly Springs	\$1,363,752	\$1,298,045	5.06%
Centreville	\$233,795	\$233,175	0.27%	Horn Lake	\$4,323,872	\$4,041,358	6.99%
Charleston	\$343,218	\$356,379	-3.69%	Houlka	\$93,851	\$98,109	-4.34%
Chunky	\$8,294	\$8,398	-1.23%	Houston	\$1,065,002	\$1,008,146	5.64%
Clarksdale	\$2,675,600	\$2,819,088	-5.09%	Indianola	\$1,984,019	\$1,940,298	2.25%
Cleveland	\$3,683,483	\$3,517,534	4.72%	Inverness	\$62,964	\$65,945	-4.52%
Clinton	\$4,747,664	\$4,602,714	3.15%	Isola	\$32,688	\$34,869	-6.25%
Coahoma	\$7,700	\$7,071	8.90%	Itta Bena	\$142,164	\$145,019	-1.97%
Coahoma CC	\$3,374	\$3,147	7.22%	luka	\$835,042	\$778,200	7.30%
Coffeeville	\$127,730	\$118,641	7.66%	Jackson	\$32,221,307	\$31,571,391	2.06%
Coldwater	\$227,049	\$219,733	3.33%	Jonestown	\$35,051	\$36,680	-4.44%
Collins	\$1,574,349	\$1,452,381	8.40%	Jumpertown	\$6,729	\$7,189	-6.40%
Columbia	\$3,193,290	\$3,405,774	-6.24%	Kilmichael	\$71,409	\$70,423	1.40%
Columbus	\$10,140,187	\$9,173,576	10.54%	Kosciusko	\$2,074,147	\$2,038,770	1.74%
Como	\$159,349	\$158,890	0.29%	Kossuth	\$41,217	\$38,536	6.96%
Corinth	\$6,318,625	\$6,159,446	2.58%	Lake	\$77,550	\$75,327	2.95%
Courtland	\$20,441	\$18,570	10.07%	Lambert	\$22,511	\$20,927	7.57%
Crawford	\$17,146	\$15,530	10.41%	Laurel	\$8,757,906	\$9,779,442	-10.45%
Crenshaw	\$69,969	\$58,355	19.90%	Leakesville	\$317,375	\$322,371	-1.55%
Crosby	\$10,601	\$27,857	-61.95%	Learned	\$7,233	\$7,347	-1.55%
Crowder	\$23,359	\$22,492	3.85%	Leland	\$503,171	\$521,176	-3.45%
Cruger	\$5,176	\$5,741	-9.84%	Lena	\$21,065	\$21,534	-2.18%
Crystal Springs	\$736,785	\$705,757	4.40%	Lexington	\$425,638	\$455,720	-6.60%
D'Iberville	\$7,264,589	\$6,337,357	14.63%	Liberty	\$262,824	\$255,754	2.76%
D'Lo	\$32,739	\$49,267	-33.55%	Long Beach	\$1,365,280	\$1,381,499	-1.17%
Decatur	\$148,668	\$159,107	-6.56%	Louin	\$30,357	\$29,321	3.53%
DeKalb	\$222,419	\$234,606	-5.19%	Louise	\$16,842	\$14,822	13.63%
Derma	\$110,708	\$82,115	34.82%	Louisville	\$1,960,689	\$1,996,087	-1.77%
Diamondhead	\$556,574	\$510,302	9.07%	Lucedale	\$2,192,148	\$2,238,677	-2.08%
Doddsville	\$8,951	\$10,682	-16.20%	Lula	\$34,572	\$36,789	-6.03%
Drew	\$118,580	\$118,601	-0.02%	Lumberton	\$168,268	\$174,770	-3.72%
Duck Hill	\$47,902	\$47,638	0.55%	Lyon	\$24,849	\$26,772	-7.18%
Dumas	\$17,741	\$14,609	21.44%	Maben	\$94,094	\$89,810	4.77%
	, ,	,,	• •	-	,	,	

[&]quot;...18-1/2% of the total sales tax revenue collected during the preceding month...shall be allocated...to the municipality..." MCA §27-65-75

Diversions To Cities from Sales Tax Collections FY 2016 Compared with FY 2015

				ections FY 2016 (-		
City	FY2016	FY 2015	Change	City	FY2016	FY 2015	Change
Macon	\$615,397	\$622,633	-1.16%	Ripley	\$1,327,239	\$1,284,149	3.36%
Madison	\$7,201,793	\$6,314,731	14.05%	Rolling Fork	\$377,258	\$402,195	-6.20%
Magee	\$2,125,216	\$2,092,883	1.54%	Rosedale	\$123,399	\$119,861	2.95%
Magnolia	\$403,476	\$393,180	2.62%	Roxie	\$19,213	\$18,772	2.35%
Mantachie	\$243,618	\$238,957	1.95%	Ruleville	\$231,799	\$239,373	-3.16%
Mantee	\$33,605	\$33,746	-0.42%	Sallis	\$20,758	\$24,244	-14.38%
Marietta	\$53,213	\$55,049	-3.34%	Saltillo	\$1,054,162	\$792,486	33.02%
Marion	\$221,727	\$217,646	1.88%	Sandersville	\$194,619	\$1,079,303	-81.97%
Marks	\$236,862	\$238,266	-0.59%	Sardis	\$341,447	\$330,846	3.20%
Mathiston	\$183,334	\$186,879	-1.90%	Satartia	\$4,305	\$1,913	125.01%
Mayersville	\$11,727	\$9,890	18.58%	Schlater	\$11,031	\$11,239	-1.85%
McComb	\$5,707,204	\$5,660,276	0.83%	Scooba	\$84,988	\$73,749	15.24%
McCool	\$19,501	\$15,396	26.67%	Sebastopol	\$202,179	\$198,670	1.77%
McLain	\$64,576	\$69,633	-7.26%	Seminary	\$159,063	\$153,374	3.71%
Meadville	\$144,242	\$144,966	-0.50%	Senatobia	\$2,264,142	\$2,185,626	3.59%
Mendenhall	\$638,141	\$629,524	1.37%	Shannon	\$144,089	\$145,759	-1.15%
Meridian	\$14,715,938	\$14,929,074	-1.43%	Shaw	\$96,938	\$81,453	19.01%
Merigold	\$85,017	\$85,693	-0.79%	Shelby	\$113,306	\$116,978	-3.14%
Metcalfe	\$13,306	\$14,876	-10.56%	Sherman	\$358,485	\$172,718	107.55%
MS Gulf Coast CC	\$5,332	\$6,149	-13.29%	Shubuta	\$45,941	\$47,434	-3.15%
MS State University	\$441,701	\$445,765	-0.91%	Shuqualak	\$25,266	\$26,145	-3.36%
MS Valley State Univ.	\$7,706	\$10,309	-25.26%	Sidon	\$7,534	\$8,961	-15.92%
Mize	\$106,416	\$198,322	-46.34%	Silver City	\$5,597	\$5,694	-1.70%
Monticello	\$518,754	\$477,897	8.55%	Silver Creek	\$34,891	\$35,307	-1.18%
Montrose	\$4,849	\$5,711	-15.10%	Slate Springs	\$3,093	\$4,660	-33.63%
Moorhead	\$103,499	\$99,619	3.89%	Sledge	\$19,405	\$20,063	-3.28%
Morgan City	\$6,783	\$6,732	0.76%	Smithville	\$75,810	\$74,353	1.96%
Morton	\$500,396	\$503,541	-0.62%	Snow Lake Shores	\$4,248	\$5,352	-20.64%
Moss Point	\$1,845,613	\$1,851,277	-0.31%	Soso	\$155,904	\$157,542	-1.04%
Mound Bayou	\$49,939	\$56,797	-12.07%	Southaven	\$14,517,998	\$13,596,065	6.78%
Mt. Olive	\$117,270	\$113,818	3.03%	Southwest MS CC	\$902	\$991	-8.95%
Myrtle	\$57,836	\$56,355	2.63%	Starkville	\$6,805,249	\$6,350,826	7.16%
Natchez	\$5,527,678	\$5,791,854	-4.56%	State Line	\$131,775	\$133,693	-1.43%
Nettleton	\$374,433	\$326,512	14.68%	Stonewall	\$71,888	\$77,269	-6.96%
New Albany	\$3,250,301	\$3,053,953	6.43%	Sturgis	\$36,381	\$34,761	4.66%
New Augusta	\$164,055	\$162,493	0.96%	Summit	\$439,934	\$413,838	6.31%
New Hebron	\$89,581	\$92,391	-3.04%	Sumner	\$42,762	\$44,026	-2.87%
Newton	\$1,004,467	\$1,032,925	-2.76%	Sumrall	\$478,822	\$486,832	-1.65%
No. Carrollton	\$40,319	\$41,075	-1.84%	Sunflower	\$32,351	\$28,787	12.38%
Noxapater	\$96,967	\$102,704	-5.59%	Sylvarena	\$3,423	\$3,600	-4.91%
Oakland	\$77,421	\$75,257	2.88%	Taylor	\$19,394	\$19,409	-0.08%
Ocean Springs	\$4,942,521	\$4,880,922	1.26%	Taylorsville	\$335,977	\$317,393	5.86%
Okolona	\$296,745	\$297,374	-0.21%	Tchula	\$88,624	\$86,127	2.90%
Olive Branch	\$9,505,815	\$8,865,565	7.22%	Terry	\$332,918	\$292,738	13.73%
Osyka	\$63,309	\$65,465	-3.29%	Thaxton	\$42,474	\$45,119	-5.86%
Oxford	\$8,763,162	\$7,801,589	12.33%	Tishomingo	\$124,487	\$118,509	5.04%
Pace	\$6,770	\$7,196	-5.91%	Toccopola	\$3,260	\$3,638	-10.39%
Pachuta	\$22,537	\$23,587	-4.45%	Tremont	\$16,466	\$18,774	-12.30%
Paden	\$2,097	\$1,079	94.31%	Tunica	\$484,900	\$532,200	-8.89%
Pascagoula	\$5,352,434	\$5,484,265	-2.40%	Tupelo	\$19,888,976	\$18,618,999	6.82%
Pass Christian	\$1,272,422	\$1,184,104	7.46%	Tutwiler	\$52,132	\$54,979	-5.18%
Paulding	\$2,381	\$2,015	18.16%	Tylertown	\$671,056	\$661,107	1.50%
Pearl	\$10,000,254	\$9,692,917	3.17%	Union	\$398,952	\$357,188	11.69%
Pelahatchie	\$374,186	\$377,614	-0.91%	Univ. of Mississippi	\$384,566	\$384,249	0.08%
Petal	\$2,519,822	\$2,430,107	3.69%	Utica	\$108,461	\$125,999	-13.92%
Philadelphia	\$4,401,552	\$4,221,400	4.27%	Vaiden	\$120,668	\$122,111	-1.18%
Picayune	\$4,628,843	\$4,532,432	2.13%	Vardaman	\$123,745	\$124,166	-0.34%
Pickens	\$81,922	\$87,858	-6.76%	Verona	\$233,917	\$221,200	5.75%
Pittsboro	\$15,180	\$6,189	145.27%	Vicksburg	\$7,997,532	\$7,782,828	2.76%
Plantersville	\$56,608	\$50,351	12.43%	Walls	\$93,941	\$80,360	16.90%
Polkville	\$4,662	\$3,455	34.93%	Walnut	\$271,571	\$231,485	17.32%
Pontotoc	\$2,465,518	\$2,353,702	4.75%	Walnut Grove	\$67,777	\$75,356	-10.06%
Pope	\$38,167	\$30,723	24.23%	Walthall	\$21,468	\$20,151	6.54%
Poplarville	\$800,303	\$684,389	16.94%	Water Valley	\$526,702	\$493,489	6.73%
Port Gibson	\$238,471	\$237,131	0.57%	Waveland	\$2,343,665	\$2,293,834	2.17%
Potts Camp	\$87,745	\$90,701	-3.26%	Waynesboro	\$2,106,321	\$2,205,647	-4.50%
Prentiss	\$450,554	\$425,243	5.95%	Webb	\$87,573	\$91,219	-4.00%
Puckett	\$110,470	\$94,066	17.44%	Weir	\$22,697	\$28,821	-21.25%
Purvis	\$845,095	\$793,569	6.49%	Wesson	\$161,344	\$144,346	11.78%
Quitman	\$548,691	\$574,704	-4.53%	West	\$17,250	\$17,926	-3.77%
Raleigh	\$199,004	\$210,488	-5.46%	West Point	\$2,470,669	\$2,386,782	3.51%
Raymond	\$229,647	\$263,248	-12.76%	Wiggins	\$1,877,645	\$1,794,823	4.61%
Renova	\$28,560	\$28,841	-0.98%	Winona	\$1,048,553	\$1,040,617	0.76%
Richland	\$5,601,032	\$5,162,400	8.50%	Winstonville	\$3,353	\$4,476	-25.08%
Richton	\$3,601,032	\$333,565	3.50%	Woodland	\$59,561	\$55,027	8.24%
Ridgeland	\$15,279,606	\$12,778,125	19.58%	Woodville	\$374,538	\$374,692	-0.04%
Rienzi	\$13,279,606	\$54,260	5.57%	Yazoo City	\$1,730,642	\$1,734,841	-0.04%
MCHZI	231,203	,∠0U	J.J1/0	1 azoo City	⊋1,73U,U4Z	۱,1,7,041	U.44/0
				Totals	\$437,129,439	\$421,820,901	3.63%
				10000	¥ 157, 127,737	7 12 1,020,701	3.03/0

Transfer to Cities and Counties from Special Tax Collections

Most Special Taxes are imposed on the gross receipts of hotels, motels, restaurants and/or bars within certain cities or counties; however, the cities of Jackson and Tupelo impose a tax on retail sales and services subject to the general rate of state sales tax with certain exceptions. Revenues are dedicated to certain purposes as authorized by the enacting legislation and the tax rates vary by location. All special taxes are in addition to the regular Sales Tax. More information about these taxes can be found by visiting our website.

City or County	FY 2016	FY 2015	Change	City or County	FY 2016	FY 2015	Change
Aberdeen Special Tax	\$87,309	\$75,860	15.09%	Magee Special Tax	\$252,938	\$226,542	11.65%
Adams County Convention	\$1,324,394	\$1,285,163	3.05%	McComb Special Tax	\$241,487	\$319,735	-24.47%
Baldwyn Special Tax	\$143,129	\$139,334	2.72%	Montgomery County Coliseum & Tourism	\$44,176	\$41,485	6.49%
Batesville Tourism and Economic Dev.	\$1,261,327	\$1,168,527	7.94%	Moss Point Special Tax	\$274,050	\$299,299	-8.44%
Bay Springs Special Tax	\$3,613	\$3,477	3.90%	MS Gulf Coast Convention & Visitors Bur.	\$3,526,787	\$2,958,154	19.22%
Brandon Special Tax	\$1,038,406	\$941,986	10.24%	Natchez Special Tax (occupancy)	\$398,736	\$381,763	4.45%
Brookhaven Special Tax	\$97,696	\$65,185	49.87%	New Albany Special Tax	\$737,480	\$684,091	7.80%
Byhalia Tourism, Parks & Recreation	\$14,357	\$15,841	-9.37%	Newton Special Tax (occupancy)	\$9,159	\$9,385	-2.41%
Canton Tourist & Convention	\$627,100	\$631,675	-0.72%	Ocean Springs Tax	\$1,251,096	\$1,184,836	5.59%
Cleveland Special Tax	\$816,095	\$753,381	8.32%	Oxford Stadium Tax	\$2,740,911	\$2,501,351	9.58%
Clinton Special Tax	\$156,433	\$131,790	18.70%	Oxford Tourism	\$380,864	\$284,370	33.93%
Coahoma County Special Tax	\$411,880	\$406,272	1.38%	Pascagoula Special Tax	\$165,458	\$161,752	2.29%
Columbus Tourism	\$2,100,207	\$1,911,667	9.86%	Pearl Special Tax	\$739,847	\$765,794	-3.39%
Como Special Tax	\$64,899	\$0		Philadelphia Tourism	\$98,526	\$114,281	-13.79%
Como Special Tax (Occupancy)	\$620	\$1,232,189		Picayune Special Tax	\$476,877	\$451,982	5.51%
Corinth Tourism	\$1,333,600	\$1,232,189	8.23%	Pontotoc Special Tax	\$411,433	\$371,394	10.78%
Desoto County Special Tax	\$7,953,744	\$7,222,048	10.13%	Rankin County Special Tax	\$1,011,558	\$924,051	9.47%
Florence Special Tax	\$314,671	\$264,758	18.85%	Richland Special Tax	\$395,819	\$399,650	-0.96%
Flowood Special Tax	\$2,597,436	\$2,227,054	16.63%	Ridgeland Special Tax	\$1,648,677	\$1,596,481	3.27%
Fulton Special Tax	\$57,521	\$57,219	0.53%	Ripley Special Tax	\$288,977	\$273,399	5.70%
Greenwood Tourism Commission	\$431,243	\$435,692	-1.02%	Sardis Special Tax	\$104,559	\$96,508	8.34%
Grenada Tourism	\$451,300	\$530,811	-14.98%	Senatobia Special Tax	\$454,860	\$326,635	39.26%
Hancock County Special Tax	\$131,263	\$123,638	6.17%	Southaven Special Tax	\$1,820,175	\$2,289,555	-20.50%
Harrison County Coliseum-Convention Ctr	\$3,912,755	\$3,615,918	8.21%	Starkville Tourism and Convention Tax	\$1,929,884	\$1,796,550	7.42%
Hattiesburg Special Tax	\$5,518,388	\$5,368,167	2.80%	Starkville-Oktibbeha Tourism	\$241,536	\$325,883	-25.88%
Hernando Tourism	\$34,041	\$18,207	86.96%	Stone County Special Tax	\$415,780	\$380,332	9.32%
Holly Springs Tourism	\$339,054	\$300,028	13.01%	Tishomingo County Promotion Tax	\$58,081	\$23,181	150.55%
Horn Lake Special Tax	\$690	\$5,351	-87.11%	Tunica County Special Tax	\$1,718,090	\$1,734,207	-0.93%
Horn Lake Special Tax (occupancy)	\$278,469	\$284,970	-2.28%	Tupelo Convention & Tourism Promotion	\$4,218,980	\$3,951,456	6.77%
Indianola Tourism Commission	\$416,056	\$382,798	8.69%	Tupelo Water Facilities	\$3,425,356	\$3,175,960	7.85%
Jackson (city) Convention Center	\$4,628,536	\$4,582,933	1.00%	Vicksburg Special Tax	\$564,637	\$517,562	9.10%
Jackson (city) Infrastructure	\$14,420,772	\$13,948,56	3.39%	Warren County Tourism	\$1,200,513	\$1,137,676	5.52%
Jackson (city) Tourism	\$3,598,262	\$3,549,076	1.39%	Washington County Board of Sup.	\$218,331	\$223,780	-2.43%
Kosciusko Tourist Promotion	\$30,017	\$33,238	-9.69%	Washington County Tourist Promotion	\$711,087	\$678,089	4.87%
Lauderdale County Tourism	\$789,571	\$777,264	1.58%	West Point Special Tax	\$262,668	\$255,641	2.75%
Laurel Special Tax	\$1,487,825	\$1,513,296	-1.68%	West Point-Clay County Special Tax	\$260,650	\$254,568	2.39%
Louisville Special Tax	\$49,235	\$45,880	7.31%	Yazoo County Special Tax	\$470,113	\$458,114	2.62%
Lowndes County Special Tax	\$125,795	\$129,131	-2.58%				
				Total Special Tax Transfers	\$90,217,861	\$85,753,877	5.21%

City Utility Tax Payments

City	Amount	City	Amount	City	Amount
Abbeville	\$862	Hattiesburg	\$8,747	Picayune	\$27,353
Biloxi	\$84,361	Hollandale	\$4,357	Puckett	\$557
Centreville	\$625	Lake	\$756	Richton	\$2,808
Clinton	\$36,328	Laurel	\$51,304	Ridgeland	\$14,758
Coffeeville	\$1,766	Liberty	\$420	Shelby	\$2,325
Coldwater	\$3,299	McComb	\$30,065	Starkville	\$44,908
Columbus	\$68,802	Natchez	\$44,100	Sunflower	\$684
Ellisville	\$7,106	New Augusta	\$32	Tupelo	\$20,333
Forest	\$15,626	Newton	\$10,387	Waynesboro	\$14,179
Grenada	32,906	Oxford	\$55,206	Total Payments	\$584,959

[&]quot;... there is hereby levied upon... all telephone or communication utilities as defined by Section 77-3-1 ... an additional tax of two per cent of the gross amount of revenue made and collected on local business from customers within the corporate limits of any municipality..." MCA § 21-33-203

Motor Vehicle Rental Tax Diversions

Coun	ty Amount	County	Amount	County	Amount
Adams	\$73,407	Holmes	*	Pearl River	\$52,263
Alcorn	\$78,330	Itawamba	\$0	Perry	\$0
Attala	*	Jackson	\$141,205	Pike	\$59,742
Benton	\$0	Jones	\$93,540	Pontotoc	\$0
Bolivar	\$35,295	Lafayette	\$120,789	Prentiss	*
Chickasaw	*	Lamar	\$108,724	Quitman	*
Choctaw	*	Lauderdale	\$217,096	Rankin	\$1,259,673
Clarke	\$0	Lawrence	\$0	Scott	\$0
Clay	\$0	Leake	\$0	Simpson	\$0
Coahoma	\$24,004	Lee	\$228,431	Stone	*
Copiah	\$0	Leflore	\$39,674	Sunflower	*
Covington	*	Lincoln	\$57,647	Tate	\$31,553
Desoto	\$311,476	Lowndes	\$178,857	Tippah	*
Forrest	\$190,807	Madison	\$194,734	Tishomingo	\$0
Franklin	\$0	Marion	\$0	Tunica	*
George	*	Marshall	\$0	Union	\$0
Greene	\$0	Monroe	*	Warren	\$89,945
Grenada	\$43,627	Neshoba	\$51,873	Washington	\$67,911
Hancock	*	Newton	*	Wayne	\$0
Harrison	\$875,468	Oktibbeha	\$106,295	Wilkinson	\$0
Hinds	\$498,274	Panola	*	Winston	\$14,530
				Yazoo *	
T	All Other Payments he amounts paid to counties wher orgether in order to protect the co	Total Payments All Other Payments Total Payments	\$5,245,172 \$21,943 \$5,267,115		

[&]quot;...In addition to the sales tax ... levied upon ...the business of renting motor vehicles under rental agreements with a term of not more than thirty (30) continuous days each, a tax at the rate of six percent (6%) of the gross proceeds ...derived from the rental of motor vehicles..." MCA § 27-65-231

Sales and Tax by Industry Group

Industry Type	Number of Taxpayers	Gross Tax Collections	Gross Sales Reported
Agriculture, Forestry, Fishing, and Hunting			
Aquaculture	5	14,790	211,284
Cattle Ranching and Farming	13	15,311	218,725
Fishing	4	4,107	58,665
Fruit and Tree Nut Farming	5	2,364	33,765
Greenhouse, Nursery, and Floriculture Production	49	146,805	2,097,220
Hunting and Trapping	11	13,022	186,036
Logging	11	64,335	919,074
Oilseed and Grain Farming	22	45,698	652,822
Other Animal Production	13	16,009	228,701
Other Crop Farming	37	86,182	1,429,729
Support Activities for Animal Production	9	5,902	84,311
Support Activities for Crop Production	33	442,334	8,558,958
Support Activities for Forestry	11	123,659	1,766,552
Vegetable and Melon Farming	10	11,768	168,113
Total Agriculture, Forestry, Fishing, and Hunting	233	\$992,285	\$16,613,954
Mining, Quarrying, and Oil and Gas Extraction			
Metal Ore Mining	5	3,812	54,464
Nonmetallic Mineral Mining and Quarrying	153	2,377,483	39,468,436
Oil and Gas Extraction	46	1,174,394	21,015,459
Support Activities for Mining	509	7,522,030	109,730,161
Total Mining, Quarrying, and Oil and Gas Extraction	713	\$11,077,719	\$170,268,520
Utilities			
Electric Power Generation, Transmission and Distribution	100	62,457,221	966,790,354
Natural Gas Distribution	58	4,702,000	92,359,063
Water, Sewage and Other Systems	608	5,764,377	88,058,805
Total Utilities	766	\$72,923,598	\$1,147,208,222
Construction			
Building Equipment Contractors	3,266	36,434,373	619,143,573
Building Finishing Contractors	345	4,699,026	80,612,084
Foundation, Structure, and Building Exterior Contractors	653	5,560,536	104,764,884
Highway, Street, and Bridge Construction	179	20,936,742	589,676,105
Land Subdivision	9	580,339	12,356,070
Nonresidential Building Construction	2,201	80,252,267	2,263,401,265
Other Heavy and Civil Engineering Construction	1,822	19,379,673	516,499,255
Other Specialty Trade Contractors	1,333	12,677,567	248,055,490
Residential Building Construction	448	7,336,733	190,217,602
Utility System Construction	272	13,793,272	369,443,466
Total Construction	10,528	\$201,650,529	\$4,994,169,794

Sales and Tax by Industry Group

	Number of	Gross Tax	Gross Sales
Industry Type	Taxpayers	Collections	Reported
Manufacturing			
Aerospace Product and Parts Manufacturing	9	205,354	2,933,622
Agriculture, Construction, and Mining Machinery Manufacturing	72	1,363,003	63,346,009
Animal Food Manufacturing	9	8,193	117,047
Animal Slaughtering and Processing	36	248,504	3,550,060
Apparel Accessories and Other Apparel Manufacturing	25	24,153	345,039
Architectural and Structural Metals Manufacturing	404	4,456,764	63,893,863
Audio and Video Equipment Manufacturing	13	114,461	1,635,159
Bakeries and Tortilla Manufacturing	207	1,330,749	19,010,706
Basic Chemical Manufacturing	30	1,272,525	18,627,828
Beverage Manufacturing	76	670,672	9,297,064
Boiler, Tank, and Shipping Container Manufacturing	26	24,932	356,175
Cement and Concrete Product Manufacturing	120	5,294,761	75,646,625
Clay Product and Refractory Manufacturing	34	829,186	11,845,517
Coating, Engraving, Heat Treating, and Allied Activities	18	34,006	652,279
Commercial and Service Industry Machinery Manufacturing	32	240,973	3,442,477
Communications Equipment Manufacturing	30	314,943	4,499,180
Computer and Peripheral Equipment Manufacturing	33	548,713	7,838,757
Converted Paper Product Manufacturing	27	212,545	3,036,356
Cut and Sew Apparel Manufacturing	83	127,398	1,829,268
Cutlery and Hand Tool Manufacturing	13	17,086	244,080
Dairy Product Manufacturing	31	359,742	5,139,169
Electric Lighting Equipment Manufacturing	15	57,719	824,563
Electrical Equipment Manufacturing	15	279,879	18,653,420
Engine, Turbine, and Power Transmission Equipment Manufacturing	8	26,672	849,340
Fabric Mills	16	1,919	27,416
Forging and Stamping	7	13,238	189,119
Fruit and Vegetable Preserving and Specialty Food Manufacturing	16	10,377	148,246
Glass and Glass Product Manufacturing	11	25,907	370,096
Hardware Manufacturing	5	10,898	155,680
Household and Institutional Furniture and Kitchen Cabinet Manufacturing	104	1,090,526	15,578,936
Household Appliance Manufacturing	10	37,104	530,062
Industrial Machinery Manufacturing	41	1,048,506	64,370,679
Iron and Steel Mills and Ferroalloy Manufacturing	9	270,164	3,859,488
Machine Shops; Turned Product; and Screw, Nut, and Bolt Manufacturing	77	593,344	8,478,192
Manufacturing and Reproducing Magnetic and Optical Media	6	181,494	2,592,772
Medical Equipment and Supplies Manufacturing	129	985,972	14,085,316
Metalworking Machinery Manufacturing	28	148,115	6,306,092
Motor Vehicle Body and Trailer Manufacturing	19	374,807	5,787,648
Motor Vehicle Manufacturing	11 31	143,001	2,042,871
Motor Vehicle Parts Manufacturing	47	94,222 174,268	1,346,035 2,618,783
Navigational, Measuring, Electro Medical, and Control Instruments Manufacturing Nonferrous Metal (except Aluminum) Production and Processing	4	3,592	51,316
Office Furniture (including Fixtures) Manufacturing	36	190,400	2,719,997
Other Chemical Product and Preparation Manufacturing	33	162,978	2,328,259
Other Electrical Equipment and Component Manufacturing	23	306,093	4,422,409
Other Fabricated Metal Product Manufacturing Other Fabricated Metal Product Manufacturing	176	402,503	5,793,515
Other Food Manufacturing	72	214,188	3,059,833
Other Furniture Related Product Manufacturing	9	134,539	1,921,985
Other General Purpose Machinery Manufacturing	81	658,317	10,866,894
Other Leather and Allied Product Manufacturing	9	5,732	81,879
Other Miscellaneous Manufacturing	502	4,649,116	77,402,612
Other Miscettaneous Manufaceturing Other Nonmetallic Mineral Product Manufacturing	139	1,907,631	27,251,867
Other Textile Product Mills	37	80,086	1,144,089
Other Transportation Equipment Manufacturing	5	47,064	674,207
Street Transportation Equipment Manufacturing	J	17,00	07-1,207

Sales and Tax by Industry Group

Industry Type	Number of Taxpayers	Gross Tax Collections	Gross Sales Reported
Manufacturing, continued			
Other Wood Product Manufacturing	173	1,091,871	15,598,155
Paint, Coating, and Adhesive Manufacturing	71	34,791	497,015
Pesticide, Fertilizer, and Other Agricultural Chemical Manufacturing	8	10,007	142,953
Petroleum and Coal Products Manufacturing	65	367,273	5,493,932
Pharmaceutical and Medicine Manufacturing	21	690,041	9,857,725
Plastics Product Manufacturing	55	233,331	3,333,304
Printing and Related Support Activities	651	5,022,481	71,849,097
Pulp, Paper, and Paperboard Mills	8	0	0
Resin, Synthetic Rubber, and Artificial Synthetic Fibers and Filaments Manufacturing	39	47,000	671,425
Rubber Product Manufacturing	33	2,851,025	40,973,501
Sawmills and Wood Preservation	76	465,876	7,799,702
Seafood Product Preparation and Packaging	13	44,216	631,659
Semiconductor and Other Electronic Component Manufacturing	17	112,266	1,603,794
Ship and Boat Building	94	1,596,990	22,814,144
Soap, Cleaning Compound, and Toilet Preparation Manufacturing	32	820,250	11,717,863
Spring and Wire Product Manufacturing	11	109,138	1,561,514
Steel Product Manufacturing from Purchased Steel	9	155,555	2,222,216
Sugar and Confectionery Product Manufacturing	8	25,581	365,439
Textile and Fabric Finishing and Fabric Coating Mills	17	24,052	343,599
Textile Furnishings Mills	19	358,684	5,124,060
Tobacco Manufacturing	20	6,476	92,519
Veneer, Plywood, and Engineered Wood Product Manufacturing	11	70,652	1,010,202
Ventilation, Heating, Air-Conditioning, and Commercial Refrigeration Equipment Mfg	53	487,057	9,550,407
Total Manufacturing	4,563	\$46,653,647	\$797,074,118
Retail Trade			
Automobile Dealers	3,160	228,682,786	4,580,904,022
Automotive Parts, Accessories, and Tire Stores	1,407	53,494,243	780,208,482
Beer, Wine, and Liquor Stores	801	30,868,688	440,981,261
Book Stores and News Dealers	69	418,669	5,980,984
Building Material and Supplies Dealers	1,780	159,062,204	2,278,964,271
Clothing Stores	3,094	67,589,039	965,864,822
Department Stores	622	390,620,479	5,580,632,252
·	813	10,715,983	159,690,455
Direct Selling Establishments Electronic Shopping and Mail-Order Houses			, ,
•	306	1,340,934	20,278,567
Electronics and Appliance Stores	1,583	66,590,520 5,566,324	953,038,345
Florists	728	, ,	79,529,711
Furniture Stores	1,028	38,906,514	557,987,727
Gasoline Stations	1,600	59,956,747	857,513,161
Grocery Stores	3,271	249,371,061	3,562,981,682
Health and Personal Care Stores	1,319	38,541,238	550,603,480
Home Furnishings Stores	238	4,458,474	63,692,484
Jewelry, Luggage, and Leather Goods Stores	406	9,295,077	132,786,816
Lawn and Garden Equipment and Supplies Stores	536	11,710,476	189,141,382
Office Supplies, Stationery, and Gift Stores	1,727	23,526,360	336,557,564
Other General Merchandise Stores	1,347	104,725,786	1,498,562,297
Other Miscellaneous Store Retailers	8,903	106,349,474	1,603,459,689
Other Motor Vehicle Dealers	674	18,171,796	296,228,516
Shoe Stores	298	15,005,965	214,370,935
Specialty Food Stores	987	17,333,497	247,625,912
Sporting Goods, Hobby, and Musical Instrument Stores	1,077	32,789,844	468,931,080
Used Merchandise Stores	1,297	7,777,558	111,139,908
Vending Machine Operators	234	3,492,060	45,077,721
Total Retail Trade	39,305	\$1,756,361,799	\$26,582,733,525

Inc Wholesale Tra	dustry Type	Number of Taxpayers	Gross Tax Collections	Gross Sales Reported
	ricultural supplies merchant wholesalers	7	63,386	937,797
	parel, Piece Goods, and Notions Merchant Wholesalers	56	447,126	6,410,326
•	er, Wine, and Distilled Alcoholic Beverage Merchant Wholesalers	37	36,814,825	525,926,068
	verage Merchant Wholesalers	26	24,953,169	356,215,535
	siness-to-Business Electronic Markets, and Agents and Brokers	6	40,927	584,673
	nemical and Allied Products Merchant Wholesalers	76	1,625,280	23,617,692
Cis	garette and Tobacco Product Merchant Wholesalers	15	11,055	157,931
Co	Imputer and Communications Equipment and Supplies Merchant Wholesalers	16	111,938	1,653,107
Co	instruction, Forestry, Mining, Industrial Machinery, Equipment Supplies Merchant	157	4,250,850	61,004,235
Dri	ugs and Druggists' Sundries Merchant Wholesalers	38	347,049	4,957,842
Ele	ectrical, Plumbing, Heating, Air-Conditioning Equipment and Supplies Merchant	641	12,598,580	185,894,570
Fa	rm Product Merchant Wholesalers	7	6,693	95,608
Fa	rm Product Raw Material Merchant Wholesalers	16	7,955	155,279
Far	rm, Lawn and Garden Machinery and Equipment Merchant Wholesalers	227	19,356,269	399,729,042
For	od Merchant Wholesalers	40	273,739	3,911,369
Fur	rniture and Home Furnishing Merchant Wholesalers	94	785,208	11,217,253
Gre	ocery and Related Product Merchant Wholesalers	180	3,503,598	50,108,755
Ha	ardware, and Plumbing and Heating Equipment and Supplies Merchant Wholesalers	114	1,967,305	28,108,600
Но	ome entertainment equipment and household appliance merchant wholesalers	5	8,297	118,528
Но	ome Furnishings Merchant Wholesalers	27	105,864	1,512,337
Но	busehold Appliances and Electrical and Electronic Goods Merchant Wholesalers	366	6,872,956	116,157,616
Lu	mber and Other Construction Materials Merchant Wholesalers	115	2,486,497	35,588,405
Lu	mber, Millwork, Hardware and Other Building Supplies Merchant Wholesalers	117	3,189,455	46,425,040
Ма	achinery, Equipment, and Supplies Merchant Wholesalers	953	26,389,437	558,170,364
Me	etal and Mineral (except Petroleum) Merchant Wholesalers	32	540,189	7,786,540
Me	etal service centres	2	23,916	419,459
Mis	scellaneous Durable Goods Merchant Wholesalers	532	4,291,017	61,977,067
	scellaneous Nondurable Goods Merchant Wholesalers	328	2,973,347	43,595,675
	otor Vehicle and Motor Vehicle Parts and Supplies Merchant Wholesalers	2,450	13,552,649	381,918,224
	otor Vehicle Merchant Wholesalers	120	3,697,556	61,238,285
	ew Motor Vehicle Parts and Accessories Merchant Wholesalers	26	168,207	2,432,427
	her Machinery, Equipment and Supplies Merchant Wholesalers	157	1,524,682	25,087,324
	her Miscellaneous Merchant Wholesalers	13	13,431	191,878
	per and Paper Product Merchant Wholesalers	28	208,376	2,976,799
	per, Paper Product and Disposable Plastic Product Merchant Wholesalers	40	1,381,991	19,871,275
	rsonal goods merchant wholesalers	11	18,737	267,667
	troleum and Petroleum Products Merchant Wholesalers	7	241	3,441
	troleum and Petroleum Products Merchant Wholesalers	277	3,147,437	48,531,063
	narmaceuticals, Toiletries, Cosmetics and Sundries Merchant Wholesalers	27	63,788	911,252
	ofessional and Commercial Equipment and Supplies Merchant Wholesalers ecyclable Material Merchant Wholesalers	1,617 11	33,352,013 6,099	477,284,385 87,136
	extile, Clothing and Footwear Merchant Wholesalers	32	153,468	2,192,400
	ed Motor Vehicle Parts and Accessories Merchant Wholesalers	9	66,569	967,800
	holesale Electronic Markets and Agents and Brokers	83	1,112,014	21,304,235
	otal Wholesale Trade	9,138	\$212,513,186	\$3,577,702,305
Real Estate an	nd Rental and Leasing			
	tivities Related to Real Estate	95	2,887,285	42,201,834
	itomotive Equipment Rental and Leasing	540	4,800,977	69,448,901
	ommercial and Industrial Machinery and Equipment Rental and Leasing	365	19,582,411	325,252,036
	onsumer Goods Rental	956	32,629,514	471,619,332
	eneral Rental Centers	74	842,188	12,049,161
	ssors of Nonfinancial Intangible Assets (except Copyrighted Works)	4	20,245	289,218
	ssors of Real Estate	312	1,683,487	24,053,951
	fices of Real Estate Agents and Brokers	26	83,818	1,205,429
	otal Real Estate and Rental and Leasing issippi Department of Revenue Annual Report Fiscal Year 2016	2,372	\$62,529,926	\$946,119,862 37

Sales and Tax by ind	lusti y Gi oup		
	Number of	Gross Tax	Gross Sales
Industry Type	Taxpayers	Collections	Reported
Information	Тапраўста	0000	
	45	0.024.462	427 502 227
Cable and Other Subscription Programming	45	8,931,463	127,592,327
Data Processing, Hosting, and Related Services	59	735,659	10,512,943
Motion Picture and Video Industries	64	5,367,614	76,680,200
Newspaper, Periodical, Book, and Directory Publishers	91	533,586	7,622,662
Other Information Services	28	116,194	1,659,911
Other Telecommunications	186	1,610,807	23,011,532
Radio and Television Broadcasting	6	682	9,749
Satellite Telecommunications	14	16,250	232,138
Software Publishers	79	749,752	10,710,736
		•	
Sound Recording Industries	18	2,398	34,251
Wired Telecommunications Carriers	298	121,359,161	1,733,704,064
Wireless Telecommunications Carriers (except Satellite)	143	49,344,532	704,922,356
	1,031	\$188,768,096	\$2,696,692,869
Professional, Scientific, and Technical Services			
Accounting, Tax Preparation, Bookkeeping, and Payroll Services	53	367,300	5,935,539
Advertising, Public Relations, and Related Services	133	1,180,049	16,857,844
Architectural, Engineering, and Related Services	150	551,838	7,923,281
Computer Systems Design and Related Services	388	5,775,237	82,694,598
. ,			
Legal Services	8	9,121	130,294
Management, Scientific, and Technical Consulting Services	128	680,044	9,798,525
Other Professional, Scientific, and Technical Services	543	2,129,840	30,429,766
Scientific Research and Development Services	44	1,891,853	27,026,473
Specialized Design Services	250	717,960	10,256,570
Total Professional, Scientific, and Technical Services	1,697	\$13,303,241	\$191,052,889
Management of Companies and Enterprises			
Management of Companies and Enterprises	14	12,489	186,122
		,	,
Total Management of Companies and Enterprises	14	\$12,489	\$186,122
Administrative, Support, Waste Management and Remediation Services			
Business Support Services	118	2,926,628	41,841,835
• • • • • • • • • • • • • • • • • • • •			
Employment Services	10	5,597	79,960
Facilities Support Services	29	1,811,580	25,891,562
Investigation and Security Services	337	8,248,238	117,881,926
Office Administrative Services	24	441,074	6,301,057
Other Support Services	60	231,211	3,424,678
Remediation and Other Waste Management Services	84	364,556	5,207,945
Services to Buildings and Dwellings	1,119	12,908,672	185,293,465
Travel Arrangement and Reservation Services	11	138,725	1,981,780
_			
Waste Collection	18	176,050	2,514,999
Waste Treatment and Disposal	14	53,078	758,258
Total Administrative Company Wester Hannesman Demodistics Comises	4.024	£27.20F.408	£204 477 44E
Total Administrative, Support, Waste Management, Remediation Services	1,824	\$27,305,408	\$391,177,465
Educational Services			
Business Schools and Computer and Management Training	22	0	0
Colleges, Universities, and Professional Schools	67	1,043	14,906
Educational Support Services	20	0	0
Elementary and Secondary Schools	38	0	0
	27	0	0
Junior Colleges			_
Other Schools and Instruction	87	4,021	57,448
Technical and Trade Schools	6	0	0
Tatal Educational Cont	A.=	A= 0.1=	A :
Total Educational Services	267	\$5,065	\$72,354

Industry Time	Number of	Gross Tax	Gross Sales
Industry Type Health Care and Social Assistance	Taxpayers	Collections	Reported
Child Day Care Services	12	0	0
Community Food and Housing, and Emergency and Other Relief Services	18	0	0
General Medical and Surgical Hospitals	38	54,917	784,524
Home Health Care Services	53	0	704,324
Individual and Family Services	33	0	0
Medical and Diagnostic Laboratories	19	114,466	1,635,230
Nursing Care Facilities (Skilled Nursing Facilities)	20	0	1,033,230
Offices of Dentists	15	0	0
Offices of Other Health Practitioners	385	7,410	105,851
Offices of Physicians	105	26,957	385,098
•	103	20,937	363,098
Other Ambulatory Health Care Services	10	0	0
Outpatient Care Centers	8		
Residential Intellectual / Developmental Disability, Mental Health, Substance Abuse Facilities		0	0
Vocational Rehabilitation Services	19	0	0
Total Health Care and Social Assistance	745	\$203,749	\$2,910,703
Arts, Entertainment, and Recreation			
Amusement Parks and Arcades	155	1,026,606	14,665,796
Gambling Industries	26	2,292,966	32,756,653
Independent Artists, Writers, and Performers	158	46,061	658,015
Museums, Historical Sites, and Similar Institutions	72	160,234	2,289,055
Other Amusement and Recreation Industries	541	4,855,387	69,362,676
Performing Arts Companies	46	25,465	363,791
Promoters of Performing Arts, Sports, and Similar Events	801	53,261	760,870
Spectator Sports	47	155,416	2,220,230
Total Arts, Entertainment, and Recreation	1,846	\$8,615,396	\$123,077,085
Accommodation and Food Services			
Drinking Places (Alcoholic Beverages)	889	3,451,999	49,317,113
Restaurants and Other Eating Places	7,701	283,378,812	4,048,619,226
RV (Recreational Vehicle) Parks and Recreational Camps	39	269,625	3,851,790
Special Food Services	404	1,605,829	22,940,410
Traveler Accommodation	1,240	66,118,261	944,711,377
Total Accommodation and Food Services	10,273	\$354,824,526	\$5,069,439,916
Other Services Automotive Repair and Maintenance	3,586	81,732,639	1,171,626,636
Business, Professional, Labor, Political, and Similar Organizations	96	304,458	4,450,743
Civic and Social Organizations	71	0	4,430,743
Commercial / Industrial Machinery, Equipment (except Automotive and Electronic) Repair / Maintenance	276	3,604,035	64,844,947
Death Care Services	58	39,605	565,779
	369	•	92,157,542
Dry-cleaning and Laundry Services		6,395,714	, ,
Electronic and Precision Equipment Repair and Maintenance	309	1,906,882	28,531,314
Grant Making and Giving Services	19	486	6,949
Other Personal Services	220 907	1,712,944	24,470,923
Personal and Household Goods Repair and Maintenance		6,075,077	96,455,883
Personal Care Services	456 7	452,315	6,461,641
Private Households		0	0
Religious Organizations Social Advocacy Organizations	72 17	0 2,236	0 149,084
Total Other Services (except Public Administration)	6,463	\$102,226,391	\$1,489,721,441
Mississippi Department of Revenue Appual Report Fiscal Year 2016			39

	Number of	Gross Tax	Gross Sales
Industry Type	Taxpayers	Collections	Reported
Public Administration	Tuxpuyers	Concentions	Reported
Administration of Air and Water Resource and Solid Waste Management Programs	32	0	0
Administration of Economic Programs	43	723,250	11,619,787
Administration of Human Resource Programs	4	0	0
Executive, Legislative, and Other General Government Support	45	199,426	3,169,205
Justice, Public Order, and Safety Activities	17	467	31,150
Municipal Protective Services	6	251,145	4,054,095
Other Local, Municipal and Regional Public Administration	66	2,437,988	38,906,168
Total Public Administration	213	\$3,612,275	\$57,780,405
Finance and Insurance			
Activities Related to Credit Intermediation	27	348,032	4,971,885
Agencies, Brokerages, and Other Insurance Related Activities	43	113,648	1,623,549
Depository Credit Intermediation	28	760,421	11,226,309
Insurance Carriers	15	66,738	953,396
Monetary Authorities-Central Bank	41	468,044	6,715,851
Non-depository Credit Intermediation	195	1,930,688	27,846,943
Other Financial Investment Activities	15	58,929	841,838
Other Investment Pools and Funds	10	9,136	199,539
Total Finance and Insurance	374	\$3,755,637	\$54,379,310
Transportation and Warehousing			
Freight Transportation Arrangement	5	24,104	344,338
General Freight Trucking	69	519,783	7,425,465
Inland Water Transportation	5	0	0
Local Messengers and Local Delivery	5	2,114	30,200
Nonscheduled Air Transportation	12	11,852	169,320
Other Pipeline Transportation	5	3,242	46,314
Other Support Activities for Transportation	10	59,951	1,439,871
Other Transit and Ground Passenger Transportation	10	145,579	2,705,460
Pipeline Transportation of Natural Gas	6	0	0
Rail Transportation	8	136,191	1,948,775
Scenic and Sightseeing Transportation, Land	4	272	3,881
Scheduled Air Transportation	9	14,685	472,481
Specialized Freight Trucking	44	421,624	6,023,195
Support Activities for Air Transportation	30	93,121	1,337,415
Support Activities for Rail Transportation	8	45,744	766,451
Support Activities for Road Transportation	99	369,032	5,293,031
Support Activities for Water Transportation	6	77,378	1,105,399
Taxi and Limousine Service	9	5,255	75,069
Warehousing and Storage	97	1,042,601	14,938,932
Total Transportation and Warehousing	441	\$2,972,526	\$44,125,597
	N		
	Number of	Gross Tax	Gross Sales
	Taxpayers	Collections	Reported
TOTAL	92,806	\$3,070,307,489	\$48,352,506,454
Total of industry groups having less than four taxpayers*	83	\$308,097	\$4,401,386
GRAND TOTAL	92,889	\$3,070,615,586	\$48,356,907,840

 $^{^*}$ Industry groups with less than four taxpayers are not published in order to protect confidentiality of taxpayer information.



Mississippi Sales Tax Five-Mill Blue Plastic 21mm

		Agriculture,	Mining,							
	Total for	Forestry, Fishing,	Quarrying,	Utilities	Construction	Manufacturing	Wholesale Trade	Retail Trade	Transportation &	Information
	City	and Hunting	Oil & Gas Extraction			• • • • • •			Warehousing	
Abbeville										
Number of Taxpayers	8							6		
Gross Tax	297,580							202,905		
Gross Sales	4,251,142							2,898,636		
Aberdeen										
Number of Taxpayers	189				13	7	5	93		
Gross Tax	4,131,456				101,736	67,112	96,812	2,843,016		
Gross Sales	60,448,139				1,453,378	965,254	1,528,944	41,505,356		
Ackerman										
Number of Taxpayers	69							34		
Gross Tax	1,433,940							929,064		
Gross Sales	21,028,779							13,627,920		
Alcorn State University										
Number of Taxpayers	4									
Gross Tax	79,242									
Gross Sales	1,132,033									
	1, 132,033									
Algoma	_									
Number of Taxpayers	130 100									
Gross Tax	139,100									
Gross Sales	1,987,435									
Alligator										
Number of Taxpayers	4									
Gross Tax	32,471									
Gross Sales	464,794									
Amory										
Number of Taxpayers	297				16	23	14	143		
Gross Tax	10,779,298				82,883	127,564	92,237	8,110,093		393,36
Gross Sales	162,321,235				1,184,047	1,884,615	1,344,798	123,205,524		5,619,42
Anguilla										
Number of Taxpayers	14							7		
Gross Tax	141,828							87,093		
Gross Sales	2,038,543							1,244,310		
Arcola										
Number of Taxpayers	14									
Gross Tax	89,177									
Gross Sales	1,289,487									
Artesia										
Number of Taxpayers	11									
Gross Tax	55,732									
Gross Sales	815,093									
Ashland										
Number of Taxpayers	34							26		
Gross Tax	803,998							676,782		
Gross Sales	11,487,263							9,668,318		
Baldwyn	, -0., 200							3,000,010		
Number of Taxpayers	150					8		100		
Gross Tax										
	2,909,736					16,610		1,852,161		
Gross Sales	43,552,692					242,768		27,783,902		
Bassfield										
Number of Taxpayers	37							22		
Gross Tax	740,673							554,556		
Gross Sales	10,667,683							7,926,079		
Batesville										
Number of Taxpayers	443				29	16	28	250		
Gross Tax	25,116,721				250,504	287,372	2,163,746	17,366,346		
Gross Sales	378,476,050				3,578,634	4,110,156	32,134,194	266,228,094		
Bay Springs										
Number of Taxpayers	106					5		52		
Gross Tax	3,689,750					60,608		2,747,869		
GIUSS TAX										

					Arto	Hoalth Care 9		Administrative Come	Management -	Professional	Pool Fotots	
	Public	ner	Oth	Accommodations	Arts, Entertainment,	Health Care & Social	Educational	Administrative Support, Waste Management,	Management of Companies &	Professional, Scientific, &	Real Estate, Rental &	Finance &
	Administration		Servi	& Food Services		Assistance		& Remediation Services	Enterprises	Technical Services	Leasing	Insurance
Abbevi												
Number of Taxpayers												
Gross Tax												
Gross Sales												
Aberdee												
Number of Taxpayers	1	21		38								
Gross Tax	8	162,468		488,822								
Gross Sales	2	336,692	2,3	6,983,166								
Ackerma												
Number of Taxpayers	8	8		13		4						
Gross Tax	6	80,086		183,742		4,353						
Gross Sales	6	171,506	1,	2,624,888		62,186						
Alcorn State Universi												
Number of Taxpayers												
Gross Tax												
Gross Sales												
Algon												
Number of Taxpayers												
Gross Tax												
Gross Sales												
Alligat												
Number of Taxpayers												
Gross Tax												
Gross Sales												
Amo												
Number of Taxpayers		15		40	4	13					10	
Gross Tax		225,831		1,255,773	22,167	0					83,892	
Gross Sales	2	226,162	3,2	17,939,609	316,677	0				136,485	1,198,454	
Angui												
Number of Taxpayers												
Gross Tax												
Gross Sales												
Arco												
Number of Taxpayers				4								
Gross Tax				390								
Gross Sales				5,572								
Artes												
Number of Taxpayers				4								
Gross Tax				1,050								
Gross Sales				14,997								
Ashlar												
Number of Taxpayers												
Gross Tax												
Gross Sales												
Baldw	4											
Number of Taxpayers		11		17								
Gross Tax		143,495		464,367								
Gross Sales	0	051,356	2,0	6,633,810								
Bassfie				_								
Number of Taxpayers				5								
Gross Tax				55,216								
Gross Sales				788,805								
Batesvi	_											
Number of Taxpayers		32		56	7			6			6	
Gross Tax		605,518		2,771,676	645			25,916			238,743	
Gross Sales	4	650,254	8,6	39,595,375	9,209			370,231		190,603	3,410,617	
Bay Spring												
Number of Taxpayers		9		14				6				
Gross Tax	2	119,552		319,808				46,001				
Gross Sales	3	722,008	1,7	4,568,682				657,163				

		Agriculture,	Mining,							
	Total for	Forestry, Fishing,	Quarrying,	Utilities	Construction	Manufacturing	Wholesale Trade	Retail Trade	Transportation &	Information
	City	and Hunting	Oil & Gas Extraction						Warehousing	
Bay St. Louis										
Number of Taxpayers	464				27	16	16	156		
Gross Tax	7,857,802				211,327	70,622	34,491	3,370,564		
Gross Sales	113,350,164				3,019,730	1,008,890	492,727	49,202,346		
Beaumont										
Number of Taxpayers	18							14		
Gross Tax	387,058							283,831		
Gross Sales	5,530,120							4,055,440		
Beauregard										
Number of Taxpayers										
Gross Tax										
Gross Sales										
Belmont										
Number of Taxpayers	79					6	4	51		
Gross Tax	1,744,427					9,357	57,336	1,274,856		
Gross Sales	25,239,436					295,862				
Belzoni						•	• "			
Number of Taxpayers	100				4		6	55		
Gross Tax	2,219,979				45,540		129,108			
Gross Sales	35,687,380				650,570		4,518,764			
Benoit	00,007,000				000,070	·	1,010,101	21,000,100		
Number of Taxpayers	8									
Gross Tax Gross Sales	139,142									
	2,383,932									
Bentonia	25									
Number of Taxpayers	25				4			14		
Gross Tax	876,403				411,169			340,578		
Gross Sales	12,600,259				5,873,841			4,941,354		
Beulah										
Number of Taxpayers										
Gross Tax										
Gross Sales										
Big Creek										
Number of Taxpayers										
Gross Tax										
Gross Sales										
Biloxi										
Number of Taxpayers	1,337				84		79			
Gross Tax	63,075,691				580,500	655,446	1,181,381	31,216,924	10,516	2,771,26
Gross Sales	914,104,429				8,292,864	9,650,009	20,418,508	454,799,009	150,233	39,589,46
Blue Mountain										
Number of Taxpayers	22							15		
Gross Tax	658,689							558,887		
Gross Sales	9,595,053							8,133,225		
Blue Springs										
Number of Taxpayers	7									
Gross Tax	146,646									
Gross Sales	2,116,447									
Bolton										
Number of Taxpayers	32						4	11		
Gross Tax	690,336						143,262	276,649		
Gross Sales	12,109,059						4,272,619	3,952,123		
Booneville										
Number of Taxpayers	331				14	16	12	194		
Gross Tax	9,697,772				183,716	130,915	36,239	6,555,027		
Gross Sales	140,564,714				2,624,511			95,220,316		
Boyle										
Number of Taxpayers	41				4		7	17		
Gross Tax	934,888				47,503		253,778			
Gross Sales	21,848,729				678,611		11,446,460			
	,0,. 20	I.			3.0,011		,0, .00			

	Deel E. C.	Dunfan 1		Administrative Successive				<u> </u>			
Finance &	Real Estate, Rental &	Professional, Scientific, &	Management of Companies &	Administrative Support Waste Management,	Educational	Health Care & Social	Arts,	Accommodations	Other	Public	
Insurance &	Leasing	Technical Services	Enterprises	& Remediation Services		Assistance		& Food Services	Services	Administration	
insurance	Leasing	recimical dervices	Litterprises	& Remediation Service.	3 Gervices	Assistance	& Necreation	a i ood dervices	Jei vices	Administration	Bay St. Louis
	21	6			5 6	;	77	87	35	5	Number of Taxpayers
	122,204			10,49			49,142		218,018		Gross Tax
	1,745,765			149,86		,	702,028		3,114,540		Gross Sales
											Beaumont
											Number of Taxpayers
											Gross Tax
											Gross Sales
											Beauregard
											Number of Taxpayers
											Gross Tax
											Gross Sales
											Belmon
								12		4	Number of Taxpayers
								225,922	14,60	7	Gross Tax
								3,227,450	208,67	7	Gross Sales
											Belzoni
								17		4	Number of Taxpayers
								198,078	7,950	0	Gross Tax
								2,829,688	131,90	1	Gross Sales
											Benoit
											Number of Taxpayers
											Gross Tax
											Gross Sales
											Bentonia
											Number of Taxpayers
											Gross Tax
											Gross Sales
											Beulah
											Number of Taxpayers
											Gross Tax
											Gross Sales
											Big Creek
											Number of Taxpayers
											Gross Tax
											Gross Sales
											Biloxi
5	57	21		1	8 4	11	8 122	241	9	1 4	Number of Taxpayers
8,542	1,120,350	53,076		122,02	2 (5,11	1 1,577,157	19,778,307	1,232,80	5 189,826	Gross Tax
122,022	16,004,994	758,222		1,743,16	6 0	73,00	8 22,530,809	282,547,238	17,633,683	3 2,711,803	Gross Sales
											Blue Mountain
									4		Number of Taxpayers
									2,599		Gross Tax
									37,13	3	Gross Sales
											Blue Springs
											Number of Taxpayers
											Gross Tax
											Gross Sales
											Bolton
								5			Number of Taxpayers
								14,173			Gross Tax
								202,471			Gross Sales
										_	Booneville
	5							51	23		Number of Taxpayers
	34,318							1,300,193	638,64		Gross Tax
	490,260							18,574,192	9,173,30	7	Gross Sales
											Boyle
										5	Number of Taxpayers
									8,58		Gross Tax
									146,21	7	Gross Sales

Part			Agriculture,	Mining,							
Marchard Transport Section Sec		Total for			Utilities	Construction	Manufacturing	Wholesale Trade	Retail Trade	Transportation &	Information
Municar Tripages		City	and Hunting	Oil & Gas Extraction						Warehousing	
Goss Tax											
Colors 1888 200											
Design Section Secti											
Market fragepore 5 Commiss a 20273 Come Sees 1.208.211 Come Sees 1		558,920,506		519,994		13,694,213	2,466,481	11,818,127	403,139,840		
Cours Tax 1,2275		-									
Counce 1,308,31											
Resolved in 1900											
Number of Tauquyer 947 6 92 20 20 20 316 Grees Tale 402810,754 609,715 3,809,715 5,809,711 18,314,75 305,509,645 18,711,49 Grees Tale 402,811,754 609,715 3,809,715 5,809,711 18,314,75 305,509,645 18,711,49 Grees Tale 39,800,71 19,314 22,924,89 13,909,70 19,314 22,924,89 13,909,70 19,314 22,924,89 13,909,70 19,314 22,924,89 13,909,70 19,314 22,924,89 13,909,70 19,316 19,314,75 19,325 19,3		1,326,311									
Genera Law (2007/81)				_							
Consideration 402,019,756 509,713 3,000,785 5,000,111 10,314,175 356,302,045 10,711,45											4 000 000
BOUNDAMES											
Namber of Taxayyes		492,610,754		629,713		3,609,785	5,506,011	16,314,175	355,392,945		18,711,459
Gross Tate 550,37 6,107,708 72,277 6,107,708											
Series Section Secti											
Number of Tangayers 100											
Number of Touguyon 100 13,000 14,447 2,178,000 10,000		8,657,003					72,879		6,107,706		
Cooks Tate 2,751,813 13,000 144,447 2,197,905 2,000 100,000											
Decision 1987-007 1987-007 1988-007											
Number of Tapayyers 30 Cross Tax 721.29 Cross Sales 10.399.705 Sales 12.641.796 Sales 10.2002 Sales 19.3020											
Number of Tapayyers 36 Gross Taix 721,129 Gross Sales 10,099/05 Burnaville Number of Tapayyers 48 Gross Taix 86,889 Gross Sales 12,241,789 Number of Tapayyers 151 12 7 10 7 Cross Taix 4,0539 Gross Sales 10,889,897,708 Byssam Number of Tapayyers 249 Cross Taix 4,05396 Cross Sales 11,528,200 Cross Sales 12,744,822 Cross Taix 11,528,200 Cross Sales 12,744,822 Cross Taix 11,728,200 Cross Sales 12,744,822 Cross Sales 14,763,763 Cross Sales 27,764,775 Cross Sales 22,746,775 Cross Sales 24,746,7371 Cross Sales 32,876,775 Cross Sales 5,818,921 Cross Sales 14,066,029 Cross Sale	Gross Sales	43,971,097					198,706	6,106,214	31,954,217		
Gross Tax 721,120 Gross Sales 10,380,705 Whether of Tappayers 48 Romer of Tappayers 58 Romer of Tappayers 58 Romer Tappayers 78 Romer of Tappayers 79 Romer of Tappayers 79 Romer of Tappayers 48 Romer of Tappayers 79 Romer of Tappayers 48 Romer of Tappayers 79 Romer of Tappayers 79 Romer of Tappayers 88 Romer of Tappayers 79 Romer of Tappayers 88 Romer of Tappayers 79 Romer of Tappayers 88 Romer of Tappayers 88 Romer of Tappayers 88 Romer of Tappayers 79 Romer of Tappayers 88 Rome	Bude										
Cross Sales 10,399,705	Number of Taxpayers	30							15		
Burnsville Number of Taxpayers 48 Number of Taxpayers 45 Cross Sales 12,541,789 Byrain Number of Taxpayers 151 Cross Tax 4,053,990 Cross Sales 12,541,789 Byrain Number of Taxpayers 151 12 7 10 76 Cross Tax 4,053,990 145,706 145,7000 756,506 2,838,966 40,932,043 Byrain Number of Taxpayers 240 18 12 16 111 Cross Tax 11,828,200 227,775 21,025 Cross Sales 178,519,660 23,337,204 30,359 2,478,210 113,958,794 Cross Tax 11,828,200 3,337,204 30,359 2,478,210 113,958,794 Cross Tax 15,628,200 Cross Sales 12,974,822 12,974,822 12,974,822 13,365 14,774,734 Cross Tax 1,762,882 Cross Sales 27,640,575 Cross Sales 28,478,371 1,680,002 771,407 1,673,007 1,680,002 1,771,407 1,773,670 1,764,724 Cross Tax 1,562,882 Cross Sales 28,478,371 1,680,002 771,407 1,773,670 1,773,670 1,773,670 1,773,670 1,773,670 1,773,670 1,773,670 1,773,770 1,774,773,770 1,774,773,770 1,774,773,770 1,774,774,773,770 1,774,774,774,774 1,773,770 1,774,774 1,773,770 1,774,774 1,774,774 1,774,774 1,774,774 1,774,774 1,774,774 1,774,774 1,774,774 1,774,774 1,774,774 1,774 1,774 1,774 1,774 1,774 1,774	Gross Tax	721,129							552,057		
Number of Taxpayyers	Gross Sales	10,399,705							7,886,529		
Gross Tax 866.880 Gross Sales 12.541.780 Gross Sales 12.541.780 Number of Taxpayers 151 Number of Taxpayers 158,487.708 Number of Taxpayers 1240 Numbe	Burnsville										
Gross Sales 12,641,789 466,347 9,278,471 59,141 10 76 76 76 76 76 76 76 7	Number of Taxpayers	48						4	28		
Bylasin	Gross Tax	866,880						32,504	649,493		
Number of Taxpayers 151 Gross Tax 4,063 980 12,032 52,956 193,020 2,839,0201 Gross Sales 8,8487,708 1,467,600 758,506 2,838,066 40,932,043 Bytam Number of Taxpayers 240 16 12 16 111 Gross Tax 11,928,200 227,775 21,025 173,227 7,841,265 Gross Sales 175,519,600 3,337,204 300,359 2,478,210 113,988,794 Calebonia Number of Taxpayers 38 Gross Sales 12,974,822 7,764,075 Carbon City Number of Taxpayers 77 Gross Tax 1,762,882 Gross Sales 27,640,675 Carbon City Number of Taxpayers 489 Cross Sales 27,640,675 Carbon City Number of Taxpayers 489 Gross Tax 1,562,800 116,200 53,990 606,282 Gross Sales 234,176,371 Carbon City Number of Taxpayers 489 Gross Tax 1,682,800 116,200 53,990 606,282 Gross Sales 234,176,371 Carbon City Number of Taxpayers 489 Gross Tax 5,640,675 Carbon City Cross Tax 5,640,675 Carbon City Cross Tax 5,640,675 Carbon City Number of Taxpayers 489 Cross Sales 234,176,371 Carbon City Number of Taxpayers 489 Cross Sales 5,618,921 Carbon City Number of Taxpayers 5,618,921 Carbon City Number of Taxpayers 200 Cross Tax 3,926,94 Cross Sales 5,618,921 Carbon City Number of Taxpayers 7,000,000 Cross Tax 9,236,035 Gross Sales 144,065,029 Cross Tax 9,236,035 Gross Sales 144,065,029 Cross Tax 6,6877 Number of Taxpayers 7,000,000 Cross Tax 9,236,035 Cross Sales 144,065,029 Cross Tax 6,6877 Number of Taxpayers 7,000,000 Cross Tax 6,6877	Gross Sales	12,541,789						464,347	9,278,471		
Gross Tax	Byhalia										
Sories Sales Sal	Number of Taxpayers	151				12	7	10	76		
Number of Taxpayers 249	Gross Tax	4,053,990				102,032	52,955	193,620	2,830,201		
Number of Taxpayers 249 Gross Tax 11,928,200 Gross Sales 175,519,660 Caledonia Number of Taxpayers 38 Gross Tax 908,238 Gross Tax 908,238 Gross Tax 908,238 Carlsonia Number of Taxpayers 77 Gross Tax 1,762,882 Carlsonia Number of Taxpayers 78 Carlsonia Number of Taxpayers 489 16 12 52 271 Gross Tax 15,662,000 Gross Sales 224,176,371 1,660,002 771,407 14,773,670 156,424,677 Carlsonia Number of Taxpayers 15 Gross Tax 3,26,64 Gross Sales 5,618,921 Carthage Number of Taxpayers 200 Gross Sales 5,618,921 Carthage Number of Taxpayers 200 Gross Sales 144,065,029 Cross Sales 144,065,029 Cross Sales 144,065,029 Carly Number of Taxpayers 7 Gross Tax 6,68,677 Number of Taxpayers 7 Gross Tax 6,68,677	Gross Sales	58,487,708				1,457,600	756,506	2,838,966	40,932,043		
Gross Tax 11,928,200 Gross Sales 175,519,660 Calledonia Number of Taxpayers 38 Gross Tax 908,238 Gross Sales 12,974,822 Cathoun City Number of Taxpayers 77 Gross Sales 27,640,576 Carnon Number of Taxpayers 489 Gross Tax 15,629,000 Gross Sales 234,176,371 Carrollton Number of Taxpayers 489 August 16,629,000 Gross Sales 234,176,371 Carrollton Number of Taxpayers 56 Gross Sales 234,176,371 Carrollton Number of Taxpayers 15 Gross Sales 234,176,371 Carrollton Number of Taxpayers 15 Gross Tax 932,654 Gross Sales 5,618,921 Carrollton Number of Taxpayers 200 August 19,421 August 11,620,620 August 19,421 August 11,620,620 Aug	Byram										
Gross Sales 175,519,660 3,337,204 300,359 2,478,210 113,958,794 Caledonia Number of Taxpayers 38 17,000 30,000 300 300,000 300 300,00	Number of Taxpayers	249				16	12	16	111		
Caledonia Number of Taxpayers 38 Gross Tax 908.238 Gross Sales 12,974,822 Calhoun City Number of Taxpayers 77 Gross Tax 1,762,882 Gross Sales 27,640,575 Carlon Number of Taxpayers 489 Gross Sales 234,176,371 Carrollion Number of Taxpayers 489 Gross Sales 234,176,371 Carrollion Number of Taxpayers 515 Gross Sales 234,176,371 Carrollion Number of Taxpayers 15 Gross Tax 392,654 Gross Tax 392,654 Gross Sales 5,618,921 Carlspage Number of Taxpayers 200 Gross Sales 1,6406,002 Carrollion Number of Taxpayers 200 Gross Sales 5,618,921 Carrollion Number of Taxpayers 200 Gross Sales 5,618,921 Carrollion Number of Taxpayers 200 Gross Sales 1,6406,002 Carrollion Number of Taxpayers 200 Gross Sales 5,618,921 Carrollion Number of Taxpayers 200 Gross Sales 1,6406,002 Carrollion Number of Taxpayers 200 Gross Sales 1,6406,002 Carrollion Number of Taxpayers 200 Gross Tax 9,236,035 Gross Sales 1,44065,029 Carrollion Number of Taxpayers 7 Gross Tax 66,877 Number of Taxpayers 7 Gross Tax 66,877	Gross Tax	11,928,200				227,775	21,025	173,227	7,641,265		
Number of Taxpayers 38 Gross Tax 908.238 Gross Sales 12.974.822	Gross Sales	175,519,660				3,337,204	300,359	2,478,210	113,958,794		
Gross Tax 908,238 Gross Sales 12,974,822	Caledonia										
Gross Sales 12,974,822 8,157,931 Calhoun City Number of Taxpayers 77 Gross Tax 1,762,862 Gross Sales 27,640,575 Canton Number of Taxpayers 489 Gross Sales 234,176,371 Carrollton Number of Taxpayers 15 Gross Tax 15,829,000 Gross Sales 234,176,371 Carrollton Number of Taxpayers 15 Gross Tax 392,654 Gross Tax 392,654 Gross Tax 392,654 Gross Sales 5,618,921 Carrollson Number of Taxpayers 200 Gross Tax 19,236,035 Gross Sales 144,065,029 Carrollson Number of Taxpayers 200 Gross Sales 144,065,029 Carrollson Number of Taxpayers 200 Gross Sales 144,065,029 Carrollson 30,06,914 Gross Tax 66,877 Gross Tax 66,877	Number of Taxpayers	38							17		
Calhoun City Number of Taxpayers 77 Gross Tax 1,762,882 Gross Sales 27,640,575 Canton Number of Taxpayers 489 Gross Tax 15,629,000 Number of Taxpayers 489 Gross Sales 234,176,371 Carrollton Number of Taxpayers 15 Gross Sales 234,176,371 Carrollton Number of Taxpayers 15 Gross Tax 392,654 Gross Sales 5,618,921 Carthage Number of Taxpayers 200 Gross Tax 9,236,035 Gross Sales 144,065,029 Carry Number of Taxpayers 7 Gross Tax 9,236,035 Gross Sales 144,065,029 Carry Number of Taxpayers 7 Gross Tax 66,877	Gross Tax	908,238							571,055		
Number of Taxpayers 77 Gross Tax 1,762,882 Gross Sales 27,640,575 Canton Number of Taxpayers 489 Gross Tax 15,629,000 Gross Sales 234,176,371 Carrollton Number of Taxpayers 15 Gross Sales 234,176,371 Carrollton Number of Taxpayers 15 Gross Tax 392,654 Gross Sales 5,618,921 Carthage Number of Taxpayers 200 Number of Taxpayers 200 Gross Sales 144,065,029 Gross Sales 144,065,029 Carry Number of Taxpayers 7 Gross Tax 9,236,035 Gross Sales 144,065,029 Carry Number of Taxpayers 7 Gross Tax 66,877	Gross Sales	12,974,822							8,157,931		
Gross Tax 1,762,882 Gross Sales 27,640,575 Canton Number of Taxpayers 489 Gross Sales 234,176,371 Carrollton Number of Taxpayers 15 Gross Tax 392,654 Gross Sales 5,618,921 Carrhage Number of Taxpayers 200 Gross Sales 144,065,029 Carry Number of Taxpayers 7 Gross Tax 9,236,035 Gross Sales 144,065,029 Carry Number of Taxpayers 7 Gross Tax 66,877	Calhoun City										
Gross Sales 27,640,575 Canton Number of Taxpayers 489 Gross Tax 15,629,000 Gross Sales 234,176,371 Carrollton Number of Taxpayers 15 Gross Tax 392,654 Gross Sales 5,618,921 Carthage Number of Taxpayers 200 Gross Sales 5,618,921 Gross Tax 9,236,035 Gross Sales 144,065,029 Number of Taxpayers 7 Gross Tax 66,877 Number of Taxpayers 7 Gross Tax 66,877	Number of Taxpayers	77					5		49		
Canton Number of Taxpayers 489 Gross Tax 15,629,000 Gross Sales 234,176,371 Carrollton Number of Taxpayers 15 Gross Tax 392,654 Gross Sales 5,618,921 Carthage Number of Taxpayers 200 Gross Sales 144,065,029 Cary Number of Taxpayers 7 Gross Tax 66,877 Number of Taxpayers 7 Gross Tax 66,877	Gross Tax	1,762,882					33,055		1,354,243		
Number of Taxpayers 489 Gross Tax 15,629,000 Gross Sales 234,176,371 Carrollton Number of Taxpayers 15 Gross Tax 392,654 Gross Sales 5,618,921 Carthage Number of Taxpayers 200 Gross Tax 9,236,035 Gross Sales 144,065,029 Cary Number of Taxpayers 7 Gross Tax 66,877 Number of Taxpayers 7 Gross Tax 66,877	Gross Sales	27,640,575					472,216		21,745,724		
Gross Tax 15,629,000 Gross Sales 234,176,371 Carrollton Number of Taxpayers 15 Gross Sales 5,618,921 Carthage Number of Taxpayers 200 Gross Tax 9,236,035 Gross Sales 144,065,029 Cary Number of Taxpayers 7 Gross Tax 66,877 Gross Tax 66,877	Canton										
Gross Sales 234,176,371 Carrollton Number of Taxpayers 15 Gross Tax 392,654 Gross Sales 5,618,921 Carthage Number of Taxpayers 200 Gross Tax 9,236,035 Gross Sales 144,065,029 Cary Number of Taxpayers 7 Gross Tax 66,877 1,660,002 771,407 14,773,670 155,424,677 8 8 283,992 4,057,034 111 111 111 111 111 111 111 111 111	Number of Taxpayers	489				16	12	52	271		
Carrollton Number of Taxpayers 15 8 Gross Tax 392,654 283,992 Gross Sales 5,618,921 4,057,034 Carthage 8 Number of Taxpayers 200 6 7 15 111 Gross Tax 9,236,035 19,421 130,823 659,790 6,756,953 Gross Sales 144,065,029 277,449 3,306,914 15,245,242 101,119,976 Cary Number of Taxpayers 7 Gross Tax 66,877	Gross Tax	15,629,000				116,200	53,999	606,282	10,557,753		
Number of Taxpayers 15 Gross Tax 392,654 Gross Sales 5,618,921 Carthage Number of Taxpayers 200 Gross Tax 9,236,035 Gross Sales 144,065,029 Cary Number of Taxpayers 7 Gross Tax 66,877 Number of Taxpayers 7 Gross Tax 66,877	Gross Sales	234,176,371				1,660,002	771,407	14,773,670	155,424,677		
Gross Tax 392,654 Gross Sales 5,618,921 Carthage Number of Taxpayers 200 Gross Tax 9,236,035 Gross Sales 144,065,029 Cary Number of Taxpayers 7 Gross Tax 66,877 Gross Tax 66,877	Carrollton										
Gross Sales 5,618,921 Carthage Number of Taxpayers 200 Gross Tax 9,236,035 Gross Sales 144,065,029 Cary Number of Taxpayers 7 Gross Tax 66,877 Gross Tax 66,877 A,057,034 4,057,034 4,057,034 4,057,034 111 130,823 659,790 6,756,953 277,449 3,306,914 15,245,242 101,119,976	Number of Taxpayers	15							8		
Carthage Number of Taxpayers 200 Gross Tax 9,236,035 Gross Sales 144,065,029 Cary Number of Taxpayers 7 Gross Tax 66,877 Card Sales 144,065,029 Number of Taxpayers 7 Gross Tax 66,877	Gross Tax	392,654							283,992		
Number of Taxpayers 200 Gross Tax 9,236,035 Gross Sales 144,065,029 Cary Number of Taxpayers 7 Gross Tax 66,877	Gross Sales	5,618,921							4,057,034		
Gross Tax 9,236,035 Gross Sales 144,065,029 Cary Number of Taxpayers 7 Gross Tax 66,877	Carthage										
Gross Sales 144,065,029 277,449 3,306,914 15,245,242 101,119,976 Cary Number of Taxpayers 7 Gross Tax 66,877	Number of Taxpayers	200				6	7	15	111		
Cary Number of Taxpayers 7 Gross Tax 66,877	Gross Tax	9,236,035				19,421	130,823	659,790	6,756,953		
Number of Taxpayers 7 Gross Tax 66,877	Gross Sales	144,065,029				277,449	3,306,914	15,245,242	101,119,976		
Gross Tax 66,877	Cary										
	Number of Taxpayers	7									
Gross Sales 996,630	Gross Tax	66,877									
	Gross Sales	996,630									

	Real Estate,	Professional,	Management of	Administrative Support,		Health Care &		Arts,				
Finance &	Rental &	Scientific, &	Companies &		Educational	Social			Accommodations	Other	Public	
Insurance	Leasing	Technical Services	Enterprises	& Remediation Services		Assistance			& Food Services	Services	Administration	
												Brando
	9	23		18		:	5	8	78	47	7	Number of Taxpayers
	128,229	95,284		149,728			0	12,274	3,758,071	1,955,390)	Gross Tax
	1,831,840	1,361,193		2,138,971			0	175,344	53,686,734	27,936,212	2	Gross Sales
												Braxto
												Number of Taxpayers
												Gross Tax
												Gross Sales
	0.4			•			•	_	20	-		Brookhav
	21 342,473			8 205,927			8	5 8,384		53 1,872,448		Number of Taxpayers Gross Tax
	4,892,467			2,943,524			0	119,774		26,820,29		Gross Sales
	4,092,407	341,001		2,543,524		'	U	115,774	49,029,203	20,020,29	l	Brooksvi
									4			Number of Taxpayers
									81,647			Gross Tax
									1,166,379			Gross Sales
									1,100,010			Bru
									13	12	2	Number of Taxpayers
									174,349	23,230		Gross Tax
									2,490,706	337,997		Gross Sales
												Bud
									6			Number of Taxpayers
									34,751			Gross Tax
									496,441			Gross Sales
												Burnsvi
									6			Number of Taxpayers
									46,937			Gross Tax
									670,523			Gross Sales
												Byhal
									20	18	3	Number of Taxpayers
									242,405	120,018		Gross Tax
									3,462,929	1,714,542	2	Gross Sales
								_		_		Byra
				4				5		30		Number of Taxpayers
				183,355				10,997	1,899,090	706,429		Gross Tax
				2,619,364				157,099	27,129,851	10,091,840	J	Gross Sales Caledor
									5	7	,	Number of Taxpayers
									99,764	12,824		Gross Tax
									1,425,201	183,193		Gross Sales
									1,120,201	100,100	<u> </u>	Calhoun Ci
									11	í	5	Number of Taxpayers
									62,617	8,638		Gross Tax
									894,526	123,402		Gross Sales
												Canto
	13	8		8			6	9	63	25	5	Number of Taxpayers
	125,312	60,224		40,395			0	9,964	2,385,089	333,406	3	Gross Tax
	1,790,169	860,345		577,067			0	142,345	34,072,694	4,762,941	l	Gross Sales
												Carrollto
												Number of Taxpayers
												Gross Tax
												Gross Sales
												Cartha
								4	30	16	3	Number of Taxpayers
								8,721	975,409	234,079)	Gross Tax
								124,585	13,934,415	3,372,058	3	Gross Sales
												Ca
												Number of Taxpayers
												Gross Tax
												Gross Sales

		Agriculture,	Mining,							
	Total for City	Forestry, Fishing,	Quarrying, Oil & Gas Extraction	Utilities	Construction	Manufacturing	Wholesale Trade	Retail Trade	Transportation & Warehousing	Information
Centreville	City	and numbing	Oli & Gas Extraction						warenousing	
Number of Taxpayers	40							23		
Gross Tax	1,212,521							993,595		
Gross Sales	17,699,397							14,510,437		
Charleston	,							,		
Number of Taxpayers	106							62		
Gross Tax	1,794,175							1,243,602		
Gross Sales	26,166,567							17,926,536		
Chunky	20,100,001							17,020,000		
Number of Taxpayers	10							4		
Gross Tax	45,434							14,174		
Gross Sales	649,053							202,488		
	049,055							202,400		
Clarksdale	540					47	22	044		
Number of Taxpayers	513				8		33			077.00
Gross Tax	14,173,567				8,557	155,100	593,415			977,692
Gross Sales	220,836,561				122,239	4,974,232	17,187,749	135,506,241		13,967,026
Cleveland										
Number of Taxpayers	495				20		42			
Gross Tax	20,025,055				355,187	189,904	439,160			
Gross Sales	304,829,484				5,074,100	3,124,166	11,601,311	211,009,245		
Clinton										
Number of Taxpayers	588				33	20	63	288		6
Gross Tax	24,841,971				295,807	100,387	305,119	16,574,663		1,636,396
Gross Sales	356,426,702				4,293,912	1,434,193	4,358,841	237,314,244		23,377,083
Coahoma										
Number of Taxpayers	7							4		
Gross Tax	44,074							26,924		
Gross Sales	648,664							402,370		
Coahoma Community College										
Number of Taxpayers										
Gross Tax										
Gross Sales										
Coffeeville										
Number of Taxpayers	47							30		
Gross Tax	654,384							528,958		
Gross Sales	9,359,416							7,556,544		
Coldwater	5,555,775							,,,,,,,,,,,		
Number of Taxpayers	64					5		27		
Gross Tax	1,271,955					126,066		738,798		
Gross Sales						1,801,018		11,610,753		
	19,645,673					1,601,016		11,610,753		
Collins	101					7	40	0.4		
Number of Taxpayers	164					7	12			
Gross Tax	8,108,297					22,000	229,138			
Gross Sales	134,604,561					314,279	5,760,416	96,370,356		
Columbia										
Number of Taxpayers	383		5		15		19			
Gross Tax	17,088,722		89,206		162,525		1,440,218			
Gross Sales	258,934,255		1,299,041		2,378,795	8,209,759	26,719,143	163,185,685		
Columbus										
Number of Taxpayers	1,171				76	36	73	592	10	8
Gross Tax	55,298,193				828,502	523,232	2,261,044	38,155,066	13,379	2,049,000
Gross Sales	837,665,787				11,835,741	7,561,497	36,294,644	585,878,690	191,135	29,271,516
Como										
Number of Taxpayers	48					4		25		
Gross Tax	857,246					1,908		329,145		
Gross Sales	13,362,478					27,261		4,815,265		
Corinth										
Number of Taxpayers	715				35	27	43	394		
Gross Tax	34,118,375				365,940		1,280,019	24,481,688		1,176,93

	Real Estate,	Professional,		Administrative Support,		Health Care &	Arts,				
Finance &	Rental &	Scientific, &	Companies &		Educational	Social		Accommodations	Other	Public	
Insurance	Leasing	Technical Services	Enterprises	& Remediation Services		Assistance		& Food Services	Services	Administration	
mountainee	Louding	Teelinical Gervices	Litterprises	a remediation octvices	CCIVICCS	Addistance	a recordation	a rood dervices	CCIVICCS	Administration	Centreville
								7			Number of Taxpayers
								22,576			Gross Tax
								322,508			Gross Sales
								322,300			Charlestor
								21		,	
								21			Number of Taxpayers
								186,325			Gross Tax
								2,661,781	256,845)	Gross Sales
											Chunky
											Number of Taxpayers
											Gross Tax
											Gross Sales
											Clarksdale
	15	7		9	1		15	107	50)	Number of Taxpayers
	268,884	5,310		162,053	i		83,110	1,891,248	271,097	7	Gross Tax
	3,841,202	75,854		2,315,042			1,187,291	27,017,822	3,921,989)	Gross Sales
											Cleveland
	12	7		5	i	(3 13	71	27	7	Number of Taxpayers
	172,695	12,339		98,612		C			577,997	7	Gross Tax
	2,469,550	176,265		1,408,744			947,786	37,521,237	8,486,773	3	Gross Sales
											Clintor
	4	23		12			. 8	85	37	7	Number of Taxpayers
	206,459			136,498		(768,348		Gross Tax
	2,949,413			1,949,974					10,976,404		Gross Sales
	2,040,410	1,000,700		1,040,014			1,210,000	01,000,044	10,070,40-	•	Coahoma
											Number of Taxpayers
											Gross Tax
											Gross Sales
											Coahoma Community
											Number of Taxpayers
											Gross Tax
											Gross Sales
											Coffeeville
								9			Number of Taxpayers
								9,533			Gross Tax
								136,186			Gross Sales
											Coldwater
								5	18	3	Number of Taxpayers
								28,457	58,336	3	Gross Tax
								406,526	846,874	ı	Gross Sales
											Collins
							5	5 26		3	Number of Taxpayers
							114,639				Gross Tax
							1,637,694				Gross Sales
							7,007,004	. 5,555,510	,,,,,,,,,,,,,,,,,,,,,,,,,,,,,,,,,,,,,,,		Columbia
4	8	4		6			. 4	71	27	,	Number of Taxpayers
843				70,661		2			835,478		Gross Tax
	141,165										
31,690	2,016,649	431,609		1,010,833		(13,606	24,251,809	11,971,270	J	Gross Sales
											Columbus
	23			15		12					Number of Taxpayers
	610,557			240,587					1,814,098		Gross Tax
	10,518,855	4,362,970		3,436,960	0	(987,724	103,470,668	25,922,703	3	Gross Sales
											Como
								11			Number of Taxpayers
								258,306			Gross Tax
								3,690,090			Gross Sales
											Corinth
5	15			7		7	7 16	108	47	7	Number of Taxpayers
414	324,144			92,585		595			828,642	2	Gross Tax
5,909	4,630,635			1,322,642		8,493					Gross Sales
-,	,			.,,-,-		2,100	,	. ,,,	,,.		

		Agriculture,	Mining,							
	Total for	Forestry, Fishing,	Quarrying,	Utilities	Construction	Manufactur	ing Wholesale Trac	e Retail Trade	Transportation &	Information
	City	and Hunting	Oil & Gas Extraction						Warehousing	
Courtland	,									
Number of Taxpayers										
Gross Tax										
Gross Sales										
Crawford										
Number of Taxpayers	1.1									
	14									
Gross Tax	93,588							38,558		
Gross Sales	1,341,189							550,834		
Crenshaw										
Number of Taxpayers	24							15		
Gross Tax	302,581							232,049)	
Gross Sales	4,427,243							3,405,482	!	
Crosby										
Number of Taxpayers	7									
Gross Tax	58,860									
Gross Sales	843,390									
Crowder										
Number of Taxpayers	8									
Gross Tax	114,319									
Gross Sales	1,635,661									
Cruger	.,000,001									
Number of Taxpayers	4									
Gross Tax	27,039									
Gross Sales	387,097									
Crystal Springs										
Number of Taxpayers	169				6	3	7	0 84	ŀ	
Gross Tax	4,100,872				14,911	1 7,	965 32,5	6 2,951,321		
Gross Sales	61,711,789				213,016	3 113,	793 476,69	45,228,092	!	
Decatur										
Number of Taxpayers	35							19)	
Gross Tax	780,919							579,296	3	
Gross Sales	11,319,462							8,408,583	}	
DeKalb										
Number of Taxpayers	56							4 30)	
Gross Tax	1,248,047						33,73	988,485	5	
Gross Sales	19,700,307						1,197,53			
Derma										
Number of Taxpayers	19							11		
Gross Tax	515,114							416,405		
Gross Sales	8,408,858							5,954,791		
Diamondhead										
Number of Taxpayers	110				10			4 40		
Gross Tax	2,979,888				29,505		26,10			
Gross Sales	42,710,637				421,505	5	400,88	24,719,102	!	
D'Iberville										
Number of Taxpayers	424				23	3	14	6 186	5	
Gross Tax	40,758,333				78,662	2 587,	833 198,3	1 30,137,161		1,385,79
Gross Sales	611,232,938				1,123,740	8,397,	616 2,835,53	459,169,447	•	19,797,0
D'Lo										
Number of Taxpayers	13							7	•	
Gross Tax	101,139							61,359)	
Gross Sales	1,452,155							876,557		
Doddsville										
Number of Taxpayers	7								ı	
Gross Tax	43,824									
								31,949		
Gross Sales	627,668							456,419	,	
Drew										
Number of Taxpayers	27							15		
Gross Tax	525,158							263,392		
Gross Sales	7,721,633							3,965,415	;	

					Auto	Health Care 9	Administrative Support,	Managament of	Drofossional	Bool Estate	
	ıblic	Public	Other	ccommodations	Arts, tertainment. A	Health Care & Social	Waste Management, Educational	Companies &	Professional, Scientific, &	Real Estate, Rental &	Finance &
		Administrat	Services	& Food Services		Assistance	& Remediation Services Services	Enterprises	Technical Services	Leasing	Insurance
Courtle											
umber of Taxpayers											
ross Tax											
ross Sales											
Crawl											
umber of Taxpayers					5						
ross Tax					68						
ross Sales					975						
Crensh											
umber of Taxpayers											
ross Tax											
ross Sales											
Cro											
umber of Taxpayers											
ross Tax											
ross Sales											
Crow											
umber of Taxpayers											
ross Tax											
ross Sales											
Cru											
umber of Taxpayers											
ross Tax											
ross Sales											
Crystal Spri											
umber of Taxpayers		12		29	4		4				
ross Tax			115,17	490,895	0		15,857				
ross Sales		97	1,645,29	7,012,790	0		226,526				
Deca		_									
umber of Taxpayers		5		4							
ross Tax ross Sales			27,15	68,809							
		90	387,89	982,990							
Dek umber of Taxpayers		8		9							
ross Tax			41,75	47,006							
ross Sales			596,43	671,519							
Dei		50	000,40	071,010							
umber of Taxpayers											
ross Tax											
ross Sales											
Diamondh											
umber of Taxpayers		9		21	7	4			3	(
ross Tax			75,33	817,251	51,928	173				16,685	
ross Sales			1,076,24	11,675,012	741,830	2,474				238,354	
D'Iben											
umber of Taxpayers		53	5	82	17	4			3 8	8	
ross Tax		21	1,264,92	5,718,269	150,341	0			3 25,678	590,366	
ross Sales		94	18,070,29	81,689,556	2,147,735	0			7 366,828	8,433,797	
С											
umber of Taxpayers											
ross Tax											
ross Sales											
Dodds											
umber of Taxpayers											
ross Tax											
ross Sales											
D											
umber of Taxpayers				5							
ross Tax				3,298							
ross Sales				47,114							

		Agriculture,	Mining,							
	Total for	Forestry, Fishing,	Quarrying,	Utilities	Construction	Manufacturing W	/holesale Trade	Retail Trade	Transportation &	Information
	City	and Hunting	Oil & Gas Extraction	Otilities	Constituction	Mandiacturing W	molesale made	Retail Trade	Warehousing	illormation
Duck Hill	Oity	and ridining	Oli & Gas Extraction						wateriousing	
Number of Taxpayers	20							12		
	258,033							173,927		
Gross Tax Gross Sales	3,768,305							2,484,665		
	3,700,303							2,404,005		
Dumas	_									
Number of Taxpayers	7									
Gross Tax	82,890									
Gross Sales	1,333,398									
Duncan										
Number of Taxpayers	8							4		
Gross Tax	51,411							5,186		
Gross Sales	745,528							74,091		
Durant										
Number of Taxpayers	66						5	43		
Gross Tax	1,899,590						68,265	1,354,416		
Gross Sales	28,973,049						975,210	20,283,419		
East Mississippi CC										
Number of Taxpayers										
Gross Tax										
Gross Sales										
Ecru										
Number of Taxpayers	45							27		
Gross Tax	1,547,483							1,279,594		
Gross Sales								18,280,660		
	22,164,494							18,280,660		
Eden										
Number of Taxpayers										
Gross Tax										
Gross Sales										
Edwards										
Number of Taxpayers	26							8		
Gross Tax	396,080							247,420		
Gross Sales	5,677,102							3,540,703		
Ellisville										
Number of Taxpayers	152		5			4	6	75		
Gross Tax	4,817,079		160,089			23,089	75,544	2,780,533		
Gross Sales	71,795,168		2,286,990			748,905	1,394,980	41,926,660		
Enterprise										
Number of Taxpayers	18							11		
Gross Tax	359,549							274,754		
Gross Sales	5,136,422							3,925,053		
Ethel										
Number of Taxpayers	11							6		
Gross Tax	86,496							55,693		
Gross Sales	1,238,450							795,618		
Eupora										
Number of Taxpayers	111					6 5		69		
Gross Tax	2,214,181				51,905			1,369,071		
Gross Sales	31,785,612				741,494			19,655,963		
	51,705,012				741,494	- 0JJ,U90		19,000,903		
Falcon										
Number of Taxpayers										
Gross Tax										
Gross Sales										
Falkner										
Number of Taxpayers	16							7		
Gross Tax	345,537							255,605		
Gross Sales	5,285,859							3,960,929		
Farmington								I .		
Number of Taxpayers	25					5		9		
Number of Taxpayers Gross Tax						5 8,620		9 31,824		

	Bool Fototo	Drofossional	Managamant of	Administrative Compan	Health Care &	A =ta				
Finance &	Real Estate, Rental &	Professional, Scientific, &	Companies &	Administrative Suppor Waste Management,	Social	Arts, Entertainment.	Accommodations	Other	Public	
Insurance	Leasing	Technical Services	Enterprises	& Remediation Service	Assistance		& Food Services	Services	Administration	
										Duck H
										Number of Taxpayers
										Gross Tax
										Gross Sales
										Duma
										Number of Taxpayers
										Gross Tax
										Gross Sales
										Dunca
										Number of Taxpayers
										Gross Tax
										Gross Sales
										Dura
							4		7	Number of Taxpayers
							30,150	295,88	7	Gross Tax
							430,717	4,226,95	2	Gross Sales
										East Mississippi C
										Number of Taxpayers
										Gross Tax
										Gross Sales
										Ec
							5		7	Number of Taxpayers
							144,995	6,96	2	Gross Tax
							2,071,355	99,45	8	Gross Sales
										Ed
										Number of Taxpayers
										Gross Tax
										Gross Sales
										Edward
							8		4	Number of Taxpayers
							9,536	18,87	5	Gross Tax
							136,225	269,64	3	Gross Sales
										Ellisvi
							29	1	2	Number of Taxpayers
							874,727	301,52		Gross Tax
							12,496,103	4,346,95	8	Gross Sales
										Enterpris
										Number of Taxpayers
										Gross Tax
										Gross Sales
										Eth
										Number of Taxpayers
										Gross Tax
										Gross Sales
									_	Eupo
							13		8	Number of Taxpayers
							363,779	11,13		Gross Tax
							5,196,846	159,03	8	Gross Sales
										Falc
										Number of Taxpayers
										Gross Tax
										Gross Sales
										Falkı
										Number of Taxpayers
										Gross Tax
										Gross Sales
										Farmingt
										Number of Taxpayers
										Gross Tax
					1					

		Agriculture,	Mining,							
	Total for			Utilities	Construction	Manufacturing	Wholesale Trade	Retail Trade	Transportation &	Information
	City	Forestry, Fishing,	Quarrying, Oil & Gas Extraction	Utilities	Construction	wanutacturing	Wholesale Trade	Retail Frade	Transportation &	information
Favotto	City	and Hunting	Oli & Gas Extraction						Warehousing	
Fayette Number of Taxpayers	58						4	30		
Gross Tax	1,050,487						260	753,044		
Gross Sales	15,058,121						3,712			
	13,036,121						3,712	10,757,709		
Flora	00							4.7		
Number of Taxpayers	4 700 045							47		
Gross Tax	1,790,645							1,188,934		
Gross Sales	26,033,492							17,357,580		
Florence										
Number of Taxpayers	143				6		14	64		
Gross Tax	5,052,988				30,111		253,183			
Gross Sales	78,114,453				430,151	1,170,230	4,069,736	45,007,265		
Flowood										
Number of Taxpayers	881		4		74	38	62	391	6	
Gross Tax	63,505,620		3,572		829,873	1,459,816	3,131,546	43,096,746	165,779	1,154,08
Gross Sales	938,163,041		51,031		13,483,345	20,906,534	52,370,503	635,986,594	2,370,858	16,486,88
Forest										
Number of Taxpayers	279				10	8	20	157		
Gross Tax	12,598,226				88,090	148,967	392,499	9,164,261		
Gross Sales	193,651,273				1,258,800	2,282,489	7,585,955	141,942,263		
French Camp										
Number of Taxpayers	5									
Gross Tax	97,209									
Gross Sales	1,401,198									
Friars Point										
Number of Taxpayers	18							9		
Gross Tax	134,763							62,724		
Gross Sales	1,943,224							896,053		
Fulton										
Number of Taxpayers	207				13	9	12	106		
Gross Tax	8,176,890				109,988	13,398	77,452	5,997,033		
Gross Sales	123,016,703				1,572,445		1,413,567	90,273,081		
Gattman										
Number of Taxpayers										
Gross Tax										
Gross Sales										
Gautier										
Number of Taxpayers	305				20	14	21	148		
Gross Tax	11,777,447				473,042		103,195			
Gross Sales	175,930,251				6,757,746		1,492,306	123,566,020		
Georgetown	. 7 0,000,20 1				0,707,740	2,770,703	1,702,000	120,000,020		
Number of Taxpayers	11							7		
Gross Tax	236,374							206,945		
Gross Sales	3,384,461							2,956,352		
Glen	J,JUT,TU I							2,000,002		
Number of Taxpayers	9							6		
Gross Tax	139,697							87,903		
Gross Sales	2,029,750							1,287,932		
Glendora	-							_		
Number of Taxpayers	9							6		
Gross Tax	28,401							9,582		
Gross Sales	406,816							136,887		
Gloster										
Number of Taxpayers	39							22		
Gross Tax	761,851							523,291		
Gross Sales	10,998,495							7,569,030		
Golden										
Number of Taxpayers	22							13		
Gross Tax	336,207							243,842		
Gross Sales	4,909,912							3,588,981		

	Real Estate,	Drofossional	Managament of	Administrative Cunnert		Health Care &	Auto				
Finance &	Real Estate,	Professional, Scientific, &	Companies &	Administrative Support, Waste Management,	Educational	Social	Arts,	Accommodations	Other	Public	
Insurance	Leasing	Technical Services	Enterprises	& Remediation Services		Assistance		& Food Services	Services	Administration	
											Fayeti
								14		4	Number of Taxpayers
								56,959	5,41		Gross Tax
								813,704	77,34		Gross Sales
								,	,.		Flor
								14		4	Number of Taxpayers
								183,683	95,44		Gross Tax
								2,624,039	1,363,46		Gross Sales
								2,024,039	1,363,46	,	
								00			Florence
	4							20		1	Number of Taxpayers
	199,658							937,004	235,63		Gross Tax
	2,860,242	!						13,385,776	3,375,47	9	Gross Sales
											Flowoo
	18	32		19	4	30		132	5	6	Number of Taxpayers
	336,939	192,648		819,868	0	46,055		9,235,345	1,750,39	3	Gross Tax
	4,813,911	2,752,110		11,747,781	0	657,932		131,933,493	25,005,61	5	Gross Sales
											Fore
4								40	2	6	Number of Taxpayers
0								1,532,748	489,64	9	Gross Tax
0								21,896,400	6,997,15	0	Gross Sales
											French Cam
											Number of Taxpayers
											Gross Tax
											Gross Sales
											Friars Poi
								4			Number of Taxpayers
								319			Gross Tax
								4,561			Gross Sales
											Fulto
							8			0	Number of Taxpayers
							19,648	1,146,675	160,56	3	Gross Tax
							280,686	16,381,068	2,295,66	6	Gross Sales
											Gattma
											Number of Taxpayers
											Gross Tax
											Gross Sales
											Gauti
	19	5		5			9	9 37	2	1	Number of Taxpayers
	124,446	7,551		36,283			35,62	1,294,025	220,20	7	Gross Tax
	1,777,794	107,868		518,332			508,865	18,486,073	3,145,81	7	Gross Sales
											Georgetow
											Number of Taxpayers
											Gross Tax
											Gross Sales
											Gloss Sales
											Number of Taxpayers
											Gross Tax
											Gross Sales
											Glendo
											Number of Taxpayers
											Gross Tax
											Gross Sales
											Glos
								9			Number of Taxpayers
								21,181			Gross Tax
								302,590			Gross Sales
								302,000			Gold
											Number of Taxpayers
											Gross Tax
											Gross Sales

		Agriculture,	Mining,							
	Total for City	Forestry, Fishing, and Hunting	Quarrying, Oil & Gas Extraction	Utilities	Construction	Manufacturing	Wholesale Trade	Retail Trade	Transportation & Warehousing	Information
Goodman	,									
Number of Taxpayers	19							12		
Gross Tax	212,079							101,829		
Gross Sales	3,040,417							1,454,696		
Greenville										
Number of Taxpayers	1,031				36	39	88	517	8	5
Gross Tax	33,970,529				350,737	448,407	769,980	23,263,076	144,763	2,137,770
Gross Sales	503,476,124				5,010,527	7,651,504	11,897,021	346,062,925	2,068,036	30,540,048
Greenwood										
Number of Taxpayers	673				31	20	45	363	5	
Gross Tax	24,726,582				160,751	394,835	2,301,376	16,066,124	89,701	
Gross Sales	398,736,204				2,297,042	9,122,105	49,972,768	253,003,738	1,281,439	
Grenada										
Number of Taxpayers	541				23	21	34	268		
Gross Tax	24,517,156				189,899	201,580	769,448	17,247,293		
Gross Sales	382,903,296				2,712,850		17,763,822	270,877,796		
Gulfport										
Number of Taxpayers	2,260				185	104	148	1,018	21	14
Gross Tax	115,964,951				1,735,506		3,025,808	75,803,696		4,783,333
Gross Sales	1,734,552,840				25,109,881	41,993,045	47,416,751	1,151,131,000		68,335,100
Gunnison	7 - 7 - 7				.,,	,,		, , , , , , , , , , , , , , , , , , , ,	77 -	,,
Number of Taxpayers	8									
Gross Tax	56,099									
Gross Sales	808,894									
Guntown	000,001									
Number of Taxpayers	46							24		
Gross Tax	1,061,778							696,690		
Gross Sales	15,418,768							10,013,488		
Hatley	10,410,700							10,010,400		
Number of Taxpayers	4									
Gross Tax	21,617									
Gross Sales	311,389									
Hattiesburg	011,000									
Number of Taxpayers	2,039				84	77	114	1,011	14	15
Gross Tax	123,202,656				749,831		6,353,302			4,510,081
Gross Sales	1,853,681,868				10,714,221		113,231,803	1,223,763,404		64,429,735
Hazlehurst	1,000,001,000				10,711,221	20,000,200	1 10,20 1,000	1,220,700,101	100,010	01,120,100
Number of Taxpayers	156				4	5	9	85		
Gross Tax	7,093,058				129,886		221,900			
Gross Sales	101,964,976				1,855,521		3,176,860	73,684,039		
Heidelberg	101,001,010				1,000,021	2.2,0.0	0,110,000	7 0,00 1,000		
Number of Taxpayers	40						6	25		
Gross Tax	1,261,019						219,351	561,052		
Gross Sales	18,101,211						3,133,584	8,041,087		
Hernando	10,101,211						0,100,004	0,041,007		
Number of Taxpayers	465			5	48	25	42	210		
Gross Tax	17,249,354			317,106			735,893			
Gross Sales	251,780,066			5,185,544			13,184,516			
Hickory	201,700,000			0,100,011	0,000,000	2,040,271	10,104,010	104,114,020		
Number of Taxpayers	22							14		
Gross Tax	339,108							252,349		
Gross Sales	6,080,248							4,697,154		
	0,000,248							4,087,154		
Hickory Flat	40							10		
Number of Taxpayers	19									
Gross Tax	333,300							240,396		
Gross Sales	4,851,522							3,471,953		
Hinds Community College										
Number of Taxpayers	40 444									
Gross Tax	46,411									
Gross Sales	663,019									

	Real Estate,	Professional,	Management of Administrat		,	Health Care &	Arts,				
Finance &	Rental &	Scientific, &	-		Educational	Social		Accommodations	Other	Public	
Insurance	Leasing	Technical Services	•	ion Services		Assistance		& Food Services	Services	Administration	
mourance	Leasing	recillical delvices	Enterprises a Remediat	ion dervices	Jei vices	Assistance	& Necreation	a i oou deivices	Jervices	Administration	Goodman
								4			Number of Taxpayers
								14,700			Gross Tax
								210,000			Gross Sales
								210,000			Greenville
	12	6		11			7 43	147	104	ı	Number of Taxpayers
	250,122			177,455			101,077		1,328,876		Gross Tax
	3,573,165			2,535,215			1,443,963		20,003,079		Gross Sales
	3,373,103	232,002		2,000,210			1,443,903	30,400,610	20,003,078	,	Greenwood
				0			20	00	-		
	200.050			9			30		52		Number of Taxpayers
	398,656			46,415			18,359		852,842		Gross Tax
	6,089,282	450,533		663,068			262,271	38,372,966	12,220,073	3	Gross Sales
				_							Grenada
4	6			5			3 14		60		Number of Taxpayers
1,665	554,772			189,171			22,899		988,884		Gross Tax
23,779	7,925,320			2,702,450			327,129	42,055,210	14,250,408	3	Gross Sales
											Gulfport
4	62	25		38	6	3.	1 45	338	211		Number of Taxpayers
1,015	2,373,773			824,282	0	24,727		16,472,334	4,608,734		Gross Tax
14,500	38,792,774	1,312,109		11,775,461	0	353,244	1 2,566,849	235,319,056	65,905,910	303,523	Gross Sales
											Gunnison
								4			Number of Taxpayers
								570			Gross Tax
								8,140			Gross Sales
											Guntown
								7	4	1	Number of Taxpayers
								102,480	34,886	3	Gross Tax
								1,464,001	498,366	5	Gross Sales
											Hatley
											Number of Taxpayers
											Gross Tax
											Gross Sales
											Hattiesburg
13	34	30		34	13	30) 45	390	124	ı	Number of Taxpayers
41,257	1,806,874	766,608		721,092	0	(228,130	18,265,755	3,368,733	3	Gross Tax
589,392	30,388,622	10,951,543		10,302,283	0	(3,259,006	260,939,363	48,159,437	,	Gross Sales
											Hazlehurst
								30	16	3	Number of Taxpayers
								848,543	181,449	9	Gross Tax
								12,122,040	2,592,130)	Gross Sales
											Heidelberg
											Number of Taxpayers
											Gross Tax
											Gross Sales
											Hernando
		12		5			5 10	62	30)	Number of Taxpayers
		36,175		23,206		(4,603	2,459,190	268,129	9	Gross Tax
		516,792		331,508			65,753		3,830,414		Gross Sales
				,,,,,					.,,		Hickory
											Number of Taxpayers
											Gross Tax
											Gross Sales
											Hickory Flat
								5			Number of Taxpayers
								2,577			Gross Tax
								2,577 36,812			Gross Tax Gross Sales
								30,812			
											Hinds Community College
											Number of Taxpayers
											Gross Tax
											Gross Sales

		Agriculture,	Mining,							
	Total for	Forestry, Fishing,	Quarrying,	Utilities	Construction	Manufacturing	Wholesale Trade	Retail Trade	Transportation &	Information
	City	and Hunting	Oil & Gas Extraction						Warehousing	
Hollandale										
Number of Taxpayers	55						4	23		
Gross Tax	870,092						213	595,296		
Gross Sales	13,682,990						3,046	8,808,812		
Holly Springs										
Number of Taxpayers	236				12	10	11	137		
Gross Tax	6,852,818				113,074	23,360	48,262	4,936,397		
Gross Sales	98,531,240				1,615,340	333,715	701,585	71,128,010		
Horn Lake										
Number of Taxpayers	443				25	19	57	196		
Gross Tax	23,481,150				257,143	354,713	802,363	14,633,223		
Gross Sales	337,975,750				3,714,534	5,142,419	12,839,292	209,348,729		
Houlka										
Number of Taxpayers	26							15		
Gross Tax	556,412							430,944		
Gross Sales	8,594,173							6,797,786		
Houston										
Number of Taxpayers	186				6	8	14	97		
Gross Tax	5,795,691				32,664	32,779	120,318	4,136,208		
Gross Sales	90,381,927				466,631	816,848	2,732,059	63,167,109		
Indianola										
Number of Taxpayers	262				8	8	18	140		
Gross Tax	9,271,409				54,978	101,629	333,486	6,422,772		
Gross Sales	145,588,481				785,405	2,355,973	12,111,537	95,971,591		
Inverness										
Number of Taxpayers	31							11		
Gross Tax	310,002							95,340		
Gross Sales	4,927,696							1,550,689		
Isola										
Number of Taxpayers	15							6		
Gross Tax	147,191							58,886		
Gross Sales	2,241,463							941,059		
Itta Bena										
Number of Taxpayers	47							26		
Gross Tax	707,396							476,946		
Gross Sales	10,257,037							6,934,782		
luka										
Number of Taxpayers	159				5	4	13	86		
Gross Tax	4,337,780				26,171	166,538	131,093			
Gross Sales	64,318,161				373,869	2,379,115	4,078,123	40,741,078		
Jackson										
Number of Taxpayers	5,155		18		246	164	888	2,224	18	4
Gross Tax	177,649,290		449,223		3,183,265		10,861,035	107,920,302		9,730,11
Gross Sales	2,755,034,794		6,456,224		45,608,916		175,424,386	1,732,550,359		139,001,68
Jonestown										
Number of Taxpayers	17							11		
Gross Tax	131,419							70,236		
Gross Sales	1,910,923							1,010,807		
Jumpertown	,,							,		
Number of Taxpayers										
Gross Tax										
Gross Sales										
Kilmichael										
Number of Taxpayers	20							15		
Gross Tax	380,185							315,029		
Gross Tax Gross Sales										
	5,438,926							4,500,417		
Kosciusko										
Number of Taxpayers	274				13		12			
Gross Tax	11,113,653				145,457		408,388			
Gross Sales	164,610,688				2,077,958	2,435,971	6,319,452	120,002,359		

	! 	Destantant		Administrative Comment		11W- O 8	A-4-				
	Real Estate,	Professional, Scientific, &	Companies &	Administrative Support, Waste Management,	Educational	Health Care & Social	Arts,	Accommodations	Other	Public	
	Leasing	Technical Services	Enterprises	& Remediation Services		Assistance		& Food Services	Services	Administration	
											Hollanda
								13		6	Number of Taxpayers
								45,554	34,53		Gross Tax
								650,774	1,064,38		Gross Sales
											Holly Spring
						4	. 6	38	1	4	Number of Taxpayers
						1,963			80,70		Gross Tax
						28,048			1,152,88		Gross Sales
						20,040	25,770	13,022,730	1,132,00		Hom Lal
	6	•		ϵ				73	4	8	Number of Taxpayers
	200,421			147,837				4,540,698	971,08		Gross Tax
	2,863,159										Gross Sales
	2,003,138	,		2,111,961				64,867,118	13,872,64	15	
										_	Houlk
										5	Number of Taxpayers
									21,54		Gross Tax
									311,49	02	Gross Sales
											Housto
								25	1	9	Number of Taxpayers
								622,676	336,83	6	Gross Tax
								8,895,377	6,823,66	9	Gross Sales
											Indiano
	4						7	47	2	22	Number of Taxpayers
	104,991						11,221	1,045,605	165,12	:3	Gross Tax
	1,499,871						160,304	14,937,211	2,532,42	11	Gross Sales
											Invernes
								5		7	Number of Taxpayers
								31,863	32,94	ł6	Gross Tax
								455,192	470,65	i5	Gross Sales
											Iso
											Number of Taxpayers
											Gross Tax
											Gross Sales
											Itta Ber
								6		4	Number of Taxpayers
								24,429	21,07		Gross Tax
								348,991	302,78		Gross Sales
								340,331	302,70	2	luk
										•	
								28		0	Number of Taxpayers
								747,570	19,74		Gross Tax
								10,679,576	283,09	96	Gross Sales
											Jackso
12	59			76					40		Number of Taxpayers
305,941	2,410,943			1,539,689					8,165,74		Gross Tax
4,370,589	35,017,427	11,415,847		22,007,415	5 0	615,772	5,394,554	348,821,596	117,537,12	8,701,273	Gross Sales
											Jonestow
											Number of Taxpayers
											Gross Tax
											Gross Sales
											Jumpertov
											Number of Taxpayers
											Gross Tax
											Gross Sales
											Kilmicha
											Number of Taxpayers
											Gross Tax
											Gross Sales
											Gross Sales Kosciusl
								20		20	
								1 179 677		20	Number of Taxpayers
								1,178,677	471,97		Gross Tax
								16,838,247	6,814,97	0	Gross Sales

		Agriculture,	Mining,							
	Total for	Forestry, Fishing,	Quarrying,	Utilities	Construction	Manufacturing	Wholesale Trade	Retail Trade	Transportation &	Information
Kaasuth	City	and Hunting	Oil & Gas Extraction						Warehousing	
Kossuth Number of Taxpayers	9							5		
Gross Tax	206,852							166,579		
Gross Sales	2,973,450									
	2,973,450							2,379,701		
Lake	4.5							_		
Number of Taxpayers	15							7		
Gross Tax	436,868							293,094		
Gross Sales	6,241,616							4,187,054		
Lambert										
Number of Taxpayers	24							11		
Gross Tax	167,221							88,859		
Gross Sales	2,396,680							1,269,409		
Laurel										
Number of Taxpayers	860		14		33	42	69	450	6	9
Gross Tax	48,483,919		765,441		419,326	1,714,597	3,821,909	30,897,133	5,223	1,776,576
Gross Sales	740,572,103		10,934,875		5,990,490	34,674,896	59,789,256	473,776,712	74,614	25,379,656
Leakesville										
Number of Taxpayers	57							32		
Gross Tax	1,559,917							1,176,499		
Gross Sales	22,333,642							16,856,222		
Learned	22,000,042							10,000,222		
Number of Taxpayers										
Gross Tax										
Gross Sales										
Leland										
Number of Taxpayers	130				5		11	58		
Gross Tax	2,858,365				38,048		413,951	1,467,300		
Gross Sales	50,078,191				543,541		12,483,178	23,462,015		
Lena										
Number of Taxpayers	5									
Gross Tax	115,811									
Gross Sales	1,654,440									
Lexington										
Number of Taxpayers	93					4	5	54		
Gross Tax	2,186,381					5,298	119,251	1,656,431		
Gross Sales	33,437,976					75,680	3,729,254	23,715,224		
Liberty	55,151,515						-,,			
Number of Taxpayers	49							31		
Gross Tax	1,300,716							919,210		
Gross Sales	18,983,633							13,211,787		
Long Beach										
Number of Taxpayers	347				39		23			
Gross Tax	7,493,820				286,057		111,291	3,653,300		
Gross Sales	108,547,853				4,086,523	677,594	1,589,873	53,654,006		
Louin										
Number of Taxpayers	11							8		
Gross Tax	137,802							83,632		
Gross Sales	1,968,599							1,194,738		
Louise										
Number of Taxpayers	9									
Gross Tax	92,744									
Gross Sales	1,328,051									
Louisville	,,									
Number of Taxpayers	251				15	13	16	138		
Gross Tax	10,463,700				134,466		267,827	7,449,653		
Gross Sales	160,125,845				1,920,942	1,991,696	4,527,156	116,324,227		
Lucedale										
Number of Taxpayers	207					6	8			
Gross Tax	11,982,175					26,954	508,881	8,966,255		
Gross Sales	182,528,906					385,051	10,781,277	135,863,906		

	D15:::	Desc.		Administrative of the control of the		1112 0 1	• •		I		
Finance &	Real Estate, Rental &	Professional, Scientific, &	Management of Companies &	Administrative Support, Waste Management,	Educational	Health Care & Social	Arts,	t, Accommodations	Other	Public	
Insurance	Leasing	Technical Services	Enterprises	& Remediation Services		Assistance		& Food Services	Services	Administration	
				<u> </u>		7.00.010.100	a noorounon	<u> </u>	00.7.000	714111111111111111111111111111111111111	Kossut
											Number of Taxpayers
											Gross Tax
											Gross Sales
											Lak
											Number of Taxpayers
											Gross Tax
											Gross Sales
											Lambe
								8			Number of Taxpayers
								793			Gross Tax
								11,332			Gross Sales
								11,332			
	10	10		11		4.		2 404	_	1	Laun
	13			11		11		3 121			Number of Taxpayers
	308,131			173,420			64,32				Gross Tax
	4,401,865	84,283		2,478,709			918,87	75,636,310	29,692,05	U	Gross Sales
										_	Leakesvill
								5		9	Number of Taxpayers
								92,624			Gross Tax
								1,323,199	1,220,18	5	Gross Sales
											Learne
											Number of Taxpayers
											Gross Tax
											Gross Sales
											Lelan
							1	2 22	1	3	Number of Taxpayers
							1,16	51 258,597	126,89	8	Gross Tax
							16,59	3,694,241	1,915,20	1	Gross Sales
											Len
											Number of Taxpayers
											Gross Tax
											Gross Sales
											Lexingto
								14		7	Number of Taxpayers
								169,239	34,53	0	Gross Tax
								2,417,694	493,28	0	Gross Sales
											Libert
								5	;	4	Number of Taxpayers
								107,472	2,23	8	Gross Tax
								1,535,319	31,96	9	Gross Sales
											Long Beac
	11	10		9			1	6 52	. 2	7	Number of Taxpayers
	180,870	3,254		219,752			1,05	1,609,459	362,13	1	Gross Tax
	2,583,861	46,486		3,139,319			15,10	0 22,992,271	5,181,36	6	Gross Sales
											Loui
											Number of Taxpayers
											Gross Tax
											Gross Sales
											Louis
											Number of Taxpayers
											Gross Tax
											Gross Sales
											Louisvill
	4	ı						20		3	Number of Taxpayers
								1 200 774			
	94,817							1,208,774			Gross Tax
	1,358,041							17,268,195	7,012,96	ס	Gross Sales
										_	Lucedal
	6						1	36		7	Number of Taxpayers
	119,054)	1,221,848			Gross Tax
	1,700,775)				()	17,454,969	3,402,06	1	Gross Sales

		Agriculture,	Mining,							
	Total for	Forestry, Fishing,	Quarrying,	Utilities	Construction	Manufacturing \	Vholesale Trade	Retail Trade	Transportation &	Information
	City	and Hunting	Oil & Gas Extraction	Otilities	Gonsti dotton	munuluotuinig 1	moiosaic maac	Retuil Trade	Warehousing	imormation
Lula	,									
Number of Taxpayers	10							5		
Gross Tax	29,139							6,783		
Gross Sales	422,835							96,903		
Lumberton										
Number of Taxpayers	47							24		
Gross Tax	893,329							581,931		
Gross Sales	12,809,325							8,357,295		
Lyon	12,000,020							0,007,200		
Number of Taxpayers	12							6		
Gross Tax	136,483							70,140		
Gross Sales										
	1,961,838							1,002,003		
Maben										
Number of Taxpayers	24							15		
Gross Tax	468,998							349,306		
Gross Sales	6,815,978							5,053,841		
Macon										
Number of Taxpayers	124					9		68		
Gross Tax	3,125,559					27,973		2,222,047		
Gross Sales	45,241,463					475,917		32,007,044		
Madison										
Number of Taxpayers	721				68	30	71	336		
Gross Tax	41,216,062				477,901	178,600	196,009	31,091,443		2,525,48
Gross Sales	589,999,658				6,844,169	3,001,500	3,040,160	444,219,594		36,078,40
Magee										
Number of Taxpayers	256				5	7	13	142		
Gross Tax	11,365,823				73,356	12,076	676,828	7,619,059		
Gross Sales	166,753,718				1,047,945	172,519	12,741,787	109,404,229		
Magnolia										
Number of Taxpayers	80					4		40		
Gross Tax	2,043,200					24,437		1,070,162		
Gross Sales	37,006,517					349,100		15,465,084		
Mantachie										
Number of Taxpayers	49							27		
Gross Tax	1,301,321							971,257		
Gross Sales	19,245,759							13,898,259		
Mantee	10,2 10,7 00							10,000,200		
Number of Taxpayers	7							5		
Gross Tax	159,501							25,083		
Gross Sales	2,286,007							365,560		
Marietta	_							_		
Number of Taxpayers	9							7		
Gross Tax	249,321							168,789		
Gross Sales	3,602,580							2,411,273		
Marion										
Number of Taxpayers	55				4			30		
Gross Tax	1,226,956				40,749			753,402		
Gross Sales	18,209,500				582,134			11,392,570		
Marks										
Number of Taxpayers	82							49		
Gross Tax	1,198,892							845,972		
Gross Sales	17,770,980							12,696,289		
Mathiston										
Number of Taxpayers	33							17		
		1						613,873		
Gross Tax	957,721									
Gross Tax Gross Sales	957,721 13,761,670							8,769,608		
Gross Sales								8,769,608		
Gross Sales Mayersville								8,769,608		
Gross Sales								8,769,608		

	Real Estate,	Professional,	Management of	Administrative Support,		Health Care &	Arts,				
Finance &	Rental &	Scientific, &	Companies &	Waste Management,	Educational	Social		Accommodations	Other	Public	
Insurance	Leasing	Technical Services	Enterprises	& Remediation Services		Assistance		& Food Services	Services	Administration	
											Lu
											Number of Taxpayers
											Gross Tax
											Gross Sales
											Lumberto
								11		4	Number of Taxpayers
								72,139	9,77		Gross Tax
								1,030,563	139,59		Gross Sales
								1,000,000	100,00	-	Lyc
											Number of Taxpayers
											Gross Tax
											Gross Sales
											Mabe
											Number of Taxpayers
											Gross Tax
											Gross Sales
											Maco
								23		9	Number of Taxpayers
								321,850	160,58	9	Gross Tax
								4,597,853	2,384,69	1	Gross Sales
											Madiso
	6	37		21	1 6	10) 17	7 73	3	2	Number of Taxpayers
	47,919	388,651		171,839	9 0	5,176	114,211	5,121,119	254,56	0	Gross Tax
	684,552	2 5,552,155		2,454,844	1 0	73,938	1,631,583	73,158,841	3,636,56	7	Gross Sales
											Mage
	7	7		4	1			44	2	4	Number of Taxpayers
	187,958			16,341				1,817,737	198,92		Gross Tax
	2,685,115			233,447				25,967,665	2,842,54		Gross Sales
	_,,,,,,,			,					_,,	_	Magnoli
							5	5 15		6	Number of Taxpayers
							(23,24		Gross Tax
							(Gross Sales
							(3,216,053	336,71	1	
											Mantach
								9			Number of Taxpayers
								136,549			Gross Tax
								1,950,698			Gross Sales
											Mante
											Number of Taxpayers
											Gross Tax
											Gross Sales
											Mariet
											Number of Taxpayers
											Gross Tax
											Gross Sales
											Mario
								5		7	Number of Taxpayers
								75,176	142,60	8	Gross Tax
								1,073,943	2,037,25	2	Gross Sales
											Mark
								19		5	Number of Taxpayers
								157,682	6,71		Gross Tax
								2,252,598	95,89		Gross Sales
								_,_52,550	55,50		Mathisto
								۔		4	Number of Taxpayers
								5 60 222			
								60,323	12,10		Gross Tax
								861,757	172,89	4	Gross Sales
											Mayersvil
											Number of Taxpayers
											Gross Tax
											Gross Sales

		Agriculture,	Mining,							
	Total for	Forestry, Fishing,	Quarrying,	Utilities	Construction	Manufacturing	Wholesale Trade	Retail Trade	Transportation &	Information
	City	and Hunting	Oil & Gas Extraction						Warehousing	
McComb										
Number of Taxpayers	582				21	11	18	327		
Gross Tax	30,819,917				158,384	72,814	1,242,836	22,120,565		1,114,49
Gross Sales	459,601,876				2,262,631	1,040,196	20,659,031	331,936,051		15,921,33
McCool										
Number of Taxpayers	6							4		
Gross Tax	109,687							92,113		
Gross Sales	1,568,321							1,315,899		
McLain										
Number of Taxpayers	13							11		
Gross Tax	296,398							258,431		
Gross Sales	4,234,353							3,691,868		
Meadville										
Number of Taxpayers	40					6		22		
Gross Tax	693,455					15,109		467,306		
Gross Sales	9,936,328					215,847		6,678,743		
Mendenhall										
Number of Taxpayers	133				8	6		74		
Gross Tax	3,334,877				32,447	6,115		2,501,880		
Gross Sales	51,496,796				463,528	87,357		37,122,804		
Meridian										
Number of Taxpayers	1,469			4	65	55	99	730	6	1
Gross Tax	81,544,085			1,997,993	868,135	1,009,671	6,210,339	52,817,152	94,898	2,435,39
Gross Sales	1,235,119,595			29,602,465	12,474,851	14,444,859	101,411,982	802,746,236	1,355,680	34,791,32
Merigold										
Number of Taxpayers	16							7		
Gross Tax	426,713							304,655		
Gross Sales	6,120,361							4,352,213		
Metcalfe										
Number of Taxpayers	8							4		
Gross Tax	71,896							34,750		
Gross Sales	1,047,528							508,140		
Mississippi Gulf Coast CC										
Number of Taxpayers										
Gross Tax										
Gross Sales										
Mississippi State University										
Number of Taxpayers	21									
Gross Tax	2,423,581									
Gross Sales	34,622,583									
MS Valley State University	04,022,000									
Number of Taxpayers										
Gross Tax										
Gross Sales										
Mize Gloss Sales										
Number of Taxpayers	23							8		
Gross Tax	545,588							281,801		
Gross Sales	7,933,979							4,144,741		
Monticello	1,000,019							7,144,141		
Number of Taxpayers	105					4	4	53		
Gross Tax	2,602,255					8,672	77,264	1,740,728		
Gross Tax Gross Sales										
	37,515,321					212,689	1,103,776	25,045,189		
Montrose										
Number of Taxpayers										
Gross Tax										
Gross Sales										
Moorhead										
Number of Taxpayers	28						5			
Gross Tax	537,978						21,923			
Gross Sales	8,333,620						410,315	5,931,412		

	Real Estate,	Profossional	Management -f	Administrative Command		Health Care &	Λ,,,,,				
Finance &	Real Estate,	Professional, Scientific, &	Companies &	Administrative Support, Waste Management,	Educational	Social	Arts,	Accommodations	Other	Public	
Insurance	Leasing	Technical Services	Enterprises	& Remediation Services		Assistance		& Food Services	Services	Administration	
											McCor
	14	7		8			5 10	97	53		Number of Taxpayers
	249,936	26,999		125,738			23,325	4,351,231	800,938		Gross Tax
	3,570,517			1,798,814					11,453,589		Gross Sales
											McCo
											Number of Taxpayers
											Gross Tax
											Gross Sales
											McLi
											Number of Taxpayers
											Gross Tax
											Gross Sales
											Meadv
								4			Number of Taxpayers
								10,187			Gross Tax
								145,526			Gross Sales
											Mendent
								23	12		Number of Taxpayers
								232,305	88,967		Gross Tax
								3,318,640	1,270,964		Gross Sales
											Merid
10	28	20		22	8	25	5 39	226	118		Number of Taxpayers
24	1,076,954			463,661	0				2,805,863		Gross Tax
341	23,496,488			6,623,728					40,114,458		Gross Sales
• • • • • • • • • • • • • • • • • • • •	20,100,100	2,200,000		0,020,720	·	211,000	, , , , , , , , ,	100,020,770	10,111,100		Merig
								5			Number of Taxpayers
								51,356			Gross Tax
								733,661			Gross Sales
											Metca
											Number of Taxpayers
											Gross Tax
											Gross Sales
											Mississippi Gulf Coast
											Number of Taxpayers
											Gross Tax
											Gross Sales
											Mississippi State University
					13						Number of Taxpayers
					1,043						Gross Tax
					14,906						Gross Sales
											MS Valley State Univers
											Number of Taxpayers
											Gross Tax
											Gross Sales
											M
								_			
								54.070	4		Number of Taxpayers
								51,372	6,576		Gross Tax
								733,879	107,669		Gross Sales
											Montic
								18	14		Number of Taxpayers
								403,548	59,486		Gross Tax
								5,764,977	849,800		Gross Sales
											Montre
											Number of Taxpayers
											Gross Tax
											Gross Sales
											Moorhe
								_			
								7			Number of Taxpayers
								49,843			Gross Tax
						I .		712,039			Gross Sales

Post			Agriculture,	Mining,							
Name of Tocomys 1		Total for			Utilities	Construction	Manufacturing	Wholesale Trade	Retail Trade	Transportation &	Information
Surface Care		City									
Cours Ture	Morgan City										
Common	Number of Taxpayers										
Martiner of Topogram 2 - Green Tax - 20-95/09 - Green Solver - 30,000/09 - 30,0000/09 - 30	Gross Tax										
Martine of Topogones 9.0 (2000) (1000											
Gross Tax	Morton										
Come Cellant 38,600.48 38,600.48 32,000.68 3											
Number of Tourneys											
Number of Transpers		38,620,491				321,985	3,436,452	63,712	23,266,686		
Cross Tax		0.57					4.4	0.4	455		
Column 15,079 a.20											
Namether of Taucayers 2 2 1 1 1 1 1 1 1 1 1 1 1 1 1 1 1 1 1											
Number of Taugyeys 22 (1972 11		150,070,320				2,943,279	030,904	14,000,333	64,737,466		
Gover Tax		22							11		
Consider 1,440,364 1,440											
Marrier of Taxapayers											
Number of Tangayers 34 (*** 15,043 54,056 54	Mt. Olive	5,515,207							1,440,004		
Goss Tax		34						5	15		
Cores Sales 7,491,676 220,006 4,696,007											
Number of Taxonyers 12											
Nominary of Targayers 12 (Cross Tark 266,466 (Cross Tark 4,160,000	Myrtle							-,			
Cross Sales 4,154,039 2,594,746		12							6		
Cross Sales 4,154,039 2,594,746											
Number of Taxpayers 854 27 28 32 44 356 1510 51 Gross Tax 29.894.229 259.059 257.055 407.839 1.435.332 19.088.449 1.510.811 Gross Stac 47.362.262 3.701.409 3.671,409 5.827.505 21.367.966 258.813.631 21.583.119 cetted on Number of Taxpayers 80 7.000 53810s 30.284.154 1894.337 22.371 1.198.473 117.101.355 1894.404 11.198.473 117.101.355 1894.405 117.101.355 1894.405 117.101.355 1894.405 117.101.355 11											
Gross Tax	Natchez										
Circle Sales	Number of Taxpayers	854		27		26	32	44	356		
Number of Taxpayers	Gross Tax	29,894,229		259,099		257,005	407,839	1,435,332	19,098,849		1,510,81
Number of Taxpayers 80 Gross Tax 1,894,337 Gross Sales 30,284,154 lew Albany Number of Taxpayers 415 Gross Tax 18,018,393 Gross Tax 18,018,393 Gross Sales 208,477,273 Gross Sales 208,477,273 Humber of Taxpayers 10 Gross Tax 721,284 Gross Sales 10,550,275 Gross Tax 721,284 Gross Sales 10,550,275 Gross Tax 476,448 Gross Sales 6,815,292 Gross Tax 476,448 Gross Sales 78,148,386 Gross Sales 7	Gross Sales	447,362,262		3,701,409		3,671,499	5,827,525	21,367,966	286,813,631		21,583,110
Gross Tax	Nettleton										
Gross Sales 30.284.154 w Albarry Number of Taxpayers 415 Gross Tax 18.018.393 Gross Sales 288.477.273 ew Augusta Number of Taxpayers 16 Gross Tax 721.294 Gross Tax 721.294 Gross Tax 478.448 Number of Taxpayers 23 Gross Sales 6.815.292 ewton Number of Taxpayers 15 Gross Tax 478.448 Toross Tax 478.448 Toross Tax 5.222.335 Toross Tax 5.222.335 Toross Tax 5.222.335 Toross Tax 5.222.335 Toross Tax 6.848.848 Lorith Carrollton Number of Taxpayers 20 Toross Tax 6.848.848 Lorith Carrollton Number of Taxpayers 20 Toross Tax 6.848.848 Lorith Carrollton Number of Taxpayers 20 Toross Tax 6.848.848 Lorith Carrollton Number of Taxpayers 20 Toross Tax 6.8488 Lorith Carrollton Number of Taxpayers 20 Toross Tax 6.84888 Lorith Carrollton Number of Taxpayers 20 Toross Tax 6.84888 Lorith Carrollton Number of Taxpayers 20 Toross Tax 6.84888 Lorith Carrollton Number of Taxpayers 20 Toross Tax 6.84888 Lorith Carrollton Number of Taxpayers 18 Toross Tax 6.84888 Lorith Carrollton Number of Taxpayers 20 Toross Tax 6.84888 Lorith Carrollton Number of Taxpayers 20 Toross Tax 6.84888 Lorith Carrollton Number of Taxpayers 20 Toross Tax 6.84888 Lorith Carrollton Number of Taxpayers 24 Lorith Carrollton Lorith Carrollto	Number of Taxpayers	80					7		40		
Number of Taxpayers 415 19 16 16 218 Gross Tax 18,018,333 302,484 91,972 3937,152 12,475,276 Gross Sales 288,477,273 4,321,199 1,490,328 14,025,215 188,678,819 ten Augusta Number of Taxpayers 16 10,550,275 15 15 53,218 Gross Sales 10,550,275 15 15 533,218 Gross Sales 6,815,292 57 15 15 15 15 15 15 15 15 15 15 15 15 15	Gross Tax	1,894,337					22,371		1,196,473		
Number of Taxpayers 415 Gross Tax 18,018,393 Gross Slave 28,477,273 A,321,199 1,490,328 14,025,215 12,475,276 Walgusta Number of Taxpayers 16 Gross Tax 721,264 Gross Tax 721,645 Gross Tax 721,645 Gross Tax 476,448 Gross Sales 6,815,292 Lew Hebron Number of Taxpayers 143 Gross Tax 476,448 Gross Sales 6,815,292 Lew Hord Taxpayers 143 Gross Tax 476,448 Gross Tax 5,222,335 Gross Tax 1,131 Gross Ta	Gross Sales	30,284,154					319,588		17,101,355		
Gross Tax 18,018,393 Gross Sales 288,477,273 4,321,199 1,490,328 14,025,215 186,678,819 186,078,819 18	New Albany										
Gross Sales 268,477,273	Number of Taxpayers	415				19	16	16	218		
Number of Taxpayers	Gross Tax	18,018,393				302,484	91,972	937,152	12,475,276		
Number of Taxpayers 16 Gross Tax 721,264 Gross Sales 10,550,275 leve Hebron Number of Taxpayers 23 Gross Tax 476,448 Gross Sales 6,815,292 elevetor Number of Taxpayers 143 Gross Tax 5,222,335 Gross Sales 76,148,846 Ortos Taxpayers 20 Gross Tax 422,488 Gross Tax 5,223,355 Ortos Taxpayers 20 Gross Tax 5,223,355 Ortos Taxpayers 20 Gross Tax 6,224,385 Ortos Taxpayers 20 Gross Tax 6,224,846 Ortos Sales 3,184,263 Ortos Taxpayers 20 Gross Tax 422,488 Ortos Sales 3,184,263 Ortos Taxpayers 20 Ortos Taxpayers 318 Ortos Taxpayers 324 Ortos Taxpayers 325 Ortos Taxpayers 324 Ortos Taxpayers 325 Ortos Taxpayers 324 Ortos Taxpayers 325 Ortos Tax	Gross Sales	268,477,273				4,321,199	1,490,328	14,025,215	186,678,819		
Gross Tax 721,264 Gross Sales 10,550,275 lew Hebron Number of Taxpayers 23 Gross Tax 476,448 Gross Sales 6,815,292 lewton Number of Taxpayers 143 Gross Tax 5,222,335 Gross Tax 5,222,335 Gross Tax 76,148,846 loth Carrolllon Number of Taxpayers 20 Gross Sales 76,148,848 loth Carrolllon Number of Taxpayers 20 Gross Tax 222,488 Gross Sales 3,184,283 loxapater Number of Taxpayers 18 Gross Tax 458,025 Gross Sales 7,245,644 loxalidand Number of Taxpayers 24 Gross Tax 398,315	New Augusta										
Cross Sales 10,550,275											
Hew Hebron Number of Taxpayers 23 Gross Tax 476,448 Gross Sales 6,815,292 Hewton Number of Taxpayers 143 Gross Tax 5,222,335 Gross Tax 5,222,335 Gross Tax 6,148,846 Horth Carrollton Number of Taxpayers 20 Gross Tax 222,488 Gross Sales 3,184,263 Hoxapater Number of Taxpayers 18 Gross Tax 4,262,848 Gross Sales 3,184,263 Hoxapater Number of Taxpayers 18 Gross Tax 4,58,025 Gross Sales 7,245,644 Number of Taxpayers 24 Gross Tax 398,315 Number of Taxpayers 24 Gross Tax 398,315											
Number of Taxpayers 23 Gross Tax 476,448 Gross Sales 6,815,292 lewton Number of Taxpayers 143 Gross Tax 5,222,335 Gross Tax 5,222,335 Gross Sales 76,148,846 loth Carrollton Number of Taxpayers 20 Gross Tax 222,488 Gross Sales 3,184,263 loxapater Number of Taxpayers 18 Gross Tax 458,025 Gross Tax 458,025 Gross Sales 7,245,644 Number of Taxpayers 24 Gross Sales 7,245,644 Number of Taxpayers 24 Gross Tax 398,315 Number of Taxpayers 25 Gross Tax 458,025 Gross T		10,550,275							8,149,597		
Gross Tax 476,448 Gross Sales 6,815,292 lewton Number of Taxpayers 143 Gross Sales 76,148,846 Gross Sales 76,148,846 loth Carrollton Number of Taxpayers 20 Gross Tax 222,488 Gross Sales 3,184,263 loxapater Number of Taxpayers 18 Gross Sales 7,245,644 Aukland Number of Taxpayers 24 Gross Sales 7,245,644 Aukland Number of Taxpayers 24 Gross Tax 398,315		00							4.5		
Gross Sales 6,815,292 5,217,758 elevton Number of Taxpayers 143 5 9 4 75 Gross Tax 5,222,335 15,131 34,405 2,219 3,946,294 218,044 491,499 31,701 57,500,094 218,044 491,499 3											
Number of Taxpayers 143 Gross Tax 5,222,335 Gross Sales 76,148,846 Orth Carrollton Number of Taxpayers 20 Gross Sales 3,184,263 Oxogaster Number of Taxpayers 18 Gross Tax 458,025 Gross Sales 7,245,644 Number of Taxpayers 24 Gross Tax 398,315 Number of Taxpayers 25 Gross Tax 458,025 Gross Sales 7,245,644 Number of Taxpayers 24 Gross Tax 398,315 Number of Taxpayers 24 Gross Tax 398,315											
Number of Taxpayers 143 Gross Tax 5,222,335 Gross Sales 76,148,846 Orth Carrollton Number of Taxpayers 20 Gross Sales 3,184,263 Oxogater Number of Taxpayers 18 Gross Tax 458,025 Gross Sales 7,245,644 Number of Taxpayers 24 Gross Tax 398,315 Number of Taxpayers 25 Gross Tax 458,025 Gross Sales 7,245,644 Number of Taxpayers 24 Gross Tax 398,315		0,013,292							5,217,756		
Gross Tax 5,222,335 Gross Sales 76,148,846 Orth Carrollton Number of Taxpayers 20 Gross Sales 3,184,263 Oxapater Number of Taxpayers 18 Gross Tax 458,025 Gross Sales 7,245,644 Oxidated Number of Taxpayers 24 Gross Tax 398,315 Number of Taxpayers 24 Gross Tax 398,315		1/13				5	۵	1	75		
Gross Sales 76,148,846 218,044 491,499 31,701 57,500,094 orth Carrollton Number of Taxpayers 20 Gross Tax 222,488 Gross Sales 3,184,263 22,169,598 orthographic o											
Number of Taxpayers 20 Gross Tax 222,488 Gross Sales 3,184,263 loxapater Number of Taxpayers 18 Gross Tax 458,025 Gross Sales 7,245,644 Pakland Number of Taxpayers 24 Gross Tax 398,315 Number of Taxpayers 24 Gross Tax 398,315											
Number of Taxpayers 20 Gross Tax 222,488 Gross Sales 3,184,263 loxapater Number of Taxpayers 18 Gross Tax 458,025 Gross Sales 7,245,644 Pakland Number of Taxpayers 24 Gross Tax 398,315 13 151,872 2,169,598 12 2,169,598 12 359,953 55,142,181 11 11 294,880	North Carrollton	.,,					,	2.,.01	. , , , , , , , , , , , , , , , , , , ,		
Gross Tax 222,488 Gross Sales 3,184,263 loxapater Number of Taxpayers 18 Gross Tax 458,025 Gross Sales 7,245,644 Pakland Number of Taxpayers 24 Gross Tax 398,315 151,872 2,169,598 2,169,598 12 359,953 359,953 5,142,181 11 294,880		20							13		
Gross Sales 3,184,263 loxapater Number of Taxpayers 18 Gross Tax 458,025 Gross Sales 7,245,644 loakland Number of Taxpayers 24 Gross Tax 398,315 2,169,598 2,169,598 2,169,598 12 359,953 5,142,181 11 294,880											
Ioxapater 12 Number of Taxpayers 18 Gross Tax 458,025 Gross Sales 7,245,644 Dakland 5,142,181 Number of Taxpayers 24 Gross Tax 398,315 11 294,880											
Gross Tax 458,025 Gross Sales 7,245,644 Pakland Number of Taxpayers 24 Gross Tax 398,315 Gross Tax 398,315 359,953 5,142,181 11 294,880	Noxapater										
Gross Sales 7,245,644 Dakland 5,142,181 Number of Taxpayers 24 Gross Tax 398,315 11 294,880		18							12		
Number of Taxpayers 24 Gross Tax 396,315 294,880	Gross Tax	458,025							359,953		
Number of Taxpayers 24 Gross Tax 398,315 294,880	Gross Sales	7,245,644							5,142,181		
Gross Tax 398,315 294,880	Oakland										
	Number of Taxpayers	24							11		
Cross Salas 5.745.406	Gross Tax	398,315							294,880		
GIUSS GAIES 3,7 13,180 4,235,7U1	Gross Sales	5,715,196							4,235,701		

	D1	Doof!!		A -l		11W- 0 9	A-4-				
Finance &	Real Estate, Rental &	Professional, Scientific, &	Companies &	Administrative Suppor Waste Management,		Health Care &	Arts,	Accommodations	Other	Public	
Insurance	Leasing	Technical Services	Enterprises	& Remediation Service		Assistance		& Food Services	Services	Administration	
in Surumoc	Louding	Teeliniear eervices	Litterprises	a remediation cervice	ocivices	Assistance	u necreation	a i ooa oci vices	CCIVICCS	Administration	Morgan C
											Number of Taxpayers
											Gross Tax
											Gross Sales
										_	Morto
								15		4	Number of Taxpayers
								391,938	27,93		Gross Tax
								5,599,111	399,06	3	Gross Sales
											Moss Po
	4	7					11	76	2	9	Number of Taxpayers
	32,566	82,370					8,380	1,909,380	314,11	5	Gross Tax
	465,232	1,176,719					119,708	27,276,860	4,487,35	4	Gross Sales
											Mound Bay
											Number of Taxpayers
											Gross Tax
											Gross Sales
											Mt. Oli
								7			Number of Taxpayers
								31,344			Gross Tax
								447,768			Gross Sales
								,			Myr
											Number of Taxpayers
											Gross Tax
											Gross Sales
										_	Natch
	20				16 5					3	Number of Taxpayers
	494,427			116,39			0 85,192	4,904,827	585,19	7	Gross Tax
	11,185,021	684,424		1,662,77	75 (0 1,217,024	70,233,195	8,485,60	7	Gross Sales
											Nettleto
								12	1	4	Number of Taxpayers
								227,818	81,83	8	Gross Tax
								3,254,550	1,173,64	3	Gross Sales
											New Alba
5	9	9					5 10	62	3	8	Number of Taxpayers
16,046	120,307	14,629					0 4,264	2,580,728	501,67	4	Gross Tax
229,235	1,776,584	208,980					0 60,919	36,867,545	7,167,35	3	Gross Sales
											New Augus
											Number of Taxpayers
											Gross Tax
											Gross Sales
											New Hebr
											Number of Taxpayers
											Gross Tax
											Gross Sales
											Newt
								21	1	8	Number of Taxpayers
								656,349	145,41	9	Gross Tax
								9,376,414	2,077,47	5	Gross Sales
											North Carrollt
											Number of Taxpayers
											Gross Tax
											Gross Sales
											Noxapa
											Number of Taxpayers
											Gross Tax
											Gross Sales
											Oakla
								5			Number of Taxpayers
								38,174			Gross Tax
			I					545,336			Gross Sales

		Agriculture,	Mining,							
	Total for City	Forestry, Fishing,	Quarrying, Oil & Gas Extraction	Utilities	Construction	Manufacturing	Wholesale Trade	Retail Trade	Transportation & Warehousing	Information
Ocean Springs	Oity	and Hunting	On a das Extraction						Waterloasing	
Number of Taxpayers	776				40	25	47	321	6	
Gross Tax	26,359,712				302,914					1,781,76
Gross Sales	381,334,309				4,327,338		10,111,367			25,453,72
Okolona										
Number of Taxpayers	83					5		50		
Gross Tax	1,590,467					2,748		1,192,115		
Gross Sales	23,246,749					39,256		17,126,459		
Olive Branch										
Number of Taxpayers	980				70	81	117	410	12	1
Gross Tax	55,501,061				1,080,658					2,545,60
Gross Sales	822,287,982				15,437,967					36,365,84
Osyka										
Number of Taxpayers	21							13		
Gross Tax	297,042							172,228		
Gross Sales	4,257,587							2,465,546		
Oxford	1,201,001							2,100,010		
Number of Taxpayers	904				60	20	33	414	5	1
Gross Tax	50,012,919				782,720					3,394,84
Gross Sales	746,828,002				18,710,245		11,754,241	465,079,971		48,497,78
Pace	740,020,002				10,710,240	2,000,010	11,704,241	400,070,071	00,070	40,407,70
Number of Taxpayers	6							4		
Gross Tax	36,730							16,642		
Gross Sales	528,716							237,738		
	520,716							237,730		
Pachuta Number of Tayneyers	11							4		
Number of Taxpayers	11									
Gross Tax	114,409							67,740		
Gross Sales	1,634,418							967,710		
Paden										
Number of Taxpayers										
Gross Tax										
Gross Sales										
Pascagoula	000				4.0	20	44	200		
Number of Taxpayers	693				48					
Gross Tax	29,346,600				265,152					
Gross Sales	439,337,561				3,882,525	4,875,830	9,324,883	310,251,782		
Pass Christian										
Number of Taxpayers	182				24					
Gross Tax	6,775,949				302,722		49,824			
Gross Sales	97,156,394				4,669,004	1,102,347	711,765	73,215,704		
Paulding										
Number of Taxpayers										
Gross Tax										
Gross Sales										
Pearl							,			
Number of Taxpayers	897				60					
Gross Tax	59,426,021				805,188					2,031,23
Gross Sales	876,533,794				11,502,679	16,569,245	71,267,007	588,900,323	901,753	29,017,69
Pelahatchie							_			
Number of Taxpayers	58				5		7			
Gross Tax	1,987,805				156,176		48,728			
Gross Sales	30,457,459				2,231,082		698,456	20,560,819		
Petal										
Number of Taxpayers	331				18					:
Gross Tax	13,080,866				170,106					853,20
Gross Sales	187,963,616				2,430,085	762,828	4,437,384	138,883,444		12,188,58
Philadelphia										
Number of Taxpayers	407				23	11	26	231		
Gross Tax	22,302,605				504,697					
Gross Sales	358,694,843	i e			7,211,812	1,270,794	34,273,991	251,092,103		

	Pagi Estata	Professional	Management of	Administrative Comes		Health Care &	Arto				
Finance &	Real Estate, Rental &	Professional, Scientific, &	Companies &	Administrative Support, Waste Management,	Educational		Arts,	Accommodations	Other	Public	
Insurance	Leasing	Technical Services		& Remediation Services		Assistance		& Food Services	Services	Administration	
											Ocean Spring
	24	16		9		12	56	157	49)	Number of Taxpayers
	220,269	57,499		134,418		0	45,345	4,567,476	615,176	;	Gross Tax
	3,146,701	821,414		1,920,257		0	647,780	65,249,651	8,788,232	!	Gross Sales
											Okolon
								12	7	,	Number of Taxpayers
								99,823	39,595	i	Gross Tax
								1,426,044	565,643	1	Gross Sales
											Olive Branc
	27	15		15	8	7	16	117	69)	Number of Taxpayers
	126,049	17,322		225,226	0	0	239,790	8,232,135	1,869,968	1	Gross Tax
	1,990,295	247,457		3,217,518	0	0	3,425,572	117,601,933	26,762,741		Gross Sales
											Osyk
									5	i	Number of Taxpayers
									18,733	1	Gross Tax
									267,618	1	Gross Sales
											Oxfor
6	18	35		20	4	14			45		Number of Taxpayers
7,535	78,153	392,103		209,379	0	92	215,970	10,738,094	1,303,618		Gross Tax
107,643	1,116,471	5,601,475		2,991,127	0	1,317	3,085,291	153,401,341	18,623,116	i	Gross Sales
											Pac
											Number of Taxpayers
											Gross Tax
											Gross Sales
											Pachu
											Number of Taxpayers
											Gross Tax
											Gross Sales
											Pade
											Number of Taxpayers
											Gross Tax
											Gross Sales
		_									Pascagou
4	17	7		10		6		108	57		Number of Taxpayers
63,013	178,734	9,826		328,521		0			957,836		Gross Tax
900,181	2,553,344	140,369		4,693,155		0	1,984,702	52,312,012	13,683,369	1	Gross Sales
	_			_							Pass Christia
	9			5			21	27	400.007		Number of Taxpayers
	19,488	833		3,247			88,767	516,162	128,937		Gross Tax
	278,401	11,893		46,383			1,268,102	7,373,748	1,841,960		Gross Sales
											Pauldir Number of Taxpayers
											Gross Tax Gross Sales
5	26	10		19	4	4	. 10	103	78	1	Pea Number of Taxpayers
149,203	26 845,910	24,422		837,897	0			5,815,121	2,305,465		Gross Tax
	12,085,021	348,883		11,985,406	0						Gross Sales
2,131,470	12,005,021	340,003		11,905,400	U		1,154,636	83,073,158	33,220,747		
											Pelahatch
								04 229	422.450		Number of Taxpayers
								94,228	133,450		Gross Tax
								1,346,121	1,906,428	1	Gross Sales
		_		_			_				Pet
		8		5		4	9		35		Number of Taxpayers
		74,207		15,915		0			316,107		Gross Tax
		1,060,099		227,358		0	333,136	20,005,394	4,520,036	i	Gross Sales
											Philadelph
	10			4		5		59	25		Number of Taxpayers
	322,314			45,158		0		2,270,866	436,119		Gross Tax
	8,066,217			646,318		0	1	32,440,943	6,294,482		Gross Sales

		Agriculture,	Mining,							
	Total for City	Forestry, Fishing,	Quarrying, Oil & Gas Extraction	Utilities	Construction	Manufacturing	Wholesale Trade	Retail Trade	Transportation & Warehousing	Information
Picayune	City	and number	Oli & Gas Extraction						warenousing	
Number of Taxpayers	559				22	25	48	268	4	6
Gross Tax	25,424,964				34,291	54,047	230,339		4,018	1,090,690
Gross Sales	378,193,128				489,866		4,551,719			15,581,283
Pickens										
Number of Taxpayers	26							19		
Gross Tax	408,978							339,823		
Gross Sales	5,875,719							4,854,617		
Pittsboro										
Number of Taxpayers	6									
Gross Tax	90,668									
Gross Sales	1,302,987									
Plantersville										
Number of Taxpayers	17							8		
Gross Tax	307,551							166,286		
Gross Sales	4,543,613							2,418,839		
Polkville	1,2 12,2 12									
Number of Taxpayers	5							4		
Gross Tax	30,283							24,859		
Gross Sales	449,506							355,134		
Pontotoc	1.10,000							000,101		
Number of Taxpayers	323				8	3 24	18	185		
Gross Tax	12,934,850				56,651		436,417			
Gross Sales	195,355,358				811,289		12,737,875			
	195,355,356				011,208	1,964,706	12,737,073	140,952,719		
Pope	10									
Number of Taxpayers	10							400.040		
Gross Tax	201,577							109,813		
Gross Sales	2,881,957							1,568,755		
Poplarville	450						40			
Number of Taxpayers	158				40.555		10			
Gross Tax	4,034,319				48,555		472,573			
Gross Sales	66,076,339				693,648	•	14,943,030	34,542,945		
Port Gibson	0.4							43		
Number of Taxpayers	4 000 447					4 000				
Gross Tax	1,286,147					1,868		935,425		
Gross Sales	18,483,777					26,688		13,397,666		
Potts Camp										
Number of Taxpayers	27							19		
Gross Tax	439,406							301,009		
Gross Sales	6,336,943							4,308,515		
Prentiss										
Number of Taxpayers	95							49		
Gross Tax	2,408,590							1,758,290		
Gross Sales	34,926,725							25,580,541		
Puckett										
Number of Taxpayers	27							19		
Gross Tax	610,757							455,941		
Gross Sales	9,262,897							6,936,220		
Purvis										
Number of Taxpayers	122				7			72		
Gross Tax	4,275,035				186,525			2,801,036		
Gross Sales	65,564,259				2,664,643	832,605		43,919,421		
Quitman										
Number of Taxpayers	98					4	5			
Gross Tax	2,949,837					77,740	33,911	1,964,917		
Gross Sales	43,463,185					1,110,573	504,120	28,488,425		
Raleigh										
Number of Taxpayers	45				5	i		22		
Gross Tax	1,005,236				44,056	i		658,137		
Gross Sales	14,391,125				629,365	i		9,401,954		

					Arts,	Health Care &	Support,	Administrative Sup	Management of	Professional,	Real Estate,	
	Public	ner	0	Accommodations		Social		Waste Manageme	Companies &	Scientific, &	Rental &	Finance &
	Administration			& Food Services		Assistance	Services Services		Enterprises	Technical Services	Leasing	Insurance
Picayı												
Number of Taxpayers		46		93	8	8	5			6	7	6
Gross Tax		,373,404		3,108,893	23,787	(66,605	6		18,728	214,274	42,860
Gross Sales		,620,050	1	44,412,753	339,812	(951,503	95		267,536	3,061,050	612,284
Picke												
Number of Taxpayers												
Gross Tax												
Gross Sales												
Pittsb												
Number of Taxpayers												
Gross Tax												
Gross Sales												
Plantersy												
Number of Taxpayers												
Gross Tax												
Gross Sales												
Polkv												
Number of Taxpayers												
Gross Tax												
Gross Sales												
Ponto												
Number of Taxpayers		30		39							4	
Gross Tax		344,843		1,395,786							84,009	
Gross Sales		,977,813		19,939,802							1,200,136	
Po												
Number of Taxpayers												
Gross Tax												
Gross Sales												
Poplary												
Number of Taxpayers		7		29								
Gross Tax		61,141		580,812								
Gross Sales		873,442		8,297,315								
		073,442		6,297,313								
Port Gibs				20								
Number of Taxpayers		4		20								
Gross Tax		45,438		51,986								
Gross Sales		649,114		742,663								
Potts Ca												
Number of Taxpayers												
Gross Tax												
Gross Sales												
Prent												
Number of Taxpayers		13		22								
Gross Tax		42,237		299,357								
Gross Sales		603,384		4,276,524								
Puck												
Number of Taxpayers												
Gross Tax												
Gross Sales												
Pur												
Number of Taxpayers		8		16								
Gross Tax		221,822		545,039								
Gross Sales		,184,663		7,786,266								
		, 107,003		1,100,200								
Quitm												
Number of Taxpayers		10		12								
Gross Tax		100,762		430,405								
Gross Sales		,439,462		6,148,648								
Rale												
Number of Taxpayers												
Gross Tax												

		Agriculture,	Mining,							
	Total for	Forestry, Fishing,	Quarrying,	Utilities	Construction	Manufacturing	Wholesale Trade	Retail Trade	Transportation &	Information
	City	and Hunting	Oil & Gas Extraction	Otilities	Gonsti detion	mananactaring	Wholesale Hade	retuii rruuc	Warehousing	inioniation
Raymond	Oity	und Hunting	On a Gus Extraction						waremousing	
Number of Taxpayers	42							25		
Gross Tax	1,241,246							685,105		
Gross Sales	17,926,413							9,796,384		
	17,920,413							9,790,304		
Renova	10									
Number of Taxpayers	12							4		
Gross Tax	135,236							30,990		
Gross Sales	1,977,030							442,710		
Richland										
Number of Taxpayers	316				26					4
Gross Tax	33,274,690				449,951	597,239	11,573,829	13,390,819		547,679
Gross Sales	502,690,688				6,428,281	9,938,252	180,312,635	195,261,967		7,823,979
Richton										
Number of Taxpayers	56					4		35		
Gross Tax	1,795,111					6,359		1,260,847		
Gross Sales	25,917,457					90,840		18,285,107		
Ridgeland										
Number of Taxpayers	1,416		8		72	. 63	131	709		20
Gross Tax	75,489,159		694,595		787,117		5,868,655	44,458,710		2,596,25
Gross Sales	1,118,148,664		10,226,416		11,244,534					37,089,293
Rienzi	.,,		,==,,		11,211,000	12,20 1,220	2 1,0 12,0 12			
Number of Taxpayers	11							9		
Gross Tax	261,345							141,655		
Gross Sales	3,735,715							2,023,647		
Ripley										
Number of Taxpayers	264				10	9	18	158		
Gross Tax	7,445,869				142,972	9,581	130,412	5,424,591		
Gross Sales	112,462,699				2,046,733	136,878	2,826,567	82,560,713		
Rolling Fork										
Number of Taxpayers	70						7	36		
Gross Tax	1,990,915						308,855	1,247,603		
Gross Sales	42,713,084						18,190,982	18,103,900		
Rosedale										
Number of Taxpayers	38							19		
Gross Tax	628,052							500,497		
Gross Sales	9,198,595							7,240,031		
Roxie	-,,							,,,,,,,,,,,,,,,,,,,,,,,,,,,,,,,,,,,,,,,		
Number of Taxpayers	4									
Gross Tax	104,617									
Gross Sales	1,497,283									
Ruleville										
Number of Taxpayers	62					4		34		
Gross Tax	1,202,562					5,723		814,593		
Gross Sales	17,475,509					81,753		11,895,019		
Sallis										
Number of Taxpayers	5									
Gross Tax	113,432									
Gross Sales	1,621,843									
Saltillo										
Number of Taxpayers	152				13	9	8	76		
Gross Tax	4,814,402				26,266					
Gross Sales	78,528,368				375,225					
Sandersville	70,020,000				373,220	. 0,200,170	5, 107,550	77,000,000		
	2.4		-							
Number of Taxpayers	34		7					11		
Gross Tax	884,002		219,411					490,531		
Gross Sales	12,679,696		3,134,436					7,010,808		
Sardis										
Number of Taxpayers	79						4	40		
Gross Tax	1,608,195						20,896	1,018,478		
Gross Sales	23,571,317						298,516	15,099,839		

	Pool Estato	Professional	Management of	Administrative Support		Health Care &	Arto				
Finance &	Real Estate, Rental &	Professional,		Administrative Support,			Arts,	Accommodations	Other	Public	
Insurance	Leasing	Scientific, & Technical Services	Companies & Enterprises	Waste Management, & Remediation Services	Educational	Social Assistance		Accommodations & Food Services	Services	Administration	
insurance	Leasing	reclinical Services	Enterprises	& Remediation Services	Services	Assistance	& Recreation	& Food Services	Services	Auministration	Raymon
								9		4	Number of Taxpayers
								260,075	26,90		Gross Tax
								3,715,351	384,37		Gross Sales
								5,7 10,00 1	001,01	•	Renov
											Number of Taxpayers
											Gross Tax
											Gross Sales
											Richlan
	8	3		7	,			38	3	5	Number of Taxpayers
	906,282			673,522				1,735,946	2,911,73		Gross Tax
	18,823,54			9,621,738				24,799,230	41,727,70		Gross Sales
	-,,-			.,.,				,,	, , ,		Richto
								6			Number of Taxpayers
								120,946			Gross Tax
								1,727,807			Gross Sales
								, ,			Ridgelar
5	24	4 41		26	5 9	14	13	191	8	5	Number of Taxpayers
5,346	3,179,562			723,717					2,876,49		Gross Tax
76,377	45,422,313			10,338,810					41,115,36		Gross Sales
											Rien
											Number of Taxpayers
											Gross Tax
											Gross Sales
											Riple
	4	4					6	31	1	7	Number of Taxpayers
	113,896	3					9,961		203,72	7	Gross Tax
	1,633,332						142,297		2,916,75		Gross Sales
											Rolling For
								11		5	Number of Taxpayers
								102,244	43,78		Gross Tax
								1,460,624	768,62		Gross Sales
											Rosedal
								9			Number of Taxpayers
								12,978			Gross Tax
								185,404			Gross Sales
											Rox
											Number of Taxpayers
											Gross Tax
											Gross Sales
											Rulevil
								13		4	Number of Taxpayers
								62,722	129,93	5	Gross Tax
								896,022	1,858,03	6	Gross Sales
											Sall
											Number of Taxpayers
											Gross Tax
											Gross Sales
											Saltil
	,	5				4	. 4	17	1	0	Number of Taxpayers
	351,74					0			86,63		Gross Tax
	6,152,224					0			1,237,70		Gross Sales
	•										Sandersvi
								6			Number of Taxpayers
								25,775			Gross Tax
								368,214			Gross Sales
								300,214			Sard
								17		8	Number of Taxpayers
								267,943	2,75		Gross Tax
								3,827,754	39,41		Gross Sales
			I.			1		5,021,134	35,41		JI 000 Jaico

		Agriculture,	Mining,								
	Total for	Forestry, Fishing,	Quarrying,	Utilities	Construction	Manu	ıfacturing Wi	nolesale Trade	Retail Trade	Transportation &	Information
	City	and Hunting	Oil & Gas Extraction	Otilities	Construction	Maria	nucturing W	iologaic Trade	Tetan Trade	Warehousing	imormation
Satartia	Oity	und Hunting	Oli di Odo Extraction							Warenousing	
Number of Taxpayers											
Gross Tax											
Gross Sales											
Schlater	0								_		
Number of Taxpayers	6								5		
Gross Tax	55,008								30,374		
Gross Sales	911,276								556,431		
Scooba											
Number of Taxpayers	14								5		
Gross Tax	305,682								226,118		
Gross Sales	4,381,236								3,230,255		
Sebastopol											
Number of Taxpayers	29								17		
Gross Tax	1,023,419								911,407		
Gross Sales	14,923,463								13,020,096		
Seminary											
Number of Taxpayers	37								25		
Gross Tax	802,910								610,489		
Gross Sales	11,511,113								8,748,415		
Senatobia	11,011,110								0,7 70,7 10		
	070					1	9	04	147		
Number of Taxpayers	273				11			21			
Gross Tax	11,962,343				33,729		21,774	33,832			
Gross Sales	176,310,364				481,845	5	311,057	576,790	133,165,233		
Shannon											
Number of Taxpayers	70						10	7	36		
Gross Tax	757,847						8,643	4,110	579,460		
Gross Sales	11,510,253						528,269	65,365	8,382,762		
Shaw											
Number of Taxpayers	39								25		
Gross Tax	378,694								264,489		
Gross Sales	5,760,486								4,121,530		
Shelby											
Number of Taxpayers	50							6	24		
Gross Tax	562,147							10,081	420,834		
Gross Sales	8,564,828							144,008	6,502,861		
Sherman	2,22.,222							,	,,,,,,,,,,,,,,,,,,,,,,,,,,,,,,,,,,,,,,,		
	24								15		
Number of Taxpayers											
Gross Tax	1,903,665								706,259		
Gross Sales	28,233,280								10,744,252		
Shubuta											
Number of Taxpayers	9								4		
Gross Tax	232,321								127,505		
Gross Sales	3,543,588								1,821,502		
Shuqualak											
Number of Taxpayers	23								13		
Gross Tax	110,077								54,150		
Gross Sales	1,736,244								922,963		
Sidon											
Number of Taxpayers											
Gross Tax											
Gross Sales											
Silver City											
· ·	-										
Number of Taxpayers	5										
Gross Tax	30,311										
Gross Sales	434,309										
Silver Creek											
Number of Taxpayers	13								4		
Gross Tax	184,880								55,205		
Gross Sales	2,648,189								788,650		

	Real Estate,	Drofoccional	Management of	Administrative Support		Hoalth Caro 9	Arto				
Finance &	Rental &	Professional, Scientific, &	Companies &	Administrative Support, Waste Management,	Educational	Health Care & Social	Arts, Entertainment.	Accommodations	Other	Public	
Insurance	Leasing	Technical Services		& Remediation Services		Assistance		& Food Services	Services	Administration	
											Satart
											Number of Taxpayers
											Gross Tax
											Gross Sales
											Schlate
											Number of Taxpayers
											Gross Tax
											Gross Sales
											Scool
								4			Number of Taxpayers
								41,085			Gross Tax
								586,924			Gross Sales
								000,024			Sebasto
								4			Number of Taxpayers
											Gross Tax
								50,843			Gross Tax Gross Sales
								726,325			
											Semina
											Number of Taxpayers
											Gross Tax
											Gross Sales
											Senatob
		5			5		6	37	2	3	Number of Taxpayers
	121,43	3			0		4,680	1,668,981	328,09	4	Gross Tax
	1,734,83	3			0		66,853	23,842,591	4,687,25	3	Gross Sales
											Shanno
								8		4	Number of Taxpayers
								13,402	7,87	8	Gross Tax
								191,451	112,53	8	Gross Sales
											Sha
								4		4	Number of Taxpayers
								4,916	16	0	Gross Tax
								70,228	2,28	7	Gross Sales
											Shell
								15			Number of Taxpayers
								11,768			Gross Tax
								168,119			Gross Sales
											Sherma
											Number of Taxpayers
											Gross Tax
											Gross Sales
											Shubu
											Number of Taxpayers
											Gross Tax
											Gross Sales
											Shuqual
								6			Number of Taxpayers
								3,967			Gross Tax
								56,670			Gross Sales
											Sid
											Number of Taxpayers
											Gross Tax
											Gross Sales
											Silver C
											Number of Taxpayers
											Gross Tax
											Gross Sales
			1								
					l						Silver Cre
											Silver Cre Number of Taxpayers
											Silver Cre Number of Taxpayers Gross Tax

		Agriculture,	Mining,							
	Total for	Forestry, Fishing,	Quarrying,	Utilities	Construction	Manufacturing \	Wholesale Trade	Retail Trade	Transportation &	Information
	City	and Hunting	Oil & Gas Extraction			·			Warehousing	
Slate Springs										
Number of Taxpayers										
Gross Tax										
Gross Sales										
Sledge										
Number of Taxpayers	10							6		
Gross Tax	95,545							61,315		
Gross Sales	1,371,816							875,923		
Smithville										
Number of Taxpayers	17							11		
Gross Tax	374,103							236,834		
Gross Sales	5,358,616							3,383,346		
Snow Lake Shores										
Number of Taxpayers										
Gross Tax										
Gross Sales										
Soso										
Number of Taxpayers	27							18		
	27									
Gross Tax	889,912							604,596		
Gross Sales	14,084,759							10,008,731		
Southaven										
Number of Taxpayers	1,360				75		155			12
Gross Tax	83,458,862				865,934		2,352,793			3,330,311
Gross Sales	1,235,472,178				12,370,485	3,894,840	38,402,076	862,557,227	104,055	47,575,866
Southwest Mississippi CC										
Number of Taxpayers										
Gross Tax										
Gross Sales										
Starkville										
Number of Taxpayers	741				42	32	36	327		7
Gross Tax	36,848,347				417,053	490,970	1,459,113	21,992,943		2,111,629
Gross Sales	531,523,901				5,957,905	7,016,765	20,927,938	317,882,008		30,166,127
State Line										
Number of Taxpayers	23							16		
Gross Tax	653,178							413,285		
Gross Sales	10,178,033							5,904,068		
Stonewall										
Number of Taxpayers	25							10		
Gross Tax	399,913							319,096		
Gross Sales	5,746,882							4,592,344		
Sturgis										
Number of Taxpayers	21							14		
Gross Tax	197,670							126,562		
Gross Sales	2,848,464							1,810,344		
Summit	_,0-0,-0-							7,010,044		
Number of Taxpayers	87				7	6		54		
Gross Tax	2,380,359				64,214			1,309,586		
Gross Sales	42,194,984				937,518			20,581,163		
	42, 194,984				937,518	4,423,400		20,081,163		
Sumner	,_	I								
Number of Taxpayers	15							70,400		
Gross Tax	203,253	I						78,468		
Gross Sales	5,349,701	I						1,120,970		
Sumrall										
Number of Taxpayers	77				5			45		
Gross Tax	2,813,404	I			860,276			1,326,788		
Gross Sales	40,684,764				12,289,664			19,442,246		
Sunflower										
Number of Taxpayers	24	I						12		
l										
Gross Tax	164,850							116,952		

	Real Estate,	Professional,	Management of	Administrative Support,		Health Care &	Arts,				
Finance &	Rental &	Scientific, &	Companies &		Educational	Social		Accommodations	Other	Public	
Insurance	Leasing	Technical Services	Enterprises	& Remediation Services		Assistance		& Food Services	Services	Administration	
											Slate Spring
											Number of Taxpayers
											Gross Tax
											Gross Sales
											Sledg
											Number of Taxpayers
											Gross Tax
											Gross Sales
											Smithvi
											Number of Taxpayers
											Gross Tax
											Gross Sales
											Snow Lake Shor
											Number of Taxpayers
											Gross Tax
											Gross Sales
											So
											Number of Taxpayers
											Gross Tax
											Gross Sales
											Southav
5	22	19		26	i	16	6 3	180	88	3	Number of Taxpayers
53,650	461,261	34,031		846,110)		0 169,94	12,668,544	2,651,828	3	Gross Tax
766,427	6,589,446	486,161		12,087,290			0 2,427,76	180,979,199	37,883,260)	Gross Sales
											Southwest Mississippi (
											Number of Taxpayers
											Gross Tax
											Gross Sales
											Starkvil
	12			21		10			6		Number of Taxpayers
	358,911			381,473			0 28,79	7,841,434	796,499		Gross Tax
	5,127,307	1,827,755		5,450,854	. 0		0 411,38	112,020,487	11,378,552	2	Gross Sales
											State Li
											Number of Taxpayers
											Gross Tax
											Gross Sales
										_	Stonew
										5	Number of Taxpayers
									16,024		Gross Tax
									228,908	3	Gross Sales
											Sturg
											Number of Taxpayers
											Gross Tax
											Gross Sales
											Sumr
								121 561		5	Number of Taxpayers
								121,561	162,833		Gross Tax
								1,736,583	2,326,18	ı	Gross Sales
											Sumr
											Number of Taxpayers
											Gross Tax
											Gross Sales
								,			Sumi
								10		3	Number of Taxpayers
								231,930	64,994		Gross Tax
								3,313,290	933,60		Gross Sales
											Sunflow
											Number of Taxpayers
											Gross Tax
											Gross Sales

		Agriculture,	Mining,							
	Total for	Forestry, Fishing,	Quarrying,	Utilities	Construction	Manufacturing \	Wholesale Trade	Retail Trade	Transportation &	Information
	City	and Hunting	Oil & Gas Extraction						Warehousing	
Sylvarena										
Number of Taxpayers										
Gross Tax										
Gross Sales										
Taylor										
Number of Taxpayers	15							9		
Gross Tax	110,910							57,263		
Gross Sales	1,584,423							818,046		
Taylorsville										
Number of Taxpayers	61					6		27		
Gross Tax	1,797,747					32,869		1,099,610		
Gross Sales	35,726,242					470,676		16,067,338		
Tchula	,					,		,,		
Number of Taxpayers	31							21		
Gross Tax	439,417							366,890		
Gross Sales	6,405,752							5,305,745		
	0,403,732							3,303,743		
Terry							_			
Number of Taxpayers	2 152 720				12.754		9			
Gross Tax	2,153,739				13,751		282			
Gross Sales	36,203,797				196,447	77,461	4,028	28,559,759		
Thaxton										
Number of Taxpayers	10				4			4		
Gross Tax	235,436				31,696			142,659		
Gross Sales	3,363,742				452,798	3		2,037,985		
The Univ. of Mississippi										
Number of Taxpayers	25									
Gross Tax	2,119,208									
Gross Sales	30,274,402									
Tishomingo										
Number of Taxpayers	28							21		
Gross Tax	622,193							492,727		
Gross Sales	8,987,237							7,132,068		
Toccopola										
Number of Taxpayers										
Gross Tax										
Gross Sales										
Tremont										
Number of Taxpayers	8							4		
Gross Tax	89,106							43,727		
Gross Sales	1,315,491							629,059		
Tunica										
Number of Taxpayers	122				4	4	7	68		
Gross Tax	2,081,395				35,849	11,644	16,122	1,525,824		
Gross Sales	30,880,656				512,131	651,996	230,312	22,275,689		
Tupelo										
Number of Taxpayers	2,369				108	3 113	201	1,042	12	2
Gross Tax	111,068,425				1,313,461		5,675,240			4,568,334
Gross Sales	1,696,031,842				18,995,575		100,857,014			65,261,908
Tutwiler										
Number of Taxpayers	16							9		
Gross Tax	252,710							160,518		
Gross Sales	3,622,233							2,298,243		
Tylertown	.,.==,=50							,,		
Number of Taxpayers	135					7	4	80		
Gross Tax	3,348,711					31,395	259,277			
Gross Tax Gross Sales										
	48,900,360					448,503	3,970,225	29,985,583		
Union						_				
Number of Taxpayers	67					5		39		
Gross Tax	2,171,802					20,075		1,711,780		
Gross Sales	35,580,086					286,792		28,034,751		

nance &	Real Estate, Rental &	Professional, Scientific, &	Management of Companies &	Administrative Support, Waste Management,	Educational	Health Care & Social	Arts,	Accommodations	Other	Public	
surance	Leasing	Technical Services	Enterprises	& Remediation Services		Assistance		& Food Services	Services	Administration	
											Sylvare
											Number of Taxpayers
											Gross Tax
											Gross Sales
											Tay
											Number of Taxpayers
											Gross Tax
											Gross Sales
										7	Taylorsv
								8		7	Number of Taxpayers
								126,184	266,78		Gross Tax
								1,802,634	13,486,30	J	Gross Sales
											Tch
								4			Number of Taxpayers
								196			Gross Tax
								2,805			Gross Sales
											Te
								5		6	Number of Taxpayers
								1,118	61,69	6	Gross Tax
								15,976	881,37	1	Gross Sales
											Thaxt
											Number of Taxpayers
											Gross Tax
											Gross Sales
											The Univ. of Mississi
		21									Number of Taxpayers
		1,680,358									Gross Tax
		24,005,118									Gross Sales
		24,005,116									Tishomin
											Number of Taxpayers
											Gross Tax
											Gross Sales
											Тоссор
											Number of Taxpayers
											Gross Tax
											Gross Sales
											Tremo
											Number of Taxpayers
											Gross Tax
											Gross Sales
											Tun
								20	1	4	Number of Taxpayers
								289,317	11,72	3	Gross Tax
								4,133,097	262,09		Gross Sales
											Tupe
14	76	3 45		46	6	37	7 69	454	12)	Number of Taxpayers
111,149	1,357,559			464,774					3,939,77		Gross Tax
1,587,850	23,076,900			6,639,629					58,916,78		Gross Sales
1,567,650	23,076,900	3,925,344		0,039,029	U	220,272	2 1,030,424	190,925,549	50,910,76	•	
											Tutw
								6			Number of Taxpayers
								6,453			Gross Tax
								92,190			Gross Sales
											Tylerto
								20		3	Number of Taxpayers
								383,411	33,29	3	Gross Tax
			1					5,477,306	475.60	1	Gross Sales
								5,477,306	475,62	•	Gross Sales
								5,477,300	475,62		Uni
											Uni
								5,477,306 6 73,771		3	

		Agriculture,	Mining,							
	Total for	Forestry, Fishing,	Quarrying,	Utilities	Construction	Manufacturing	Wholesale Trade	Retail Trade	Transportation &	Information
	City	and Hunting	Oil & Gas Extraction						Warehousing	
Utica	-									
Number of Taxpayers	32							17		
Gross Tax	555,277							368,426		
Gross Sales	8,084,392							5,405,828		
Vaiden										
Number of Taxpayers	39							17		
Gross Tax	502,929							386,913		
Gross Sales	7,196,960							5,528,769		
Vardaman										
Number of Taxpayers	35							22		
Gross Tax	656,138							496,127		
Gross Sales	10,228,697							7,417,663		
	10,220,037							7,417,003		
Verona	70						40			
Number of Taxpayers	76				6		12			
Gross Tax	1,212,905				7,935		22,414			
Gross Sales	17,752,488				113,359	145,429	326,312	12,423,165		
Vicksburg										
Number of Taxpayers	987		4		52		60			
Gross Tax	42,713,188		8,309		435,137	370,166	777,961	28,288,423		1,798,483
Gross Sales	640,968,862		118,702		6,216,236	5,291,865	16,882,350	428,090,521	229,238	25,692,609
Walls										
Number of Taxpayers	28							15		
Gross Tax	475,813							244,268		
Gross Sales	6,925,397							3,581,632		
Walnut										
Number of Taxpayers	43						4	24		
Gross Tax	1,275,215						2,345	977,688		
Gross Sales	18,341,603						111,076	14,010,235		
Walnut Grove										
Number of Taxpayers	19							13		
Gross Tax	366,396							180,882		
Gross Sales	5,949,506							3,298,975		
Walthall								., ,		
Number of Taxpayers										
Gross Tax										
Gross Sales										
Water Valley										
	124				8	•	5	70		
Number of Taxpayers										
Gross Tax	2,668,627				23,802		7,947			
Gross Sales	38,465,740				340,030)	225,817	27,430,593		
Waveland	=-									
Number of Taxpayers	221				28					
Gross Tax	12,484,808				80,151		72,395			
Gross Sales	181,227,155				1,145,015	681,543	1,034,218	153,544,243		
Waynesboro										
Number of Taxpayers	324				10	12	29			
Gross Tax	10,823,303				63,483	109,127	360,729	7,525,685		
Gross Sales	162,567,412				906,900	1,892,232	10,927,869	108,713,936		
Webb										
Number of Taxpayers	25							16		
Gross Tax	437,535							323,739		
Gross Sales	7,769,071							5,269,757		
Weir										
Number of Taxpayers	10							8		
Gross Tax	116,927							52,668		
Gross Sales	1,682,169							756,715		
Wesson	,,									
Number of Taxpayers	47						5	27		
Gross Tax	817,271						2,488			
Gross Sales	11,725,578						35,548			
Gross Gales	11,120,010						30,040	1,040,093		

				Arts,	Health Care &		Administrative Support,	Management of	Professional,	Real Estate,	
	Public	Other	Accommodations		Social	Educational		Companies &	Scientific, &	Rental &	Finance &
	Administration		& Food Services		Assistance		& Remediation Services		Technical Services	Leasing	Insurance
ι											
Number of Taxpayers		4	4								
Gross Tax		16,397	36,994								
Gross Sales		234,240	528,490								
Va											
Number of Taxpayers		4	14								
Gross Tax		1,246	33,589								
Gross Sales		17,806	479,842								
Varda											
Number of Taxpayers			7								
Gross Tax			62,825								
Gross Sales			897,500								
Ve			_								
Number of Taxpayers		8	7								
Gross Tax		28,336	112,605								
Gross Sales		404,799	1,608,639								
Vicks		50	400		_		40		10	4-7	
Number of Taxpayers		59	188		7		12		10	17	4
Gross Tax		1,340,056	7,368,613		(207,628		22,151	354,030	95,982
Gross Sales		19,143,654	105,265,904	3,561,835	·		2,966,115		316,441	5,094,362	1,371,175
Number of Toyngyers			6								
Number of Taxpayers Gross Tax			6 3,752								
Gross Sales			53,606								
W:			33,000								
Number of Taxpayers		4	6								
Gross Tax		14,773	119,299								
Gross Sales		211,049	1,704,266								
Walnut G		,	1,101,200								
Number of Taxpayers											
Gross Tax											
Gross Sales											
Wa											
Number of Taxpayers											
Gross Tax											
Gross Sales											
Water V											
Number of Taxpayers		14	13								
Gross Tax		55,978	219,008								
Gross Sales		799,692	3,128,689								
Wave											
Number of Taxpayers		12	37	9						8	
Gross Tax		188,046	954,112	4,059						108,932	
Gross Sales		2,686,366	13,630,165	57,980						1,556,173	
Waynes											
Number of Taxpayers		27	40				4			7	
Gross Tax		220,953	1,107,734				72,936			109,525	
Gross Sales		3,189,446	15,824,773				1,041,940			1,564,646	
٧											
Number of Taxpayers			4								
Gross Tax			1,077								
Gross Sales			15,382								
N											
Number of Taxpayers											
Gross Tax											
Gross Sales											
We		_									
Number of Taxpayers		7	66.015								
Gross Tax		17,725	66,015								
Gross Sales		253,212	943,077					<u> </u>			

	Total for	Agriculture, Forestry, Fishing,	Mining, Quarrying,	Utilities	Construction	Manufacturing ¹	Wholesale Trade	Retail Trade	Transportation &	Information
West	City	and Hunting	Oil & Gas Extraction						Warehousing	
Number of Taxpayers	8							7		
Gross Tax	70,435							45,908		
Gross Sales	1,010,306							655,828		
West Point	1,010,300							055,826		
Number of Taxpayers	311				21	16	16	148		
. ,										
Gross Tax	13,243,152				156,271	97,887	1,556,472	8,008,239		
Gross Sales	197,144,136				2,237,529	1,398,379	22,414,796	121,463,866		
Wiggins										
Number of Taxpayers	214				14	13	5			
Gross Tax	10,052,287				95,792	83,877	149,481	7,450,742		
Gross Sales	153,180,224				1,368,530	2,318,710	4,044,003	112,733,361		
Winona										
Number of Taxpayers	181				13	10	9	91		
Gross Tax	5,315,095				44,208	111,057	226,085	3,368,664		
Gross Sales	78,915,012				631,538	1,586,523	5,204,595	48,912,593		
Winstonville										
Number of Taxpayers	6									
Gross Tax	16,949									
Gross Sales	245,316									
Woodland										
Number of Taxpayers	8							4		
Gross Tax	326,453							97,547		
Gross Sales	5,809,036							2,534,136		
Woodville										
Number of Taxpayers	81					4		45		
Gross Tax	1,869,786					6,856		1,317,646		
Gross Sales	28,763,044					97,947		20,009,800		
Yazoo City	-,,-							.,,		
Number of Taxpayers	376				25	14	24	193		
Gross Tax	9,822,200				85,233	27,031	1,352,503	5,557,051		
Gross Sales	161,142,485				1,219,180	393,083	31,874,868	86,182,095		
Total For Cities	101,142,403				1,219,100	393,003	31,074,000	00,102,093		
Number of Taxpayers	55 AGE	0	101	9	2 742	2 120	4 107	26 006	164	293
	55,465				2,713		4,107	26,906		
Gross Tax	\$2,384,290,221	\$0		\$2,315,099	\$29,162,503	\$27,455,403	\$108,733,788	\$1,564,912,875		\$70,028,422
Gross Sales	\$35,889,486,500	\$0	\$39,358,832	\$34,788,008	\$427,332,929	\$429,210,944	\$1,894,154,700	\$23,633,449,568	\$10,317,448	\$1,000,408,276
Non City					_					
Number of Taxpayers	37,298	157	550	517		2,309	4,865			661
Gross Tax	\$685,301,842	\$358,908	\$7,649,363	\$19,289,792	\$171,360,676	\$18,554,056	\$100,936,220	\$188,430,690		\$71,518,486
Gross Sales	\$12,452,715,180	\$5,766,788	\$120,733,560	\$316,734,429	\$4,550,723,892	\$354,254,214	\$1,618,842,429	\$2,905,716,452	\$15,140,323	\$1,021,696,184
Total For State										
Number of Taxpayers	92,806	233	713	766	10,528	4,563	9,138	39,305	441	1,03
Gross Tax	\$3,070,307,489	\$992,285	\$11,077,719	\$72,923,598	\$201,650,529	\$46,653,647	\$212,513,186	\$1,756,361,799	\$2,972,526	\$188,768,096
Gross Sales	\$48,352,506,454	\$16,613,954	\$170,268,520	\$1,147,208,222	\$4,994,169,794	\$797,074,118	\$3,577,702,305	\$26,582,733,525	\$44,125,597	\$2,696,692,869

	Public	Other	ccommodations	Arts, Entertainment, A	Health Care &	Educational	Administrative Support, Waste Management,	Management of Companies &	Professional, Scientific, &	Real Estate, Rental &	Finance &
	Administration	Services	& Food Services	& Recreation	Assistance	Services	& Remediation Services	Enterprises	Technical Services	Leasing	Insurance
Wes											
Number of Taxpayers											
Gross Tax											
Gross Sales											
West Poir											
Number of Taxpayers		30	45		5		8		4	5	
Gross Tax		512,739	1,600,499		0		10,434		1,234	69,778	
Gross Sales		7,360,942	22,864,266		0		149,052		17,627	996,825	
Wiggin											
Number of Taxpayers		19	39		4		4		4	8	
Gross Tax		262,059	1,193,094		0		47,717		2,921	58,256	
Gross Sales		3,743,695	17,044,207		0		681,671		41,732	832,232	
Winon											
Number of Taxpayers		13	31								
Gross Tax		178,355	796,203								
Gross Sales		2,547,923	11,374,333								
Winstonville											
Number of Taxpayers											
Gross Tax											
Gross Sales											
Woodland											
Number of Taxpayers											
Gross Tax											
Gross Sales											
Woodville											
Number of Taxpayers		6	15								
Gross Tax		102,698	147,574								
Gross Sales		1,996,449	2,108,198								
Yazoo Cit											
Number of Taxpayers		22	67	13						5	
Gross Tax		243,410	1,411,412	4,496						62,782	
Gross Sales		4,172,707	20,163,029	64,231						896,891	
Total For Citie											
Number of Taxpayers	23	4,085	8,416	1,257	476	139	676	0	740	936	115
Gross Tax	\$817,435	\$79,401,803	\$328,199,496	\$5,254,988	\$177,685	\$1,043	\$12,707,810	\$0	\$6,625,602	\$25,904,171	\$904,485
Gross Sales	\$11,716,599	\$1,155,074,115	\$4,688,718,692	\$75,071,261	\$2,538,357	\$14,906	\$181,613,312	\$0	\$94,882,547	\$408,971,302	\$12,940,864
Non Cit											
Number of Taxpayers	85	2,242	1,707	466	176	71	1,018	6	838	1,336	160
Gross Tax	\$286,401	\$21,515,405	\$24,546,433	\$2,948,624	\$21,805	\$345	\$13,357,179	\$10,881	\$6,380,749	\$34,674,374	\$2,476,034
Gross Sales	\$4,662,863	\$315,879,010	\$351,026,988	\$42,123,204	\$311,494	\$4,934	\$191,843,222	\$155,445	\$91,929,054	\$509,091,065	\$36,079,632
Total For State											
Number of Taxpayers	213	6,463	10,273	1,846	745	267	1,824	14	1,697	2,372	374
Gross Tax	\$3,612,275	\$102,226,391	\$354,824,526	\$8,615,396	\$203,749	\$5,065	\$27,305,408	\$12,489	\$13,303,241	\$62,529,926	\$3,755,637
Gross Sales	\$57,780,405	\$1,489,721,441	\$5,069,439,916	\$123,077,085	\$2,910,703	\$72,354	\$391,177,465	\$186,122	\$191,052,889	\$946,119,862	\$54,379,310

		Agriculture,	Mining,							
	Total for	Forestry, Fishing,	Quarrying,	Utilities	Construction	Manufacturing	Wholesale Trade	Retail Trade	Transportation &	Information
	County	and Hunting	Oil & Gas Extraction			· ·			Warehousing	
Adams										
Number of Taxpayers	1,161		54		49	45	70	462	4	
Gross Tax	35,110,395		602,176		1,812,433	651,010	1,858,964	20,347,997	5,009	1,512,448
Gross Sales	541,615,509		8,803,631		43,830,127			305,540,502		21,606,40
Alcorn										
Number of Taxpayers	1,028			8	67	50	62	553		
Gross Tax	37,153,787			1,053,805	1,202,007		1,459,589	25,617,154		1,439,398
Gross Sales	565,032,949			15,946,482	27,277,317		27,750,113	382,311,747		20,562,83
Amite	, , , , ,			-,, -	, ,	.,,	,	, , ,		.,,
Number of Taxpayers	223			6	27	. 8	9	110		
Gross Tax	3,802,848			176,050	662,176			2,201,130		
Gross Sales	63,106,785			2,612,216	17,543,491			31,696,708		
Attala	00,100,700			2,012,210	17,040,401	007,010	000,000	01,000,700		
Number of Taxpayers	465			9	28	25	29	248		
Gross Tax	12,884,855			250,673	774,583			8,811,435		
Gross Sales	198,890,082			3,846,735	18,459,362	3,690,604	6,677,075	131,311,577		
Benton	400					-	**			
Number of Taxpayers	132				591 262			1 167 124		
Gross Tax	2,043,633				581,363		1,360			
Gross Sales	37,686,534				16,049,710	292,614	22,291	17,334,987		
Bolivar										
Number of Taxpayers	1,002			15				474		
Gross Tax	27,027,917			578,215	2,461,749			16,738,574	9,685	
Gross Sales	446,306,443			9,288,979	63,527,140	6,737,814	24,947,095	253,599,384	138,362	
Calhoun										
Number of Taxpayers	340	4		10	19	14	14	187		6
Gross Tax	6,723,046			224,618	438,937		368,231	4,664,749		433,135
Gross Sales	113,133,866	278,917		3,346,771	9,929,796	1,234,652	14,988,781	69,929,521		6,187,638
Carroll										
Number of Taxpayers	215			5	33	5	16	93		
Gross Tax	1,900,212			33,483	346,231	4,554	31,701	952,213		
Gross Sales	30,922,042			504,599	7,672,109	92,575	669,900	13,659,273		
Chickasaw										
Number of Taxpayers	446	5		11	32	22	30	225		4
Gross Tax	9,394,895	1,088		443,382	417,982	228,924	341,262	6,049,755		593,639
Gross Sales	152,870,181	20,940		7,235,528	9,524,846	6,811,953	6,183,740	92,405,297		8,480,556
Choctaw										
Number of Taxpayers	158			7	6	8	6	77		
Gross Tax	2,634,908			57,887	444,299	3,604	87,319	1,290,045		
Gross Sales	47,027,004			1,081,919	14,429,815	51,483	1,789,447	18,796,040		
Claiborne										
Number of Taxpayers	210			5	6	6	9	95		
Gross Tax	3,052,463			52,442	696,147	11,418	646	1,567,375		
Gross Sales	53,108,281			822,647	19,307,024	163,112	11,543	22,454,871		
Clarke										
Number of Taxpayers	293		8	6	22	15	20	143		
Gross Tax	5,433,086		450,449	183,296	443,733	98,607	50,339	2,913,600		
Gross Sales	84,217,145		6,434,988	3,728,158	10,046,086	1,681,172	940,038	42,225,975		
Clay										
Number of Taxpayers	459				40	20	23	213		
Gross Tax	14,851,766				990,133	118,045	1,576,462	8,613,537		
Gross Sales	231,563,586				25,539,716	1,713,970	22,700,368	130,122,315		
Coahoma										
Number of Taxpayers	702	4		13	27	23	47	328	5	;
Gross Tax	16,764,967	52,202		411,908	531,754			9,955,564		1,137,72
Gross Sales	270,815,041	1,266,789		6,521,823	14,463,850		18,949,531	152,736,821	1,915,889	16,253,247
Copiah	-,	,,		.,,	, 11,100	-,,	-,,	,,	,	-,,
Number of Taxpayers	609	4	4	7	41	24	38	297	4	
Gross Tax	14,387,772		69,805	279,503	1,437,048		261,913	9,313,852		
Gross Sales	225,899,405		997,219	4,190,658	36,637,623		3,760,666	137,075,006		
5.555 Gales	0,000,400	329	331,213	+, 100,000	1 00,007,023	550,701	3,700,000	107,070,000	200,070	

	Real Estate,	Professional,	Management of	Administrative Support,		Health Care &	Arts,				
Finance &	Rental &	Scientific, &	Companies &		Educational			Accomodations	Other	Public	
Insurance		Technical Services	Enterprises	& Remediation Services		Assistance		& Food Services	Services	Administration	
											Adam
	30	13		25	5	16	54	221	96	3	Number of Taxpayers
	532,535	53,813		379,780	0	0	113,432	5,497,323	1,027,302	2	Gross Tax
	11,775,211	768,763		5,425,423		0		78,697,427	14,801,395		Gross Sales
											Alcor
5	22	6		11		15	19	118	83	3	Number of Taxpayers
414	327,462			112,101		595		4,561,726	1,038,506		Gross Tax
5,909	4,678,021	50,362		1,601,439		8,493		65,167,509	14,848,350		Gross Sales
0,000	1,010,021	00,002		1,001,100		5,100	001,201	00,107,000	1 1,0 10,000		Amit
								28	22	>	Number of Taxpayers
								140,773	97,389		Gross Tax
								2,011,043	1,391,27		Gross Sales
								2,011,043	1,551,27		Atta
	6	4		5			9	55	37	7	Number of Taxpayers
	107,685			85,295			1,981	1,262,547	492,384		Gross Tax
	1,538,357	14,217		2,053,373			28,296	18,036,389	7,106,489	9	Gross Sales
								_			Bento
								9	3		Number of Taxpayers
								16,133	84,245		Gross Tax
								230,473	1,231,773	3	Gross Sales
											Boliva
	13	11		10	4	6	28	143	64	1	Number of Taxpayers
	174,727	66,256		112,694	0	0	85,125	3,090,328	837,618	3	Gross Tax
	2,498,585	946,511		1,609,914	0	0	1,216,078	44,147,538	12,525,612	2	Gross Sales
											Calhou
								39	3	I	Number of Taxpayers
								330,365	102,550)	Gross Tax
								4,719,496	1,471,145	5	Gross Sales
											Carro
		5		7				26	18	3	Number of Taxpayers
		10,454		111,242				70,786	38,277	7	Gross Tax
		149,342		1,589,168				1,011,222	556,789)	Gross Sales
											Chickasa
	10			4				45	47	,	Number of Taxpayers
	47,853			5,646				739,965	502,310)	Gross Tax
	730,175			80,651				10,570,925	10,495,696		Gross Sales
											Chocta
						4		17	19	9	Number of Taxpayers
						4,353		241,439	117,93		Gross Tax
						62,186		3,449,129	1,719,195		Gross Sales
								2,112,122	.,		Claiborn
							7	60	10)	Number of Taxpayers
							690		59,375		Gross Tax
							9,858		848,21		Gross Sales
							5,550	5,07 1,042	0-10,21		Clark
		6		5				22	34	1	Number of Taxpayers
											Gross Tax
		161,576		12,889				545,475 7 702 501	196,502		
		2,996,628		184,133				7,792,501	2,807,165	,	Gross Sales
	_					_				_	Cla
	5			10		5		80	38		Number of Taxpayers
	69,778			21,590		0			542,470		Gross Tax
	996,825	17,627		308,435		0	0	24,062,091	7,796,117	754,809	Gross Sales
											Coahon
4	17	7		10			26	122	62	2	Number of Taxpayers
25,595	268,886	5,310		163,028			406,279	1,998,837	479,960)	Gross Tax
365,638	3,841,229	75,854		2,328,975			5,803,990	28,554,811	6,916,820)	Gross Sales
											Copia
	8	6		7		5	9	83	63	3	Number of Taxpayers
	112,747	2,382		32,220		2,900	7	1,499,194	428,00	I	Gross Tax

		Agriculture,	Mining,							
	Total for	Forestry, Fishing,	Quarrying,	Utilities	Construction	Manufacturing	Wholesale Trade	Retail Trade	Transportation &	Information
	County	and Hunting	Oil & Gas Extraction						Warehousing	
Covington										
Number of Taxpayers	451		5	5	29	19	33	243	4	
Gross Tax	12,073,261		17,986	103,955	1,129,761	43,422	358,591	7,251,596	77,970	
Gross Sales	213,181,159		256,945	1,846,814	29,004,508	620,865	8,836,819	127,135,641	1,113,863	
Desoto										
Number of Taxpayers	3,919	14	5	11	299	224	485	1,726	28	43
Gross Tax	193,831,265	212,758	29,234	4,514,532	10,157,004	1,465,874	8,263,419	122,588,720	69,195	8,504,292
Gross Sales	2,952,445,934	4,276,076	417,624	68,926,292	243,137,285	21,016,149	130,904,190	1,817,128,701	991,480	121,489,882
Forrest										
Number of Taxpayers	2,279		6	8	154			1,070		13
Gross Tax	87,404,474		31,740	3,358,765	5,989,598		8,303,700	44,972,865		4,698,349
Gross Sales	1,419,306,792		453,422	55,245,392	151,083,691	23,692,746	155,688,336	702,333,705	546,624	67,119,277
Franklin			_				_			
Number of Taxpayers	154		5	4	14					4
Gross Tax	2,767,088		54,167	72,149	686,581			1,250,512		566,205
Gross Sales	47,675,839		1,012,040	1,158,200	17,388,033	482,503	78,423	18,064,990		8,088,640
George	400	0		-	40		24	205		
Number of Taxpayers Gross Tax	462 15,930,708	9,407		5 906,294	560,225			225 10,684,709		
Gross Tax Gross Sales	249,501,757	134,383		13,118,678	12,068,900		886,496 21,573,215	160,940,464		
Greene Greene	249,501,757	134,303		13,110,070	12,000,900	1,594,712	21,573,215	160,940,464		
Number of Taxpayers	160			5	15	5	7	83		
Gross Tax	2,991,898			70,173	240,234		40,167	2,059,710		
Gross Sales	45,275,609			1,004,348	5,632,270		630,000	29,482,787		
Grenada	40,270,000			1,004,040	0,002,270	214,040	000,000	20,402,707		
Number of Taxpayers	704			5	38	32	52	338		
Gross Tax	26,443,955			513,663	675,314		812,488	18,264,421		
Gross Sales	418,742,350			8,073,336	15,776,447		18,618,590	286,246,490		
Hancock	., ,				., .,					
Number of Taxpayers	1,261	7		6	136	49	50	471	8	11
Gross Tax	33,374,129	19,532		1,846,155	5,059,875	203,265	156,112	17,989,034	9,474	1,200,935
Gross Sales	547,293,538	279,030		28,009,512	135,670,598	2,904,136	2,258,120	262,412,657	135,346	17,156,217
Harrison										
Number of Taxpayers	5,451	7	10	14	528	231	331	2,247	43	45
Gross Tax	274,841,918	518	250,647	7,830,550	21,860,078	4,856,779	12,320,932	152,522,842	438,710	11,727,667
Gross Sales	4,331,034,708	7,401	3,580,672	112,761,299	576,676,533	71,246,650	192,611,467	2,293,968,581	6,893,046	167,539,872
Hinds										
Number of Taxpayers	7,018	5	22	16	404	237	1,165	2,966	22	72
Gross Tax	304,994,900	328	465,913	10,637,088	21,968,544	2,619,637	36,904,419	140,548,002	28,880	42,584,714
Gross Sales	4,865,840,551	4,680	6,702,155	169,026,610	553,887,401	37,640,187	561,932,198	2,222,421,952	698,601	608,353,060
Holmes										
Number of Taxpayers	393	4	4	14	11	8	29	213		
Gross Tax	6,113,179	2,224	36,506	165,275	408,837	34,085	467,102	3,969,543		
Gross Sales	97,627,156	31,768	723,370	2,598,401	11,215,160	792,712	8,779,930	57,812,571		
Humphreys										
Number of Taxpayers	225			5	17		15			4
Gross Tax	3,509,822			81,132	311,025			2,018,735		456,422
Gross Sales	59,301,885			1,274,291	7,816,055	259,704	5,731,539	30,808,201		6,520,316
Issaquena								_		
Number of Taxpayers	15						4	7		
Gross Tax	134,562						4,292	32,166		
Gross Sales	3,124,501						177,104	459,514		
Itawamba	404			10		24	24	010		
Number of Taxpayers	461			10	55			212		
Gross Tax	11,177,437			238,990	516,236			7,709,256		
Gross Sales	170,346,180			4,489,475	10,671,010	1,925,324	2,087,631	115,055,854		
Jackson Number of Taypayers	2.040			•	252	407	400	4 204	15	4.4
Number of Taxpayers	3,012			8 2,222,352	7 400 638		2 524 272			5 004 731
Gross Tax	96,647,246				7,400,638 185 588 464			59,404,292 890,041,811		5,094,731 72,781,866
Gross Sales	1,508,309,965			33,672,470	185,588,464	15,583,543	39,030,573	890,041,811	1,190,287	72,781,866

				Arts,	Health Care &		Administrative Support,	Management of	Professional,	Real Estate,	
	Public	Other	Accomodations		Social	Educational		Companies &	Scientific, &	Rental &	Finance &
	Administration	Services	& Food Services		Assistance		& Remediation Services	Enterprises	Technical Services		Insurance
Coving											
Number of Taxpayers		31	48	11			4			6	
Gross Tax	i	913,456	1,298,160	156,398			13,173			73,778	
Gross Sales		13,255,599	18,545,150	2,234,262			188,184			1,053,974	
Des											
Number of Taxpayers	6	271	465	66	34	14	75		69	73	11
Gross Tax	345,370	6,397,750	28,348,942	517,723	0	0	1,364,014		136,349	829,715	86,374
Gross Sales	5,433,965	91,480,695	404,984,891	7,396,045	0	0	19,489,236		1,947,848	12,191,666	1,233,909
For											
Number of Taxpayers	7	172	337	59	18	14	46		36	33	8
Gross Tax	119,083	4,066,312	10,814,739	227,015	0	0	700,948		837,649	1,594,015	22,738
Gross Sales	1,701,182	58,140,371	154,496,276	3,243,077	0	0	10,014,508		11,966,420	23,243,784	324,825
Fran											
Number of Taxpayers		7	15								
Gross Tax		15,585	54,649								
Gross Sales	ı	222,649	780,695								
Geo											
Number of Taxpayers		47	52	4	4		4		5	13	
Gross Tax		502,371	1,452,161	18,115	0		2,407		4,215	131,295	
Gross Sales		7,312,764	20,745,162	258,786	0		34,383		60,221	1,875,638	
Gree											
Number of Taxpayers		15	14							4	
Gross Tax		134,447	145,657							76,940	
Gross Sales		2,054,015	2,080,813							1,099,150	
Grena											
Number of Taxpayers		75	105	16	9		6		4	10	4
Gross Tax		1,052,821	3,061,434	23,506	0		189,551		7,934	561,373	1,665
Gross Sales		15,232,801	43,734,776	335,794	0		2,707,869		113,339	8,019,608	23,779
Hano											
Number of Taxpayers	6	79	208	113	8	9	26		20	48	
Gross Tax	39,030	632,631	5,581,785	137,238	173	0	112,789		128,175	254,578	
Gross Sales	557,566	9,091,038	79,729,294	1,960,541	2,474	0	1,611,266		1,831,068	3,636,823	
Harris											
Number of Taxpayers	14	461	808	252	57	15	98		80	194	13
Gross Tax	211,073	8,590,524	45,000,887	2,475,431	29,838	0	1,262,537		187,730	5,157,113	116,714
Gross Sales	3,015,326	123,086,259	642,872,157	35,363,299	426,253	0	18,046,765		2,683,302	78,561,538	1,667,337
Hii											
Number of Taxpayers	20	551	904	153	49	43	126		151	96	15
Gross Tax	611,592	10,172,901	31,348,374	524,344	43,104	0	2,440,865		953,236	2,827,022	305,984
Gross Sales	8,775,982	146,300,743	447,839,946	7,490,632	615,772	0	34,881,360		13,794,492	40,961,418	4,371,194
Holn											
Number of Taxpayers		31	57	6							
Gross Tax	i	349,048	259,912	710							
Gross Sales		5,027,669	3,713,033	10,147							
Humphr											
Number of Taxpayers		17	36	7							
Gross Tax		69,088	268,594	5,037							
Gross Sales		1,062,009	3,837,061	71,956							
Issaque											
Number of Taxpayers											
Gross Tax											
Gross Sales											
Itawan											
Number of Taxpayers		43	47	11			9		6	5	
Gross Tax	1	265,099	1,439,587	23,018			47,916		423	28,888	
Gross Sales		3,797,699	20,565,522	328,835			684,513		6,037	430,633	
Jack											
Number of Taxpayers		220	478	121	28	4	41		54	98	12
Gross Tax		2,742,698	13,853,238	303,705	0	0	849,778		182,134	817,328	127,332

		Agriculture,	Mining,							
	Total for	Forestry, Fishing,	Quarrying,	Utilities	Construction	Manufacturing	Wholesale Trade	Retail Trade	Transportation &	Information
	County	and Hunting	Oil & Gas Extraction						Warehousing	
Jasper										
Number of Taxpayers	304	6	12	12	27	16	24	132		(
Gross Tax	6,983,872	3,276	229,421	165,318	727,737		337,568	3,854,835		634,65
Gross Sales	111,214,555	46,795	3,277,445	2,604,603	18,653,550		5,730,956	56,759,881		9,066,46
Jefferson	,,	,	5,=,	_,,,,,,,,	,,,,,,,,,	-,,	2,. 22,222	23, 23,23		-,,
Number of Taxpayers	134			5	6	4	9	59		
Gross Tax	2,317,449			522,990	452,276		4,359	1,022,942		
Gross Sales	41,587,161			9,574,573	12,518,611	31,429	62,271	14,922,794		
Jefferson Davis				_						
Number of Taxpayers	224			6	13		13			
Gross Tax	3,983,871			84,065	675,988		85,299	2,417,331		
Gross Sales	63,427,114			1,263,410	15,558,750	36,088	1,295,049	35,007,224		
Jones										
Number of Taxpayers	1,812		63	20	141	105	156	836	12	15
Gross Tax	66,180,596		2,035,204	2,118,425	3,614,199	2,080,939	4,914,233	37,864,191	138,054	2,357,07
Gross Sales	1,033,616,917		29,074,343	30,331,881	80,405,609	41,533,042	77,416,393	580,841,626	1,972,204	33,672,499
Kemper										
Number of Taxpayers	144			4	17	5	11	63		
Gross Tax	5,235,995			66,214	3,075,330	363,158	34,162	1,405,495		
Gross Sales	195,590,534			1,070,003	144,535,879	23,490,561	1,203,622	21,124,241		
Lafayette										
Number of Taxpayers	1,363	4		10	156	47	67	574	. 5	20
Gross Tax	67,758,908	9,155		1,480,149	10,853,500	355,174	982,952	34,526,032	2,791	3,493,611
Gross Sales	1,133,487,894	130,786		21,148,468	293,640,241	5,082,010	15,416,550	518,756,324		49,908,734
Lamar										
Number of Taxpayers	1,576	5	6	10	135	69	94	782		13
Gross Tax	83,137,261	14,989	84,908	275,376	3,604,903		837,350	62,694,481		1,368,010
Gross Sales	1,251,121,608	214,131	1,213,258	4,066,292	73,104,691		12,904,275	931,709,979		19,542,995
Lauderdale	1,231,121,000	214,101	1,213,230	4,000,232	73,104,031	11,000,400	12,304,273	331,703,373		19,542,550
Number of Taxpayers	2.105			14	161	86	157	1,034	. 9	20
	2,185									
Gross Tax	93,374,277			2,636,907	3,638,428		6,544,354	58,309,850		3,118,070
Gross Sales	1,443,253,459			39,762,848	84,869,733	16,606,388	108,142,266	884,117,214	1,380,488	44,543,850
Lawrence										
Number of Taxpayers	266			6	15		13	137		
Gross Tax	4,237,749			95,098	275,002		77,442	2,655,628		
Gross Sales	65,880,288			1,444,682	8,173,240	466,003	1,106,320	38,219,360		
Leake										
Number of Taxpayers	372			10	34	14	30	189		
Gross Tax	11,381,108			628,208	556,731	145,192	722,696	7,345,309		
Gross Sales	180,220,913			9,222,620	12,274,728	3,512,195	16,536,386	110,315,373	i	
Lee										
Number of Taxpayers	3,641	7		13	215	193	301	1,627	21	54
Gross Tax	141,040,499	27,100		3,015,472	5,786,322	2,167,176	10,723,387	86,282,116	36,319	9,679,148
Gross Sales	2,221,357,281	387,136		53,014,930	140,556,026	50,960,275	178,505,047	1,318,193,396	518,844	138,273,538
Leflore										
Number of Taxpayers	929			6	51	40	71	479	9	
Gross Tax	29,306,297			963,395	1,551,797			17,714,739		
Gross Sales	494,511,846			14,973,217	40,476,589			279,946,842		
Lincoln	. ,				,		,			
Number of Taxpayers	947		12	5	78	41	62	458		4
Gross Tax	38,750,738		507,310	494,092			1,647,954	25,920,900		1,309,802
Gross Sales	619,200,251		7,247,289	7,535,772	33,249,709		35,638,046	400,759,198		18,711,45
Lowndes	010,200,201		1,271,205	.,000,112	30,243,109	17,-00,000	00,000,040	100,100,100		10,711,70
	4.050	_	-	40	4-0		404	054	40	4.
Number of Taxpayers	1,856	5	5	10				851		1.040.00
Gross Tax	67,852,892	13,755	28,423	2,014,886	4,283,626			43,073,383		2,248,636
Gross Sales	1,079,975,024	200,267	406,043	33,488,881	103,429,955	18,314,655	54,793,877	664,113,378	760,412	32,123,368
Madison										
Number of Taxpayers	3,376		11	10				1,617		32
Gross Tax	147,812,533	15,645	822,080	2,265,838	6,978,677	1,925,665	7,405,528	90,804,457	9,458	6,448,13
Gross Sales	2,236,898,776	223,506	12,047,628	34,582,660	166,932,754	28,237,712	113,267,844	1,344,300,540	135,112	92,116,212

	Real Estate,	Professional,	Management of A	Administrative Support,		Health Care &	Arts,				
Finance &	Rental &	Scientific, &	Companies &	Waste Management,	Educational	Social		Accomodations	Other	Public	
Insurance	Leasing	Technical Services	Enterprises	& Remediation Services	Services	Assistance	& Recreation	& Food Services	Services	Administration	
											Jasp
	4			7			4	23	21	I	Number of Taxpayers
	22,948			53,582			2,361	427,666	130,092	2	Gross Tax
	327,827			765,454			33,734	6,109,518	1,918,568	3	Gross Sales
											Jefferso
								33	12	2	Number of Taxpayers
								92,974	14,495	5	Gross Tax
								1,328,204	207,077	7	Gross Sales
											Jefferson Dav
								35	27		Number of Taxpayers
								362,339	57,343		Gross Tax
								5,176,270	819,190)	Gross Sales
											Jone
8	35	22		33		15		188	131		Number of Taxpayers
2,652	458,917	98,327		344,009		0		6,594,102	3,420,862		
37,879	6,555,953	1,404,670		4,915,703		0	1,446,524	94,184,948	49,278,621	127,072	Gross Sales
											Kempe
								24	16		Number of Taxpayers
								127,959	58,184		Gross Tax
								1,827,983	831,202	2	Gross Sales
-	0.4						20		0.0		Lafayett
7	24	69		30					82		Number of Taxpayers
17,027	80,572	2,083,849		281,020					1,668,609		Gross Tax
243,237	1,151,022	29,769,270		4,014,571	0	1,317	3,451,536	161,378,107	23,837,266)	Gross Sales
7	33	41		41		24	. 14	200	95		Lama Number of Taxpayers
				429,784					1,679,715		Gross Tax
30,473 435,326	579,895 12,852,925	83,602 1,194,315		6,139,770		21,805 311,494			24,016,830		Gross Sales
435,320	12,002,920	1,194,515		0,139,770		311,494	2,107,028	149,420,136	24,010,030	,	Lauderdal
10	42	27		41	8	32	62	286	194	1	Number of Taxpayers
24	1,320,410	162,640		613,717					3,513,569		Gross Tax
341	26,974,420	2,323,424		8,767,388				172,651,016	50,224,535		Gross Sales
041	20,014,420	2,020,424		0,707,000	Ü	211,000	2,420,420	172,001,010	00,224,000	,	Lawrence
							5	37	26	3	Number of Taxpayers
							7,896		246,265		Gross Tax
							112,805		4,101,321		Gross Sales
											Leak
	5						4	39	29)	Number of Taxpayers
	101,980						8,721	1,203,924	299,704		Gross Tax
	1,456,853						124,585	17,198,915	4,312,926	3	Gross Sales
											Le
20	135	69		69	7	46	85	570	203	3	Number of Taxpayers
204,823	1,912,171	736,685		580,326	0	15,839	131,537	15,295,160	4,434,745	5	Gross Tax
2,926,041	32,127,198	10,563,950		8,290,371	0	226,272	1,879,104	218,502,286	66,258,954	1	Gross Sales
											Leflor
4	14	5		11		4	37	124	68	3	Number of Taxpayers
0	613,379	31,965		98,755		0	21,515	2,850,504	1,009,591	I	Gross Tax
0	13,972,114	456,644		1,410,792		0	307,360	40,721,492	14,466,512	2	Gross Sales
											Linco
	29	19		16		8	6	96	105	5	Number of Taxpayers
	348,989	90,175		257,928		0	8,499	3,598,078	2,515,446	3	Gross Tax
	4,985,560	1,288,220		3,694,448		0	121,409	51,401,669	37,022,811	ı	Gross Sales
											Lownd
4	39	32		30	8	15	59	251	154	1	Number of Taxpayers
100	802,694	363,701		416,331	0	0	119,629	7,747,818	2,486,306	3	Gross Tax
1,431	13,263,662	5,195,725		5,947,585	0	0	1,708,988	110,683,093	35,543,705	5	Gross Sales
											Madiso
10	60	109		73	19	33	47	382	188	3	Number of Taxpayers
51,216	3,561,816	936,913		1,257,776	316	20,833	222,171	20,198,656	4,671,059)	Gross Tax
		13,387,554	I	17,968,235	4,510	297,612	3,173,866	288,552,222	66,759,856		Gross Sales

		Agriculture,	Mining,							
	Total for	Forestry, Fishing,	Quarrying,	Utilities	Construction	Manufacturing	Wholesale Trade	Retail Trade	Transportation &	Information
	County	and Hunting	Oil & Gas Extraction	•	0011011 4011011	g		Troum Trade	Warehousing	
Marion										
Number of Taxpayers	678	4	25	17	39	47	41	317		
Gross Tax	21,741,302		502,444	1,398,557	1,575,841		1,513,888	12,104,837		
Gross Sales	349,611,784		7,202,717	26,038,249	39,173,211		27,824,252	180,669,476		
Marshall	0.0,01.,701	27,000	,,202,,	20,000,210	00,170,211	10,001,000	27,021,202	100,000,110		
Number of Taxpayers	717	5			66	38	56	378		
Gross Tax	15,773,620	6,150			2,099,668		260,855	9,797,085		
Gross Sales	254,650,394	87,863			54,464,413	6,930,233	3,822,608	141,582,487		
Monroe										
Number of Taxpayers	866		8	12			42	403		•
Gross Tax	20,383,102		144,080	229,567	1,663,931		558,129	13,042,916		785,62
Gross Sales	322,008,056		2,058,281	3,660,333	38,878,041	4,254,569	11,178,239	196,012,259	23,609	11,223,169
Montgomery										
Number of Taxpayers	291			10	23	14	20	139		
Gross Tax	6,471,173			143,502	271,255	113,517	251,732	4,004,575		
Gross Sales	97,774,980			2,320,351	5,718,505	1,621,677	5,852,883	58,017,105		
Neshoba										
Number of Taxpayers	626				56	20	41	326	4	4
Gross Tax	24,840,419				1,622,446	76,542	1,591,403	16,685,742	5,242	841,32
Gross Sales	410,486,078				37,354,869	1,482,525	35,510,016	262,815,659	74,884	12,018,868
Newton										
Number of Taxpayers	428			8	36	26	22	208		
Gross Tax	10,186,953			235,045	1,130,988		191,940	6,744,846		
Gross Sales	166,951,629			3,804,625	29,666,065		4,133,612	102,424,170		
	100,951,029			3,004,023	29,000,003	1,120,920	4,133,012	102,424,170		
Noxubee	204				00	22		445		
Number of Taxpayers	301			6	28		8	145		
Gross Tax	4,871,473			123,149	456,270		75,377	3,021,750		
Gross Sales	77,315,372			1,957,747	10,922,879	3,544,430	1,356,793	43,802,593		
Oktibbeha										
Number of Taxpayers	1,030			14	86	42	45	439		12
Gross Tax	48,766,665			868,746	7,074,971	504,921	1,469,795	25,515,430		2,231,666
Gross Sales	793,499,323			13,698,181	189,473,109	7,216,063	21,086,844	371,376,013		31,880,939
Panola										
Number of Taxpayers	882		6	10	72	40	63	440		
Gross Tax	31,707,735		14,616	812,904	1,490,927	331,400	2,793,789	20,097,640		
Gross Sales	497,123,791		215,778	12,134,801	37,593,578	4,739,126	47,838,152	306,462,141		
Pearl River										
Number of Taxpayers	1,270		12	8	102	69	110	599	8	10
Gross Tax	35,132,441		100,487	664,113			880,268	24,167,747		1,437,987
Gross Sales	543,905,701		1,435,532	10,058,578	29,800,115		22,579,621	365,333,773		20,542,670
Perry	040,000,701		1,400,002	10,000,010	20,000,110	0,000,014	22,070,021	000,000,770	100,007	20,042,070
Number of Taxpayers	105			4	15	12	8	104		
, ,	185									
Gross Tax	4,186,413			117,464	763,556		25,756	2,438,446		
Gross Sales	69,913,444			1,678,080	20,220,862	335,510	367,949	35,470,936		
Pike										
Number of Taxpayers	1,172		8	11	77		53	620		6
Gross Tax	44,706,706	3,457	257,790	1,052,316	2,660,775	274,101	4,199,261	27,179,196		1,720,499
Gross Sales	715,950,117	49,383	7,738,849	18,040,514	69,392,703	7,295,274	73,700,436	409,927,373		24,578,552
Pontotoc										
Number of Taxpayers	668			14	53	45	35	343	4	
Gross Tax	19,982,729			532,284	846,022	149,950	797,442	13,143,707	19,576	
Gross Sales	309,399,813			8,831,432	20,877,921	2,638,994	20,121,617	192,171,470	279,654	
Prentiss										
Number of Taxpayers	601			12	37	29	19	342	5	
Gross Tax	12,965,199			339,008	468,441		38,758	8,589,229		
Gross Sales	195,198,103			5,522,687	9,828,715		664,145	128,262,845		
	190, 198, 103			3,322,087	৬,০∠১,715	2,249,100	004,145	120,202,845	122,287	
Quitman	**-			_	_		_			
Number of Taxpayers	169			8	7		8	88		
Gross Tax	1,838,860			73,163	257,140		10,147	1,086,370		
Gross Sales	31,044,056			1,286,486	7,118,568	96,917	149,123	16,504,726		


					Arts,	Health Care &		Administrative Support,	Management of	Professional,	Real Estate,	
		Public	Other	Accomodations	Entertainment,	Social	Educational	Waste Management,	Companies &	Scientific, &	Rental &	inance &
		Administration	ervices .	& Food Services	& Recreation	Assistance	Services	& Remediation Services	Enterprises	Technical Services	Leasing	nsurance
Mar												
r of Taxpayers	Number of		52	87	6	6		8		6	14	4
Гах	Gross Tax		1,013,950	1,783,681	2,854	0		82,256		29,422	172,687	843
Sales	Gross Sale		14,567,613	25,481,155	40,767	0		1,176,470		431,609	2,466,956	31,690
Mars												
r of Taxpayers	Number of		55	74	15	5		8				
Гах	Gross Tax		364,604	1,333,750	25,577	1,963		114,401				
Sales	Gross Sale		5,208,632	19,053,578	365,383	28,048		1,634,302				
Mon												
r of Taxpayers	Number of	7	79	110	9	15		12		10	15	
Гах	Gross Tax	311,530	1,119,864	2,036,635	24,367	0		87,016		22,706	92,835	
Sales	Gross Sale	5,354,181	16,598,801	29,467,825	348,104	0		1,243,092		324,376	1,326,220	
Montgom												
r of Taxpayers	Number of		20	40	5	5		4				
Гах	Gross Tax		271,956	811,808	0	0		13,653				
Sales	Gross Sale		3,885,089		0	0		195,042				
Nesh												
r of Taxpayers	Number of	5	56	65	5	7		8		6	12	
	Gross Tax		656,234	2,399,749	60,817	0		59,159		38,653	325,882	
	Gross Sale		9,478,975	34,282,127	868,815	0		846,328		552,182	8,117,188	
New			-,,-									
r of Taxpayers	Number of		47	39	8			10		6	7	
	Gross Tax		387,546		11,099			8,928		5,740	92,862	
	Gross Sale		5,541,323	13,124,445	158,554			127,537		82,007	1,328,605	
Noxul	0.000 00.0		0,011,020	10,121,110	100,001			121,001		32,337	1,020,000	
r of Taxpayers	Number of		24	47								
	Gross Tax		256,219	435,776								
	Gross Sale		3,999,761	6,225,375								
Oktibbe	GIUSS Sale		3,999,701	0,223,373								
r of Taxpayers	Number of		93	173	18	13	20	27		21	21	
						0					359,032	
	Gross Tax Gross Sale		1,193,322	8,914,794 127,353,137	55,556	0	1,043 14,906	400,071 5,716,538		131,106 1,872,944		
	GIUSS Sale		17,103,541	127,353,137	793,661	U	14,900	5,710,556		1,072,944	5,129,030	
Par r of Taxpayers	Ni walan af	-	74	444	40			40		_	44	
			71		16			16		5	11	
	Gross Tax Gross Sale		758,239	3,392,824	53,036			106,535		19,786 282,652	246,896	
Pearl Ri	GIUSS Sale	2,107,020	10,831,986	48,468,918	757,662			1,521,925		262,652	3,527,084	
	Ni walan af		440	140	40	40		40		45	47	
r of Taxpayers			112		16	10	4	19		15	17	6
	Gross Tax		2,016,290		38,532	0	0	125,971		34,409	238,235	42,860
	Gross Sale		28,916,315	55,173,097	550,463	0	0	1,799,581		491,563	3,403,354	612,284
P6	Ni walan af		40	45				-				
r of Taxpayers			12	15				5				
	Gross Tax		84,218	273,580				11,314				
	Gross Sale		1,222,232	3,908,286				161,636				
F	No. 1	-				_					**	
r of Taxpayers			103		23	8		22		12	23	
	Gross Tax		1,751,682	4,922,761	26,526	0		215,979		64,696	350,678	
	Gross Sale	116,786	25,114,820	70,325,157	378,936	0		3,088,635		924,230	5,009,692	
Ponto												
r of Taxpayers			66		5			13		10	10	
	Gross Tax		1,047,059		4,153			278,795		79,022	513,077	
	Gross Sale		15,049,050	25,818,753	59,331			4,000,336		1,130,922	7,501,325	
Pren												
r of Taxpayers	Number of		56	66	5			7			8	
ſax	Gross Tax		856,954	1,697,454	50,215			104,169			71,485	
3ales	Gross Sale		12,399,688	24,249,349	717,358			1,488,125			1,021,214	
Quitn												
r of Taxpayers	Number of		11	32								
Гах	Gross Tax		12,448	159,794								
	Gross Sale		177,836	2,282,766								

		Agriculture,	Mining,							
	Total for	Forestry, Fishing,	Quarrying,	Utilities	Construction	Manufacturing	Wholesale Trade	Retail Trade	Transportation &	Information
	County	and Hunting	Oil & Gas Extraction						Warehousing	
Rankin										
Number of Taxpayers	4,201	5	15	33	420	213	458	1,778	21	36
Gross Tax	224,674,767	13,427	199,637	3,448,316	10,968,934	4,214,985	20,932,509	133,760,842	269,847	8,126,707
Gross Sales	3,480,808,601	191,808	2,851,955	56,060,657	248,275,068	62,199,624	333,772,796	2,039,939,687	4,154,937	116,095,819
Scott										
Number of Taxpayers	628			10	49	27	38	318	5	
Gross Tax	18,325,244			414,525	908,778	278,787	436,686	12,616,953	41,096	
Gross Sales	293,983,368			6,635,339	23,112,230	6,366,535	8,222,380	197,123,479	587,087	
Sharkey										
Number of Taxpayers	133				10		17	62		
Gross Tax	2,374,313				102,865		330,341	1,394,197		
Gross Sales	49,416,648				2,562,404		18,536,038	20,231,111		
Simpson	,,				_,,		,,			
Number of Taxpayers	649		8	12	49	20	43	329		4
• •										040 407
Gross Tax	16,464,639		67,437	324,529	833,417		874,334	10,539,147		840,137
Gross Sales	251,954,558		963,379	5,476,098	18,306,712	3,203,024	17,992,195	152,639,713		12,001,956
Smith										
Number of Taxpayers	247	4	8	15	31		9	100		
Gross Tax	5,083,686	5,839	95,210	1,080,719	505,999	42,620	83,102	2,228,421		
Gross Sales	96,598,323	83,417	1,380,970	23,089,126	12,264,073	609,974	1,323,622	33,238,445		
Stone										
Number of Taxpayers	389			6	43	22	22	166		
Gross Tax	11,551,861			224,865	751,642	159,218	163,359	7,951,941		
Gross Sales	183,454,625			3,465,172	18,911,555	3,896,292	4,246,268	120,066,249		
Sunflower										
Number of Taxpayers	592	5		5	31	15	74	278	5	
Gross Tax	13,663,084	13,794		425,219	952,616	165,627	793,740	8,216,954	53,749	
Gross Sales	226,152,088	197,058		6,681,703	24,567,512		21,294,345	122,929,833	767,844	
Tallahatchie	,,	,		2,22.,.22	_ ,,,,,,,,	2,002,000	_ ,, ,,	,,	,	
Number of Taxpayers	278			8	23	6	9	150		
Gross Tax	3,646,021			125,913	325,182		286,080	2,018,200		
Gross Sales										
	62,011,585			1,862,684	8,885,181	3,381,170	5,230,218	29,850,421		
Tate										
Number of Taxpayers	558			5	48			262		
Gross Tax	14,864,886			304,753	660,580		134,628	10,442,611		
Gross Sales	227,115,395			4,875,353	15,452,982	2,230,038	2,558,811	156,745,147		
Tippah										
Number of Taxpayers	512			11	30	22	26	281		
Gross Tax	11,201,449			358,166	690,416	23,502	150,401	7,599,124		
Gross Sales	175,551,597			5,118,324	17,040,344	605,608	3,248,742	115,415,685		
Tishomingo										
Number of Taxpayers	543			10	22	27	35	307	5	4
Gross Tax	10,259,932			364,782	715,652	346,932	406,382	6,035,489	11,417	515,780
Gross Sales	159,880,786			5,405,922	19,638,025		8,615,453	86,720,138	163,106	7,368,289
Tunica	,,			.,,			.,,			
Number of Taxpayers	346				12	8	19	159		
Gross Tax	10,692,343									
					436,059			2,793,526		
Gross Sales	170,404,472				11,817,277	3,720,341	11,921,473	41,220,458		
Union										
Number of Taxpayers	699			7	64	40	33	335	5	5
Gross Tax	20,888,059			9,913	1,331,499	122,597	984,116	13,431,413	51,862	678,987
Gross Sales	324,044,802			143,746	31,155,502	1,927,820	15,013,892	201,224,069	740,887	9,699,811
Walthall										
Number of Taxpayers	301		4		21	21	15	149		
Gross Tax	4,608,326		64,553		337,811	58,373	280,627	2,672,976		
Gross Sales	69,597,379		1,113,277		6,830,511	1,007,359	4,280,481	39,084,962		
Warren										
Number of Taxpayers	1,292	4	5	6	111	52	84	610	7	13
	48,456,244	635	8,309	1,418,808	2,884,413		1,600,577	29,828,178	16,047	1,894,335
Gross Tax	70,730.277									

					Arto	Health Care &		Administrative Support	Management of	Professional	Poal Estato	
		Public	Other	Accomodations	Arts,	Social	Educational	Administrative Support, Waste Management,	Companies &	Professional, Scientific, &	Real Estate, Rental &	Finance &
		Administration		& Food Services		Assistance		& Remediation Services	Enterprises	Technical Services		Insurance
Ranki												
of Taxpayers	Number	6	323	438	40	45	15	139		103	102	11
ax	Gross Ta	27,991	10,431,834	22,891,290	466,916	46,055	0	5,363,414		413,667	2,943,565	154,832
ales	Gross Sa	399,866	149,771,874	327,018,430	6,670,223	657,932	0	76,671,465		5,909,532	47,955,048	2,211,880
Sco												
of Taxpayers	Number	4	63	74	7			8		6	8	4
ax	Gross Ta	11,962	669,581	2,077,721	17,945			45,297		16,302	143,300	0
ales	Gross Sa	170,885	9,667,202	29,681,727	256,354			647,107		232,892	2,047,140	0
Sharke												
of Taxpayers			11	17								
	Gross Ta		67,516	108,678								
	Gross Sa		1,154,025	1,552,541								
Simpsoi	Number		50	76	4	4		12		6	10	
of Taxpayers	Gross Ta		59 456,889		708	0		12			19	
	Gross Sa		6,541,125			0		52,044 743,479		465 6,640	229,427 3,285,861	
Smitt	01033 06		0,541,125	30,700,403	10,112	Ū		145,419		0,040	3,203,001	
of Taxpayers	Number		24	20				6				
	Gross Ta		373,592	260,804				31,409				
	Gross Sa		15,063,208	3,725,769				448,694				
Stone												
of Taxpayers	Number		36	48	11	5		10		8	8	
ax	Gross Ta		297,536	1,365,337	47,031	0		48,278		10,441	62,033	
ales	Gross Sa		4,250,517	19,504,815	671,866	0		689,691		149,155	886,187	
Sunflowe												
of Taxpayers	Number		46	90	19						8	
ax	Gross Ta		426,051	1,311,050	31,239						120,934	
	Gross Sa		6,303,729	18,729,287	446,266						1,738,158	
Tallahatchi												
of Taxpayers			25		4			6				
	Gross Ta		81,555		979			122,645				
	Gross Sa		1,170,053	3,263,819	13,983			1,752,066				
Tate of Taxpayers	Number		64	53	7		5	10			8	
	Gross Ta		484,830		4,680		0	93,465			130,778	
	Gross Sa		6,940,425		66,853		0	1,335,216			1,868,257	
Tippal												
of Taxpayers	Number		45	51	8			8			12	
ax	Gross Ta		337,500	1,108,803	13,730			111,084			138,189	
ales	Gross Sa		4,843,051	15,840,045	196,144			1,586,919			1,982,830	
Tishoming												
of Taxpayers	Number		31	67	10					4	8	
	Gross Ta		262,322		396,427						18,149	
	Gross Sa		3,894,837	16,015,927	5,663,238					206,818	259,272	
Tunica										_		
of Taxpayers			32		9						7	
	Gross Ta		33,911		76,068						7,641	
Unio	Gross Sa		639,706	94,993,691	1,086,680					1,064,816	109,155	
of Taxpayers	Number	7	69	76	13	5		5		19	11	5
	Gross Ta		619,438			0		137,201		20,132	205,031	16,046
	Gross Sa		8,986,622			0		1,960,016			3,559,355	229,235
Waltha			,		,			,			,	,
of Taxpayers	Number		34	34	4					4	5	
	Gross Ta		115,617		5,570					1,969	39,326	
ales	Gross Sa		1,653,734	7,813,037	79,577					28,136	566,322	
Warre												
of Taxpayers	Number		92	208	26	7		19		14	27	5
ax	Gross Ta		1,508,044	7,493,430	253,459	0		231,349		26,084	800,664	96,530
ales	Gross Sa		21,543,484	107,049,003	3,620,845	0		3,304,985		372,622	11,474,855	1,379,004

		Agriculture,	Mining,							
	Total for	Forestry, Fishing,	Quarrying,	Utilities	Construction	Manufacturing	Wholesale Trade	Retail Trade	Transportation &	Information
	County	and Hunting	Oil & Gas Extraction						Warehousing	
Washington										
Number of Taxpayers	1,555	7		8	83	50	176	716	9	8
Gross Tax	44,504,612	28,473		1,176,725	1,863,384	497,325	3,144,642	27,023,260	144,763	2,755,430
Gross Sales	694,794,103	419,546		19,192,885	46,126,611	8,848,212	60,401,290	403,640,287	2,068,036	39,363,764
Wayne										
Number of Taxpayers	507	4	11	6	31	19	44	251		
Gross Tax	13,722,666	46,781	511,609	265,554	542,957	191,138	654,635	8,715,258		
Gross Sales	210,324,529	668,301	7,325,848	4,405,170	12,924,983	3,129,444	16,035,130	125,732,010		
Webster										
Number of Taxpayers	257			5	24	- 11	13	140		
Gross Tax	3,889,954			85,142	291,991	73,927	182,294	2,255,287		
Gross Sales	58,348,071			1,275,987	6,535,073	1,056,105	2,815,179	32,361,199		
Wilkinson										
Number of Taxpayers	216		5	6	14	. 9		104	. 4	
Gross Tax	3,691,694		16,118	73,111	409,128	8,657		2,335,503	16,750	
Gross Sales	63,751,258		322,877	1,088,425	10,242,901	123,666		36,229,843	239,289	
Winston										
Number of Taxpayers	404	4		9	36	24	22	203		
Gross Tax	13,558,207	2,379		18,305	2,074,173	276,405	311,822	8,114,066		
Gross Sales	228,798,641	33,985		287,026	53,050,538	4,680,849	5,170,350	125,958,240		
Yalobusha										
Number of Taxpayers	313		4	8	26	10	17	152		
Gross Tax	4,237,528		21,734	144,643	201,129	8,889	50,075	2,905,642		
Gross Sales	62,470,595		376,447	2,203,615	4,281,153	126,987	827,632	41,720,249		
Yazoo										
Number of Taxpayers	627	4	6	11	61	26	43	297	4	
Gross Tax	13,253,409	368	28,687	446,803	1,821,532	96,657	1,438,647	6,616,863	25,958	
Gross Sales	231,462,902	20,338	663,993	7,244,593	43,812,560	1,407,041	35,709,652	101,657,495	370,831	
Total For Counties										
Number of Taxpayers	77,668	223	417	694	5,942	3,415	6,434	35,881	396	582
Gross Tax	\$2,851,924,150	\$948,138	\$8,926,120	\$72,750,531	\$191,077,871	\$37,048,610	\$167,533,846	\$1,684,477,563	\$2,610,636	\$157,216,509
Gross Sales	\$45,074,200,544	\$15,918,129	\$138,194,396	\$1,144,735,832	\$4,828,522,730	\$647,211,181	\$2,870,095,310	\$25,499,964,654	\$38,841,674	\$2,245,952,376
Out Of State										
Number of Taxpayers	15,138	10	296	72	4,586	1,148	2,705	3,424	45	449
Gross Tax	\$218,383,339	\$44,147	\$2,151,599	\$173,067	\$10,572,658	\$9,605,037	\$44,990,241	\$71,884,236	\$361,891	\$31,551,587
Gross Sales	\$3,278,305,910	\$695,824	\$32,074,123	\$2,472,390	\$165,647,064	\$149,862,937	\$707,762,714	\$1,082,768,871	\$5,283,923	\$450,740,493
Total For State										
Number of Taxpayers	92,806	233	713	766	10,528	4,563	9,138	39,305	441	1,031
Gross Tax	\$3,070,307,489	\$992,285	\$11,077,719	\$72,923,598	\$201,650,529	\$46,653,647	\$212,513,186	\$1,756,361,799	\$2,972,526	\$188,768,096
Gross Sales	\$48,352,506,454	\$16,613,954	\$170,268,520	\$1,147,208,222	\$4,994,169,794	\$797,074,118	\$3,577,702,305	\$26,582,733,525	\$44,125,597	\$2,696,692,869

				Arts,	Health Care &		Administrative Support,	Management of	Professional,	Real Estate,	
	Public	Other	Accomodations	Entertainment,	Social	Educational	Waste Management,	Companies &	Scientific, &	Rental &	Finance &
	Administration	Services	& Food Services	& Recreation	Assistance	Services	& Remediation Services	Enterprises	Technical Services	Leasing	Insurance
Washingtor											
Number of Taxpayers	8	152	203	72	8		20		12	18	
Gross Tax	105,282	1,837,034	4,677,059	401,272	0		524,181		20,126	254,914	
Gross Sales	1,504,035	28,080,914	66,815,125	5,732,453	0		7,488,440		287,513	3,641,629	
Wayne											
Number of Taxpayers		49	56				8		5	13	
Gross Tax		304,437	1,266,172				103,903		30,333	123,043	
Gross Sales		4,417,475	18,088,168				1,485,090		433,329	1,867,499	
Webste											
Number of Taxpayers		23	20				5		4		
Gross Tax		156,097	433,339				38,684		10,415		
Gross Sales		2,230,016	6,190,557				552,635		148,787		
Wilkinsor											
Number of Taxpayers		14	45								
Gross Tax		179,201	280,195								
Gross Sales		3,089,340	4,002,780								
Winstor											
Number of Taxpayers		38	43						4	7	
Gross Tax		573,802	1,227,625						1,783	182,172	
Gross Sales		8,201,301	17,537,498						25,473	2,772,289	
Yalobusha											
Number of Taxpayers	4	32	36	5	4		6			5	
Gross Tax	0	68,482	343,944	856	0		71,825			13,578	
Gross Sales	0	978,313	4,913,483	12,236	0		1,026,075			193,973	
Yazoo											
Number of Taxpayers		42		22			10		5	9	
Gross Tax		313,238		7,646			81,959		17,566	113,289	
Gross Sales		5,281,205	20,542,930	109,230			1,173,050		334,561	1,618,411	
Total For Counties											
Number of Taxpayers		6,165	10,243	1,781	663	235		10	1,228	1,561	241
	\$3,612,275	\$99,545,882	\$354,031,749	\$8,374,950	\$203,749	\$5,035		\$11,560	\$8,457,419	\$32,243,521	\$1,447,083
Gross Sales	\$57,780,405	\$1,450,293,991	\$5,058,114,534	\$119,642,149	\$2,910,703	\$71,930	\$306,681,583	\$172,846	\$121,826,866	\$506,576,995	\$20,692,259
Out Of State											
Number of Taxpayers		298		65	82	32		4	469	811	133
		\$2,680,509		\$240,445	\$0	\$30		\$929	\$4,845,822	\$30,286,404	\$2,308,553
Gross Sales	\$0	\$39,427,450	\$11,325,382	\$3,434,936	\$0	\$424	\$84,495,882	\$13,276	\$69,226,023	\$439,542,867	\$33,687,051
Total For State											
Number of Taxpayers		6,463		1,846	745	267		14	1,697	2,372	374
	\$3,612,275	\$102,226,391	\$354,824,526	\$8,615,396	\$203,749	\$5,065		\$12,489	\$13,303,241	\$62,529,926	\$3,755,637
Gross Sales	\$57,780,405	\$1,489,721,441	\$5,069,439,916	\$123,077,085	\$2,910,703	\$72,354	\$391,177,465	\$186,122	\$191,052,889	\$946,119,862	\$54,379,310



Dr. Charles Alvin Marx, Chairman of the Mississippi State Tax Commission January 31, 1985 — May 31, 1992

Income Tax

Income Tax Summary	page 9
Who Pays Income Tax?	page 10
Individual Check-Offs & Offsets	page 10
Individual Income by County	page 10
Corporate & Franchise by Industry	page 10
Corporate Tax Credits	page 10
Corporate & Franchise by County	page 10



Perkins Hardware Interior 1951 Brookhaven, Mississippi Lincoln County (courtesy of MDAH)

DIVISION OF INCOME TAX.

This section of the Tax Commission was authorized under the provisions of chapter 132, Laws 1924, Chapter 72, Laws 1924, and commenced to function as such an May I, 1924. You will recall that the above mentioned Chapter 132 made it incumbent on the Commissioner to collect the State Income Taxes due under the provisions of the "1912 Law," or Chapter 101, Laws 1912. When this office assumed that responsibility, there was not a vestige of records, list of taxpayers, or anything which would assist in any way the collection of income taxes due. Arrangement was made, however, whereby the Commission could secure from the office of the collector of Internal Revenue, in accordance with the Federal Law, a list of taxpayers who filed returns with the Federal Government in Mississippi for the calendar year 1922. This applied to individuals only. The record of corporations and paraperships had to be compiled from an independent source and at a later date. It became necessary to break the record of individuals into the proper County arrangement for the purpose of intelligently accounting to you for the monies collected.

The forms on which to make the returns to the Commissioner had to be designed, printed, stuffed into envelopes and mailed to the taxpayers that they might make the me return and that all returns filed might be uniform as to size and volume, information and general contents. This activity required the time up to July 1, 1924. Then the returns commenced to arrive, and it was necessary to handle the paid returns and the returns on which no tax was due so that due credit could be given a taxpayer for filing a return, and he not be embarrassed and bothered with second requests when he had already filed.

Excerpt from report of the Mississippi State Tax Commission "Assessments for the Tax Year 1924" Commission is newly authorized to administer Income Tax (courtesy of MDAH)

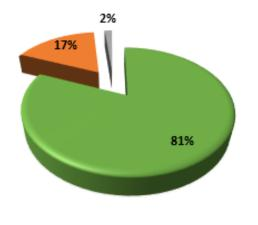
Income Taxes Support the State General Fund

Mississippi enacted the state's first income tax in 1912. At that time, the tax rate was ½ of 1% imposed on all net income in excess of \$2,500. Over 100 years later, the laws have been amended numerous times providing exemptions, deductions, exclusions, inclusions and various filing status classifications. Income tax is imposed on the net taxable income of individuals, corporations, estates and trusts.

The chart below provides the amounts transferred to the State's General Fund and which revenues are utilized by other agencies to provide services to the citizens of Mississippi, such as education and public safety.

Individual Income Tax	FY 2016	FY 2015	Change
General Fund	\$1,769,430,613	\$1,743,427,423	1.49%
Income Tax Withheld Job Incentive / Advantage	\$22,426,961	\$15,520,141	44.50%
Motion Picture Production Company Rebate	\$4,981,409	\$875,581	468.93%
SMART Business Incentive	\$62,225	\$0	
MS Major Economic Impact Authority Rebate Fund	\$4,879,281	\$4,179,600	16.74%
Tax Refunds	\$371,778,371	\$356,321,184	4.34%
Income Tax Withheld Collection Fee	\$793,629	\$583,692	35.97%
Total Individual Income Tax Transfers	\$2,174,352,488	\$2,120,907,620	2.52%
Corporate and Franchise Tax	FY 2016	FY 2015	
General Fund	\$596,260,201	\$714,085,965	-16.50%
Tax Refunds	\$75,745,684	\$68,138,217	11.16%
Total Corporate Tax Transfers	\$672,005,885	\$782,224,183	-14.09%

Individual Income Transfers





■Tax Refunds

89%

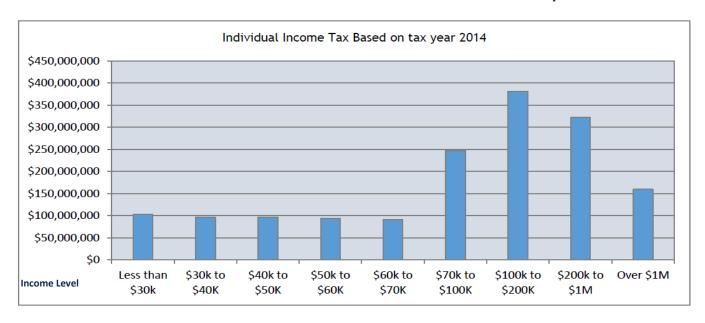
Corporate and Franchise Transfers

■ Other Transfers

"There is hereby assessed and levied...upon the entire net income of every resident individual, corporation, association, trust or estate...a tax at the following rates:

On the first Five Thousand Dollars (\$ 5,000.00) of taxable income, or any part thereof, at the rate of three percent (3%); On the next Five Thousand Dollars (\$ 5,000.00) of taxable income, or any part thereof, at the rate of four percent (4%); and On all taxable income in excess of Ten Thousand Dollars (\$ 10,000.00), at the rate of five percent (5%.)"

Who Pays Income Tax?



Income Level of			Number of	
Taxpayers	Tax Paid	%	Taxpayers	%
Less than \$30k	\$102,633,214	6.45%	452,211	36.95%
\$30k to \$40K	\$96,001,260	6.03%	151,184	12.35%
\$40k to \$50K	\$96,761,794	6.08%	112,532	9.20%
\$50k to \$60K	\$93,597,651	5.88%	88,844	7.26%
\$60k to \$70K	\$91,208,505	5.73%	73,928	6.04%
\$70k to \$100K	\$247,650,538	15.57%	157,698	12.89%
\$100k to \$200K	\$381,096,177	23.95%	144,233	11.79%
\$200k to \$1M	\$322,305,291	20.26%	40,491	3.31%
Over \$1M	\$159,744,127	10.04%	2,605	0.21%
	\$1,590,998,557	100%	1,223,726	100%

75.6% of the Individual Income tax is paid by those making over \$50,000 annually. They represent 42% of the total number of taxpayers.

54.3% of the tax is paid by those making over \$100,000 annually. They represent 15% of the total number of taxpayers.

452,211 taxpayers (37%) reported income of less than \$30,000 annually. Together they paid 6.45% of the total tax.

\$362,249,041

Corporate Income Tax based on tax year 2014

Number of Corporate Total Income Tax Due **Taxpayers** Tax Liability 39,017 Zero Zero Less than \$150 15,039 \$331,175 From \$150 to \$350 1,615 \$388,198 12,187 Over \$350 \$361,529,668

18% of taxpayers pay 99% of the Corporate Income Tax.

67,858

Individual Income

Voluntary Check Offs

An Individual Income Taxpayer may designate a portion of an income tax refund to authorized organizations.

Organization	FY 2016	FY 2015
Wildlife Heritage Fund	\$8,383	\$8,793
Educational Trust Fund	\$10,724	\$12,580
Commission for Volunteer Service Fund	\$3,542	\$3,641
MS Burn Care Fund	\$16,113	\$25,984
Military Family Relief Fund	\$11,128	\$46,669
MS Wildlife, Fisheries and Parks Foundation	\$15,557	\$18,416
MS Bicentennial Celebration Fund	\$2,777	\$2,118
Total Checkoffs	\$68,224	\$118,201

Offsets

An Individual Income Tax refund may be offset or reduced by a taxpayer's delinquent debt due to state agencies or universities.

Organization	FY 2016	FY 2015
Institute of Higher Learning	\$76,610	\$60,119
University of Mississippi	\$149,666	\$134,728
Jackson State University	\$5,325	\$9,843
Department of Human Services	\$78,696	\$81,770
Medicaid	\$0	\$0
MS Dept of Employment Security	\$1,915,804	\$2,700,693
Collection Fee (DOR)	\$249,503	\$305,949
Total Offsets	\$2,475,604	\$3,293,103

801,071 Individual Tax Refunds Issued

\$367,194,508 Returned to MS Taxpayers

(Tax Year 2014 filed in Calendar 2015)

Individual Income Tax by County

	Returns				Returns		
County	Filed	Gross Income Tax	Net Taxable Income	County	Filed	Gross Income Tax	Net Taxable Income
Adams	10,979	\$14,742,693	\$318,343,857	Marshall	13,200	\$12,447,639	\$279,032,748
Alcorn	12,033	\$13,488,428	\$298,566,732	Monroe	11,170	\$12,270,017	\$273,023,522
Amite	4,093	\$4,461,251	\$98,599,630	Montgomery	3,859	\$3,833,196	\$85,516,617
Attala	6,421	\$6,888,624	\$152,366,122	Neshoba	9,959	\$11,299,557	\$249,997,272
Benton	2,563	\$1,869,124	\$42,837,091	Newton	7,328	\$7,760,183	\$173,209,061
Bolivar	12,047	\$13,517,947	\$296,871,801	Noxubee	3,859	\$3,004,366	\$67,714,706
Calhoun	4,711	\$3,960,264	\$90,412,493	Oktibbeha	15,397	\$20,218,309	\$441,055,274
Carroll	2,686	\$3,219,805	\$70,964,002	Panola	12,846	\$12,854,895	\$285,541,864
Chickasaw	7,304	\$6,029,795	\$137,339,360	Pearl River	17,221	\$21,498,295	\$471,106,282
Choctaw	3,162	\$3,102,965	\$69,635,443	Perry	4,084	\$4,433,652	\$98,410,526
Claiborne	2,695	\$2,240,169	\$50,001,533	Pike	14,502	\$15,909,455	\$349,032,772
Clarke	5,950	\$7,245,855	\$159,166,416	Pontotoc	10,711	\$10,806,157	\$244,050,786
Clay	6,727	\$7,447,642	\$163,747,022	Prentiss	7,521	\$6,923,754	\$156,740,831
Coahoma	7,843	\$8,779,348	\$190,909,129	Quitman	2,236	\$1,715,321	\$38,571,943
Copiah	10,760	\$10,868,214	\$241,893,525	Rankin	55,793	\$95,090,699	\$2,062,397,490
Covington	6,603	\$7,164,826	\$158,156,553	Scott	9,085	\$8,757,970	\$196,538,691
Desoto	62,203	\$95,914,729	\$2,089,505,533	Sharkey	1,447	\$1,524,513	\$33,550,736
Forrest	37,828	\$64,570,137	\$1,381,668,123	Simpson	9,273	\$10,375,656	\$229,176,939
Franklin	2,818	\$3,235,075	\$71,365,004	Smith	4,930	\$5,737,465	\$127,064,855
George	9,008	\$12,391,059	\$271,280,142	Stone	5,673	\$6,344,286	\$140,880,650
Greene	3,114	\$3,743,108	\$82,532,173	Sunflower	7,465	\$6,605,754	\$146,825,480
Grenada	8,171	\$8,719,170	\$192,994,683	Tallahatchie	3,857	\$3,344,131	\$74,534,900
Hancock	12,961	\$17,826,508	\$387,593,341	Tate	9,810	\$11,043,593	\$244,967,235
Harrison	71,217	\$90,055,048	\$1,967,655,720	Tippah	8,274	\$7,865,553	\$177,567,018
Hinds	91,502	\$122,463,913	\$2,651,961,883	Tishomingo	7,358	\$7,079,091	\$160,276,234
Holmes	6,518	\$4,409,574	\$100,894,687	Tunica	3,577	\$2,743,931	\$61,682,064
Humphreys	2,698	\$2,627,849	\$57,844,872	Union	9,770	\$10,549,876	\$236,111,838
Issaquena	285	\$284,144	\$6,324,210	Walthall	4,988	\$4,884,955	\$108,204,331
Itawamba	6,362	\$6,895,562	\$154,958,448	Warren	17,563	\$23,481,363	\$511,660,287
Jackson	45,932	\$69,592,456	\$1,509,062,062	Washington	16,664	\$17,976,104	\$394,071,563
Jasper	5,685	\$6,506,288	\$143,688,804	Wayne	6,278	\$9,138,205	\$197,002,125
Jefferson	2,276	\$1,643,437	\$37,292,918	Webster	2,625	\$2,610,711	\$58,664,160
Jefferson Davis	4,217	\$3,405,189	\$76,252,626	Wilkinson	1,768	\$1,831,180	\$40,357,142
Jones	22,811	\$31,230,355	\$680,572,667	Winston	6,169	\$6,348,047	\$140,901,856
Kemper	3,035	\$2,444,255	\$55,479,339	Yalobusha	5,428	\$4,914,488	\$111,004,175
Lafayette	15,521	\$28,071,309	\$600,741,187	Yazoo	7,797	\$9,180,934	\$201,109,628
Lamar	12,020	\$18,034,094	\$392,204,374		.,	**,***,***	4-01,101,010
Lauderdale	27,680	\$41,036,210	\$886,590,966	Total For Counties	1,040,761	\$1,395,193,970	\$30,411,496,738
Lawrence	4,656	\$6,158,487	\$134,240,578		.,,.	, ,, , ,	, ,,,
Leake	7,627	\$8,363,984	\$185,207,606	Total Out-Of-State	138,437	\$151,058,257	\$3,265,416,087
Lee	37,022	\$51,661,376	\$1,125,985,491			, ,,,,,,	, , , , , , , , , , , , , , , , , , , ,
Leflore	9,835	\$11,376,775	\$248,081,161	GRAND TOTAL	1,179,198	\$1,546,252,227	\$33,676,912,825
Lincoln	11,130	\$15,676,957	\$340,711,497		, .,	. , ,,_,_,	, , .,,
Lowndes	20,793	\$27,048,029	\$588,824,310				
Madison	41,419	\$111,165,707	\$2,339,626,653				
Marion	8,355	\$11,212,935	\$242,991,367				
	,	. , , ,	. , , , , , , , , , , , , , , , , , , ,				

Corporate Income and Franchise

By Industry Group

Industry Group	Number of	of Taxes Before			Taxes After	
	Taxpayers	Income Tax	Franchise Tax	Credits	Tax Credits	Credits
Agricultural	3,544	\$2,586,693	\$4,184,369	\$6,771,062	\$10,643	\$6,760,419
Mining	1,131	\$7,811,436	\$13,257,588	\$21,069,024	\$196,764	\$20,872,260
Construction	7,022	\$10,503,452	\$6,678,682	\$17,182,135	\$401,854	\$16,780,281
Manufacturing	6,289	\$166,270,709	\$95,086,872	\$261,357,581	\$18,123,549	\$243,234,032
Public Utilities	2,114	\$27,976,533	\$26,560,687	\$54,537,220	\$8,853,949	\$45,683,271
Wholesale & Retail Trade	8,507	\$82,870,085	\$42,407,766	\$125,277,851	\$21,212,662	\$104,065,189
Finance, Insurance & Real Estate	9,243	\$51,019,005	\$38,512,090	\$89,531,095	\$6,894,772	\$82,636,323
Services	18,665	\$68,502,278	\$44,183,340	\$112,685,618	\$13,538,794	\$99,146,824
Miscellaneous	11,343	\$8,874,070	\$7,687,580	\$16,561,649	\$508,089	\$16,053,560
	67,858	\$426,414,261	\$278,558,974	\$704,973,235	\$69,741,076	\$635,232,159
Totals	67,636	3420,414,201	3210,330,914	\$704,773,233	307,741,076	3033,232,139

Corporate Income Tax Credits

Type of Credit	FY 2016	# Accounts	FY 2015	# Accounts	FY 2014	# Accounts
Finance Company Privilege	\$698,789	58	\$337,053	63	\$762,420	64
Jobs Tax	\$9,092,351	31	\$2,494,462	27	\$2,432,398	24
Ad Valorem	\$12,110,475	766	\$10,718,973	740	\$7,206,943	696
Gaming	\$8,816,199	9	\$7,715,567	9	\$18,585,489	11
Manufacturing Investment	\$11,234,110	24	\$11,704,859	21	\$7,094,731	16
Bank Share	\$382,785	11	\$516,676	11	\$192,876	7
Rural Economic Development (RED)	\$11,027,973	33	\$10,796,344	21	\$3,447,531	22
Broadband Technology	\$9,428,329	62	\$7,838,686	46	\$9,433,296	52
New Market	\$5,627,660	10	\$5,127,053	12	\$6,814,143	10
* All Other Credits	\$1,322,405	10	\$3,093,576	12	\$928,195	6
Total Corporate Credits	\$69,741,076	1,014	\$60,343,249	962	\$56,898,022	908

*All Other Credits

The amounts of credits taken by three or less taxpayers are grouped together in order to protect the confidentiality of each taxpayer's financial information. The below listing provides the remaining Corporate Tax Credits available of which nine have been utilized at least once in the past three years.

Airport Cargo Charges	Historical Rehab	Motion Picture Incentive
Brownfield	Import	National Headquarters
Child Care	Insurance	R & D Skills
Enterprise Tax	Insurance Guaranty	Reforestation
Export Port	Job Training	TANF
Financial Institution New Jobs	Land Donation	

The above statistics are based on the Tax Year as reported.

Corporate Income and Franchise Tax by County

	Number of		Taxes Before			Taxes After
County	Taxpayers	Income Tax	Franchise Tax	Credits	Tax Credits	Credits
Adams	448	\$208,004	\$465,086	\$673,091	\$35,164	\$637,927
Alcorn	505	\$706,208	\$661,149	\$1,367,357	\$191,175	\$1,176,182
Amite	92	\$11,397	\$30,484	\$41,881	\$4,288	\$37,593
Attala	165	\$28,261	\$152,308	\$180,569	\$9,816	\$170,753
Benton	38	\$7,187	\$13,089	\$20,276	\$0	\$20,276
Bolivar	739	\$405,017	\$431,268	\$836,284	\$73,503	\$762,781
Calhoun	227	\$53,007	\$153,502	\$206,510	\$2,020	\$204,490
Carroll	65	\$1,180	\$44,764	\$45,944	\$9,642	\$36,302
Chickasaw	292	\$90,453	\$267,244	\$357,697	\$4,092	\$353,605
Choctaw	76	\$66,517	\$45,141	\$111,658	\$20,312	\$91,346
Claiborne	86	\$200,708	\$5,166,757	\$5,367,465	\$0	\$5,367,465
Clarke	90	\$20,833	\$69,035	\$89,868	\$0	\$89,868
Clay	156	\$322,033	\$221,127	\$543,160	\$14,202	\$528,958
Coahoma	667	\$832,308	\$674,715	\$1,507,023	\$6,666	\$1,500,357
Copiah	269	\$135,652	\$179,019	\$314,672	\$16,113	\$298,559
Covington	201	\$67,757	\$232,580	\$300,336	\$24,888	\$275,448
Desoto	1,078	\$1,022,516	\$988,761	\$2,011,277	\$20,753	\$1,990,524
Forrest	948	\$1,385,807	\$1,724,676	\$3,110,484	\$176,886	\$2,933,598
Franklin	72	\$76,214	\$127,739	\$203,953	\$25,850	\$178,103
George	174	\$93,427	\$123,068	\$216,494	\$1,780	\$214,714
Greene	95	\$13,760	\$31,123	\$44,884	\$0	\$44,884
Grenada	264	\$205,302	\$265,441	\$470,743	\$28,070	\$442,673
Hancock	375	\$70,232	\$181,762	\$251,994	\$1,642	\$250,352
Harrison	2,242	\$897,440	\$2,709,942	\$3,607,381	\$89,419	\$3,517,962
Hinds	3,841	\$28,530,556	\$13,837,981	\$42,368,537	\$9,551,755	\$32,816,782
Holmes	137	\$25,830	\$100,344	\$126,174	\$0	\$126,174
Humphreys	147	\$28,979	\$244,715	\$273,694	\$0	\$273,694
Issaquena	27	\$29,523	\$19,723	\$49,246	\$0	\$49,246
Itawamba	234	\$22,986	\$183,326	\$206,312	\$334	\$205,978
Jackson	1,317	\$964,358	\$1,362,423	\$2,326,781	\$156,686	\$2,170,095
Jasper	143	\$111,569	\$315,356	\$426,926	\$3,978	\$422,948
Jefferson	36	\$75,750	\$52,978	\$128,727	\$41,904	\$86,823
Jefferson Davis	73	\$22,644	\$52,658	\$75,301	\$4,493	\$70,808
Jones	667	\$8,234,506	\$2,502,792	\$10,737,299	\$654,201	\$10,083,098
Kemper	57	\$73,398	\$57,386	\$130,784	\$8,822	\$121,962
Lafayette	668	\$314,427	\$453,724	\$768,151	\$25,843	\$742,308
Lamar	750	\$79,035	\$343,904	\$422,939	\$5,344	\$417,595
Lauderdale	1,014	\$364,707	\$1,877,145	\$2,241,852	\$119,165	\$2,122,687
Lawrence	80	\$8,913	\$44,001	\$52,913	\$3,714	\$49,199
Leake	118	\$76,190	\$107,476	\$183,666	\$16,564	\$167,102
Lee	1,446	\$5,290,184	\$5,139,737	\$10,429,921	\$211,325	\$10,218,596
Leflore	556	\$816,270	\$1,137,723	\$1,953,993	\$197,280	\$1,756,713
Lincoln	502	\$279,551	\$441,141	\$720,692	\$52,694	\$667,998
Lowndes	756	\$993,529	\$696,792	\$1,690,321	\$30,688	\$1,659,633
Madison	2,541	\$3,796,838	\$4,052,867	\$7,849,706	\$1,328,636	\$6,521,070
Marion	378	\$117,484	\$540,318	\$657,802	\$15,459	\$642,343

Corporate Income and Franchise Tax by County

	Number of			Taxes Before		Taxes After
County	Taxpayers	Income Tax	Franchise Tax	Credits	Tax Credits	Credits
Marshall	159	\$155,506	\$479,759	\$635,264	\$10,418	\$624,846
Monroe	361	\$543,990	\$572,041	\$1,116,031	\$45,523	\$1,070,508
Montgomery	87	\$20,862	\$127,319	\$148,180	\$0	\$148,180
Neshoba	242	\$955,006	\$683,994	\$1,639,000	\$55,546	\$1,583,454
Newton	145	\$24,270	\$123,581	\$147,851	\$12,549	\$135,302
Noxubee	80	\$543,683	\$312,610	\$856,293	\$230,109	\$626,184
Oktibbeha	389	\$1,292,407	\$246,601	\$1,539,008	\$18,856	\$1,520,152
Panola	319	\$369,977	\$403,008	\$772,985	\$13,727	\$759,258
Pearl River	474	\$478,099	\$442,987	\$921,085	\$19,059	\$902,026
Perry	69	\$12,505	\$53,383	\$65,888	\$4,124	\$61,764
Pike	547	\$671,254	\$569,652	\$1,240,906	\$166,360	\$1,074,546
Pontotoc	285	\$566,461	\$328,821	\$895,281	\$438,624	\$456,657
Prentiss	307	\$81,008	\$104,440	\$185,448	\$0	\$185,448
Quitman	98	\$13,948	\$92,146	\$106,094	\$21,523	\$84,571
Rankin	2,983	\$2,919,355	\$2,676,665	\$5,596,020	\$124,367	\$5,471,653
Scott	336	\$99,814	\$311,039	\$410,853	\$5,945	\$404,908
Sharkey	255	\$92,337	\$151,778	\$244,115	\$0	\$244,115
Simpson	247	\$91,432	\$334,418	\$425,849	\$34,283	\$391,566
Smith	100	\$24,410	\$49,966	\$74,376	\$3,012	\$71,364
Stone	196	\$214,870	\$284,297	\$499,167	\$1,040	\$498,127
Sunflower	506	\$783,864	\$562,508	\$1,346,371	\$525,020	\$821,351
Tallahatchie	137	\$51,078	\$122,736	\$173,814	\$60,379	\$113,435
Tate	128	\$164,861	\$139,747	\$304,608	\$843	\$303,765
Tippah	216	\$200,625	\$458,482	\$659,106	\$20,690	\$638,416
Tishomingo	199	\$262,486	\$190,133	\$452,619	\$50,443	\$402,176
Tunica	321	\$919,727	\$526,837	\$1,446,564	\$846,179	\$600,385
Union	257	\$448,912	\$330,835	\$779,747	\$3,216	\$776,531
Walthall	150	\$20,075	\$76,987	\$97,062	\$7,286	\$89,776
Warren	726	\$443,596	\$1,048,585	\$1,492,182	\$6,545	\$1,485,637
Washington	954	\$872,744	\$925,554	\$1,798,298	\$50,548	\$1,747,750
Wayne	233	\$371,506	\$498,927	\$870,433	\$115,155	\$755,278
Webster	92	\$22,621	\$33,719	\$56,340	\$6,919	\$49,421
Wilkinson	78	\$73,569	\$57,501	\$131,070	\$26,229	\$104,841
Winston	201	\$656,450	\$496,449	\$1,152,899	\$55,379	\$1,097,520
Yalobusha	80	\$59,337	\$82,383	\$141,721	\$1,866	\$139,855
Yazoo	308	\$191,119	\$191,273	\$382,392	\$85,210	\$297,182
Total For Counties	37,117	\$71,892,207	\$62,615,453	\$134,507,660	\$16,252,138	\$118,255,522
Total Out-Of-State	30,741	\$354,522,054	\$215,943,521	\$570,465,575	\$53,488,938	\$516,976,637
Grand Total	67,858	\$426,414,261	\$278,558,974	\$704,973,235	\$69,741,076	\$635,232,159



J.Ed Morgan Tax Commissioner January 1, 2009 — June 30, 2016

Gaming and Severance

Gaming Tax Collections and Transfers page 109
Severance Tax Collections and Transfers page 110
Severance Distributions to Counties page 111



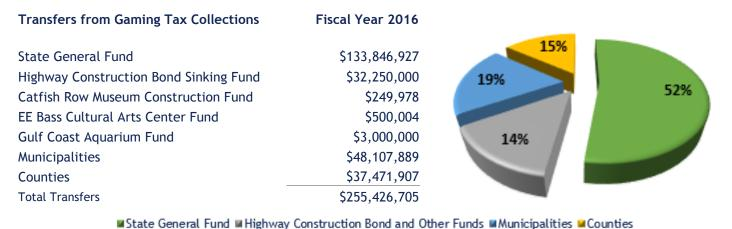
Photography: Winfred Moncrief, 1958 Unidentified man secures logs to logging truck with chains. (courtesy of MDAH)

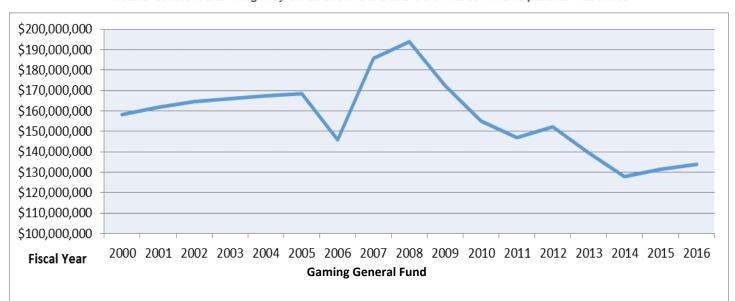


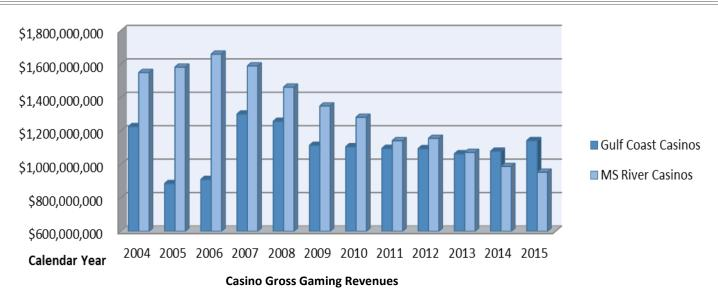
Photographer: Al Fred Daniel B. E. Berry oil well #1 dedication ceremony. 1940's Mississippi (courtesy of MDAH)

Gaming Taxes

All legal gaming conducted in Mississippi is subject to taxation. All establishments where gaming is conducted and where gambling devices are operated, and manufacturers, sellers and distributors of certain gambling devices and equipment are subject to tax.







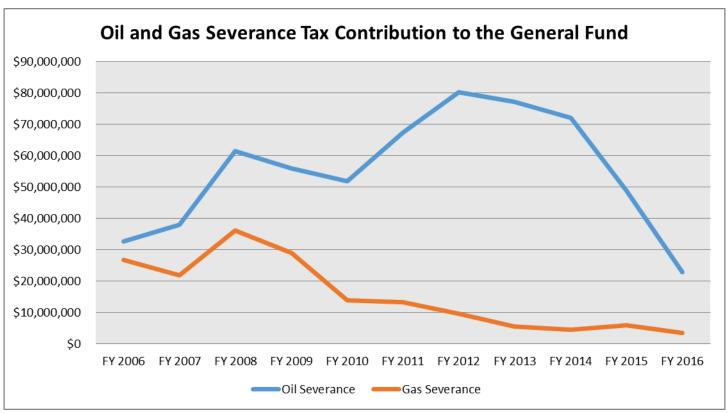
Hurricane Katrina, August 29, 2005 impacted all Coast casinos. The economic recession impacted 2008, 2009, and 2010. The Mississippi River Flood occurred during 2011 and impacted most river casinos.

Severance Taxes

Severance Taxes are imposed on persons who remove or extract certain natural resources from within the soil or waters of Mississippi. Oil and Gas are taxed at 6% of the value determined at the point of production. The tax rates for Timber Severance are determined upon type, quantity or weight of timber products produced and vary by the type of product.

FY 2016 Transfers with Comparison to Prior Year

Timber Severance Tax	FY 2016	FY 2015	Change	0%
General Fund	\$5,675	\$2,791	103.35%	
Counties	\$797,632	\$753,769	5.82%	
Forest Resources	\$3,167,810	\$3,003,896	5.46%	80%
Timber Severance Tax Transfers	\$3,971,117	\$3,760,456	5.60%	
Oil Severance Tax				25%
General Fund	\$22,953,537	\$48,737,609	-52.90%	
Counties	\$9,101,871	\$16,242,652	-43.96%	
Oil Severance Tax Transfers	\$32,055,408	\$64,980,261	-50.67%	
Gas Severance Tax				32%
General Fund	\$3,529,419	\$6,023,545	-41.41%	
Counties	\$1,996,150	\$2,830,274	-29.47%	
Gas Severance Tax Transfers	\$5,525,569	\$8,853,819	-37.59%	
■Sta	ate General Fu	nd ■Countie	s Fore	st Resources



Severance Tax Distributions to Counties

County	Gas	Oil	Timber	Total	County	Gas	Oil	Timber	Total
Adams	\$20,502	\$398,648	\$4,216	\$423,366	Leflore		\$4,450	\$673	\$5,123
Alcorn			\$3,473	\$3,473	Lincoln	\$121	\$493,326	\$15,589	\$509,037
Amite	\$6,735	\$1,159,117	\$30,683	\$1,196,536	Lowndes	\$10,110	\$6,684	\$3,695	\$20,489
Attala			\$25,661	\$25,661	Madison	\$0	\$1,832	\$9,483	\$11,315
Benton			\$1,336	\$1,336	Marion	\$118,706	\$37,145	\$14,223	\$170,073
Bolivar			\$799	\$799	Marshall			\$2,423	\$2,423
Calhoun			\$10,613	\$10,613	Monroe	\$42,252	\$4,646	\$9,254	\$56,153
Carroll			\$10,580	\$10,580	Montgomery			\$11,625	\$11,625
Chickasaw	\$8,493	\$1,053	\$6,262	\$15,808	Neshoba			\$18,761	\$18,761
Choctaw			\$13,467	\$13,467	Newton			\$21,220	\$21,220
Claiborne	\$1,146		\$10,760	\$11,906	Noxubee			\$12,081	\$12,081
Clarke	\$3,549	\$246,195	\$30,605	\$280,350	Oktibbeha	\$119,090		\$6,398	\$125,487
Clay	\$8,479	\$1,039	\$7,150	\$16,669	Panola			\$2,636	\$2,636
Coahoma			\$479	\$479	Pearl River	\$33,056	\$33,716	\$13,418	\$80,191
Copiah			\$31,789	\$31,789	Perry	\$3,997	\$125,382	\$10,892	\$140,272
Covington	\$132,930	\$412,102	\$9,630	\$554,661	Pike	\$205	\$245,516	\$9,346	\$255,067
Desoto			\$408	\$408	Pontotoc	\$3,796		\$6,427	\$10,223
Forrest	\$28,059	\$24,133	\$7,578	\$59,770	Prentiss			\$4,981	\$4,981
Franklin	\$4,652	\$233,668	\$19,131	\$257,452	Quitman			\$103	\$103
George			\$4,722	\$4,722	Rankin	\$125,218	\$13,985	\$18,776	\$157,979
Greene	\$51,193	\$42,702	\$20,255	\$114,151	Scott	\$0	\$285	\$15,833	\$16,119
Grenada			\$6,98	686′9\$	Sharkey			\$738	\$738
Hancock			\$4,798	\$4,798	Simpson	\$12,981	\$249,323	\$11,641	\$273,945
Harrison			\$2,269	\$2,269	Smith	\$11,567	\$393,868	\$17,023	\$422,458
Hinds		\$73,293	\$10,688	\$83,981	Stone			\$4,076	\$4,076
Holmes			\$8,142	\$8,142	Sunflower			\$93	\$93
Humphreys			\$252	\$252	Tallahatchie			\$1,503	\$1,503
Issaquena			\$1,592	\$1,592	Tate			\$1,031	\$1,031
Itawamba	\$28		\$8,999	\$9,027	Tippah			\$3,170	\$3,170
Jackson			\$1,607	\$1,607	Tishomingo			\$6,380	\$6,380
Jasper	\$154,592	\$1,157,862	\$18,710	\$1,331,164	Tunica			\$44	\$44
Jefferson	\$10,511	\$61,612	\$12,283	\$84,406	Union			\$2,680	\$2,680
Jefferson Davis	\$381,964	\$23,389	\$11,870	\$417,223	Walthall	\$23,504	\$22,506	\$11,830	\$57,841
Jones	\$71,149	\$814,884	\$14,441	\$900,474	Warren	\$4,182	\$12,526	\$5,794	\$22,501
Kemper			\$25,583	\$25,583	Washington			\$536	\$536
Lafayette			\$6,517	\$6,517	Wayne	\$38,060	\$975,044	\$23,084	\$1,036,188
Lamar	\$378,876	\$196,727	\$15,568	\$591,170	Webster			\$10,773	\$10,773
Lauderdale			\$17,183	\$17,183	Wilkinson	\$9,567	\$579,835	\$16,993	\$606,396
Lawrence	\$17,013	\$34,746	\$11,572	\$63,331	Winston			\$12,899	\$12,899
Leake			\$20,324	\$20,324	Yalobusha			\$4,741	\$4,741
Lee	\$6,677		\$959	\$7,636	Yazoo	\$153,187	\$1,020,632	\$4,820	\$1,178,639

\$797,632

\$9,101,871

\$1,996,150

Grand Totals




Lester C. Franklin Chairman of the Mississippi State Tax Commission April 4, 1928 — April 29, 1932

Alcoholic Beverages

ABC Collections and Transfers	page 115
Breakdown of Cost on Average Purchase	page 116
Product Sales and Collections by County	page 117
Permit Fees Distributed to Counties and Municipalities	page 119
Collections and Volume Sales Since 1967	page 120
Wet Dry Map for Alcoholic Beverages	page 121



Mississippi Alcoholic Beverage Control is celebrating 50 years!



Thomas Arny Rhoden Chairman of the Mississippi State Tax Commission April 29, 1968 — January 9, 1974

ABC Collections and Transfers

The Mississippi Alcoholic Beverage Control was created for the purpose of enforcing the liquor laws and for the distribution of alcohol products in this state. Along with 17 other states, Mississippi is a control state meaning it exercises complete control over the wholesale distribution of alcoholic beverages. All legal alcohol entering Mississippi from manufacturers must be shipped directly to the ABC's Liquor Distribution Center from which ABC sells the products to licensed retailers for ultimate sale to the public.

An alcoholic beverage is either a distilled spirit or a wine product that contains more than 5% alcohol by weight. Beer and light wine products are not included and are not distributed by the ABC. The excise tax on sparkling wine and champagne is \$1.00 per gallon, other wines are 35 cents per gallon, and distilled spirits are \$2.50 per gallon. Additionally, all alcoholic beverage products are subject to an additional 27%% markup on the wholesale purchase of alcoholic beverages. A permit is required to sell alcohol in this state.

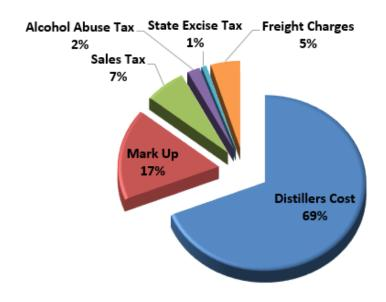
The below collections result from the operations of the Liquor Distribution Center and the licensing of retail businesses.

		Fiscal Year 2016	Fiscal Year 2015
Collections and Source			
	Net Proceeds from Sales	\$58,758,806	\$56,685,955
	Excise Tax	\$12,639,827	\$12,515,225
	Permit Filing Fees	\$81,415	\$75,750
	Permit License Fees	\$3,849,051	\$5,889,835
	Alcohol Abuse Tax	\$7,371,914	\$7,157,153
	Sales Tax	\$23,868,993	\$23,185,457
	Interest Earned	\$0	\$0
	Miscellaneous	\$1,193	\$0
	Permit Fines	\$3,000	\$10,000
	Total Collections	\$106,574,200	\$105,519,375
Transfers			
	Profit	\$59,407,915	\$58,499,237
	Excise Tax	\$12,587,042	\$12,332,534
	Permit Fees	\$1,305,601	\$3,011,790
	Other Interest	\$0	\$0
	Miscellaneous	\$0	\$0
	Permit Fines	\$3,000	\$10,250
	Transferred to General Fund	\$73,303,559	\$73,853,811
	Cities and Counties (Permit Fees)	\$2,818,905	\$2,854,540
	Department of Mental Health (Alcohol Abuse)	\$7,327,875	\$7,033,933
	Department of Revenue (Sales Tax)	\$23,729,579	\$22,789,072
	Total Transfers	\$107,179,918	\$106,531,356

Collections are transferred the month following collection. June 2015 collections were transferred in July 2015, which is the first month of Fiscal Year 2016.

[&]quot;...It shall specifically be the duty of the Commissioner of Revenue, and he shall have power and authority...to administer and enforce the "Local Option Alcoholic Beverage Control Law," being Section 67-1-1 et seq..." MCA § 27-3-31

Breakdown of Cost Based on Average Purchases FY 2016



WINE Average Cost for a 750 ml bottle of distilled spirits

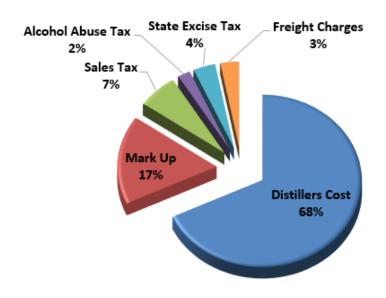
\$8.82

Distillers Cost	\$6.08
Mark Up	\$1.49
Sales Tax	\$0.58
Alcohol Abuse Tax	\$0.18
State Excise Tax	\$0.07
Freight Charges	\$0.42
Average Cost	\$8.82

SPIRITS Average Cost for a 750 ml bottle of distilled spirits

\$13.72

Distillers Cost	\$9.33
Mark Up	\$2.29
Sales Tax	\$0.90
Alcohol Abuse Tax	\$0.28
State Excise Tax	\$0.50
Freight Charges	\$0.42
Average Cost	\$13.72



ABC Product Sales and Tax Collections by County

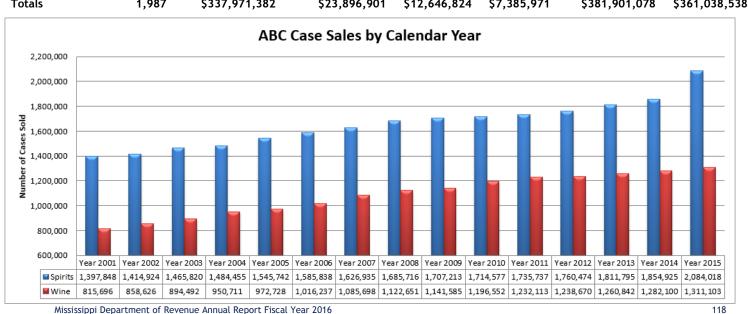
Taxes Collected by ABC from the Sale of Product

County	Number of Permits	ABC Gross Sales	7% Sales Tax	Excise Tax	Alcohol Abuse Tax	Total Sales and Tax Collections	Retail Cost of Product
Adams	50	\$3,700,610	\$262,867	\$141,746	\$80,843	\$4,186,065	\$3,954,446
Alcorn	22	\$3,613,680	\$256,778	\$151,517	\$78,447	\$4,100,421	\$3,865,552
Amite	2	\$319,754	\$22,754	\$15,493	\$6,929	\$364,929	\$342,496
Attala	6	\$993,447	\$69,541	\$41,245	\$21,272	\$1,125,506	\$1,062,989
Bolivar	27	\$4,693,163	\$333,166	\$180,198	\$102,750	\$5,309,277	\$5,015,257
Calhoun	2	\$541,644	\$38,542	\$27,766	\$11,663	\$619,615	\$580,560
Carroll	3	\$490,149	\$34,894	\$22,547	\$10,641	\$558,232	\$524,777
Chickasaw	3	\$949,169	\$67,599	\$48,560	\$20,455	\$1,085,783	\$1,017,804
Claiborne	5	\$704,779	\$50,045	\$31,910	\$15,274	\$802,008	\$754,455
Clay	10	\$2,026,667	\$143,974	\$79,975	\$44,271	\$2,294,887	\$2,166,999
Coahoma	24	\$3,476,527	\$246,984	\$154,958	\$75,279	\$3,953,748	\$3,720,904
Copiah	11	\$2,377,348	\$169,105	\$108,631	\$51,482	\$2,706,565	\$2,545,197
Desoto	117	\$26,881,447	\$1,907,297	\$982,373	\$586,774	\$30,357,891	\$28,719,448
Forrest	78	\$12,157,556	\$860,388	\$448,332	\$266,045	\$13,732,321	\$12,990,277
George	1	\$0	\$0	\$0	\$0	\$0	\$0
Grenada	16	\$2,668,865	\$189,590	\$114,606	\$57,935	\$3,030,997	\$2,855,451
Hancock	53	\$6,061,749	\$423,628	\$224,496	\$131,921	\$6,841,795	\$6,469,484
Harrison	272	\$38,335,929	\$2,661,077	\$1,286,209	\$841,825	\$43,125,040	\$40,875,939
Hinds	178	\$48,043,037	\$3,401,892	\$1,672,535	\$1,054,569	\$54,172,034	\$51,295,503
Holmes	8	\$1,749,025	\$124,742	\$86,098	\$37,797	\$1,997,662	\$1,874,035
Humphreys	7	\$658,791	\$46,866	\$32,336	\$14,226	\$752,219	\$705,944
Issaquena	1	\$0	\$0	\$0	\$0	\$0	\$0
Itawamba 	6	\$580,947	\$41,301	\$27,966	\$12,482	\$662,696	\$622,212
Jackson	129	\$16,586,715	\$1,177,287	\$618,601	\$361,925	\$18,744,528	\$17,722,271
Jasper	3	\$478,640	\$34,049	\$23,428	\$10,361	\$546,477	\$512,929
Jefferson	4	\$608,533	\$43,261	\$30,062	\$13,131	\$694,987	\$652,075
Jefferson Davis	5	\$1,393,719	\$99,142	\$67,865	\$30,145	\$1,590,870	\$1,493,093
Jones	23	\$6,329,303	\$449,824	\$284,474	\$136,964	\$7,200,566	\$6,774,326
Kemper	2	\$390,688	\$27,764	\$19,282	\$8,440	\$446,174 \$14,708,388	\$418,485
Lafayette	103 48	\$13,078,742	\$928,821 \$440,694	\$412,294 \$195,374	\$288,530		\$13,950,496 \$6,631,113
Lamar Lauderdale	4 6 55	\$6,216,109 \$10,277,958	\$722,319	\$195,374	\$136,475 \$223,688	\$6,988,652 \$11,641,580	\$10,983,239
Lawrence	0	\$10,277,938	\$722,319	\$417,010	\$223,086	\$11,041,380	\$10,763,237
	83	\$14,076,964	\$999,564	\$540,781	\$306,754	\$15,924,064	\$15,045,592
Lee Leflore	24	\$4,127,820	\$293,059	\$178,208	\$89,425	\$4,688,512	\$4,417,096
Lincoln	18	\$2,864,641	\$293,039	\$178,208	\$62,222	\$3,248,433	\$3,063,818
Lowndes	41	\$6,448,248	\$447,695	\$246,267	\$140,539	\$7,282,749	\$6,884,020
Madison	115	\$30,204,722	\$2,140,778	\$881,879	\$666,038	\$33,893,417	\$32,210,809
Marion	8	\$1,808,930	\$128,672	\$80,127	\$39,239	\$2,056,968	\$1,935,894
Marshall	9	\$1,808,930	\$155,737	\$103,042	\$37,237 \$47,267	\$2,496,045	\$2,345,495
Monroe	7	\$1,439,403	\$102,524	\$66,401	\$47,207	\$1,639,511	\$1,541,269
Montgomery	6	\$731,177	\$51,929	\$34,176	\$31,183	\$833,062	\$7,341,209
Neshoba	15	\$3,611,528	\$256,645	\$161,631	\$78,508	\$4,108,311	\$3,864,870
110311350	1.5	45,011,520	7230,073	7101,031	7,0,500	71,100,511	\$3,00 -1 ,070

ABC Product Sales and Tax Collections by County

Taxes Collected by ABC from the Sale of Product

County	Number of Permits	ABC Gross Sales	7% Sales Tax	Excise Tax	Alcohol Abuse Tax	Total Sales and Tax Collections	Retail Cost of Product
Noxubee	5	\$997,988	\$70,903	\$46,569	\$21,613	\$1,137,073	\$1,068,439
Oktibbeha	47	\$8,051,708	\$571,859	\$309,767	\$175,798	\$9,109,131	\$8,603,552
Panola	22	\$3,412,303	\$242,565	\$155,291	\$73,858	\$3,884,016	\$3,652,934
Pearl River	11	\$102,482	\$7,271	\$3,694	\$2,243	\$115,690	\$109,486
Perry	2	\$404,561	\$28,738	\$18,337	\$8,759	\$460,395	\$433,088
Pike	35	\$4,353,791	\$309,214	\$181,437	\$94,704	\$4,939,147	\$4,656,768
Pontotoc	4	\$1,148,611	\$81,682	\$54,071	\$24,770	\$1,309,135	\$1,230,115
Quitman	4	\$472,266	\$33,612	\$22,914	\$10,227	\$539,020	\$506,033
Rankin	47	\$669,932	\$46,401	\$19,335	\$14,718	\$750,386	\$713,918
Sharkey	2	\$517,851	\$36,822	\$24,680	\$11,203	\$590,557	\$554,589
Stone	4	\$238,106	\$16,667	\$10,144	\$5,070	\$269,987	\$254,773
Sunflower	24	\$2,802,731	\$199,060	\$122,893	\$60,885	\$3,185,569	\$2,999,210
Tallahatchie	5	\$687,176	\$48,790	\$33,327	\$14,801	\$784,093	\$735,985
Tate	8	\$1,974,349	\$140,308	\$87,478	\$43,551	\$2,245,686	\$2,113,552
Tippah	7	\$1,019,727	\$72,466	\$49,787	\$21,919	\$1,163,900	\$1,092,527
Tishomingo	2	\$769,085	\$54,677	\$36,899	\$16,607	\$877,269	\$823,684
Tunica	32	\$4,323,741	\$307,298	\$162,144	\$94,910	\$4,888,093	\$4,618,918
Union	8	\$1,369,176	\$97,327	\$60,241	\$29,654	\$1,556,398	\$1,465,329
Warren	43	\$6,620,705	\$469,971	\$254,393	\$144,542	\$7,489,611	\$7,075,910
Washington	40	\$7,690,245	\$546,178	\$326,605	\$167,163	\$8,730,191	\$8,226,047
Wayne	7	\$1,298,854	\$92,372	\$62,037	\$28,106	\$1,481,369	\$1,391,005
Wilkinson	5	\$415,092	\$29,456	\$18,017	\$9,026	\$471,591	\$443,930
Winston	7	\$1,300,236	\$92,435	\$65,084	\$27,962	\$1,485,717	\$1,392,974
Yalobusha	6	\$865,088	\$61,479	\$39,833	\$18,649	\$985,049	\$926,110
Yazoo	10	\$2,577,455	\$183,142	\$121,166	\$55,737	\$2,937,500	\$2,760,164
Common Carrier &							
Native Wineries				\$1,519		\$1,519	
Totals	1,987	\$337,971,382	\$23,896,901	\$12,646,824	\$7,385,971	\$381,901,078	\$361,038,538



ABC Permit Fees Distributed to Counties and Municipalities

Counties	Municipalities
----------	----------------

Adams	\$3,375	Abbeville	\$1,350	Guntown	\$2,475	Pittsboro	\$1,350
Alcorn	\$0	Aberdeen	\$4,275	Hattiesburg	\$135,050	Plantersville	\$450
Amite	\$0	Alligator	\$900	Hazlehurst	\$4,500	Pontotoc	\$1,350
Attala	\$0	Anguilla	\$0	Heidelburg	\$900	Pope	\$900
Bolivar	\$450	Baldwyn	\$4,050	Hernando	\$14,850	Port Gibson	\$2,700
Calhoun	\$0	Bassfield	\$1,800	Hollandale	\$1,800	Potts Camp	\$900
Carroll	\$0	Batesville	\$9,675	Holly Springs	\$7,650	Prentiss	\$1,800
Chickasaw	\$225	Bay St. Louis	\$49,000	Horn Lake	\$10,125	Richton	\$900
Claiborne	\$225	Beaumont	\$900	Indianola	\$8,550	Ridgeland	\$122,525
Clay	\$450	Belzoni	\$3,825	Inverness	\$900	Ripley	\$3,150
Coahoma	\$8,025	Benoit	\$0	Isola	\$0	Rollingfork	\$1,350
Copiah	\$225	Benton	\$0	Itta Bena	\$900	Rosedale	\$900
Desoto	\$1,800	Bentonia	\$900	luka	\$900	Ruleville	\$1,575
Forrest	\$675	Biloxi	\$490,750	Jackson	\$250,626	Saltillo	\$2,401
Grenada	\$0	Boyle	\$1,125	Jonestown	\$900	Sardis	\$450
Hancock	\$23,685	Brandon	\$2,475	Kilmichael	\$0	Schlater	\$900
Harrison	\$12,985	Brookhaven	\$9,900	Kosciusko	\$2,700	Scooba	\$0
Hinds	\$2,250	Brooksville	\$1,800	Lambert	\$900	Senatobia	\$6,750
Holmes	\$0	Burnsville	\$900	Laurel	\$17,550	Shannon	\$900
Humphreys	\$675	Byhalia	\$1,800	Leland	\$2,700	Shaw	\$900
Issaquena	\$450	Byram	\$6,975	Lexington	\$900	Shelby	\$1,800
Itawamba	\$0	Caledonia	\$900	Liberty	\$900	Shuqualak	\$0
Jackson	\$15,300	Canton	\$14,866	Long Beach	\$17,550	Silver City	\$225
Jasper	\$900	Carrollton	\$900	Louise	\$0	Soso	\$900
Jefferson	\$900	Centreville	\$900	Louisville	\$4,500	Southaven	\$55,857
Jefferson Davis	\$0	Charleston	\$2,250	Lula	\$0	Starkville	\$60,975
Jones	\$450	Clarksdale	\$16,650	Maben	\$900	Sturgis	\$900
Kemper	\$0	Cleveland	\$14,100	Macon	\$2,250	Summit	\$3,150
Lafayette	\$5,350	Clinton	\$11,475	Madison	\$31,200	Sumner	\$900
Lamar	\$3,600	Coffeeville	\$0	Magnolia	\$2,250	Sunflower	\$1,800
Lauderdale	\$0	Columbia	\$5,850	Marion	\$1,350	Tchula	\$1,800
Lee	\$1,800	Columbus	\$34,200	Marks	\$2,250	Terry	\$0
Leflore	\$1,410	Como	\$4,275	Mccomb	\$25,794	Tunica	\$3,600
Lincoln	\$0	Corinth	\$15,733	Meridian	\$54,250	Tupelo	\$64,980
Lowndes	\$1,575	Crawford	\$900	Merigold	\$1,575	Tutwiler	\$900
Madison	\$14,175	Crenshaw	\$900	Moorehead	\$900	Vaiden	\$1,800
Marion	\$0	Crystal Springs	\$1,350	Moss Point	\$15,300	Verona	\$1,800
Marshall	\$0	Dekalb	\$1,800	Mound Bayou	\$900	Vicksburg	\$56,703
Monroe	\$60	Diamondhead	\$9,675	Natchez	\$51,060	Water Valley	\$3,600
Montgomery	\$0	D'Iberville	\$48,600	Nesbit	\$0	Waveland	\$7,425
Neshoba	\$20,850	Drew	\$1,800	Nettleton	\$2,250	Waynesboro	\$5,400
Noxubee	\$0 \$2,400	Durant	\$1,800	New Albany	\$5,150	Webb	\$0 60
Oktibbeha	\$3,600	Fayette	\$3,150	North Carrollton	\$0 60	Wesson	\$0 \$0
Panola	\$0 \$10	Flora	\$2,250	Noxapater	\$0 \$000	West	\$0
Pearl River	\$10	Flowood	\$41,625	Oakland	\$900	West Point	\$11,025
Perry	\$0 \$3.700	Friars Point	\$900	Ocean Springs	\$56,400	Wiggins Winona	\$1,800
Pike	\$2,700	Fulton	\$3,825	Okolona Olive Branch	\$900		\$3,150
Pontotoc Quitman	\$0 \$0	Gautier Georgetown	\$10,691 \$1,800	Oxford	\$26,467 \$163,200	Woodville Yazoo City	\$1,800 \$8,100
Rankin	\$1,125	Glendora	\$1,800 \$0	Pascagoula	\$22,675	razoo City	30,100
Sharkey	\$1,125 \$0	Gloster	\$900	Pass Christian	\$15,300		
Stone	\$0 \$0	Goodman	\$900	Pearl	\$7,425		
Sunflower	\$675	Greenville	\$28,800	Petal	\$6,975		
Tallahatchie	\$450	Greenwood	\$20,460	Philadelphia	\$5,850		
Tate	\$430 \$0	Grenada	\$14,175	Picayune	\$7,200		
Tippah	\$0 \$0	Gulfport	\$162,619	Pickens	\$900	Total Municipalities	\$2,525,355
Tishomingo	\$0 \$0	dutiport	\$102,019	FICKETIS	2700	Total Mullicipalities	\$2,323,333
Tunica	\$155,250						
Union	\$155,250 \$0						
Warren	\$1,125						
Washington	\$5,625						
Washington	\$3,023 \$0						
Wilkinson	\$900						
Winston	\$ 9 00 \$0						
Yalobusha	\$225						
Yazoo	\$0 \$0						
. 4200	70						

\$293,550

Total Counties

ABC Gross Revenue Collections and Volume Sales Since 1967

Number of	Cases Sold	759,373	898,832	1,061,396	1,313,110	1,534,748	1,627,104	1,640,151	1,781,558	1,955,566	2,059,957	2,104,817	2,185,019	2,188,206	2,193,343	2,125,978	2,113,954	2,015,335	1,935,543	1,864,543	1,855,216	1,797,456	1,840,891	1,813,367	1,846,528	1,859,154	1,073,430	1,724,247	2.003.085	2,056,408	2,039,630	2,099,398	2,187,477	2,267,301	2,328,683	2,430,038	2,519,164	2,620,971	2,070,121	2,745,397	2,613,972	2,847,005	2,888,914	3 089 226	3,170,735	103,041,729
	Total Revenue	\$11,246,363	\$12,946,045	\$15,857,762	\$19,009,747	\$21,273,091	\$22,625,192	\$23,410,667	\$25,704,367	\$27,191,987	\$31,948,166	\$35,671,618	\$36,367,165	\$38,447,070	\$40,373,228	\$40,280,420	\$41,380,801	\$46,277,591	\$44,980,671	\$43,896,003	\$43,041,018	\$43,974,921	\$45,644,551	\$47,582,371	\$49,989,473	\$50,665,256	\$51,503,536	554,142,440	\$58,027,028	\$60,176,879	\$62,078,085	\$64,038,045	\$66,740,535	\$69,191,419	\$72,626,526	\$78,358,913	\$82,853,009	\$91,658,411	504 259 922	\$41,336,633	592,440,229	595,362,438	\$99,945,149	\$106,436,096	\$106,574,200	\$2,643,906,918
Refund of Prior																																							61 110	71,119	ο ς Ο	λ <u>(</u>	ς Σ	ት ይ	8 S	\$1,119
R Permit o																																				,	55,600	\$5.656	¢5,53	23,300	34,000	000,74	\$3,500	\$11,730	\$3,000	\$60,506
۵	Misc. Fi																																			1	53,744	\$944 \$944	6000	9556	ر د ز	3476	\$1,609 \$2	c 5	\$1,193	\$9,016
Interest															\$44.074	\$58,887	\$53,089	\$54,316	\$21,660	\$31,807	002,624	535 \$35					697	340	\$105 \$5	. \$	\$3	\$88	<u>ج</u> ج	\$48	\$365	1564	\$1,684	651¢	; 3	¥ 6	٥/٠ وع	⊋ 8	¥ 2	\$ S	R &	\$311,963
Permit ID																										\$68,424	\$33,409	432,071	\$26,660	S.	\$	S	4	S :	S 5	<u>ን</u> የ	3 5	S S	3 5	λ 5	ρ, ξ	3 5	ን 2	}		\$193,530
Warehouse Pe														\$177,378	\$1,224,341	\$1.210.797	\$1,216,727	\$1,252,836	\$1,221,726	\$723,144																										\$8,266,160
Ware	Surc										535	579	336							311	70,	, 2, 38,2	451	543	909	387	723	\ C + C	97.9	195	394	797	763	920	201	× ×	573	559 559	707	797	5 5	262	21.4 25.6	153	914	
lod	aX.										Ž,		~	~	٠, ١	` '.	\mathcal{L}	' 7	Ċ,	≃ຸ່			· '.	5,1	o, i	53,075,087	72, 131,723	70,742,407	33,676.579	3,884,495	2,2	8,	8	<u>.</u>	, c	Ξ, ;	-	′ ~				÷ ;	4 5	50,091,030 \$7 157 153	7 ,	36,5
9	buse T										\$1,947,635	\$2,348,279	\$2,451,836	\$2,564,859	\$2,672,414	\$2.642.476	\$2,637,088	\$2,636,743	\$2,570,149	\$2,540,811	\$2,36/,/62 \$2 585 537	\$2,693,982	\$2,876,451	\$2,905,543	\$3,030,606	83,0	χ :	કે દ	, S	\$3,8	\$4,042,894	\$4,038,797	\$4,308,763	\$4,521,670	\$4,707,201	\$5,130,088	\$5,440,523	\$5,895,659	CE 980 787	52,009,	\$0,031,743	56,194,862	\$6,442,912	ξ. Ω	\$7,371,914	\$154,58
Alcohol		\$1,147,824	\$1,417,298	\$2,320,442 \$2,630,758	\$2,854,554	\$3,193,897	\$3,401,796	\$3,505,894	53,836,778	\$4,153,929 \$4.303.337		•	-		\$6,120,166 \$2,6/2, \$4,104,70F \$2,704				•		\$7,328,730 \$2,367, \$7,352,475 \$2,585		•	0,		_	\$10,170,602 \$3,1 \$40,726,535 \$3.		\$11,754.810 \$3.0	•	_	•		•	0, 0	,, (\$17,473,136 \$5,440			_			520,908,166 56,4			\$507,367,003 \$154,586,513
Alco	Sales Tax			\$5,633,854 \$2,320,442 \$6,101,212 \$2,620,758					_	59,134,882 54,135,929 59,610,716 54,303,337	\$4,758,703	\$5,117,451	\$5,550,878	\$5,883,819		\$6.716.105	\$7,297,796	\$7,514,385	\$7,327,801	57,264,074	_	\$7,580,569	\$8,105,931	\$9,416,045	\$9,822,289	\$9,965,060		¢10,730,333	\$11,754.810	\$12,342,673	\$12,643,686	\$13,178,532	\$13,762,978	\$14,420,033	\$15,078,043	516,441,442	,, ,	\$19,095,037	\$10,000,000	\$19,101,630 \$40 FE2 F74	1/6,266,614	\$20,119,713		\$21,730,671	\$23,868,993	
Alco	Excise Tax Sales Tax	\$4,087,917	\$4,830,794		\$6,668,581	\$7,347,164	\$7,763,130	\$7,954,870	\$8,561,649		\$9,826,062 \$4,758,703	\$10,083,470 \$5,117,451	\$10,459,404 \$5,550,878	\$10,467,578 \$5,883,819	\$6,120,166	59.882.331 \$6.716.105	\$9,695,175 \$7,297,796	\$9,097,333 \$7,514,385	\$8,704,561 \$7,327,801	\$8,540,257 \$7,264,074	\$7,328,730	\$8,252,943 \$7,580,569	\$8,415,656 \$8,105,931	\$8,425,356 \$9,416,045	\$8,656,031 \$9,822,289	\$8,683,665 \$9,965,060	\$10,170,602	\$ 56,053,016 \$10,736,035	\$85,494 \$11,754,810	\$9,053,704 \$12,342,673	\$8,925,690 \$12,643,686	\$9,052,179 \$13,178,532	\$9,330,042 \$13,762,978	\$9,596,379 \$14,420,033	\$9,812,682 \$15,078,043 \$	\$10,242,680 \$16,441,442	517,473,136	\$11,79,710 \$19,095,037	\$11,773 E44 \$10,073,037	\$11,273,384 \$19,101,830 ::	11,242,715 12, 23, 115	\$11,502,405 \$20,119,713	\$20,908,166	\$11,963,220 \$21,736,671	\$12,639,827 \$23,868,993	\$507,367,003
Net Proceeds Alco	Permit Fees Excise Tax Sales Tax	\$1,181,755 \$4,087,917	\$1,130,530 \$4,830,794	\$5,633,854	51,333,466 \$6,668,581	\$1,464,780 \$7,347,164	\$7,763,130	\$1,526,625 \$7,954,870	\$1,626,550 \$8,561,649	59,134,882	\$1,936,290 \$9,826,062 \$4,758,703	\$2,061,910 \$10,083,470 \$5,117,451	\$2,184,465 \$10,459,404 \$5,550,878	\$2,388,305 \$10,467,578 \$5,883,819	\$10,329,876 \$6,120,166 \$	\$2.575.197 \$9.882.331 \$6.716.105	\$2,528,245 \$9,695,175 \$7,297,796	\$2,518,270 \$9,097,333 \$7,514,385	\$2,401,495 \$8,704,561 \$7,327,801	\$2,293,890 \$8,540,257 \$7,264,074	\$8,408,491 \$7,328,730 \$	\$2,304,200 \$8,252,943 \$7,580,569	\$2,284,835 \$8,415,656 \$8,105,931	\$2,515,710 \$8,425,356 \$9,416,045 \$	\$3,075,220 \$8,656,031 \$9,822,289	\$3,103,240 \$8,683,665 \$9,965,060	\$8,531,722 \$10,170,802	\$3,270,370 \$6,673,018 \$10,730,333 \$2,633,018 \$2,633,018 \$2,63	\$85,494 \$11,754,810	\$3,996,505 \$9,053,704 \$12,342,673	\$4,246,400 \$8,925,690 \$12,643,686	\$4,272,785 \$9,052,179 \$13,178,532	\$4,326,205 \$9,330,042 \$13,762,978	\$4,580,100 \$9,596,379 \$14,420,033	\$4,731,015 \$9,812,682 \$15,078,043 \$	54,6/3,904 \$10,242,680 \$16,441,442 \$	\$10,418,795 \$17,473,136 \$1	\$5,446,140 \$11,179,710 \$19,095,037	CE AES OND C11 272 E64 C10 101 620	\$3,433,000 \$11,273,384 \$19,101,630 \$30 \$31 \$32 \$32 \$33 \$33 \$33 \$33 \$33 \$33 \$33 \$33	1/2,767,16 /363,116 /36,264,176	52,645,335 511,502,405 520,119,713	\$11,6/4,915 \$20,908,166	\$3,711,623 \$11,903,220 \$21,730,871 \$ \$ \$ \$ \$ \$ \$ \$ \$ \$ \$ \$ \$ \$ \$ \$ \$ \$ \$	\$3,930,466 \$12,639,827 \$23,868,993	\$460,550,599 \$507,367,003

Sales Tax rate was 5% 1967 through November, 1983; 6% December, 1983 through May, 1992; and 7% June 1992 to present date.

Warehouse Surcharge was repealed February 1, 1988 when the loan for construction of the Liquor Distribution Center was paid in full.

Beginning March 3, 1999, ABC no longer required employee ID cards and discontinued permittee ID fees.

Prior to FY 2007, Miscellaneous and Permit Fines are included in the Net Proceeds of Sales.

Wet Dry Map for Alcoholic Beverages Counties with 2 Judicial Districts

Wet Counties: Wet Districts include: Adams Chickasaw 2nd Judicial District Amite Hinds 1st Judicial District Bolivar Jasper 1st Judicial District Carroll ALCORN BENTON DESOTO Jones 2nd Judicial District Claiborne TISHO-MARSHALL C Clay TIPPAH Coahoma R PRENTISS TATE **Dry Counties:** Copiah Desoto UNION Alcorn Forrest ITAWAMBA NA Attala PANOLA LAFAYETTE Grenada Benton Po Fl Hancock Calhoun PONTOTOC Harrison COAHOMA QUITMAN Choctaw Holmes Clarke YALOBUSHA Humphreys TALLAHATCHIE MONROE Covington CALHOUN Issaguena CHICKASAW Jackson Franklin A Pi BOLIVAR George Jefferson **GRENADA** Jefferson Davis Greene Kemper Itawamba WEBSTER CLAY Lamar Lafayette LEFLORE Lawrence Lauderdale **OKTIBBEHA** LOWNDES FLOWER **GOMERY** Leake Lee CARROLL CHOCTAW Leflore Lincoln Lowndes Monroe WASHINGTON HUMPHREYS Neshoba Madison WINSTON HOLMES ATTALA NOXUBEE Newton Marion Pearl River K Marshall Pontotoc Montgomery Ph Noxubee Prentiss LEAKE **NESHOBA** KEMPER Rankin Oktibbeha CIR Scott Panola ISSAQUENAY MADISON Simpson Perry Smith Pike PRV SCOTT LAUDERDALE NEWTON Tate Quitman Br **Tippah** Sharkey Union WARREN HINDS RANKIN Stone Walthall Sunflower SDP Wavne **Tallahatchie** CLARKE SMITH **JASPER** Webster Tishomingo CLAIBORNE Tunica COPIAH SIMPSON Warren Washington **JEFFERSON** DRY WAYNE COVINGTON Wilkinson JEFF' ONES Winston LINCOLN DAVIS w 4 Yalobusha ADAMS FRANKLIN BRH LAWRENCE Yazoo WET FORREST GREENE WILKINSON AMITE PIKE LAMAR PERRY Wet Municipalities in Dry Counties: WALTHALL Aberdeen (Monroe Co.) GEORGE Brandon (Rankin Co.) Wet Areas in Dry Counties: P STONE PEARL RIVER Choctaw Reservation (Neshoba Co.) Silver Star Casino **JACKSON** HARRISON Dancing Rabbit Golf Course

Brookhaven (Lincoln Co.) Corinth (Alcorn Co.) Flowood (Rankin Co.) Fulton (Itawamba Co.) Hattiesburg (Lamar Co.) Kosciusko (Attala Co.) New Albany (Union Co.) Pearl, Special District (Rankin Co.) Philadelphia (Neshoba Co.) Picayune (Pearl River Co.) Pittsboro (Calhoun Co.) Pontotoc (Pontotoc Co.) Ripley (Tippah Co.) Senatobia (Tate Co.) Waynesboro (Wayne Co.)

Golden Moon Casino Hilton Garden Canebrake Country Club (Lamar Co.)

HANCOCK

Long Leaf Plantation (Lamar Co.) Castlewoods Country Club (Rankin Co.) Jackson International Airport (Rankin Co.) McClain Lodge (Rankin Co.)

Pearl River Valley Water Supply (Rankin Co.)

Pine Belt Airport (Jones Co.)



Photographer: Luther Hamilton Twin-engine commercial airliner. (courtesy of MDAH)

Petroleum Taxes

Collections and Transfers	page 125
Distributions to Municipalities	page 126
Distributions to Counties	page 128
Quantities and Collections by Fuel Type	page 130



Unidentified men refuel fire truck. 1920's Corinth, MS (courtesy of MDAH)



Twenty-six miles of seawall along the Mississippi Gulf Coast (courtesy of MDAH)

Petroleum Transfers

Mississippi Department of Transportation (MDOT) State Aid Road Program		\$315,397,055 \$57,374,998
Harrison County Road Protection	\$1,809,385	
Hancock County Road Protection	\$454,779	
Jackson County Road Protection	\$1,193,279	
Total Coastal Road Protection		\$3,457,442
Municipal Aid	\$1,598,864	\$1,598,864
County Distribution 5/14ths - Motor Fuel Tax		\$42,391,548
Harrison County Seawall	\$3,217,074	
Hancock County Seawall	\$808,599	
Jackson County Seawall	\$2,121,669	
Total Seawall Tax		\$6,147,342
Mississippi Aeronautics Commission		\$1,099,615
Department of Marine Resources		\$3,050,000
Department of Environmental Quality		\$9,980,022
MS Propane Education		\$93,622
Penalty Dyed-Diesel Fuel		\$10,121
Fire Marshall's Office		\$242,544
General Fund (Natural Gas)		\$623,629
Collection Fees Compressed Gas		\$0
Department of Wildlife, Fisheries and Parks		\$2,875,000
Locomotive Fuel Railroad Revitalization Fund		\$186,665
Total Transfers		\$444,528,467

Petroleum Tax Distributions to Municipalities

Municipality	FY 2016	FY2015	Municipality	FY 2016	FY2015	Municipality	FY 2016	FY2015
Abbeville	\$1,283	\$1,283	Coahoma	\$1,107	\$1,107	Golden	\$585	\$585
Aberdeen	\$4,873	\$4,873	Coffeeville	\$2,772	\$2,775	Goodman	\$4,158	\$4,158
Ackerman	\$4,624	\$4,624	Coldwater	\$5,136	\$5,136	Greenville	\$25,568	\$25,568
Algoma	\$1,770	\$1,770	Collins	\$7,920	\$7,920	Greenwood	\$13,202	\$13,202
Alligator	\$598	\$598	Columbia	\$6,538	\$6,538	Grenada	\$13,004	\$13,004
Amory	\$6,352	\$6,352	Columbus	\$22,003	\$22,003	Gulfport	\$41,948	\$38,819
Anguilla	\$2,223	\$2,223	Como	\$3,837	\$3,837	Gunnison	\$1,300	\$1,300
Arcola	\$1,015	\$1,015	Corinth	\$13,564	\$13,564	Guntown	\$6,119	\$6,119
Artesia	\$1,320	\$1,320	Courtland	\$1,533	\$1,533	Hatley	\$1,416	\$1,416
Ashland	\$1,743	\$1,743	Crawford	\$1,923	\$1,923	Hattiesburg	\$37,992	\$37,992
Baldwyn	\$3,102	\$3,102	Crenshaw	\$2,655	\$2,655	Hazlehurst	\$3,481	\$3,481
Bassfield	\$778	\$778	Crosby	\$974	\$974	Heidelberg	\$2,199	\$2,199
Batesville	\$6,946	\$6,946	Crowder	\$2,136	\$2,136	Hernando	\$13,995	\$13,995
Bay Springs	\$5,470	\$5,470	Cruger	\$1,158	\$1,158	Hickory	\$1,623	\$1,623
Bay St. Louis	\$9,198	\$9,198	Crystal Springs	\$4,380	\$4,380	Hickory Flat	\$1,841	\$1,841
Beaumont	\$2,912	\$2,912	D Iberville	\$6,458	\$6,020	Hollandale	\$7,599	\$7,599
Beauregard	\$958	\$958	D Lo	\$1,384	\$1,384	Holly Springs	\$7,647	\$7,647
Belmont	\$6,189	\$6,189	Decatur	\$5,638	\$5,638	Horn Lake	\$25,890	\$25,890
Belzoni	\$6,845	\$6,845	DeKalb	\$3,492	\$3,492	New Houlka	\$1,917	\$1,917
Benoit	\$1,371	\$1,371	Derma	\$3,075	\$3,075	Houston	\$3,599	\$3,599
Bentonia	\$1,293	\$1,292	Doddsville	\$288	\$288	Indianola	\$9,276	\$9,276
Beulah	\$1,001	\$1,001	Drew	\$5,661	\$5,661	Inverness	\$2,993	\$2,993
Big Creek	\$462	\$462	Duck Hill	\$2,242	\$2,242	Isola	\$2,184	\$2,184
Biloxi	\$29,990	\$27,957	Dumas	\$1,439	\$1,439	Itta Bena	\$6,019	\$6,019
Blue Mountain	\$2,818	\$2,817	Duncan	\$1,216	\$1,216	luka	\$3,008	\$3,008
Blue Springs	\$684	\$684	Durant	\$8,019	\$8,019	Jackson	\$43,661	\$46,884
Bolton	\$1,488	\$1,488	Ecru	\$2,685	\$2,685	Jonestown	\$3,813	\$3,813
Booneville	\$8,684	\$8,684	Eden	\$303	\$303	Jumpertown	\$1,470	\$1,470
Boyle	\$1,869	\$1,869	Edwards	\$2,714	\$2,714	Kilmichael	\$2,141	\$2,141
Brandon	\$18,846	\$18,846	Ellisville	\$3,306	\$3,306	Kosciusko	\$6,889	\$6,889
Braxton	\$560	\$560	Enterprise	\$1,611	\$1,611	Kossuth	\$627	\$627
Brookhaven	\$11,647	\$11,647	Ethel	\$1,254	\$1,254	Lake	\$992	\$992
Brooksville	\$3,669	\$3,669	Eupora	\$6,728	\$6,728	Lambert	\$4,914	\$4,914
Bruce	\$5,817	\$5,817	Falcon	\$501	\$501	Laurel	\$13,780	\$13,780
Bude	\$3,255	\$3,255	Falkner	\$1,574	\$1,574	Leakesville	\$2,750	\$2,750
Burnsville	\$2,867	\$2,867	Farmington	\$6,558	\$6,558	Learned	\$247	\$247
Byhalia	\$3,987	\$3,987	Fayette	\$4,943	\$4,943	Leland	\$3,331	\$3,331
Byram	\$6,385	\$6,385	Flora	\$5,540	\$5,540	Lena	\$444	\$444
Caledonia	\$3,123	\$3,123	Florence	\$3,595	\$3,595	Lexington	\$5,193	\$5,193
Calhoun City	\$5,322	\$5,322	Flowood	\$6,792	\$6,792	Liberty	\$2,230	\$2,230
Canton	\$11,451	\$11,452	Forest	\$5,646	\$5,646	Long Beach	\$10,070	\$9,387
Carrollton	\$582	\$582	French Camp	\$533	\$533	Louin	\$848	\$848
Carthage	\$4,724	\$4,724	Friars Point	\$3,525	\$3,525	Louise	\$609	\$609
Cary	\$959	\$959	Fulton	\$3,934	\$3,934	Louisville	\$6,586	\$6,586
Centreville	\$5,157	\$5,157	Gattman	\$264	\$264	Lucedale	\$8,952	\$8,952
Charleston	\$6,579	\$6,579	Gautier	\$14,965	\$14,965	Lula	\$875	\$875
Chunky	\$998	\$998	Georgetown	\$840	\$840	Lumberton	\$6,387	\$6,387
Clarksdale	\$15,596	\$15,596	Glen	\$1,236	\$1,236	Lyon	\$1,028	\$1,028
Cleveland	\$9,938	\$9,938	Glendora	\$453	\$453	Maben	\$2,667	\$2,667
Clinton	\$14,014	\$14,014	Gloster	\$2,940	\$2,940	Macon	\$8,304	\$8,304
Mississippi I	Department of	Revenue Annual	Report Fiscal Year 2016					126

Petroleum Tax Distributions to Municipalities

Municipality	FY 2016	FY2015	Municipality	FY 2016	FY2015	Municipality	FY 2016	FY2015
Madison	\$20,968	\$20,968	Philadelphia	\$7,427	\$7,427	Soso	\$1,148	\$1,148
Magee	\$4,378	\$4,378	Picayune	\$10,125	\$10,125	Southaven	\$42,731	\$48,652
Magnolia	\$7,260	\$7,260	Pickens	\$3,471	\$3,471	Starkville	\$23,727	\$23,727
Mantachie	\$3,504	\$3,504	Pittsboro	\$606	\$606	State Line	\$1,730	\$1,730
Mantee	\$711	\$711	Plantersville	\$3,393	\$3,393	Stonewall	\$3,332	\$3,332
Marietta	\$784	\$784	Polkville	\$2,499	\$2,499	Sturgis	\$778	\$778
Marion	\$4,160	\$4,160	Pontotoc	\$5,236	\$5,236	Summit	\$5,115	\$5,115
Marks	\$5,205	\$5,205	Pope	\$645	\$645	Sumner	\$948	\$948
Mathiston	\$2,138	\$2,138	Poplarville	\$8,682	\$8,682	Sumrall	\$4,352	\$4,352
Mayersville	\$1,675	\$1,675	Port Gibson	\$4,799	\$4,799	Sunflower	\$3,405	\$3,405
McComb	\$11,904	\$11,904	Potts Camp	\$1,602	\$1,602	Sylvarena	\$336	\$336
McCool	\$405	\$405	Prentiss	\$3,311	\$3,311	Taylor	\$986	\$986
McLain	\$1,351	\$1,351	Puckett	\$928	\$928	Taylorsville	\$4,059	\$4,059
Meadville	\$1,375	\$1,375	Purvis	\$6,661	\$6,661	Tchula	\$6,288	\$6,288
Mendenhall	\$7,669	\$7,669	Quitman	\$7,114	\$7,114	Terry	\$2,790	\$2,790
Meridian	\$30,584	\$30,584	Raleigh	\$4,386	\$4,386	Thaxton	\$1,929	\$1,929
Merigold	\$1,262	\$1,262	Raymond	\$5,074	\$5,074	Tishomingo	\$1,038	\$1,038
Metcalfe	\$3,001	\$3,001	Renova	\$1,921	\$1,921	Toccopola	\$738	\$738
Mize	\$1,020	\$1,020	Richland	\$6,001	\$6,001	Tremont	\$1,424	\$1,424
Monticello	\$4,811	\$4,811	Richton	\$3,271	\$3,271	Tunica	\$3,154	\$3,154
Montrose	\$429	\$429	Ridgeland	\$20,879	\$20,879	Tupelo	\$29,995	\$29,995
Moorhead	\$7,065	\$7,065	Rienzi	\$951	\$951	Tutwiler	\$3,304	\$3,304
Morgan City	\$749	\$749	Ripley	\$5,359	\$5,359	Tylertown	\$4,928	\$4,928
Morton	\$3,439	\$3,439	Rolling Fork	\$6,563	\$6,563	Union	\$6,088	\$6,088
Moss Point	\$11,042	\$11,042	Rosedale	\$5,385	\$5,385	Utica	\$9,909	\$2,153
Mound Bayou	\$4,407	\$4,407	Roxie	\$1,522	\$1,522	Vaiden	\$2,248	\$2,248
Mt. Olive	\$3,007	\$3,007	Ruleville	\$2,611	\$2,611	Vardaman	\$3,948	\$3,948
Myrtle	\$1,470	\$1,470	Sallis	\$402	\$402	Verona	\$2,610	\$2,610
Natchez	\$13,712	\$13,712	Saltillo	\$4,126	\$4,126	Vicksburg	\$20,713	\$20,713
Nettleton	\$5,852	\$5,852	Sandersville	\$2,056	\$2,056	Walls	\$7,887	\$3,559
New Albany	\$7,478	\$7,478	Sardis	\$5,109	\$5,109	Walnut	\$2,361	\$2,361
New Augusta	\$1,972	\$1,972	Satartia	\$162	\$162	Walnut Grove	\$5,733	\$5,733
New Hebron	\$1,369	\$1,369	Schlater	\$911	\$911	Walthall	\$441	\$441
Newton	\$3,350		Scooba	\$2,196	\$2,196	Water Valley	\$3,369	\$3,381
No. Carrollton	\$1,449	\$1,449	Sebastopol	\$833	\$833	Waveland	\$6,392	\$6,392
Noxapater	\$1,446	\$1,446	Seminary	\$962	\$962	Waynesboro	\$5,009	\$5,009
Oakland	\$1,614	\$1,616	Senatobia	\$8,110	\$8,110	Webb	\$1,695	\$1,695
Ocean Springs	\$14,054	\$14,054	Shannon	\$5,149	\$5,149	Weir	\$1,406	\$1,406
Okolona	\$8,244	\$8,244	Shaw	\$5,612	\$5,612	Wesson	\$5,656	\$5,656
Olive Branch	\$33,258	\$33,258	Shelby	\$6,408	\$6,408	West	\$555	\$555
Osyka	\$1,320	\$1,320	Sherman	\$1,949	\$1,949	West Point	\$11,231	\$11,231
Oxford	\$18,789	\$18,789	Shubuta	\$1,351	\$1,351	Wiggins	\$4,360	\$4,360
Pace	\$788	\$788	Shuqualak	\$1,503	\$1,503	Winona	\$5,009	\$5,009
Pachuta	\$799	\$799	Sidon	\$1,495	\$1,495	Winstonville	\$549	\$549
Paden	\$355	\$355	Silver City	\$1,032	\$1,032	Woodland	\$383	\$383
Pascagoula	\$18,043	\$18,043	Silver Creek	\$643	\$643	Woodville	\$3,357	\$3,357
Pass Christian	\$3,140	\$2,927	Slate Springs	\$330	\$330	Yazoo City	\$9,901	\$9,901
Pearl	\$21,786	\$21,786	Sledge	\$1,635	\$1,635		- *	
Pelahatchie	\$3,919	\$3,919	Smithville	\$2,767	\$2,767			
Petal	\$8,423	\$8,423	Snow Lake Shores	\$977	\$977	Total	\$1,601,806	\$1,592,384
			ual Report Fiscal Year 2016	* -	•			127

Petroleum Tax Distributions to Counties

Fiscal Year 2016

Fiscal Year 2015

County	County Share	Surplus	Total	County Share	Surplus	Total
Adams	\$183,091	\$340,733	\$523,824	\$183,091	\$300,800	\$483,891
Alcorn	\$181,152	\$343,577	\$524,729	\$181,152	\$303,410	\$484,562
Amite	\$188,865	\$332,930	\$521,795	\$188,865	\$293,993	\$482,858
Attala	\$185,956	\$356,433	\$542,389	\$185,956	\$314,779	\$500,735
Benton	\$189,162	\$246,269	\$435,432	\$189,162	\$217,487	\$406,649
Bolivar	\$180,984	\$438,482	\$619,465	\$180,984	\$387,214	\$568,198
Calhoun	\$186,740	\$307,671	\$494,411	\$186,740	\$271,706	\$458,446
Carroll	\$189,214	\$301,640	\$490,854	\$189,214	\$266,358	\$455,572
Chickasaw	\$186,025	\$297,450	\$483,475	\$186,025	\$262,668	\$448,693
Choctaw	\$188,763	\$248,183	\$436,946	\$188,763	\$219,212	\$407,975
Claiborne	\$189,119	\$267,131	\$456,249	\$189,119	\$235,873	\$424,992
Clarke	\$187,391	\$336,986	\$524,376	\$187,391	\$297,581	\$484,972
Clay	\$183,640	\$288,536	\$472,176	\$183,640	\$254,734	\$438,374
Coahoma	\$180,600	\$339,154	\$519,755	\$180,600	\$299,591	\$480,191
Copiah	\$184,942	\$400,212	\$585,153	\$184,942	\$353,404	\$538,346
Covington	\$187,816	\$285,637	\$473,454	\$187,816	\$252,245	\$440,061
Desoto	\$120,372	\$793,333	\$913,704	\$120,372	\$700,697	\$821,069
Forrest	\$170,705	\$490,236	\$660,941	\$170,705	\$432,946	\$603,651
Franklin	\$188,870	\$278,787	\$467,657	\$188,870	\$246,235	\$435,105
George	\$188,356	\$310,443	\$498,799	\$188,356	\$274,132	\$462,488
Greene	\$189,076	\$333,532	\$522,608	\$189,076	\$294,550	\$483,626
Grenada	\$182,636	\$295,623	\$478,258	\$182,636	\$261,053	\$443,689
Hancock Harrison	\$181,172	\$383,785	\$564,957	\$181,172	\$339,070	\$520,242
Hinds	\$154,816 \$163,112	\$905,033 \$1,173,065	\$1,059,848 \$1,336,177	\$154,816 \$163,112	\$799,573 \$1,035,922	\$954,389 \$1,199,034
Holmes	\$185,193	\$359,946	\$545,139	\$185,193	\$317,842	\$503,035
Humphreys	\$188,040	\$251,138	\$439,178	\$188,040	\$221,759	\$409,799
Issaquena	\$189,692	\$237,150	\$411,849	\$189,692	\$196,182	\$385,874
Itawamba	\$186,867	\$325,235	\$512,102	\$186,867	\$287,196	\$474,063
Jackson	\$162,959	\$772,451	\$935,410	\$162,959	\$682,340	\$845,299
Jasper	\$188,357	\$334,761	\$523,118	\$188,357	\$295,617	\$483,974
Jefferson	\$189,092	\$267,753	\$456,845	\$189,092	\$234,724	\$423,816
Jefferson Davis	\$189,249	\$259,772	\$449,021	\$189,249	\$231,102	\$420,351
Jones	\$182,460	\$515,603	\$698,063	\$182,460	\$455,288	\$637,748
Kemper	\$189,052	\$331,559	\$520,611	\$189,052	\$292,803	\$481,855
Lafayette	\$178,943	\$430,539	\$609,482	\$178,943	\$380,186	\$559,129
Lamar	\$184,013	\$429,814	\$613,828	\$184,013	\$379,585	\$563,598
Lauderdale	\$176,679	\$561,128	\$737,807	\$176,679	\$495,533	\$672,212
Lawrence	\$188,747	\$266,214	\$454,960	\$188,747	\$235,088	\$423,835
Leake	\$186,433	\$337,713	\$524,146	\$186,433	\$298,220	\$484,653
Lee	\$168,328	\$514,436	\$682,764	\$168,328	\$454,287	\$622,615
Leflore	\$181,982	\$369,491	\$551,473	\$181,982	\$326,272	\$508,254
Lincoln	\$183,730	\$376,973	\$560,702	\$183,730	\$332,890	\$516,620
Lowndes	\$177,119	\$446,044	\$623,163	\$177,119	\$393,749	\$570,868
Madison	\$162,047	\$615,618	\$777,665	\$162,047	\$543,874	\$705,921
Marion	\$186,298	\$340,203	\$526,501	\$186,298	\$300,434	\$486,732
Marshall	\$184,643	\$411,375	\$596,018	\$184,643	\$363,297	\$547,940
Monroe	\$183,180	\$423,820	\$607,000	\$183,180	\$374,235	\$557,415
Montgomery	\$186,358	\$254,004	\$440,363	\$186,358	\$224,305	\$410,663
Neshoba	\$185,504	\$355,346	\$540,850	\$185,504	\$313,799	\$499,303
Newton	\$185,750	\$329,364	\$515,114	\$185,750	\$290,861	\$476,611
Noxubee	\$187,754	\$319,694	\$507,448	\$187,754	\$282,311	\$470,065
Oktibbeha	\$176,097	\$393,402	\$569,499	\$176,097	\$347,394	\$523,491
Panola	\$183,925	\$398,238	\$582,163	\$183,925	\$351,646	\$535,571 \$434,330
Pearl River	\$183,100	\$499,609	\$682,709	\$183,100	\$441,239	\$624,339
Perry	\$188,502 \$181,333	\$311,594 \$357,336	\$500,096 \$538,548	\$188,502	\$275,167 \$315,450	\$463,669 \$406,782
Pike	\$181,323	\$357,226	\$538,548	\$181,323	\$315,459	\$496,782

Petroleum Tax Distributions to Counties

Fiscal Year 2016

Fiscal Year 2015

County	County Share	Surplus	Total	County Share	Surplus	Total
Pontotoc	\$185,765	\$340,353	\$526,117	\$185,765	\$300,551	\$486,316
Prentiss	\$183,593	\$305,799	\$489,392	\$183,593	\$270,051	\$453,644
Quitman	\$187,649	\$244,150	\$431,799	\$187,649	\$215,601	\$403,250
Rankin	\$160,546	\$790,873	\$951,419	\$160,546	\$698,383	\$858,929
Scott	\$184,527	\$359,032	\$543,560	\$184,527	\$317,058	\$501,585
Sharkey	\$188,210	\$238,510	\$426,720	\$188,210	\$210,434	\$398,644
Simpson	\$185,755	\$351,963	\$537,718	\$185,755	\$310,802	\$496,557
Smith	\$187,950	\$323,954	\$511,904	\$187,950	\$286,068	\$474,018
Stone	\$187,531	\$286,414	\$473,944	\$187,531	\$252,926	\$440,457
Sunflower	\$181,117	\$382,691	\$563,807	\$181,117	\$337,768	\$518,885
Tallahatchie	\$186,613	\$322,067	\$508,679	\$186,613	\$284,356	\$470,969
Tate	\$184,464	\$316,132	\$500,596	\$184,464	\$279,162	\$463,626
Tippah	\$185,461	\$304,632	\$490,092	\$185,461	\$269,023	\$454,484
Tishomingo	\$186,270	\$288,031	\$474,301	\$186,270	\$254,356	\$440,626
Tunica	\$189,421	\$264,006	\$453,426	\$189,421	\$233,148	\$422,569
Union	\$185,541	\$312,413	\$497,954	\$185,541	\$275,886	\$461,427
Walthall	\$189,095	\$269,085	\$458,180	\$189,095	\$237,620	\$426,715
Warren	\$179,563	\$425,970	\$605,533	\$179,563	\$376,090	\$555,653
Washington	\$176,559	\$464,248	\$640,807	\$176,559	\$409,944	\$586,503
Wayne	\$187,017	\$377,262	\$564,279	\$187,017	\$333,146	\$520,163
Webster	\$188,025	\$254,739	\$442,764	\$188,025	\$225,047	\$413,072
Wilkinson	\$188,443	\$310,128	\$498,571	\$188,443	\$273,812	\$462,255
Winston	\$186,005	\$326,998	\$513,003	\$186,005	\$288,760	\$474,765
Yalobusha	\$187,287	\$273,376	\$460,663	\$187,287	\$241,421	\$428,708
Yazoo	\$184,750	\$427,510	\$612,260	\$184,750	\$377,379	\$562,129
Total	\$14,981,137	\$31,037,414	\$46,018,550	\$14,981,137	\$27,408,709	\$42,389,846

^{*} For Fiscal Year 2015 the Municipal share column reports both the 5/14ths and the 9/14ths distributive share.

This schedule is based on month of collection.

Section 27-5-101 sets forth the distribution of the taxes to the counties from gasoline and special fuels. The counties share is derived from the "base" rate of tax. For gasoline, the base tax is the first 7 cents per gallon, and for un-dyed diesel, the base rate is the first 10 cents per gallon. After specified transfers are made from the base tax collections, 5/14ths of the remainder is distributed to the counties. The law provides that a portion of the counties share is shared with the municipalities within that county.

The following is the distribution of 5/14ths between the counties:

- 1. Pay each county \$190,000 annually. The municipalities share is paid from the \$190,000.
- 2. Annually, the remainder is divided according to the following formula (This split is listed as "surplus" in the above chart):
 - 1/3 share split evenly among all the counties;
 - 1/3 share split based upon the population of each county;
 - 1/3 share split based on the square miles of each county.

The 9/14ths share provides a monthly transfer of \$83,333.33 to the Municipal Aid Fund; 50% of the tax on gasoline collected in the three coastal counties is returned to those counties for Road Protection; amounts specified to retire the bond sinking funds; and the remainder for the benefit of the State Highway Fund.

The additional tax **is 11 cents** a gallon on gas and **8 cents a gallon** on diesel. The amount of tax collections from the first 2 cents per gallon of the additional tax is used exclusively for the construction, reconstruction and maintenance of highways or the payment of interest and principal on bonds. Of the remaining additional tax:

- 23 1/4% is for the State Aid Road Fund
- The remainder to the State Highway Fund

The reporting method for the monthly and fiscal year reports for Petroleum Tax has changed. Starting from the September 2014 filing period going forward, the total due will no longer equal the total collected for each period. The Gross Gallons, Exempt Sales, 2% Allowance, Net Taxable Gallons, Government Exemptions, and Tax Due will reflect the return totals for the return period. The Collections will reflect the total collected during that period.

All motor fuels including gasoline, diesel, kerosene, fuel oil, compressed gas, natural gas and lubricating oil, are subject to Petroleum Excise Taxes. These taxes are collected from petroleum product distributors, interstate motor carriers, and persons using petroleum products.

Automotive Gasoline

Net Taxable Gallons	1,750,352,140	Total Tax	\$305,170,367
2% Allowance	35,007,043		
Exempt Sales	2,705,226,297	Government Exemption	-\$1,838,626
Gross Gallons	4,455,578,437	Tax (including Penalty and Credit)	\$307,008,992

Total Collections \$325,339,853

Special Fuels

	Gallons	Tax	
Dyed Diesel & Kerosene	118,968,442	\$6,899,937	5.75 cents
Fuel Oil	69,684	\$4,007	5.75 cents
Undyed Diesel Fuel	596,117,215	\$107,326,299	18 cents (road use)
Jet Fuel	21,738,604	\$1,218,146	5.25 cents
Penalty			
Subtotal		\$115,448,388	
Government Exemptions		-\$1,249,894	
Authorized Credits		-\$256,266	
Total Tax		\$113,942,228	
Total Collections		\$114,133,886	

Special Fuel Contractor's Direct Pay Permits

	Gallons	Tax	
Dyed Diesel & Kerosene	848,874	\$48,810	5.75 cents
Fuel Oil	0	\$0	5.75 cents
Undyed Diesel Fuel	987,299	\$177,714	18 cents (road use)
Dyed Diesel Fuel	492,056	\$60,277	12.25 cents
Subtotal		\$286,801	
Credits		\$0	
Total Tax		\$286,801	
Total Collections		\$256,217	

Aviation Gasoline

Gross Gallons Exempt Sales 2% Allowanxce	4,929,685 2,764,664 43,300	Tax (including Penalty and Credit) Government Exemption	\$131,407 -\$4,868
Net Taxable Gallons	2,165,021	Total Tax	\$126,539
Total Collections	\$161,382		

Environmental Protection Fee

Type of Fuel	Gallons	Fees	
Auto Gasoline Gallons	1,731,902,606	\$6,927,610	
Aviation Gasoline Gallons	7,501,780	\$30,007	
Diesel & Kerosene Gallons	720,734,697	\$2,882,939	Section 49-17-4407 (2a) & (2b) imposes an additional fee of 4/10ths of
Fuel Oil Gallons	19,153,499	\$76,614	1 cent on gasoline and special fuel for the support of the Groundwater
Jet Fuel Gallons	22,566,731	\$90,267	Trust Fund. The law provides that when the balance in the Trust Fund exceeds \$10 million, then the imposition of the fee is suspended until
Total Fees		\$10,007,437	the balance falls below \$6 million.
Credit		\$0	
Total Tax		\$10,007,437	
Total Collections		\$10,027,620	

Compressed Gas

	Gallons	Tax	
Compressed Gas	98,654,108	\$345,289	.35 cents
Highway Use Compressed Gas	37,163	\$6,225	16.75 cents
Natural Gas	3.332.988	\$599,938	18 cents (road use)
Penalty		\$0	
Subtotal		\$951,452	
Government Exemptions		\$216	
Authorized Credits		\$0	
Total Tax		\$951,668	
Compressed Gas Decal Fees		\$44,362	
Total Collections		\$966,863	

Natural Gas, Compressed Gas & Locomotive Fuel Collections

	Quantity Tax	(
Natural Gas	15,417,176	\$462,515	3 cents per MCF
Natural Gas	1,292,590	\$155,111	12 cents per MCF
Compressed Gas	113,736	\$569	1/2 cents per MCF
Compressed Gas	286,481	\$5,730	2 cents per MCF
Locomotive Fuel	24,458,251	\$183,437	3/4 cents per gallon
Penalty		\$0	
Total Tax		\$807,362	
Total Collections		\$815,742	

Crankcase Lubricating Oil (Motor Oil)

	Net Taxable Gallons	11,405,991
The tax on lubricating oil is 2 cents per quart, or 8 cents	Tax	\$912,479
per gallon. The revenue is designated for the State	5 1.	.
Highway Fund to construct or reconstruct highways under	Penalty	\$0
the Four Lane Highway Program Section 27-57-1 & 37	Credits	\$0
	Total Tax	\$912,479

Seawall Tax Collections

Section 65-33-47 imposes an additional tax on gasoline in Harrison, Hancock and Jackson Counties for the support and maintenance of the Seawall. The tax is 3 cents per gallon and is only imposed on gasoline.

	Gallons	Tax
Harrison County	107,865,611	\$3,233,066
Jackson County	27,419,242	\$800,204
Hancock County	71,556,099	\$2,146,683
Total Tax		\$6,179,954
Total Collections		\$7,180,447

International Fuel Tax Agreement (IFTA)

	Gallons	Tax
Diesel / Gasoline / CNG	-23,949,594	-\$3,789,713
Penalty		\$90,104
Credits		-\$215,147
Audits		\$45
Total		-\$3,914,710

IFTA is a compact of the 48 contiguous States, the IRS, the 10 Canadian provinces, and the federal government of Canada.

A motor carrier licensed under IFTA reports to its home state all miles traveled in all jurisdictions, total fuel consumed, and the total fuel purchased. IFTA apportions tax collections among the states based on miles traveled and the fuel used by carriers within each state according to each state's tax rates.

THE DOR collects the taxes from Mississippi based licensees on behalf of all member jurisdictions and makes a payment to IFTA for taxes collected for those jurisdictions. Likewise, the DOR receives payments from other states who collect Mississippi taxes from their licensees.

Mississippi is a payout state. That means carriers purchase more fuel in the State than they consume and why the amount "collected" is a negative.



Joseph Lamar Blount Helped create the Mississippi Department of Revenue July 1, 2004 — December 31, 2008

Privilege Taxes and Titles

Privilege Tax Receipts and Disbursements	page 137
Registrations Issued the Counties	page 138
Vehicle Fees and Tax Receipts	page 139
Vehicle Registrations by County	page 140
Titles	page 141



Photographer: Ralph Hargrove 1960's Jackson, Mississippi Hinds County (courtesy of MDAH)



Photographer: Al Fred Daniel Street views, March 21, 1944. Capitol Street looking east. 1944 Jackson, Mississippi (courtesy of MDAH)

Privilege Tax Receipts and Disbursements

Receipts and Collections

Disbursements

Interstate Vehicles (Apportioned)	\$62,223,130	Department of Transportation	\$54,996,539
,		Four Lane Highway Project	\$15,910,873
		Counties	\$26,895,324
Intrastate Vehicles		General Fund	\$9,388,719
Trucks, Trailers, & Buses (100% MS)	\$20,021,846	License Tag Acquisition Fund	\$2,495,436
Government and Sheriff Offices	\$41,476	Mississippi Department Of Revenue	\$114,585
Dealers	\$879,365	Mississippi Burn Center	\$380,783
Regular Tags	\$33,974,067	Mississippi Dept Of Archives And History	\$524,592
Special Fee Tags	\$10,812,334	Mississippi Trauma Care Fund	\$11,207,608
		Organizations For Specialty Plates	\$5,599,306
Total Intrastate Vehicles	\$65,729,088	Mailing Expenses	\$438,452
Total Receipts	\$127,952,218	Total Disbursements	\$127,952,218

C)rganizations I	Receiving P	avments fro	om Specialt	v License P	lates Total	: \$5,599	.306

Organizations receiving ra	lymenes from Specie	atty Electise Flates Total, 55	,577,500
4-H Club Foundation, Inc.	\$4,368	MS Academy of Family Physicians	\$9,288
Adult Education Dept. of Rankin County	\$35,904	MS Blood Services, Inc.	\$4,176
Afghanistan Veterans	\$17,448	MS Children's Museum	\$11,264
Afterschool Alliance of MS	\$480	MS Comm. Volunteer Service	\$1,680
Alpha Kappa Alpha Sorority	\$35,520	MS Department of Education	\$37,512
Animal Care Fund	\$62,250	MS Donate Life	\$10,968
Alpha Phi Alpha Fraternity	\$9,192	MS Forestry Association	\$20,136
Autism Awareness in MS	\$34,080	MS Law Enforcement Assoc. Retired	\$18,048
Baptist Hosp & Healthcare Foundation	\$30,624	MS Loggers Association, Inc.	\$14,304
Bayou Bengal Booster Club of MS	\$110,440	Mississippi MOTO Steps	\$8,448
Bicycle Advocacy Group of MS	\$17,256	MS Nurses Foundation	\$244,536
Big Red Athletic Foundation	\$15,336	MS State Equine Association	\$21,144
Blair E. Batson Children's Hospital	\$283,832	MS Tennis Association	\$10,896
Board of Contractors	\$6,624	MS Toughest Kids Foundation	\$7,992
Blues Heritage Fund	\$17,376	MS Troopers Assoc, Inc.	\$6,984
Boy Scouts of America	\$6,264	MS Youth Soccer Association	\$5,760
Breast Cancer Awareness	\$132,384	M W Stringer GL, F & A Mason, Prince Hall Affiliated	\$26,280
Catch A Dream	\$8,040	NASCAR	\$7,572
Cattleman's Association	\$42,788	National Rifle Association	\$12,576
Choose Life	\$166,344	Navy Marine Corp Relief Society	\$9,936
City of Natchez	\$10,584	New Orleans Saints	\$221,056
Civil Air Patrol	\$1,296	Oak Grove High School	\$8,856
Conservation Education	\$8,525	Ocean Springs Athletic Foundation Tag	\$21,864
Delta Sigma Theta	\$41,880	Olive Branch High School	\$2,424
Delta Waterfowl Foundation	\$19,560	Omega Psi Phi Fraternity	\$16,176
Dental Hygienist Assn	\$8,664	Oxford School District	\$8,352
Down Syndrome Society	\$7,176	Pearl Public School District	\$8,208
Diabetic Foundation of MS	\$7,584	Pearl River Valley Water Supply District	\$13,320
Ducks Unlimited	\$75,816	Petal Education Foundation	\$15,720
Dyslexia Awareness	\$8,568	Phi Beta Sigma	\$8,088
Electric Power Associations	\$49,944	Profession of Pharmacy	\$7,344
Emergency Management Systems	\$17,088	Professional Fire Fighters of MS	\$38,400
Fannie Lou Hamer Cancer Foundation	\$14,352	Professional Hair Designers Inc.	\$20,376
Farm Families	\$47,400	Race Plates	\$75,871
Fire Fightes Association	\$99,061	Rankin County School District	\$4,488
Friends of the Med, Coahoma County	\$2,496	Ridgeland High School Athletic	\$2,904
Germantown High School	\$8,640	Seafood Fund	\$21,860
Gold Star	\$1,368	Sons of Confederate Veterans	\$17,232
Grand Lodge	\$31,896	South Panola	\$6,984
Gulfport Police PAL	\$864	St Martin High School Buzz Club	\$7,248
Gulfport School District	\$5,592	St. Jude Children's Research Hospital	\$67,440
Habitat for Humanity	\$26,856	Sunflower School	\$34,584
Hattiesburg Sch District	\$8,544	Tupelo Elvis Presley Fan Club	\$35,904
Heroines Of Jericho	\$8,208	Tupelo Public School District	\$5,304
Honoring Veterans	\$19,056	Universities & Colleges	\$1,840,072
Institute for Marine Mammal Studies	\$39,624	Vancleave Home Run Club	\$5,832
Jackson Zoo	\$4,728	Veterans Nursing Home Fund	\$308,382
Kappa Alpha Psi	\$12,816	Vietnam Veteran	\$33,450
Knights of Columbus of Mississippi	\$4,992	West Jones	\$5,472
Lafayette County Schools	\$10,608	West Lauderdale Knights	\$7,896
Lanier High School Natl Alumni Assoc	\$11,712	Wildlife Federation	\$17,064
Law Enf Officers & Fire Fighter Death Ben	\$4,416	Wildlife Heritage	\$504,020
LeBonheur Hospital	\$14,736	Wildlife Turkey Federation	\$15,648
Madison Central Jaguars Booster Club	\$7,896	Zeta Phi Beta, Inc	\$18,432
MS Athletic Commission	\$4,440		
Minimizer Description of December Assessed De-	nort Final Voor 2016		

Registrations (License Plates and/or Decals) Issued by Mississippi Counties

Motorcycles	45,682
Regular Passenger	1,297,923
Pickups	497,550
Trailers	207,550
Specialty Plates	712,023

Total County Issued Tags 2,760,728

Specialty, Military, University or Personalized Plates Issued Total: 712,023

Active Forces Reserves	1,012	Knights of Columbus MS	186	Retired Law Enforcement	474
Afghanistan Veteran	652	Lafayette County Schools	344	Retired Troopers	265
Afterschool Alliance of MS	18	Lanier High School	462	Ridgeland HS	105
Air Medal	235	Law Enforcement:		School Bus	1,429
AKA	1,378	Police	690	Silver Star	43
Alpha Phi Alpha	350	Sheriff	550	Soccer Association	214
Amateur Radio	858	State	273	Soil Conservation	296
Ambulance	417	LeBonheur Hospital	570	South Panola School District	259
American Legion	2	Legislative:		St. Jude Children's Research Hospital	2,535
Antique	176,073	House of Representatives-MS	34	Street Rod	990
Autism Awareness	1,288	House of Representatives-US	3	Sunflower Schools	1,333
Bicycle Advocacy	643	Senate-US	1	Support Teachers	1,394
Biloxi Indians	567	License Board of Contractors	247	Supporter of Marine Corps	371
	4,290		350		500
Blair E. Batson Children's Hospital		Living Healthy	330	Taxi	
Boy Scouts	235	Lt. Governor/Governor & Ex Gov/Lt. Gov	245	Toughest Kids	304
Breast Cancer Awareness	5,044	Madison Jaguars	265	Tupelo School District	202
Bronze Star	825	Marine Mammal	1,506	Universities and Colleges: In State	
Catch A Dream	296	M W Stringer Lodge	1,003	Alcorn State University	1,826
Cattleman's Foundation	2,084	Medal of Honor	2	Belhaven College	173
Choose Life	6,325	MS Blood Services	161	Delta State University	730
Church Bus	5,756	MS Blues Foundation	656	Jackson State University	3,229
Civil Air Patrol	48	MS Children's Museum	228	Millsaps College	300
Confederate Veteran	657	MS Law Enforcement Officers Association	222	Mississippi College	355
Delta Sigma Theta	1,639	MS Loggers Association	525	Mississippi State University	20,019
Delta Waterfowl	716	MS MOTO Steps	102	Mississippi University for Women	263
Dental Hygienist	317	MS Nurses Foundation	9,113	Mississippi Valley State University	1,040
Diabetics Foundation	1,216	MS State Equine Association	808	Rust College	167
Disabled	103,867	MS Tennis Association	407	Tougaloo College	656
Disabled Veteran	8,265	NASCAR:	407	University of Mississippi	17,148
			1 500	,	
Dyslexia Awareness	334	Generic	1,580	University of Southern Mississippi	5,440
Distinguished Flying Cross	81	Drivers	6,896	William Carey College	329
Down Syndrome Awareness	263	Robert Burroughs	59	Universities and Colleges: Out of State	
Ducks Unlimited	2,787	Natchez City of	306	Auburn University	749
Electric Power Association	1,919	National Guard	5,065	Louisiana State University	2,215
Elvis Fan Club	1,350	National Rifle	479	University of Alabama	3,462
Emergency Management	638	Navy Marine Corp	63	University of Memphis	641
4-H Club Foundation	175	Oak Grove	341	New Orleans Saints	4,535
Fannie Lou Hammer Fund	732	Ocean Springs Atheletic Association	832	Vancleave School District	235
Farm Families	1,771	Olive Branch School	89	Vanity	82,286
Farm Property Carrier	10,167	Omega Psi Phi	630	Veteran	7,533
Fire Fighter	2,126	Organ Donor	431	Veteran of Foreign Wars	1
Fleet	2,618	Oxford School District	400	Vietnam Veteran	1,027
Forestry Association	764	Pearl Harbor	6	Volunteer	68
Germantown School	305	Pearl River Valley (REZ)	523	West Jones	190
Friends of the Med	51	Pearl School District	307	West Lauderdale Knights	120
Gold Star	102	Petal School District	581	Wildlife:	120
Governor	102	Phi Beta Sigma	305	Bass	2,341
Grand Lodge	1,227	Prisoner of War (EX)	273	Butterfly	3,343
•		* *		•	
Gulfport Police	32	Profession of Pharmacy	267	Deer	6,687
Gulfport School District	239	Professional Hair Designers, Inc.	803	Eagle	275
Hattiesburg School District	134	Professional Fire Fighters	1,458	Hummingbird	3,392
Hearing Impaired	63	Property Carriers 10,000 LBS	80,317	Lab	2,254
Hearse	485	Purple Heart	4,249	Mallard	1,532
Heroines of Jericho	319	Rankin School District	172	Rabbit	770
Historical	910	Realtor's Association	996	Speckled Trout	982
Honoring Fallen Officers	204	Rental	11,359	Turkey	2,284
Honoring Veterans	730	Retired Armed Forces:		Wild Turkey Federation	596
I Care for Animals	2,293	Air Force	6,682	Wildlife Federation	646
Iraq Veteran	1,446	Army	7,144	Zeta Phi Beta	707
Jackson Zoo	239	Coast Guard	324		
Kappa Alpha Psi	486	Marine	926		
kickboxing	163	Merchant Marine	7		
Killed in Action Surviving Spouse	23	Navy	4,626		
III Action Jul 111ing Jpouse	23	National Guard	2,884		
		Retired Armed Forces Reserve	426		
		Redica Aimea Forces Reserve	120		

Vehicle Fees and Tax Receipts Collected by Department of Revenue

Interstate Vehicle Fee and Tax Receipts for Apportioned Trucks, Trailers and Buses

	Classification	Number of Decals and Plates	Decal and Plate Fees	Privilege Tax	Total Collections
Carriers based in	MS				
	Privilege Tax Additional Privilege Penalties Trauma Care Fund Fees: Decal / Plate / Permanent Trailer Mailing Fees	52,848	\$161,924 \$801,348 \$103,729	\$11,973,390 \$3,890,319 \$43,141	\$11,973,390 \$3,890,319 \$43,141 \$161,924 \$801,348 \$103,729
	Total Carriers in MS	52,848	\$1,067,001	\$15,906,851	\$16,973,852
Carriers based ou	tside MS Privilege Tax Additional Privilege			\$31,674,499 \$13,574,779	\$31,674,499 \$13,574,779
	Total Carriers outside MS			\$45,249,278	\$45,249,278
Total Interstate		52,848	\$1,067,001	\$61,156,129	\$62,223,130

Intrastate Vehicle Fee and Tax Receipts

	Classification	Number of Decals and Plates	Decal and Plate Fees	Privilege Tax	Total Collections
State Issued Tags					
	Privilege Tax	66,145	\$601,271	\$13,936,321	\$14,537,592
	Additional Privilege			\$4,875,568	\$4,875,568
	Trauma Care Fund		\$271,968		\$271,968
	Mailing Fees		\$334,723		\$334,723
	Miscellaneous Expense		\$1,995		\$1,995
	Sub Total	66,145	\$1,209,957	\$18,811,889	\$20,021,846
	Government Tags	3,995	\$38,350		\$38,350
	Sheriff Office Tags	354	\$3,126		\$3,126
	Dealer Tags	7,997	\$61,340	\$313,667	\$375,007
	Dealer Permits	2,853		\$280,600	\$280,600
	Temporary Tags	42,698		\$213,490	\$213,490
	In Transit Tags	5,134		\$10,268	\$10,268
	Sub Total	63,031	\$102,816	\$818,025	\$920,841
	Total State Issued Plates	129,176	\$1,312,774	\$19,629,914	\$20,942,687
County Issued Tags	Regular Tags	2,048,705	\$33,974,067		\$33,974,067
	Special Fee Tags	712,023	\$10,812,334		\$10,812,334
	Total County Issued Plates	2,760,728	\$44,786,401		\$44,786,401
Total Intrastate		2,889,904	\$46,099,175	\$19,629,914	\$65,729,088

Motor Vehicle Registrations by County

County	Amount	County	Amount	County	Amount	County	Amount
Adams	29,214	Grenada	21,171	Leflore	23,180	Scott	26,580
Alcorn	35,022	Hancock	45,917	Lincoln	35,882	Sharkey	3,691
Amite	16,285	Harrison	181,569	Lowndes	56,318	Simpson	26,911
Attala	19,106	Hinds	195,129	Madison	102,929	Smith	16,881
Benton	8,585	Holmes	15,315	Marion	24,432	Stone	17,927
Bolivar	26,430	Humphreys	6,426	Marshall	36,990	Sunflower	18,492
Calhoun	14,274	Issaquena	1,532	Monroe	34,566	Tallahatchie	10,598
Carroll	11,909	Itawamba	22,714	Montgomery	10,724	Tate	25,918
Chickasaw	16,475	Jackson	137,298	Neshoba	26,977	Tippah	22,164
Choctaw	9,036	Jasper	17,472	Newton	20,746	Tishomingo	21,592
Claiborne	8,359	Jefferson	7,321	Noxubee	9,200	Tunica	8,534
Clarke	17,522	Jeff Davis	13,319	Oktibbeha	33,161	Union	26,012
Clay	18,923	Jones	64,082	Panola	31,137	Walthall	15,533
Coahoma	17,128	Kemper	9,284	Pearl River	56,106	Warren	44,540
Copiah	28,355	Lafayette	40,000	Perry	13,419	Washington	36,961
Covington	20,673	Lamar	53,729	Pike	38,174	Wayne	21,303
Desoto	166,398	Lauderdale	66,356	Pontotoc	30,144	Webster	10,391
Forrest	59,288	Lawrence	13,700	Prentiss	22,347	Wilkinson	8,609
Franklin	9,059	Leake	19,215	Quitman	6,171	Winston	17,877
George	23,695	Lee	78,209	Rankin	156,408	Yalobusha	12,737
Greene	11,474					Yazoo	21,498

Total: 2,760,728

Additional Privilege Tax Collected on Vehicles in Excess of 10,000 Pounds

County	Amount	County	Amount	County	Amount	County	Amount
Adams	\$353,711	Grenada	\$115,799	Leflore	\$261,727	Scott	\$277,983
Alcorn	\$264,419	Hancock	\$113,373	Lincoln	\$278,878	Sharkey	\$58,140
Amite	\$119,221	Harrison	\$1,205,111	Lowndes	\$467,795	Simpson	\$146,167
Attala	\$147,817	Hinds	\$1,415,099	Madison	\$351,572	Smith	\$135,651
Benton	\$41,337	Holmes	\$75,145	Marion	\$667,424	Stone	\$161,073
Bolivar	\$340,023	Humphreys	\$68,845	Marshall	\$239,373	Sunflower	\$164,772
Calhoun	\$140,250	Issaquena	\$35,489	Monroe	\$201,022	Tallahatchie	\$104,757
Carroll	\$93,291	Itawamba	\$165,222	Montgomery	\$81,537	Tate	\$195,805
Chickasaw	\$128,461	Jackson	\$566,707	Neshoba	\$210,898	Tippah	\$305,194
Choctaw	\$42,431	Jasper	\$139,080	Newton	\$143,705	Tishomingo	\$184,067
Claiborne	\$29,122	Jefferson	\$23,571	Noxubee	\$85,799	Tunica	\$59,174
Clarke	\$110,624	Jeff Davis	\$81,954	Oktibbeha	\$97,440	Union	\$234,247
Clay	\$178,584	Jones	\$897,361	Panola	\$282,277	Walthall	\$143,452
Coahoma	\$131,466	Kemper	\$36,626	Pearl River	\$247,385	Warren	\$271,865
Copiah	\$135,595	Lafayette	\$182,787	Perry	\$62,405	Washington	\$291,381
Covington	\$229,463	Lamar	\$270,043	Pike	\$284,919	Wayne	\$262,505
Desoto	\$835,312	Lauderdale	\$425,808	Pontotoc	\$236,627	Webster	\$62,017
Forrest	\$633,584	Lawrence	\$59,786	Prentiss	\$186,022	Wilkinson	\$55,129
Franklin	\$68,403	Leake	\$204,118	Quitman	\$51,410	Winston	\$114,009
George	\$131,320	Lee	\$564,417	Rankin	\$3,581,845	Yalobusha	\$86,997
Greene	\$66,969					Yazoo	\$146,704

Total: \$22,348,895

Titles

Receipts and Transfers with Comparison to Prior Year

	Fiscal Year 2016	Fiscal Year 2015
Title Fees	\$7,955,735	\$7,425,489
Fast Track Title Fees	\$2,409,833	\$2,188,152
Total Receipts	\$10,365,568	\$9,613,642
Transferred to DOR Special Funds	\$10,364,116	\$9,613,642

Fiscal Year 2016: Issued 879,836 Motor Vehicle Titles

[&]quot;...The Department of Revenue shall have charge of all the affairs of administering the laws of the state relative to vehicle registration and titling and manufactured housing titling..." MCA §63-21-3



Edward H. Buelow, Jr. Chairman of the Mississippi Tax Commission June 1, 1992 — June 30, 2004

Property Tax

Homestead Exemption

Applications by County & School Districts	page 145
Reimbursements by County & School Districts	page 146
Exempt Assessed Value by County & School Districts	page 147
Tax Loss County & Municipal Schools	page 148
Tax Loss Municipalities	page 149

In Lieu

TVA Diversions to Counties & Municipalities	page 150
TVA Diversions to School Districts	page 151
Rail Car In Lieu Distributions by County	page 152
Grand Gulf Nuclear In Lieu Distributions	page 153

Ad Valorem Assessments

2015 Ad Valorem Assessments, Total Mississippi	page 154
Public Utilities Assessments by Class	page 155
Assessment of Personal Property by Category	page 156
Assessment of Real Property by Category	page 158
Ad Valorem Assessments, All Counties	page 160
Public Service and Transportation Assessments	page 162
Total All Counties 2007 through 2015	page 167



Photographer: Hugh W. Shankle "King's Tavern, Natchez." Exterior view. 1961, Natchez, Mississippi Adams County (courtesy of MDAH)



Photographer: Luther Hamilton Engine number 1135 1933 Crystal Springs, Miss. (courtesy of MDAH)

Homestead Exemption Applications

Number of applications filed for regular Homestead Exemption and the number of applications filed for those over 65 and/or disabled. Elderly and Disabled are NOT included in the Totals for Regular Applicants.

By County

By Separate School District

		•	•			•	•		
	Regular	Elderly &		Regular	Elderly &		Separate School	Regular	Elderly &
County	Applicants	Disabled	County	Applicants	Disabled		District	Applicants	Disabled
A da	2.400	2 552	Linnala	4 557	2 702	I	A la a und a a un	079	4 477
Adams Alcorn	3,689 4,451	3,553 4,435	Lincoln Lowndes	4,556 7,347	3,783 5,503		Aberdeen	978 1,263	1,177 1,267
			Madison				Amory	672	608
Amite	1,737	1,570		18,501	6,633		Baldwyn		
Attala	2,420	2,509	Marion Marshall	3,060	3,030		Bay St Louis Biloxi	1,963	1,559
Benton Bolivar	1,012 3,616	1,166 2,978	Monroe	4,825 4,846	3,929 4,630		Booneville	3,062 593	2,697 607
Calhoun	•						Brookhaven		
Carroll	1,856 1,565	1,905 1,430	Montgomery Neshoba	1,403 3,401	1,445 2,792		Canton	2,260 1,902	2,039 1,458
Chickasaw	2,083	2,094	Newton	2,893	2,792		Clarksdale	1,902	1,436
Choctaw	1,104	1,097	Noxubee	1,063	1,298		Clinton	5,297	2,253
Claiborne	951	892	Oktibbeha	4,854	3,011		Columbia	1,102	1,137
Clarke	2,256	2,127	Panola	3,994	3,741		Columbus	2,854	2,848
			Panola Pearl River		5,741 6,613		Corinth		
Clay	2,227	2,229		7,079				1,470 192	1,620 260
Coahoma	2,257	2,073	Perry Pike	1,472	1,326		Durant	782	698
Copiah	3,522	3,179		4,361	4,311		Forest		
Covington	2,607	1,982	Pontotoc	4,380 3,278	3,055		Greenville	2,504	2,714
Desoto	27,447	12,779	Prentiss		3,172		Greenwood	1,559	1,343
Forrest Franklin	8,037	6,156	Quitman Rankin	763	974 12.224		Grenada	2,660	2,630
	1,067	1,027		25,138	12,336		Gulfport	3,323	3,117
George	3,187	2,423	Scott	3,140 429	2,446 433		Hattiesburg	2,571	2,347
Greene	1,605	1,333	Sharkey				Hazlehurst	1,224	1,150
Grenada	2,660	2,630	Simpson	3,424	2,763		Holly Springs	1,253	1,173
Hancock	6,292	5,042	Smith	2,258	1,906		Houston	1,289	1,191
Harrison	21,998	15,650	Stone	2,301	1,845		Jackson	18,618	8,554
Hinds	32,869	14,079	Sunflower	2,427	2,147		Kosciusko	1,436	1,392
Holmes	1,566	1,949	Tallahatchie	1,171	1,357		Laurel	1,363	1,641
Humphreys	830	918	Tate	3,682	2,938		Long beach	2,121	1,603
Issaquena	118	137	Tippah	2,958	2,805		Louisville	2,313	2,383
Itawamba	3,338	2,970	Tishomingo	2,805	2,815		McComb	1,579	1,762
Jackson	11,641	20,810	Tunica	731	457		Meridian	3,869	3,355
Jasper Jefferson	2,227 822	2,080 854	Union Walthall	3,666	3,043		Moss Point	2,428	2,669
				1,874	2,011		New Albany	1,316	1,171
Jefferson Davis	1,493	1,700	Warren	6,381	4,294		Ocean Springs Okolona	2,413	5,026 641
Jones	7,516	7,118	Washington	4,837 2,676	4,721 2,114			536 3,475	1,703
Kemper	1,012	1,139	Wayne				Oxford		
Lafayette	6,171	3,396	Webster Wilkinson	1,425	1,246 937		Pascagoula	2,967	5,054
Lamar	8,651	4,191		936			Pass Christian	1,535	1,215
Lauderdale	9,745	7,108	Winston	2,313	2,383		Pearl	2,776	1,926
Lawrence	1,756	1,647	Yalobusha	1,626	1,896		Petal	3,205	1,859
Leake	2,542	2,286	Yazoo	2,539	2,396		Philadelphia	781	717
Lee	12,172	7,948					Picayune	2,588	2,634
Leflore	2,794	2,450	Totals	377,722	286,093		Pontotoc	1,700	1,248
							Richton	422	395
							Senatobia	1,157	753
							Starkville	3,421	1,864
							Tupelo	5,566	3,715
	C- 1		V 2015				West Point	2,227	2,229
	Cal	enaar	Year 2015				Winona	594	619
							Yazoo City	988	1,027
							. azoo enty	700	1,027

94,292

113,392

Totals

Homestead Exemption Reimbursements

By County

By Separate School District

*Revised

	County Regular	Municipality Elderly &		County Regular	Municipality Elderly &	Separate School	Combined Regular,
County	Applicants	Disabled	County	Applicants	Disabled	District	Elderly & Disabled
Adams	\$701,577	\$295,233	Lincoln	\$600,012	\$212,082	Aberdeen	\$104,225
Alcorn	\$711,397	\$283,744	Lowndes	\$968,988	\$382,586	Amory	\$122,230
Amite	\$320,316	\$35,027	Madison	\$2,272,268	\$201,274	Baldwyn	\$61,797
Attala	\$340,825	\$133,533	Marion	\$483,707	\$79,751	Bay St Louis	\$170,551
Benton	\$210,982	\$21,097	Marshall	\$730,769	\$112,783	Biloxi	\$303,711
Bolivar	\$638,779	\$369,716	Monroe	\$685,984	\$308,609	Booneville	\$63,687
Calhoun	\$364,344	\$98,328	Montgomery	\$217,252	\$133,481	Brookhaven	\$233,441
Carroll	\$290,107	\$27,068	Neshoba	\$527,398	\$59,596	Canton	\$162,605
Chickasaw	\$240,333	\$124,438	Newton	\$524,254	\$115,025	Clarksdale	\$156,281
Choctaw	\$220,846	\$38,530	Noxubee	\$228,653	\$82,942	Clinton	\$365,707
Claiborne	\$178,545	\$21,587	Oktibbeha	\$505,942	\$200,187	Columbia	\$108,102
Clarke	\$424,556	\$92,152	Panola	\$749,259	\$203,336	Columbus	\$340,320
Clay	\$215,833	\$164,687	Pearl River	\$1,079,405	\$203,336	Corinth	\$149,377
Coahoma	\$345,672	\$283,824		\$231,781	\$30,888	Durant	\$21,891
Copiah	\$534,622	\$263,624 \$174,214	Perry Pike	\$679,152	\$264,981	Forest	\$81,123
-	\$444,516	\$36,921	Pontotoc	\$578,063	\$15,671	Greenville	\$319,762
Covington Desoto	\$3,896,789	\$298,292	Prentiss	\$576,003	\$197,385	Greenwood	
Forrest	. , ,						\$187,155 \$256,214
	\$904,561	\$608,373	Quitman	\$168,263	\$70,643	Grenada	
Franklin	\$202,850	\$27,365	Rankin	\$3,402,637	\$355,875	Gulfport	\$383,251
George	\$543,390	\$27,976	Scott	\$469,720	\$70,395	Hattiesburg	\$278,754
Greene	\$284,535	\$22,890	Sharkey	\$83,500	\$48,244	Hazlehurst	\$114,489
Grenada	\$256,214	\$177,280	Simpson	\$599,260	\$87,802	Holly Springs	\$117,201
Hancock	\$921,938	\$428,392	Smith	\$403,263	\$38,547	Houston	\$119,717
Harrison	\$2,742,981	\$1,994,176	Stone	\$401,610	\$34,298	Jackson	\$2,105,302
Hinds	\$2,866,265	\$2,450,990	Sunflower	\$443,076	\$294,306	Kosciusko	\$136,640
Holmes	\$318,599	\$113,989	Tallahatchie	\$244,885	\$71,306	Laurel	\$194,039
Humphreys	\$169,245	\$62,352	Tate	\$548,694	\$78,013	Long beach	\$215,956
Issaquena	\$24,696	\$2,215	Tippah	\$558,238	\$40,724	Louisville	\$227,415
Itawamba	\$611,055	\$62,327	Tishomingo	\$544,393	\$56,287	McComb	\$200,300
Jackson	\$2,148,066	\$956,363	Tunica	\$115,069	\$16,484	Meridian	\$459,291
Jasper	\$417,174	\$33,469	Union	\$530,067	\$34,275	Moss Point	\$331,133
Jefferson	\$162,319	\$23,145	Walthall	\$376,317	\$42,210	New Albany	\$119,831
Jefferson Davis	\$309,259	\$21,325	Warren	\$1,106,322	\$319,705	Ocean Springs	\$360,341
Jones	\$1,272,264	\$337,685	Washington	\$673,217	\$631,820	Okolona	\$56,850
Kemper	\$208,279	\$21,204	Wayne	\$463,949	\$62,063	Oxford	\$250,568
Lafayette	\$676,230	\$175,691	Webster	\$258,702	\$45,654	Pascagoula	\$470,217
Lamar	\$1,231,082	\$119,085	Wilkinson	\$181,430	\$29,518	Pass Christian	\$132,954
Lauderdale	\$1,282,870	\$591,869	Winston	\$227,415	\$92,355	Pearl	\$255,093
Lawrence	\$329,632	\$39,289	Yalobusha	\$341,174	\$89,660	Petal	\$245,185
Leake	\$467,662	\$57,200	Yazoo	\$380,600	\$160,213	Philadelphia	\$72,456
Lee	\$1,470,105	\$625,520		_		Picayune	\$252,515
Leflore	\$385,309	\$243,540	Totals	\$54,406,151	\$17,315,468	Pontotoc	\$142,091
						Richton	\$39,228
						Senatobia	\$92,489
						Starkville	\$255,856
_		V- 22	4 =			Tupelo	\$449,137
Cal	ienaar	Year 20	15			West Point	\$215,833
						Winona	\$61,676
							607 150

Yazoo City

\$97,453

Exempt Assessed Values Homestead Exemption

By County

By Separate School District

	Exempt Assessed		Exempt Assessed		Exempt Assessed
County	Value	County	Value	Separate School District	Value
Adams	\$39,591,868	Lincoln	\$49,296,942	Aberdeen	\$11,360,195
Alcorn	\$48,536,521	Lowndes	\$79,650,402	Amory	\$14,638,293
Amite	\$19,066,168	Madison	\$177,626,130	Baldwyn	\$7,327,187
Attala	\$27,308,952	Marion	\$33,999,102	Bay St Louis	\$24,729,051
Benton	\$10,069,164	Marshall	\$52,250,751	Biloxi	\$40,521,525
Bolivar	\$38,611,026	Monroe	\$52,685,484	Booneville	\$6,715,005
Calhoun	\$20,704,878	Montgomery	\$14,942,062	Brookhaven	\$25,911,285
Carroll	\$16,591,021	Neshoba	\$36,668,339	Canton	\$19,859,213
Chickasaw	\$20,681,069	Newton	\$29,291,752	Clarksdale	\$11,925,756
Choctaw	\$12,412,293	Noxubee	\$11,177,641	Clinton	\$53,053,790
Claiborne	\$8,804,814	Oktibbeha	\$51,868,279	Columbia	\$13,068,235
Clarke	\$23,769,493	Panola	\$42,486,282	Columbus	\$33,727,388
Clay	\$27,111,568	Pearl River	\$84,029,403	Corinth	\$17,691,614
Coahoma	\$21,932,678	Perry	\$15,629,361	Durant	\$1,759,981
Copiah	\$35,531,336	Pike	\$48,448,420	Forest	\$7,919,260
Covington	\$25,574,439	Pontotoc	\$40,658,594	Greenville	\$26,034,496
Desoto	\$290,914,108	Prentiss	\$34,749,459	Greenwood	\$16,854,185
Forrest	\$88,333,127	Quitman	\$6,967,151	Grenada	\$31,757,523
Franklin	\$11,241,597	Rankin	\$258,024,015	Gulfport	\$42,613,607
George	\$33,848,215	Scott	\$29,133,226	Hattiesburg	\$29,364,294
Greene	\$16,355,185	Sharkey	\$4,425,072	Hazlehurst	\$11,947,613
Grenada	\$31,757,523	Simpson	\$33,540,857	Holly Springs	\$14,253,333
Hancock	\$78,820,231	Smith	\$23,945,394	Houston	\$12,687,734
Harrison	\$256,208,390	Stone	\$23,579,161	Jackson	\$158,448,590
Hinds	\$290,904,940	Sunflower	\$23,474,539	Kosciusko	\$16,576,890
Holmes	\$14,468,229	Tallahatchie	\$12,043,243	Laurel	\$17,105,950
Humphreys	\$8,789,905	Tate	\$41,244,468	Long beach	\$26,097,809
Issaquena	\$1,336,828	Tippah	\$29,950,322	Louisville	\$26,512,769
Itawamba	\$32,945,504	Tishomingo	\$31,646,841	McComb	\$18,846,010
Jackson	\$206,821,170	Tunica	\$6,281,590	Meridian	\$41,488,862
Jasper	\$24,615,134	Union	\$37,657,818	Moss Point	\$27,851,343
Jefferson	\$7,856,509	Walthall	\$22,033,080	New Albany	\$14,439,270
Jefferson Davis	\$17,376,770	Warren	\$67,919,570	Ocean Springs	\$51,864,392
Jones	\$87,991,945	Washington	\$49,499,461	Okolona	\$5,671,054
Kemper	\$11,316,260	Wayne	\$27,992,565	Oxford	\$36,407,485
Lafayette	\$63,446,448	Webster	\$16,246,474	Pascagoula	\$49,085,651
Lamar	\$86,845,192	Wilkinson	\$9,361,629	Pass Christian	\$18,664,659
Lauderdale	\$103,539,741	Winston	\$26,512,769	Pearl	\$30,353,687
Lawrence	\$20,508,515	Yalobusha	\$17,551,400	Petal	\$33,142,255
Leake	\$26,943,349	Yazoo	\$26,656,137	Philadelphia	\$9,146,372
Lee	\$132,542,464			Picayune	\$31,597,651
Leflore	\$29,591,032	Totals	\$4,052,760,784	Pontotoc	\$16,810,765
				Richton	\$4,686,633
				Senatobia	\$13,471,288
				Starkville	\$36,893,418
				Tupelo	\$65,276,002
	Calendar Y	par 2015		West Point	\$27,111,568
	Saichadh I	CGI 2013		Winona	\$6,459,484
				Yazoo City	\$10,127,758
				Totals	\$1,269,858,178

Homestead Exemption Actual Tax Loss Combined County and Municipal School Districts Calendar Year 2015

Adams \$815,096 \$2,256,977 Lincoln \$1,104,642 \$2,356,830 Alcorn \$1,014,419 \$2,653,056 Lowndes \$1,885,040 \$3,024,650 Amite \$402,676 \$725,899 Madison \$5,272,659 \$4,243,605 Amite \$551,280 \$1,444,735 Marion \$708,563 \$1,887,397 Benton \$191,250 \$634,752 Marshall \$1,178,927 \$2,864,815 Bolivar \$879,476 \$1,942,998 Monroe \$1,172,64 \$2,698,953 Calhoun \$417,726 \$1,199,996 Monteomery \$302,910 \$202,031 Carroll \$353,652 \$810,745 Newton \$537,257 \$1,578,975 Chickasaw \$424,727 \$1,360,727 Newton \$537,257 \$1,578,975 Chickasaw \$242,727 \$1,360,727 Newton \$537,257 \$1,578,975 Chickasaw \$243,727 \$1,360,727 Newton \$537,257 \$1,578,975 Claiborne \$181,242 \$477,716 Oktibbeha \$1,313,250 \$2,416,314 Clarke \$503,543 \$1,076,082 Panola \$904,818 \$2,598,936 Clay \$554,943 \$1,404,473 Pearl River \$1,781,611 \$4,652,113 Coahoma \$478,020 \$1,134,413 Perry \$337,406 \$775,971 Copiah \$769,597 \$1,899,413 Pike \$1,010,455 \$2,713,351 Cowington \$591,343 \$892,426 Pontotoc \$883,212 \$4,713,351 Pike \$1,010,455 \$2,713,351 Pirankin \$2,033,672 \$4,673,498 Quhtman \$126,516 \$492,664 Pontotoc \$683,212 \$4,673,498 Quhtman \$126,516 \$492,664 Panola \$371,551 \$876,684 Sharkey \$92,599 \$247,003 \$1,144,143 Prentiss \$715,737 \$2,099,640 Panola \$371,551 \$876,684 Sharkey \$92,599 \$247,003 \$1,146,1043 Prentiss \$716,070 \$2,714,141,143 Prentiss \$716,070 \$2,714,141,143 Prentiss \$716,070 \$2,714,141,143 Prentiss \$715,737 \$2,099,640 Prontoto \$983,212 \$4,673,498 Quhtman \$126,516 \$492,684 Sharkey \$92,599 \$247,003 \$1,146,1043 \$1,146,1	County	Regular	Elderly & Disabled	County	Regular	Elderly & Disabled
Amite \$402,676 \$725,899 Madison \$5,272,659 \$4,243,605 Attala \$551,280 \$1,444,735 Marion \$708,563 \$1,887,397 Benton \$591,280 \$1,942,998 Monroe \$1,117,264 \$2,669,853 Calhoun \$417,726 \$1,159,996 Montgomery \$302,910 \$920,031 Carroll \$353,652 \$810,745 Neshoba \$819,520 \$1,730,997 Chickasaw \$424,727 \$1,300,727 Newton \$637,257 \$1,578,995 Chickasaw \$244,727 \$1,300,727 Newton \$637,257 \$1,578,995 Chockaw \$254,166 \$484,000 Noxubee \$213,204 \$599,731 Clairke \$503,543 \$1,076,082 Panola \$904,818 \$2,598,936 Clarke \$503,543 \$1,076,082 Panola \$904,818 \$2,598,936 Clay \$554,934 \$1,430,477 Pearl River \$1,781,611 \$4,652,113 Copiah \$779,962,202 \$1,898,413 P	Adams	\$815,096	\$2,256,977	Lincoln	\$1,104,642	\$2,356,830
Attala \$551,280 \$1,444,735 Marion \$708,563 \$1,887,397 Benton \$191,250 \$634,752 Marshall \$1,172,8927 \$2,864,835 Bolivar \$879,476 \$1,942,998 Monroe \$1,117,264 \$2,698,993 Calhoun \$417,726 \$1,159,996 Montgomery \$302,910 \$920,031 Carroll \$333,652 \$810,745 Newton \$637,257 \$1,578,975 Choctaw \$254,166 \$484,000 Noxubee \$213,204 \$659,731 Clarke \$503,543 \$1,076,082 Panota \$904,818 \$2,598,936 Clarke \$503,543 \$1,430,477 Peart River \$1,781,611 \$4,652,113 Coahoma \$478,020 \$1,434,413 Perry \$337,406 \$775,977 Copiah \$769,997 \$1,885,413 Pike \$1,010,455 \$2,713,351 Covington \$591,343 \$892,426 Pontotoc \$983,212 \$1,461,043 Perrox \$2,653,672 \$4,673,498 Quit	Alcorn	\$1,014,419	\$2,653,056	Lowndes	\$1,885,040	\$3,024,650
Benton \$191,250 \$634,752 Marshall \$1,178,927 \$2,864,835 Bolivar \$879,476 \$1,942,998 Monroe \$1,172,64 \$2,668,953 Calhoun \$417,726 \$1,159,996 Montgomery \$302,910 \$20,0031 Carroll \$333,652 \$810,745 Neshoba \$819,520 \$1,730,957 Choctaw \$244,727 \$1,360,727 Newton \$637,257 \$1,578,975 Choctaw \$254,166 \$484,000 Noxubee \$213,204 \$599,731 Claiborne \$181,242 \$477,716 Oktibbeha \$1,313,204 \$599,731 Clair \$503,543 \$1,076,082 Panola \$904,818 \$2,598,936 Clay \$554,934 \$1,430,477 Peart River \$1,781,611 \$4,652,113 Copiah \$780,90 \$1,189,5413 Pike \$1,010,455 \$2,773,551 Copiah \$79,920 \$1,895,413 Pike \$1,010,455 \$2,773,577 Copiah \$779,975 \$1,000 \$1,000	Amite	\$402,676	\$725,899	Madison	\$5,272,659	\$4,243,605
Bolivar \$879,476 \$1,942,998 Monroe \$1,117,264 \$2,698,953 Calhoun \$417,726 \$1,159,996 Montgomery \$302,910 \$920,031 Carroll \$353,652 \$810,745 Neshoba \$819,520 \$1,730,957 Chickasaw \$424,727 \$1,360,727 Newton \$637,257 \$1,578,975 Choctaw \$254,166 \$484,000 Noxubee \$213,204 \$659,731 Claiborne \$181,242 \$477,716 Oktibbeha \$1,33,250 \$2,416,314 Claiborne \$554,934 \$1,430,477 Pearl River \$1,781,611 \$4,652,113 Coahoma \$478,020 \$1,134,413 Perry \$337,406 \$775,971 Coplah \$769,597 \$1,895,413 Pile \$1,010,455 \$2,713,351 Covington \$591,343 \$890,88,887 Prentiss \$71,5737 \$2,099,640 Forrest \$2,033,672 \$4,673,498 Quitman \$126,516 \$492,684 Franklin \$523,3567 \$560,522	Attala	\$551,280	\$1,444,735	Marion	\$708,563	\$1,887,397
Calhoun \$417,726 \$1,159,996 Montgomery \$302,910 \$920,031 Carroll \$353,652 \$810,745 Neshoba \$819,520 \$1,730,957 Chickasaw \$424,727 \$1,360,727 Newton \$637,257 \$1,570,957 Choctaw \$254,166 \$484,000 Noxubee \$213,204 \$659,731 Claiborne \$181,242 \$477,716 Oktibbeha \$1,313,250 \$2,416,314 Clarke \$503,543 \$1,076,082 Panola \$904,818 \$2,598,936 Clay \$554,934 \$1,430,477 Pearl River \$1,781,611 \$4,652,113 Coahoma \$478,020 \$1,134,413 Perry \$337,406 \$775,977 Copiah \$769,597 \$1,895,413 Pike \$1,010,455 \$2,713,351 Covington \$591,343 \$892,426 Pontotoc \$983,212 \$1,461,043 Desoto \$7,966,278 \$9,088,887 Prentiss \$715,737 \$2,095,640 Forrest \$2,034,672 \$4,673,498 <	Benton	\$191,250	\$634,752	Marshall	\$1,178,927	\$2,864,835
Carroll \$353,652 \$810,745 Neshoba \$819,520 \$1,730,957 Chickasaw \$424,727 \$1,360,727 Newton \$637,257 \$1,578,975 Choctaw \$254,166 \$484,000 Noxubee \$213,204 \$659,731 Claire \$503,543 \$1,076,082 Panola \$904,818 \$2,598,936 Clay \$554,934 \$1,430,477 Pearl River \$1,781,611 \$4,652,113 Coahoma \$478,020 \$1,134,413 Perry \$337,406 \$775,971 Coplah \$769,597 \$1,895,413 Pike \$1,010,455 \$2,713,351 Covington \$591,343 \$892,426 Pontotoc \$983,212 \$1,461,043 Desoto \$7,966,278 \$9,088,887 Prentiss \$715,737 \$2,099,640 Forrest \$2,053,672 \$4,673,498 Quitman \$126,516 \$492,664 Feranktin \$233,767 \$560,522 Rankin \$7,040,044 \$7,670,254 George \$782,937 \$1,713,000 \$cot	Bolivar	\$879,476	\$1,942,998	Monroe	\$1,117,264	\$2,698,953
Chickasaw \$424,727 \$1,360,727 Newton \$637,257 \$1,578,975 Choctaw \$254,166 \$484,000 Noxubee \$213,204 \$659,731 Claiborne \$181,242 \$477,716 Oktibbeha \$1,313,250 \$2,416,314 Clarke \$503,543 \$1,076,082 Panola \$904,818 \$2,598,936 Clay \$5554,934 \$1,430,477 Pearl River \$1,781,611 \$4,652,113 Coahoma \$478,020 \$1,134,413 Perry \$337,406 \$775,971 Copial \$769,597 \$1,895,413 Plke \$1,010,455 \$2,713,351 Covington \$591,343 \$892,426 Pontotoc \$983,212 \$1,461,043 Desoto \$7,966,278 \$9,088,887 Prentiss \$715,737 \$2,099,640 Forrest \$2,053,672 \$4,673,498 Quitman \$126,516 \$492,684 Franklin \$233,767 \$560,522 Rankin \$7,040,044 \$7,670,254 George \$782,937 \$1,713,000 <t< td=""><td>Calhoun</td><td>\$417,726</td><td>\$1,159,996</td><td>Montgomery</td><td>\$302,910</td><td>\$920,031</td></t<>	Calhoun	\$417,726	\$1,159,996	Montgomery	\$302,910	\$920,031
Choctaw \$254,166 \$484,000 Noxubee \$213,204 \$659,731 Claiborne \$181,242 \$477,716 Oktibbeha \$1,313,250 \$2,416,314 Clarke \$503,543 \$1,076,082 Panola \$904,818 \$2,598,936 Clay \$554,934 \$1,430,477 Pearl River \$1,781,611 \$4,652,113 Coahoma \$478,020 \$1,134,413 Perry \$337,406 \$775,971 Copiah \$769,597 \$1,895,413 Pike \$1,010,455 \$2,713,351 Covington \$591,343 \$892,246 Pontotoc \$983,212 \$1,461,043 Desoto \$7,966,278 \$9,088,887 Prentiss \$715,737 \$2,099,640 Forrest \$2,033,672 \$4,673,498 Quitman \$126,516 \$492,684 Franklin \$233,767 \$560,522 Rankin \$7,040,044 \$7,670,254 George \$782,937 \$1,713,000 \$cott \$659,477 \$1,437,178 Greene \$371,551 \$876,684 \$hark	Carroll	\$353,652	\$810,745	Neshoba	\$819,520	\$1,730,957
Claiborne \$181,242 \$477,716 Oktibbeha \$1,313,250 \$2,416,314 Clarke \$503,543 \$1,076,082 Panola \$904,818 \$2,598,936 Clay \$554,934 \$1,430,477 Pearl River \$1,781,611 \$4,652,113 Coahoma \$478,020 \$1,134,413 Perry \$337,406 \$775,971 Coplah \$769,597 \$1,895,413 Pike \$1,010,455 \$2,713,351 Covington \$591,343 \$892,426 Pontotoc \$983,212 \$1,461,043 Desoto \$7,966,278 \$9,088,887 Prentiss \$715,737 \$2,099,640 Forrest \$2,053,672 \$4,673,498 Quitman \$126,516 \$492,684 Franklin \$2333,767 \$560,522 Rankin \$7,040,044 \$7,670,254 George \$782,937 \$1,713,000 \$cott \$659,477 \$1,437,178 Greene \$331,551 \$876,684 \$harkey \$92,569 \$2247,003 Greanda \$677,466 \$1,488,860 \$1	Chickasaw	\$424,727	\$1,360,727	Newton	\$637,257	\$1,578,975
Clarke \$503,543 \$1,076,082 Panola \$904,818 \$2,598,936 Clay \$554,934 \$1,430,477 Pearl River \$1,781,611 \$4,652,113 Coahoma \$478,020 \$1,134,413 Perry \$337,406 \$779,971 Copiah \$769,597 \$1,895,413 Pike \$1,010,455 \$2,713,351 Covington \$591,343 \$892,426 Pontotoc \$983,212 \$1,461,043 Desoto \$7,966,278 \$9,088,887 Prentiss \$715,737 \$2,099,640 Forrest \$2,053,672 \$4,673,498 Quitman \$126,516 \$492,684 Franklin \$233,767 \$560,522 Rankin \$7,040,044 \$7,670,254 George \$782,937 \$1,713,000 \$cott \$659,477 \$1,437,178 Greene \$371,551 \$876,684 \$harkey \$92,569 \$247,903 Grenada \$671,246 \$1,488,860 \$impson \$763,072 \$1,404,888 Hancock \$1,756,650 \$3,141,684 \$mith<	Choctaw	\$254,166	\$484,000	Noxubee	\$213,204	\$659,731
Clay \$554,934 \$1,430,477 Pearl River \$1,781,611 \$4,652,113 Coahoma \$478,020 \$1,134,413 Perry \$337,406 \$775,971 Copiah \$769,597 \$1,895,413 Pike \$1,010,455 \$2,713,351 Covington \$591,343 \$892,426 Pontotoc \$983,212 \$1,461,043 Desoto \$7,966,278 \$9,088,887 Prentiss \$715,737 \$2,099,640 Forrest \$2,053,672 \$4,673,498 Quitman \$126,516 \$492,684 Franklin \$233,767 \$560,522 Rankin \$7,040,044 \$7,670,254 George \$782,937 \$1,713,000 \$cott \$659,477 \$1,437,178 Greene \$371,551 \$876,684 \$harkey \$92,569 \$247,903 Grenada \$67,246 \$1,488,860 \$5mpson \$763,072 \$1,404,888 Harrison \$6,037,091 \$10,091,808 \$tone \$537,618 \$1,375,671 Hinds \$7,458,468 \$12,065,207 \$url	Claiborne	\$181,242	\$477,716	Oktibbeha	\$1,313,250	\$2,416,314
Coahoma \$478,020 \$1,134,413 Perry \$337,406 \$775,971 Copiah \$769,597 \$1,895,413 Pike \$1,010,455 \$2,713,351 Covington \$591,343 \$892,426 Pontotoc \$983,212 \$1,461,043 Desoto \$7,966,278 \$9,088,887 Prentiss \$715,737 \$2,099,640 Forrest \$2,053,672 \$4,673,498 Quitman \$126,516 \$492,684 Franklin \$233,767 \$560,522 Rankin \$7,040,044 \$7,670,254 George \$782,937 \$1,713,000 \$cott \$659,477 \$1,437,178 Greene \$371,551 \$876,684 \$harkey \$92,569 \$247,903 Grenada \$671,246 \$1,488,860 \$impson \$763,072 \$1,404,888 Hancock \$1,756,650 \$3,141,684 \$mith \$524,957 \$1,094,888 Harrison \$6,037,091 \$10,091,808 \$tone \$537,618 \$1,375,671 Hilmds \$7,458,468 \$12,065,207 \$unfl	Clarke	\$503,543	\$1,076,082	Panola	\$904,818	\$2,598,936
Copiah \$769,597 \$1,895,413 Pike \$1,010,455 \$2,713,351 Covington \$591,343 \$892,426 Pontotoc \$983,212 \$1,461,043 Desoto \$7,966,278 \$9,088,887 Prentiss \$715,737 \$2,099,640 Forrest \$2,053,672 \$4,673,498 Quitman \$126,516 \$492,684 Franklin \$233,767 \$560,522 Rankin \$7,040,044 \$7,670,254 George \$782,937 \$1,713,000 Scott \$659,477 \$1,437,178 Greene \$371,551 \$876,684 Sharkey \$92,569 \$247,903 Grenada \$671,246 \$1,488,860 Simpson \$763,072 \$1,404,888 Hancock \$1,756,650 \$3,141,684 Smith \$524,957 \$1,059,211 Harrison \$6,037,091 \$10,091,808 Stone \$537,618 \$1,375,671 Hinds \$7,458,468 \$12,065,207 Sunflower \$516,948 \$1,261,006 Holmes \$264,348 \$1,006,396 T	Clay	\$554,934	\$1,430,477	Pearl River	\$1,781,611	\$4,652,113
Covington \$591,343 \$892,426 Pontotoc \$983,212 \$1,461,043 Desoto \$7,966,278 \$9,088,887 Prentiss \$715,737 \$2,099,640 Forrest \$2,033,672 \$4,673,498 Quitman \$126,516 \$492,684 Franklin \$233,767 \$560,522 Rankin \$7,040,044 \$7,670,254 George \$782,937 \$1,713,000 \$cctt \$659,477 \$1,437,754 Greene \$371,551 \$876,684 \$harkey \$92,569 \$247,903 Grenada \$671,246 \$1,488,860 \$impson \$763,072 \$1,404,888 Hancock \$1,756,650 \$3,141,684 \$mith \$524,957 \$1,059,211 Harrison \$6,037,091 \$10,091,808 \$tone \$537,618 \$1,375,671 Hinds \$7,458,468 \$12,065,207 \$unflower \$516,948 \$1,261,006 Holmes \$264,348 \$1,006,396 Tallahatchie \$227,760 \$727,453 Humphreys \$170,179 \$741,642	Coahoma	\$478,020	\$1,134,413	Perry	\$337,406	\$775,971
Desoto \$7,966,278 \$9,088,887 Prentiss \$715,737 \$2,099,640 Forrest \$2,053,672 \$4,673,498 Quitman \$126,516 \$492,684 Franklin \$233,767 \$560,522 Rankin \$7,040,044 \$7,670,254 George \$782,937 \$1,713,000 Scott \$659,477 \$1,437,178 Greenee \$371,551 \$876,684 Sharkey \$99,569 \$247,903 Grenada \$671,246 \$1,488,860 Simpson \$763,072 \$1,404,888 Harrison \$6,037,091 \$10,091,808 Stone \$537,618 \$1,375,671 Hilnds \$7,458,468 \$12,065,207 Sunflower \$516,948 \$1,261,006 Holmes \$264,348 \$1,006,396 Tallahatchie \$227,760 \$727,453 Humphreys \$170,179 \$741,642 Tate \$937,164 \$2,653,439 Isaquena \$25,068 \$68,403 Tippah \$633,189 \$1,801,614 Itawamba \$714,528 \$1,312,23 Ti	Copiah	\$769,597	\$1,895,413	Pike	\$1,010,455	\$2,713,351
Forrest \$2,053,672 \$4,673,498 Quitman \$126,516 \$492,684 Franklin \$233,767 \$560,522 Rankin \$7,040,044 \$7,670,254 George \$782,937 \$1,713,000 \$cott \$659,477 \$1,437,178 Greene \$371,551 \$876,684 \$harkey \$92,569 \$247,903 Grenada \$671,246 \$1,488,860 \$impson \$763,072 \$1,404,888 Hancock \$1,756,650 \$3,414,684 \$mith \$524,957 \$1,059,211 Harrison \$6,037,091 \$10,091,808 \$tone \$537,618 \$1,375,671 Hinds \$7,458,468 \$12,065,207 \$unflower \$516,948 \$1,261,006 Holmes \$264,348 \$1,006,396 Tallahatchie \$227,760 \$727,453 Humphreys \$170,179 \$741,642 Tate \$937,164 \$2,653,439 Isaquena \$25,068 \$68,403 Tippah \$633,189 \$1,801,614 Itawamba \$714,528 \$1,931,223 Tisho	Covington	\$591,343	\$892,426	Pontotoc	\$983,212	\$1,461,043
Franklin \$233,767 \$560,522 Rankin \$7,040,044 \$7,670,254 George \$782,937 \$1,713,000 \$cott \$659,477 \$1,437,178 Greene \$371,551 \$876,684 \$harkey \$92,569 \$247,903 Grenada \$671,246 \$1,488,860 \$impson \$763,072 \$1,404,888 Hancock \$1,756,650 \$3,141,684 \$mith \$524,957 \$1,059,211 Harrison \$6,037,091 \$10,091,808 \$tone \$537,618 \$1,375,671 Hinds \$7,458,468 \$12,065,207 \$unflower \$516,948 \$1,261,006 Holmes \$264,348 \$1,006,396 Tallahatchie \$227,760 \$727,453 Humphreys \$170,179 \$741,642 Tate \$937,164 \$2,653,439 Issaquena \$25,068 \$68,403 Tippah \$633,189 \$1,801,614 Itawamba \$714,528 \$1,931,223 Tishomingo \$646,034 \$1,469,054 Jackson \$4,873,023 \$9,341,704 <td< td=""><td>Desoto</td><td>\$7,966,278</td><td>\$9,088,887</td><td>Prentiss</td><td>\$715,737</td><td>\$2,099,640</td></td<>	Desoto	\$7,966,278	\$9,088,887	Prentiss	\$715,737	\$2,099,640
George \$782,937 \$1,713,000 Scott \$659,477 \$1,437,178 Greene \$371,551 \$876,684 Sharkey \$92,569 \$247,903 Grenada \$671,246 \$1,488,860 Simpson \$763,072 \$1,404,888 Hancock \$1,756,650 \$3,141,684 Smith \$524,957 \$1,059,211 Harrison \$6,037,091 \$10,091,808 Stone \$537,618 \$1,375,671 Hinds \$7,458,468 \$12,065,207 Sunflower \$516,948 \$1,261,006 Holmes \$264,348 \$1,006,396 Tallahatchie \$227,760 \$727,453 Humphreys \$170,179 \$741,642 Tate \$937,164 \$2,653,439 Issaquena \$25,068 \$68,403 Tippah \$633,189 \$1,801,614 Itawamba \$714,528 \$1,931,223 Tishomingo \$646,034 \$1,469,054 Jackson \$4,873,023 \$9,341,704 Tunica \$156,864 \$202,277 Jasper \$516,578 \$1,165,785 Uni	Forrest	\$2,053,672	\$4,673,498	Quitman	\$126,516	\$492,684
Greene \$371,551 \$876,684 Sharkey \$92,569 \$247,903 Grenada \$671,246 \$1,488,860 Simpson \$763,072 \$1,404,888 Hancock \$1,756,650 \$3,141,684 Smith \$524,957 \$1,059,211 Harrison \$6,037,091 \$10,091,808 Stone \$537,618 \$1,375,671 Hinds \$7,458,468 \$12,065,207 Sunflower \$516,948 \$1,261,006 Holmes \$264,348 \$1,006,396 Tallahatchie \$227,760 \$727,453 Humphreys \$170,179 \$741,642 Tate \$937,164 \$2,653,439 Issaquena \$25,068 \$68,403 Tippah \$633,189 \$1,801,614 Itawamba \$714,528 \$1,931,223 Tishomingo \$646,034 \$1,469,054 Jackson \$4,873,023 \$9,341,704 Tunica \$156,664 \$202,277 Jasper \$516,578 \$1,165,785 Union \$849,547 \$1,914,808 Jefferson Davis \$324,122 \$1,182,792	Franklin	\$233,767	\$560,522	Rankin	\$7,040,044	\$7,670,254
Grenada \$671,246 \$1,488,860 Simpson \$763,072 \$1,404,888 Hancock \$1,756,650 \$3,141,684 Smith \$524,957 \$1,059,211 Harrison \$6,037,091 \$10,091,808 Stone \$537,618 \$1,375,671 Hinds \$7,458,468 \$12,065,207 Sunflower \$516,948 \$1,261,006 Holmes \$264,348 \$1,006,396 Tallahatchie \$227,760 \$727,453 Humphreys \$170,179 \$741,642 Tate \$937,164 \$2,653,439 Issaquena \$25,068 \$68,403 Tippah \$633,189 \$1,801,614 Itawamba \$714,528 \$1,931,223 Tishomingo \$646,034 \$1,469,054 Jackson \$4,873,023 \$9,341,704 Tunica \$156,864 \$202,277 Jasper \$516,578 \$1,165,785 Union \$849,547 \$1,914,808 Jefferson Davis \$324,122 \$1,182,792 Warren \$1,657,430 \$3,962,849 Jones \$1,864,401 \$7,909,854	George	\$782,937	\$1,713,000	Scott	\$659,477	\$1,437,178
Hancock \$1,756,650 \$3,141,684 Smith \$524,957 \$1,059,211 Harrison \$6,037,091 \$10,091,808 Stone \$537,618 \$1,375,671 Hinds \$7,458,468 \$12,065,207 Sunflower \$516,948 \$1,261,006 Holmes \$264,348 \$1,006,396 Tallahatchie \$227,760 \$727,453 Humphreys \$170,179 \$741,642 Tate \$937,164 \$2,653,439 Issaquena \$25,068 \$68,403 Tippah \$633,189 \$1,801,614 Itawamba \$714,528 \$1,931,223 Tishomingo \$646,034 \$1,469,054 Jackson \$4,873,023 \$9,341,704 Tunica \$156,864 \$202,277 Jasper \$516,578 \$1,165,785 Union \$849,547 \$1,914,808 Jefferson \$159,329 \$399,845 Walthall \$425,579 \$1,342,452 Jefferson Davis \$324,122 \$1,182,792 Warren \$1,657,430 \$3,962,849 Jones \$1,864,401 \$7,909,854 <td>Greene</td> <td>\$371,551</td> <td>\$876,684</td> <td>Sharkey</td> <td>\$92,569</td> <td>\$247,903</td>	Greene	\$371,551	\$876,684	Sharkey	\$92,569	\$247,903
Harrison \$6,037,091 \$10,091,808 Stone \$537,618 \$1,375,671 Hinds \$7,458,468 \$12,065,207 Sunflower \$516,948 \$1,261,006 Holmes \$264,348 \$1,006,396 Tallahatchie \$227,760 \$727,453 Humphreys \$170,179 \$741,642 Tate \$937,164 \$2,653,439 Issaquena \$25,068 \$68,403 Tippah \$633,189 \$1,801,614 Itawamba \$714,528 \$1,931,223 Tishomingo \$646,034 \$1,469,054 Jackson \$4,873,023 \$9,341,704 Tunica \$156,864 \$202,277 Jasper \$516,578 \$1,165,785 Union \$849,547 \$1,914,808 Jefferson \$159,329 \$399,845 Walthall \$425,579 \$1,342,452 Jefferson Davis \$324,122 \$1,182,792 Warren \$1,657,430 \$3,962,849 Jones \$1,864,401 \$7,909,854 Washington \$1,072,237 \$2,630,566 Kemper \$214,328 \$571,639 Wayne \$631,662 \$1,033,372 Lafayette \$1,677,396 \$2,063,975 Webster \$348,714 \$848,455 Lamar \$2,380,017 \$5,116,181 Wilkinson \$191,862 \$523,162 Lauderdale \$2,451,407 \$4,781,551 Winston \$528,390 \$1,338,223 Lawrence \$428,339 \$1,077,890 Yalobusha \$324,690 \$1,206,581 Leake \$578,238 \$1,296,855 Yazoo \$561,885 \$1,528,940 Lee \$3,279,840 \$5,029,887 Leflore \$657,048 \$1,510,154 Total \$96,033,679 \$186,091,710	Grenada	\$671,246	\$1,488,860	Simpson	\$763,072	\$1,404,888
Hinds \$7,458,468 \$12,065,207 Sunflower \$516,948 \$1,261,006 Holmes \$264,348 \$1,006,396 Tallahatchie \$227,760 \$727,453 Humphreys \$170,179 \$741,642 Tate \$937,164 \$2,653,439 Issaquena \$25,068 \$68,403 Tippah \$633,189 \$1,801,614 Itawamba \$714,528 \$1,931,223 Tishomingo \$646,034 \$1,469,054 Jackson \$4,873,023 \$9,341,704 Tunica \$156,864 \$202,277 Jasper \$516,578 \$1,165,785 Union \$849,547 \$1,914,808 Jefferson \$159,329 \$399,845 Walthall \$425,579 \$1,342,452 Jefferson Davis \$324,122 \$1,182,792 Warren \$1,657,430 \$3,962,849 Jones \$1,864,401 \$7,909,854 Washington \$1,072,237 \$2,630,566 Kemper \$214,328 \$571,639 Wayne \$631,662 \$1,033,372 Lafayette \$1,677,396 \$2,063,975 </td <td>Hancock</td> <td>\$1,756,650</td> <td>\$3,141,684</td> <td>Smith</td> <td>\$524,957</td> <td>\$1,059,211</td>	Hancock	\$1,756,650	\$3,141,684	Smith	\$524,957	\$1,059,211
Holmes \$264,348 \$1,006,396 Tallahatchie \$227,760 \$727,453 Humphreys \$170,179 \$741,642 Tate \$937,164 \$2,653,439 Issaquena \$25,068 \$68,403 Tippah \$633,189 \$1,801,614 Itawamba \$714,528 \$1,931,223 Tishomingo \$646,034 \$1,469,054 Jackson \$4,873,023 \$9,341,704 Tunica \$156,864 \$202,277 Jasper \$516,578 \$1,165,785 Union \$849,547 \$1,914,808 Jefferson \$159,329 \$399,845 Walthall \$425,579 \$1,342,452 Jefferson Davis \$324,122 \$1,182,792 Warren \$1,657,430 \$3,962,849 Jones \$1,864,401 \$7,909,854 Washington \$1,072,237 \$2,630,566 Kemper \$214,328 \$571,639 Wayne \$631,662 \$1,033,372 Lafayette \$1,677,396 \$2,063,975 Webster \$348,714 \$848,455 Lamar \$2,380,017 \$5,116,181	Harrison	\$6,037,091	\$10,091,808	Stone	\$537,618	\$1,375,671
Humphreys \$170,179 \$741,642 Tate \$937,164 \$2,653,439 Issaquena \$25,068 \$68,403 Tippah \$633,189 \$1,801,614 Itawamba \$714,528 \$1,931,223 Tishomingo \$646,034 \$1,469,054 Jackson \$4,873,023 \$9,341,704 Tunica \$156,664 \$202,277 Jasper \$516,578 \$1,165,785 Union \$849,547 \$1,914,808 Jefferson \$159,329 \$399,845 Walthall \$425,579 \$1,342,452 Jefferson Davis \$324,122 \$1,182,792 Warren \$1,657,430 \$3,962,849 Jones \$1,864,401 \$7,909,854 Washington \$1,072,237 \$2,630,566 Kemper \$214,328 \$571,639 Wayne \$631,662 \$1,033,372 Lafayette \$1,677,396 \$2,063,975 Webster \$348,714 \$848,455 Lamar \$2,380,017 \$5,116,181 Wilkinson \$191,862 \$523,162 Lauderdale \$2,451,407 \$4,781,551 <td>Hinds</td> <td>\$7,458,468</td> <td>\$12,065,207</td> <td>Sunflower</td> <td>\$516,948</td> <td>\$1,261,006</td>	Hinds	\$7,458,468	\$12,065,207	Sunflower	\$516,948	\$1,261,006
Issaquena \$25,068 \$68,403 Tippah \$633,189 \$1,801,614 Itawamba \$714,528 \$1,931,223 Tishomingo \$646,034 \$1,469,054 Jackson \$4,873,023 \$9,341,704 Tunica \$156,864 \$202,277 Jasper \$516,578 \$1,165,785 Union \$849,547 \$1,914,808 Jefferson \$159,329 \$399,845 Walthall \$425,579 \$1,342,452 Jefferson Davis \$324,122 \$1,182,792 Warren \$1,657,430 \$3,962,849 Jones \$1,864,401 \$7,909,854 Washington \$1,072,237 \$2,630,566 Kemper \$214,328 \$571,639 Wayne \$631,662 \$1,033,372 Lafayette \$1,677,396 \$2,063,975 Webster \$348,714 \$848,455 Lamar \$2,380,017 \$5,116,181 Wilkinson \$191,862 \$523,162 Lauderdale \$2,451,407 \$4,781,551 Winston \$528,390 \$1,338,223 Leake \$578,238 \$1,296,855 <td>Holmes</td> <td>\$264,348</td> <td>\$1,006,396</td> <td>Tallahatchie</td> <td>\$227,760</td> <td>\$727,453</td>	Holmes	\$264,348	\$1,006,396	Tallahatchie	\$227,760	\$727,453
Itawamba \$714,528 \$1,931,223 Tishomingo \$646,034 \$1,469,054 Jackson \$4,873,023 \$9,341,704 Tunica \$156,864 \$202,277 Jasper \$516,578 \$1,165,785 Union \$849,547 \$1,914,808 Jefferson \$159,329 \$399,845 Walthall \$425,579 \$1,342,452 Jefferson Davis \$324,122 \$1,182,792 Warren \$1,657,430 \$3,962,849 Jones \$1,864,401 \$7,909,854 Washington \$1,072,237 \$2,630,566 Kemper \$214,328 \$571,639 Wayne \$631,662 \$1,033,372 Lafayette \$1,677,396 \$2,063,975 Webster \$348,714 \$848,455 Lamar \$2,380,017 \$5,116,181 Wilkinson \$191,862 \$523,162 Lauderdale \$2,451,407 \$4,781,551 Winston \$528,390 \$1,338,223 Lawrence \$428,339 \$1,077,890 Yalobusha \$324,690 \$1,528,940 Lee \$3,279,840 \$5,029,	Humphreys	\$170,179	\$741,642	Tate	\$937,164	\$2,653,439
Jackson \$4,873,023 \$9,341,704 Tunica \$156,864 \$202,277 Jasper \$516,578 \$1,165,785 Union \$849,547 \$1,914,808 Jefferson \$159,329 \$399,845 Walthall \$425,579 \$1,342,452 Jefferson Davis \$324,122 \$1,182,792 Warren \$1,657,430 \$3,962,849 Jones \$1,864,401 \$7,909,854 Washington \$1,072,237 \$2,630,566 Kemper \$214,328 \$571,639 Wayne \$631,662 \$1,033,372 Lafayette \$1,677,396 \$2,063,975 Webster \$348,714 \$848,455 Lamar \$2,380,017 \$5,116,181 Wilkinson \$191,862 \$523,162 Lauderdale \$2,451,407 \$4,781,551 Winston \$528,390 \$1,338,223 Lawrence \$428,339 \$1,077,890 Yalobusha \$324,690 \$1,206,581 Leake \$578,238 \$1,296,855 Yazoo \$561,885 \$1,528,940 Lee \$3,279,840 \$5,029,887	Issaquena	\$25,068	\$68,403	Tippah	\$633,189	\$1,801,614
Jasper \$516,578 \$1,165,785 Union \$849,547 \$1,914,808 Jefferson \$159,329 \$399,845 Walthall \$425,579 \$1,342,452 Jefferson Davis \$324,122 \$1,182,792 Warren \$1,657,430 \$3,962,849 Jones \$1,864,401 \$7,909,854 Washington \$1,072,237 \$2,630,566 Kemper \$214,328 \$571,639 Wayne \$631,662 \$1,033,372 Lafayette \$1,677,396 \$2,063,975 Webster \$348,714 \$848,455 Lamar \$2,380,017 \$5,116,181 Wilkinson \$191,862 \$523,162 Lauderdale \$2,451,407 \$4,781,551 Winston \$528,390 \$1,338,223 Lawrence \$428,339 \$1,077,890 Yalobusha \$324,690 \$1,206,581 Leake \$578,238 \$1,296,855 Yazoo \$561,885 \$1,528,940 Lee \$3,279,840 \$5,029,887 \$1,510,154 Total \$96,033,679 \$186,091,710	Itawamba	\$714,528	\$1,931,223	Tishomingo	\$646,034	\$1,469,054
Jefferson \$159,329 \$399,845 Walthall \$425,579 \$1,342,452 Jefferson Davis \$324,122 \$1,182,792 Warren \$1,657,430 \$3,962,849 Jones \$1,864,401 \$7,909,854 Washington \$1,072,237 \$2,630,566 Kemper \$214,328 \$571,639 Wayne \$631,662 \$1,033,372 Lafayette \$1,677,396 \$2,063,975 Webster \$348,714 \$848,455 Lamar \$2,380,017 \$5,116,181 Wilkinson \$191,862 \$523,162 Lauderdale \$2,451,407 \$4,781,551 Winston \$528,390 \$1,338,223 Lawrence \$428,339 \$1,077,890 Yalobusha \$324,690 \$1,206,581 Leake \$578,238 \$1,296,855 Yazoo \$561,885 \$1,528,940 Lee \$3,279,840 \$5,029,887 Total \$96,033,679 \$186,091,710	Jackson	\$4,873,023	\$9,341,704	Tunica	\$156,864	\$202,277
Jefferson Davis \$324,122 \$1,182,792 Warren \$1,657,430 \$3,962,849 Jones \$1,864,401 \$7,909,854 Washington \$1,072,237 \$2,630,566 Kemper \$214,328 \$571,639 Wayne \$631,662 \$1,033,372 Lafayette \$1,677,396 \$2,063,975 Webster \$348,714 \$848,455 Lamar \$2,380,017 \$5,116,181 Wilkinson \$191,862 \$523,162 Lauderdale \$2,451,407 \$4,781,551 Winston \$528,390 \$1,338,223 Lawrence \$428,339 \$1,077,890 Yalobusha \$324,690 \$1,206,581 Leake \$578,238 \$1,296,855 Yazoo \$561,885 \$1,528,940 Lee \$3,279,840 \$5,029,887 Total \$96,033,679 \$186,091,710	Jasper	\$516,578	\$1,165,785	Union	\$849,547	\$1,914,808
Jones\$1,864,401\$7,909,854Washington\$1,072,237\$2,630,566Kemper\$214,328\$571,639Wayne\$631,662\$1,033,372Lafayette\$1,677,396\$2,063,975Webster\$348,714\$848,455Lamar\$2,380,017\$5,116,181Wilkinson\$191,862\$523,162Lauderdale\$2,451,407\$4,781,551Winston\$528,390\$1,338,223Lawrence\$428,339\$1,077,890Yalobusha\$324,690\$1,206,581Leake\$578,238\$1,296,855Yazoo\$561,885\$1,528,940Lee\$3,279,840\$5,029,887Leflore\$657,048\$1,510,154Total\$96,033,679\$186,091,710	Jefferson	\$159,329	\$399,845	Walthall	\$425,579	\$1,342,452
Kemper\$214,328\$571,639Wayne\$631,662\$1,033,372Lafayette\$1,677,396\$2,063,975Webster\$348,714\$848,455Lamar\$2,380,017\$5,116,181Wilkinson\$191,862\$523,162Lauderdale\$2,451,407\$4,781,551Winston\$528,390\$1,338,223Lawrence\$428,339\$1,077,890Yalobusha\$324,690\$1,206,581Leake\$578,238\$1,296,855Yazoo\$561,885\$1,528,940Lee\$3,279,840\$5,029,887Leflore\$657,048\$1,510,154Total\$96,033,679\$186,091,710	Jefferson Davis	\$324,122	\$1,182,792	Warren	\$1,657,430	\$3,962,849
Lafayette \$1,677,396 \$2,063,975 Webster \$348,714 \$848,455 Lamar \$2,380,017 \$5,116,181 Wilkinson \$191,862 \$523,162 Lauderdale \$2,451,407 \$4,781,551 Winston \$528,390 \$1,338,223 Lawrence \$428,339 \$1,077,890 Yalobusha \$324,690 \$1,206,581 Leake \$578,238 \$1,296,855 Yazoo \$561,885 \$1,528,940 Lee \$3,279,840 \$5,029,887 Total \$96,033,679 \$186,091,710	Jones	\$1,864,401	\$7,909,854	Washington	\$1,072,237	\$2,630,566
Lamar \$2,380,017 \$5,116,181 Wilkinson \$191,862 \$523,162 Lauderdale \$2,451,407 \$4,781,551 Winston \$528,390 \$1,338,223 Lawrence \$428,339 \$1,077,890 Yalobusha \$324,690 \$1,206,581 Leake \$578,238 \$1,296,855 Yazoo \$561,885 \$1,528,940 Lee \$3,279,840 \$5,029,887 Total \$96,033,679 \$186,091,710	Kemper	\$214,328	\$571,639	Wayne	\$631,662	\$1,033,372
Lauderdale \$2,451,407 \$4,781,551 Winston \$528,390 \$1,338,223 Lawrence \$428,339 \$1,077,890 Yalobusha \$324,690 \$1,206,581 Leake \$578,238 \$1,296,855 Yazoo \$561,885 \$1,528,940 Lee \$3,279,840 \$5,029,887 Total \$96,033,679 \$186,091,710	Lafayette	\$1,677,396	\$2,063,975	Webster	\$348,714	\$848,455
Lawrence \$428,339 \$1,077,890 Yalobusha \$324,690 \$1,206,581 Leake \$578,238 \$1,296,855 Yazoo \$561,885 \$1,528,940 Lee \$3,279,840 \$5,029,887 Total \$96,033,679 \$186,091,710	Lamar	\$2,380,017	\$5,116,181	Wilkinson	\$191,862	\$523,162
Leake \$578,238 \$1,296,855 Yazoo \$561,885 \$1,528,940 Lee \$3,279,840 \$5,029,887 Total \$96,033,679 \$186,091,710	Lauderdale	\$2,451,407	\$4,781,551	Winston	\$528,390	\$1,338,223
Lee \$3,279,840 \$5,029,887 Leflore \$657,048 \$1,510,154 Total \$96,033,679 \$186,091,710	Lawrence	\$428,339	\$1,077,890	Yalobusha	\$324,690	\$1,206,581
Leflore \$657,048 \$1,510,154 Total \$96,033,679 \$186,091,710	Leake	\$578,238	\$1,296,855	Yazoo	\$561,885	\$1,528,940
	Lee	\$3,279,840	\$5,029,887			
				Total	\$96,033,679	\$186,091,710

Homestead Exemption Actual Tax Loss Municipalities: \$30,573,416

Municipality	Amount	Municipality	Amount	Municipality	Amount	Municipality	Amount
Abbeville	\$2,081	Duncan	\$6,900	Macon	\$89,609	Roxie	\$5,240
					. ,	Ruleville	
Aberdeen Ackerman	\$213,206 \$49,528	Durant Ecru	\$48,158 \$12,206	Madison	\$406,362 \$42,729	Sallis	\$88,275 \$974
	\$49,526 \$792	Eden	\$13,306 \$0	Magee	\$38,583	Saltillo	\$66,815
Alligator Amory	\$792 \$218,985	Edwards	\$18,544	Magnolia Mantachie	\$30,363 \$0	Sandersville	\$11,630
Anguilla	\$20,248	Ellisville	\$74,033	Mantee	\$0 \$0	Sardis	\$44,903
Arcola	\$8,085	Enterprise	\$18,545	Marietta	\$2,899	Satartia	\$44,703
Artesia	\$4,170	Ethel	\$5,971	Marion	\$17,077	Schlater	\$0 \$0
Ashland	\$9,361	Eupora	\$35,155	Marks	\$49,532	Scooba	\$7,014
Baldwyn (Lee Cnty)	\$35,243	Falcon	\$832	Mathiston (Choctaw Cnty)	\$1,184	Sebastapol	\$2,009
Baldwyn (Prentiss Cnty)	\$35,368	Falkner	\$0 \$0	Mathiston (Webster Cnty)	\$8,785	Seminary	\$3,378
Bassfield	\$1,658	Farmington	\$55,640	Mayersville	\$7,256	Senatobia	\$104,304
Batesville	\$136,737	Fayette	\$40,041	Mccomb	\$245,432	Shannon	\$20,382
Bay Springs	\$30,478	Flora	\$28,305	Mccool	\$982	Shaw (Bolivar Cnty)	\$61,910
Bay St Louis	\$169,443	Florence	\$41,875	Mclain	\$7,859	Shaw (Sunflower Cnty)	\$1,193
Beaumont	\$16,310	Flowood	\$63,417	Meadville	\$8,745	Shelby	\$59,758
Beauregard	\$1,189	Forest	\$29,200	Mendenhall	\$47,528	Sherman (Lee Cnty)	\$0
Belmont	\$30,333	Friars Point	\$28,794	Meridian	\$951,113	Sherman (Pontotoc Cnty)	\$7,498
Belzoni	\$112,171	Fulton	\$69,731	Merigold	\$27,661	Sherman (Union Cnty)	\$2,980
Benoit	\$7,016	Gattman	\$683	Metcalfe	\$11,588	Shubuta	\$12,844
Bentonia	\$3,151	Gautier	\$381,654	Mize	\$4,860	Shugulak	\$15,579
Beulah	\$6,228	Georgetown	\$6,140	Monticello	\$58,751	Sidon	\$13,377
Big Creek	\$1,605	Glen	\$0	Montrose	\$827	Silver Creek	\$3,106
Biloxi	\$682,530	Glendora	\$1,659	Moorehead	\$59,121	Silver City	\$2,261
Blue Mountain	\$6,964	Gloster	\$22,703	Morgan City	\$0	Slate Springs	\$1,050
Blue Springs	\$2,001	Golden	\$2,639	Morton	\$47,955	Sledge	\$12,811
Bolton	\$8,443	Goodman	\$7,609	Moss Point	\$558,080	Smithville	\$19,936
Booneville	\$196,110	Greenville	\$875,796	Mound Bayou	\$46,027	Snow Lake Shores	\$7,903
Boyle	\$7,623	Greenwood	\$340,178	Mt. Olive	\$17,986	Soso	\$0
Brandon	\$477,141	Grenada	\$476,761	Myrtle	\$9,657	Southaven	\$1,174,156
Braxton	\$1,206	Gulfport	\$1,253,516	N Carrollton	\$9,096	Starkville	\$202,055
Brookhaven	\$274,270	Gunnison	\$9,680	Natchez	\$419,716	State line (Greene Cnty)	\$3,178
Brooksville	\$38,404	Guntown	\$22,552	Nettleton (Lee Cnty)	\$22,689	State line (Wayne Cnty)	\$3,050
Bruce	\$27,555	Hatley	\$11,592	Nettleton (Monroe Cnty)	\$22,045	Stonewall	\$31,832
Bude	\$15,211	Hattiesburg (Forrest Cnty)	\$793,487	New Albany	\$34,498	Sturgis	\$8,115
Burnsville	\$10,623	Hattiesburg (Lamar Cnty)	\$73,489	New Augusta	\$11,383	Summit	\$41,025
Byhalia	\$17,117	Hazlehurst	\$86,009	New Hebron	\$8,054	Sumner	\$18,773
Byram	\$169,058	Heidelberg	\$8,035	Newton	\$69,415	Sumrall	\$26,859
Caledonia	\$3,491	Hernando	\$319,931	Noxapater	\$8,064	Sunflower	\$26,086
Calhoun City	\$43,461	Hickory	\$3,789	Oakland	\$7,674	Sylvarena	\$0
Canton	\$253,755	Hickory Flat	\$4,713	Ocean Springs	\$303,009	Taylor	\$2,389
Carrollton	\$10,060	Hollandale	\$79,937	Okolona	\$73,968	Taylorsville	\$36,935
Carthage	\$55,857	Holly Springs	\$147,163	Olive Branch	\$816,575	Tchula	\$18,622
Cary	\$7,042	Horn Lake	\$438,310	Osyka	\$10,493	Terry	\$13,169
Centreville (Amite Cnty)	\$2,725	Houlka	\$9,242	Oxford	\$193,654	Thaxton	\$0
Centreville (Wilkinson Cnty)	\$23,900	Houston	\$77,439	Pace	\$12,931	Tishomingo	\$6,722
Charleston	\$84,233	Indianola	\$216,752	Pachuta	\$6,402	Toccopola	\$0
Chunky	\$3,355	Inverness	\$38,542	Paden	\$815	Tremont	\$0
Clarksdale	\$510,101	Isola	\$22,332	Pascagoula	\$487,370	Tunica	\$17,011
Cleveland	\$268,143	Itta Bena	\$38,215	Pass Christian	\$211,690	Tupelo	\$785,555
Clinton	\$665,323	luka	\$39,199	Paulding	\$0	Tutwiler	\$17,835
Coahoma	\$3,099	Jackson (Hinds Cnty)	\$3,649,093	Pearl	\$399,379	Tylertown	\$65,767
Coffeeville	\$26,864	Jackson (Madison Cnty)	\$518	Pelahatchie	\$18,247	Union (Neshoba Cnty)	\$8,318
Coldwater	\$29,481	Jonestown	\$30,531	Petal	\$293,365	Union (Newton Cnty)	\$29,860
Collins	\$17,894	Jumpertown	\$4,408	Philidelphia	\$80,659	Union (Pontotoc Cnty)	\$0
Columbia	\$82,523	Kilmichael	\$27,726	Picayune	\$285,333	Utica	\$7,437
Columbus	\$538,531	Kosciusko	\$143,850	Pickens	\$16,720	Vaiden	\$16,615
Como	\$30,754	Kossuth	\$0	Pittsboro	\$1,904	Vardaman	\$22,235
Corinth	\$314,557	Lake	\$543	Plantersville	\$22,226	Verona	\$38,416
Courtland	\$2,430	Lake	\$2,591	Polkville	\$0	Vicksburg	\$409,204
Crawford	\$6,502	Lambert	\$53,658	Pontotoc	\$0	Walls	\$9,199
Crenshaw (Panola Cnty)	\$10,270	Laurel	\$355,605	Pope	\$1,478	Walnut	\$3,173
Crenshaw (Quitman Cnty)	\$2,102	Leakesville	\$16,088	Poplarville	\$72,434	Walnut Grove	\$2,748
Crosby (Amite Cnty)	\$2,857	Learned	\$1,334	Port Gibson	\$31,946	Walthall	\$818
Crosby (Wilkinson Cnty)	\$3,880	Leland	\$90,594	Potts Camp	\$13,516	Water Valley	\$78,550
Crowder (Panola Cnty)	\$4,932	Lena	\$1,118	Prentiss	\$40,075	Waveland	\$153,120
Crowder (Quitman Cnty)	\$8,473	Lexington	\$50,369	Puckett	\$0	Waynesboro	\$77,072
Cruger	\$4,787	Liberty	\$13,171	Purvis	\$54,964	Webb	\$13,219
Crystal Springs	\$117,839	Long Beach	\$527,528	Quitman	\$63,081	Weir	\$5,573
D Lo	\$4,361	Louin	\$1,225	Raleigh	\$16,675	Wesson (Copiah Cnty)	\$26,182
Decatur	\$30,713	Louise	\$7,232	Raymond	\$16,321	Wesson (Lincoln Cnty)	\$770
Dekalb	\$19,460	Louisville	\$90,211	Renova	\$15,258	West	\$4,090
Derma	\$16,335	Lucedale	\$28,880	Richland	\$59,809	West Point	\$265,329
Diamondhead	\$367,260	Lula	\$3,996	Richton	\$26,999	Wiggins	\$42,873
D'Iberville	\$138,505	Lumberton (Lamar Cnty)	\$48,117	Ridgeland	\$173,016	Winona	\$140,383
Doddsville	\$4,638	Lumberton (Pearl River Cnty)	\$0	Rienzi	\$13,076	Winstonville	\$13,941
Drew	\$52,450	Lyon	\$13,532	Ripley	\$32,198	Woodland	\$0
Duck Hill	\$28,041	Maben (Oktibbeha Cnty)	\$10,768	Rolling Fork	\$69,526	Woodville	\$18,069
Dumas	\$0	Maben (Webster Cnty)	\$4,614	Rosedale	\$69,114	Yazoo	\$324,175

Tennessee Valley Authority Payments to Counties and Municipalities

County		Municipality		Municipality	
Alcorn	\$189,848	Abbeville	\$2,090	Maben	\$3,194
Attalla	\$11,583	Aberdeen	\$86,943	Macon	\$15,882
Benton	\$0	Ackerman	\$6,452	Mantachie	\$5,746
Calhoun	\$36,513	Algoma	\$3,207	Mantee	\$709
Chickasaw	\$48,139	Amory	\$69,619	Marietta	\$2,776
Choctaw	\$46,911	Artesia	\$1,566	Mathiston	\$3,100
Clay	\$62,271	Ashland	\$7,136	Myrtle	\$2,300
Desoto	\$0	Baldwyn	\$26,043	Nettleton	\$9,806
Grenada	\$356,343	Batesville	\$124,432	New Albany	\$60,950
Itawamba	\$78,304	Belmont	\$13,545	Noxapater	\$2,794
Kemper	\$59,085	Big Creek	\$554	Oakland	\$218
Lafayette	\$207,523	Blue Mountain	\$4,969	Okolona	\$14,905
Leake	\$99,201	Blue Springs	\$2,056	Olive Branch	\$323,450
Lee	\$222,354	Booneville	\$81,821	Oxford	\$144,219
Lowndes	\$1,521,156	Brooksville	\$3,390	Paden	\$436
Marshall	\$114,369	Bruce	\$26,222	Philadelphia	\$81,501
Monroe	\$598,875	Burnsville	\$0	Pittsboro	\$1,092
Neshoba	\$126,248	Byhalia	\$17,886	Plantersville	\$4,469
Newton	\$23,670	Caledonia	\$6,322	Pontotoc	\$51,247
Noxubee	\$59,027	Calhoun City	\$9,602	Potts Camp	\$3,378
Oktibbeha	\$92,160	Carthage	\$1,241	Rienzi	\$1,393
Panola	\$81,008	Coffeeville	\$4,627	Ripley	\$37,556
Pontotoc	\$88,732	Columbus	\$198,513	Saltillo	\$27,967
Prentiss	\$54,007	Corinth	\$103,058	Scooba	\$4,732
Quitman	\$1,584	Crawford	\$1,196	Sebastopol	\$3,007
Rankin	\$81,021	Crowder	\$2,323	Shannon	\$9,084
Scott	\$54,603	Dekalb	\$7,752	Sherman	\$3,606
Tallahatchie	\$20,111	Derma	\$2,966	Shuqualak	\$1,581
Tate	\$32,993	Dumas	\$1,555	Slate Springs	\$503
Tippah	\$85,847	Ecru	\$15,320	Smithville	\$3,562
Tishomingo	\$1,299,278	Eupora	\$18,061	Snow Lake Shores	\$1,305
Tunica	\$134	Falkner	\$8,159	Southaven	\$7,442
Union	\$125,298	Farmington	\$1,553	Starkville	\$203,617
Webster	\$27,921	Flowood	\$3,840	Sturgis	\$1,161
Winston	\$48,053	Forest	\$4,021	Taylor	\$1,418
Yalobusha	\$42,874	French Camp	\$1,564	Thaxton	\$2,306
	¥ :=,•: ·	Fulton	\$52,144	Tishomingo	\$2,346
Total	\$5,997,047	Gattman	\$413	Toccopola	\$719
	4 0,777,0	Glenn	\$1,711	Tremont	\$2,214
		Golden	\$2,143	Tupelo	\$410,086
		Grenada	\$5,668	Union	\$276
		Guntown	\$10,583	Vardaman	\$7,201
		Hatley	\$2,213	Verona	\$11,062
		Hickory Flat	\$2,883	Walnut	\$4,334
		Holly Springs	\$60,831	Walnut Grove	\$6,652
		Houlka	\$3,975	Walthall	\$664
		Houston	\$3,975	Water Valley	\$31,101
		luka	\$23,703	Weir	\$1,331
		Jumpertown	\$23,703 \$1,878	West Point	\$56,789
		Kosciusko	\$1,678 \$248	Woodland	\$36,789 \$786
		Kossuth	\$246 \$1,776	***************************************	2/00
		Lake	\$1,776 \$46		
		Lake Louisville	\$46 \$43,243	Total	\$2,694,289
		Louisville	\$ 4 3,2 4 3	ıvlal	32,07 4 ,269

Note: Beginning in fiscal year 2016 the Department of Revenue remits an annual payment in December from TVA collections instead of prior fiscal years bi-annual payments in June and December. The amounts reported are the total amounts transferred and paid in December of fiscal year 2016 and is the second payment of proceeds from TVA's 2016 fiscal year. The first payment was made in June of fiscal year 2015.

Tennessee Valley Authority Payments to School Districts

Alcorn CSD	\$62,231	Aberdeen SSD	\$60,273
Attalla CSD	\$1,311	Amory SSD	\$72,172
Benton CSD	\$3,775	Baldwyn SSD	\$11,359
Calhoun CSD	\$28,217	Booneville SSD	\$11,339
Chickasaw CSD	\$6,113	Coffeeville SPD	\$8,985
Choctaw CSD	\$19,814	Columbus SSD	\$285,187
Clay CSD	\$19,814	Corinth SSD	\$40,451
Desoto CSD	\$110,297	Forest SSD	\$5,530
Itawamba CSD	\$46,162	Grenada SSD	\$120,670
Kemper CSD	\$23,856	Holly Springs SSD	\$120,670
Lafayette CSD	\$48,141	Houston SSD	\$20,914
Leake CSD	\$34,925	Kosciusko SSD	\$2,633
Lee CSD	\$109,407	Louisville SSD	\$2,633
Lowndes CSD	\$300,048	Nettleton Line SPD	
Marshall CSD		New Albany SSD	\$36,349
Monroe CSD	\$44,574	Newton SPD	\$29,083
Neshoba CSD	\$98,324	Okolona SSD	\$2,509 \$9,755
Newton CSD	\$46,918 \$4,155	Oxford SSD	
Noxubee CSD	. ,	Panola North SPD	\$70,275 \$10,576
Oktibbeha CSD	\$26,709 \$17,569	Panola South SPD	\$19,576 \$40,116
Pontotoc CSD		Pearl SSD	\$49,116 \$4,862
Prentiss CSD	\$33,161		
Quitman CSD	\$31,496 \$1,090	Philadelphia SSD Pontotoc SSD	\$16,658
Rankin CSD		Senatobia SSD	\$21,272
Scott CSD	\$23,425 \$15,019	Starkville SSD	\$4,397
Tate CSD	\$6,601	Tallahatchie East SPD	\$82,710 \$4,071
	\$447,562	Tallahatchie West SPD	\$2,633
Tishomingo CSD Tunica CSD	\$447,562 \$45		
Union CSD	\$35,099	Tippah North SPD Tippah South SPD	\$15,023 \$31,093
		• •	•
Webster CSD	\$16,185 \$0	Tupelo SSD Union SPD	\$108,680
Winston	\$0 \$0		\$7,169
Yalobusha	ŞU	Water Valley SPD	\$17,288
		West Point SSD	\$78,335
Total	\$1,642,229	Total	\$1,306,456

CSD - County School District

Note: Beginning in fiscal year 2016 the Department of Revenue remits an annual payment in December from TVA collections instead of prior fiscal years bi-annual payments in June and December. The amounts reported are the total amounts transferred and paid in December of fiscal year 2016 and is the second payment of proceeds from TVA's 2016 fiscal year. The first payment was made in June of fiscal year 2015.

SSD - Separate School District

SPD- Special School District

Rail Car In Lieu Distributions to Counties

County	Distribution	County	Distribution
Adams	\$39,256	Leflore	\$155,953
Alcorn	\$160,024	Lincoln	\$160,492
Amite	\$0	Lowndes	\$236,822
Attala	\$0	Madison	\$137,308
Benton	\$67,368	Marion	\$62,439
Bolivar	\$0	Marshall	\$178,863
Calhoun	\$0	Monroe	\$241,108
Carroll	\$70,096	Montgomery	\$95,130
Chickasaw	\$33,782	Neshoba	\$83,441
Choctaw	\$40,854	Newton	\$125,191
Claiborne	\$0	Noxubee	\$57,179
Clarke	\$107,579	Oktibbeha	\$61,251
Clay	\$85,857	Panola	\$76,798
Coahoma	\$89,032	Pearl River	\$97,877
Copiah	\$68,830	Perry	\$44,185
Covington	\$56,731	Pike	\$114,573
Desoto	\$103,702	Pontotoc	\$4,968
Forrest	\$185,195	Prentiss	\$38,555
Franklin	\$79,525	Quitman	\$67,661
George	\$92,597	Rankin	\$178,006
Greene	\$21,586	Scott	\$68,440
Grenada	\$64,134	Sharkey	\$0
Hancock	\$76,603	Simpson	\$71,752
Harrison	\$171,265	Smith	\$27,918
Hinds	\$263,590	Stone	\$36,178
Holmes	\$128,405	Sunflower	\$51,140
Humphreys	\$0	Tallahatchie	\$95,715
Issaquena	\$0	Tate	\$38,243
Itawamba	\$24,742	Tippah	\$35,925
Jackson	\$203,586	Tishomingo	\$125,132
Jasper	\$67,972	Tunica	\$36,977
Jefferson	\$0	Union	\$80,129
Jeff Davis	\$2,007	Walthall	\$0
Jones	\$106,858	Warren	\$137,484
Kemper	\$58,524	Washington	\$74,849
Lafayette	\$48,939	Wayne	\$30,197
Lamar	\$56,186	Webster	\$49,854
Lauderdale	\$315,100	Wilkinson	\$0
Lawrence	\$84,746	Winston	\$59,848
Leake	\$0	Yalobusha	\$46,854
Lee	\$141,049	Yazoo	\$113,774

Total County Disbursements \$6,513,927 3% Administration Fee \$201,799 Total Collections \$6,715,726

Grand Gulf Nuclear In Lieu Disbursements

County	Amount		Municipality	Amount	Municipality	Amount
Adams	\$60,088		Alligator	\$1,137	Lula	\$1,826
Amite	\$42,316		•	\$4,616		\$1,020
			Anguilla		Lyon	
Attala	\$62,414		Arcola	\$3,160	Madison	\$250,678
Bolivar	\$98,514		Beauregard	\$1,914	Magee	\$43,066
Calhoun	\$93		Belzoni	\$20,177	Magnolia	\$65,942
Carroll	\$7,209		Benoit	\$3,114	Marks	\$13,458
Choctaw	\$807		Bentonia	\$2,524	McComb	\$157,750
Claiborne	\$7,858,925		Beulah	\$1,784	McCool	\$820
Coahoma	\$23,228		Bolton	\$5,554	Meadville	\$8,469
Copiah	\$122,569		Boyle	\$4,866	Mendenhall	\$26,369
Covington	\$1,477		Brandon	\$156,463	Merigold	\$4,708
Desoto	\$241,006		Braxton	\$1,074	Metcalfe	\$895
Franklin	\$16,041		Brookhaven	\$173,189	Mize	\$3,321
Grenada	\$88,709		Bude	\$13,884	Monticello	\$17,394
Hinds	\$271,322		Byram	\$76,272	Moorhead	\$15,147
Holmes	\$29,969		Canton	\$52,413	Morgan City	\$1,032
Humphreys	\$23,073		Carrollton	\$2,378	Morton	\$57,867
Issaquena	\$15,766		Carthage	\$44,722	Mound Bayou	\$10,640
Jefferson Davis	\$393		Cary	\$3,192	Mt. Olive	\$7,661
Jefferson	\$7,134		Centreville	\$16,796	Natchez	\$193,448
Lawrence	\$5,378		Charleston	\$22,059	New Hebron	\$4,030
Leake	\$9,707		Clarksdale	\$14,836	North Carrollton	\$4,750
Leflore	\$18,103		Cleveland	\$125,300	Oakland	\$3,014
Lincoln	\$140,710		Clinton	\$184,954	Osyka	\$4,670
Madison	\$595,624		Coahoma	\$1,726	Pace	\$2,414
Montgomery	\$14,741		Coldwater	\$13,652	Pearl	\$202,334
Panola	\$50,055		Como	\$9,515	Pelahatchie	\$27,586
Pike	\$169,173		Courtland	\$2,939	Pickens	\$23,114
Quitman	\$25,916		Crenshaw	\$5,857	Pope	\$2,373
Rankin	\$405,871		Crosby	\$2,070	Port Gibson	\$177,406
Scott	\$5,758		Cruger	\$2,063	Prentiss	\$15,520
Sharkey	\$5,738 \$6,124		Crystal Springs	\$45,554	Raleigh	\$13,320 \$12,495
•	\$6,124 \$43,676		D'Lo	\$3,155	_	
Simpson Smith	\$43,676 \$5,689		Doddsville	\$3,133 \$906	Raymond	\$17,429 \$3,236
					Renova	
Sunflower	\$61,945		Drew	\$12,067	Richland	\$122,580
Tallahatchie	\$32,700		Duck Hill	\$4,095	Ridgeland	\$353,933
Tate	\$98,814		Duncan	\$2,761	Rolling Fork	\$21,161
Tunica	\$240,415		Durant	\$2,046	Rosedale	\$12,242
Walthall	\$10,714		Eden	\$665	Roxie	\$2,665
Warren	\$239,935		Edwards	\$4,901	Ruleville	\$23,509
Washington	\$69,871		Ethel	\$2,513	Sallis	\$2,222
Webster	\$3,268		Falcon	\$655	Sardis	\$15,745
Wilkinson	\$25,839		Fayette	\$15,185	Schlater	\$2,010
Yalobusha	\$5,095		Flora	\$15,187	Senatobia	\$112,463
Yazoo	\$17,376		Florence	\$23,415	Shaw	\$10,123
			Flowood	\$419,790	Shelby	\$13,594
Total Counties	\$11,273,549		Friars Point	\$7,953	Sidon	\$2,185
			Georgetown	\$2,610	Silver City	\$1,733
			Glendora	\$1,186	Silver Creek	\$1,743
			Gloster	\$13,065	Sledge	\$3,376
			Goodman	\$9,369	Southaven	\$530,225
			Greenville	\$351,244	Summit	\$19,515
			Greenwood	\$2,847	Sumner	\$3,365
			Grenada	\$166,305	Sunflower	\$4,300
			Gunnison	\$3,309	Tchula	\$11,550
			Hazlehurst	\$58,084	Terry	\$8,205
			Hernando	\$119,930	Tunica	\$14,993
			Hollandale	\$12,169	Tutwiler	\$6,126
			Horn Lake	\$174,881	Tylertown	\$20,657
			Indianola	\$86,405	Utica	\$4,573
Total Payments To Coun	ities	\$11,273,549	Inverness	\$6,743	Vaiden	\$5,028
Total Payments To Muni	cinalities	\$7,526,451	Isola	\$4,114	Vicksburg	\$501,470
-	-		Jackson	\$1,607,009	Walls	\$8,245
Total Payments To Gene	eral Fund	\$1,200,000	Jonestown	\$13,773	Webb	\$4,804
Total Disbursements		\$20,000,000	Kilmichael	\$5,642	Wesson	\$17,546
. otal Bibba sellicitis		,500,000	Kosciusko	\$9,492	West	\$1,963
			Lambert	\$7,060	Winona	\$31,994
			Learned	\$773	Winstonville	\$1,661
			Leland	\$1,503	Woodville	\$15,203
			Lexington	\$19,453	Yazoo City	\$8,838
			Liberty	\$9,904	1 azoo city	J0,030
			Louise	\$1,967	Total Municipalities	\$7,526,451
Mississiani De	ent of Povonuo Annual	Poport Fiscal Variation		7.,707	. J.aamerpancies	Ţ7,520,751

Ad Valorem Assessment Calendar Year 2015

Personal Property					
			Assessed Valuation		
Species	Assessed Value	Percentage of Assessed Value	Subject Only to § 27-65-13 & School Tax	Percentage of Assessed Value	Sum of Valuations Including § 27-65-13 & School Tax
A. Automobiles	\$3,649,934,675	45.42%			
B. Mobile Homes	\$122,489,337	1.52%			
1. Furniture & Fixtures	\$821,789,861	10.23%			
2. Machinery & Equipment	\$1,695,928,194	21.10%			
3. Leased Equipment	\$202,097,858	2.51%			
4. Inventories	\$1,019,435,817	12.69%			
5. Banks	\$2,321,119	0.03%			
6. In Lieu	\$501,516,859	6.24%			
7. Miscellaneous	\$20,631,624	0.26%			
C: Total Value	\$8,036,145,344	100.00%	\$783,833,691	9.75%	\$8,819,979,035
D: Personal Property Valuation as a	Percentage of Total Assessr	ment:		29.65%	

Real Property					
Species	Assessed Value	Percentage of Assessed Value	Assessed Valuation Subject Only to § 27-65-13 & School Tax	Percentage of Assessed Value	Sum of Valuations Including § 27-65-13 & School Tax
1. Class 1 Lands	\$1,208,249,145	7.52%			
2. Class 1 Improvements	\$5,714,170,122	35.55%			
3. Cultivatable Land	\$1,016,798,811	6.33%			
4. Building & Improvements County Lands	\$1,687,667,460	10.50%			
5. Uncultivatable Land	\$513,946,410	3.20%			
6. Real Estate In Cities, Towns & Villages	\$1,592,248,199	9.91%			
7. Building & Improvements thereon	\$4,102,770,239	25.53%			
8. In Lieu (§ 27-31-104)	\$235,533,232	1.47%			
A. Total	\$16,071,383,618	100.00%	\$328,423,313	2.04%	\$16,399,806,931
B: Real Property Valuation as a Percentag	ge of Total Assessment	•		59.30%	

Public Utilitites					
Species	Assessed Value	Percentage of Assessed Value	Assessed Valuation Subject Only to § 27-65-13 & School Tax	Percentage of Assessed Value	Sum of Valuations Including § 27-65-13 & School Tax
1. Electric*	\$1,190,734,397	39.77%			
2. Oil & Gas	\$1,321,000,900	44.13%			
3. Telephone	\$285,930,000	9.55%			
4. Transportation*	\$196,098,010	6.55%			
5. Total	\$2,993,763,307	100.00%			\$2,993,763,307
6. Public Utility Valuation as a Pe	rcentage of Total Assessment:			11.059	6

Summary	
1. Total Assessment (Excluding 27-39-329 & School Taxes)	\$27,101,292,269
2. Total Assessment Subject To 27-39-329 And School Tax Only:	\$1,112,257,004
3. Grand Total Assessment (Sum Of Valuations Subject To All Taxes)	\$28,213,549,273

^{*} Includes \$0 Assessed Value Subject to In Lieu Tax Only

Assessment of Public Utilities by Class Calendar Year 2015

4	Assessment	of Public	ounties by	Class Ca	lendar rear	2013
	County	Electric	Oil & Gas	Telephone	Transportation	Total
ADAMS		\$10,007,339	\$3,268,298	\$3,322,240	\$137,129	\$16,735,006
ALCORN		\$0	\$4,962,942	\$3,708,506	\$3,656,986	\$12,328,434
AMITE		\$3,828,032	\$6,257,721	\$1,034,365	\$0	\$11,120,118
ATTALA		\$36,202,844	\$38,416,109	\$1,772,263	\$0	\$76,391,216
BENTON		\$ 0	\$3,405,642	\$986,535	\$1,057,795	\$5,449,972
BOLIVAR		\$11,910,200	\$11,097,351	\$2,479,939	\$0	\$25,487,490
CALHOUN		\$9,428	\$3,289,395	\$26	\$0	\$3,298,849
CARROLL		\$908,956	\$1,404,775	\$1,085,628	\$370,107	\$3,769,466
CHICKASAW		\$0	\$1,381,192	\$1,084,715	\$628,770	\$3,094,677
CHOCTAW		\$1,847,303	\$3,770,024	\$935,961	\$860,966	\$7,414,254
CLAIBORNE		\$6,069,821	\$13,167,760	\$1,235,091	\$0	\$20,472,672
CLARKE		\$5,675,650	\$70,151,438	\$1,670,145	\$2,574,453	\$80,071,686
CLAY		\$865	\$6,860,233	\$1,495,030	\$1,193,201	\$9,549,329
COAHOMA		\$3,382,415	\$25,348,650	\$2,392,445	\$0	\$31,123,510
COPIAH		\$4,944,018	\$44,975,848	\$2,441,220	\$6,099,603	\$58,460,689
COVINGTON		\$2,560,122	\$82,028,858	\$1,579,805	\$3,713,286	\$89,882,071
DESOTO		\$27,589,220	\$10,260,282	\$2,987,595	\$2,136,730	\$42,973,827
FORREST		\$19,281,810	\$32,423,770	\$9,450,945	\$5,183,122	\$66,339,647
FRANKLIN		\$7,390,135	\$3,891,342	\$1,681,602	\$271,247	\$13,234,326
GEORGE		\$2,672,100	\$44,910,023	\$2,889,653	\$3,401,920	\$53,873,696
GREENE		\$1,355,995	\$29,816,501	\$176,667	\$1,240,162	\$32,589,325
GRENADA		\$8,731,185	\$3,633,525	\$2,189,526	\$220,870	\$14,775,106
HANCOCK		\$9,480,810	\$22,851,852	\$5,043,437	\$2,033,197	\$39,409,296
HARRISON		\$144,092,295	\$8,773,407	\$25,478,980	\$7,020,970	\$185,365,652
HINDS		\$129,929,009	\$70,614,765	\$49,018,582	\$10,743,099	\$260,305,455
HOLMES		\$6,133,945	\$18,177,443	\$1,980,355	\$6,357,681	\$32,649,424
HUMPHREYS		\$1,721,568	\$25,381,843	\$1,002,293	\$0	\$28,105,704
ISSAQUENA		\$152,090	\$5,585,867	\$181,003	\$0	\$5,918,960
ITAWAMBA		\$0	\$5,005,117	\$111,089	\$306	\$5,116,512
JACKSON		\$265,874,000	\$76,074,288	\$10,576,813	\$5,204,369	\$357,729,470
JASPER		\$6,011,240	\$59,190,417	\$566,800	\$2,376,947	\$68,145,404
JEFFERSON		\$2,208,295	\$2,306,599	\$680,199	\$0	\$5,195,093
JEFFERSON D	AVIS	\$1,131,784	\$40,730,681	\$101,641	\$12,199	\$41,976,305
JONES		\$14,103,085	\$26,278,901	\$4,480,762	\$4,450,351	\$49,313,099
KEMPER		\$138,151,597	\$4,830,236	\$1,240,291	\$1,195,870	\$145,417,994
LAFAYETTE		\$0	\$4,109,715	\$4,282,608	\$41,499	\$8,433,822
LAMAR		\$6,975,820	\$11,865,874	\$2,893,950	\$2,767,302	\$24,502,946
LAUDERDALE		\$35,866,910	\$21,061,865	\$9,031,272	\$8,106,715	\$74,066,762
LAWRENCE		\$1,662,084	\$13,278,702	\$1,132,155	\$768,020	\$16,840,961
LEAKE		\$1,827,981	\$2,361,754	\$1,861,985	\$900	\$6,052,620
LEE		\$0	\$5,505,281	\$8,766,987	\$4,045,678	\$18,317,946
LEFLORE		\$2,932,437	\$5,882,654	\$5,541,136	\$8,728,804	\$23,085,031
LINCOLN		\$8,441,088	\$2,434,868	\$3,372,490	\$6,426,003	\$20,674,449
LOWNDES		\$0	\$15,452,176	\$6,613,910	\$5,669,911	\$27,735,997
MADISON		\$27,486,478	\$10,390,516	\$8,223,596	\$2,646,558	\$48,747,148
MARION		\$2,240,485	\$15,038,906	\$2,169,991	\$383,320	\$19,832,702
MARSHALL		\$0	\$5,976,783	\$2,282,561	\$3,564,253	\$11,823,597
MONROE		\$0	\$35,063,946	\$4,050,534	\$6,157,476	\$45,271,956
MONTGOMER'	Y	\$2,500,718	\$425,165	\$1,456,994	\$503,194	\$4,886,071
NESHOBA		\$196,585	\$259,269	\$2,214,042	\$1,659,791	\$4,329,687
NEWTON		\$4,889,075	\$316,321	\$1,623,072	\$2,505,775	\$9,334,243
NOXUBEE		\$0	\$9,774,992	\$1,029,865	\$1,177,383	\$11,982,240
OKTIBBEHA		\$0	\$3,177,062	\$4,602,857	\$1,274,889	\$9,054,808
PANOLA		\$4,624,416	\$16,547,425	\$2,973,314	\$1,597,156	\$25,742,311
PEARL RIVER		\$7,763,465	\$12,003,007	\$5,223,561	\$4,856,121	\$29,846,154
PERRY		\$2,430,620	\$36,094,522	\$1,304,134	\$1,050,484	\$40,879,760
PIKE		\$7,259,011	\$9,832,670	\$3,711,042	\$6,090,451	\$26,893,174
PONTOTOC		\$0	\$730,249	\$1,857,673	\$228,338	\$2,816,260
PRENTISS		\$0	\$238,911	\$1,777,873	\$813,647	\$2,830,431
QUITMAN		\$1,752,871	\$21,266,747	\$646,172	\$6,467,501	\$30,133,291
RANKIN		\$22,946,816	\$28,778,997	\$12,285,513	\$11,146,177	\$75,157,503
SCOTT		\$5,148,153	\$443,288	\$2,154,214	\$1,321,015	\$9,066,670
SHARKEY		\$1,809,028	\$7,135,198	\$519,111	\$0	\$9,463,337
SIMPSON		\$3,963,344	\$47,490,928	\$2,468,758	\$3,677,457	\$57,600,487
SMITH		\$1,698,208	\$27,790,265	\$711,372	\$161,234	\$30,361,079
STONE		\$4,000,915	\$1,533,617	\$2,593,794	\$760,997	\$8,889,323
SUNFLOWER		\$7,556,171	\$8,303,741	\$1,701,250	\$680,134	\$18,241,296
TALLAHATCH	IE	\$2,700,240	\$6,250,758	\$931,683	\$5,101,402	\$14,984,083
TATE		\$4,214,418	\$4,205,192	\$1,943,619	\$1,417,954	\$11,781,183
TIPPAH		\$0 \$0	\$1,792,875	\$2,063,959	\$52,429	\$3,909,263
TISHOMINGO		\$0	\$66,979	\$1,499,978	\$2,123,849	\$3,690,806
TUNICA		\$5,817,974	\$3,304,469	\$1,142,702	\$4,272,658	\$14,537,803
UNION		\$0 \$2.544.044	\$2,705,636	\$1,671,646	\$2,851,605	\$7,228,887
WALTHALL		\$3,511,041	\$18,381,762	\$1,238,837	\$0 \$2,200,454	\$23,131,640
WARREN	1	\$75,780,063	\$23,179,064	\$5,280,527	\$2,399,151	\$106,638,805
WASHINGTON	I	\$49,209,673	\$35,074,954	\$4,337,113	\$903,129	\$89,524,869
WAYNE		\$2,742,985	\$7,447,427	\$1,376,927	\$27,508	\$11,594,847
WEBSTER		\$137,939	\$703,271	\$837,200	\$349,078	\$2,027,488
WILKINSON		\$1,667,051	\$1,510,810	\$925,618	\$0 \$1,007,404	\$4,103,479
WINSTON		\$0 \$2.057.202	\$10,013,012	\$1,372,563	\$1,097,404	\$12,482,979
YALOBUSHA		\$2,057,202 \$3,565,976	\$2,654,502 \$12,621,680	\$920,344 \$2,247,351	\$146,217 \$7,936,107	\$5,778,265 \$26,371,114
YAZOO		\$3,565,976	\$12,621,680	\$2,247,351	\$7,936,107	\$26,371,114
Subject To In	Lieu Tax*	\$512,000,000			\$52,437,421	\$564,437,421
Judgett 10 III		-5.2,000,000			43E, 137,7E1	750 1,T57,TZ1
Total		\$1,702,734,397	\$1,321,000,900	\$285,930,000	\$248,535,431	\$3,558,200,728

^{*}Grand Gulf & Private Railcar Assessments

Assessment of Personal Property by Category Calendar Year 2015

County	Automobiles	Mobile Homes	Furniture & Fixtures	Machinery & Equipment	Leased Equipment	Inventories	Banks	In Lieu
Adams	\$38,209,180	\$1,333,551	\$12,957,013	\$12,350,162	\$6,125,721	\$10,282,481	\$0	\$1,815
Alcorn	\$34,491,365	\$627,290	\$7,133,994	\$11,489,353	\$1,376,517	\$18,564,721	\$0	\$0 60
Amite Attala	\$21,150,885 \$22,894,786	\$1,682,269 \$796,293	\$805,632 \$3,181,566	\$2,950,523 \$3,183,289	\$1,527,308 \$423,503	\$895,117 \$3,799,447	\$0 \$0	\$0 \$0
Benton	\$7,091,130	\$328,613	\$975,335	\$225,825	\$47,999	\$698,165	\$0	\$0
Bolivar	\$39,344,169	\$555,526	\$9,714,859	\$4,024,851	\$1,825,670	\$11,812,558	\$563,858	\$0
Calhoun Carroll	\$16,634,709 \$17,745,690	\$471,626 \$471,826	\$2,259,446 \$969,320	\$2,944,498 \$699,966	\$349,488 \$311,005	\$3,495,198 \$483,901	\$0 \$70,574	\$0 \$0
Chickasaw	\$17,745,690	\$1,051,435	\$1,679,212	\$2,585,551	\$1,087,625	\$7,234,525	\$70,574 \$0	\$0 \$0
Choctaw	\$10,950,042	\$585,317	\$466,841	\$162,128,847	\$393,990	\$5,288,866	\$0	\$0
Claiborne	\$9,747,832	\$1,068,679	\$764,056	\$1,267,436	\$344,214	\$12,154,919	\$0 60	\$0
Clarke Clay	\$23,276,417 \$22,281,526	\$1,738,593 \$1,172,082	\$683,204 \$3,283,236	\$4,408,277 \$3,152,294	\$432,979 \$557,822	\$1,566,703 \$4,630,647	\$0 \$0	\$0 \$0
Coahoma	\$27,169,891	\$470,384	\$10,080,345	\$1,677,406	\$3,887,045	\$8,257,684	\$0	\$0
Copiah	\$31,889,429	\$2,538,537	\$5,745,088	\$8,595,553	\$761,046	\$6,042,239	\$0	\$0
Covington Desoto	\$26,529,606	\$1,979,999	\$2,045,724 \$44,601,464	\$19,524,350 \$44,484,923	\$1,367,861 \$6,167	\$12,695,508 \$60,362,268	\$0 \$4	\$0 \$6,445,164
Forrest	\$242,435,138 \$72,677,382	\$876,452 \$2,804,379	\$24,310,540	\$16,947,811	\$7,247,100	\$45,025,511	\$6,999	\$6,445,164
Franklin	\$11,149,395	\$1,062,905	\$1,573,467	\$2,124,403	\$750,380	\$811,532	\$0	\$0
George	\$30,405,954	\$1,748,645	\$2,492,572	\$462,991	\$1,473,871	\$2,815,806	\$0	\$0
Greene	\$15,546,638	\$1,182,516	\$2,050,660	\$6,019,420	\$226,480	\$712,690	\$0 \$0	\$0 \$0
Grenada Hancock	\$29,068,461 \$58,421,553	\$515,138 \$1,488,398	\$4,021,521 \$15,144,587	\$12,078,502 \$36,046,964	\$2,790,775 \$2,475,811	\$6,623,992 \$8,963,491	\$0 \$0	\$0 \$0
Harrison	\$227,338,684	\$5,497,343	\$103,421,336	\$47,107,064	\$17,343,330	\$54,023,148	\$0	\$0
Hinds	\$237,683,698	\$2,829,714	\$72,128,009	\$51,475,035	\$19,659,989	\$78,282,248	\$0	\$0
Holmes	\$18,527,433 \$8,288,790	\$1,613,906 \$276,518	\$2,777,404	\$1,294,504	\$738,554	\$2,614,145	\$441	\$0 \$0
Humphreys Issaguena	\$2,291,937	\$175,622	\$1,381,160 \$19,059	\$874,396 \$593,987	\$166,973 \$94,590	\$851,427 \$5,141	\$0 \$0	\$0 \$0
Itawamba	\$26,118,942	\$666,117	\$1,916,796	\$8,032,343	\$182,442	\$3,268,927	\$343,435	\$0
Jackson	\$171,797,235	\$3,990,039	\$12,952,729	\$536,374,281	\$10,920,917	\$27,978,768	\$0	\$154,328
Jasper Jefferson	\$21,972,114	\$2,247,890	\$1,543,593	\$11,890,779	\$8,492,718	\$2,931,458	\$0 \$357 500	\$0 \$0
Jefferson Davis	\$8,110,902 \$14,044,902	\$931,570 \$1,062,710	\$278,540 \$2,659,340	\$879,970 \$400,160	\$245,340 \$190,041	\$290,650 \$803,399	\$257,500 \$0	\$0 \$405
Jones	\$87,772,727	\$6,363,368	\$12,444,910	\$24,887,840	\$3,779,770	\$30,819,960	\$10,790	\$0
Kemper	\$6,703,741	\$93,211	\$645,713	\$1,174,938	\$1,360,475	\$1,504,951	\$0	\$0
Lafayette	\$65,282,704	\$1,508,486	\$9,284,581 \$23,576,728	\$15,801,444 \$609,489	\$5,826,569	\$12,307,354	\$0 \$0	\$0 \$0
Lamar Lauderdale	\$88,252,755 \$85,272,292	\$2,947,661 \$2,944,731	\$33,102,539	\$3,228,790	\$2,639,723 \$3,517,175	\$17,972,067 \$29,295,499	\$0 \$0	\$0 \$0
Lawrence	\$18,465,033	\$963,661	\$1,290,216	\$35,834,372	\$1,280,442	\$3,210,901	\$0	\$0
Leake	\$25,716,903	\$1,130,499	\$2,721,593	\$3,343,415	\$1,547,346	\$2,454,038	\$104,707	\$0
Lee Leflore	\$113,036,870	\$2,512,324	\$24,324,566	\$35,483,174	\$9,667,002	\$52,523,296	\$103,987 \$0	\$25,536,784 \$0
Lincoln	\$31,576,946 \$53,022,466	\$462,588 \$2,784,474	\$7,659,791 \$25,414,954	\$7,891,906 \$2,565,524	\$1,334,452 \$1,514,144	\$13,760,076 \$6,878,242	\$0 \$435	\$0 \$0
Lowndes	\$76,299,904	\$2,250,834	\$16,988,835	\$199,944,043	\$5,671,809	\$50,788,043	\$0	\$265,235,315
Madison	\$216,318,747	\$1,371,229	\$61,277,300	\$41,213,740	\$4,965,250	\$44,248,680	\$0	\$43,581,880
Marion Marshall	\$31,872,942 \$31,624,439	\$2,356,015 \$1,692,291	\$4,529,260 \$4,551,611	\$2,432,205 \$7,712,643	\$948,988 \$446,192	\$5,175,803 \$4,609,087	\$0 \$0	\$0 \$19,410,586
Monroe	\$39,661,262	\$1,931,269	\$4,356,705	\$28,025,488	\$3,455,668	\$28,632,523	\$0 \$0	\$9,836,119
Montgomery	\$12,080,576	\$293,924	\$1,066,056	\$670,947	\$305,385	\$1,614,853	\$0	\$0
Neshoba	\$31,275,200	\$1,492,600	\$3,922,043	\$4,379,522	\$2,223,619	\$6,455,016	\$70	\$0
Newton Noxubee	\$24,114,285 \$7,453,885	\$1,126,527 \$748,150	\$1,742,833 \$782,668	\$4,816,483 \$2,818,451	\$671,402 \$394,165	\$4,328,414 \$2,341,913	\$0 \$2	\$781,856 \$0
Oktibbeha	\$47,657,848	\$1,895,697	\$8,452,435	\$6,032,865	\$4,331,347	\$11,305,748	\$0	\$0
Panola	\$41,746,976	\$1,148,670	\$6,705,086	\$13,061,166	\$2,825,267	\$10,947,432	\$0	\$14,235,424
Pearl River Perry	\$67,815,238 \$15,979,923	\$3,534,473 \$1,537,335	\$7,634,507 \$994,020	\$6,928,775 \$15,379,000	\$910,487 \$1,101,860	\$7,391,022 \$1,427,920	\$0 \$0	\$0 \$0
Pike	\$48,461,919	\$3,394,122	\$13,041,870	\$11,217,452	\$3,019,428	\$11,692,092	\$0 \$0	\$0 \$0
Pontotoc	\$32,813,207	\$1,663,659	\$2,084,699	\$3,184,580	\$2,715,625	\$10,779,298	\$0	\$0
Prentiss	\$6,008,763	\$149,036	\$3,189,765	\$5,762,212	\$712,275	\$12,265,211	\$0	\$0 60
Quitman Rankin	\$6,286,241 \$255,988,889	\$116,642 \$5,604,677	\$534,468 \$40,741,988	\$856,996 \$35,148,034	\$354,123 \$12,153,196	\$1,041,026 \$67,356,971	\$223,087 \$0	\$0 \$0
Scott	\$28,744,185	\$2,507,524	\$6,569,980	\$8,474,700	\$2,813,460	\$5,529,010	\$0 \$0	\$0
Sharkey	\$5,840,709	\$338,815	\$733,265	\$181,214	\$122,881	\$1,662,678	\$0	\$0
Simpson	\$32,245,033	\$2,279,138	\$6,707,047	\$23,609	\$1,024,444	\$9,430,046	\$0 \$0	\$23,297,508
Smith Stone	\$21,584,268 \$20,445,003	\$1,222,895 \$725,227	\$816,380 \$2,944,569	\$11,071,380 \$6,365,712	\$836,510 \$1,324,214	\$12,841,450 \$3,467,965	\$0 \$0	\$6,614,150 \$0
Sunflower	\$26,651,897	\$263,600	\$3,490,697	\$4,537,129	\$1,648,741	\$7,985,813	\$0 \$0	\$0
Tallahatchie	\$13,289,090	\$535,167	\$1,063,450	\$1,058,305	\$693,292	\$1,411,092	\$237,626	\$0
Tate	\$34,386,952	\$369,978	\$2,811,223	\$5,596,037	\$542,428 \$550,083	\$4,741,610	\$0 \$0	\$0 \$104
Tippah Tishomingo	\$19,683,070 \$22,137,075	\$820,817 \$392,167	\$4,053,562 \$1,947,196	\$5,351,661 \$5,780,571	\$1,106,247	\$5,339,627 \$10,683,958	\$0 \$217,042	\$10 4 \$0
Tunica	\$13,132,261	\$498,466	\$54,026,566	\$3,544,077	\$998,480	\$15,391,190	\$176,443	\$17,825,502
Union	\$29,622,925	\$1,422,103	\$4,987,433	\$3,715,849	\$1,878,914	\$9,725,861	\$0	\$59,064,271
Walthall Warren	\$18,452,395 \$62,463,332	\$1,333,091 \$1,752,009	\$2,405,844 \$30,379,919	\$554,825 \$57 983 918	\$73,955 \$5,109,362	\$1,629,940 \$23,234,733	\$0 \$0	\$0 \$9,495,648
Warren Washington	\$62,463,332 \$49,117,754	\$1,752,009 \$878,640	\$30,379,919 \$6,721,103	\$57,983,918 \$15,657,048	\$3,109,352	\$23,234,733 \$25,556,469	\$0 \$0	\$9,495,648 \$0
Wayne	\$33,519,087	\$2,557,520	\$1,817,166	\$9,336,555	\$833,182	\$5,550,554	\$4,119	\$0
Webster	\$12,870,158	\$465,203	\$1,404,828	\$836,332	\$334,818	\$1,317,965	\$0	\$0
Wilkinson Winston	\$11,163,978 \$24,039,737	\$1,835,635 \$915,742	\$835,027 \$2,002,082	\$1,544,095 \$2,807,066	\$1,039,869 \$1,627,093	\$1,255,092 \$7,567,037	\$0 \$0	\$0 \$0
Yalobusha	\$13,664,450	\$279,227	\$596,799	\$5,022,086	\$1,627,093	\$1,724,424	\$0 \$0	\$0 \$0
Yazoo	\$27,271,483	\$1,236,338	\$6,396,337	\$7,784,817	\$2,785,883	\$5,994,587	\$0	\$0
Total	\$3,649,934,675	\$122,489,337	\$821,789,861	\$1,695,928,194	\$202,097,858	\$1,019,435,817	\$2,321,119	\$501,516,859

Assessment of Personal Property by Category Calendar Year 2015

Miscellaneous	Sec. §27-39-329 & School Tax	Total Assessed Value	Total True Value	Number of Parcels	Perssonal Excluding Auto & Mobile Home	Average Value Per Parcel	County
\$1,153,991	\$2,331,159	\$84,745,073	\$436,283,219	\$1,334	\$42,871,183	\$32,137	Adams
\$123,505 \$0	\$23,377,515 \$819,895	\$97,184,260 \$29,831,629	\$526,257,032 \$128,374,470	\$1,092 \$356	\$38,688,090 \$6,178,580	\$35,429 \$17,356	Alcorn Amite
\$57,296	\$1,401,870	\$35,738,050	\$161,934,040	\$662	\$10,645,101	\$16,080	Attala
\$0	\$404,382	\$9,771,449	\$41,503,518	\$193	\$1,947,324	\$10,090	Benton
\$0	\$12,758,581	\$80,600,072	\$406,186,343	\$1,400	\$27,941,796	\$19,958	Bolivar
\$142,996 \$25,439	\$2,514,644	\$28,812,605	\$136,630,815	\$586 \$376	\$9,191,626	\$15,685	Calhoun
\$25,439 \$0	\$381,989 \$1,908,259	\$21,159,710 \$31,307,944	\$81,910,467 \$156,181,620	\$276 \$862	\$2,560,205 \$12,586,913	\$9,276 \$14,602	Carroll Chickasaw
\$79,502	\$0	\$179,893,405	\$1,162,789,210	\$284	\$168,358,046	\$592,810	Choctaw
\$0	\$0	\$25,347,136	\$136,488,021	\$383	\$14,530,625	\$37,939	Claiborne
\$14,820	\$8,229,093	\$40,350,086	\$191,412,320	\$721	\$7,105,983	\$9,856	Clarke
\$186,846 \$500,299	\$145,524 \$768,471	\$35,409,977 \$52,811,525	\$161,791,104 \$256,387,388	\$658 \$978	\$11,810,845 \$24,402,779	\$17,950 \$24,952	Clay Coahoma
\$300,299	\$4,294,601	\$59,866,493	\$292,811,794	\$878	\$21,143,926	\$24,082	Cogliah
\$0	\$582,992	\$64,726,040	\$343,074,913	\$758	\$35,633,443	\$47,010	Covington
\$1,684,438	\$31,588,368	\$432,484,386	\$2,075,083,263	\$4,498	\$157,584,428	\$35,034	Desoto
\$27,140	\$49,582,938	\$218,629,800	\$1,457,545,326	\$2,549	\$93,565,101	\$36,707	Forrest
\$1,730 \$557	\$0 \$0	\$17,473,812 \$39,400,396	\$79,347,391 \$161,316,032	\$275 \$608	\$5,261,512 \$7,245,797	\$19,133 \$11,917	Franklin George
\$70 \$70	\$18,183,670	\$43,922,144	\$240,991,415	\$328	\$9,009,320	\$27,467	Greene
\$0	\$12,301,651	\$67,400,040	\$352,438,616	\$950	\$25,514,790	\$26,858	Grenada
\$660,743	\$15,788,528	\$138,990,075	\$731,854,887	\$964	\$63,291,596	\$65,655	Hancock
\$0	\$7,809,582	\$462,540,487	\$2,325,807,633	\$6,501	\$221,894,878	\$34,132	Harrison
\$3,724,422	\$823,728	\$466,606,843	\$2,319,494,233	\$7,721	\$225,269,703	\$29,176	Hinds Holmes
\$137,389 \$0	\$488,159 \$92,327	\$28,191,935 \$11,931,591	\$126,185,008 \$51,915,293	\$526 \$351	\$7,562,437 \$3,273,956	\$14,377 \$9,328	Humphreys
\$0	\$0	\$3,180,336	\$13,562,430	\$88	\$712,777	\$8,100	Issaguena
\$0	\$12,101,885	\$52,630,887	\$263,809,213	\$629	\$13,743,943	\$21,850	Itawamba
\$878,235	\$214,446,338	\$979,492,870	\$5,957,295,016	\$3,628	\$589,259,258	\$162,420	Jackson
\$0 60	\$15,167,540	\$64,246,092	\$355,066,802	\$599	\$24,858,548	\$41,500	Jasper
\$0 \$60,420	\$0 \$49,920	\$10,994,472 \$19,271,297	\$46,253,935 \$81,658,959	\$254 \$408	\$1,952,000 \$4,113,765	\$7,685 \$10,083	Jefferson Jefferson Davis
\$601,750	\$24,271,190	\$190,952,305	\$980,427,746	\$2,404	\$72,545,020	\$30,177	Jones
\$0	\$0	\$11,483,029	\$54,207,666	\$331	\$4,686,077	\$14,157	Kemper
\$0	\$10,800,426	\$120,811,564	\$587,801,038	\$1,562	\$43,219,948	\$27,670	Lafayette
\$0	\$0	\$135,998,423	\$612,479,988	\$2,321	\$44,798,007	\$19,301	Lamar
\$0	\$3,389,616 \$1,000,029	\$160,750,642 \$62,044,654	\$787,429,973 \$352,080,823	\$3,628 \$535	\$69,144,003 \$41,615,931	\$19,058 \$77,787	Lauderdale Lawrence
\$0 \$0	\$1,000,029	\$37,018,501	\$161,066,794	\$644	\$10,171,099	\$15,794	Leake
\$0	\$50,036,431	\$313,224,434	\$1,711,372,509	\$3,943	\$147,638,809	\$37,443	Lee
\$272,642	\$7,264,522	\$70,222,923	\$362,895,956	\$1,226	\$30,918,867	\$25,219	Leflore
\$0	\$18,231,757	\$110,411,996	\$559,338,356	\$1,206	\$36,373,299	\$30,160	Lincoln
\$4,497,432 \$22,230	\$21,218,336 \$18,883,110	\$642,894,551 \$431,882,166	\$4,031,630,660 \$2,158,131,627	\$2,192 \$4,363	\$543,125,477 \$195,309,080	\$247,776 \$44,765	Lowndes Madison
\$1,550	\$1,004,256	\$48,321,019	\$2,136,131,027	\$827	\$13,087,806	\$15,826	Marion
\$1,536	\$8,107,312	\$78,155,697	\$415,623,173	\$892	\$36,731,655	\$41,179	Marshall
\$0	\$33,433,289	\$149,332,323	\$863,344,375	\$1,755	\$74,306,503	\$42,340	Monroe
\$112,526	\$0	\$16,144,267	\$67,357,852	\$475	\$3,769,767	\$7,936	Montgomery
\$89 \$96,519	\$677,176 \$0	\$50,425,335 \$37,678,319	\$231,918,094 \$170,807,805	\$866 \$657	\$16,980,359 \$12,437,507	\$19,608 \$18,931	Neshoba Newton
\$3,969	\$1,322,694	\$15,865,897	\$80,926,326	\$543	\$6,341,168	\$11,678	Noxubee
\$0	\$673,375	\$80,349,315	\$376,802,390	\$1,642	\$30,122,395	\$18,345	Oktibbeha
\$138,452	\$1,553,039	\$92,361,512	\$476,580,809	\$1,072	\$47,912,827	\$44,695	Panola
\$71,482	\$0 \$0	\$94,285,984	\$402,522,370	\$1,292	\$22,936,273	\$17,753	Pearl River
\$61,620 \$64	\$0 \$221,353	\$36,481,678 \$91,048,300	\$189,943,320 \$445,448,613	\$366 \$1,736	\$18,964,420 \$38,970,906	\$51,815 \$22,449	Perry Pike
\$8,859	\$8,421,144	\$61,671,071	\$301,763,100	\$832	\$18,773,061	\$22,564	Pontotoc
\$0	\$3,954,034	\$32,041,296	\$193,579,309	\$857	\$21,929,463	\$25,589	Prentiss
\$65,243	\$9,428	\$9,487,254	\$42,292,958	\$303	\$3,074,943	\$10,148	Quitman
\$0	\$25,143,905	\$442,137,660	\$2,098,581,396	\$5,064	\$155,400,189	\$30,687	Rankin
\$0 \$300,404	\$21,291,200 \$0	\$75,930,059 \$9,179,966	\$410,381,903 \$41,730,649	\$1,016 \$281	\$23,387,150 \$3,000,442	\$23,019 \$10,678	Scott Sharkey
\$11,900	\$1,796,676	\$76,815,401	\$404,619,062	\$755	\$40,494,554	\$53,635	Simpson
\$0	\$0	\$54,987,033	\$294,631,547	\$399	\$32,179,870	\$80,651	Smith
\$2,212	\$1,345,482	\$36,620,384	\$175,985,747	\$552	\$14,104,672	\$25,552	Stone
\$621,317	\$4,817,819	\$50,017,013	\$244,603,486	\$974	\$18,283,697	\$18,772	Sunflower
\$144,203 \$461,311	\$0 \$1,237,260	\$18,432,225 \$50,146,799	\$78,584,522 \$219,683,789	\$462 \$556	\$4,607,968 \$14,152,609	\$9,974 \$25,454	Tallahatchie Tate
\$190,911	\$9,763,471	\$45,753,306	\$239,411,555	\$1,057	\$15,485,948	\$14,651	Tippah
\$0	\$11,650,024	\$53,914,280	\$285,638,057	\$578	\$19,735,014	\$34,144	Tishomingo
\$142,559	\$0	\$105,735,544	\$661,127,742	\$481	\$92,104,817	\$191,486	Tunica
\$0 \$14.222	\$10,308,561	\$120,725,917	\$706,096,071	\$967 \$401	\$79,372,328	\$82,081	Union
\$14,223 \$1,631,410	\$0 \$0	\$24,464,273 \$192,050,331	\$101,587,148 \$1,072,154,420	\$401 \$1,472	\$4,678,787 \$127,834,990	\$11,668 \$86,844	Walthall Warren
\$1,430,554	\$3,279,870	\$192,030,331	\$607,945,655	\$2,181	\$52,474,532	\$24,060	Washington
\$32,623	\$7,139,052	\$60,789,858	\$293,535,256	\$1,100	\$17,574,199	\$15,977	Wayne
\$87,491	\$1,073,055	\$18,389,850	\$79,696,551	\$369	\$3,981,434	\$10,790	Webster
\$0	\$0	\$17,673,696	\$80,731,383	\$351	\$4,674,083	\$13,316	Wilkinson
\$142,889 \$1,816	\$478,347 \$14,507,287	\$39,579,993 \$35,942,278	\$183,731,081 \$194,064,432	\$613 \$419	\$14,146,167 \$7,491,314	\$23,077 \$17,879	Winston Yalobusha
\$1,616	\$17,185,556	\$68,655,001	\$366,795,064	\$799	\$22,961,624	\$28,738	Yazoo
\$20,631,624	\$783,833,691	\$8,819,979,035	\$46,934,628,860	101,615	\$4,263,721,332	\$41,960	Total
Mississippi Departm	ent of Pavanua Anni	ual Report Fiscal Yea	r 2016				

Assessment of Real Property by Category Calendar Year 2015

		Class 4	Cultivatable	Building &	Ha andeb methola	Unban	Unban
County	Class 1 Land	Class 1 Improvements	Cultivatable Land	Improvements on County Lands	Uncultivatible Lands	Urban Real Estate	Urban Improvements
Adams	\$9,400,999	\$54,203,626	\$7,185,470	\$31,160,965	\$5,430,417	\$14,143,965	\$48,287,548
Alcorn	\$4,752,379	\$59,278,579	\$3,457,203	\$13,792,089	\$3,615,794	\$7,969,239	\$29,672,332
Amite	\$2,277,139	\$22,884,804	\$5,039,849	\$14,270,655	\$11,353,468	\$874,893	\$5,108,551
Attala Benton	\$4,430,044 \$987,502	\$32,433,606 \$10,036,403	\$4,122,947 \$3,409,087	\$9,094,127 \$5,255,511	\$9,709,217 \$3,386,436	\$4,580,229 \$916,927	\$15,256,503 \$2,822,224
Bolivar	\$10,006,301	\$53,274,038	\$3,409,087 \$49,785,944	\$23,347,749	\$3,366,436	\$16,942,865	\$44,966,304
Calhoun	\$2,053,055	\$24,593,835	\$3,966,710	\$9,853,262	\$6,711,093	\$2,067,841	\$12,887,001
Carroll	\$2,744,672	\$21,436,456	\$10,206,030	\$9,924,269	\$7,685,895	\$400,265	\$2,094,981
Chickasaw	\$2,436,989	\$22,979,500	\$5,643,419	\$5,876,061	\$3,722,635	\$2,501,401	\$13,533,664
Choctaw Claiborne	\$1,780,063 \$1,139,376	\$13,362,245 \$9,125,584	\$2,272,546 \$3,286,431	\$5,578,039 \$6,222,121	\$5,609,395 \$7,421,239	\$878,602 \$607,222	\$2,947,664 \$3,334,690
Clarke	\$3,513,870	\$26,707,220	\$3,627,351	\$9,370,003	\$9,683,726	\$2,565,440	\$8,362,711
Clay	\$6,213,182	\$33,455,440	\$6,024,945	\$9,918,283	\$3,484,074	\$10,005,805	\$28,237,439
Coahoma	\$4,479,689	\$26,414,098	\$38,308,251	\$15,969,023	\$1,354,232	\$8,323,703	\$32,819,395
Copiah	\$5,415,678	\$40,489,046	\$4,647,645	\$16,005,409	\$11,105,698	\$3,886,467	\$16,855,918
Covington Desoto	\$3,139,872 \$130,441,029	\$31,455,430 \$502,877,018	\$3,540,875 \$23,199,173	\$13,274,358 \$14,161,543	\$5,701,647 \$1,391,908	\$1,548,624 \$125,363,081	\$11,476,427 \$278,212,608
Forrest	\$25,621,812	\$116,100,269	\$8,019,131	\$23,083,236	\$5,720,327	\$48,093,006	\$134,708,450
Franklin	\$1,231,590	\$11,816,012	\$2,018,184	\$5,753,652	\$6,566,823	\$615,016	\$3,080,570
George	\$5,072,990	\$42,482,777	\$4,981,155	\$15,770,824	\$5,807,534	\$2,104,915	\$7,838,289
Greene Grenada	\$1,921,448	\$17,898,144	\$1,818,118	\$9,823,502	\$11,271,370	\$518,590 \$9,260,404	\$2,800,154
Hancock	\$7,857,781 \$28,099,190	\$43,662,377 \$114,246,700	\$6,247,004 \$25,373,911	\$10,051,471 \$43,068,140	\$3,136,411 \$4,709,386	\$60,358,970	\$35,905,107 \$82,222,550
Harrison	\$111,270,313	\$373,117,555	\$43,191,140	\$59,829,468	\$3,045,568	\$237,623,370	\$535,688,099
Hinds	\$124,408,143	\$367,335,768	\$18,135,384	\$31,064,449	\$12,374,452	\$184,968,939	\$432,217,163
Holmes	\$1,737,364	\$14,187,318	\$19,762,737	\$8,832,625	\$7,835,775	\$1,877,976	\$8,834,109
Humphreys	\$1,297,566	\$9,855,076	\$14,871,926	\$7,183,782	\$600,364	\$1,049,553	\$4,261,869
Issaquena Itawamba	\$182,551 \$3,947,459	\$1,335,786 \$36,360,446	\$9,140,842 \$4,999,029	\$3,902,446 \$9,022,041	\$2,660,364 \$5,167,138	\$106,670 \$2,307,138	\$339,933 \$15,721,289
Jackson	\$67,082,903	\$273,461,843	\$29,919,534	\$83,823,838	\$35,230,746	\$81,555,459	\$180,077,621
Jasper	\$2,784,407	\$29,332,308	\$4,219,562	\$14,179,851	\$9,191,795	\$1,877,063	\$9,309,985
Jefferson	\$807,383	\$8,758,112	\$3,227,464	\$6,866,111	\$8,606,533	\$445,483	\$2,757,475
Jefferson Davis Jones	\$1,600,075 \$13,788,676	\$19,344,258 \$117,479,084	\$2,727,056 \$8,690,037	\$8,733,620 \$41,668,445	\$7,270,697 \$8,813,700	\$1,081,445 \$16,682,423	\$4,823,813 \$66,221,852
Kemper	\$13,766,676	\$11,829,903	\$1,966,343	\$6,143,045	\$10,562,214	\$336,930	\$2,564,113
Lafayette	\$35,069,189	\$123,787,443	\$16,984,895	\$47,710,851	\$9,554,166	\$69,351,576	\$145,521,015
Lamar	\$26,137,574	\$164,757,665	\$19,260,898	\$52,939,766	\$6,345,273	\$22,075,632	\$71,821,140
Lauderdale	\$28,842,004	\$150,654,021	\$14,622,674	\$31,920,887	\$7,041,681	\$37,643,817	\$113,668,800
Lawrence Leake	\$1,827,705 \$3,710,995	\$23,500,035 \$30,750,349	\$3,136,051 \$3,746,313	\$15,255,567 \$14,900,868	\$5,834,237 \$7,181,349	\$961,753 \$4,358,760	\$4,837,055 \$11,567,827
Lee	\$50,192,781	\$192,757,356	\$11,587,183	\$39,216,007	\$4,836,750	\$75,614,070	\$174,287,364
Leflore	\$7,750,842	\$38,509,503	\$40,081,969	\$20,808,130	\$1,460,495	\$11,412,868	\$40,627,333
Lincoln	\$9,238,505	\$61,397,377	\$5,659,503	\$18,080,648	\$7,868,321	\$13,398,589	\$37,058,356
Lowndes	\$20,559,048	\$115,650,466	\$14,412,055	\$58,926,384	\$3,298,649	\$26,980,833	\$73,879,318
Madison Marion	\$107,549,993 \$4,549,095	\$414,628,594 \$42,231,638	\$52,497,459 \$4,742,483	\$105,107,950 \$15,525,534	\$8,544,697 \$6,813,132	\$106,393,314 \$6,831,820	\$275,948,949 \$17,280,970
Marshall	\$11,856,462	\$65,372,115	\$19,338,537	\$24,133,579	\$5,136,743	\$6,128,292	\$26,139,688
Monroe	\$10,098,672	\$63,843,169	\$7,953,208	\$14,640,100	\$7,615,162	\$7,409,489	\$30,371,150
Montgomery	\$1,904,240	\$17,472,814	\$2,834,852	\$4,205,592	\$5,086,272	\$2,325,062	\$9,033,112
Neshoba	\$5,715,828	\$47,963,798	\$3,904,685	\$16,925,914	\$6,118,279	\$7,686,672	\$25,505,594
Newton	\$3,430,265	\$34,594,403	\$3,469,717	\$9,456,587	\$6,229,305	\$2,593,761	\$13,835,333
Noxubee Oktibbeha	\$1,397,548 \$22,283,642	\$11,602,029 \$87,009,000	\$6,059,599 \$11,744,341	\$8,124,638 \$39,343,451	\$6,477,977 \$3,932,570	\$1,350,103 \$31,757,495	\$4,662,685 \$82,574,677
Panola	\$11,122,748	\$52,766,880	\$18,311,276	\$16,464,214	\$5,114,513	\$9,730,213	\$37,066,207
Pearl River	\$18,696,841	\$104,862,201	\$18,128,885	\$40,832,798	\$10,269,265	\$13,111,144	\$38,645,861
Perry	\$1,789,046	\$18,364,718	\$1,869,434	\$6,365,404	\$5,740,680	\$1,359,517	\$3,850,980
Pike Pontotoc	\$13,863,384 \$8,993,279	\$57,951,248 \$44,887,548	\$5,420,100 \$7,042,620	\$26,540,711 \$15,359,961	\$11,588,732 \$3,962,394	\$17,872,419 \$4,742,885	\$44,318,768 \$23,433,980
Prentiss	\$3,522,669	\$38,784,389	\$3,047,517	\$6,347,784	\$4,261,044	\$4,785,649	\$24,729,737
Quitman	\$1,002,778	\$6,699,218	\$19,306,744	\$3,628,928	\$1,145,207	\$1,043,900	\$3,342,016
Rankin	\$102,524,022	\$406,672,470	\$43,856,035	\$72,371,417	\$6,967,281	\$138,469,853	\$258,134,522
Scott	\$3,873,543	\$34,280,771	\$4,849,156	\$15,755,726	\$5,031,234	\$5,709,431	\$24,192,959
Sharkey Simpson	\$613,048 \$4,943,790	\$4,839,898 \$38,594,105	\$14,263,219 \$4,510,905	\$3,569,825 \$22,823,014	\$964,768 \$8,216,706	\$794,834 \$6,043,972	\$3,495,431 \$18,983,100
Smith	\$2,537,838	\$28,481,907	\$2,809,401	\$15,027,226	\$7,214,384	\$1,296,851	\$5,805,608
Stone	\$4,185,814	\$27,939,496	\$3,567,048	\$10,105,580	\$4,882,709	\$4,269,397	\$12,916,775
Sunflower	\$3,503,113	\$27,102,945	\$41,147,266	\$10,069,705	\$1,189,846	\$5,626,952	\$29,718,416
Tallahatchie	\$1,405,542	\$12,409,026	\$34,063,319	\$8,545,727	\$3,419,487	\$1,252,179	\$21,643,169
Tate Tippah	\$16,445,258 \$3,391,207	\$56,338,597 \$34,310,582	\$10,976,170 \$3,425,008	\$4,918,104 \$11,242,527	\$2,504,190 \$4,741,838	\$5,700,038 \$3,275,021	\$18,120,948 \$13,857,809
Tishomingo	\$5,245,011	\$37,569,910	\$13,159,675	\$24,572,523	\$3,340,902	\$2,704,615	\$13,673,765
Tunica	\$1,762,760	\$10,495,329	\$35,731,333	\$85,833,957	\$1,303,215	\$512,577	\$2,518,604
Union	\$3,858,344	\$50,313,720	\$4,370,418	\$17,059,695	\$4,578,624	\$4,554,498	\$26,247,872
Walthall	\$2,738,724	\$25,237,608	\$3,641,168	\$12,122,030	\$4,647,687	\$1,068,956	\$4,724,323
Warren Washington	\$17,409,791 \$8,684,347	\$101,557,908	\$15,168,497 \$32,830,664	\$43,742,357 \$10,140,263	\$8,412,914 \$1,664,403	\$34,077,848 \$15,830,200	\$92,142,930 \$73,807,783
Washington Wayne	\$8,684,347 \$3,742,419	\$66,148,260 \$35,912,920	\$32,830,664 \$3,456,003	\$19,140,263 \$12,871,898	\$1,664,403 \$9,790,823	\$15,839,200 \$5,919,460	\$73,807,782 \$15,002,643
Webster	\$2,190,003	\$19,913,714	\$2,969,182	\$5,367,728	\$5,242,118	\$1,309,594	\$8,489,421
Wilkinson	\$1,367,842	\$10,472,632	\$4,007,184	\$9,768,339	\$9,951,206	\$1,053,575	\$3,804,303
Winston	\$3,431,563	\$31,632,507	\$3,128,759	\$9,700,591	\$6,599,215	\$4,014,887	\$13,779,576
Yalobusha	\$2,710,126	\$18,977,558	\$3,503,595	\$5,358,713	\$4,214,775	\$1,335,557	\$5,473,105
Yazoo Total	\$5,928,683 \$1,208,249,145	\$30,559,618 \$5,714,170,122	\$29,169,375 \$1,016,798,811	\$13,064,249 \$1,687,667,460	\$9,007,174 \$513,946,410	\$6,059,352 \$1,592,248,199	\$15,980,862 \$4,102,770,239
	artment of Revenue			Ţ.,007,007, 1 00	75.15,770,710	71,572,270,177	¥ 1, 102,110,239

Assessment of Real Property by Category Calendar Year 2015

	Sec. §27-39-329 &	Total Assessed		Number of	Total Acreage Subject to	
In Lieu	School Tax	Value of Realty	True Value	Parcels	Taxation	County
\$1,488,871	\$148,559	\$171,450,420	\$1,355,018,188	17,747	233,948	Adams
\$0	\$7,548,340	\$130,085,955	\$1,080,641,690	21,440	237,033	Alcorn
\$0	\$37,335 \$580,949	\$61,846,694 \$80,207,622	\$496,146,080 \$657,587,453	16,303 16,715	419,234 450,021	Amite Attala
\$31,811,481	\$0	\$58,625,571	\$427,566,533	8,570	200,805	Benton
\$0	\$2,668,289	\$203,657,437	\$1,568,614,964	23,736	514,168	Bolivar
\$0 60	\$0	\$62,132,797	\$503,035,485	13,579	351,434	Calhoun
\$0 \$0	\$240,767 \$946,961	\$54,733,335 \$57,640,630	\$445,488,280 \$468,971,580	10,517 13,217	393,978 280,726	Carroll Chickasaw
\$58,189,620	\$0	\$90,618,174	\$654,595,249	9,121	242,732	Choctaw
\$0	\$0	\$31,136,663	\$241,778,485	8,127	294,224	Claiborne
\$0 60	\$3,183,566	\$67,013,887	\$547,464,130	16,394	415,860	Clarke
\$0 \$348,768	\$392,921 \$958,892	\$97,732,089 \$128,976,051	\$783,769,770 \$956,427,013	12,926 15,952	251,949 326,364	Clay Coahoma
\$0	\$197,493	\$98,603,354	\$810,332,060	21,317	463,212	Copiah
\$0	\$2,224,117	\$72,361,350	\$597,726,673	16,157	254,841	Covington
\$7,507,838	\$101,287,104	\$1,184,441,302	\$10,007,349,673	70,809	247,864	Desoto Forrest
\$0 \$0	\$15,134,128 \$0	\$376,480,359 \$31,081,847	\$2,982,275,997 \$250,686,610	40,800 9,160	204,692 262,346	Franklin
\$0	\$0	\$84,058,484	\$718,869,360	18,006	263,554	George
\$0	\$201,053	\$46,252,379	\$374,390,503	12,587	408,991	Greene
\$0 \$0	\$1,636,800 \$18,182,922	\$117,757,355	\$956,775,466	15,737	205,338 230,259	Grenada
\$0 \$0	\$10,102,922	\$376,261,769 \$1,385,710,697	\$2,982,879,649 \$10,852,697,541	51,927 104.788	217,324	Hancock Harrison
\$0	\$4,359,133	\$1,174,863,431	\$9,442,399,203	115,263	525,671	Hinds
\$0	\$443,981	\$63,511,885	\$476,483,849	15,424	448,290	Holmes
\$0 \$0	¢0	\$39,120,136	\$298,861,780	8,866	261,557	Humphreys
\$0 \$0	\$0 \$4,489,089	\$17,668,592 \$82,013,629	\$122,845,690 \$681,087,131	2,987 16,273	244,243 308,744	Issaquena Itawamba
\$134,165	\$10,221,975	\$761,508,084	\$6,211,869,710	84,764	308,584	Jackson
\$0	\$421,286	\$71,316,257	\$582,456,105	18,918	401,655	Jasper
\$0 \$0	\$0 \$0	\$31,468,561	\$241,658,630	8,106	318,486	Jefferson
\$0 \$0	\$0 \$16,272,166	\$45,580,964 \$289,616,383	\$374,256,870 \$2,368,259,020	14,015 39,607	253,531 377,255	Jefferson Davis Jones
\$0	\$117,127	\$34,247,409	\$270,170,497	11,899	463,924	Kemper
\$0	\$3,287,038	\$451,266,173	\$3,537,928,400	27,893	308,835	Lafayette
\$0 \$0	\$15,525	\$363,353,473	\$3,058,622,530	32,251	289,271	Lamar Lauderdale
\$0 \$0	\$7,655,607 \$1,174,475	\$392,049,491 \$56,526,878	\$3,211,983,357 \$461,264,013	45,693 12,568	392,310 271,446	Lawrence
\$0	\$20,853	\$76,237,314	\$623,083,833	16,130	350,818	Leake
\$16,221,288	\$6,083,451	\$570,796,250	\$4,615,101,217	41,351	249,311	Lee
\$0 \$0	\$2,398,838	\$163,049,978	\$1,241,191,271	16,872 24,732	361,027 352,523	Leflore
\$34,659,454	\$1,254,947 \$15,810,129	\$153,956,246 \$364,176,336	\$1,261,827,911 \$2,881,873,952	30,716	276,129	Lincoln Lowndes
\$10,478,184	\$4,678,186	\$1,085,827,326	\$8,979,393,384	51,577	408,091	Madison
\$0	\$195,035	\$98,169,707	\$810,396,230	19,726	326,729	Marion
\$9,450,000 \$795,495	\$18,358,787 \$1,560,437	\$185,914,203 \$144,286,882	\$1,496,841,281 \$1,208,349,335	24,758 27,830	392,326 433,559	Marshall Monroe
\$793,493 \$0	\$1,300,437	\$42,889,240	\$350,580,637	10,465	250,922	Montgomery
\$0	\$127,181	\$113,947,951	\$938,544,506	19,050	319,221	Neshoba
\$2,837,547	\$0	\$76,446,918	\$636,362,204	16,979	346,735	Newton
\$0 \$0	\$594,124 \$2,376,105	\$40,268,703 \$281,021,281	\$311,767,776 \$2,237,756,610	9,860 22,389	420,267 240,661	Noxubee Oktibbeha
\$1,869,519	\$1,636,286	\$154,081,856	\$1,240,163,260	23,813	397,672	Panola
\$0	\$155,488	\$244,702,483	\$2,043,126,979	43,688	469,259	Pearl River
\$0 60	\$0	\$39,339,779	\$329,419,990	10,856	233,252	Perry
\$0 \$0	\$520,331 \$2,584,739	\$178,075,693 \$111,007,406	\$1,426,524,038 \$902,400,421	26,584 19,059	240,595 302,576	Pike Pontotoc
\$0	\$1,216,824	\$86,695,613	\$718,961,565	17,324	249,780	Prentiss
\$0	\$29,366	\$36,198,157	\$266,991,428	8,254	241,053	Quitman
\$0 \$0	\$11,055,472	\$1,040,051,072	\$8,630,995,454	74,322	428,142	Rankin
\$0 \$0	\$8,963,619 \$189,969	\$102,656,439 \$28,730,992	\$811,515,819 \$209,709,354	20,526 4,853	280,943 200,829	Scott Sharkey
\$14,760,795	\$1,895,785	\$120,772,172	\$950,233,980	20,523	351,221	Simpson
\$0	\$218,322	\$63,391,537	\$525,972,086	16,128	326,397	Smith
\$0 \$0	\$591,949 \$313,004	\$68,458,768 \$118,671,247	\$563,468,109 \$893,155,330	13,190 16,326	209,964 422,181	Stone Sunflower
\$0 \$0	\$57,482	\$82,795,931	\$598,023,893	11,144	393,637	Tallahatchie
\$0	\$1,108,060	\$116,111,365	\$1,016,681,000	16,513	234,360	Tate
\$0	\$2,505,919	\$76,749,911	\$637,301,097	16,848	272,498	Tippah
\$0 \$1,556,954	\$2,716,394 \$0	\$102,982,795 \$139,714,729	\$829,250,090 \$972,356,021	16,483 6,356	231,525 273,546	Tishomingo Tunica
\$42,947,972	\$5,261,266	\$159,192,409	\$1,241,821,284	18,615	273,546 244,815	Union
\$0	\$0	\$54,180,496	\$454,419,152	14,016	249,197	Walthall
\$475,281	\$0 \$3,177,740	\$312,987,526	\$2,483,142,488	26,370	342,078	Warren
\$0 \$0	\$2,177,749 \$122,019	\$220,292,668 \$86,818,185	\$1,718,014,644 \$710,928,960	30,860 16,460	403,562 412,798	Washington Wayne
\$0	\$505,699	\$45,987,459	\$380,257,677	9,650	259,599	Webster
\$0	\$0	\$40,425,081	\$308,946,090	10,487	407,254	Wilkinson
\$0 \$0	\$1,019,467 \$3,519,250	\$73,306,565 \$45,092,679	\$605,583,470	15,707	326,252	Winston
\$0 \$0	\$3,519,250 \$600,703	\$45,092,679 \$110,370,016	\$372,905,433 \$857,429,778	12,390 19,679	231,203 515,040	Yalobusha Yazoo
\$235,533,232	\$328,423,313	\$16,399,806,931	\$132,354,004,254	1,909,618	26,424,246	Total
oi Department of	Revenue Annual Report	Fiscal Year 2016				

Ad Valorem Assessments for All Counties Calendar Year 2015

County	Personal Class 3	S 27-39-329 & School Tax	Real Property Class 1	Real Property Class 2	Real Property § 27-39-329 & School Tax	Public Service Class 4	Fotal Excluding § 27-39-329 & School Tax	l otal § 27-39-329 & School Tax	Total Assessment
Adams	\$82,413,914	\$2,331,159	\$63,604,625	\$107,697,236	\$148,559	\$16,735,006	\$270,450,781	\$2,479,718	\$272,930,499
Alcorn	\$73,806,745	\$23,377,515	\$64,030,958	\$58,506,657	\$7,548,340	\$12,328,434	\$208,672,794	\$30,925,855	\$239,598,649
Amite	\$29,011,734	\$819,895	\$25,161,943	\$36,647,416	\$37,335	\$11,120,118	\$101,941,211	\$857,230	\$102,798,441
Attala	\$34,336,180	\$1,401,870	\$36,863,650	\$42,763,023	\$580,949	\$76,391,216	\$190,354,069	\$1,982,819	\$192,336,888
Benton	\$9,367,067	\$404,382	\$11,023,905	\$47,601,666	\$0	\$5,449,972	\$73,442,610	\$404,382	\$73,846,992
Bolivar	\$67,841,491	\$12,758,581	\$63,280,339	\$137,708,809	\$2,668,289	\$25,487,490	\$294,318,129	\$15,426,870	\$309,744,999
Calhoun	\$26,297,961	\$2,514,644	\$26,646,890	\$35,485,907	\$0	\$3,298,849	\$91,729,607	\$2,514,644	\$94,244,251
Carroll	\$20,777,721	\$381,989	\$24,181,128	\$30,311,440	\$240,767	\$3,769,466	\$79,039,755	\$622,756	\$79,662,511
Chickasaw	\$29,399,685	\$1,908,259	\$25,416,489	\$31,277,180	\$946,961	\$3,094,677	\$89,188,031	\$2,855,220	\$92,043,251
Choctaw	\$179,893,405	\$	\$15,142,308	\$75,475,866	\$0	\$7,414,254	\$277,925,833	\$0	\$277,925,833
Claiborne	\$25,347,136	S.	\$10,264,960	\$20,871,703	\$0	\$20,472,672	\$76,956,471	\$0	\$76,956,471
Clarke	\$32,120,993	\$8,229,093	\$30,221,090	\$33,609,231	\$3,183,566	\$80,071,686	\$176,023,000	\$11,412,659	\$187,435,659
Clay	\$35,264,453	\$145,524	\$39,668,622	\$57,670,546	\$392,921	\$9,549,329	\$142,152,950	\$538,445	\$142,691,395
Coahoma	\$52,043,054	\$768,471	\$30,893,787	\$97,123,372	\$958,892	\$31,123,510	\$211,183,723	\$1,727,363	\$212,911,086
Copiah	\$55,571,892	\$4,294,601	\$45,904,724	\$52,501,137	\$197,493	\$58,460,689	\$212,438,442	\$4,492,094	\$216,930,536
Covington	\$64,143,048	\$582,992	\$34,595,302	\$35,541,931	\$2,224,117	\$89,882,071	\$224,162,352	\$2,807,109	\$226,969,461
Desoto	\$400,896,018	\$31,588,368	\$633,318,047	\$449,836,151	\$101,287,104	\$42,973,827	\$1,527,024,043	\$132,875,472	\$1,659,899,515
Forrest	\$169,046,862	\$49,582,938	\$141,722,081	\$219,624,150	\$15,134,128	\$66,339,647	\$596,732,740	\$64,717,066	\$661,449,806
Franklin	\$17,473,812	\$	\$13,047,602	\$18,034,245	\$0	\$13,234,326	\$61,789,985	\$0	\$61,789,985
George	\$39,400,396	\$	\$47,555,767	\$36,502,717	\$0	\$53,873,696	\$177,332,576	\$0	\$177,332,576
Greene	\$25,738,474	\$18,183,670	\$19,819,592	\$26,231,734	\$201,053	\$32,589,325	\$104,379,125	\$18,384,723	\$122,763,848
Grenada	\$55,098,389	\$12,301,651	\$51,520,158	\$64,600,397	\$1,636,800	\$14,775,106	\$185,994,050	\$13,938,451	\$199,932,501
Hancock	\$123,201,547	\$15,788,528	\$142,345,890	\$215,732,957	\$18,182,922	\$39,409,296	\$520,689,690	\$33,971,450	\$554,661,140
Harrison	\$454,730,905	\$7,809,582	\$484,387,868	\$879,377,645	\$21,945,184	\$185,365,652	\$2,003,862,070	\$29,754,766	\$2,033,616,836
Hinds	\$465,783,115	\$823,728	\$491,743,911	\$678,760,387	\$4,359,133	\$260,305,455	\$1,896,592,868	\$5,182,861	\$1,901,775,729
Holmes	\$27,703,776	\$488,159	\$15,924,682	\$47,143,222	\$443,981	\$32,649,424	\$123,421,104	\$932,140	\$124,353,244
Humphreys	\$11,839,264	\$92,327	\$11,152,642	\$27,967,494	\$0	\$28,105,704	\$79,065,104	\$92,327	\$79,157,431
Issaquena	\$3,180,336	\$	\$1,518,337	\$16,150,255	\$0	\$5,918,960	\$26,767,888	\$0	\$26,767,888
Itawamba	\$40,529,002	\$12,101,885	\$40,307,905	\$37,216,635	\$4,489,089	\$5,116,512	\$123,170,054	\$16,590,974	\$139,761,028
Jackson	\$765,046,532	\$214,446,338	\$340,544,746	\$410,741,363	\$10,221,975	\$357,729,470	\$1,874,062,111	\$224,668,313	\$2,098,730,424
Jasper	\$49,078,552	\$15,167,540	\$32,116,715	\$38,778,256	\$421,286	\$68,145,404	\$188,118,927	\$15,588,826	\$203,707,753
Jefferson	\$10,994,472	\$	\$9,565,495	\$21,903,066	\$0	\$5,195,093	\$47,658,126	\$0	\$47,658,126
Jefferson Davis	\$19,221,377	\$49,920	\$20,944,333	\$24,636,631	\$0	\$41,976,305	\$106,778,646	\$49,920	\$106,828,566
Jones	\$166,681,115	\$24,271,190	\$131,267,760	\$142,076,457	\$16,272,166	\$49,313,099	\$489,338,431	\$40,543,356	\$529,881,787
Kemper	\$11,483,029	S	\$12,557,637	\$21,572,645	\$117,127	\$145,417,994	\$191,031,305	\$117,127	\$191,148,432
Lafayette	\$110,011,138	\$10,800,426	\$158,856,632	\$289,122,503	\$3,287,038	\$8,433,822	\$566,424,095	\$14,087,464	\$580,511,559
Lamar	\$135,998,423	OŞ.	\$190,895,239	\$172,442,709	\$15,525	\$24,502,946	\$523,839,317	\$15,525	\$523,854,842
Lauderdale	\$157,361,026	\$3,389,616	\$179,496,025	\$204,897,859	\$7,655,607	\$74,066,762	\$615,821,672	\$11,045,223	\$626,866,895
Lawrence	\$61,044,625	\$1,000,029	\$25,327,740	\$30,024,663	\$1,174,475	\$16,840,961	\$133,237,989	\$2,174,504	\$135,412,493
Leake	\$37,018,501	S.	\$34,461,344	\$41,755,117	\$20,853	\$6,052,620	\$119,287,582	\$20,853	\$119,308,435
Fee	\$263,188,003	\$50,036,431	\$242,950,137	\$321,762,662	\$6,083,451	\$18,317,946	\$846,218,748	\$56,119,882	\$902,338,630
Leflore	\$62,958,401	\$7,264,522	\$46,260,345	\$114,390,795	\$2,398,838	\$23,085,031	\$246,694,572	\$9,663,360	\$256,357,932

Ad Valorem Assessments for All Counties Calendar Year 2015

County	Personal Class 3	Personal Property § 27-39-329 & School Tax	Real Property Class 1	Real Property Class 2	Real Property § 27-39-329 & School Tax	Public Service Class 4	Total Excluding § 27-39-329 & School Tax	Total § 27-39-329 & School Tax	Total Assessment
Lincoln	\$92,180,239	\$18,231,757	\$70,635,882	\$82,065,417	\$1,254,947	\$20,674,449	\$265,555,987	\$19,486,704	\$285,042,691
Lowndes	\$621,676,215	\$21,218,336	\$136,209,514	\$212,156,693	\$15,810,129	\$27,735,997	\$997,778,419	\$37,028,465	\$1,034,806,884
Madison	\$412,999,056	\$18,883,110	\$522,178,587	\$558,970,553	\$4,678,186	\$48,747,148	\$1,542,895,344	\$23,561,296	\$1,566,456,640
Marion	\$47,316,763	\$1,004,256	\$46,780,733	\$51,193,939	\$195,035	\$19,832,702	\$165,124,137	\$1,199,291	\$166,323,428
Marshall	\$70,048,385	\$8,107,312	\$77,228,577	\$90,326,839	\$18,358,787	\$11,823,597	\$249,427,398	\$26,466,099	\$275,893,497
Monroe	\$115,899,034	\$33,433,289	\$73,941,841	\$68,784,604	\$1,560,437	\$45,271,956	\$303,897,435	\$34,993,726	\$338,891,161
Montgomery	\$16,144,267	\$0	\$19,377,054	\$23,484,890	\$27,296	\$4,886,071	\$63,892,282	\$27,296	\$63,919,578
Neshoba	\$49,748,159	\$677,176	\$53,679,626	\$60,141,144	\$127,181	\$4,329,687	\$167,898,616	\$804,357	\$168,702,973
Newton	\$37,678,319	\$0	\$38,024,668	\$38,422,250	\$0	\$9,334,243	\$123,459,480	\$0	\$123,459,480
Noxubee	\$14,543,203	\$1,322,694	\$12,999,577	\$26,675,002	\$594,124	\$11,982,240	\$66,200,022	\$1,916,818	\$68,116,840
Oktibbeha	\$79,675,940	\$673,375	\$109,292,642	\$169,352,534	\$2,376,105	\$9,054,808	\$367,375,924	\$3,049,480	\$370,425,404
Panola	\$90,808,473	\$1,553,039	\$63,889,628	\$88,555,942	\$1,636,286	\$25,742,311	\$268,996,354	\$3,189,325	\$272,185,679
Pearl River	\$94,285,984	\$0\$	\$123,559,042	\$120,987,953	\$155,488	\$29,846,154	\$368,679,133	\$155,488	\$368,834,621
Perry	\$36,481,678	\$0	\$20,153,764	\$19,186,015	\$0	\$40,879,760	\$116,701,217	\$0	\$116,701,217
Pike	\$90,826,947	\$221,353	\$71,814,632	\$105,740,730	\$520,331	\$26,893,174	\$295,275,483	\$741,684	\$296,017,167
Pontotoc	\$53,249,927	\$8,421,144	\$53,880,827	\$54,541,840	\$2,584,739	\$2,816,260	\$164,488,854	\$11,005,883	\$175,494,737
Prentiss	\$28,087,262	\$3,954,034	\$42,307,058	\$43,171,731	\$1,216,824	\$2,830,431	\$116,396,482	\$5,170,858	\$121,567,340
Quitman	\$9,477,826	\$9,428	\$7,701,996	\$28,466,795	\$29,366	\$30,133,291	\$75,779,908	\$38,794	\$75,818,702
Rankin	\$416,993,755	\$25,143,905	\$509,196,492	\$519,799,108	\$11,055,472	\$75,157,503	\$1,521,146,858	\$36,199,377	\$1,557,346,235
Scott	\$54,638,859	\$21,291,200	\$38,154,314	\$55,538,506	\$8,963,619	\$9,066,670	\$157,398,349	\$30,254,819	\$187,653,168
Sharkey	\$9,179,966	\$0	\$5,452,946	\$23,088,077	\$189,969	\$9,463,337	\$47,184,326	\$189,969	\$47,374,295
Simpson	\$75,018,725	\$1,796,676	\$43,537,895	\$75,338,492	\$1,895,785	\$57,600,487	\$251,495,599	\$3,692,461	\$255,188,060
Smith	\$54,987,033	\$0\$	\$31,019,745	\$32,153,470	\$218,322	\$30,361,079	\$148,521,327	\$218,322	\$148,739,649
Stone	\$35,274,902	\$1,345,482	\$32,125,310	\$35,741,509	\$591,949	\$8,889,323	\$112,031,044	\$1,937,431	\$113,968,475
Sunflower	\$45,199,194	\$4,817,819	\$30,606,058	\$87,752,185	\$313,004	\$18,241,296	\$181,798,733	\$5,130,823	\$186,929,556
Tallahatchie	\$18,432,225	\$0	\$13,814,568	\$68,923,881	\$57,482	\$14,984,083	\$116,154,757	\$57,482	\$116,212,239
Tate	\$48,909,539	\$1,237,260	\$72,783,855	\$42,219,450	\$1,108,060	\$11,781,183	\$175,694,027	\$2,345,320	\$178,039,347
Tippah	\$35,989,835	\$9,763,471	\$37,701,789	\$36,542,203	\$2,505,919	\$3,909,263	\$114,143,090	\$12,269,390	\$126,412,480
Tishomingo	\$42,264,256	\$11,650,024	\$42,814,921	\$57,451,480	\$2,716,394	\$3,690,806	\$146,221,463	\$14,366,418	\$160,587,881
Tunica	\$105,735,544	\$0	\$12,258,089	\$127,456,640	\$0	\$14,537,803	\$259,988,076	\$0	\$259,988,076
Union	\$110,417,356	\$10,308,561	\$54,172,064	\$99,759,079	\$5,261,266	\$7,228,887	\$271,577,386	\$15,569,827	\$287,147,213
Walthall	\$24,464,273	\$0	\$27,976,332	\$26,204,164	\$0	\$23,131,640	\$101,776,409	\$0	\$101,776,409
Warren	\$192,050,331	\$0	\$118,967,699	\$194,019,827	\$0	\$106,638,805	\$611,676,662	\$0	\$611,676,662
Washington	\$102,470,926	\$3,279,870	\$74,832,607	\$143,282,312	\$2,177,749	\$89,524,869	\$410,110,714	\$5,457,619	\$415,568,333
Wayne	\$53,650,806	\$7,139,052	\$39,655,339	\$47,040,827	\$122,019	\$11,594,847	\$151,941,819	\$7,261,071	\$159,202,890
Webster	\$17,316,795	\$1,073,055	\$22,103,717	\$23,378,043	\$505,699	\$2,027,488	\$64,826,043	\$1,578,754	\$66,404,797
Wilkinson	\$17,673,696	S.	\$11,840,474	\$28,584,607	\$0	\$4,103,479	\$62,202,256	\$0	\$62,202,256
Winston	\$39,101,646	\$478,347	\$35,064,070	\$37,223,028	\$1,019,467	\$12,482,979	\$123,871,723	\$1,497,814	\$125,369,537
Yalobusha	\$21,434,991	\$14,507,287	\$21,687,684	\$19,885,745	\$3,519,250	\$5,778,265	\$68,786,685	\$18,026,537	\$86,813,222
Yazoo	\$51,469,445	\$17,185,556	\$36,488,301	\$73,281,012	\$600,703	\$26,371,114	\$187,609,872	\$17,786,259	\$205,396,131
Total	\$8,036,145,344	\$783,833,691	\$6,922,419,267	\$9,148,964,351	\$328,423,313	\$2,993,763,307	\$27,101,292,269	\$783,833,691 \$6,922,419,267 \$9,148,964,351 \$328,423,313 \$2,993,763,307 \$27,101,292,269 \$1,112,257,004 \$28,213,549,273	,28,213,549,273

Telephone Companies	2015	2014	2013	2012	2011	2010	2009	2008	2007	2006
AT&T Communications	\$5,200,000	\$5,400,000	\$5,400,000	\$5,600,000	\$5,900,000	\$6,700,000	\$7,000,000	\$8,100,000	\$8,800,000	\$11,400,000
ន់ Bellsouth Telecommunications, Inc.	\$259,600,000	\$282,900,000	\$267,000,000	\$282,000,000	\$296,600,000	\$308,700,000	\$322,100,000	\$325,800,000	\$315,300,000	\$324,000,000
ت - Centurylink Commications, Llc (fka	\$1,940,000	\$690,000	\$640,000	\$610,000	\$550,000	\$530,000	\$480,000	\$280,000	\$230,000	\$270,000
coreexpress, Inc.	1	!	1	!	;	!	;	;	;	;
Delta Telephone Company	\$1,540,000	\$1,470,000	\$1,500,000	\$1,520,000	\$1,700,000	\$2,080,000	\$2,800,000	\$2,930,000	\$3,050,000	\$3,160,000
France Telecom Ld Usa (fka Global	1	;	;	!	;	;	;	1	!	!
Jo B Franklin Telephone Company	\$4,500,000	\$5,000,000	\$5,000,000	\$4,900,000	\$4,900,000	\$5,500,000	\$7,000,000	\$7,900,000	\$8,000,000	\$7,600,000
Level 3 Communications, Inc.	\$6,700,000	\$4,200,000	\$4,100,000	\$4,200,000	\$4,000,000	\$4,260,000	\$4,950,000	\$5,680,000	\$6,430,000	\$5,820,000
ক চ Mci Metro Access Transmission	\$800,000	\$600,000	\$500,000	:	;	:	;	-	:	-
n Mci Worldcom Network Services,	\$2,400,000	\$2,600,000	\$2,500,000	\$2,800,000	\$3,600,000	\$3,900,000	\$3,600,000	\$3,800,000	\$2,000,000	\$2,530,000
अ d Mcleod Usa Network Services	!	;	:	!	-	!	;	;	;	;
Network Telephone Corporation	\$530,000	\$560,000	\$370,000	\$390,000	\$180,000	\$150,000	\$170,000	\$210,000	\$350,000	\$950,000
Qwest Communications, Inc.	1	\$1,280,000	\$1,240,000	\$1,260,000	\$540,000	\$500,000	\$540,000	\$580,000	\$770,000	\$380,000
Sprint Communications	\$1,000,000	\$1,400,000	\$2,200,000	\$2,200,000	\$2,600,000	\$2,400,000	\$2,500,000	\$2,600,000	\$2,900,000	\$2,000,000
wiltel Communications (fka Williams	1	1	;	1	1	!	;	i	!	!
Windstream-Kentucky Data Link	\$1,720,000	\$1,760,000	\$1,610,000	\$610,000	1	1	1	1	1	1
Worldcom	1	1	1	1	1	!	;	1	!	1
360Networks (Usa) Inc.	i	1	1	!	1	!	1	1	!	!
Total Telephone	\$285,930,000	\$307,860,000	\$292,060,000	\$306,090,000	\$320,570,000	\$334,720,000	\$351,140,000	\$357,880,000	\$347,830,000	\$358,110,000
Electric Companies	2015	2014	2013	2012	2011	2010	2009	2008	2007	2006
Entergy Mississippi, Inc. (fka MP&L)	\$509,000,000	\$486,000,000	\$479,000,000	\$435,800,000	\$407,800,000	\$375,600,000	\$359,500,000	\$365,600,000	\$351,600,000	\$325,600,000
Gulf Power Company	\$78,600,000	\$66,800,000	\$54,400,000	\$46,800,000	\$40,500,000	\$40,400,000	\$41,600,000	\$39,900,000	\$39,900,000	\$37,500,000
Mississippi Power Company	\$603,134,397	\$608,084,039	\$526,418,200	\$450,124,378	\$414,988,688	\$397,100,000	\$391,300,000	\$378,400,000	\$367,800,000	\$361,500,000
System Energy Resources, Inc	\$512,000,000	\$480,000,000	\$471,000,000	\$449,000,000	\$460,000,000	\$470,000,000	\$490,000,000	\$510,000,000	\$540,000,000	\$560,000,000
Total Electric	\$1,702,734,397	\$1,640,884,039	\$1,530,818,200	\$1,381,724,378	\$1,323,288,688	\$1,283,100,000	\$1,282,400,000	\$1,293,900,000	\$1,299,300,000	\$1,284,600,000

Oil & Gas Companies	2015	2014	2013	2012	2011	2010	2009	2008	2007	2006
S All American Pipeline (fka Scurlock	i	I	ļ	I	!	i	i	i	I	:
American Midstream (AlaTenn) (fka	\$169,000	\$173,000	\$170,000	\$169,000	\$169,000	\$174,000	\$180,000	\$180,000	\$200,000	\$200,000
, American Midstream (MidLA)	\$480,000	\$540,000	\$540,000	\$540,000	\$540,000	\$540,000	\$590,000	\$580,000	\$590,000	\$660,000
Anr Pipeline Company	\$9,900,000	\$10,100,000	\$10,400,000	\$11,100,000	\$11,200,000	\$11,000,000	\$11,300,000	\$11,800,000	\$12,000,000	\$10,800,000
Atmos Energy (fka Mississippi Valley	\$70,630,000	\$65,020,000	\$61,450,000	\$58,590,000	\$54,010,000	\$51,360,000	\$50,660,000	\$47,500,000	\$44,700,000	\$44,100,000
B P Oil Pipeline Company	1	!	;	1	1	!	1	1	;	
Cal-Ky Pipeline	\$14,100,000	\$10,200,000	;	1	1	!	1	1	;	
Capline System	\$11,500,000	\$12,000,000	\$11,900,000	\$15,300,000	\$15,300,000	\$16,100,000	\$16,300,000	\$16,700,000	\$18,000,000	\$18,800,000
Centennial Pipeline LLC	\$2,800,000	\$2,700,000	\$2,900,000	\$3,500,000	\$4,100,000	\$4,800,000	\$5,300,000	\$5,400,000	\$5,400,000	\$5,600,000
Centerpoint Energy - Entex (fka	\$12,800,000	\$11,700,000	\$11,700,000	\$11,600,000	\$11,200,000	\$10,900,000	\$11,400,000	\$11,080,000	\$10,800,000	\$11,100,000
Chevron Pipeline Company	1	i	;	1	1	;	1	1	;	;
Chunchula Pipeline Company, LLC	\$510,000	\$460,000	\$460,000	\$470,000	\$440,000	\$440,000	\$440,000	\$430,000	\$440,000	\$420,000
Colonial Pipeline Company	\$81,000,000	\$78,400,000	\$72,700,000	\$66,100,000	\$66,000,000	\$64,600,000	\$64,100,000	\$62,400,000	\$60,800,000	\$58,200,000
Columbia Gulf Transmission	\$18,300,000	\$18,000,000	\$16,700,000	\$15,800,000	\$14,600,000	\$15,300,000	\$16,400,000	\$14,400,000	\$13,000,000	\$13,400,000
Denbury Resources, Inc.	1	1	1	1	1	!	1	1	1	
Destin Pipeline Company, LLC.	\$37,370,000	\$29,945,000	\$30,605,000	\$38,500,000	\$39,500,000	\$40,300,000	\$39,400,000	\$39,400,000	\$41,200,000	\$42,700,000
Devon Energy Production Company	1	;	;	!	i	:	i	i	;	;
Dixie Pipeline Company	\$2,700,000	\$2,500,000	\$2,500,000	\$3,300,000	\$3,700,000	\$3,600,000	\$3,600,000	\$3,800,000	\$4,100,000	\$4,000,000
Enable Gas Transmission (fka Cen-	\$36,900	\$39,000	\$45,900	\$48,300	\$47,100	\$41,000	\$31,200	\$30,800	\$27,000	\$22,500
Enbridge Pipelines (MS) (fka Magno-	;	;	i	i	:	:	:	:	;	;
Eott Energy Pipeline (fka Hess	1	i	;	1	1	;	;	;	;	;
Fayetteville Express Pipeline LLC	\$34,100,000	\$33,800,000	\$32,800,000	\$29,600,000	\$27,100,000	;	1	;	;	;
Florida Gas Transmission Company	\$22,800,000	\$22,600,000	\$24,000,000	\$24,600,000	\$22,500,000	\$24,600,000	\$25,200,000	\$25,500,000	\$26,000,000	\$26,000,000
Genesis Crude Oil Lp (fka Howell	\$3,600,000	\$4,200,000	\$3,400,000	\$3,100,000	\$3,000,000	\$3,200,000	\$2,900,000	\$2,850,000	\$2,200,000	\$1,610,000
Gulf South Pipeline Company (fka	\$184,600,000	\$153,800,000	\$154,700,000	\$153,200,000	\$158,500,000	\$154,800,000	\$140,000,000	\$51,000,000	\$26,000,000	\$16,800,000
Gulfstream Natural Gas System	\$13,200,000	\$13,100,000	\$13,100,000	\$12,800,000	\$12,500,000	\$12,000,000	\$12,000,000	\$12,000,000	\$11,400,000	\$9,700,000
Midcontinent Express Pipeline	\$89,300,000	\$92,000,000	\$94,000,000	\$97,400,000	\$100,000,000	\$97,500,000	1	1	1	;
Mid-Valley Pipeline Company	\$7,500,000	\$8,700,000	\$7,700,000	\$7,600,000	\$4,600,000	\$3,800,000	\$3,700,000	\$3,600,000	\$3,300,000	\$3,300,000
Mississippi River Gas, LLC	\$215,000	\$209,000	\$209,000	\$238,000	\$275,000	\$262,000	\$279,000	\$297,000	\$280,000	\$316,000

Oil & Gas Companies	2015	2014	2013	2012	2011	2010	2009	2008	2007	2006
Parkway Pipeline LLC	\$17,900,000	\$19,100,000	:	;	!	!	i	;	!	:
Petal Gas Storage, LLC	;	\$23,600,000	\$25,900,000	\$26,400,000	\$26,400,000	\$24,300,000	\$22,900,000	\$21,000,000	\$20,600,000	\$20,600,000
Plains Pipeline	\$23,100,000	\$18,500,000	\$5,700,000	\$5,300,000	\$5,200,000	\$4,700,000	\$4,500,000	\$4,400,000	\$4,600,000	\$5,500,000
Plantation Pipeline Company Southcross Energy (Crosstex Energy) Aim Pipeline Company) (Mississing)	\$21,600,000	\$20,500,000	\$18,800,000	\$16,900,000	\$15,000,000	\$14,200,000	\$14,800,000	\$14,500,000	\$13,800,000	\$14,250,000
Fuel)	\$8,400,000	\$9,100,000	\$9,400,000	\$10,500,000	\$11,000,000	\$11,000,000	\$10,900,000	\$9,900,000	\$8,500,000	\$8,000,000
್ತು Southeast Supply Header	\$185,900,000	\$179,000,000	\$179,500,000	\$172,700,000	\$164,300,000	\$162,600,000	\$126,900,000	\$24,400,000	1	:
Southern Natural Gas Company	\$137,700,000	\$132,800,000	\$127,800,000	\$121,400,000	\$97,300,000	\$87,600,000	\$79,000,000	\$79,000,000	\$77,700,000	\$82,600,000
Tennessee Gas Pipeline Company	\$85,500,000	\$78,800,000	\$67,800,000	\$62,500,000	\$56,600,000	\$51,400,000	\$49,400,000	\$53,000,000	\$51,700,000	\$47,600,000
Texas Eastern Transmission	\$55,800,000	\$46,500,000	\$44,400,000	\$43,800,000	\$44,000,000	\$41,800,000	\$40,000,000	\$41,400,000	\$40,200,000	\$40,000,000
Texas Gas Transmission Corporation	\$100,500,000	\$97,300,000	\$101,200,000	\$100,500,000	\$102,300,000	\$98,300,000	\$76,800,000	\$25,500,000	\$23,500,000	\$23,200,000
Transco Gas Pipeline	\$38,600,000	\$41,400,000	\$46,700,000	\$48,400,000	\$43,200,000	\$43,500,000	\$40,600,000	\$39,600,000	\$40,800,000	\$42,200,000
Tri-States Ngl Pipeline, LLC	\$15,800,000	\$15,300,000	\$16,100,000	\$20,500,000	\$14,500,000	\$7,800,000	\$7,400,000	\$7,500,000	\$7,500,000	\$7,600,000
Trunkline Gas Company	\$9,240,000	\$9,410,000	\$9,120,000	\$8,950,000	\$8,800,000	\$8,800,000	\$8,500,000	\$8,200,000	\$7,500,000	\$6,700,000
Union Gas Company	1	1	1	1	1	1	1	1	!	:
Walthall Natural Gas Company	1	1	1	1	1	1	1	1	1	1
Willmut Gas & Oil Company	\$3,350,000	\$3,320,000	\$3,240,000	\$3,160,000	\$3,080,000	\$2,960,000	\$2,970,000	\$2,840,000	\$3,050,000	\$3,200,000
مول م این ادام تا	\$4 224 000 000	000 007 206 13 000 716 176 13 000 001 166 13	61 207 439 900	¢1 101 E4E 200	000 770 770 73 007 770 077 73	000 220 700 63	\$888 750 200	008 287 009	¢570 887 000	¢540 479 500
	21,321,000,900	21,204,010,000	71,401,034,700	71,174,303,300	71,140,701,100	\$1,074,277,000	\$800,430,200	\$640,167,600	22/7,000,700	7207,176,200

Transportation Companies	2015	2014	2013	2012	2011	2010	2009	2008	2007	2006
S Abx Air, Inc. (fka Airborne Express)	1	;	1	1	1	!	\$35,850	\$107,230	\$87,910	\$102,600
Air Wisconsin Airlines	\$403,200	\$430,560	\$364,030	;	;	\$730	1	\$196,320	\$602,830	!
Si Airtran Airways	1	!	;	;	\$64,670	\$20,300	\$187,830	\$185,500	\$786,340	\$423,250
Alabama & Gulf Coast Railroad	\$480,000	\$460,000	\$460,000	\$450,000	\$450,000	\$450,000	\$430,000	\$430,000	\$430,000	\$485,000
Alabama Southern Railroad, Inc.	\$84,000	\$52,000	\$46,000	\$46,000	\$44,000	\$39,000	\$36,000	\$37,400	\$27,000	\$1,800
Allegiant Air LLC	1	\$1,630	\$128,500	\$170,720	\$194,740	\$202,370	\$363,660	\$8,350	;	!
Atlantic Southeast Airline	1	1	1	\$3,597,650	\$2,967,940	\$2,250,500	\$2,246,770	\$2,765,620	\$2,760,030	\$2,767,740
Burlington Northern Santa Fe Rail-	\$17,100,000	\$16,500,000	\$15,500,000	\$12,700,000	\$11,900,000	\$10,400,000	\$8,800,000	\$8,500,000	\$7,500,000	\$6,600,000
Chautauqua Airlines	1	\$390	\$21,500	!	;	!	1	;	\$186,000	\$66,900
Colgan Air Inc	1	;	1	\$526,180	;	-	1	!	1	:
Columbus & Greenville Railway	\$5,700,000	\$5,500,000	\$4,500,000	\$3,150,000	\$1,950,000	\$1,540,000	\$970,000	\$600,000	\$550,000	\$550,000
o Comair	1	!	;	\$101,650	\$415,480	\$274,290	\$293,550	\$262,460	\$400,190	\$341,770
구 다 Continental Airlines	1	!	;	:	!	:	i	;	\$401,160	\$499,150
Csx Transportation,Inc.	\$8,600,000	\$8,400,000	\$8,400,000	\$8,500,000	\$7,900,000	\$6,600,000	\$6,200,000	\$5,700,000	\$5,380,000	\$4,900,000
	\$1,253,520	\$813,960	\$1,134,420	\$756,850	\$500,480	\$523,920	\$668,630	\$1,049,010	\$766,560	\$941,030
S Airlines (Nortnwest Airlink) (Express Airlines I)	i	\$31,110	\$906,400	\$797,710	\$1,650,320	\$2,572,570	\$2,683,510	\$2,388,400	\$1,699,300	\$768,280
Envoy Air, Inc. (fka American Eagle)	\$1,059,970	\$1,250,060	\$1,031,980	\$1,044,520	\$1,159,980	\$1,309,510	\$1,400,510	\$1,684,190	\$851,950	\$617,840
Express Jet Airlines (Continental	\$2,177,560	\$3,170,950	\$3,298,310	\$1,083,340	\$1,727,670	\$2,148,520	\$1,788,260	\$1,548,820	\$1,119,330	\$884,150
Fedex Express (fka Federal Express	\$110	;	\$160	\$150	\$8,690	!	\$4,590	\$2,900	\$800	\$2,510
Flagship Airlines	;	1	;	-	;	-	1	-	;	
Gloster Southern RR	1	1	1	\$108,000	\$136,000	\$75,000	\$23,000	\$23,000	\$23,000	\$23,000
Grand Trunk Railroad (CN/LCR)	\$88,800,000	\$81,200,000	\$77,700,000	\$72,500,000	\$69,900,000	\$64,600,000	\$63,100,000	\$41,725,000	\$39,530,000	\$37,330,000
Grenada Railway, LLC	\$1,500,000	\$1,580,000	\$1,670,000	\$1,730,000	\$1,860,000	\$1,860,000	1	;	1	!
Kansas City Southern Railway	\$33,400,000	\$29,900,000	\$26,500,000	\$23,200,000	\$20,900,000	\$17,400,000	\$17,100,000	\$15,700,000	\$14,100,000	\$12,350,000
M & B Railroad, LLC	\$710,000	\$700,000	\$710,000	\$710,000	\$620,000	\$640,000	\$600,000	\$650,000	\$670,000	\$570,000
Martinaire, Inc.	1	1	1	1	1	1	\$48,830	\$110,560	\$86,820	\$45,510
Meridian Southern Railway LLC	\$99,000	\$92,000	\$101,000	\$101,000	\$91,000	\$101,000	\$106,000	\$85,000	\$90,000	\$100,000
Mesa Airlines (U.S. Air Exp.) (Air	\$350	\$4,230	;	;	!	;	\$1,570	\$423,620	\$240,960	\$532,100
Mesaba Airlines	:	:	;	\$1,374,430	\$1,011,510	\$667,160	\$914,110	\$908,850	\$915,380	\$1,137,130
Minnesota Airlines, LLC Dba Sun	i	;	;	;	!	;	!	;	1	1
Mississippi & Skuna Valley RR	1	:	;	;	\$19,000	\$63,000	\$65,000	\$68,000	\$110,000	\$115,000
Mississippi Central RR	\$174,000	\$183,000	\$170,000	\$184,000	\$190,000	\$203,000	\$219,000	\$227,000	\$198,000	\$135,000

Transportation Companies	2015	2014	2013	2012	2011	2010	2009	2008	2007	2006
Mississippi Export RR	\$2,300,000	\$2,200,000	\$2,600,000	\$2,900,000	\$2,900,000	\$3,050,000	\$2,920,000	\$2,840,000	\$2,340,000	\$2,050,000
Mississippi Southern Railroad, Inc.	\$61,000	\$93,000	\$95,000	\$107,000	\$108,000	\$102,000	\$94,000	\$85,000	\$420,000	\$57,000
Natchez Railway, LLC	\$620,000	\$640,000	\$620,000	\$680,000	\$810,000	\$810,000	-	;	1	!
Norfolk Southern Corp.	\$27,100,000	\$26,800,000	\$26,300,000	\$24,700,000	\$23,900,000	\$22,800,000	\$22,000,000	\$20,700,000	\$19,200,000	\$17,000,000
Northwest Airlines, Inc.	1	1	;	1	1	!	\$3,610	\$5,310	\$595,530	\$576,780
Private Rail Car Assessment	\$52,437,421	\$46,968,457	\$40,758,554	\$33,223,336	\$33,439,667	\$36,775,214	\$36,574,142	\$37,282,022	\$33,332,485	\$30,838,741
PSA Airlines	\$1,328,690	\$1,314,020	\$1,269,090	\$1,300,140	\$1,376,900	\$1,287,100	\$740,190	\$295,570	1	:
Redmont Railway Company, Inc.	1	1	\$40,000	\$50,000	\$50,000	!	1	!	1	1
Reno Air	1	1	1	!	1	!	;	1	1	1
Republic Airline, Inc.	\$638,820	\$1,004,690	\$484,490	1	!	1	1	!	1	
Ripley & New Albany Railroad (fka	\$109,000	\$109,000	\$99,000	\$105,000	\$90,000	\$92,000	\$94,000	\$124,000	\$154,000	\$174,000
Shuttle America Corporation	1	1	!	!	!	1	1	!	\$83,000	!
Silver Airways	\$122,890	\$94,750	\$94,750	!	1	!	;	1	1	1
Simmons Airlines Inc.	1	1	1	!	1	1	;	1	!	!
Skybus Airlines Inc.	1	1	!	!	!	!	1	\$50,600	1	!
Skywest, Inc.	1	1	1	!	1	1	1	1	1	1
Songbird Airway	1	!	;	!	;	1	;	;	!	!
Southwest Airlines Company	1	\$1,320,120	\$2,209,170	\$1,528,190	\$1,395,880	\$2,525,490	\$1,609,310	\$2,131,530	\$2,030,050	\$1,359,750
Trans World Airlines, Inc.	1	1	!	1	1	!	1	!	1	!
U.S. Air Express	1	1	1	!	1	!	;	1	1	1
United Continental Holdings, Inc.	\$11,770	!	;	!	;	1	;	;	!	!
United Parcel Service Company	\$2,163,480	\$2,193,780	\$2,119,770	\$2,008,600	\$2,019,650	\$1,960,210	\$1,972,880	\$1,923,820	\$1,422,600	\$1,056,760
Valujet Airlines, Inc.	1	1	:	!	;	!	;	;	1	!
Vicksburg Southern Railroad	\$97,000	\$88,800	\$75,600	\$67,500	\$71,000	\$73,000	\$71,000	\$84,000	\$69,000	1
Wings West Airlines (American	;	;	!	!	!	1	:	!	1	!
Xtra Airways (Tem Enterprises)	\$3,650	1	:	!	!	1	\$3,510	!	1	;
Total Transportation	\$248,535,431	\$233,096,507	\$219,407,724	\$199,501,966	\$191,822,577	\$183,415,884	\$174,369,312	\$150,909,082	\$139,160,225	\$125,402,791
Total Public Service &	\$3,558,200,728	\$3,446,656,546	\$3,249,925,824	\$3,081,881,644	\$2,976,642,365	\$2,875,512,884	\$2,696,359,512	\$2,442,876,882	\$2,366,177,225	\$2,337,291,291

Total Assessments for all Counties Calendar Years 2007 through 2015

\$208,938,419	\$207,697,237 \$231,903,486	\$243,320,620 \$239,374,981	\$241,512,367 \$230,815,110	\$238,784,898	\$242,865,663	\$247,482,300 \$224,300,825	\$254,986,415 \$231,094,646	\$272,930,499 \$239,598,649
\$97,458,886 \$156,123,356 \$67,578,234	\$98,868,157 \$164,525,205 \$70,341,377	\$99,361,166 \$176,588,678 \$69,083,976	\$97,485,497 \$175,490,603 \$68,021,978	\$94,516,398 \$187,347,689 \$68,001,690	\$95,205,172 \$214,274,672 \$68,740,747	\$94,502,597 \$185,946,019 \$70,982,341	\$98,229,325 \$185,714,916 \$77,379,977	\$102,798,441 \$192,336,888 \$73,846,992
\$274,764,857	\$273,674,833	\$273,035,748	\$281,765,264	\$313,352,976	\$291,846,870	\$321,272,272	\$298,373,053	\$309,744,999
\$79,543,565	\$78,106,407	\$78,569,641	\$79,855,876	\$82,114,511	\$81,426,931	\$83,205,582	\$85,219,371	\$94,244,251
\$47,154,452	5/6,590,745	589.460.124	5/3,351,838	\$73,119,988	590,966,661	\$74,132,079 \$92,901,759	5/5,806,786	592,043,251
\$186,062,953	\$203,010,823	\$210,425,338	\$226,089,772	\$231,320,750	\$232,914,681	\$257,934,325	\$288,942,305	\$277,925,833
\$58,088,166	\$59,334,487	\$66,499,450	\$67,655,312	\$68,618,894	\$66,877,049	\$72,176,335	\$71,667,399	\$76,956,471
\$141,807,658	\$139,279,562	\$157,372,406	\$173,881,167	\$174,600,554	\$183,532,400	\$183,548,696	\$188,566,291	\$187,435,659
\$140,948,189	\$143,619,307	\$140,255,782	\$140,335,263	\$138,766,938	\$138,198,138	\$138,784,290	\$139,891,730	\$142,691,395
51/0,985,862	\$1/4,833,343	\$179,368,233	\$181,417,110	\$195,603,947	5197,021,253	570,767,675	\$208,088,029	\$212,911,086
\$167,669,119 \$169 213 874	\$174,332,300	\$201,603,332	\$204,739,199 \$205 118 837	\$203,329,437 \$206 282 658	\$200,267,440 \$215 997 645	\$208,037,674 \$222 105 648	\$212,636,337 \$225 593 477	\$216,930,336
\$1,439,994,930	\$1.537.222.675	\$1.572.474.660	\$1.553.344.200	\$1.573,224,279	\$1,602.315.603	\$1.643.505,682	\$1.612.629.468	\$1,659,899,515
\$526,557,707	\$543,891,315	\$625,551,991	\$636,375,500	\$598,725,597	\$610,939,796	\$637,774,611	\$644,502,157	\$661,449,806
\$62,252,210	\$63,093,177	\$61,831,703	\$59,837,426	\$58,535,057	\$58,859,006	\$58,540,862	\$59,753,377	\$61,789,985
\$118,318,771	\$128,904,621	\$152,790,353	\$156,731,301	\$156,131,859	\$159,033,503	\$160,797,910	\$162,761,903	\$177,332,576
\$72,811,280	\$79,674,374	\$139,416,099	\$96,552,359	\$99,887,380	\$101,473,879	\$105,798,931	\$110,144,501	\$122,763,848
\$180,019,958	\$176,504,075	\$181,547,645	\$180,303,025	\$181,755,567	\$192,192,675	\$216,330,081	\$194,287,752	\$199,932,501
\$450,611,059	\$500,457,420	\$528,654,186	\$560,155,065	\$549,041,797	\$543,397,059	\$540,343,114	\$553,798,741	\$554,661,140
\$1,624,257,727	\$1,945,757,400	\$1,988,959,815	\$2,002,889,027	\$2,006,691,249	\$2,001,953,709	\$2,015,020,294	\$2,013,589,745	52,033,616,836
\$1,670,723,220	\$1,865,928,469	51,861,137,822	\$1,883,977,608	\$1,862,955,957	\$1,870,995,448	\$1,890,989,151	\$1,897,073,303	\$1,901,775,729
\$107,580,309	\$106,278,217	\$121,800,309	\$118,354,4/1	\$113,636,190	\$114,029,133	\$116,602,478	\$117,911,109	\$124,353,244
\$54,475,951	\$55,963,763	\$68,900,176	\$74,506,625	\$74,731,662	\$77,623,287	578,894,648	\$77,883,649	579,157,431
\$21,/21,/46	\$21,6/3,660	\$21,081,435	\$21,029,039	\$21,365,392	\$23,191,637	\$24,789,702	\$25,544,201	\$26,/6/,888
\$122,502,755	\$121,454,620	\$123,973,439	\$128,915,535	\$124,327,682	\$131,/9/,0/9	\$129,855,924	\$134,825,156	\$139,761,028
\$1,421,316,312 \$119 547 124	\$1,005,341,710	\$1,040,001,049	\$1,005,001,027	\$1,362,993,963 \$162_832_653	\$1,700,692,493 \$193 481 566	\$1,037,7290,431 \$198 647 994	\$1,745,170,912	\$2,096,730,424
\$57,940,376	\$44,205,368	\$43,584,241	\$41,657,619	538, 593, 365	\$38,679,381	\$43,440,860	\$42,067,741	\$47,658,126
\$78,555,472	\$80.597.246	\$90.851.479	\$92,648,144	\$92,101,608	\$94,787,149	\$97,553,724	\$99,974,385	\$106,828,566
\$442,884,029	\$457,668,608	\$479,790,534	\$507,716,885	\$503,059,809	\$513,368,584	\$517,167,208	\$525,526,763	\$529,881,787
\$52,952,873	\$52,389,869	\$47,360,468	\$53,484,357	\$52,370,106	\$77,127,904	\$134,499,038	\$205,031,962	\$191,148,432
\$416,434,826	\$439,946,583	\$473,231,269	\$476,357,659	\$479,719,098	\$498,127,114	\$525,198,695	\$551,159,441	\$580,511,559
\$433,237,320	\$465,313,036	\$478,391,088	\$480,386,840	\$484,719,265	\$490,972,891	\$521,957,700	\$510,623,312	\$523,854,842
\$515,702,921	\$596,179,798	\$606,163,460	\$605,087,555	\$599,939,516	\$591,468,749	\$610,797,876	\$620,275,710	\$626,866,895
\$120,701,971	\$126,989,004	\$130,249,642	\$124,488,139	\$124,271,562	\$125,647,383	\$131,013,282	\$133,021,618	\$135,412,493
\$119,173,002	\$115,602,919	\$116,457,700	\$117,286,358	\$118,738,978	\$87,668,995	\$119,494,241	\$118,901,043	\$119,308,435
\$762,996,489	\$809,057,732	\$811,198,404	\$810,909,139	\$815,449,838	\$849,109,078	\$834,344,437	\$888,320,220	\$902,338,630
\$225 553 224	477 477	\\\\\\\\\\\\\\\\\\\\\\\\\\\\\\\\\\\\\\	101					

Total Assessments for all Counties Calendar Years 2007 through 2015

County	2007	2008	2009	2010	2011	2012	2013	2014	2015
Lincoln	\$242,816,275	\$238,594,501		\$257,691,039	\$265,111,533	\$261,667,056	\$271,938,608	\$268,888,330	\$285,042,691
Lowndes	\$556,651,959	\$756,411,016	\$785,104,421	\$911,171,951	\$907,886,499	\$957,128,847	\$1,009,533,390	\$1,018,755,514	\$1,034,806,884
Marion	\$1,41,740,692	\$142.394.604	\$1,261,011,167	\$11,300,410,700	\$1,300,202,746	\$1,360,313,131	\$1157.582.816	5168.037.939	5166,323,428
Marshall	\$194,796,715	\$236,195,729		\$224,949,716	\$223,455,628	\$232,607,024	\$236,964,780	\$240,672,399	\$275,893,497
A Monroe	\$280,906,990	\$286,615,187	\$290,521,456	\$307,257,606	\$308,518,002	\$313,080,224	\$315,289,829	\$321,115,746	\$338,891,161
Montgomery	\$58,877,919	\$59,123,505		\$57,671,701	\$62,103,662	\$61,485,907	\$62,519,532	\$63,136,281	\$63,919,578
B Neshoba	\$152,744,685	\$168,389,155		\$160,564,843	\$162,145,822	\$162,323,517	\$164,163,057	\$169,896,274	\$168,702,973
Newton	\$107,978,153	\$108,238,263		\$111,473,897	\$109,757,508	\$111,646,853	\$115,439,513	\$121,615,678	\$123,459,480
Noxubee	\$63,905,684	\$64,036,570	\$61,990,092	\$63,541,129	\$65,004,210	\$64,528,143	\$66,837,187	\$68,228,914	\$68,116,840
🖁 Oktibbeha	\$297,314,217	\$298,060,500	\$307,232,657	\$327,570,689	\$330,275,356	\$336,923,746	\$342,468,610	\$357,979,085	\$370,425,404
Panola	\$263,192,055	\$264,701,052	\$275,487,756	\$272,002,719	\$312,958,667	\$322,520,685	\$251,600,781	\$260,566,502	\$272,185,679
Pearl River	\$318,955,067	\$374,913,524	\$379,184,098	\$374,542,204	\$371,178,713	\$352,743,797	\$366,106,027	\$361,345,896	\$368,834,621
S Perry	\$94,562,724	\$93,477,349	\$103,324,964	\$107,724,311	\$105,711,025	\$106,747,220	\$104,449,025	\$105,879,535	\$116,701,217
Pike	\$245,840,091	\$281,450,065	\$283,803,998	\$284,173,285	\$283,343,649	\$278,870,851	\$285,961,329	\$291,135,793	\$296,017,167
Pontotoc	\$160,716,010	\$170,645,490	\$171,619,370	\$168,587,046	\$170,281,386	\$175,572,974	\$170,246,843	\$174,638,058	\$175,494,737
Prentiss	\$126,205,107	\$124,706,675	\$127,735,998	\$132,601,702	\$129,064,764	\$131,052,016	\$131,806,367	\$133,910,807	\$121,567,340
[»] Quitman	\$52,143,092	\$50,778,711	\$46,819,214	\$46,912,096	\$65,264,808	\$67,714,269	\$70,343,765	\$73,090,483	\$75,818,702
Rankin	\$1,215,738,409	\$1,406,319,162	\$1,410,878,351	\$1,432,119,584	\$1,439,772,130	\$1,456,507,829	\$1,490,206,167	\$1,531,136,493	\$1,557,346,235
Scott	\$162,574,842	\$169,492,088	\$169,679,072	\$179,273,753	\$174,464,846	\$178,223,824	\$176,402,673	\$178,549,052	\$187,653,168
Sharkey	\$40,085,113	\$39,547,776	\$39,745,967	\$38,854,974	\$40,267,304	\$42,065,163	\$44,113,162	\$45,517,791	\$47,374,295
Simpson	\$150,135,071	\$159,751,885	\$191,052,668	\$199,342,715	\$228,894,710	\$229,579,502	\$240,007,908	\$239,937,208	\$255,188,060
Smith	\$99,803,232	\$103,445,218	\$93,714,727	\$127,361,734	\$126,705,362	\$133,330,406	\$137,580,602	\$145,722,929	\$148,739,649
Stone	\$97,954,007	\$100,712,019		\$109,888,140	\$109,901,493	\$112,578,550	\$111,167,478	\$112,082,150	\$113,968,475
Sunflower	\$167,542,272	\$169,790,118	\$167,066,598	\$170,705,673	\$172,135,194	\$179,795,814	\$176,510,521	\$181,146,037	\$186,929,556
Tallahatchie	\$85,351,884	\$89,489,208	\$109,456,074	\$89,344,808	\$102,633,373	\$104,437,119	\$108,044,759	\$111,746,584	\$116,212,239
Tate	\$159,017,170	\$162,126,340	\$168,035,256	\$168,255,671	\$167,201,266	\$172,872,680	\$167,036,786	\$169,240,468	\$178,039,347
Tippah	\$118,849,280	\$120,453,110	\$117,325,202	\$113,398,059	\$117,780,469	\$119,053,355	\$119,881,841	\$119,926,180	\$126,412,480
Tishomingo	\$136,984,373	\$141,566,885	\$150,225,308	\$147,380,386	\$145,402,677	\$148,419,875	\$153,144,530	\$157,451,664	\$160,587,881
Tunica	\$264,732,788	\$260,010,701	\$254,765,814	\$247,809,202	\$242,046,533	\$237,754,888	\$255,867,526	\$261,892,238	\$259,988,076
Union	\$157,786,967	\$158,975,306	\$159,798,972	\$203,457,509	\$205,756,808	\$271,943,513	\$273,127,870	\$279,892,737	\$287,147,213
Walthall	\$86,917,492	\$87,722,731		\$91,730,463	\$93,905,053	\$95,326,373	\$95,342,772	\$100,625,124	\$101,776,409
Warren	\$555,970,671	\$556,283,044	\$602,724,336	\$620,305,021	\$613,217,085	\$598,170,580	\$599,869,379	\$598,386,674	\$611,676,662
Washington	\$364,866,604	\$369,252,882	\$391,941,717	\$387,106,438	\$387,766,336	\$399,175,314	\$409,336,027	\$414,706,947	\$415,568,333
Wayne	\$133,871,395	\$139,198,039		\$150,702,509	\$148,521,680	\$148,152,878	\$153,120,993	\$155,426,140	\$159,202,890
Webster	\$62,942,969	\$61,781,778	\$61,029,503	\$63,086,129	\$63,336,043	\$62,084,797	\$62,403,445	\$91,724,828	\$66,404,797
Wilkinson	\$58,068,374	\$58,352,945	\$58,557,112	\$59,853,294	\$60,475,772	\$57,769,289	\$56,606,711	\$56,826,360	\$62,202,256
Winston	\$104,052,453	\$119,292,264	\$121,058,955	\$118,229,628	\$117,597,633	\$122,214,197	\$124,899,704	\$120,687,017	\$125,369,537
Yalobusha	\$69,769,719	\$70,701,930	\$74,525,392	\$72,556,170	\$71,623,875	\$73,937,730	\$78,865,064	\$81,588,369	\$86,813,222
Yazoo	\$157,292,575	\$168,834,882	\$170,883,025	\$172,898,052	\$180,184,249	\$182,283,657	\$190,749,480	\$193,817,258	\$205,396,131
Grand Totals	\$22,534,224,825\$24,511,868,543\$25,252,995,	24,511,868,543\$	25,252,995,244\$:	25,667,614,569\$	25,699,535,798\$	26,189,551,662\$	26,730,160,346\$.	244\$25,667,614,569\$25,699,535,798\$26,189,551,662\$26,730,160,346\$27,278,254,745\$28,213,549,273	28,213,549,273



Photographer: Winfred Moncrief October 22, 1964 Lamar County (Miss.) (courtesy of MDAH)

Contact and Mailing Information

Mailing Addresses

Correspondence Call Center 601-923-7700 Income Tax (for refund) P.O. Box 23058 P.O. Box 1033 Jackson, MS 39225-3058 Jackson, MS 39215-1033 601-923-7393 Bankruptcy Other Tax Returns **Motor Vehicle Licensing** Income Tax Refund 601-923-7801 P.O. Box 23050 P.O. Box 1140 Jackson, MS 39225-3050 Jackson, MS 39215-1140 Liens, collections 601-923-7391 Review Board **Titles** 601-923-7700 Registration P.O. Box 22828 P.O. Box 1383 Jackson, MS 39225 Jackson, MS 39215-1383 Review Board 601-923-7440 Fax: 601-923-7844 Titles (Motor Vehicles) 601-923-7200

Taxpayer Service Offices

Main Office/Jackson District

Mailing Address:

P.O.Box 1033 Jackson, MS 39215-1033

Physical Address:

500 Clinton Center Drive Clinton, MS 39056 Phone: (601)923-7300 Fax: (601)923-7318

Brookhaven District

P.O.Box 3999 Brookhaven, MS 39603-7999

Physical Address:

1385 Johhny Johnson Dr. Brookhaven, MS 39601

Phone: (601)833-4761 ABC: (601)833-4778 Fax: (601)833-3096 Phone: (662)449-5150 Fax: (662)449-5163

Mailing Address:

Greenwood District Mailing Address:

P.O.Drawer D Greenwood, MS 38935-0420

Physical Address:

200 E. Washington St., Suite 125 Greenwood, MS 38930

Phone: (662)453-1742 Fax: (662)453-7981

Gulf Coast District Mailing Address:

1141 Bayview Avenue., Ste 400 Biloxi, MS 39530-1601

Physical Address:

1141 Bayview Avenue., Ste 400 Biloxi, MS 39530-1601

Phone: (228)436-0554 Fax: (228)436-0964

Alcoholic Beverage Control

Physical Address **Mailing Address** 1286 Gluckstadt Road P.O. Box 540

Madison, MS 39110 Madison, MS 39130-0540

Phone: 601-856-1301 **ABC Permit Bureau**

Fax: 601-856-1390 601-856-1330 **Hattiesburg District** Mailing Address:

P.O.Box 1709 Hattiesburg, MS 39403-1709

Physical Address:

17 JM Tatum Industrial Dr. Ste 2 Hattiesburg, MS 39401

Frequently Called Phone Numbers

Phone: (601)545-1261 Fax: (601)584-4051

Hernando District Mailing Address:

2631 McIngvale Road, Suite 116 Hernando, MS 38632

Physical Address:

2631 McIngvale Road, Suite 116 Hernando, MS 38632

Meridian District Mailing Address:

P.O.Box 5794 Meridian, MS 39302

Physical Address:

900 Highway 19 South Meridian, MS 39301 Phone: (601)483-2273 Fax: (601)693-2473


Tupelo District Mailing Address:

P.O.Box 3000 Tupelo, MS 38803

Physical Address:

1935 McCullough Blvd. Tupelo, MS 38801 Phone: (662)842-4316 Fax: (662)842-5041







@MSDeptofRevenue

@MSAlcoholicBeverageControl



@MSDeptofRevenue

Mississippi Department of Revenue P.O. Box 22828 Jackson, MS 39225 500 Clinton Center, Clinton, MS 39056

(601) 923-7700

www.dor.ms.gov

Date of Publication: December 2016

Photographs courtesy of the Archives and Records Services Division, Mississippi Department of Archives and History as indicated (MDAH)

Employee Honors and Service Award Photos taken by Carlton McGrone