OF ENT PART M SIPPI S S SI

Annual Report Fiscal Year 2015

Taxes and Fees Administered by the Department of Revenue

Sales Tax §27-65-13 Use Tax §27-67-5 Amusement or Admissions Tax §27-65-22 Contractor's Tax §21-65-21 Casual Auto Sales §27-65-201 City Utility Tax §21-33-201 Motor Vehicle Rental Tax §27-65-231 Occupancy Tax, various Tourism and Economic Development Taxes (78 Levies) Waste Tire Disposal Fee §17-17-423(1) Income Tax §27-7-5 S Corporations §27-8-7 Franchise §27-13-5, §27-13-7 Withholding §27-7-305 Estimate Payments §27-7-319 Withholding Gaming Winnings §27-7-901, §27-7-903 Estate Tax §27-9-5 Gasoline §27-55-11 Aviation Fuel §27-55-11 Un-dyed Diesel §27-55-519, §27-55-521 Dyed Diesel §27-55-519 Aircraft Fuel §27-55-519 Compressed Gas/Motor Fuel §27-59-11 Compressed Natural Gas /Motor Fuel §27-59-11 Lubricating Oil §27-57-11 Environmental Protection Fee §49-17-407(2) Propane Education §75-57-119 Compressed Gas §27-59-307 Compressed Gas §27-59-49 Locomotive Fuel §27-59-307, §27-59-321 Sea Wall §65-33-47 Compressed Gas §27-59-11(3), §27-59-11(4) International Fuel Tax Agreement (IFTA) §27-61-20 Titles Motor Vehicles and Manufactured Homes §63-21-3 International Registration Plan (IRP) §27-19-143 Road and Bridge Privilege Tax §27-19-1 Private carrier of passengers §27-19-5 §27-19-5 Church or School Bus §27-19-9 Trailer Tags §27-19-17 Dealer Tags §27-19-309(7) Registration §27-19-43(3)(a) and (b)

Alcoholic Beverages Excise Tax §27-71-7 Alcoholic Beverages Permit Fees §27-7-5 Alcoholic Beverages Mark-up §27-7-11 Native Wine §67-5-13 Beer and Light Wine §27-71-307 Beer Permits §27-71-303 Tobacco, Cigarettes §27-69-13(a) Other Tobacco Products §27-69-13(b) Non-Settling Tobacco Manufacturers §27-70-5 Insurance Premium §27-15-103 State Fire Academy Tax §45-11-5(1) **County and Municipal Volunteer Fire Department** Tax §45-11-5(3) Fireman and Police Tax §21-29-229 Gaming §75-76-183 License Fee (Gaming Manufacturer, Seller or Distributor) §75-76-79 License Fee Based on Number of Games §75-76-191 Gross Revenue Fee §75-76-177 Municipal/County Fee §75-76-195 City/County Gross Revenue Tax (14 local levies) Gas Severance §27-25-703 Oil Severance §27-25-503 Timber Severance §27-25-1 E- 911 §19-5-357 Prepaid Wireless Charge §19-5-343 Hazardous Waste §17-17-53 Installment Loan (Finance Privilege) §27-21-3 Non hazardous Waste §17-17-219 Municipal Gas Utility §77-11-201 Railroad Regulatory §77-9-493 Statewide Privilege Tax Telephones §27-15-153 Statewide Privilege Tax Railroad §27-15-157 Statewide Privilege Tax Pipeline §27-15-165 Statewide Privilege Tax Electrical Company §27-15-155 Utility Regulatory Tax §77-3-87 Homestead Exemption §27-33-1 Industrial Exemptions §27-31-101 Nuclear in lieu Tax §27-35-309 Rail Car in Lieu §27-35-515 Legislative Tag Credit §27-51-101 TVA in lieu §27-37-303

Alcohol, Beer, Tobacco

Insurance

Gaming

Severance

Miscellaneous Taxes

Property

Mississippi Department of Revenue

Table Of Contents

Letter from the Commissioner	5	Alcoholic Beverages	109
Employee Honors		Collections and Transfers	
		Operations Statement	
Agency Overview	10	Permit Fee Distributions	
Mission & Goals		Wet Dry Listing	
Organization			
Receipts and Transfers Summary	15	Petroleum Taxes	119
General Fund Transfers		Transfers	
Special Fund Transfers		Distributions to Counties	
		Quantities and Collections by Fuel Type	
Sales Tax	23		
Summary of Collections & Transfers		Road and Bridge Privilege Taxes	129
Transfers to Municipalities		Receipts and Distributions	
Special Tax Transfers to Counties and Cities		Motor Vehicle Registrations	
City Utility and Motor Vehicle Rental Tax Payments		Special Plates	
Classification of Sales by Industry Groups		Titles	
Classification of Sales by City & County			
		Property Taxes	137
Income Tax	93	Homestead Exemption	
Summary of Receipts & Transfers		In Lieu (TVA, Rail Car, Nuclear)	
Individual Income and Corporate Statistics		Ad Valorem Assessments	
Individual Income Reported County			
Corporate and Franchise Reported by County		Performance Report (Selected Pages)	163
Gaming and Severance Taxes	103	Contact Information	181
Gaming Receipts and Transfers			
Severance Taxes Receipts and Transfers			

Severance Tax Transfers to Counties





To the Governor, Legislature, and the People of Mississippi:

I am pleased to present this annual report of activities for the Mississippi Department of Revenue for Fiscal Year Ending June 30, 2015. This report provides a general overview and summary statistical data for the taxes we administer.

During FY15, the Department continued its efforts toward improving the services we provide by continuously evaluating procedures and implementing needed changes. It remains our goal to maximize the return on our human, technical, and financial resources to ensure quality results are achieved with the least possible expenditure of public funds.

Accomplishments for FY 2015 include:

- DOR collected \$7.8 billion in State, Local, and Special Fund Revenue. This is an increase of \$216.1 million, or 2.8% more than the previous year. It costs less than one penny to collect each dollar of revenue.
- The agency successfully implemented the 4th phase of the Mississippi Automated Revenue System (integrated tax system, MARS) with the implementation of the Petroleum and Miscellaneous taxes. Information for the 2.8 million taxpayers is now managed in the system that replaced 23 different legacy systems.
- DOR continued to provide taxpayers more online options for filing and payment of taxes through MARS. Taxpayers are provided with online access, review, and update ability to their account information through the system. The number of active taxpayers utilizing TAP (Taxpayer Access Portal) increased to 152,548 a 24.9% increase over the prior year. During this year, 84.4% of all tax revenue was received electronically, and 83% of Individual Income Tax Returns were filed electronically through 3rd party providers.
- DOR has continued its focus on reducing fraud risk through additional enhancements to our technology platforms. The DOR has deployed a variety of ways to check returns for fraud. These activities help protect taxpayers from ID theft, protect their refunds, and protect the state from issuing fraudulent refunds by ID theft criminals.
- We continue to make improvements in responding to taxpayer customer service needs. We have improved the total answer percentage for all calls received. The average wait time (on hold) for a taxpayer is less than 1 minute. 149,626 correspondence cases were completed, and 485 private letter rulings were issued.
- DOR continues efforts to improve taxpayer compliance. Year-end results reveal \$130 million of "finally determined tax liabilities" (established tax debt) was collected in FY15, a 13% increase over the previous year. Auditors produced \$155.8 million showing that 85% of all audits resulted in adjustment. And, criminal investigators sent 21 cases to the District Attorneys for prosecution.

We hope that the Annual Report provides you with helpful information and that you will see how the Department of Revenue performs our statutory responsibilities fro the citizens and taxpayers of the State of Mississippi. Thank you for the support you continue to provide.

Lemorgan

J.Ed Morgan Commissioner of Revenue





Becky Stocke, Employee of the Year

Becky Stocke began her career as an auditor with the agency in the Senatobia District Office over 30 years ago. During that time she has obtained great knowledge of the sales tax law and has performed audits on all types of industries. She has trained and mentored numerous auditors and still takes time to offer assistance to our newest auditors by fielding any questions they may have. She accepts all assignments graciously and willingly tackles every challenge head on. Becky approaches every audit assignment with a positive attitude and diligent work ethic which has contributed to her consistently being a million dollar producer for the agency. She has managed to prioritize and balance her work load in order to provide her taxpayers with excellent service. Becky has handled even the most difficult taxpayers and/or their representatives with the highest level of professionalism while ensuring proper law applicability and agency integrity.



Pictured (I to r): Becky Stocke, Tax Auditor and Meg Bartlett, Associate Commissioner

DOR Employees of the Month



Back Row: Anita Ford, Revenue Officer; Matt Mulvihill, Business Systems Analyst; Richard Smith, Systems Manager; Paul Thompson, Graphic Reproduction Specialist; Becky Stocke, Tax Auditor.

Front Row: Yvette Williams, Senior Legal Secretary; Sheena Carr, Division Director; Commissioner Morgan; Sandrel Nichols, Tax Revenue Analyst; Paulette Cole, Tax Revenue Analyst; Anita Marshall, Tax Revenue Analyst.

Not pictured: Carolyn Knox, Tax Revenue Analyst; Sally Ross-Davis, Tax Auditor.

DOR Employees Honored for Years of Service



Thirty Years Service

Commissioner Morgan and Richard Smith, Systems Manager, Systems Delivery.

Not pictured: Tanya Whitaker, Tax Revenue Analyst; Kathie Cummings, Tax Auditor; Katherine Hampton, Division Director; Dennis Banyard, Branch Director.



Twenty-Five Years Service

Back Row: Tosha Hinton, Tax Auditor; Glenn Boyette, Deputy Office Director; Mickey Myers, Revenue Officer.

Front Row: Sonja Byars, Deputy Bureau Director; Kathy Drake, Tax Revenue Analyst; Commissioner Morgan; Evelynn Lewis, Tax Revenue Analyst; Cynda Wimberly, Tax Auditor.

Not Pictured: Darla Griffin, Bureau Director; Charmin Tillman, Office Director; Margaret Terry, Division Director; Ray Raybon, Jr., Revenue Officer; Lisa Purry, Division Director.

DOR Employees Honored for Years of Service



Twenty Years Service

Back Row: Katherine Evans, Tax Revenue Analyst; Patrick Lewis Tax Revenue Analyst; Andy Creel, ABC Agent-In-Charge, ABC Enforcement; Greg Riley, Division Director; Beverly Watkins, Tax Revenue Analyst; Betornia Vaughn, Tax Revenue Analyst; Brenda Alexander, Tax Revenue Analyst.

Front Row: Tina Warden, Division Director; Andrea Daves, Deputy Bureau Director; Commissioner Morgan; Marilyn Killingsworth, Revenue Officer; Tina Johnson, Tax Revenue Analyst; Jan Craig, Associate Commissioner.

Not pictured: Nancy Burgess, Data Entry Operator; Thomas Turnipseed, Tax Auditor.



Fifteen Years Service

Back Row: Shelia McCollum, Tax Revenue Analyst; Felicia Daniel, Tax Revenue Analyst; Matt Mulvihill, Business Systems Analyst; Ruby Clay, Tax Revenue Analyst; Lisa Chism, Deputy Office Director; Jeff Foreman, Bureau Director, Property Tax; Kim Mason, Tax Revenue Analyst; Elizabeth Thornton, Tax Auditor; Aaron Robinson, Staff Officer; Selena Shears, Tax Revenue Analyst; Katherine Lambert, Tax Processor.

Front Row: Kathy Davis, Revenue Officer; Lynn Reagin, Senior Systems Administrator; Stephanie Clark, Business Systems Analyst; Commissioner Morgan; Barbara Fields, Senior Programmer Analyst; Lorin Wilmoth, Tax Revenue Analyst; Babbie Murray, Data Entry Operator; Teresa Beluso, Deputy Bureau Director.

Not pictured: Cathy Cheatham, Tax Revenue Analyst; Misty Dukeminier, Tax Auditor; Maurice Greenwood, Property Officer; LaQuaris Davis, Property Officer; Quinn Hubbard, Senior Programmer Analyst; Tonia Owens, Purchasing Agent; Lewis Myers, Warehouse Manager.

Department of Revenue

Mission, Vision, Philosophy, and Goals

The Department of Revenue is guided by our vision, philosophy and goals. Our objective is to ensure that revenue is available to fund government programs. The Department's statutory responsibilities include the following requirements:

Administer the Revenue Laws Administer the State's Motor Vehicle Registration and Title Laws Ensure Equalization of Property Values Administer Local Option Alcoholic Beverage Laws

The Mission of the Department of Revenue is to be the mechanism for the citizens of the State of Mississippi to fund their public services through the accurate collection of revenue, the efficient administration of revenue and licensing systems, and the fair and equitable enforcement of all Mississippi tax laws, rules and regulations.

The Mississippi Department of Revenue works to have each employee committed to accomplish the Mission with integrity; to instill public confidence in government; to continuously improve our performance; and to provide a positive and professional workplace for our taxpayers (customers) and each other.

The Department of Revenue is accountable to all in the collection of revenue according to the provisions of Mississippi law. We will not assess or collect any tax or fee that is not lawfully due. We strive to work with our taxpayers (customers) to achieve the highest level of voluntary compliance.

The Department of Revenue has four basic goals that connect our Mission to our Vision. • Improve voluntary compliance with all Mississippi tax laws, rules and regulations.

- Make the DOR the most innovative, efficient agency in the state.
- Hire and sustain a skilled, professional, and motivated work force.
- Provide the highest level of quality service to the citizens of Mississippi.

"There is hereby created a Department of Revenue the head of which shall be the Commissioner of Revenue" MCA § 27-3-1

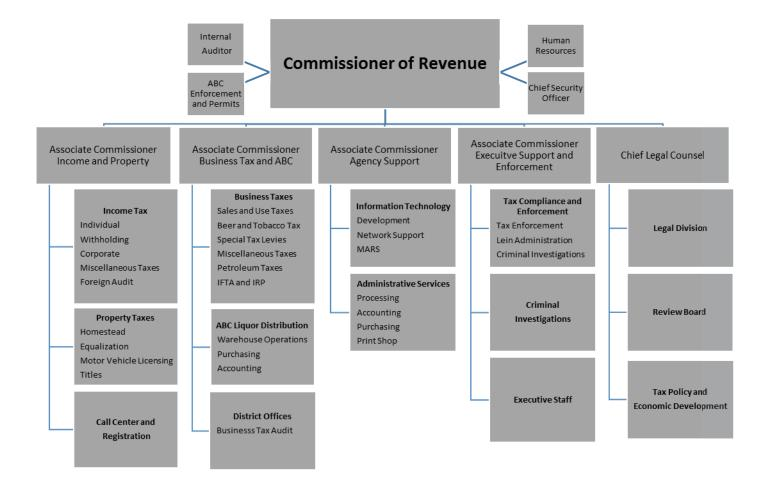
GOALS

Agency Organization

The Commissioner of Revenue is the Executive Director of the Department. He is appointed by the Governor and confirmed by the Senate to serve a term of six years. Assisting the Commissioner includes the Associate Commissioner of Income and Property Tax, Associate Commissioner of Business Taxes and ABC, Associate Commissioner of Agency Support, Assistant Commissioner for Executive Support and Enforcement, Chief Legal Counsel, Government Affairs and Communications Director, Chief Security Officer, Human Resources Director and the Internal Auditor.

The DOR accomplishes its mission through various programs focused on implementing tax laws, processing tax revenue, and providing services to state government and the general public. The agency is an interconnected organization dedicated to continuous improvement.

The following organization chart identifies the functional areas that complete the work of the agency:



Executive Staff



Back row, left to right: Charles Fairchild, Staff Officer; Kathy Waterbury, Associate Commissioner for Executive Support and Enforcement; Jeff Bynum, Chief Security Officer; Commissioner Morgan, Rusty Hanna, Chief of Enforcement ABC; Lamar Wilson, Director of Human Resources; Ashley May, Esq. Chief Legal Counsel.

Seated front row: Jan Craig, CPA, Associate Commissioner for Income and Property Tax; Meg Bartlett, Associate Commissioner for Business Taxes and ABC; Jennifer Wentworth, Associate Commissioner for Agency Support.

Meg Bartlett serves as the Associate Commissioner for Business Taxes and ABC. She is responsible for direction of the Office of Business Taxes, Business and Transaction Tax Audit, Office of Alcoholic Beverage Control, and for oversight of the district offices located across the state.

Office of Business Tax administers Sales and Use Taxes, Beer and Tobacco, Special City and County Levies, Petroleum Taxes and similar taxes. The Office provides taxpayer service through performing error resolution and technical assistance functions. They are responsible for managing taxpayer accounts, developing forms and filing guidelines, and administering the International Fuel Tax Agreement (IFTA) and the International Registration Plan (IRP.)

Business and Transaction Tax Audit is performed by field personnel located in District Offices across the state. District auditors perform most of their work inside Mississippi, but also examine business taxes for taxpayers whose records are located outside the state.

Alcoholic Beverage Control is responsible for the ensuring an orderly system for the convenient distribution of alcoholic beverages through the state controlled system. ABC includes warehouse shipping and receiving, accounts receivable and payable, inventory management, liquor order processing, and customer service.

Ashley May, Esq., serves as the Chief Legal Counsel for the Department. The Legal Division, Review Board, and Office of Tax Policy and Economic Development are under her direction.

Tax Policy and Economic Development develops administrative tax policy and rules for the DOR. The section is responsible for monitoring response of letter rulings and declaratory opinions. This unit is also responsible for oversight of tax incentive programs.

Review Board provides the first level of administrative review for taxpayer appeals on matters administered by the DOR. Its purpose is to resolve disputed tax matters in an informal and consistent manner by conducting hearings with taxpayers.

Legal Division provides legal guidance, support and representation to the Department of Revenue and Commissioner. They represent the agency in administrative hearings and court proceedings. **Bankruptcy Section** is responsible for the administration of bankruptcy cases, claims, and payments for the Mississippi Department of Revenue.

Executive Staff

Jan Craig, CPA, serves as the Associate Commissioner for Income and Property Tax and is responsible for direction of the Office of Income Tax, the Office of Property Tax and Customer Service and Registration.

Office of Income Tax administers Individual Income, Withholding and Corporate and Franchise Taxes. The Office provides taxpayer service through performing error resolution and technical assistance. They are responsible for managing taxpayer accounts, developing forms and filing guidelines, and issuing tax refunds.

Income Tax Audit is comprised of both Field Audit and Office Audit personnel. Field audit is performed outside Mississippi for Corporate and Franchise Taxes. Office audit includes examination and verification of Individual Income tax returns.

Office of Property Tax ensures the fair and uniform property values for Mississippians. Property Tax Division is responsible for measuring county assessor performance for compliance and providing technical training. They administer the reimbursement to the counties for Homestead Exemption.

Motor Vehicle Licensing and Title Bureaus provide services used by nearly every citizen of the State. They are responsible for maintaining motor vehicle registration information, administering the motor vehicle network, and issuing Titles.

Customer Service and Registration is responsible for providing customer assistance through the agency's Taxpayer Access Point (TAP) and responding to phone calls and written correspondence. Duties include answering general questions, assisting with registration and licensing of new businesses, and providing assistance with online services.

Lamar Wilson serves as the Director of Human Resources. As Director, Lamar and his staff manage the entire employee life-cycle including recruiting, onboarding, the provision of benefits, training and development and career-long engagement.

The Office of Human Resources also provides strategic planning in the areas of staffing, succession planning and compensation. Human Resources at the DOR serves in a consultative role with management and leads the creation and communication of Agency policy as it relates to our team of employees.

Rusty Hanna serves as Chief of ABC Enforcement and is responsible for the direction of ABC Permit and ABC Enforcement.

ABC Permit serves to receive and review applications for processing and the issuance of all ABC Liquor Permits and renewals.

ABC Enforcement serves to enforce the Local Option Alcoholic Beverage Control Laws, Prohibition Laws, and select Beer Laws. Enforcement includes a wide range of duties to ensure fair and equitable enforcement of laws and regulations on businesses that manufacture, import, distribute or sell alcoholic beverages. Other duties include: conducting criminal investigations, executing search warrants, arrests, and testifying in criminal and civil court. Criminal investigations entail undercover activities of the illicit manufacture, possession, transportation, and sale of alcoholic beverages. Also, enforcement routinely assists local, state and federal law enforcement agencies.

Jennifer Wentworth serves as the Associate Commissioner for Agency Support. She is responsible for direction of the Office of Information Technology and the Office of Administrative Services.

Office of Information Technology serves and supports the technology foundation for the agency's functional units. Agency technology allows for timely, efficient and secure transfer of information to employees, taxpayers and other agencies. The Office provides application development and maintains various systems allowing DOR to meet the legislative mandates. They also provide technical services to the agency's end users, manage the agency network, and are responsible for oversight of DOR's technology infrastructure.

Office of Administrative Services provides support to the agency through return and payment processing, financial reporting and related support services for the agency. **Accounting** manages the agency budget, provides efficient and accurate distribution of tax funds, and provides financial reporting of tax collections and disbursements. **Purchasing** is responsible for procuring goods and services required by the DOR and coordinates building facility maintenance and security. **Print Shop** is responsible for records management, mail services, and printing agency forms and publications. **Processing** is responsible for opening, batching, scanning,

Kathy Waterbury is the Associate Commissioner for Executive Support and Enforcement. In this role she is the Communications Director and Government Affairs Liaison for the Department representing the agency at the State Capitol during the legislative sessions and hearing. She tracks pending legislation and advises Executive Staff concerning legislative issues affecting the Department. Additionally, she coordinates the response regarding constituent issues for legislative and other government officials. She is the agency contact for the news media, participates in the development of external reporting for the Department such as budget requests, strategic planning, risk assessment and similar reports. She is responsible for the direction of the office of Tax Enforcement which includes field personnel responsible for the collection of delinquent tax liabilities and the Criminal Investigations Section which investigates tax evasion, improper or fraudulent tax activity, and related issues.

Jeff Bynum serves as Chief Security Officer. He is responsible for direction of the agency's security program and planning, and for implementing and monitoring information security systems policies and procedures. He advises the Commissioner and executive staff regarding physical and data security integrity and privacy. He coordinates response to internal and external threats, manages compliance with federal and state regulations, and works to implement best practices in agency security procedures and disaster recovery preparedness.

Charles Fairchild, performs internal audit functions by making financial and operational audits of DOR offices. He performs other investigations and reviews as needed, including evaluating and providing reasonable assurance that DOR systems are functioning as expected and enable the agency's objectives and goals to be met. He provides recommendations for improving the Department's operations with regard to developing more effective outcomes.



Receipts and Transfers Summary

General Fund Receipts	page 17
Transfers & Disbursements by Tax	page 18
Selected Special Fund Transfers	page 21

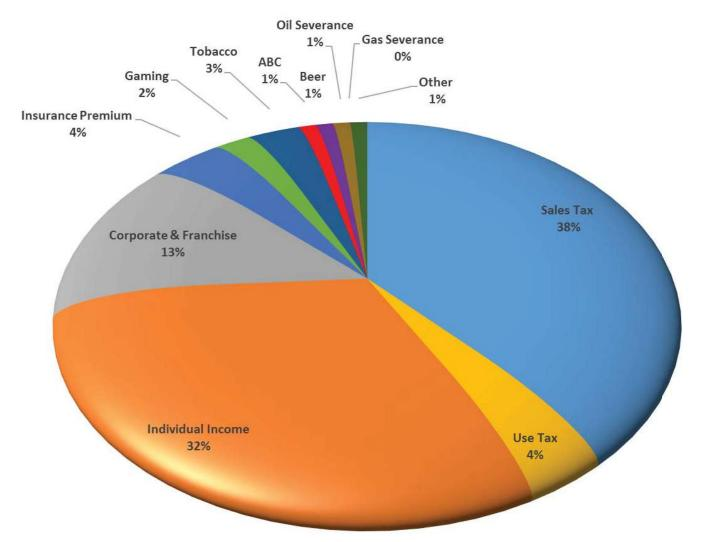


Mississippi Department of Revenue Annual Report Fiscal Year 2015



General Fund Receipts

Tax Revenues collected by the DOR provide support for state operations by funding programs and services that benefit all citizens of Mississippi. DOR collected 98% of the State's General Fund for Fiscal Year 2015.



Sales	\$2,034,318,582	
Use	\$226,522,055	
Individual	\$1,743,427,423	Total General Fund Receipts
Corporate	\$714,085,965	
Insurance	\$218,450,688	Fiscal Year 2015
Gaming	\$131,269,836	
Tobacco	\$148,027,540	
ABC	\$73,853,811	\$5,402,777,153
Beer	\$29,758,417	
Oil	\$48,737,609	
Gas	\$6,023,545	
Other	\$28,301,681	
Total	\$5,402,777,153	

"All funds collected by the Commissioner of Revenue and by the Department of Revenue under the provisions of any law are designated as public funds of the State of Mississippi. All such funds shall be deposited in the State Treasury on the same day in which the funds are collected..." MCA § 27-3-57

Tax Type	Total Transfers	Transfers to General Fund	Transfers to Special Funds	Amounts to Spec	ial Funds
Sales Tax	\$3,032,828,473	\$2,034,318,582	\$998,509,891	\$421,786,297	Municipalities
				\$288,934,456	Education Enhancement Fund
				\$178,383,960	MV Ad Valorem Reduction
				\$42,000,000	School Ad Valorem
				\$19,999,992	Public School Building
				\$3,000,000	State Aid Road
				\$6,942,350	Motor Vehicle Rental Sales Tax
				\$21,462,137	Four-Lane Construction
				\$681,766	MS Fair Commission
				\$815,759	MS Dept. of Agriculture
				\$753,904	Airport Parking
				\$7,650,113	Telecommunications
				\$247,591	Incentive Fund, MDA
				\$4,051,566	Incentive Fund -Tourism
			_	\$1,800,000	Job Training Grant, MDA
				\$998,509,891	Total Special Funds
lse Tax	\$294,086,913	\$226,522,055	\$67,564,858	\$27,539,740	Education Enhancement
				\$4,002,236	School Ad Valorem
			-	\$36,022,883	MV Ad Valorem Reduction
				\$67,564,858	Total Special Funds
ndividual Income	\$2,120,907,620	\$1,743,427,423	\$377,480,198	¢257, 201, 104	Defined Account
	\$2,120,907,620	\$1,743,427,423	\$377,400,190	\$356,321,184	Refund Account
				\$15,520,141	Advantage Job Incentive
				\$4,179,600	MMEIA Rebate Fund
				\$875,581	Production Company Rebate
			-	\$583,692	Withheld Tax Collection Fee
				\$377,480,198	Total Special Funds
Corporate & Franchise	\$782,224,183	\$714,085,965	\$68,138,217	\$68,138,217	Refund Account
	•	••••	···· ····		
nsurance Premium	\$239,126,789	\$218,450,688	\$20,676,101	\$8,103,981	Municipalities
				\$8,103,982	Counties
				\$4,279,344	State Fire Academy
			-	\$188,794	City of Jackson
				\$20,676,101	Total Special Funds
aming Taxes	\$250,180,948	\$131,269,836	\$118,911,112	\$36,000,000	Highway Bond Sinking Fund
				\$37,096,485	Counties
			-	\$45,814,627	Municipalities
				\$118,911,112	Total Special Funds
obacco Tax	\$148,027,540	\$148,027,540	\$0	\$0	
eer & Light Wine	\$29,758,417	\$29,758,417	\$0	* ~	
eer a Light Wille	şz7,1 30,411	şz7,1 J0,411	ŞU	\$0	
Alcoholic Beverages	\$83,742,284	\$73,853,811	\$9,888,473	\$7,033,933	Department of Mental Health
5	/		. , ,	\$2,545,555	Municipalities
				\$308,985	Counties
			-	\$9,888,473	Total Special Funds
0il Severance	\$64,980,261	\$48,737,609	\$16,242,652	\$16,242,652	Counties
ias Severance	\$8,853,819	\$6,023,545	\$2,830,274	\$2,830,274	Counties

Total Transfers and Distributions of Agency Collections

Mississippi Department of Revenue Annual Report Fiscal Year 2015

Tax Type	Total Transfers	Transfers to General Fund	Transfers to Special Funds	Amounts to Spec	ial Funds
Timber Severance	\$3,760,456	\$2,791 ¹	\$3,757,665	\$3,003,896 \$753,769 \$3,757,665	Timber Resources Counties Total Special Funds
				.,,,	
Statewide Privilege	\$687,260	\$687,260 ¹	\$0	\$0	
Finance Privilege	\$13,945,240	\$13,945,240	\$0	\$0	
Estate	\$0	\$0	\$0	\$0	
Casual Auto Sales	\$6,576,837	\$0	\$6,576,837	\$6,576,837	MV Ad Valorem Tax Reduction
Titles	\$9,613,642	\$0	\$9,613,642	\$9,613,642	DOR Fee
Petroleum	\$418,095,466	\$621,051 ¹	\$417,474,416	\$282,781,442 \$54,081,933 \$41,265,933 \$7,229,201 \$8,625,000 \$3,050,000 \$5,842,324 \$8,488,430 \$3,223,963 \$973,674 \$1,246,977 \$322,636 \$1124,537 \$218,365 \$417,474,416	Dept. of Transportation State Aid Road Fund Counties Department of Environmental Quality Dept. of Wildlife Conservation Dept. of Marine Resources Sea Wall Coast Counties IFTA Counties Road Protection Municipalities Aeronautics Commission Fire Marshall Propane Education Fund Railroad Revitalization Fund Total Special Funds
Privilege	\$131,296,040	\$9,443,156	\$121,852,884	\$55,345,552 \$2,256 \$3,733,116 \$26,880,682 \$15,745,046 \$4,430,962 \$63,250 \$378,056 \$346,412 \$262,998 \$520,020 \$9,075 \$511,183 \$21,820 \$2,274,857 \$4,776 \$34,368 \$11,282,192 \$6,264 \$121,852,884	Dept. of Transportation Volunteer Services Comm. Apportioned Tags Counties Four-Lane Highway Project Specialty Plate Fee Animal Care Fund Mailing Fees MS Burn Care Fund Veteran's Nursing Home Wildlife Heritage Soil & Water Conservation Ed. New Capitol R & R Dept. of Marine Resources License Plate Acquisition MS Athletic Commission Dept. of Ed. Support Teachers Trauma Care Fund MS Board of Contractors Total Special Funds
Nuclear In Lieu	\$20,000,000	\$1,200,000	\$18,800,000	\$11,272,130 \$7,527,870 \$18,800,000	Counties Municipalities Total Special Funds
TVA In Lieu	\$22,732,350	\$2,354,331 ¹	\$20,378,020	\$10,047,000 \$5,216,139 \$5,114,881	Counties Municipalities School Districts

Total Transfers and Distributions of Agency Collections

Mississippi Department of Revenue Annual Report Fiscal Year 2015

Total Transfers and Distributions of Agency Collections

Other Collections and Transfers

	Total Transfers	Transfers to General Fund	Total to Special Funds
ATV and Motorcycle Sales / Trauma Care Fund	\$1,302,869		\$1,302,869
City and County Special Levies	\$85,755,540		\$85,755,540
City Utility Tax, Municipalities	\$558,471		\$558,471
Collection Fees	\$3,273,846		\$3,273,846
E911 Minimum Standards Service Charge	\$1,503,124		\$1,503,124
Hazardous Waste Tax, Counties	\$13,051		\$13,051
Hazardous Waste Tax, MS DEQ	\$30,453		\$30,453
Interest on Deposit	\$110	\$110	\$0
Miscellaneous General Fund Fees	\$47,399	\$47,399 ¹	\$0
Municipal Gas Utility Regulation	\$25,344	\$344	\$25,000
Non-Hazardous Waste, Environmental Protection Trust	\$3,970,512		\$3,970,512
Occupancy Tax, MS Telecommunication Facility	\$591,440		\$591,440
Prepaid Wireless / CMRS Board	\$5,765,425		\$5,765,425
Prepaid Wireless E911 Collection Fee	\$117,660		\$117,660
Public Utility Regulatory Fund	\$8,346,674		\$8,346,674
Railcar In Lieu	\$5,795,866		\$5,795,866
Railroad Regulation	\$277,559		\$277,559
Refund Accounts	\$24,765,372		\$24,765,372
Sales and Services, outside	\$455,516		\$455,516
Tobacco Mailing Fees	\$353		\$353
Warrant Fees	\$2,244,961		\$2,244,961
Waste Tire, Environmental Protection Trust	\$2,436,709		\$2,436,709
Total Other Transfers	\$147,278,255	\$47,853	\$147,230,402
Sub-Total, page 18	\$7,054,717,247	\$5,374,475,472	\$1,680,241,776
Sub-Total, page 19	\$626,707,291	\$28,253,828	\$598,453,463
Total Transfers	\$7,828,702,793	\$5,402,777,153	\$2,425,925,640

Notes:

1. These amounts are included as "miscellaneous" taxes on schedules A and B

2. Finance Privilege Tax is also known as the Installment Loan Tax

3. Amounts paid to the counties and cities are found in Sales Tax section of the Annual Report.

"...The Commissioner of Revenue shall determine amounts due all municipalities, counties and such special funds as provided by law and shall certify to the State Treasurer at the end of each month the amount due each municipality, county or special fund..." MCA § 27-3-57

Selected Special Fund Transfers

afore Made for Local Covernment Support	-		
nsfers Made for Local Government Support	FY 2015	FY 2014	
Municipalities		112011	
Sales Tax	\$421,786,297	\$407,815,310	
Gaming Taxes and Permits	\$45,814,627		
Insurance Premium (fire protection)	\$8,103,981	\$44,356,334 \$8,122,133	
ABC Permits	\$2,545,555	\$2,472,890	
In Lieu Property Taxes	\$12,744,009	\$12,762,750 \$46,004,522	
City Special Levies	\$63,382,468	\$46,904,522	
City Utility Tax Total Transfers	<u>\$558,471</u> \$554,935,409	\$569,913 \$523,003,852	
	400 (7700) (07	<i>4020,000,002</i>	
Counties			
Gaming Taxes and Permits	\$37,096,485	\$39,704,564	
Insurance Premium (fire protection)	\$8,103,982	\$8,122,134	
ABC Permits	\$308,985	\$320,535	
Oil Severance	\$16,242,652	\$15,945,976	
Gas Severance	\$2,830,274	\$2,399,609	
Timber Severance	\$753,769	\$741,151	
License Tags (big trucks)	\$26,880,682	\$26,613,594	
In Lieu Property Taxes	\$27,114,996	\$27,403,120	
MV Rental Sales Tax	\$6,942,350	\$7,002,806	
County Special Levies	\$22,373,072	\$21,398,779	
Hazardous Waste Tax	\$13,051	\$14,699	
Total Transfers	\$148,647,247	\$149,652,268	
nsfers Made to Support Transportation			
	FY 2015	FY 2014	source
Dept. of Transportation	\$338,126,994	\$338,072,200	Motor Fuel Tax, Tag Fees
Four Lane Highway Project	\$37,207,183	\$19,414,676	Tags, Sales Tax
State Aid Road	\$57,081,933	\$55,623,704	Motor Fuel, Sales Tax
Road Construction Bond Sinking Fund	\$36,000,000	\$36,000,000	Gaming
Counties (designated road use)	\$41,265,933	\$49,743,727	Motor Fuel Taxes
Municipalities (road use)	\$973,674	\$1,581,287	Motor Fuel Taxes
Total Transfers	\$510,655,717	\$500,435,594	
nsfers Made to Support Education	514 0045	51/ 004 /	
	FY 2015	FY 2014	source
Public School Building Fund	\$19,999,992	\$19,999,992	Sales Tax
School Ad Valorem Reduction Fund	\$46,000,000	\$46,000,000	Sales Tax, Use Tax
Education Enhancement	\$316,474,195	\$306,476,818	Sales Tax, Use Tax
Department of Education (Support Teachers)	\$34,368	\$34,080	Specialty Plate
TVA in Lieu School Allocation	\$5,114,881	\$5,499,849	Property Tax
Total Transfers	\$387,623,436	\$378,010,739	

Transfers Made to Ad Valorem Reduction Fund (Vehicle Tag Credit)

	FY 2015	FY 2014	FY 2013	FY 2012	FY 2011	FY 2010	
Tax Transfers to Fund	\$220,983,679	\$214,407,060	\$201,730,962	\$182,987,716	\$166,776,171	\$148,780,050	source Sale, Use, Casual
Reimbursement Payments to Counties	\$225,716,739	\$203,011,465	\$197,816,190	\$178,984,271	\$136,530,785	\$145,809,935	Auto Sales Taxes
Tag Credit Percentage	7%	6%	6%	5.75%	4.25%	4.25%	
Transfers from the Fund Made by Legislation		-\$17,000,000 (May 2014)	-\$52,000,000 (April 2013)		(Ju	-\$52,000,000 ine 2009 / July 20)10)



Sales Tax

Sales Tax Summary	page 25
Diversions/Transfers to Cities	page 26
Special Tax Collections	page 28
City Utility Tax	page 29
Motor Vehicle Rental Tax	page 29
Classification of Sales by Industry Groups	page 30
Sales and Tax by Industry and City	page 38
Sales and Tax by Industry and County	page 80





Sales Tax Supports the General Fund, Education, Municipalities, and Special Funds

All sales of tangible personal property in the State of Mississippi are subject to the regular retail trade rate of sales tax (7%) unless law exempts the item or provides a reduced rate of tax for an item. The tax is based on gross proceeds of sales or gross income, depending on the type of business. Additionally, many services are subject to sales tax. Installation labor is taxable when connected to the sale of tangible personal property.

Each month, the DOR distributes and transfers the sales tax collected during the prior month to various Treasury Funds. The State General Fund receives the largest portion; however, Sales Tax is also an important revenue source for Municipal Governments and for Education in our state. Money transferred to the Motor Vehicle Ad Valorem Reduction Fund is used to reimburse the counties for the credit on motor vehicle license plates annually provided to each vehicle owner.

Sales Tax Transfers	FY15	FY14	Change
General Fund	\$2,034,318,582.46	\$1,955,112,615.29	9 4.05%
Municipalities	\$421,786,296.82	\$407,815,310.00	3.43%
Education Enhancement Fund	\$288,934,455.57	\$276,440,264.50) 4.52%
MV Ad Valorem Reduction	\$178,383,960.15	\$173,093,464.90	3.06%
School Ad Valorem	\$42,000,000.00	\$42,000,000.00	0.00%
Public School Building	\$19,999,992.00	\$19,999,992.00	0.00%
State Aid Road	\$3,000,000.00	\$3,000,000.00	0.00%
Motor Vehicle Rental Sales Tax	\$6,942,350.39	\$9,365,088.00	-25.87%
Four-Lane Construction	\$21,462,136.75	\$4,009,347.10	435.30%
MS Fair Commission	\$681,765.56	\$458,254.98	48.77%
MS Dept. of Agriculture	\$815,759.19	\$341,454.3	1 138.91%
Airport Parking	\$753,903.98	\$804,252.98	-6.26%
Telecommunications	\$7,650,113.45	\$8,141,644.98	-6.04%
Incentive Fund, MDA	\$247,590.89	\$1,292,968.04	-80.85%
Incentive Fund -Tourism	\$4,051,566.02	\$1,516,078.5	l 167.24%
Job Training Grant, MDA	\$1,800,000.00	\$1,800,000.00	0.00%



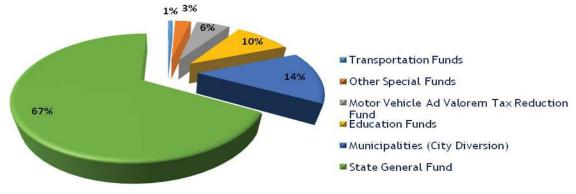
\$3,032,828,473.23





4.39%





"There is hereby levied and assessed, and shall be collected, privilege taxes for the privilege of engaging or continuing in business or doing business within this state to be determined by the application of rates against gross proceeds of sales or gross income or values..." MCA § 27-65-13

Diversions To Cities from Sales Tax Collections FY 2015 Compared with FY 2014

City	FY 2015	FY 2014	Change	City	FY 2015	FY 2014	Change
Abbeville	\$64,047	\$42,447	50.89%	Duncan	\$5,720	\$8,906	-35.77%
Aberdeen	\$801,372	\$772,241	3.77%	Durant	\$317,919	\$299,913	6.00%
Ackerman	\$276,792	\$273,629	1.16%	East Mississippi CC	\$2,914	\$3,115	-6.46%
Alcorn State Univ.	\$12,454	\$7,054	76.56%	Ecru	\$178,092	\$143,558	24.06%
Algoma	\$28,759	\$25,793	11.50%	Eden	\$974	\$812	20.01%
Alligator	\$6,891	\$8,511	-19.03%	Edwards	\$75,519	\$83,850	-9.94%
Amory	\$1,909,544	\$1,854,502	2.97%	Ellisville	\$1,144,909	\$1,062,120	7.79%
Anguilla	\$31,898	\$29,820	6.97%	Enterprise	\$62,082	\$60,333	2.90%
Arcola	\$19,403	\$17,333	11.94%	Ethel	\$17,242	\$13,301	29.64%
Artesia	\$11,784	\$10,808	9.03%	Eupora	\$431,929	\$419,031	3.08%
Ashland	\$162,875	\$156,729	3.92%	Falcon	\$1,556	\$1,320	17.87%
Baldwyn	\$524,861	\$523,530	0.25%	Farmington	\$43,971	\$46,219	-4.86%
Bassfield	\$138,208	\$137,498	0.52%	Faulkner	\$63,226	\$66,653	-5.14%
Batesville	\$4,130,138	\$3,969,809	4.04%	Fayette	\$215,269	\$212,913	1.11%
Bay Springs	\$653,333	\$623,397	4.80%	Flora	\$319,261	\$304,575	4.82%
Bay St. Louis	\$1,424,343	\$1,245,806	14.33%	Florence	\$844,910	\$770,890	9.60%
Beaumont	\$76,048	\$70,352	8.10%	Flowood	\$10,965,658	\$10,672,856	2.74%
Beauregard	\$3,315	\$2,760	20.10%	Forest	\$2,261,118	\$2,216,973	1.99%
Belmont Belzoni	\$308,234 \$498,159	\$295,156	4.43% 0.89%	French Camp Friars Point	\$11,463	\$10,559	8.56%
Benoit	\$498,159 \$77,578	\$493,769 \$77,890	-0.40%	Fulton	\$24,979 \$1,496,900	\$26,641 \$1,445,263	-6.24% 3.57%
Bentonia	\$190,431	\$77,890 \$293,763	-35.18%	Gattman	\$1,498,900 \$2,405	\$1,445,265	62.67%
Beulah	\$190,431	\$293,763 \$4,529	-35.18%	Gautier	\$2,405 \$2,120,181	\$1,478 \$2,160,041	-1.85%
Big Creek	\$3,722	\$4,329 \$4,092	-9.05%	Georgetown	\$2,120,181 \$41,619	\$42,782	-1.85%
Biloxi	\$3,722 \$11,620,402	\$4,092 \$11,145,830	4.26%	Glen	\$23,679	\$42,782	-2.72%
Blue Mountain	\$11,020,402	\$111,246	10.28%	Glendora	\$5,519	\$5,128	7.63%
Blue Springs	\$122,005	\$33,489	-5.69%	Gloster	\$156,733	\$146,793	6.77%
Bolton	\$130,815	\$118,626	10.28%	Golden	\$59,967	\$54,007	11.03%
Booneville	\$1,840,302	\$1,799,498	2.27%	Goodman	\$39,176	\$43,187	-9.29%
Boyle	\$180,842	\$201,606	-10.30%	Greenville	\$6,325,025	\$6,236,929	1.41%
Brandon	\$5,102,300	\$4,968,260	2.70%	Greenwood	\$4,435,784	\$4,372,038	1.46%
Braxton	\$16,897	\$15,192	11.22%	Grenada	\$4,267,067	\$4,068,472	4.88%
Brookhaven	\$5,567,994	\$5,444,656	2.27%	Gulfport	\$20,237,885	\$19,596,595	3.27%
Brooksville	\$118,021	\$114,507	3.07%	Gunnison	\$9,373	\$8,897	5.35%
Bruce	\$503,917	\$495,862	1.62%	Guntown	\$181,906	\$186,309	-2.36%
Bude	\$141,163	\$144,985	-2.64%	Hatley	\$5,217	\$4,754	9.74%
Burnsville	\$152,602	\$144,705	5.46%	Hattiesburg	\$22,097,270	\$21,489,158	2.83%
Byhalia	\$780,587	\$737,590	5.83%	Hazlehurst	\$1,338,803	\$1,259,972	6.26%
Byram	\$1,794,609	\$1,904,070	-5.75%	Heidelberg	\$297,034	\$360,043	-17.50%
Caledonia	\$156,280	\$150,566	3.80%	Hernando	\$3,032,603	\$2,914,572	4.05%
Calhoun City	\$320,252	\$309,068	3.62%	Hickory	\$70,447	\$52,806	33.41%
Canton	\$2,873,289	\$2,453,284	17.12%	Hickory Flat	\$62,962	\$63,328	-0.58%
Carrollton	\$77,260	\$71,609	7.89%	Hinds CC	\$8,518	\$9,392	-9.30%
Carthage	\$1,617,091	\$1,570,092	2.99%	Hollandale	\$173,619	\$167,290	3.78%
Cary	\$13,341	\$9,042	47.53%	Holly Springs	\$1,298,045	\$1,195,272	8.60%
Centreville	\$233,175	\$226,174	3.10%	Horn Lake	\$4,041,358	\$3,922,606	3.03%
Charleston	\$356,379	\$332,110	7.31%	Houlka	\$98,109	\$97,747	0.37%
Chunky	\$8,398	\$8,597	-2.31%	Houston	\$1,008,146	\$972,861	3.63%
Clarksdale	\$2,819,088	\$2,758,597	2.19%	Indianola	\$1,940,298	\$1,887,439	2.80%
Cleveland	\$3,517,534	\$3,369,989	4.38%	Inverness	\$65,945	\$65,260	1.05%
Clinton	\$4,602,714	\$4,391,152	4.82%	Isola	\$34,869	\$28,947	20.45%
Coahoma	\$7,071	\$6,448	9.66%	Itta Bena	\$145,019	\$136,509	6.23%
Coahoma CC	\$3,147	\$2,645	18.99%	luka	\$778,200	\$769,466	1.14%
Coffeeville	\$118,641	\$113,790	4.26%	Jackson	\$31,571,391	\$31,779,314	-0.65%
Coldwater	\$219,733	\$206,463	6.43%	Jonestown	\$36,680	\$47,256	-22.38%
Collins	\$1,452,381	\$1,374,766	5.65%	Jumpertown	\$7,189	\$8,276	-13.14%
Columbia	\$3,405,774	\$3,413,139	-0.22%	Kilmichael	\$70,423	\$67,285	4.66%
Columbus	\$9,173,576	\$8,639,443	6.18%	Kosciusko	\$2,038,770	\$1,997,317	2.08%
Como	\$158,890	\$169,058	-6.01%	Kossuth	\$38,536	\$43,336	-11.07%
Corinth	\$6,159,446	\$5,692,754	8.20%	Lake	\$75,327	\$80,104	-5.96%
Courtland	\$18,570	\$14,098	31.72%	Lambert	\$20,927	\$34,568	-39.46%
Crawford	\$15,530	\$16,523	-6.01%	Laurel	\$9,779,442	\$9,679,508	1.03%
Crenshaw	\$58,355	\$55,325	5.48%	Leakesville	\$322,371	\$318,845	1.11%
Crosby	\$27,857	\$28,292	-1.54%	Learned	\$7,347	\$5,171	42.07%
Crowder	\$22,492	\$17,951	25.29%	Leland	\$521,176	\$535,511	-2.68%
Cruger	\$5,741	\$6,302	-8.90%	Lena	\$21,534	\$20,081	7.24%
Crystal Springs	\$705,757	\$729,074	-3.20%	Lexington	\$455,720	\$458,267	-0.56%
D'Iberville	\$6,337,357	\$6,083,281	4.18%	Liberty	\$255,754	\$235,707	8.50%
D'Lo	\$49,267	\$37,949	29.83%	Long Beach	\$1,381,499	\$1,345,281	2.69%
Decatur	\$159,107	\$149,338	6.54%	Louin	\$29,321	\$28,872	1.56%
DeKalb	\$234,606	\$250,799	-6.46%	Louise	\$14,822	\$11,886	24.70%
P	\$82,115	\$62,488	31.41%	Louisville	\$1,996,087	\$1,793,244	11.31%
Derma			0	and the second se		AC	
Diamondhead	\$510,302	\$465,117	9.71%	Lucedale	\$2,238,677	\$2,013,874	11.16%
Diamondhead Doddsville	\$510,302 \$10,682	\$465,117 \$6,546	63.18%	Lula	\$36,789	\$39,960	-7.94%
Diamondhead Doddsville Drew	\$510,302 \$10,682 \$118,601	\$465,117 \$6,546 \$114,111	63.18% 3.94%	Lula Lumberton	\$36,789 \$174,770	\$39,960 \$177,915	-7.94% -1.77%
Diamondhead Doddsville	\$510,302 \$10,682	\$465,117 \$6,546	63.18%	Lula	\$36,789	\$39,960	-7.94%

"...18-1/2% of the total sales tax revenue collected during the preceding month...shall be allocated...to the municipality..." MCA §27-65-75

Diversions To Cities from Sales Tax Collections FY 2015 Compared with FY 2014

Diversions	to cities in	om Sales	S Tax COI	lections FT 2015 C	.ompared w)14
City	FY 2015	FY 2014	Change	City	FY 2015	FY 2014	Change
Macon	\$622,633	\$588,204	5.85%	Ripley	\$1,284,149	\$1,230,596	4.35%
Madison	\$6,314,731	\$6,322,457	-0.12%	Rolling Fork	\$402,195	\$422,564	-4.82%
Magee	\$2,092,883	\$2,004,655	4.40%	Rosedale	\$119,861	\$111,013	7.97%
Magnolia	\$393,180	\$390,909	0.58%	Roxie	\$18,772	\$17,266	8.72%
Mantachie	\$238,957	\$201,653	18.50%	Ruleville	\$239,373	\$243,782	-1.81%
Mantee	\$33,746	\$29,180	15.65%	Sallis	\$24,244	\$23,469	3.30%
Marietta	\$55,049	\$55,923	-1.56%	Saltillo	\$792,486	\$654,940	21.00%
Marion	\$217,646	\$218,521	-0.40%	Sandersville	\$1,079,303	\$785,400	37.42%
Marks	\$238,266	\$233,931	1.85%	Sardis	\$330,846	\$301,369	9.78%
Mathiston	\$186,879	\$183,898	1.62%	Satartia	\$1,913	\$3,799	-49.64%
Mayersville	\$9,890	\$7,983	23.88%	Schlater	\$11,239	\$11,889	-5.46%
McComb	\$5,660,276	\$5,487,761	3.14%	Scooba	\$73,749	\$74,065	-0.43%
McCool	\$15,396	\$21,633	-28.83%	Sebastopol	\$198,670	\$189,088	5.07%
McLain	\$69,633	\$71,053	-2.00%	Seminary	\$153,374	\$142,258	7.81%
Meadville	\$144,966	\$127,071	14.08%	Senatobia	\$2,185,626	\$2,054,296	6.39%
Mendenhall	\$629,524	\$636,041	-1.02%	Shannon	\$145,759	\$148,178	-1.63%
Meridian	\$14,929,074	\$14,898,816	0.20%	Shaw	\$81,453	\$78,464	3.81%
Merigold	\$85,693	\$81,734	4.84%	Shelby	\$116,978	\$112,010	4.44%
Metcalfe	\$14,876	\$14,123	5.33%	Sherman	\$172,718	\$138,326	24.86%
MS Gulf Coast CC	\$6,149	\$5,186	18.58%	Shubuta	\$47,434	\$45,790	3.59%
MS State University	\$445,765	\$345,980	28.84%	Shugualak	\$26,145	\$23,506	11.23%
MS Valley State Univ.	\$10,309	\$8,744	17.90%	Sidon	\$8,961	\$9,816	-8.71%
			0.16%	Silver City			
Mize	\$198,322	\$198,005			\$5,694	\$4,429	28.57%
Monticello	\$477,897	\$458,460	4.24%	Silver Creek	\$35,307	\$36,383	-2.96%
Montrose	\$5,711	\$6,348	-10.04%	Slate Springs	\$4,660	\$3,476	34.09%
Moorhead	\$99,619	\$102,423	-2.74%	Sledge	\$20,063	\$21,179	-5.27%
Morgan City	\$6,732	\$6,890	-2.30%	Smithville	\$74,353	\$71,091	4.59%
Morton	\$503,541	\$486,380	3.53%	Snow Lake Shores	\$5,352	\$4,656	14.95%
Moss Point	\$1,851,277	\$1,744,185	6.14%	Soso	\$157,542	\$144,693	8.88%
Mound Bayou	\$56,797	\$43,618	30.21%	Southaven	\$13,596,065	\$12,812,935	6.11%
Mt. Olive	\$113,818	\$93,505	21.72%	Southwest MS CC	\$991	\$718	37.93%
Myrtle	\$56,355	\$54,314	3.76%	Starkville	\$6,350,826	\$5,884,847	7.92%
Natchez	\$5,791,854	\$5,501,939	5.27%	State Line	\$133,693	\$124,398	7.47%
Nettleton	\$326,512	\$307,795	6.08%	Stonewall	\$77,269	\$80,537	-4.06%
New Albany	\$3,053,953	\$2,876,304	6.18%	Sturgis	\$34,761	\$31,912	8.93%
New Augusta	\$162,493	\$175,972	-7.66%	Summit	\$413,838	\$394,460	4.91%
New Hebron	\$92,391	\$90,121	2.52%	Sumner	\$44,026	\$67,335	-34.62%
Newton	\$1,032,925	\$1,022,244	1.04%	Sumrall	\$486,832	\$438,853	10.93%
No. Carrollton	\$41,075	\$38,472	6.76%	Sunflower	\$28,787	\$24,785	16.15%
Noxapater	\$102,704	\$101,252	1.43%	Sylvarena	\$3,600	\$3,324	8.30%
Oakland	\$75,257	\$70,512	6.73%	Taylor	\$19,409	\$22,621	-14.20%
Ocean Springs	\$4,880,922	\$4,541,785	7.47%	Taylorsville	\$317,393	\$304,200	4.34%
Okolona	\$297,374	\$315,129	-5.63%	Tchula	\$86,127	\$83,505	3.14%
Olive Branch	\$8,865,565	\$8,075,903	9.78%	Terry	\$292,738	\$286,584	2.15%
Osyka	\$65,465	\$60,149	8.84%	Thaxton	\$45,119	\$43,223	4.38%
Oxford	\$7,801,589	\$7,270,724	7.30%	Tishomingo	\$118,509	\$105,584	12.24%
Pace	\$7,196	\$6,311	14.02%	Toccopola	\$3,638	\$5,880	-38.13%
Pachuta	\$23,587	\$20,975	12.45% -54.22%	Tremont	\$18,774	\$20,993	-10.57%
Paden	\$1,079	\$2,358		Tunica	\$532,200	\$554,626	-4.04%
Pascagoula	\$5,484,265	\$5,527,669	-0.79%	Tupelo	\$18,618,999	\$17,956,944	3.69%
Pass Christian	\$1,184,104	\$1,153,974	2.61%	Tutwiler	\$54,979	\$46,541	18.13%
Paulding	\$2,015	\$1,773	13.67%	Tylertown	\$661,107	\$644,457	2.58%
Pearl	\$9,692,917	\$9,379,326	3.34%	Union	\$357,188	\$347,662	2.74%
Pelahatchie	\$377,614	\$367,329	2.80%	Univ. of Mississippi	\$384,249	\$430,275	-10.70%
Petal	\$2,430,107	\$2,290,782	6.08%	Utica	\$125,999	\$143,779	-12.37%
Philadelphia	\$4,221,400	\$4,099,447	2.97%	Vaiden	\$122,111	\$110,893	10.12%
Picayune	\$4,532,432	\$4,205,895	7.76%	Vardaman	\$124,166	\$123,615	0.45%
Pickens	\$87,858	\$89,221	-1.53%	Verona	\$221,200	\$234,011	-5.47%
Pittsboro	\$6,189	\$4,871	27.05%	Vicksburg	\$7,782,828	\$7,675,221	1.40%
Plantersville	\$50,351	\$47,447	6.12%	Walls	\$80,360	\$58,746	36.79%
Polkville	\$3,455	\$4,278	-19.23%	Walnut	\$231,485	\$199,776	15.87%
Pontotoc	\$2,353,702	\$2,261,646	4.07%	Walnut Grove	\$75,356	\$78,146	-3.57%
Pope	\$30,723	\$28,242	8.79%	Walthall	\$20,151	\$21,902	-7.99%
Poplarville	\$684,389	\$656,406	4.26%	Water Valley	\$493,489	\$474,487	4.00%
Port Gibson	\$237,131	\$237,281	-0.06%	Waveland	\$2,293,834	\$2,145,540	6.91%
Potts Camp	\$90,701	\$91,734	-1.13%	Waynesboro	\$2,205,647	\$2,109,034	4.58%
Prentiss	\$425,243	\$429,610	-1.02%	Webb	\$91,219	\$93,302	-2.23%
Puckett	\$94,066	\$103,348	-8.98%	Weir	\$28,821	\$26,781	7.62%
Purvis	\$793,569	\$758,062	4.68%	Wesson	\$144,346	\$155,802	-7.35%
Quitman	\$774,704	\$551,886	4.13%	West	\$17,926	\$20,517	-12.63%
Raleigh	\$210,488	\$204,176	3.09%	West Point	\$2,386,782	\$2,238,428	6.63%
Raymond	\$263,248	\$207,431	26.91%	Wiggins	\$1,794,823	\$1,719,246	4.40%
Renova	\$28,841	\$29,407	-1.92%	Winona	\$1,040,617	\$1,009,324	3.10%
Richland	\$5,162,400	\$4,887,083	5.63%	Winstonville	\$4,476	\$2,801	59.77%
Richton	\$333,565	\$312,418	6.77%	Woodland	\$55,027	\$71,195	-22.71%
Ridgeland	\$12,778,125	\$12,903,590	-0.97%	Woodville	\$374,692	\$344,419	8.79%
Rienzi	\$54,260	\$47,009	15.42%	Yazoo City	\$1,734,841	\$1,690,296	2.64%
				Totals	\$421,820,901	\$407,815,310	3.43%
ort is based on the man	th the tay reverse	is transforred t	a and received	by the municipality			

This report is based on the month the tax revenue is transferred to and received by the municipality. Mississippi Department of Revenue Annual Report Fiscal Year 2015

Transfer to Cities and Counties from Special Tax Collections

Most Special Taxes are imposed on the gross receipts of hotels, motels, restaurants and/or bars within certain cities or counties; however, the cities of Jackson and Tupelo impose a tax on retail sales and services subject to the general rate of state sales tax with certain exceptions. Revenues are dedicated to certain purposes as authorized by the enacting legislation and the tax rates vary by location. All special taxes are in addition to the regular Sales Tax. More information about these taxes may be found at www.dor.ms.gov.

-					
City or County	FY 2015	FY 2014	Change	City or County FY 2015 FY 2014 C	Change
Aberdeen Special Tax	\$75,860	\$69,654	8.91%	Magee Special Tax \$226,542 \$264,027 -1	14.20%
Adams County Convention	\$1,285,163	\$1,203,599	6.78%	McComb Special Tax \$319,735 \$272,060 1	17.52%
Baldwyn Special Tax	\$139,334	\$125,685	10.86%	Montgomery County Coliseum & Tourism \$41,485 \$38,346	8.19%
Batesville Tourism and Economic Dev.	\$1,168,527	\$1,081,063	8.09%	Moss Point Special Tax \$299,299 \$370,553 -1	19.23%
Bay Springs Special Tax	\$3,477	\$4,062	-14.38%	MS Gulf Coast Convention & Visitors Bur. \$2,958,154 \$2,752,111	7.49%
Brandon Special Tax	\$941,986	\$544,859	72.89%	Natchez Special Tax (occupancy) \$381,763 \$363,959	4.89%
Brookhaven Special Tax	\$65,185	\$0		New Albany Special Tax \$684,091 \$630,098	8.57%
Byhalia Tourism, Parks & Recreation	\$15,841	\$12,657	25.15%	Newton Special Tax (occupancy) \$9,385 \$10,167	-7.69%
Canton Tourist & Convention	\$631,675	\$574,531	9.95%	Ocean Springs Tax \$1,184,836 \$1,066,164 1	11.13%
Cleveland Special Tax	\$753,381	\$712,202	5.78%	Oxford Stadium Tax \$2,501,351 \$2,223,612 1	12.49%
Clinton Special Tax	\$131,790	\$181,701	-27.47%	Oxford Tourism \$284,370 \$226,966 2	25.29%
Coahoma County Special Tax	\$406,272	\$366,672	10.80%	Pascagoula Special Tax \$161,752 \$109,633 4	47.54%
Columbus Tourism	\$1,911,667	\$1,731,439	10.41%	Pearl Special Tax \$765,794 \$728,549	5.11%
Como Special Tax	\$0	\$8,719	-100.00%	Philadelphia Tourism \$114,281 \$126,478	-9.64%
Corinth Tourism	\$1,232,189	\$1,121,518	9.87%	Picayune Special Tax \$451,982 \$421,282	7.29%
Desoto County Special Tax	\$7,222,048	\$6,812,131	6.02%	Pontotoc Special Tax \$371,394 \$357,366	3.93%
Florence Special Tax	\$264,758	\$212,283	24.72%	Rankin County Special Tax\$924,051\$869,219	6.31%
Flowood Special Tax	\$2,227,054	\$2,081,320	7.00%	Richland Special Tax \$399,650 \$347,903 1	14.87%
Fulton Special Tax	\$57,219	\$44,358	28.99%	Ridgeland Special Tax \$1,596,481 \$1,444,838 1	10.50%
Greenwood Tourism Commission	\$435,692	\$434,161	0.35%	Ripley Special Tax \$273,399 \$261,328	4.62%
Grenada Tourism	\$530,811	\$443,198	19.77%	Sardis Special Tax \$96,508 \$92,490	4.34%
Hancock County Special Tax	\$123,638	\$97,323	27.04%	Senatobia Special Tax\$326,635\$0	
Harrison County Coliseum-Convention Ctr	\$3,615,918	\$3,363,837	7.49%	Southaven Special Tax \$2,289,555 \$1,325,262 7	72.76%
Hattiesburg Special Tax	\$5,368,167	\$5,127,474	4.69%	Starkville Tourism and Convention Tax \$1,796,550 \$1,627,228 1	10.41%
Hernando Tourism	\$18,207	\$7,816	132.95%	Starkville-Oktibbeha Tourism \$325,883 \$179,543 8	81.51%
Holly Springs Tourism	\$300,028	\$302,180	-0.71%	Stone County Special Tax \$380,332 \$337,014 1	12.85%
Horn Lake Special Tax	\$5,351	\$1,631	228.14%	Tishomingo County Promotion Tax \$23,181 \$28,560 -1	18.83%
Horn Lake Special Tax (occupancy)	\$284,970	\$103,866	174.36%	Tunica County Special Tax \$1,734,207 \$2,014,229 -1	13.90%
Indianola Tourism Commission	\$382,798	\$344,894	10.99%	Tupelo Convention & Tourism Promotion\$3,951,456\$3,840,783	2.88%
Jackson (city) Convention Center	\$4,582,933	\$5,509,344	-16.82%	Tupelo Water Facilities \$3,175,960 \$3,016,223	5.30%
Jackson (city) Infrastructure	\$13,948,560	\$2,334,115	497.60%	Vicksburg Special Tax \$517,562 \$548,131	-5.58%
Jackson (city) Tourism	\$3,549,076	\$2,227,346	59.34%	Warren County Tourism \$1,137,676 \$1,090,903	4.29%
Kosciusko Tourist Promotion	\$33,238	\$24,993	32.99%	Washington County Board of Sup.\$223,780\$195,2011	14.64%
Lauderdale County Tourism	\$777,264	\$830,106	-6.37%	Washington County Tourist Promotion\$678,089\$649,489	4.40%
Laurel Special Tax	\$1,513,296	\$1,458,278	3.77%	West Point Special Tax\$255,641\$215,3681	18.70%
Louisville Special Tax	\$45,880	\$10,754	326.64%	West Point-Clay County Special Tax \$254,568 \$214,563 1	18.64%
Lowndes County Special Tax	\$129,131	\$109,942	17.45%	Yazoo County Special Tax \$458,114 \$425,534	7.66%

Total Special Tax Transfers

\$85,753,877 \$68,304,893 25.55%

City Utility Tax Payments

City	Amount	City	Amount	City	Amount
Abbeville	\$973	Grenada	\$32,181	Oxford	\$54,127
Biloxi	\$86,712	Hattiesburg	\$4,697	Picayune	\$27,570
Centreville	\$422	Hollandale	\$4,412	Puckett	\$558
Clinton	\$38,527	Lake	\$884	Richton	\$2,671
Coffeeville	\$2,274	Laurel	\$53,392	Shelby	\$2,292
Coldwater	\$3,175	Liberty	\$248	Starkville	\$44,157
Columbus	\$61,415	McComb	\$31,775	Sunflower	\$697
Ellisville	\$7,838	Natchez	\$44,964	Tupelo	\$13,885
Forest	\$15,541	New Augusta	\$15	Waynesboro	\$13,188
		Newton	\$9,882	Total Payments	\$558,471

"... there is hereby levied upon... all telephone or communication utilities as defined by Section 77-3-1 ... an additional tax of two per cent of the gross amount of revenue made and collected on local business from customers within the corporate limits of any municipality..." MCA § 21-33-203

County	Amount	County	Amount	County	Amount
Adams	\$81,283	Holmes	*	Pearl River	\$62,027
Alcorn	\$84,899	Itawamba	\$0	Perry County	\$C
Attala	\$0	Jackson	\$170,990	Pike	\$79,235
Benton	\$0	Jones	\$121,748	Pontotoc	*
Bolivar	\$41,491	Lafayette	\$119,227	Prentiss County	,
Chickasaw	*	Lamar	\$136,881	Rankin	\$2,062,080
Choctaw	\$0	Lauderdale	\$286,730	Scott	\$0
Clarke	\$0	Lawrence	\$0	Simpson	\$0
Clay	\$0	Leake	\$0	Stone	,
Coahoma	\$36,363	Lee	\$274,873	Sunflower	\$0
Copiah	\$0	Leflore	\$50,423	Tate	\$37,816
Covington	\$0	Lincoln	\$74,544	Tippah	,
Desoto	\$388,417	Lowndes	\$228,371	Tishomingo	\$0
Forrest	\$211,787	Madison	\$246,091	Tunica	,
Franklin	\$0	Marion	\$0	Union	\$C
George	*	Marshall	\$0	Warren	\$94,861
Greene	\$0	Monroe	*	Washington	\$98,670
Grenada	\$56,399	Neshoba	\$64,856	Wayne	\$0
Hancock	*	Newton	*	Wilkinson	\$0
Harrison	\$1,044,167	Oktibbeha	\$130,184	Winston	,
Hinds	\$617,305	Panola	*	Yazoo	,

The amounts paid to counties where there are three or less taxpayers are grouped together in order to protect the confidentiality of each taxpayer's financial information.

All Other Payments \$40,631 Total Payments \$6,942,350

"...In addition to the sales tax ... levied upon ...the business of renting motor vehicles under rental agreements with a term of not more than thirty (30) continuous days each, a tax at the rate of six percent (6%) of the gross proceeds ...derived from the rental of motor vehicles..." MCA § 27-65-231

Industry Type	Number of Taxpayers	Gross Tax Collections	Gross Sales Reported
Agriculture, Forestry, Fishing, and Hunting			
Cattle Ranching and Farming	10	2,411	34,444
Greenhouse, Nursery, and Floriculture Production	40	113,577	1,622,534
Hunting and Trapping	5	1,859	26,552
Logging	8	65,789	939,845
Oilseed and Grain Farming	14	27,457	392,240
Other Animal Production	13	7,428	106,116
Other Crop Farming	36	85,357	1,382,491
Support Activities for Animal Production	8	3,236	46,235
Support Activities for Crop Production	35	272,107	5,022,712
Support Activities for Forestry	13	140,626	2,008,936
Vegetable and Melon Farming	7	18,249	260,696
Total Agriculture, Forestry, Fishing, and Hunting	189	\$738,095	\$11,842,801
Mining, Quarrying, and Oil and Gas Extraction			
Metal Ore Mining	5	3,533	50,477
Nonmetallic Mineral Mining and Quarrying	174	2,733,877	43,179,709
Oil and Gas Extraction	46	1,675,577	29,802,815
Support Activities for Mining	509	22,242,785	325,266,841
Total Mining, Quarrying, and Oil and Gas Extraction	734	\$26,655,772	\$398,299,841
Utilities			
Electric Power Generation, Transmission and Distribution	93	69,453,260	1,083,460,386
Natural Gas Distribution	59	5,849,631	103,949,389
Water, Sewage and Other Systems	607	5,443,158	83,901,045
Total Utilities	759	\$80,746,048	\$1,271,310,821
Construction			
Building Equipment Contractors	3,247	33,615,875	591,384,624
Building Finishing Contractors	308	4,153,879	72,959,062
Foundation, Structure, and Building Exterior Contractors	615	6,283,106	124,802,649
Highway, Street, and Bridge Construction	173	22,648,571	639,217,224
Land Subdivision	7	388,780	6,431,718
Nonresidential Building Construction	2,213	84,957,724	2,418,828,757
Other Heavy and Civil Engineering Construction	1,969	29,086,029	788,923,453
Other Specialty Trade Contractors	1,326	14,505,653	282,281,356
Residential Building Construction	354	5,802,561	149,906,554
Utility System Construction	270	14,753,900	386,329,710
Total Construction	10,482	\$216,196,078	\$5,461,065,106

Industry TypeContextAnnotextArrospace Poolet and Parts Manufacturing874.00Annotext874.0074.00Annotext98.0074.00Annotext98.0074.00Annotext98.0074.00Annotext98.0074.00Annotext74.0074.0074.00Annotext74.0074.0074.00Annotext74.0074.0074.00Annotext74.0074.0074.00Ander and Verde Sciencer74.0074.0074.00Ander and Verde Sciencer74.0074.0074.00Bakers74.0074.0074.0074.00Bakers74.0074.0074.0074.00Bakers74.0074.0074.0074.00Bakers74.0074.0074.0074.00Bakers74.0074.0074.0074.00Bakers74.0074.0074.0074.00Bakers74.0074.0074.0074.00Contract74.0074.0074.0074.00Contract74.0074.0074.0074.00Contract74.0074.0074.0074.00Contract74.0074.0074.0074.00Contract74.0074.0074.0074.00Contract74.0074.0074.0074.00Contract74.0074.0074.0074.00 <t< th=""><th></th><th>Number of</th><th>Gross Tax</th><th>Gross Sales</th></t<>		Number of	Gross Tax	Gross Sales																																																																																																									
Aerospoce Pototet and Parts Menufacturing#934.90,238Aprical Use, Construction, and Mining Machaney Manufacturing93.106,227Animal Food Menufacturing93.106,219Apparel Accessories and Other Apparel Manufacturing1047.850Apparel Accessories and Other Apparel Manufacturing1147.651Audia and Yulao Equipment Manufacturing1345.671Baberies and Torlita Manufacturing161.72,233Baberies and Torlita Manufacturing161.72,234Baberies and Torlita Manufacturing161.72,234Bolic, Tork, and Spingi Ontainer Manufacturing13666,250Construct and Safetacy Manufacturing13656,200,200Construct and Safetacy Manufacturing138.22,669Construct and Safetacy Manufacturing138.22,669Construct and Safetacy Manufacturing138.22,669Construct and Safetacy Manufacturing201.82,72,82Construct and Safetacy Manufacturing211.82,72,82Construct and Safetacy Manufacturing221.82,82,83Construct and Safetacy Manufacturing233.247,83Construct and Safetacy Manufacturing248.26,84Construct and Safetacy Manufacturing248.26,84C	Industry Type	Taxpayers	Collections	Reported																																																																																																									
Aprical Unive, Construction, and Kliming Machinery Manufacturing 63 19.97.340 46.142 Animen Stanghtering and Processing 32 290.138 3.73.169 Apparel Accessories and Other Apparel Manufacturing 66 4.446,129 64.445 Audio and Vidoo Equipment Manufacturing 66 4.446,129 20.333.99 Basic Chemical Manufacturing 73 66.629 6.437,420 Basic Chemical Manufacturing 73 66.629 6.437,620 Boltor, Tank, and Shipping Container Manufacturing 73 68.629 6.437,620 Commercial and Service Industry Manufacturing 73 68.629 72.737,630 Contrang, Engraving, Heat Travating, and Allied Activities 75.527,720 72.737,530 72.83,171 Contrang, Engraving, Heat Manufacturing 74 73.747,630 73.747,630 73.747,630 Contrang Chemical Manufacturing 73 85.507,850 72.83,171 72.77.850 72.77.850 72.77.850 72.77.850 72.77.850 72.77.850 72.77.850 72.77.850 72.77.850 72.77.850 72.77.850 72.77.850 72.77.850<	Manufacturing																																																																																																												
Arimal Feed Manufacturing 9 3.16.0 46.142 Arimal Feed Manufacturing 16 73.580 1.051.149 Actional Structural Netask Manufacturing 16 73.580 1.051.149 Actional Visco Equipment Manufacturing 16 17.27.268 1.99.157.15 Basic Chemical Manufacturing 16 17.27.268 1.99.157.15 Basic Chemical Manufacturing 26 12.2.33 1.727.360 Bererage Manufacturing 26 12.2.33 1.727.360 Communication Manufacturing 26 12.2.33 1.727.360 Communications Equipment Manufacturing 26 22.23.32 727.350 Communications Equipment Manufacturing 20 270.552 200.117.81 3.507.78 Communications Equipment Manufacturing 27 10.277.850 3.247.853 2.00.277.85 Communications Equipment Manufacturing 21 1.64.518 2.266.467 Communications Equipment Manufacturing 21 1.64.518 2.266.470 Communications Equipment Manufacturing 10 5.73.47.853 2.00.877.853	Aerospace Product and Parts Manufacturing	8	245,296	3,504,222																																																																																																									
Animal Staughtoring and Processing 32 20.193 3.757.499 Appared Accessories and Other Appared NaturGeturing 46 4.446,729 4.446,730 Audia and Video Equipment Manufacturing 13 6.84,73 4.999,817 Bakerics and Tottil Manufacturing 161 1.072,066 2.0343,599 Bowers and Tottil Manufacturing 26 1.424,072 6.847,622 Bolier, Tank, and Shipping Container Manufacturing 25 1.223,34 1.774,430 Comment and Concret Product Manufacturing 31 823,009 1.778,130 Comment Concret Product Manufacturing 30 189,120 2.702,627 Communications Equipment Manufacturing 20 3.2471,83 2.702,627 Communications Equipment Manufacturing 21 3.2471,83 2.702,627 Communications Equipment Manufacturing 21 3.2471,83 2.702,627 Contrad Sev Apparel Manufacturing 21 3.2471,83 2.702,627 Contrad Sev Apparel Manufacturing 21 3.471,843 2.702,627 Contrad Sev Apparel Manufacturing 21 3.471,843	Agriculture, Construction, and Mining Machinery Manufacturing	63	1,997,384	82,822,552																																																																																																									
Apparel Accessorie and Other Apparel Manufacturing 16 7.3,801 1.651,142 Achilo and Video Equipment Manufacturing 10 10.2,005 155,215 Basic Demical Manufacturing 26 1.424,052 20.343,529 Basic Demical Manufacturing 26 1.424,052 20.343,502 Basic Demical Manufacturing 26 1.424,052 20.343,502 Basic Demical Manufacturing 26 1.424,052 20.343,502 Comma tand Concreto Product Manufacturing 26 2.2,206,82,80 1.7,251,302 Contring, Engrisming, Heat Treating, and Allied Activities 15 3.5,307 2.220,622 Communications Fapipment Manufacturing 20 1.8,211 2.406,622 Contract and Sork Apparel Manufacturing 21 1.8,530 4.64,622 Cut and Sork Apparel Manufacturing 10 5.5,731 5.44,404 Electrical Expirate Manufacturing 10 5.5,731 4.64,402 Cut and Sork Apparel Manufacturing 10 5.5,731 4.64,402 Dairy Product Manufacturing 10 5.7,34 4.64,402	Animal Food Manufacturing	9	3,160	45,142																																																																																																									
Architectural and Structural Metales Manufacturing 406 4.496, 200 4.496, 200 Auchitecturing 13 6.6.6.73 5.915, 215 Basic Chemical Manufacturing 26 1.424, 662 2.0.343, 529 Beverage Manufacturing 26 1.424, 662 2.0.343, 529 Beverage Manufacturing 26 1.424, 662 2.0.343, 529 Beverage Manufacturing 26 4.256, 453 456, 662, 850 Commit and Concrete Product Manufacturing 31 4.823, 669 7.27, 787 Construction Reprint Manufacturing 29 322, 785 2.27, 785 2.27, 785 Communications Laupinnent Manufacturing 29 327, 785 2.664, 802 2.00 Contarid Service Industry Manufacturing 20 1.86, 578 2.664, 802 2.01 7.474, 081 2.02, 785 2.00 2.02, 785 2.00, 785 2.00, 785 2.02, 785 2.02, 785 2.02, 785 2.02, 785 2.02, 785 2.02, 785 2.02, 785 2.02, 785 2.02, 785 2.02, 785 2.02, 785 2.02, 785 2.02, 785 2.02, 785	Animal Slaughtering and Processing	32	250,158	3,573,689																																																																																																									
Audio and Video Equipment Manufacturing 13 6.5.6.73 999.617 Bakeries and Tortilla Manufacturing 181 1.072.065 15.315.215 Basic Chemical Manufacturing 26 1.242.052 20.343.597 Beverage Manufacturing 73 6.606.529 8.437.622 Boller: Task, and Shiping Onthine Manufacturing 116 4.551.163 65.002.802 Clay Product and Retrictory Menufacturing 13 4523.002 17.97.178 Communications Equipment Manufacturing 20 222.350 3.247.683 Communications Equipment Manufacturing 21 38.071 7.97.177 Communications Equipment Manufacturing 22 38.018 3.666.692 Cut and Sow Apparel Manufacturing 19 39.711 5.007.85 Converted Paper Product Manufacturing 10 55.734 7.97.197 Cut and Sow Apparel Manufacturing 10 55.734 7.97.197 Cut and Sow Apparel Manufacturing 17 233.843 1.476.789 Electric Liphing Equipment Manufacturing 16 3.199.111 1.082.92	Apparel Accessories and Other Apparel Manufacturing	16	73,580	1,051,149																																																																																																									
Bakeries and Torilin Manufacturing 161 1.7.27,065 20.343.599 Basic Chemical Manufacturing 26 1.7.48,052 20.343.599 Boller, Tank, and Shipping Contines Manufacturing 16 4.5.8,163 65.002.800 Commit and Concreb Product Manufacturing 16 4.5.8,163 65.002.800 Clay Product and Refractory Manufacturing 30 18.9,120 2.702,602 Commercial and Service Inductry Machinery Manufacturing 29 2.273,303 3.2474.833 Computer and Peripheral Fourpment Manufacturing 21 3.85,181 5.500,755 Convential Paper Product Manufacturing 22 3.87,116 5.404,400 Cuttery and Hand Tool Manufacturing 10 3.87,161 5.404,400 Electric Lighting Equipment Manufacturing 10 3.73,761 4.444,401 Cuttery and Hand Tool Manufacturing 10 3.73,761 4.444,401 Electric Lightingent Manufacturing 10 3.73,761 4.92,444 Forging and Stampling 17 2.33,831 14,74,788 Electric Lighting Cubinnent Manufacturing 10 21,9	Architectural and Structural Metals Manufacturing	406	4,496,729	64,495,360																																																																																																									
Basic Chemical Wanufacturing 26 1,424,052 20,343,592 Basiler, Tank, and Shipping Container Manufacturing 73 46,254,163 66,062,803 Clarp Honduct and Refractory Manufacturing 16 4,254,163 46,062,803 Clarp Poduct and Refractory Manufacturing 16 35,207 778,177 Communications Equipment Manufacturing 29 32,273,803 32,478,833 Computer and Peripheral Equipment Manufacturing 29 166,558 2,664,692 Cut and Sew Apparel Manufacturing 17 20,723,503 3,478,833 Cut and Sew Apparel Manufacturing 19 395,111 5,604,4692 Cut and Sew Apparel Manufacturing 19 395,111 5,604,4692 Cut and Sew Apparel Manufacturing 19 395,111 5,644,403 Cut and Sew Apparel Manufacturing 19 395,111 5,644,403 Electric Lighting Equipment Manufacturing 10 3,450 4,764,788 Engine, Turbine, and Power Transmission Equipment Manufacturing 10 21,942 12,072,062 Grain and Olissocd Milanduturing 10 21,942		13	63,673	909,617																																																																																																									
Beverage Manufacturing 73 6406.529 6.437.622 Boller, Tanik, and Shipping Containe Manufacturing 25 122.334 1.147.630 Cement and Concrete Product Manufacturing 31 62.502 1.1758.130 Conting, Engraving, Hart Treating, and Alled Activities 15 35.207 728.177 Commercial and Service Industry Machinery Manufacturing 29 227.350 3.247.683 Computer and Pertipheral Equipment Manufacturing 21 36.5181 5.502.785 Computer and Nerripheral Equipment Manufacturing 22 126.528 2.664.692 Cuttory and Hand Tool Manufacturing 12 34.716 495.945 Dairy Product Manufacturing 12 34.716 495.945 Dairy Product Manufacturing 10 55.734 796.199 Electric Lighting Equipment Manufacturing 17 223.483 14.744.781 Engline, Turbine, and Powor Transmission Equipment Manufacturing 17 712.472.727 Fruit and Vogetable Presoring and Specialty Food Manufacturing 18 7.394 105.628 Housohable Appliance Amarfacturing 12	Bakeries and Tortilla Manufacturing	181	1,072,065	15,315,215																																																																																																									
Bolter, Tank, and Shipping Container Manufacturing 25 122,334 1,747,630 Comment and Concreto Product Manufacturing 16 4,554,163 66,062,800 Calap Product and Refractory Manufacturing 15 35,207 728,137 Communications Equipment Manufacturing 29 227,380 3,247,883 Computer and Portpheral Equipment Manufacturing 29 227,380 3,247,883 Computer and Portpheral Equipment Manufacturing 21 43,776 4965,946 Contracted Paper Product Manufacturing 12 34,776 4965,946 Daily Product Manufacturing 10 5,734 796,199 Electric Lighting Equipment Manufacturing 10 5,734 796,199 Electric Lighting Equipment Manufacturing 10 25,734 796,199 Electric Lighting Equipment Manufacturing 10 21,742,748 116,856 Engline, Turbine, and Power Transmission Equipment Manufacturing 10 21,2094 112,2094 Forging and Stampling 7 12,094 112,289 12,248 Grain and Obseed Milling 5 7	Basic Chemical Manufacturing		1,424,052	20,343,599																																																																																																									
Cennont and Concrete Product Manufacturing 116 4,854,163 65,602,803 City Product and Refractory Manufacturing 31 823,069 11,758,330 Coating, Engrwing, Heat Treating, and Alled Activities 15 35,207 722,172 Communications Equipment Manufacturing 29 227,30 3,347,863 Computer and Peripheral Equipment Manufacturing 21 202,212 21,447,001 Cat and Sew Apper Naturaturing 12 34,716 445,644,402 Cuttery and Hand Tool Manufacturing 10 35,734 796,199 Biary Product Manufacturing 10 25,734 796,199 Electric Lighting Equipment Manufacturing 16 221,194 10,880,500 Eaglier, Turbine, and Power Transmission Equipment Manufacturing 16 23,443 44,747,888 Engine, Turbine, and Power Transmission Equipment Manufacturing 10 21,194 1,088,050 Eabric Mils 14 3,460 42,224 436,310 Glass and Glass Poduct Manufacturing 10 21,194 1,862,626 Fabring and Stampling 7 7,3	Beverage Manufacturing																																																																																																												
Clay Product and Refractory Manufacturing 31 823,069 11,758,130 Coanting, Engraving, Heat Treating, and Allied Activities 15 35,207 728,177 Communications Fujument Manufacturing 29 227,350 3,247,863 Computer and Periphoral Equipment Manufacturing 22 186,528 2,664,692 Cut and Sex Apparel Manufacturing 12 34,716 449,946 Dairy Product Manufacturing 19 395,111 5,604,402 Cuttery and Heard Too Manufacturing 19 395,111 5,604,403 Electric Lighting Equipment Manufacturing 10 355,734 706,109 Electrical Equipment Manufacturing 16 21,194 1,868,00 Fabric Mills Astion Posewing and Specialty Food Manufacturing 16 21,994 112,272 Furting and Stamping 7 12,094 12,272,702 12,194 1,868,00 Glass and Glass Product Manufacturing 16 21,994 10,22,726 43,330 Household Appliance Manufacturing 10 30,432 43,33,300 16,665,60	Boiler, Tank, and Shipping Container Manufacturing		122,334																																																																																																										
Coating, Engraving, Heat Treating, and Allied Activities 15 35,207 728,177 Commercial and Service Industry Machinery Manufacturing 30 189,120 2,702,652 Computer and Peripheral Equipment Manufacturing 24 385,181 5,502,785 Computer and Peripheral Equipment Manufacturing 72 106,522 214,474,081 Cuttery and Hand Tool Manufacturing 12 34,716 489,946 Dairy Product Manufacturing 12 34,716 489,946 Dairy Product Manufacturing 13 55,734 796,199 Electric Lighting Equipment Manufacturing 14 3,460 49,284 Engine, Turbine, and Power Transmission Equipment Manufacturing 14 3,460 49,284 Forging and Stamping 17 23,483 11,714 108,506 Grain and Oliseed Milling 16 21,902 12,289 12,902 12,892 Grain and Oliseed Milling 16 21,902 12,286 486,500 16,949 16,650 Household and Institutional Furniture and Kitchen Cabinet Manufacturing 16 16,942,466	Cement and Concrete Product Manufacturing	116	4,554,163	65,062,850																																																																																																									
Commercial and Service Industry Machinery Manufacturing 30 189,120 2,702,652 Communications Equipment Manufacturing 29 227,350 3,247,863 Computer and Periphenet Equipment Manufacturing 22 186,528 2,664,692 Cutlery and Hand Tool Manufacturing 21 34,716 346,440 Cutlery and Hand Tool Manufacturing 10 355,734 766,199 Electric Lighting Equipment Manufacturing 17 233,483 14,747,883 Electric Lighting Equipment Manufacturing 6 21,194 10,864,400 Forging and Stamping 7 12,094 11,272,772 Fruit and Vegetable Preserving and Specialty Food Manufacturing 7 12,094 12,272,720 Fruit and Vegetable Preserving and Specialty Food Manufacturing 5 7,394 10,8528 Grass and Glass Product Manufacturing 10 21,092 21,289 Grass and Glass Product Manufacturing 10 30,452 436,310 Industrial Machinery Manufacturing 10 30,452 436,310 Industrial Machinery Manufacturing 11 30,452 <td>Clay Product and Refractory Manufacturing</td> <td>31</td> <td>823,069</td> <td>11,758,130</td>	Clay Product and Refractory Manufacturing	31	823,069	11,758,130																																																																																																									
Communications Equipment Manufacturing 29 227,350 3,247,843 Computer and Peripheral Equipment Manufacturing 24 386,553 2,664,692 Cut and Sew Apparel Manufacturing 72 102,212 1,474,081 Cuttery and Hand Tool Manufacturing 70 397,11 5,644,400 Dairy Product Manufacturing 70 37,73 746,179 Electric Lipting Equipment Manufacturing 70 33,483 14,764,788 Engine, Turbine, and Power Transmission Equipment Manufacturing 6 21,194 1,088,050 Fabric Mills 71 12,094 172,772 Fruit and Vegetable Preserving and Specialty Food Manufacturing 9 1,311 18,786 Glass Product Manufacturing 10 21,902 312,899 Grain and Oliseed Milling 5 7,334 105,628 Household and Institutional Furniture and Kitchen Cabinet Manufacturing 10 116,659 1,666,500 Motorit Manufacturing 10 116,659 1,666,500 30,524 436,310 Industrial Machinery Manufacturing 13 34,902<	Coating, Engraving, Heat Treating, and Allied Activities		35,207	728,177																																																																																																									
Computer and Peripheral Equipment Manufacturing 24 385,181 5,502,785 Converted Paper Product Manufacturing 22 166,528 2,244,692 Cut and Sew Appare Manufacturing 23 34,716 4495,946 Dairy Product Manufacturing 10 35,714 766,199 Electric Lighting Equipment Manufacturing 17 233,483 11,764,788 Engine, Turbine, and Power Transmission Equipment Manufacturing 14 3,450 49,284 Forging and Stampling 77 12,311 18,766 Glass and Glass Product Manufacturing 9 1,311 18,766 Glass and Glass Product Manufacturing 5 7,34 105,628 Household Appliance Manufacturing 10 21,902 312,889 Grain and Oliseed Milling 7 56,607 30,542 436,310 Industrial Machinery Manufacturing 16 33,439 10,625,660 Machine Shops; Turned Product; and Serce Mills and Ferroalby Manufacturing 17 24,848 13,192,665 Machine Shops; Turned Product; and Serce Mills and Ferroalby Manufacturing 23	Commercial and Service Industry Machinery Manufacturing		189,120	2,702,652																																																																																																									
Converted Paper Product Manufacturing 22 186,528 2,664,692 Cut and Sew Apparel Manufacturing 72 102,212 1,474,681 Cuttery and Hand Tool Manufacturing 10 35,734 766,199 Dairy Product Manufacturing 10 55,734 766,199 Electric Liguipment Manufacturing 6 21,194 1,088,050 Fabric Mills 14 3,460 472,272 Fruit and Vegetable Preserving and Specialty Food Manufacturing 9 1,311 18,736 Glass and Glass Product Manufacturing 10 21,902 312,889 Grain and Oliseed Milling 10 30,542 436,310 Household and Institutional Furtiture and Kitchen Cabinet Manufacturing 86 887,097 12,672,666 Hausehold Appliance Manufacturing 10 30,542 436,310 166,552 Industrial Machinery Manufacturing 16 30,542 436,310 166,550 Machine Shops: Turned Product: and Screw, Nut, and Bolt Manufacturing 16 86,703 8,702,766 Machine Shops: Turned Product: and Screw, Nut, and Bolt Manufacturing	Communications Equipment Manufacturing	29	227,350	3,247,863																																																																																																									
Cut and Sew Apparel Manufacturing72102,2121,474,081Cuttery and Hand Tool Manufacturing19395,1115.644,440Deiry Product Manufacturing1055,734796,199Electrical Equipment Manufacturing1055,734796,199Electrical Equipment Manufacturing10233,48314,764,788Engine, Turbine, and Power Transmission Equipment Manufacturing621,1941,088,050Fabric Mills143,45049,284Forging and Stamping712,094172,772Fruit and Vegetable Preserving and Speciality Food Manufacturing91,31118,736Glass and Glass Product Manufacturing57,394105,628Household Appliance Manufacturing6887,08712,672,666Household Appliance Manufacturing371,248,47879,990,070Iron and Steel Mills and Ferroalloy Manufacturing16923,48314,665,500Machine Shops; Turned Product: and Sarreis Manufacturing16923,48313,122,695Motor Vehicle Body and Trailer Manufacturing1693,901555,320Motor Vehicle Body and Trailer Manufacturing23132,3566,049,403Office Furniture, Indufacturing24210,7443,031,970Other Keller Porduct Manufacturing23116,65330,633Office Furniture, Indufacturing24210,7443,031,970Other Keller Porduct Manufacturing23210,7443,031,970Other Kellar Porduct Manufacturing23		24	385,181	5,502,785																																																																																																									
Cutlery and Hand Tool Manufacturing1234,716495,946Dairy Product Manufacturing1055,734796,199Electric Lighting Equipment Manufacturing17233,48314,764,788Engine, Turbine, and Power Transmission Equipment Manufacturing143,45049,284Forging and Stamping712,094172,772Fruit and Vegetable Preserving and Specialty Food Manufacturing91,31118,736Glass and Glass Product Manufacturing57,394105,628Household and Institutional Furniture and Kitchen Cabinet Manufacturing1030,542436,310Industrial Machinery Manufacturing1010,6591,666,560Household and Institutional Furniture and Kitchen Cabinet Manufacturing10116,6591,666,560Household and Institutional Gravin Luring16923,48913,192,695Machines Manufacturing16923,48913,192,695Medical Equipment and Supplies Manufacturing16923,48913,192,695Metalworking Machinery Manufacturing13343,9925,268,275Motor Vehicle Body and Trailer Manufacturing2230,7083,295,827Motor Vehicle Manufacturing23132,3566,049,403Motor Vehicle Manufacturing24210,7443,019,700Metalworking Machinery Manufacturing24210,7443,019,700Motor Vehicle Manufacturing23333,8303,626,8275Motor Vehicle Manufacturing24215,5667,36,933Moto	Converted Paper Product Manufacturing	22	186,528	2,664,692																																																																																																									
Dairy Product Manufacturing 19 395,111 5,644,440 Electrical Equipment Manufacturing 10 55,734 796,199 Electrical Equipment Manufacturing 17 233,483 14,764,788 Engline, Turbine, and Power Transmission Equipment Manufacturing 6 21,194 1,088,050 Fabric Mills 14 3,450 49,284 Forging and Stamping 7 12,094 112,772 Fruit and Vegetable Preserving and Specialty Food Manufacturing 9 1,311 18,736 Glass and Glass Product Manufacturing 10 21,902 312,889 Grain and Oliseed Milling 5 7,394 105,628 Household Appliance Manufacturing 10 30,542 436,310 Industrial Machinery Manufacturing 10 116,659 1,666,560 Machine Shops; Turned Product; and Screw, Nut, and Bolt Manufacturing 67 565,007 8,072,766 Medical Equipment and Supplies Manufacturing 13 343,992 5,268,275 Motor Vehicle Manufacturing 23 13,23,469 1,563,300 Mo	Cut and Sew Apparel Manufacturing	72	102,212	1,474,081																																																																																																									
Electric Lighting Equipment Manufacturing1055,734796,199Electrical Equipment Manufacturing621,1441,088,050Fabric Mills143,45049,284Forging and Stamping712,094172,772Fruit and Vogetable Preserving and Specialty Food Manufacturing021,902312,889Glass and Glass Product Manufacturing1021,902312,889Grain and Oliseed Milling57,394105,628Household and Institutional Furniture and Kitchen Cabinet Manufacturing1030,642486,310Industrial Machinery Manufacturing371,248,81879,9070Iron and Steel Mills and Ferroalloy Manufacturing6756,0078,072,766Machine Shops; Turned Product; and Screw, Nut, and Bolt Manufacturing11623,48913,22,696Matchine Shops; Turned Product; and Screw, Nut, and Bolt Manufacturing13343,9925,268,275Motor Vehicle Body and Traiter Manufacturing13343,9925,268,275Motor Vehicle Body and Traiter Manufacturing14215,6863,083,380Office Furniture (including Fixtures) Manufacturing2420,7083,295,827Other Vehicle Body and Traiter Manufacturing255,152673,693Other Electrical Equipment and Nagetacturing743,60,9933,697,803Other Fabricated Manufacturing1314,89,1993,640,833Other Fabricated Manufacturing2421,6443,001,970Other Fabricated Manufacturing151,55	Cutlery and Hand Tool Manufacturing	12	34,716	495,946																																																																																																									
Electrical Equipment Manufacturing17233,48314,764,788Engine, Turbine, and Power Transmission Equipment Manufacturing621,1941,088,050Fabric Mills143,45049,284Forging and Stamping712,094172,772Fruit and Vegetable Preserving and Specialty Food Manufacturing91,31118,736Glass and Glass Product Manufacturing57,394105,528Household and Institutional Furniture and Kitchen Cabinet Manufacturing86887,08712,672,666Household Appliance Manufacturing1030,542436,310Industrial Machinery Manufacturing371,248,81879,499,070Iron and Steel Mills and Ferroalloy Manufacturing10116,6591,666,560Machine Shops: Turned Product: and Screw, Nut, and Bolt Manufacturing67565,0078,072,766Medical Equipment and Supplies Manufacturing13343,9925,268,275Motor Vehicle Body and Trailer Manufacturing2939,014557,343Navigational, Measuring, Electro Medical, and Control Instruments Manufacturing21210,7443,201,970Other Chemical Product Manufacturing22210,7443,201,97001146,481Other Food Manufacturing11376,3735,640,6931,646,481Other Fooduct Manufacturing1311,18,55816,600,944Other Fooduct Manufacturing1311,18,55816,600,944Other Fooduct Manufacturing1311,18,5581,646,481Other Food	Dairy Product Manufacturing	19	395,111	5,644,440																																																																																																									
Engine, Turbine, and Power Transmission Equipment Manufacturing621,1941,088,050Fabric Mills143,45049,284Forging and Stamping712,094172,772Fruit and Vegetable Preserving and Specialty Food Manufacturing91,31118,736Glass and Glass Product Manufacturing021,902312,889Grain and Oliseed Milling57,394105,628Household and Institutional Furniture and Kitchen Cabinet Manufacturing86887,08712,672,666Household Appliance Manufacturing371,248,81879,499,070Industrial Machinery Manufacturing10116,6591,666,560Machines Nogs, Turned Product, and Szerw, Nut, and Bolt Manufacturing16923,48913,192,695Metalworking Machinery Manufacturing13343,9925,268,275Motor Vehicle Body and Trailer Manufacturing13343,9925,268,275Motor Vehicle Manufacturing23230,7083,295,827Other Chemical Product and Preparation Manufacturing2330,207,863,207,80Other Chemical Product and Preparation Manufacturing24210,7443,301,970Other Fabrica Kunufacturing11376,3735,607,807Other Fabrica Kunufacturing133,521,8833,607,803Other Fabrica Kunufacturing14215,8683,302,898Other Vehicle Body and Trailer Manufacturing1216,6593,258,827Other Fabrica Kunufacturing133,43,9925,268,275 <t< td=""><td>Electric Lighting Equipment Manufacturing</td><td>10</td><td>55,734</td><td>796,199</td></t<>	Electric Lighting Equipment Manufacturing	10	55,734	796,199																																																																																																									
Fabric Mills143,45049,284Forging and Stamping712,094172,772Fruit and Vegetable Preserving and Specialty Food Manufacturing91,31118,736Glass and Glass Product Manufacturing91,21,902312,889Grain and Oliseed Milling57,394105,628Household and Institutional Furniture and Kitchen Cabinet Manufacturing86887,08712,672,666Household Appliance Manufacturing1030,542436,310Industrial Machinery Manufacturing371,248,81879,499,070Iron and Steel Mills and Ferroalloy Manufacturing67565,0078,072,766Metalworking Machinery Manufacturing16623,48913,120,895Metalworking Machinery Manufacturing13343,9925,268,275Motor Vehicle Manufacturing2330,014557,343Motor Vehicle Manufacturing2939,014557,343Motor Vehicle Manufacturing2939,014557,343Navigational, Measuring, Electro Modical, and Control Instruments Manufacturing2121,07,443,301,970Other Electrical Equipment and Component Manufacturing2231,63,3354,607,934,64,841Other Food Manufacturing7136,3735,407,1809,8581Other Food Manufacturing731,118,55816,600,944Other Food Manufacturing733,118,55816,600,944Other Food Manufacturing736,9019,8581Other Food Manufacturing74 <td>Electrical Equipment Manufacturing</td> <td>17</td> <td>233,483</td> <td>14,764,788</td>	Electrical Equipment Manufacturing	17	233,483	14,764,788																																																																																																									
Forging and Stamping712,094172,772Fruit and Vegetable Preserving and Specialty Food Manufacturing91,31118,736Glass and Glass Product Manufacturing1021,902312,889Grain and Oliseed Milling57,394105,628Household Angliance Manufacturing86887,08712,672,666Household Appliance Manufacturing1030,542436,310Industrial Machinery Manufacturing371,248,81879,499,070Iron and Steel Mills and Ferroalloy Manufacturing67565,0078,072,766Medrical Equipment and Supplies Manufacturing16623,48913,122,695Metalworking Machinery Manufacturing23132,3566,049,403Motor Vehicle Body and Trailer Manufacturing23132,3566,049,403Motor Vehicle Body and Trailer Manufacturing2939,014557,343Navigational, Measuring, Electro Medical, and Control Instruments Manufacturing2939,014557,343Navigational, Measuring, Electro Medical, and Control Instruments Manufacturing233,083,3003,093,295,227Other Chemical Product Manufacturing24210,7443,301,970Other Fabricate Metal Product Manufacturing233,043,301,701Other Fabricate Metal Product Manufacturing2410,64,841Other Fabricate Metal Product Manufacturing2410,7443,301,970Other Fabricate Metal Product Manufacturing731,164,5531,664,0431Other Fabricate Metal Product Manufacturing <td>Engine, Turbine, and Power Transmission Equipment Manufacturing</td> <td>6</td> <td>21,194</td> <td>1,088,050</td>	Engine, Turbine, and Power Transmission Equipment Manufacturing	6	21,194	1,088,050																																																																																																									
Fruit and Vegetable Preserving and Specialty Food Manufacturing91.31118,736Glass and Glass Product Manufacturing1021,902312,889Grain and Oilseed Milling57,394105,628Household and Institutional Furniture and Kitchen Cabinet Manufacturing86887,00712,672,666Household and Institutional Furniture and Kitchen Cabinet Manufacturing1030,542436,310Industrial Machinery Manufacturing1030,542436,600Machine Shops: Turned Product; and Screw, Nut, and Bolt Manufacturing67565,0078,072,766Medical Equipment and Supplies Manufacturing13343,9925,268,275Motor Vehicle Body and Trailer Manufacturing13343,9925,268,275Motor Vehicle Body and Trailer Manufacturing2939,014557,343Navigational, Measuring, Electro Medical, and Control Instruments Manufacturing21210,7443,003,830Office Furniture (including Fixtures) Manufacturing2220,7083,225,527Other Chemical Product and Preparation Manufacturing24210,7443,301,970Other Fabricated Metal Product Manufacturing2551,526736,093Other Food Manufacturing71376,3735,407,180Other Fooduct and Preparation Manufacturing731,118,55816,600,944Other Fooduct Manufacturing743,521,88356,406,351Other Fooduct Manufacturing743,521,88356,406,351Other Chemical Product Manufacturing743,521,88	Fabric Mills	14	3,450	49,284																																																																																																									
Glass and Glass Product Manufacturing 10 21,902 312,889 Grain and Oliseed Milling 5 7,394 105,628 Household and Institutional Furniture and Kitchen Cabinet Manufacturing 86 887,087 12,672,666 Household Appliance Manufacturing 10 30,542 436,6310 Industrial Machinery Manufacturing 37 1,248,818 79,499,070 Iron and Steel Mills and Ferroalloy Manufacturing 10 116,659 1,666,560 Machine Shops; Turned Product; and Screw, Nut, and Bolt Manufacturing 67 555,007 8,072,766 Medical Equipment and Supplies Manufacturing 13 343,992 5,268,275 Motor Vehicle Body and Trailer Manufacturing 13 343,992 5,268,275 Motor Vehicle Manufacturing 29 39,014 557,343 Navigational, Measuring, Electro Medical, and Control Instruments Manufacturing 21 210,744 3,301,970 Other Electrical Equipment and Component Manufacturing 21 116,532 1,664,841 Other Fabricated Metal Product Manufacturing 10 104,933 1,409,109 Other	Forging and Stamping	7	12,094	172,772																																																																																																									
Grain and Oilseed Milling 5 7,394 105,628 Household and Institutional Furniture and Kitchen Cabinet Manufacturing 86 887,087 12,672,666 Household Appliance Manufacturing 10 30,542 436,310 Industrial Machinery Manufacturing 37 1,248,818 79,499,070 Iron and Steel Mills and Ferroalloy Manufacturing 67 565,007 8,072,766 Medical Equipment and Supplies Manufacturing 67 565,007 8,072,766 Medical Equipment and Supplies Manufacturing 13 343,992 5,268,275 Motor Vehicle Body and Traiter Manufacturing 8 109,426 1,563,230 Motor Vehicle Parts Manufacturing 29 39,014 557,343 Navigational, Measuring, Electro Medical, and Control Instruments Manufacturing 21 210,744 3,301,970 Other Chenical Product and Preparation Manufacturing 23 210,744 3,301,970 Other Food Manufacturing 25 51,526 736,693 Other Chenical Product Manufacturing 25 51,526 736,693 Other Chenical Product Manufacturing <t< td=""><td>Fruit and Vegetable Preserving and Specialty Food Manufacturing</td><td>9</td><td>1,311</td><td>18,736</td></t<>	Fruit and Vegetable Preserving and Specialty Food Manufacturing	9	1,311	18,736																																																																																																									
Household and Institutional Furniture and Kitchen Cabinet Manufacturing86887,08712,672,666Household Appliance Manufacturing1030,642436,310Industrial Machinery Manufacturing371,248,81879,499,070Iron and Steel Mills and Ferroalloy Manufacturing10116,6591,666,560Machines Kopss: Turned Product: and Screw, Nut, and Bolt Manufacturing67565,0078,072,766Medical Equipment and Supplies Manufacturing233132,3566,049,403Motor Vehicle Body and Trailer Manufacturing233132,3566,049,403Motor Vehicle Manufacturing13343,9925,268,275Motor Vehicle Manufacturing2939,014557,343Navigational, Measuring, Electro Medical, and Control Instruments Manufacturing41215,8683,063,830Office Furniture (including Fixtures) Manufacturing2551,526736,093Other Fabricated Metal Product Manufacturing2551,526736,093Other Fabricated Metal Product Manufacturing10104,9381,499,109Other Food Manufacturing731,118,55816,600,944Other Food Manufacturing731,118,55816,600,944Other Selane Purpose Machinery Manufacturing743,521,88356,406,351Other Monteraturing743,521,88356,406,351Other Food Manufacturing743,521,88356,406,351Other Food Manufacturing743,521,88356,406,351Other Insteel Product Manufacturing7	Glass and Glass Product Manufacturing	10	21,902	312,889																																																																																																									
Household Appliance Manufacturing 10 30,542 436,310 Industrial Machinery Manufacturing 37 1,248,818 79,499,070 Iron and Steel Mills and Ferroalloy Manufacturing 10 116,659 1,666,560 Machine Shops: Turned Product; and Screw, Nut, and Bolt Manufacturing 67 565,007 8,072,766 Medical Equipment and Supplies Manufacturing 23 132,356 6,049,403 Motor Vehicle Body and Trailer Manufacturing 13 343,992 5,268,275 Motor Vehicle Manufacturing 8 109,426 1,563,330 Motor Vehicle Manufacturing 29 39,014 557,343 Navigational, Measuring, Electro Medical, and Control Instruments Manufacturing 21 230,708 3,295,827 Other Chemical Product and Preparation Manufacturing 24 210,744 3,301,970 Other Electrical Equipment and Component Manufacturing 52 51,526 736,093 Other Fabricated Metal Product Manufacturing 52 116,539 1,664,841 Other Fabricated Product Manufacturing 73 1,118,558 16,600,944 Other Fabricated	Grain and Oilseed Milling	5	7,394	105,628																																																																																																									
Industrial Machinery Manufacturing 37 1,248,818 79,499,070 Iron and Steel Mills and Ferroalloy Manufacturing 10 116,659 1,666,560 Machine Shops; Turned Product; and Screw, Nut, and Bolt Manufacturing 67 565,007 8,072,766 Medical Equipment and Supplies Manufacturing 116 923,489 1312,269 Metalworking Machinery Manufacturing 23 132,356 6,049,403 Motor Vehicle Body and Trailer Manufacturing 8 109,426 1,563,230 Motor Vehicle Manufacturing 29 39,014 557,343 Navigational, Measuring, Electro Medical, and Control Instruments Manufacturing 41 215,868 3,083,830 Office Furniture (including Fixtures) Manufacturing 25 51,526 736,093 Other Chemical Product and Preparation Manufacturing 24 210,744 3,301,970 Other Fabricated Metal Product Manufacturing 11 376,373 5,407,180 Other Furniture Related Product Manufacturing 73 1,118,558 1,664,841 Other Furniture Related Product Manufacturing 73 1,118,558 1,660,944	Household and Institutional Furniture and Kitchen Cabinet Manufacturing	86	887,087	12,672,666																																																																																																									
Iron and Steel Mills and Ferroalloy Manufacturing10116, 6591, 666, 560Machine Shops; Turned Product; and Screw, Nut, and Bolt Manufacturing67565,0078,072,766Medical Equipment and Supplies Manufacturing116923, 48913,192,695Metalworking Machinery Manufacturing23132,3566,049,403Motor Vehicle Body and Trailer Manufacturing13343,9925,268,275Motor Vehicle Manufacturing2939,014557,343Notor Vehicle Parts Manufacturing2939,014557,343Navigational, Measuring, Electro Medical, and Control Instruments Manufacturing21215,8683,083,830Office Furniture (including Fixtures) Manufacturing2551,526736,093Other Chemical Product and Preparation Manufacturing24210,7443,301,970Other Fabricated Metal Product Manufacturing52116,5391,664,841Other Furniture Related Product Manufacturing76,90198,581Other Furniture Related Product Manufacturing731,118,55816,600,944Other Leather and Allied Product Manufacturing743,521,88356,406,351Other Niscellaneous Manufacturing743,521,88356,406,351Other Nonmetallic Mineral Product Mills3630,526436,090Other Transportation Equipment Manufacturing438,457552,460Other Transportation Equipment Manufacturing1611,021,49014,592,718	Household Appliance Manufacturing	10	30,542	436,310																																																																																																									
Machine Shops; Turned Product: and Screw, Nut, and Bolt Manufacturing67565,0078,072,766Medical Equipment and Supplies Manufacturing116923,48913,192,695Metalworking Machinery Manufacturing23132,3566,049,403Motor Vehicle Body and Trailer Manufacturing13343,9925,268,275Motor Vehicle Body and Trailer Manufacturing8109,4261,563,230Motor Vehicle Parts Manufacturing2939,014557,343Navigational, Measuring, Electro Medical, and Control Instruments Manufacturing32230,7083,295,827Other Chemical Product and Preparation Manufacturing2551,526736,093Other Electrical Equipment and Component Manufacturing24210,7443,301,970Other Fabricated Metal Product Manufacturing10104,9381,499,109Other Food Manufacturing731,118,55816,600,944Other General Purpose Machinery Manufacturing731,118,55816,600,944Other General Purpose Machinery Manufacturing736,90198,581Other Leather and Allied Product Manufacturing743,521,88356,406,551Other Nonmetallic Mineral Product Manufacturing101,883,79226,911,309Other Textile Product Mills3630,526436,090Other Transportation Equipment Manufacturing438,457552,460Other Wood Product Manufacturing1611,021,49014,592,718	Industrial Machinery Manufacturing	37	1,248,818	79,499,070																																																																																																									
Medical Equipment and Supplies Manufacturing116923,48913,192,695Metalworking Machinery Manufacturing23132,3566,049,403Motor Vehicle Body and Trailer Manufacturing13343,9925,268,275Motor Vehicle Manufacturing13343,9925,268,275Motor Vehicle Parts Manufacturing2939,014557,343Navigational, Measuring, Electro Medical, and Control Instruments Manufacturing2939,014557,343Orffice Furniture (including Fixtures) Manufacturing32230,7083,295,827Other Chemical Product and Preparation Manufacturing2551,526736,093Other Electrical Equipment and Component Manufacturing24210,7443,301,970Other Fabricated Metal Product Manufacturing171376,3735,407,180Other Forod Manufacturing10104,9381,499,109Other Furniture Related Product Manufacturing76,90198,581Other General Purpose Machinery Manufacturing731,118,55816,600,944Other Leather and Allied Product Manufacturing783,521,88356,406,351Other Nonmetallic Mineral Product Manufacturing401,883,79226,911,309Other Transportation Equipment Manufacturing3630,526436,090Other Transportation Equipment Manufacturing438,457552,460Other Wood Product Manufacturing438,457552,460Other Wood Product Manufacturing438,457552,460 <tr <td="">50,464,911,309<td< td=""><td>Iron and Steel Mills and Ferroalloy Manufacturing</td><td>10</td><td>116,659</td><td>1,666,560</td></td<></tr> <tr><td>Metalworking Machinery Manufacturing23132,3566,049,403Motor Vehicle Body and Trailer Manufacturing13343,9925,268,275Motor Vehicle Manufacturing13343,9925,268,275Motor Vehicle Parts Manufacturing8109,4261,563,230Motor Vehicle Parts Manufacturing2939,014557,343Navigational, Measuring, Electro Medical, and Control Instruments Manufacturing32230,7083,295,827Other Chemical Product and Preparation Manufacturing2551,526736,093Other Chemical Equipment and Component Manufacturing24210,7443,301,970Other Fabricated Metal Product Manufacturing10104,9381,499,109Other Food Manufacturing52116,5391,664,841Other Furniture Related Product Manufacturing731,118,55816,600,944Other General Purpose Machinery Manufacturing731,118,55816,600,944Other Miscellaneous Manufacturing743,521,88356,406,351Other Miscellaneous Manufacturing743,521,88356,406,351Other Nonmetallic Mineral Product Manufacturing3630,526436,090Other Transportation Equipment Manufacturing438,457552,460Other Wood Product Manufacturing438,457552,460</td><td>Machine Shops; Turned Product; and Screw, Nut, and Bolt Manufacturing</td><td>67</td><td>565,007</td><td>8,072,766</td></tr> <tr><td>Motor Vehicle Body and Trailer Manufacturing13343,9925,268,275Motor Vehicle Manufacturing8109,4261,563,230Motor Vehicle Parts Manufacturing2939,014557,343Navigational, Measuring, Electro Medical, and Control Instruments Manufacturing21215,8683,083,830Office Furniture (including Fixtures) Manufacturing22230,7083,295,827Other Chemical Product and Preparation Manufacturing2551,526736,093Other Electrical Equipment and Component Manufacturing24210,7443,301,970Other Fabricated Metal Product Manufacturing171376,3735,407,180Other Food Manufacturing52116,5391,660,841Other Ford Manufacturing52116,5391,660,944Other Furniture Related Product Manufacturing76,90198,581Other General Purpose Machinery Manufacturing76,90198,581Other Miscellaneous Manufacturing783,521,88356,406,351Other Nonmetallic Mineral Product Manufacturing43,84,5726,911,309Other Transportation Equipment Manufacturing438,457552,460Other Wood Product Manufacturing438,457552,460Other Wood Product Manufacturing43,84,57552,460Other Wood Product Manufacturing43,84,57552,460Other Wood Product Manufacturing41,021,49014,592,718</td><td>Medical Equipment and Supplies Manufacturing</td><td>116</td><td>923,489</td><td>13,192,695</td></tr> <tr><td>Motor Vehicle Manufacturing8109,4261,563,230Motor Vehicle Parts Manufacturing2939,014557,343Navigational, Measuring, Electro Medical, and Control Instruments Manufacturing41215,8683,083,830Office Furniture (including Fixtures) Manufacturing32230,7083,295,827Other Chemical Product and Preparation Manufacturing2551,526736,093Other Electrical Equipment and Component Manufacturing24210,7443,301,970Other Fabricated Metal Product Manufacturing171376,3735,407,180Other Food Manufacturing52116,5391,664,841Other Furniture Related Product Manufacturing52116,5391,664,841Other General Purpose Machinery Manufacturing731,118,55816,600,944Other Leather and Allied Product Manufacturing731,118,55816,600,944Other Nonmetallic Mineral Product Manufacturing743,521,88356,406,351Other Nonmetallic Mineral Product Manufacturing3630,526436,090Other Textile Product Mills3630,526436,090Other Transportation Equipment Manufacturing438,457552,460Other Wood Product Manufacturing438,457552,460Other Wood Product Manufacturing611,021,49014,592,718</td><td></td><td>23</td><td>132,356</td><td>6,049,403</td></tr> <tr><td>Motor Vehicle Parts Manufacturing2939,014557,343Navigational, Measuring, Electro Medical, and Control Instruments Manufacturing41215,8683,083,830Office Furniture (including Fixtures) Manufacturing32230,7083,295,827Other Chemical Product and Preparation Manufacturing2551,526736,093Other Electrical Equipment and Component Manufacturing24210,7443,301,970Other Fabricated Metal Product Manufacturing71376,3735,407,180Other Food Manufacturing52116,5391,664,841Other Furniture Related Product Manufacturing731,118,55816,600,944Other General Purpose Machinery Manufacturing731,118,55816,600,944Other Miscellaneous Manufacturing76,90198,581Other Nonmetallic Mineral Product Manufacturing743,521,88356,406,351Other Textile Product Mills3630,526436,090Other Transportation Equipment Manufacturing438,457552,460Other Wood Product Manufacturing41,021,49014,592,718</td><td>Motor Vehicle Body and Trailer Manufacturing</td><td>13</td><td>343,992</td><td>5,268,275</td></tr> <tr><td>Navigational, Measuring, Electro Medical, and Control Instruments Manufacturing41215,8683,083,830Office Furniture (including Fixtures) Manufacturing32230,7083,295,827Other Chemical Product and Preparation Manufacturing2551,526736,093Other Electrical Equipment and Component Manufacturing24210,7443,301,970Other Fabricated Metal Product Manufacturing171376,3735,407,180Other Food Manufacturing52116,5391,664,841Other Furniture Related Product Manufacturing10104,9381,499,109Other General Purpose Machinery Manufacturing731,118,55816,600,944Other Leather and Allied Product Manufacturing733,521,88356,406,351Other Nonmetallic Mineral Product Manufacturing4783,521,88356,406,351Other Rournetallic Mineral Product Manufacturing3630,526436,090Other Textile Product Mills3630,526436,090Other Transportation Equipment Manufacturing43,84,57552,460Other Wood Product Manufacturing1611,021,49014,592,718</td><td>Motor Vehicle Manufacturing</td><td>8</td><td>109,426</td><td>1,563,230</td></tr> <tr><td>Office Furniture (including Fixtures) Manufacturing32230,7083,295,827Other Chemical Product and Preparation Manufacturing2551,526736,093Other Electrical Equipment and Component Manufacturing24210,7443,301,970Other Fabricated Metal Product Manufacturing171376,3735,407,180Other Food Manufacturing52116,5391,664,841Other Furniture Related Product Manufacturing10104,9381,499,109Other General Purpose Machinery Manufacturing731,118,55816,600,944Other Leather and Allied Product Manufacturing736,90198,581Other Nonmetallic Mineral Product Manufacturing4783,521,88356,406,351Other Textile Product Mills3630,526436,090Other Transportation Equipment Manufacturing438,457552,460Other Wood Product Manufacturing1611,021,49014,592,718</td><td>Motor Vehicle Parts Manufacturing</td><td>29</td><td>39,014</td><td>557,343</td></tr> <tr><td>Other Chemical Product and Preparation Manufacturing2551,526736,093Other Electrical Equipment and Component Manufacturing24210,7443,301,970Other Fabricated Metal Product Manufacturing171376,3735,407,180Other Food Manufacturing52116,5391,664,841Other Furniture Related Product Manufacturing10104,9381,499,109Other General Purpose Machinery Manufacturing731,118,55816,600,944Other Leather and Allied Product Manufacturing76,90198,581Other Nonmetallic Mineral Product Manufacturing4783,521,88356,406,351Other Textile Product Mills3630,526436,090Other Transportation Equipment Manufacturing438,457552,460Other Wood Product Manufacturing1611,021,49014,592,718</td><td>Navigational, Measuring, Electro Medical, and Control Instruments Manufacturing</td><td>41</td><td>215,868</td><td>3,083,830</td></tr> <tr><td>Other Electrical Equipment and Component Manufacturing24210,7443,301,970Other Fabricated Metal Product Manufacturing171376,3735,407,180Other Food Manufacturing52116,5391,664,841Other Furniture Related Product Manufacturing10104,9381,499,109Other General Purpose Machinery Manufacturing731,118,55816,600,944Other Leather and Allied Product Manufacturing76,90198,581Other Miscellaneous Manufacturing4783,521,88356,406,351Other Nonmetallic Mineral Product Manufacturing1401,883,79226,911,309Other Textile Product Mills3630,526436,090Other Transportation Equipment Manufacturing438,457552,460Other Wood Product Manufacturing1611,021,49014,592,718</td><td>Office Furniture (including Fixtures) Manufacturing</td><td>32</td><td>230,708</td><td>3,295,827</td></tr> <tr><td>Other Fabricated Metal Product Manufacturing171376,3735,407,180Other Food Manufacturing52116,5391,664,841Other Furniture Related Product Manufacturing10104,9381,499,109Other General Purpose Machinery Manufacturing731,118,55816,600,944Other Leather and Allied Product Manufacturing76,90198,581Other Miscellaneous Manufacturing76,90198,581Other Nonmetallic Mineral Product Manufacturing1401,883,79226,911,309Other Textile Product Mills3630,526436,090Other Transportation Equipment Manufacturing438,457552,460Other Wood Product Manufacturing1611,021,49014,592,718</td><td>Other Chemical Product and Preparation Manufacturing</td><td>25</td><td>51,526</td><td>736,093</td></tr> <tr><td>Other Food Manufacturing52116,5391,664,841Other Furniture Related Product Manufacturing10104,9381,499,109Other General Purpose Machinery Manufacturing731,118,55816,600,944Other Leather and Allied Product Manufacturing76,90198,581Other Miscellaneous Manufacturing76,90198,581Other Nonmetallic Mineral Product Manufacturing4783,521,88356,406,351Other Textile Product Mills3630,526436,090Other Transportation Equipment Manufacturing438,457552,460Other Wood Product Manufacturing1611,021,49014,592,718</td><td>Other Electrical Equipment and Component Manufacturing</td><td>24</td><td>210,744</td><td>3,301,970</td></tr> <tr><td>Other Furniture Related Product Manufacturing10104,9381,499,109Other General Purpose Machinery Manufacturing731,118,55816,600,944Other Leather and Allied Product Manufacturing76,90198,581Other Miscellaneous Manufacturing4783,521,88356,406,351Other Nonmetallic Mineral Product Manufacturing1401,883,79226,911,309Other Textile Product Mills3630,526436,090Other Transportation Equipment Manufacturing438,457552,460Other Wood Product Manufacturing1611,021,49014,592,718</td><td>Other Fabricated Metal Product Manufacturing</td><td>171</td><td>376,373</td><td>5,407,180</td></tr> <tr><td>Other General Purpose Machinery Manufacturing731,118,55816,600,944Other Leather and Allied Product Manufacturing76,90198,581Other Miscellaneous Manufacturing4783,521,88356,406,351Other Nonmetallic Mineral Product Manufacturing1401,883,79226,911,309Other Textile Product Mills3630,526436,090Other Transportation Equipment Manufacturing438,457552,460Other Wood Product Manufacturing1611,021,49014,592,718</td><td>Other Food Manufacturing</td><td>52</td><td>116,539</td><td>1,664,841</td></tr> <tr><td>Other Leather and Allied Product Manufacturing76,90198,581Other Miscellaneous Manufacturing4783,521,88356,406,351Other Nonmetallic Mineral Product Manufacturing1401,883,79226,911,309Other Textile Product Mills3630,526436,090Other Transportation Equipment Manufacturing438,457552,460Other Wood Product Manufacturing1611,021,49014,592,718</td><td>Other Furniture Related Product Manufacturing</td><td>10</td><td>104,938</td><td>1,499,109</td></tr> <tr><td>Other Miscellaneous Manufacturing4783,521,88356,406,351Other Nonmetallic Mineral Product Manufacturing1401,883,79226,911,309Other Textile Product Mills3630,526436,090Other Transportation Equipment Manufacturing438,457552,460Other Wood Product Manufacturing1611,021,49014,592,718</td><td>Other General Purpose Machinery Manufacturing</td><td>73</td><td>1,118,558</td><td>16,600,944</td></tr> <tr><td>Other Nonmetallic Mineral Product Manufacturing1401,883,79226,911,309Other Textile Product Mills3630,526436,090Other Transportation Equipment Manufacturing438,457552,460Other Wood Product Manufacturing1611,021,49014,592,718</td><td>Other Leather and Allied Product Manufacturing</td><td>7</td><td>6,901</td><td>98,581</td></tr> <tr><td>Other Textile Product Mills3630,526436,090Other Transportation Equipment Manufacturing438,457552,460Other Wood Product Manufacturing1611,021,49014,592,718</td><td>Other Miscellaneous Manufacturing</td><td>478</td><td>3,521,883</td><td>56,406,351</td></tr> <tr><td>Other Transportation Equipment Manufacturing 4 38,457 552,460 Other Wood Product Manufacturing 161 1,021,490 14,592,718</td><td>Other Nonmetallic Mineral Product Manufacturing</td><td>140</td><td>1,883,792</td><td>26,911,309</td></tr> <tr><td>Other Wood Product Manufacturing 161 1,021,490 14,592,718</td><td></td><td>36</td><td>30,526</td><td>436,090</td></tr> <tr><td></td><td>Other Transportation Equipment Manufacturing</td><td>4</td><td>38,457</td><td>552,460</td></tr> <tr><td>Paint, Coating, and Adhesive Manufacturing6921,278303,973</td><td>Other Wood Product Manufacturing</td><td>161</td><td>1,021,490</td><td>14,592,718</td></tr> <tr><td></td><td>Paint, Coating, and Adhesive Manufacturing</td><td>69</td><td>21,278</td><td>303,973</td></tr>	Iron and Steel Mills and Ferroalloy Manufacturing	10	116,659	1,666,560	Metalworking Machinery Manufacturing23132,3566,049,403Motor Vehicle Body and Trailer Manufacturing13343,9925,268,275Motor Vehicle Manufacturing13343,9925,268,275Motor Vehicle Parts Manufacturing8109,4261,563,230Motor Vehicle Parts Manufacturing2939,014557,343Navigational, Measuring, Electro Medical, and Control Instruments Manufacturing32230,7083,295,827Other Chemical Product and Preparation Manufacturing2551,526736,093Other Chemical Equipment and Component Manufacturing24210,7443,301,970Other Fabricated Metal Product Manufacturing10104,9381,499,109Other Food Manufacturing52116,5391,664,841Other Furniture Related Product Manufacturing731,118,55816,600,944Other General Purpose Machinery Manufacturing731,118,55816,600,944Other Miscellaneous Manufacturing743,521,88356,406,351Other Miscellaneous Manufacturing743,521,88356,406,351Other Nonmetallic Mineral Product Manufacturing3630,526436,090Other Transportation Equipment Manufacturing438,457552,460Other Wood Product Manufacturing438,457552,460	Machine Shops; Turned Product; and Screw, Nut, and Bolt Manufacturing	67	565,007	8,072,766	Motor Vehicle Body and Trailer Manufacturing13343,9925,268,275Motor Vehicle Manufacturing8109,4261,563,230Motor Vehicle Parts Manufacturing2939,014557,343Navigational, Measuring, Electro Medical, and Control Instruments Manufacturing21215,8683,083,830Office Furniture (including Fixtures) Manufacturing22230,7083,295,827Other Chemical Product and Preparation Manufacturing2551,526736,093Other Electrical Equipment and Component Manufacturing24210,7443,301,970Other Fabricated Metal Product Manufacturing171376,3735,407,180Other Food Manufacturing52116,5391,660,841Other Ford Manufacturing52116,5391,660,944Other Furniture Related Product Manufacturing76,90198,581Other General Purpose Machinery Manufacturing76,90198,581Other Miscellaneous Manufacturing783,521,88356,406,351Other Nonmetallic Mineral Product Manufacturing43,84,5726,911,309Other Transportation Equipment Manufacturing438,457552,460Other Wood Product Manufacturing438,457552,460Other Wood Product Manufacturing43,84,57552,460Other Wood Product Manufacturing43,84,57552,460Other Wood Product Manufacturing41,021,49014,592,718	Medical Equipment and Supplies Manufacturing	116	923,489	13,192,695	Motor Vehicle Manufacturing8109,4261,563,230Motor Vehicle Parts Manufacturing2939,014557,343Navigational, Measuring, Electro Medical, and Control Instruments Manufacturing41215,8683,083,830Office Furniture (including Fixtures) Manufacturing32230,7083,295,827Other Chemical Product and Preparation Manufacturing2551,526736,093Other Electrical Equipment and Component Manufacturing24210,7443,301,970Other Fabricated Metal Product Manufacturing171376,3735,407,180Other Food Manufacturing52116,5391,664,841Other Furniture Related Product Manufacturing52116,5391,664,841Other General Purpose Machinery Manufacturing731,118,55816,600,944Other Leather and Allied Product Manufacturing731,118,55816,600,944Other Nonmetallic Mineral Product Manufacturing743,521,88356,406,351Other Nonmetallic Mineral Product Manufacturing3630,526436,090Other Textile Product Mills3630,526436,090Other Transportation Equipment Manufacturing438,457552,460Other Wood Product Manufacturing438,457552,460Other Wood Product Manufacturing611,021,49014,592,718		23	132,356	6,049,403	Motor Vehicle Parts Manufacturing2939,014557,343Navigational, Measuring, Electro Medical, and Control Instruments Manufacturing41215,8683,083,830Office Furniture (including Fixtures) Manufacturing32230,7083,295,827Other Chemical Product and Preparation Manufacturing2551,526736,093Other Electrical Equipment and Component Manufacturing24210,7443,301,970Other Fabricated Metal Product Manufacturing71376,3735,407,180Other Food Manufacturing52116,5391,664,841Other Furniture Related Product Manufacturing731,118,55816,600,944Other General Purpose Machinery Manufacturing731,118,55816,600,944Other Miscellaneous Manufacturing76,90198,581Other Nonmetallic Mineral Product Manufacturing743,521,88356,406,351Other Textile Product Mills3630,526436,090Other Transportation Equipment Manufacturing438,457552,460Other Wood Product Manufacturing41,021,49014,592,718	Motor Vehicle Body and Trailer Manufacturing	13	343,992	5,268,275	Navigational, Measuring, Electro Medical, and Control Instruments Manufacturing41215,8683,083,830Office Furniture (including Fixtures) Manufacturing32230,7083,295,827Other Chemical Product and Preparation Manufacturing2551,526736,093Other Electrical Equipment and Component Manufacturing24210,7443,301,970Other Fabricated Metal Product Manufacturing171376,3735,407,180Other Food Manufacturing52116,5391,664,841Other Furniture Related Product Manufacturing10104,9381,499,109Other General Purpose Machinery Manufacturing731,118,55816,600,944Other Leather and Allied Product Manufacturing733,521,88356,406,351Other Nonmetallic Mineral Product Manufacturing4783,521,88356,406,351Other Rournetallic Mineral Product Manufacturing3630,526436,090Other Textile Product Mills3630,526436,090Other Transportation Equipment Manufacturing43,84,57552,460Other Wood Product Manufacturing1611,021,49014,592,718	Motor Vehicle Manufacturing	8	109,426	1,563,230	Office Furniture (including Fixtures) Manufacturing32230,7083,295,827Other Chemical Product and Preparation Manufacturing2551,526736,093Other Electrical Equipment and Component Manufacturing24210,7443,301,970Other Fabricated Metal Product Manufacturing171376,3735,407,180Other Food Manufacturing52116,5391,664,841Other Furniture Related Product Manufacturing10104,9381,499,109Other General Purpose Machinery Manufacturing731,118,55816,600,944Other Leather and Allied Product Manufacturing736,90198,581Other Nonmetallic Mineral Product Manufacturing4783,521,88356,406,351Other Textile Product Mills3630,526436,090Other Transportation Equipment Manufacturing438,457552,460Other Wood Product Manufacturing1611,021,49014,592,718	Motor Vehicle Parts Manufacturing	29	39,014	557,343	Other Chemical Product and Preparation Manufacturing2551,526736,093Other Electrical Equipment and Component Manufacturing24210,7443,301,970Other Fabricated Metal Product Manufacturing171376,3735,407,180Other Food Manufacturing52116,5391,664,841Other Furniture Related Product Manufacturing10104,9381,499,109Other General Purpose Machinery Manufacturing731,118,55816,600,944Other Leather and Allied Product Manufacturing76,90198,581Other Nonmetallic Mineral Product Manufacturing4783,521,88356,406,351Other Textile Product Mills3630,526436,090Other Transportation Equipment Manufacturing438,457552,460Other Wood Product Manufacturing1611,021,49014,592,718	Navigational, Measuring, Electro Medical, and Control Instruments Manufacturing	41	215,868	3,083,830	Other Electrical Equipment and Component Manufacturing24210,7443,301,970Other Fabricated Metal Product Manufacturing171376,3735,407,180Other Food Manufacturing52116,5391,664,841Other Furniture Related Product Manufacturing10104,9381,499,109Other General Purpose Machinery Manufacturing731,118,55816,600,944Other Leather and Allied Product Manufacturing76,90198,581Other Miscellaneous Manufacturing4783,521,88356,406,351Other Nonmetallic Mineral Product Manufacturing1401,883,79226,911,309Other Textile Product Mills3630,526436,090Other Transportation Equipment Manufacturing438,457552,460Other Wood Product Manufacturing1611,021,49014,592,718	Office Furniture (including Fixtures) Manufacturing	32	230,708	3,295,827	Other Fabricated Metal Product Manufacturing171376,3735,407,180Other Food Manufacturing52116,5391,664,841Other Furniture Related Product Manufacturing10104,9381,499,109Other General Purpose Machinery Manufacturing731,118,55816,600,944Other Leather and Allied Product Manufacturing76,90198,581Other Miscellaneous Manufacturing76,90198,581Other Nonmetallic Mineral Product Manufacturing1401,883,79226,911,309Other Textile Product Mills3630,526436,090Other Transportation Equipment Manufacturing438,457552,460Other Wood Product Manufacturing1611,021,49014,592,718	Other Chemical Product and Preparation Manufacturing	25	51,526	736,093	Other Food Manufacturing52116,5391,664,841Other Furniture Related Product Manufacturing10104,9381,499,109Other General Purpose Machinery Manufacturing731,118,55816,600,944Other Leather and Allied Product Manufacturing76,90198,581Other Miscellaneous Manufacturing76,90198,581Other Nonmetallic Mineral Product Manufacturing4783,521,88356,406,351Other Textile Product Mills3630,526436,090Other Transportation Equipment Manufacturing438,457552,460Other Wood Product Manufacturing1611,021,49014,592,718	Other Electrical Equipment and Component Manufacturing	24	210,744	3,301,970	Other Furniture Related Product Manufacturing10104,9381,499,109Other General Purpose Machinery Manufacturing731,118,55816,600,944Other Leather and Allied Product Manufacturing76,90198,581Other Miscellaneous Manufacturing4783,521,88356,406,351Other Nonmetallic Mineral Product Manufacturing1401,883,79226,911,309Other Textile Product Mills3630,526436,090Other Transportation Equipment Manufacturing438,457552,460Other Wood Product Manufacturing1611,021,49014,592,718	Other Fabricated Metal Product Manufacturing	171	376,373	5,407,180	Other General Purpose Machinery Manufacturing731,118,55816,600,944Other Leather and Allied Product Manufacturing76,90198,581Other Miscellaneous Manufacturing4783,521,88356,406,351Other Nonmetallic Mineral Product Manufacturing1401,883,79226,911,309Other Textile Product Mills3630,526436,090Other Transportation Equipment Manufacturing438,457552,460Other Wood Product Manufacturing1611,021,49014,592,718	Other Food Manufacturing	52	116,539	1,664,841	Other Leather and Allied Product Manufacturing76,90198,581Other Miscellaneous Manufacturing4783,521,88356,406,351Other Nonmetallic Mineral Product Manufacturing1401,883,79226,911,309Other Textile Product Mills3630,526436,090Other Transportation Equipment Manufacturing438,457552,460Other Wood Product Manufacturing1611,021,49014,592,718	Other Furniture Related Product Manufacturing	10	104,938	1,499,109	Other Miscellaneous Manufacturing4783,521,88356,406,351Other Nonmetallic Mineral Product Manufacturing1401,883,79226,911,309Other Textile Product Mills3630,526436,090Other Transportation Equipment Manufacturing438,457552,460Other Wood Product Manufacturing1611,021,49014,592,718	Other General Purpose Machinery Manufacturing	73	1,118,558	16,600,944	Other Nonmetallic Mineral Product Manufacturing1401,883,79226,911,309Other Textile Product Mills3630,526436,090Other Transportation Equipment Manufacturing438,457552,460Other Wood Product Manufacturing1611,021,49014,592,718	Other Leather and Allied Product Manufacturing	7	6,901	98,581	Other Textile Product Mills3630,526436,090Other Transportation Equipment Manufacturing438,457552,460Other Wood Product Manufacturing1611,021,49014,592,718	Other Miscellaneous Manufacturing	478	3,521,883	56,406,351	Other Transportation Equipment Manufacturing 4 38,457 552,460 Other Wood Product Manufacturing 161 1,021,490 14,592,718	Other Nonmetallic Mineral Product Manufacturing	140	1,883,792	26,911,309	Other Wood Product Manufacturing 161 1,021,490 14,592,718		36	30,526	436,090		Other Transportation Equipment Manufacturing	4	38,457	552,460	Paint, Coating, and Adhesive Manufacturing6921,278303,973	Other Wood Product Manufacturing	161	1,021,490	14,592,718		Paint, Coating, and Adhesive Manufacturing	69	21,278	303,973
Iron and Steel Mills and Ferroalloy Manufacturing	10	116,659	1,666,560																																																																																																										
Metalworking Machinery Manufacturing23132,3566,049,403Motor Vehicle Body and Trailer Manufacturing13343,9925,268,275Motor Vehicle Manufacturing13343,9925,268,275Motor Vehicle Parts Manufacturing8109,4261,563,230Motor Vehicle Parts Manufacturing2939,014557,343Navigational, Measuring, Electro Medical, and Control Instruments Manufacturing32230,7083,295,827Other Chemical Product and Preparation Manufacturing2551,526736,093Other Chemical Equipment and Component Manufacturing24210,7443,301,970Other Fabricated Metal Product Manufacturing10104,9381,499,109Other Food Manufacturing52116,5391,664,841Other Furniture Related Product Manufacturing731,118,55816,600,944Other General Purpose Machinery Manufacturing731,118,55816,600,944Other Miscellaneous Manufacturing743,521,88356,406,351Other Miscellaneous Manufacturing743,521,88356,406,351Other Nonmetallic Mineral Product Manufacturing3630,526436,090Other Transportation Equipment Manufacturing438,457552,460Other Wood Product Manufacturing438,457552,460	Machine Shops; Turned Product; and Screw, Nut, and Bolt Manufacturing	67	565,007	8,072,766																																																																																																									
Motor Vehicle Body and Trailer Manufacturing13343,9925,268,275Motor Vehicle Manufacturing8109,4261,563,230Motor Vehicle Parts Manufacturing2939,014557,343Navigational, Measuring, Electro Medical, and Control Instruments Manufacturing21215,8683,083,830Office Furniture (including Fixtures) Manufacturing22230,7083,295,827Other Chemical Product and Preparation Manufacturing2551,526736,093Other Electrical Equipment and Component Manufacturing24210,7443,301,970Other Fabricated Metal Product Manufacturing171376,3735,407,180Other Food Manufacturing52116,5391,660,841Other Ford Manufacturing52116,5391,660,944Other Furniture Related Product Manufacturing76,90198,581Other General Purpose Machinery Manufacturing76,90198,581Other Miscellaneous Manufacturing783,521,88356,406,351Other Nonmetallic Mineral Product Manufacturing43,84,5726,911,309Other Transportation Equipment Manufacturing438,457552,460Other Wood Product Manufacturing438,457552,460Other Wood Product Manufacturing43,84,57552,460Other Wood Product Manufacturing43,84,57552,460Other Wood Product Manufacturing41,021,49014,592,718	Medical Equipment and Supplies Manufacturing	116	923,489	13,192,695																																																																																																									
Motor Vehicle Manufacturing8109,4261,563,230Motor Vehicle Parts Manufacturing2939,014557,343Navigational, Measuring, Electro Medical, and Control Instruments Manufacturing41215,8683,083,830Office Furniture (including Fixtures) Manufacturing32230,7083,295,827Other Chemical Product and Preparation Manufacturing2551,526736,093Other Electrical Equipment and Component Manufacturing24210,7443,301,970Other Fabricated Metal Product Manufacturing171376,3735,407,180Other Food Manufacturing52116,5391,664,841Other Furniture Related Product Manufacturing52116,5391,664,841Other General Purpose Machinery Manufacturing731,118,55816,600,944Other Leather and Allied Product Manufacturing731,118,55816,600,944Other Nonmetallic Mineral Product Manufacturing743,521,88356,406,351Other Nonmetallic Mineral Product Manufacturing3630,526436,090Other Textile Product Mills3630,526436,090Other Transportation Equipment Manufacturing438,457552,460Other Wood Product Manufacturing438,457552,460Other Wood Product Manufacturing611,021,49014,592,718		23	132,356	6,049,403																																																																																																									
Motor Vehicle Parts Manufacturing2939,014557,343Navigational, Measuring, Electro Medical, and Control Instruments Manufacturing41215,8683,083,830Office Furniture (including Fixtures) Manufacturing32230,7083,295,827Other Chemical Product and Preparation Manufacturing2551,526736,093Other Electrical Equipment and Component Manufacturing24210,7443,301,970Other Fabricated Metal Product Manufacturing71376,3735,407,180Other Food Manufacturing52116,5391,664,841Other Furniture Related Product Manufacturing731,118,55816,600,944Other General Purpose Machinery Manufacturing731,118,55816,600,944Other Miscellaneous Manufacturing76,90198,581Other Nonmetallic Mineral Product Manufacturing743,521,88356,406,351Other Textile Product Mills3630,526436,090Other Transportation Equipment Manufacturing438,457552,460Other Wood Product Manufacturing41,021,49014,592,718	Motor Vehicle Body and Trailer Manufacturing	13	343,992	5,268,275																																																																																																									
Navigational, Measuring, Electro Medical, and Control Instruments Manufacturing41215,8683,083,830Office Furniture (including Fixtures) Manufacturing32230,7083,295,827Other Chemical Product and Preparation Manufacturing2551,526736,093Other Electrical Equipment and Component Manufacturing24210,7443,301,970Other Fabricated Metal Product Manufacturing171376,3735,407,180Other Food Manufacturing52116,5391,664,841Other Furniture Related Product Manufacturing10104,9381,499,109Other General Purpose Machinery Manufacturing731,118,55816,600,944Other Leather and Allied Product Manufacturing733,521,88356,406,351Other Nonmetallic Mineral Product Manufacturing4783,521,88356,406,351Other Rournetallic Mineral Product Manufacturing3630,526436,090Other Textile Product Mills3630,526436,090Other Transportation Equipment Manufacturing43,84,57552,460Other Wood Product Manufacturing1611,021,49014,592,718	Motor Vehicle Manufacturing	8	109,426	1,563,230																																																																																																									
Office Furniture (including Fixtures) Manufacturing32230,7083,295,827Other Chemical Product and Preparation Manufacturing2551,526736,093Other Electrical Equipment and Component Manufacturing24210,7443,301,970Other Fabricated Metal Product Manufacturing171376,3735,407,180Other Food Manufacturing52116,5391,664,841Other Furniture Related Product Manufacturing10104,9381,499,109Other General Purpose Machinery Manufacturing731,118,55816,600,944Other Leather and Allied Product Manufacturing736,90198,581Other Nonmetallic Mineral Product Manufacturing4783,521,88356,406,351Other Textile Product Mills3630,526436,090Other Transportation Equipment Manufacturing438,457552,460Other Wood Product Manufacturing1611,021,49014,592,718	Motor Vehicle Parts Manufacturing	29	39,014	557,343																																																																																																									
Other Chemical Product and Preparation Manufacturing2551,526736,093Other Electrical Equipment and Component Manufacturing24210,7443,301,970Other Fabricated Metal Product Manufacturing171376,3735,407,180Other Food Manufacturing52116,5391,664,841Other Furniture Related Product Manufacturing10104,9381,499,109Other General Purpose Machinery Manufacturing731,118,55816,600,944Other Leather and Allied Product Manufacturing76,90198,581Other Nonmetallic Mineral Product Manufacturing4783,521,88356,406,351Other Textile Product Mills3630,526436,090Other Transportation Equipment Manufacturing438,457552,460Other Wood Product Manufacturing1611,021,49014,592,718	Navigational, Measuring, Electro Medical, and Control Instruments Manufacturing	41	215,868	3,083,830																																																																																																									
Other Electrical Equipment and Component Manufacturing24210,7443,301,970Other Fabricated Metal Product Manufacturing171376,3735,407,180Other Food Manufacturing52116,5391,664,841Other Furniture Related Product Manufacturing10104,9381,499,109Other General Purpose Machinery Manufacturing731,118,55816,600,944Other Leather and Allied Product Manufacturing76,90198,581Other Miscellaneous Manufacturing4783,521,88356,406,351Other Nonmetallic Mineral Product Manufacturing1401,883,79226,911,309Other Textile Product Mills3630,526436,090Other Transportation Equipment Manufacturing438,457552,460Other Wood Product Manufacturing1611,021,49014,592,718	Office Furniture (including Fixtures) Manufacturing	32	230,708	3,295,827																																																																																																									
Other Fabricated Metal Product Manufacturing171376,3735,407,180Other Food Manufacturing52116,5391,664,841Other Furniture Related Product Manufacturing10104,9381,499,109Other General Purpose Machinery Manufacturing731,118,55816,600,944Other Leather and Allied Product Manufacturing76,90198,581Other Miscellaneous Manufacturing76,90198,581Other Nonmetallic Mineral Product Manufacturing1401,883,79226,911,309Other Textile Product Mills3630,526436,090Other Transportation Equipment Manufacturing438,457552,460Other Wood Product Manufacturing1611,021,49014,592,718	Other Chemical Product and Preparation Manufacturing	25	51,526	736,093																																																																																																									
Other Food Manufacturing52116,5391,664,841Other Furniture Related Product Manufacturing10104,9381,499,109Other General Purpose Machinery Manufacturing731,118,55816,600,944Other Leather and Allied Product Manufacturing76,90198,581Other Miscellaneous Manufacturing76,90198,581Other Nonmetallic Mineral Product Manufacturing4783,521,88356,406,351Other Textile Product Mills3630,526436,090Other Transportation Equipment Manufacturing438,457552,460Other Wood Product Manufacturing1611,021,49014,592,718	Other Electrical Equipment and Component Manufacturing	24	210,744	3,301,970																																																																																																									
Other Furniture Related Product Manufacturing10104,9381,499,109Other General Purpose Machinery Manufacturing731,118,55816,600,944Other Leather and Allied Product Manufacturing76,90198,581Other Miscellaneous Manufacturing4783,521,88356,406,351Other Nonmetallic Mineral Product Manufacturing1401,883,79226,911,309Other Textile Product Mills3630,526436,090Other Transportation Equipment Manufacturing438,457552,460Other Wood Product Manufacturing1611,021,49014,592,718	Other Fabricated Metal Product Manufacturing	171	376,373	5,407,180																																																																																																									
Other General Purpose Machinery Manufacturing731,118,55816,600,944Other Leather and Allied Product Manufacturing76,90198,581Other Miscellaneous Manufacturing4783,521,88356,406,351Other Nonmetallic Mineral Product Manufacturing1401,883,79226,911,309Other Textile Product Mills3630,526436,090Other Transportation Equipment Manufacturing438,457552,460Other Wood Product Manufacturing1611,021,49014,592,718	Other Food Manufacturing	52	116,539	1,664,841																																																																																																									
Other Leather and Allied Product Manufacturing76,90198,581Other Miscellaneous Manufacturing4783,521,88356,406,351Other Nonmetallic Mineral Product Manufacturing1401,883,79226,911,309Other Textile Product Mills3630,526436,090Other Transportation Equipment Manufacturing438,457552,460Other Wood Product Manufacturing1611,021,49014,592,718	Other Furniture Related Product Manufacturing	10	104,938	1,499,109																																																																																																									
Other Miscellaneous Manufacturing4783,521,88356,406,351Other Nonmetallic Mineral Product Manufacturing1401,883,79226,911,309Other Textile Product Mills3630,526436,090Other Transportation Equipment Manufacturing438,457552,460Other Wood Product Manufacturing1611,021,49014,592,718	Other General Purpose Machinery Manufacturing	73	1,118,558	16,600,944																																																																																																									
Other Nonmetallic Mineral Product Manufacturing1401,883,79226,911,309Other Textile Product Mills3630,526436,090Other Transportation Equipment Manufacturing438,457552,460Other Wood Product Manufacturing1611,021,49014,592,718	Other Leather and Allied Product Manufacturing	7	6,901	98,581																																																																																																									
Other Textile Product Mills3630,526436,090Other Transportation Equipment Manufacturing438,457552,460Other Wood Product Manufacturing1611,021,49014,592,718	Other Miscellaneous Manufacturing	478	3,521,883	56,406,351																																																																																																									
Other Transportation Equipment Manufacturing 4 38,457 552,460 Other Wood Product Manufacturing 161 1,021,490 14,592,718	Other Nonmetallic Mineral Product Manufacturing	140	1,883,792	26,911,309																																																																																																									
Other Wood Product Manufacturing 161 1,021,490 14,592,718		36	30,526	436,090																																																																																																									
	Other Transportation Equipment Manufacturing	4	38,457	552,460																																																																																																									
Paint, Coating, and Adhesive Manufacturing6921,278303,973	Other Wood Product Manufacturing	161	1,021,490	14,592,718																																																																																																									
	Paint, Coating, and Adhesive Manufacturing	69	21,278	303,973																																																																																																									

	Number of	Gross Tax	Gross Sales
Industry Type	Taxpayers	Collections	Reported
Manufacturing, continued			
Pesticide, Fertilizer, and Other Agricultural Chemical Manufacturing	5	1,496	21,366
Petroleum and Coal Products Manufacturing	55	421,606	6,611,883
Pharmaceutical and Medicine Manufacturing	16	386,951	5,527,866
Plastics Product Manufacturing	45	247,958	3,547,567
Printing and Related Support Activities	646	4,985,137	71,322,065
Resin, Synthetic Rubber, and Artificial Synthetic Fibers and Filaments Manufacturing	36	27,828	397,549
Rubber Product Manufacturing	31	2,781,903	39,941,019
Sawmills and Wood Preservation	82	426,994	7,215,966
Seafood Product Preparation and Packaging	7	44,095	629,936
Semiconductor and Other Electronic Component Manufacturing	16	76,117	1,087,379
Ship and Boat Building	100	1,886,381	26,948,298
Soap, Cleaning Compound, and Toilet Preparation Manufacturing	31	1,267,164	18,102,339
Spring and Wire Product Manufacturing	10	90,273	1,291,731
Steel Product Manufacturing from Purchased Steel	8	128,417	1,834,529
Sugar and Confectionery Product Manufacturing	5	23,581	336,868
Textile and Fabric Finishing and Fabric Coating Mills	14	14,311	204,442
Textile Furnishings Mills	14	1,439	20,564
Tobacco Manufacturing	17 11	102	1,452
Veneer, Plywood, and Engineered Wood Product Manufacturing Ventilation, Heating, Air-Conditioning, and Commercial Refrigeration Equipment Mfg.	45	79,463 641,937	1,135,183 14,225,909
ventriation, neating, an -conditioning, and commercial kerngeration equipment mig.	40	041,937	14,225,909
Total Manufacturing	4,216	\$44,523,304	\$783,109,266
Retail Trade			
Automobile Dealers	3,123	214,783,100	4,303,663,896
Automotive Parts, Accessories, and Tire Stores	1,431	51,704,978	754,141,409
Beer, Wine, and Liquor Stores	771	31,098,181	444,259,727
Book Stores and News Dealers	58	409,777	5,853,962
Building Material and Supplies Dealers	1,866	150,576,323	2,156,432,230
Clothing Stores	2,996	65,517,414	936,231,022
Department Stores	628	392,694,437	5,610,306,818
Direct Selling Establishments	772	9,504,989	145,897,807
Electronic Shopping and Mail-Order Houses	206	1,020,958	14,691,656
Electronics and Appliance Stores	1,641	64,736,179	925,943,708
Florists	766	5,639,004	80,564,419
Furniture Stores	1,053	36,920,090	529,317,497
Gasoline Stations	1,389	47,125,265	674,203,255
Grocery Stores	3,466	255,209,895	3,646,463,357
Health and Personal Care Stores	1,284	38,248,408	546,412,804
Home Furnishings Stores	199	4,050,760	57,868,007
Jewelry, Luggage, and Leather Goods Stores	394	8,481,316	121,161,655
Lawn and Garden Equipment and Supplies Stores	549	12,585,565	201,299,773
Office Supplies, Stationery, and Gift Stores	1,804	23,041,632	329,300,119
Other General Merchandise Stores Other Miscellaneous Store Retailers	1,346	87,647,186	1,254,202,304
Other Miscenarieous store Retailers	9,361 682	105,301,123 17,366,538	1,583,595,200 276,328,395
Shoe Stores	292		
Specialty Food Stores	1,004	14,116,494 15,815,126	201,664,198 225,930,369
Sporting Goods, Hobby, and Musical Instrument Stores	1,004	29,722,195	425,001,760
Used Merchandise Stores	1,053	7,739,494	425,001,780
Vending Machine Operators	226	3,397,629	43,629,646
Total Retail Trade	39,700	\$1,694,454,057	\$25,604,973,979

	Number of	Gross Tax	Gross Sales
Industry Type	Taxpayers	Collections	Reported
Wholesale Trade			
Apparel, Piece Goods, and Notions Merchant Wholesalers	38	224,886	3,350,989
Beer, Wine, and Distilled Alcoholic Beverage Merchant Wholesalers	37	34,729,704	496,138,630
Beverage Merchant Wholesalers	28	25,098,378	358,305,060
Business-to-Business Electronic Markets, and Agents and Brokers	5	23,425	334,644
Chemical and Allied Products Merchant Wholesalers	64	1,687,901	24,546,518
Cigarette and Tobacco Product Merchant Wholesalers	11	3,637	51,960
Computer and Communications Equipment and Supplies Merchant Wholesalers	9	78,541	1,128,669
Construction, Forestry, Mining, Industrial Machinery, Equipment Supplies Merchar		9,931,009	142,201,247
Drugs and Druggists' Sundries Merchant Wholesalers	29	301,688	4,309,831
Electrical, Plumbing, Heating, Air-Conditioning Equipment and Supplies Merchant		11,914,724	177,571,905
Farm Product Merchant Wholesalers Farm Product Raw Material Merchant Wholesalers	7 8	5,529 4,932	78,980 98,387
Farm, Lawn and Garden Machinery and Equipment Merchant Wholesalers	239	4,932	447,818,553
Food Merchant Wholesalers	39	305,305	447,818,555
Furniture and Home Furnishing Merchant Wholesalers	97	727,979	10,399,703
Grocery and Related Product Merchant Wholesalers	183	3,526,749	50,426,894
Hardware, and Plumbing and Heating Equipment and Supplies Merchant Wholesal		1,655,142	23,648,702
Home Furnishings Merchant Wholesalers	24	133,530	1,907,573
Household Appliances and Electrical and Electronic Goods Merchant Wholesalers	353	6,405,499	112,867,655
Lumber and Other Construction Materials Merchant Wholesalers	89	1,332,040	19,074,848
Lumber, Millwork, Hardware and Other Building Supplies Merchant Wholesalers	120	2,852,442	41,386,995
Machinery, Equipment, and Supplies Merchant Wholesalers	960	26,940,528	579,338,077
Metal and Mineral (except Petroleum) Merchant Wholesalers	31	782,317	11,304,378
Miscellaneous Durable Goods Merchant Wholesalers	499	3,584,613	52,092,042
Miscellaneous Nondurable Goods Merchant Wholesalers	285	2,025,722	30,220,787
Motor Vehicle and Motor Vehicle Parts and Supplies Merchant Wholesalers	2,487	12,934,119	364,678,886
Motor Vehicle Merchant Wholesalers	115	4,620,416	79,814,497
New Motor Vehicle Parts and Accessories Merchant Wholesalers	16	379,157	5,448,050
Other Machinery, Equipment and Supplies Merchant Wholesalers	158	2,785,370	42,971,500
Other Miscellaneous Merchant Wholesalers	10	7,613	108,763
Paper and Paper Product Merchant Wholesalers	28	205,908	2,941,544
Paper, Paper Product and Disposable Plastic Product Merchant Wholesalers	41	1,389,965	20,002,557
Personal goods merchant wholesalers	7	15,609	222,989
Petroleum and Petroleum Products Merchant Wholesalers	5	4,245	62,479
Petroleum and Petroleum Products Merchant Wholesalers	279	3,033,861	47,792,049
Pharmaceuticals, Toiletries, Cosmetics and Sundries Merchant Wholesalers	17	41,455	592,214
Professional and Commercial Equipment and Supplies Merchant Wholesalers	1,708	31,203,894	446,417,108
Recyclable Material Merchant Wholesalers	11	5,148	73,547
Textile, Clothing and Footwear Merchant Wholesalers	18 7	51,803	740,036
Used Motor Vehicle Parts and Accessories Merchant Wholesalers Wholesale Electronic Markets and Agents and Brokers	70	53,294 1,158,095	781,075 18,176,123
wholesale electronic markets and Agents and blokers	70	1,150,045	10,170,123
Total Wholesale Trade	9,077	\$212,640,479	\$3,624,256,793
Real Estate and Rental and Leasing			
Activities Related to Real Estate	79	3,248,915	46,450,760
Automotive Equipment Rental and Leasing	526	4,741,053	70,950,802
Commercial and Industrial Machinery and Equipment Rental and Leasing	325	18,773,513	310,802,279
Consumer Goods Rental	1,001	32,761,209	472,753,598
General Rental Centers	60	498,419	7,133,234
Lessors of Nonfinancial Intangible Assets (except Copyrighted Works)	4	13,514	193,060
Lessors of Real Estate	269	1,418,299	20,266,081
Offices of Real Estate Agents and Brokers	21	41,023	586,036
Total Real Estate and Rental and Leasing	2,285	\$61,495,943	\$929,135,850

	Number of	Gross Tax	Gross Sales
Industry Type	Taxpayers	Collections	Reported
Information	45	10,100,050	145 (00.000
Cable and Other Subscription Programming	45	10,198,950	145,699,282
Data Processing, Hosting, and Related Services Motion Picture and Video Industries	48 61	653,150 5,216,152	9,334,149 74,516,458
Newspaper, Periodical, Book, and Directory Publishers	88	5,210,152	7,323,687
Other Information Services	22	57,181	816,873
Other Telecommunications	148	1,485,660	21,223,717
Radio and Television Broadcasting	6	907	12,961
Satellite Telecommunications	11	10,394	148,484
Software Publishers	67	679,676	9,709,663
Sound Recording Industries	15	24,245	346,358
Wired Telecommunications Carriers	317	122,785,848	1,754,084,921
Wireless Telecommunications Carriers (except Satellite)	65	47,827,605	683,251,495
	893	\$189,452,020	\$2,706,468,047
Professional, Scientific, and Technical Services			
Accounting, Tax Preparation, Bookkeeping, and Payroll Services	58	337,666	5,648,267
Advertising, Public Relations, and Related Services	137	1,259,754	17,996,483
Architectural, Engineering, and Related Services	129	324,788	4,640,166
Computer Systems Design and Related Services	342	4,146,817	59,393,728
Legal Services	7	8,961	128,012
Management, Scientific, and Technical Consulting Services	102	532,757	7,648,676
Other Professional, Scientific, and Technical Services	460	2,303,957	32,931,586
Scientific Research and Development Services	39	1,807,781	25,825,436
Specialized Design Services	189	586,001	8,371,440
Total Professional, Scientific, and Technical Services	1,463	\$11,308,481	\$162,583,794
Management of Companies and Enterprises			
Management of Companies and Enterprises	12	21,742	310,598
Total Management of Companies and Enterprises	12	\$21,742	\$310,598
Administrative, Support, Waste Management and Remediation Services			
Business Support Services	108	2,692,857	38,492,930
Employment Services	9	1,686	24,085
Facilities Support Services	24	971,973	13,901,513
Investigation and Security Services	341	7,771,507	111,115,068
Office Administrative Services	21	272,241	3,889,164
Other Support Services	49	252,592	3,792,450
Remediation and Other Waste Management Services	75	455,331	6,504,735
Services to Buildings and Dwellings	1,091	12,485,328	179,092,367
Travel Arrangement and Reservation Services	11	146,993	2,099,895
Waste Collection	15	143,379	2,048,271
Waste Treatment and Disposal	9	54,774	782,481
Total Administrative, Support, Waste Management, Remediation Services	1,753	\$25,248,661	\$361,742,960
Educational Services			
Business Schools and Computer and Management Training	14	0	0
Colleges, Universities, and Professional Schools	67	1,180	16,858
Educational Support Services	14	0	0
Elementary and Secondary Schools	27	0	0
Junior Colleges	27	0	0
Other Schools and Instruction	71	5,828	83,253
Technical and Trade Schools	5	0	0
Total Educational Services	225	\$7,008	\$100,111

Mississippi Department of Revenue Annual Report Fiscal Year 2015

	Number of	Gross Tax	Gross Sales
Industry Type	Taxpayers	Collections	Reported
Health Care and Social Assistance			
Child Day Care Services	11	0	0
Community Food and Housing, and Emergency and Other Relief Services	13	0	0
General Medical and Surgical Hospitals	43	52,874	755,343
Home Health Care Services	51	0	0
Individual and Family Services	24	0	0
Medical and Diagnostic Laboratories	18	104,876	1,498,223
Nursing Care Facilities (Skilled Nursing Facilities)	22	0	0
Offices of Dentists	11	0	0
Offices of Other Health Practitioners	415	21,699	309,991
Offices of Physicians	93	20,912	298,748
Other Ambulatory Health Care Services	10	0	0
Outpatient Care Centers	10	0	0
Residential Intellectual/Developmental Disability, Mental Health, Substance Abuse Facilities	7	0	0
Vocational Rehabilitation Services	16	0	0
Total Health Care and Social Assistance	744	\$200,361	\$2,862,305
Arts, Entertainment, and Recreation			
Amusement Parks and Arcades	161	1,050,856	15,012,224
Gambling Industries	25	2,663,580	38,051,142
Independent Artists, Writers, and Performers	139	102,288	1,461,264
Museums, Historical Sites, and Similar Institutions	58	133,610	1,908,710
Other Amusement and Recreation Industries	527	4,316,322	61,680,207
Performing Arts Companies	37	25,319	361,698
Promoters of Performing Arts, Sports, and Similar Events	495	137,577	1,965,384
Spectator Sports	42	168,359	2,405,134
Total Arts, Entertainment, and Recreation	1,484	\$8,597,911	\$122,845,764
Accommodation and Food Services			
Drinking Places (Alcoholic Beverages)	854	3,198,526	45,693,226
Restaurants and Other Eating Places	7,625	270,688,917	3,867,325,457
RV (Recreational Vehicle) Parks and Recreational Camps	37	246,048	3,514,971
Special Food Services	282	967,532	13,821,883
Traveler Accommodation	1,215	61,021,620	872,016,508
Total Accommodation and Food Services	10,013	\$336,122,643	\$4,802,372,045
Other Services			
Automotive Repair and Maintenance	3,584	77,280,214	1,107,975,697
Business, Professional, Labor, Political, and Similar Organizations	75	295,020	4,394,652
Civic and Social Organizations	60	0	0
Commercial/Industrial Machinery, Equipment (except Automotive and Electronic) Repair/Maintenance		2,579,035	46,531,386
Death Care Services	47	36,534	521,916
Dry-cleaning and Laundry Services	387	6,204,538	89,117,197
Electronic and Precision Equipment Repair and Maintenance	244	1,482,864	21,765,785
Grant Making and Giving Services	16	1,796	25,652
Other Personal Services	185	1,267,957	18,113,675
Personal and Household Goods Repair and Maintenance	911	6,064,310	96,087,178
Personal Care Services	378	340,136	4,859,079
Religious Organizations Social Advocacy Organizations	62 14	0 2,530	0 168,637
Total Other Services (except Public Administration)	6,193	\$95,554,935	\$1,389,560,855

Public Administration of Air and Water Resource and Solid Waste Management Programs 32 0 Administration of Air and Water Resource and Solid Waste Management Programs 42 807.583 Administration of Human Resource Programs 5 0 Executive, Legislative, and Other General Government Support 43 163.120 Justice, Public Order, and Safety Activities 11 0 Municipal Protective Services 6 377.157 Other Local, Municipal and Regional Public Administration 69 2,551,172 Total Public Administration 26 510,649 Agencies, Brokerages, and Other Insurance Related Activities 11 6,700 Depository Credit Intermediation 26 510,649 Insurance Carriers 14 7,709 Monetary Authorities-Central Bank 46 484,701 Non-depository Credit Intermediation 16 2,002,443 Other Innaucal Investment Activities 8 769 Transportation and Warehousing 66 35,544 Inland Water Transportation 5 3,7,70 Other Investment Pools and Funds	Туре		Number of Taxpayers	Gross Tax Collections	Gross Sales Reported
Administration of Air and Water Resource and Solid Waste Management Programs320Administration of Leonomic Programs50Administration of Human Resource Programs50Executive, Legislative, and Other General Government Support43163,120Justice, Public Order, and Safety Activities10Municipal Protective Services6317,157Other Local, Municipal and Regional Public Administration692,551,172Total Public Administration20\$3,839,033Finance and Insurance26271,472Agencies, Brokerages, and Other Insurance Related Activities416,790Depository Credit Intermediation26510,499Insurance Carriers1477,709Monetary Authorities-Central Bank46484,701Non-depository Credit Intermediation8799Other Financial Investment Activities1265,147Other Financial Investment Activities1265,147Other Financial Investment Activities1011,852Other Financial Investment Activities53,270Other Popeline Transportation636,478Other Popeline Transportation53,270Other Support Activities for Transportation636,478Other Support Activities for Transportation910,2777Scheduled Air Transportation9912,727Scheduled Air Transportation326,283Support Activities for Kart Transportation436,478			Tuxpuyers	concentions	Reported
Administration of Economic Programs42807,583Administration of Human Resource Programs50Executive, Legislative, and Other General Government Support43143,120Justice, Public Order, and Safety Activities110Minicipal Protective Services6317,157Other Local, Municipal and Regional Public Administration62,551,172Total Public Administration262,71,472Activities Related to Credit Intermediation26510,499Insurance Carriers146,790Depository Credit Intermediation26510,499Insurance Carriers1477,709Monetary Autorities-Central Bank46444,701Non-depository Credit Intermediation8769Other Financial Investment Activities1265,147Other Financial Investment Activities8769Total Finance and Insurance359\$3,499,528Transportation and Warehousing567,478General Freight Transportation6355,454Inland Water Transportation636,478Other Pipeline Transportation53,270Other Sport Activities for Transportation636,478Other Transportation636,478Other Transportation636,478Other Transportation911,32,26Support Activities for Road Transportation9207,777Scheduled Air Transportation25100,551Rail Transportation6 <td< td=""><td>-</td><td>id Waste Management Programs</td><td>32</td><td>0</td><td>0</td></td<>	-	id Waste Management Programs	32	0	0
Administration of Human Resource Programs 5 0 Executive, Legislative, and Other General Government Support 43 163,120 Justice, Public Order, and Safety Activities 11 0 Municipal Protective Services 6 317,157 Other Local, Municipal and Regional Public Administration 69 2,551,172 Total Public Administration 208 \$3,839,033 Finance and Insurance 26 271,472 Activities Related to Credit Intermediation 26 2510,499 Depository Credit Intermediation 26 510,499 Insurance Carriers 14 77,709 Monetary Authorities-Central Bank 46 484,701 Non-depository Credit Intermediation 16 2.062,443 Other Investment Activities 12 65,147 Other Investment Activities 13 7.09 Monetary Authorities Contral Bank 46 85,544 Other Investment Activities 12 65,147 Other Investment Activities 5 3.2,70 Other Investment Pools and Funds 5					12,987,109
Executive, Legislative, and Other General Government Support43163,120Justice, Public Order, and Safety Activities110Municipal Protective Services6317,157Other Local, Municipal and Regional Public Administration692,551,172Total Public Administration208\$3,839,033Finance and Insurance208\$3,839,033Activities Related to Credit Intermediation26271,472Agencies, Brokerages, and Other Insurance Related Activities416,790Depository Credit Intermediation26510,499Insurance Carriers1477,709Monetary Authorities-Central Bank46484,701Non-depository Credit Intermediation182,082,443Other Financial Investment Activities1265,147Other Financial Investment Activities1366Other Financial Investment Activities55,2,747Other Investment Pools and Funds8769Total Finance and Insurance359\$3,499,528Tansportation and Warehousing53,270Other Support Activities for Transportation60Nonscheduled Alt Transportation53,270Other Support Activities for Transportation1113,296Specialized Freight Transportation25100,551Rail Transportation25100,551Support Activities for Rail Transportation25100,551Support Activities for Rail Transportation2669,533General Freig	-				0
Justice, Public Order, and Safety Activities110Municipal Protective Services6317, 157Other Local, Municipal and Regional Public Administration692,551, 172Total Public Administration208\$3,839,033Finance and Insurance208\$3,839,033Activities Related to Credit Intermediation26201, 472Agencies, Brokerages, and Other Insurance Related Activities416,790Depository Credit Intermediation26510, 499Insurance Carriers1477, 709Monetary Authorities-Central Bank46444, 701Non-depository Credit Intermediation1662,082, 443Other Financial Investment Activities1265, 147Other Financial Investment Activities1265, 147Other Investment Pools and Funds8769Total Finance and Insurance359\$3,499,528Transportation Arrangement567, 478General Freight Transportation60Nonscheduled Ari Transportation60Nonscheduled Ari Transportation53,270Other Support Activities for Transportation8110,0085Rail Transportation9127,727Scheduled Air Transportation1113,296Support Activities for Rail Transportation3526,285Support Activities for Rail Transportation3626,285Support Activities for Rail Transportation3526,285Support Activities for Rail Transportation3	0	ment Support			2,541,286
Municipal Protective Services6317,157Other Local, Municipal and Regional Public Administration692,551,172Total Public Administration208\$3,839,033Finance and Insurance208\$3,839,033Activities Related to Credit Intermediation26271,472Agencies, Brokerages, and Other Insurance Related Activities416,790Depository Credit Intermediation26510,499Insurance Carriers1477,709Monetary Authorities-Central Bank46484,701Other Financial Investment Activities1265,147Other Financial Investment Activities1265,147Other Financial Investment Activities2653,499,528Transportation and Warehousing8769Freight Transportation60Nonschedule dAir Transportation6355,454Inland Water Transportation53,270Other Pipeline Transportation8110.085Rail Transportation1113,296Other Transportation1113,296Specialized Freight Transportation25100,561Other Transportation13286,285Support Activities for Rail Transportation3226,625Support Activities for Rail Transportation3226,625Support Activities for Rail Transportation33286,285Support Activities for Rail Transportation3326,626Support Activities for Rail Transportation4669,153Sup	-				0
Other Local, Municipal and Regional Public Administration692,551,172Total Public Administration208\$3,839,033Finance and InsuranceActivities Related to Credit Intermediation26271,472Agencies, Brokerages, and Other Insurance Related Activities416,790Depository Credit Intermediation26510,499Insurance Carriers1477,709Monetary Authorities-Central Bank46484,701Non-depository Credit Intermediation1862,082,443Other Investment Activities1265,147Other Investment Pools and Funds8769Total Finance and Insurance359\$3,499,528Transportation and Warehousing68355,454Inland Water Transportation56,7,478General Freight Trucking68355,454Inland Water Transportation1011,852Other Support Activities for Transportation8110,005Rall Transportation912,727Scheduled Air Transportation1113,296Other Transportation25100,551Support Activities for Air Transportation326,285Rall Transportation25100,551Support Activities for Air Transportation326,285Support Activities for Air Transportation326,285Support Activities for Air Transportation46,630Support Activities for Air Transportation66,9,153Support Activities for Air Transpor	-				5,240,861
Finance and Insurance26271,472Agencies, Brokerages, and Other Insurance Related Activities416,790Depository Credit Intermediation26510,499Insurance Carriers1477,709Monetary Authorities-Central Bank46448,701Non-depository Credit Intermediation1862,082,443Other Financial Investment Activities1265,147Other Investment Pools and Funds8769Tratsportation and WarehousingFreight Transportation Arrangement567,478General Freight Trucking68355,454Inland Water Transportation1011,852Other Support Activities for Transportation53,270Other Support Activities for Transportation636,478Other Support Activities for Transportation1113,296Rail Transportation9127,277Scheduled Air Transportation9127,277Support Activities for Rail Transportation9207,777Support Activities for Transportation1113,296Support Activities for Rail Transportation99,630Support Activities for Rail Transportation99,630Support Activities for Rail Transportation669,153Taxi and Limousine Service74,108Warehousing and Storage91,838,611		istration			41,808,419
Activities Related to Credit Intermediation26271,472Agencies, Brokerages, and Other Insurance Related Activities416,790Depository Credit Intermediation26510,499Insurance Carriers1477,709Monetary Authorities-Central Bank46484,701Non-depository Credit Intermediation1862,082,443Other Financial Investment Activities1265,147Other Investment Pools and Funds8769Total Finance and Insurance359\$3,499,528Freight Transportation Arrangement567,478General Freight Transportation60Nonscheduled Air Transportation1011,852Other Pipeline Transportation53,270Other Support Activities for Transportation636,478Rail Transportation910,085Rail Transportation1113,296Specialized Freight Trucking40207,777Scheduled Air Transportation99(7,777Support Activities for Transportation1113,296Specialized Freight Trucking40207,777Support Activities for Air Transportation966,630Support Activities for Air Transportation966,630Support Activities for Road Transportation8286,285Support Activities for Road Transportation669,153Taxi and Limousine Service74,108Warehousing and Storage91,838,611	olic Administration		208	\$3,839,033	\$62,577,675
Agencies, Brokerages, and Other Insurance Related Activities416,790Depository Credit Intermediation26510,499Insurance Carriers1477,709Monetary Authorities-Central Bank46484,701Non-depository Credit Intermediation1862.082,443Other Financial Investment Activities1265,147Other Investment Pools and Funds8769Total Finance and Insurance359\$3,499,528Transportation and Warehousing68355,454Inland Water Transportation68355,454Inland Water Transportation60Nonscheduled Air Transportation1011,852Other Pipeline Transportation636,478Other Support Activities for Transportation8110,085Rail Transportation9127,727Scheduled Air Transportation1113,296Support Activities for Rail Transportation25100,561Support Activities for Rail Transportation96,630Support Activities for Rail Transportation25100,561Support Activities for Rail Transportation96,630Support Activities for Rail Transportation9 </td <td>ce</td> <td></td> <td></td> <td></td> <td></td>	ce				
Depository Credit Intermediation26510,499Insurance Carriers1477,709Monetary Authorities-Central Bank46484,701Non-depository Credit Intermediation1862,082,443Other Financial Investment Activities1265,147Other Inancial Investment Pools and Funds8769Total Finance and Insurance359\$3,499,528Transportation and Warehousing68355,454Inland Water Transportation60Nonscheduled Air Transportation60Nonscheduled Air Transportation53,270Other Support Activities for Transportation8110,085Rail Transportation8110,085Rail Transportation810,085Rail Transportation9127,727Scheduled Air Transportation9127,727Scheduled Air Transportation810,085Rail Transportation969,630Support Activities for Rail Transportation969,630Support Activities for Rail Transportation969,630Support Activities for Water Transportation669,153Taxi and Limousine Service74,108Warehousing and Storage91,838,611	Related to Credit Intermediation		26	271,472	3,878,166
Insurance Carriers1477,709Monetary Authorities-Central Bank46484,701Non-depository Credit Intermediation1862,082,443Other Financial Investment Activities1265,147Other Investment Pools and Funds8769Total Finance and Insurance359\$3,499,528Transportation and Warehousing567,478General Freight Transportation Arrangement567,478General Freight Trucking68355,454Inland Water Transportation60Nonscheduled Air Transportation53,270Other Pipeline Transportation636,478Other Support Activities for Transportation8110,085Rail Transportation9127,727Scheduled Air Transportation9127,727Scheduled Air Transportation1113,296Specialized Freight Trucking40207,777Support Activities for Air Transportation969,630Support Activities for Rail Transportation83266,285Support Activities for Rail Transportation83266,285Support Activities for Road Transportation669,153Taxi and Limousine Service74,108Warehousing and Storage91,838,611	Brokerages, and Other Insurance R	ed Activities	41	6,790	96,994
Monetary Authorities-Central Bank46444,701Non-depository Credit Intermediation1862,082,443Other Financial Investment Activities1265,147Other Investment Pools and Funds8769Total Finance and Insurance359\$3,499,528Transportation and Warehousing567,478General Freight Trucking68355,454Inland Water Transportation60Nonscheduled Air Transportation1011,852Other Pipeline Transportation53,270Other Support Activities for Transportation8110,085Rail Transportation9127,727Scheduled Air Transportation9207,777Support Activities for Air Transportation96,630Support Activities for Air Transportation969,630Support Activities for Rail Transportation83286,285Support Activities for Rail Transportation969,630Support Activities for Rail Transportation669,153Taxi and Limousine Service74,108Warehousing and Storage91,838,611	y Credit Intermediation		26	510,499	7,720,260
Non-depository Credit Intermediation1862,082,443Other Financial Investment Activities1265,147Other Investment Pools and Funds8769Total Finance and Insurance359\$3,499,528Transportation and Warehousing567,478General Freight Transportation Arrangement567,478General Freight Transportation68355,454Inland Water Transportation60Nonscheduled Air Transportation011,852Other Pipeline Transportation53,270Other Support Activities for Transportation8110,085Rail Transportation636,478Other Transit and Ground Passenger Transportation8110,085Rail Transportation9127,727Scheduled Air Transportation1113,296Specialized Freight Trucking40207,777Support Activities for Rail Transportation25100,561Support Activities for Rail Transportation83286,285Support Activities for Rail Transportation669,153Taxi and Limousine Service74,108Warehousing and Storage91,838,611	Carriers		14	77,709	1,110,124
Other Financial Investment Activities1265,147Other Investment Pools and Funds8769Total Finance and Insurance359\$3,499,528Transportation and Warehousing567,478General Freight Transportation Arrangement567,478General Freight Trucking68355,454Inland Water Transportation60Nonscheduled Air Transportation1011,852Other Pipeline Transportation53,270Other Support Activities for Transportation8110,085Rail Transportation9127,277Scheduled Air Transportation9127,727Scheduled Air Transportation1113,296Specialized Freight Trucking40207,777Support Activities for Air Transportation25100,561Support Activities for Rail Transportation83286,285Support Activities for Road Transportation83286,285Support Activities for Road Transportation669,153Taxi and Limousine Service74,108Warehousing and Storage991,838,611	Authorities-Central Bank		46	484,701	6,927,303
Other Investment Pools and Funds8769Total Finance and Insurance359\$3,499,528Transportation and Warehousing567,478General Freight Transportation Arrangement567,478General Freight Trucking68355,454Inland Water Transportation60Nonscheduled Air Transportation1011,852Other Pipeline Transportation53,270Other Support Activities for Transportation8110,085Rail Transportation9127,727Scheduled Air Transportation1113,296Specialized Freight Trucking40207,777Support Activities for Air Transportation83286,285Support Activities for Rail Transportation83286,285Support Activities for Water Transportation83286,285Support Activities for Water Transportation669,153Taxi and Limousine Service74,108Warehousing and Storage991,838,611	sitory Credit Intermediation		186	2,082,443	29,917,478
Total Finance and Insurance359\$3,499,528Transportation and WarehousingFreight Transportation Arrangement567,478General Freight Trucking68355,454Inland Water Transportation60Nonscheduled Air Transportation011,852Other Pipeline Transportation53,270Other Support Activities for Transportation8110,085Rail Transportation9127,727Scheduled Air Transportation1113,296Specialized Freight Trucking40207,777Support Activities for Air Transportation25100,561Support Activities for Rail Transportation969,630Support Activities for Rail Transportation83286,285Support Activities for Water Transportation669,153Taxi and Limousine Service74,108Warehousing and Storage991,838,611	ancial Investment Activities		12	65,147	930,673
Transportation and WarehousingFreight Transportation Arrangement567,478General Freight Trucking68355,454Inland Water Transportation60Nonscheduled Air Transportation1011,852Other Pipeline Transportation53,270Other Pipeline Transportation636,478Other Support Activities for Transportation636,478Other Transit and Ground Passenger Transportation8110,085Rail Transportation9127,727Scheduled Air Transportation1113,296Specialized Freight Trucking40207,777Support Activities for Air Transportation25100,561Support Activities for Rail Transportation969,630Support Activities for Rad Transportation83286,285Support Activities for Water Transportation669,153Taxi and Limousine Service74,108Warehousing and Storage991,838,611	estment Pools and Funds		8	769	51,241
Freight Transportation Arrangement567,478General Freight Trucking68355,454Inland Water Transportation60Nonscheduled Air Transportation1011,852Other Pipeline Transportation53,270Other Support Activities for Transportation636,478Other Transit and Ground Passenger Transportation8110,085Rail Transportation9127,727Scheduled Air Transportation1113,296Specialized Freight Trucking40207,777Support Activities for Air Transportation25100,561Support Activities for Rail Transportation83286,285Support Activities for Rail Transportation83286,285Support Activities for Road Transportation669,153Taxi and Limousine Service74,108Warehousing and Storage991,838,611	ance and Insurance		359	\$3,499,528	\$50,632,238
General Freight Trucking68355,454Inland Water Transportation60Nonscheduled Air Transportation1011,852Other Pipeline Transportation53,270Other Support Activities for Transportation636,478Other Transit and Ground Passenger Transportation8110,085Rail Transportation9127,727Scheduled Air Transportation1113,296Specialized Freight Trucking40207,777Support Activities for Air Transportation25100,561Support Activities for Rail Transportation969,630Support Activities for Rail Transportation83286,285Support Activities for Water Transportation669,153Taxi and Limousine Service74,108Warehousing and Storage991,838,611	Varehousing				
Inland Water Transportation60Nonscheduled Air Transportation1011,852Other Pipeline Transportation53,270Other Support Activities for Transportation636,478Other Transit and Ground Passenger Transportation8110,085Rail Transportation9127,727Scheduled Air Transportation1113,296Specialized Freight Trucking40207,777Support Activities for Rail Transportation25100,561Support Activities for Rail Transportation969,630Support Activities for Rail Transportation83286,285Support Activities for Water Transportation669,153Taxi and Limousine Service74,108Warehousing and Storage991,838,611	ransportation Arrangement		5	67,478	979,146
Nonscheduled Air Transportation1011,852Other Pipeline Transportation53,270Other Support Activities for Transportation636,478Other Transit and Ground Passenger Transportation8110,085Rail Transportation9127,727Scheduled Air Transportation1113,296Specialized Freight Trucking40207,777Support Activities for Air Transportation25100,561Support Activities for Rail Transportation969,630Support Activities for Road Transportation83286,285Support Activities for Water Transportation669,153Taxi and Limousine Service74,108Warehousing and Storage991,838,611	reight Trucking		68	355,454	5,077,910
Other Pipeline Transportation53,270Other Support Activities for Transportation636,478Other Transit and Ground Passenger Transportation8110,085Rail Transportation9127,727Scheduled Air Transportation1113,296Specialized Freight Trucking40207,777Support Activities for Air Transportation25100,561Support Activities for Rail Transportation969,630Support Activities for Road Transportation83286,285Support Activities for Water Transportation669,153Taxi and Limousine Service74,108Warehousing and Storage991,838,611	ater Transportation		6	0	0
Other Support Activities for Transportation636,478Other Transit and Ground Passenger Transportation8110,085Rail Transportation9127,727Scheduled Air Transportation1113,296Specialized Freight Trucking40207,777Support Activities for Air Transportation25100,561Support Activities for Rail Transportation969,630Support Activities for Road Transportation83286,285Support Activities for Water Transportation669,153Taxi and Limousine Service74,108Warehousing and Storage991,838,611	uled Air Transportation		10	11,852	169,320
Other Transit and Ground Passenger Transportation8110,085Rail Transportation9127,727Scheduled Air Transportation1113,296Specialized Freight Trucking40207,777Support Activities for Air Transportation25100,561Support Activities for Rail Transportation969,630Support Activities for Road Transportation83286,285Support Activities for Water Transportation669,153Taxi and Limousine Service74,108Warehousing and Storage991,838,611	eline Transportation		5	3,270	46,718
Rail Transportation9127,727Scheduled Air Transportation1113,296Specialized Freight Trucking40207,777Support Activities for Air Transportation25100,561Support Activities for Rail Transportation969,630Support Activities for Road Transportation83286,285Support Activities for Water Transportation669,153Taxi and Limousine Service74,108Warehousing and Storage991,838,611	oport Activities for Transportation		6	36,478	1,103,356
Scheduled Air Transportation1113,296Specialized Freight Trucking40207,777Support Activities for Air Transportation25100,561Support Activities for Rail Transportation969,630Support Activities for Road Transportation83286,285Support Activities for Water Transportation669,153Taxi and Limousine Service74,108Warehousing and Storage991,838,611	insit and Ground Passenger Transpo	on	8	110,085	2,421,781
Specialized Freight Trucking40207,777Support Activities for Air Transportation25100,561Support Activities for Rail Transportation969,630Support Activities for Road Transportation83286,285Support Activities for Water Transportation669,153Taxi and Limousine Service74,108Warehousing and Storage991,838,611	sportation		9	127,727	1,826,861
Support Activities for Air Transportation25100,561Support Activities for Rail Transportation969,630Support Activities for Road Transportation83286,285Support Activities for Water Transportation669,153Taxi and Limousine Service74,108Warehousing and Storage991,838,611	d Air Transportation		11	13,296	417,229
Support Activities for Rail Transportation969,630Support Activities for Road Transportation83286,285Support Activities for Water Transportation669,153Taxi and Limousine Service74,108Warehousing and Storage991,838,611	ed Freight Trucking		40	207,777	2,968,306
Support Activities for Road Transportation83286,285Support Activities for Water Transportation669,153Taxi and Limousine Service74,108Warehousing and Storage991,838,611	activities for Air Transportation		25	100,561	1,436,587
Support Activities for Water Transportation669,153Taxi and Limousine Service74,108Warehousing and Storage991,838,611	ctivities for Rail Transportation		9	69,630	1,114,318
Taxi and Limousine Service74,108Warehousing and Storage991,838,611	ctivities for Road Transportation		83	286,285	4,103,803
Warehousing and Storage 99 1,838,611	activities for Water Transportation		6	69,153	987,893
	Limousine Service		7	4,108	58,681
Total Transportation and Warehousing	ing and Storage		99	1,838,611	26,298,507
Total Transportation and warehousing 397 \$3,301,765	nsportation and Warehousing		397	\$3,301,765	\$49,010,416

	Number of Taxpayers	Gross Tax Collections	Gross Sales Reported
TOTAL	91,186	\$3,014,603,864	\$47,795,061,263
Total of industry groups having less than four taxpayers*	108	\$549,871	\$7,909,801
GRAND TOTAL	91,294	\$3,015,153,735	\$47,802,971,065

*Industry groups with less than four taxpayers are not published in order to protect confidentiality of taxpayer information.



		Agriculture,	Mining,							
	Total for County	Forestry, Fishing, and Hunting	Quarrying, Oil & Gas Extraction	Utilities	Construction	Manufacturing	Wholesale Trade	Retail Trade	Transportation & Warehousing	Information
Abbeville	ooung	ununung	on a out Exclusion						Traitoriouoling	
Number of Taxpayers	11							8		
Gross Tax	261,928							188,149		
Gross Sales	3,741,829							2,687,848		
Aberdeen	0,7 11,020							2,001,010		
Number of Taxpayers	191				10	9	6	99		
Gross Tax	3,944,228				64,112	40,809	92,716	2,753,477		
Gross Sales	58,144,584				915,886	595,947	1,439,359	40,879,665		
Ackerman										
Number of Taxpayers	68							34		
Gross Tax	1,390,614							908,732		
Gross Sales	20,363,831							13,257,848		
Alcorn State University										
Number of Taxpayers	4									
Gross Tax	67,041									
Gross Sales	957,732									
Algoma										
Number of Taxpayers	8									
Gross Tax	133,841									
Gross Sales	1,913,201									
Alligator	1,010,201									
Number of Taxpayers	4									
	4									
Gross Tax	35,148									
Gross Sales	503,267									
Amory										
Number of Taxpayers	303				14	21	13	162		
Gross Tax	10,545,910				50,802	110,568	116,038	7,927,321		377,74
Gross Sales	158,888,779				725,745	1,582,735	1,811,385	120,433,420		5,396,29
Anguilla										
Number of Taxpayers	15							8		
Gross Tax	143,656							85,696		
Gross Sales	2,073,430							1,224,357		
Arcola										
Number of Taxpayers	14									
Gross Tax	93,249									
Gross Sales	1,354,254									
	1,554,254									
Artesia	44									
Number of Taxpayers	11									
Gross Tax	63,483									
Gross Sales	932,706									
Ashland										
Number of Taxpayers	34							24		
Gross Tax	785,834							629,185		
Gross Sales	11,234,513							8,988,350		
Baldwyn										
Number of Taxpayers	152					6		100		
Gross Tax	2,733,497					35,641		1,778,391		
Gross Sales	40,976,670					514,008		26,419,793		
Bassfield										
Number of Taxpayers	35							23		
Gross Tax	716,705							543,894		
Gross Sales								7,776,425		
	10,322,418							1,110,425		
Batesville										
Number of Taxpayers	436				31	18	24	244		
Gross Tax	23,450,499				152,787	268,462		15,988,707		
Gross Sales	353,403,605				2,182,673	3,837,562	32,641,267	244,867,890		
Bay Springs										
Number of Taxpayers	106					6		54		
Gross Tax	3,521,387					53,258		2,627,539		
1	52,739,097				1	947,167		38,741,795		

	Real Estate,	Professional,	Management of	Administrative Support,		Health Care &	Arts,				
Finance &	Rental &	Scientific, &	Companies &	Waste Management,		Social		Accommodations	Other	Public	
Insurance	Leasing	Technical Services	Enterprises	& Remediation Services	Services	Assistance	& Recreation	& Food Services	Services	Administration	
											Abbeville
											Number of Taxpayers
											Gross Tax
											Gross Sales
											Aberdeen
								40	18	3	Number of Taxpayers
								456,695	153,030)	Gross Tax
								6,524,217	2,205,944	ļ.	Gross Sales
											Ackerman
						4		11	ç	9	Number of Taxpayers
						490		154,376	87,375	5	Gross Tax
						7,002		2,205,376	1,271,405		Gross Sales
								, ,			Alcorn State University
											Number of Taxpayers
											Gross Tax
											Gross Sales
											Algoma
											Number of Taxpayers
											Gross Tax
											Gross Sales
											Alligato
											Number of Taxpayers
											Gross Tax
											Gross Sales
											Amor
	:	8				11	g	35	15	5	Number of Taxpayers
	67,62					0			292,305		Gross Tax
	966,10					0			4,175,785		Gross Sales
	000,10							,,,	1,110,100		Anguilla
											Number of Taxpayers
											Gross Tax
											Gross Sales
											Arcol
											Number of Taxpayers
											Gross Tax
											Gross Sales
											Artesia
								5			Number of Taxpayers
								1,081			Gross Tax
								15,441			Gross Sales
											Ashlan
											Number of Taxpayers
											Gross Tax
											Gross Sales
											Baldwy
								21	11		Number of Taxpayers
								439,913	110,240		Gross Tax
								6,284,468	1,575,671		Gross Sales
											Bassfie
								4			Number of Taxpayers
								59,794			Gross Tax
								854,194			Gross Sales
											Batesvill
	;	8 6		6			6	5 52	32	2	Number of Taxpayers
	334,70			26,062			471		549,426		Gross Tax
	4,781,48			372,321			6,723		7,848,945		Gross Sales
	4,701,400			072,021			0,720		7,040,040		Bay Spring
				5				10			Number of Taxpayers
									11		
				38,871				306,249	121,907		Gross Tax
				555,300				4,374,981	1,746,901	1	Gross Sales

		Agriculture,	Mining,							
	Total for County	Forestry, Fishing, and Hunting	Quarrying, Oil & Gas Extraction	Utilities	Construction	Manufacturing	Wholesale Trade	Retail Trade	Transportation & Warehousing	Information
Bay St. Louis										
Number of Taxpayers	428				27	14	14	171		
Gross Tax	7,530,041				181,839	147,858	24,843	3,110,104		
Gross Sales	108,425,676				2,597,693	2,112,256	354,905	45,180,271		
Beaumont										
Number of Taxpayers	16							12		
Gross Tax	353,871							243,987		
Gross Sales	5,058,829							3,485,532		
Beauregard	3,030,023							5,405,552		
Number of Taxpayers										
Gross Tax										
Gross Sales										
Belmont										
Number of Taxpayers	78					6		44		
Gross Tax	1,651,161					14,453	55,385	1,206,147		
Gross Sales	24,011,426					415,912	797,236	17,362,312		
Belzoni										
Number of Taxpayers	100				4		7	55		
Gross Tax	2,260,298				80,503		128,458	1,450,173		
Gross Sales	36,010,649				1,150,050		4,230,085	21,924,496		
Benoit										
Number of Taxpayers	10							4		
Gross Tax	147,630							88,351		
Gross Sales	2,476,701							1,623,241		
Bentonia	2, 0, 0 .							1,020,211		
Number of Taxpayers	27							18		
Gross Tax	1,085,894							284,131		
Gross Sales	15,536,893							4,076,730		
Beulah										
Number of Taxpayers										
Gross Tax										
Gross Sales										
Big Creek										
Number of Taxpayers										
Gross Tax										
Gross Sales										
Biloxi										
Number of Taxpayers	1,254				84	34	83	538	9	1
Gross Tax	61,774,398				565,193	557,030	1,213,203	32,679,204	3,524	2,828,65
Gross Sales	895,729,776				8,077,822	8,192,763	21,179,168	475,012,922	50,348	40,409,36
Blue Mountain										
Number of Taxpayers	21							15		
Gross Tax	618,241							520,432		
Gross Sales	8,950,795							7,534,145		
	0,900,795							1,004,140		
Blue Springs										
Number of Taxpayers	6									
Gross Tax	149,765									
Gross Sales	2,163,147									
Bolton										
Number of Taxpayers	31						4	9		
Gross Tax	630,143						146,625	234,899		
Gross Sales	12,322,140						5,392,548	3,356,811		
Booneville										
Number of Taxpayers	319				17	13	13	186		
Gross Tax	9,435,389				189,324	101,973		6,575,583		
					1					
Gross Sales	137.819.686				2.705.089	1,462.799	796.527	90.223.143		
Gross Sales	137,819,686				2,705,089	1,462,799	796,527	96,223,143		
Gross Sales Boyle					2,705,089	1,462,799				
Gross Sales	137,819,686 39 944,088				2,705,089	1,462,799	796,527 7 334,894	96,223,143 20 451,455		

Sales and	Tax by	Industry	Group	and City
-----------	--------	----------	-------	----------

	Real Estate,	Professional,	Management of	Administrative Support,		Health Care &	Arts,				
Finance &		Scientific, &	Companies &		Educational	Social		Accommodations	Other	Public	
Insurance		Technical Services		& Remediation Services		Assistance		& Food Services	Services	Administration	
											Bay St. Louis
	18	3 5		4	4		53	3 77	3	1	Number of Taxpayers
	113,516	6 27,713		11,098	0		43,955	5 2,532,769	196,10	3	Gross Tax
	1,621,656	395,898		158,541	0		627,931	1 36,182,415	2,802,05	1	Gross Sales
											Beaumont
											Number of Taxpayers
											Gross Tax Gross Sales
											Beauregard
											Number of Taxpayers
											Gross Tax
											Gross Sales
											Belmont
								17	,	4	Number of Taxpayers
								202,171	12,28	6	Gross Tax
								2,888,152	175,51	3	Gross Sales
											Belzoni
								17		4	Number of Taxpayers
								194,217	7,77		Gross Tax
								2,774,535	129,54	6	Gross Sales
											Benoit
											Number of Taxpayers Gross Tax
											Gross Sales
											Bentonia
											Number of Taxpayers
											Gross Tax
											Gross Sales
											Beulah
											Number of Taxpayers
											Gross Tax
											Gross Sales
											Big Creek
											Number of Taxpayers
											Gross Tax
											Gross Sales Biloxi
	5 54	4 17		18		19	9 78	3 217	8	2 4	Number of Taxpayers
8,07				183,812		1,198			1,072,08		Gross Tax
115,33				2,625,884		17,118			15,384,03		Gross Sales
											Blue Mountain
											Number of Taxpayers
											Gross Tax
											Gross Sales
											Blue Springs
											Number of Taxpayers
											Gross Tax
											Gross Sales
								_			Bolton
								5			Number of Taxpayers
								3,239 46,270			Gross Tax Gross Sales
								40,270			Gross Sales Booneville
	5	5						45	2	.5	Number of Taxpayers
	34,517							1,182,688	585,63		Gross Tax
	493,093							16,895,537	8,400,87		Gross Sales
											Boyle
									,	4	Number of Taxpayers
						1					
									20,68	4	Gross Tax

		Agriculture,	Mining,							
	Total for County	Forestry, Fishing, and Hunting	Quarrying, Oil & Gas Extraction	Utilities	Construction	Manufacturing	Wholesale Trade	Retail Trade	Transportation & Warehousing	Information
Brandon										
Number of Taxpayers	625				59	24	59	291		
Gross Tax	32,073,688				562,978	124,711	623,767	22,290,671		
Gross Sales	525,910,784				8,042,536	1,784,725	11,475,073	381,567,181		
Braxton										
Number of Taxpayers	6									
Gross Tax	89,040									
Gross Sales	1,274,070									
Brookhaven										
Number of Taxpayers	588		5		23	23	25	314		
Gross Tax	31,331,455		113,228		258,970	295,435	856,763	22,530,839		
Gross Sales	482,595,385		1,617,549		3,699,565	5,178,951	17,175,043	350,323,290		
Brooksville										
Number of Taxpayers	32					5		19		
Gross Tax	593,964					5,456		411,798		
Gross Sales	8,628,378					77,949		5,976,811		
Bruce										
Number of Taxpayers	97					4	4	57		
Gross Tax	2,652,284					13,549	144,752	2,119,805		
Gross Sales	43,564,564					193,550	7,061,860	30,897,777		
Bude										
Number of Taxpayers	31							16		
Gross Tax	737,399							559,801		
Gross Sales	10,619,788							8,008,077		
Burnsville										
Number of Taxpayers	49							29		
Gross Tax	773,287							585,838		
Gross Sales	11,279,742							8,379,902		
Byhalia										
Number of Taxpayers	148				12	7	9	77		
Gross Tax	4,199,624				70,531	46,976	177,734	3,043,087		
Gross Sales	60,446,347				1,007,592	671,084	2,544,198	43,860,252		
Byram										
Number of Taxpayers	239				17	12	18	110		
Gross Tax	9,720,111				265,509	21,434	214,862	5,786,685		
Gross Sales	143,603,730				3,792,985	306,206	3,069,458	87,124,473		
Caledonia										
Number of Taxpayers	35							15		
Gross Tax	854,359							550,898		
Gross Sales	12,205,125							7,869,968		
Calhoun City										
Number of Taxpayers	72							53		
Gross Tax	1,697,774							1,202,069		
Gross Sales	26,083,357							18,951,096		
Canton										
Number of Taxpayers	454				15	11	50	246		
Gross Tax	14,946,787				135,992	53,058	629,579	10,004,302		
Gross Sales	225,541,254				1,942,742	757,972	16,824,731	146,828,280		
Carroliton										
Number of Taxpayers	15							g		
Gross Tax	371,460							265,592		
Gross Sales	5,314,932							3,794,172		
Carthage										
Number of Taxpayers	207				5	7	16	113		
Gross Tax	8,683,949				44,930	118,722	365,618	6,542,729		
Gross Sales	130,719,292				641,851	2,458,300	7,080,650	97,233,533		
Cary										
Number of Taxpayers	9							4		
Gross Tax	68,070							13,431		
Gross Sales	1,105,261							196,608		

	Real Estate,	Professional,	Management of	Administrative Support,		Health Care &		Arts,				
Finance &	Rental &	Scientific, &	Companies &	Waste Management,	Educational	Social	E	Entertainment,	Accommodations	Other	Public	
Insurance	Leasing	Technical Services	Enterprises	& Remediation Services	Services	Assistance		& Recreation	& Food Services	Services	Administration	
												Brando
	8	3 24		19			6	8	71	4	5	Number of Taxpayers
	91,315	5 132,430		390,597			0	13,241	3,453,035	1,775,81	3	Gross Tax
	1,304,503	1,891,860		5,579,950			0	189,156	49,329,078	25,369,07	3	Gross Sales
												Braxte
												Number of Taxpayers
												Gross Tax
												Gross Sales
												Brookhav
	19	9 9)	8			7	6	86	5	1	Number of Taxpayers
	308,160	16,889)	164,130			0	3,010	3,247,995	1,709,14	3	Gross Tax
	4,402,289	241,276	3	2,344,710			0	43,007	46,399,934	24,471,02	4	Gross Sales
												Brooksv
									4			Number of Taxpayers
									75,814			Gross Tax
									1,083,055			Gross Sales
												Bru
									13	1	1	Number of Taxpayers
									158,689	23,15	8	Gross Tax
									2,266,981	349,95	2	Gross Sales
												Bu
									6			Number of Taxpayers
									34,498			Gross Tax
									492,827			Gross Sales
												Burnsv
									7			Number of Taxpayers
									20,944			Gross Tax
									299,199			Gross Sales
												Byha
									20	1	7	Number of Taxpayers
									250,945	130,66	0	Gross Tax
									3,584,928	1,866,57	7	Gross Sales
												Byra
				4					37	2	9	Number of Taxpayers
				173,296					1,576,455	640,46	5	Gross Tax
				2,475,652					22,520,787	9,149,50	0	Gross Sales
												Caledor
									5		6	Number of Taxpayers
									89,894	13,70	7	Gross Tax
									1,284,204	195,80	8	Gross Sales
												Calhoun C
									7			Number of Taxpayers
									62,119			Gross Tax
									887,418			Gross Sales
												Cant
	8	5 5	5	5			5	10	68	2	6	Number of Taxpayers
	128,660	58,156	5	30,323			0	11,206	2,305,576	289,44	9	Gross Tax
	1,838,007	830,805	5	433,187			0	160,090	32,936,795	4,134,98	9	Gross Sales
												Carrollt
												Number of Taxpayers
												Gross Tax
												Gross Sales
												Cartha
									31	1	7	Number of Taxpayers
									902,827	234,67		Gross Tax
									12,897,533			Gross Sales
									_,,500			Ca
												Number of Taxpayers
												Gross Tax
												Gross Salas

Gross Sales

		Agriculture	Mining							
	Total for	Agriculture, Forestry, Fishing,	Mining, Quarrying,	Utilities	Construction	Manufacturing	Wholesale Trade	Retail Trade	Transportation &	Information
	County	and Hunting	Oil & Gas Extraction	otintioo		manaraotaning			Warehousing	lineinauen
Centreville										
Number of Taxpayers	36							21		
Gross Tax	1,259,609							1,004,957		
Gross Sales	18,588,431							14,643,721		
Charleston										
Number of Taxpayers	105							62		
Gross Tax	1,810,098							1,245,071		
Gross Sales	26,435,798							17,933,249		
Chunky										
Number of Taxpayers	10									
Gross Tax	43,071									
Gross Sales	616,083									
Clarksdale										
Number of Taxpayers	497				g	9 15	33	244		4
Gross Tax	14,697,000				26,339	494,568	607,057	9,239,563		994,683
Gross Sales	247,413,731				376,270	27,453,575	18,142,835	138,146,848		14,209,763
Cleveland										
Number of Taxpayers	481				22	2 11	45	267		
Gross Tax	19,347,324				384,889	225,530	468,304	13,332,053		
Gross Sales	295,929,472				5,498,420	3,752,030	13,670,450	201,501,616		
Clinton										
Number of Taxpayers	595				30	20	62	298		7
Gross Tax	24,094,392				269,378	115,607	318,164	15,981,761		1,622,679
Gross Sales	345,731,951				3,848,257	1,660,884	4,672,202	228,860,548		23,181,135
Coahoma										
Number of Taxpayers	7							4		
Gross Tax	38,534							19,785		
Gross Sales	562,185							292,718		
Coahoma Community College										
Number of Taxpayers										
Gross Tax										
Gross Sales										
Coffeeville										
Number of Taxpayers	41							27		
Gross Tax	619,847							502,371		
Gross Sales	8,873,012							7,181,024		
Coldwater										
Number of Taxpayers	72					5		33		
Gross Tax	1,251,292					100,382		738,216	i.	
Gross Sales	19,530,310					1,437,204		11,651,672		
Collins										
Number of Taxpayers	155					4	10	92		
Gross Tax	7,748,649					6,974	203,600	5,426,164		
Gross Sales	130,488,774					99,626	7,052,971	92,750,452		
Columbia										
Number of Taxpayers	390		5		16	5 17	19	199	I.	
Gross Tax	17,976,906		219,283		285,040	472,946	1,706,658	11,436,152		
Gross Sales	274,192,247		3,132,618		5,459,225	8,350,232	30,528,134	171,253,840		
Columbus										
Number of Taxpayers	1,190				76	36	76	621	8	5
Gross Tax	51,071,410				757,261	486,088	2,760,401	34,391,866	9,867	1,950,106
Gross Sales	765,317,230				10,821,160	6,950,648	44,770,705	519,612,433	140,955	27,858,655
Como										
Number of Taxpayers	49					4		26	i -	
Gross Tax	806,815					2,385		315,657		
Gross Sales	11,938,979					34,065		4,566,856	i	
Corinth										
Number of Taxpayers	714				32	2 26	43	406	i.	6
Gross Tax	33,327,410				305,805		1,672,689			1,132,981
Gross Sales	506,473,074				4,382,014		38,976,942	353,957,539		16,185,448

				Arts,	Health Care &		Administrative Support,		Professional,	Real Estate,	
	Public Administration	Other Services	Accommodations & Food Services		Social Assistance		Waste Management, & Remediation Services	Companies & Enterprises	Scientific, & Technical Services	Rental & Leasing	Finance & Insurance
Centrevi	Auministration	Services	& FOOD Services	& Recreation	Assistance	ices Services	& Remediation Services	Enterprises	Technical Services	Leasing	Insurance
Number of Taxpayers			5								
Gross Tax			14,843								
Gross Sales			212,040								
Charlest											
Number of Taxpayers		10	20								
Gross Tax		17,716	186,487								
Gross Sales		253,079	2,664,096								
Chun											
Number of Taxpayers											
Gross Tax											
Gross Sales											
Clarksda											
Number of Taxpayers		46	98	11		10	10		6	11	
Gross Tax		250,642	1,858,362	79,319		,358	163,358		803	259,914	
Gross Sales		3,643,852	26,548,030	1,133,134		693	2,333,693		11,473	3,713,059	
Clevela											
Number of Taxpayers		26	63	10	7	5	5		5	11	
Gross Tax		622,356	2,492,472	2,133	C	9,964	103,964		8,052	162,554	
Gross Sales		9,129,025	35,606,738	30,465	0	i,204	1,485,204		115,028	2,325,083	
Clint											
Number of Taxpayers		41	84	7	4	13	13		19	5	
Gross Tax		805,520	3,708,690	64,752	C	2,076	162,076		109,104	294,636	
Gross Sales		11,509,595	52,981,215	925,036	C	6,377	2,315,377		1,638,854	4,209,085	
Coahor											
Number of Taxpayers											
Gross Tax											
Gross Sales Coahoma Commun Colles											
Number of Taxpayers											
Gross Tax											
Gross Sales											
Coffeevi											
Number of Taxpayers			7								
Gross Tax			11,727								
Gross Sales			167,524								
Coldwat											
Number of Taxpayers		20	6								
Gross Tax		59,103	30,940								
Gross Sales		852,573	442,001								
Colli											
Number of Taxpayers		8	26	4							
Gross Tax		519,241	989,320	93,902							
Gross Sales		7,429,731	14,133,149	1,341,457							
Columb											
Number of Taxpayers		31	67		5	6	6			9	4
Gross Tax		730,875	1,625,242		0	3,713	83,713			158,606	792
Gross Sales		10,474,671	23,217,739		0	6,741	1,196,741			2,265,802	23,100
Columb											
Number of Taxpayers		75	187	28	15	13 4	13		18	24	
Gross Tax		1,529,124	6,985,320	68,715	0	i,794 0	235,794		119,012	570,786	
Gross Sales		21,851,916	99,790,284	981,639	0	3,484 0	3,368,484		1,700,172	9,534,422	
Con											
Number of Taxpayers			11								
Gross Tax			236,093								
Gross Sales			3,372,763								
Corin											
Number of Taxpayers		47	110	7	6	7	7			14	5
Gross Tax		805,502	4,153,823	41,642	1,754	,990	87,990			304,670	347
Gross Sales		11,507,221	59,340,327	594,888	25,059	,004	1,257,004			4,352,426	4,963

		Agriculture,	Mining,								
	Total for	Forestry, Fishing,	Quarrying,	Utilities	Construction	Manufactu	ring Wholesale	Trade	Retail Trade	Transportation &	Information
Courtland	County	and Hunting	Oil & Gas Extraction							Warehousing	
Number of Taxpayers											
Gross Tax											
Gross Sales											
Crawford											
Number of Taxpayers	9								4		
Gross Tax	86,026								36,348		
Gross Sales	1,235,204								519,256		
Crenshaw											
Number of Taxpayers	26								15		
Gross Tax	298,704								228,671		
Gross Sales	4,342,638								3,328,422		
Crosby											
Number of Taxpayers	7										
Gross Tax	100,750										
Gross Sales	1,443,699										
Crowder											
Number of Taxpayers	10										
Gross Tax	106,380										
Gross Sales	1,522,844										
Cruger	.,022,044										
Number of Taxpayers	6								5		
Gross Tax	26,198								9,687		
Gross Sales	375,436								138,386		
Crystal Springs											
Number of Taxpayers	154				6		6	9	80		
Gross Tax	3,963,053				11,626	6 8	3,737	6,071	2,845,258		
Gross Sales	59,788,344				166,085	5 124	4,809 13	31,483	43,712,566		
Decatur											
Number of Taxpayers	34								19		
Gross Tax	849,375								649,659		
Gross Sales	12,397,616								9,511,066		
DeKalb											
Number of Taxpayers	59							5	31		
Gross Tax	1,309,507						:	30,795	1,053,475		
Gross Sales	20,629,967						96	60,281	16,337,335		
Derma											
Number of Taxpayers	21								14		
Gross Tax	479,035								393,404		
Gross Sales	7,677,230								5,625,537		
	7,077,230								5,025,557		
Diamondhead											
Number of Taxpayers	96				3			4	39		
Gross Tax	2,817,541				26,245			27,014	1,677,881		
Gross Sales	40,462,307				374,931	1	46	61,755	23,969,722		
D'Iberville											
Number of Taxpayers	420				27	7	16	16	186		
Gross Tax	36,150,754				126,952	2 223	3,350 2	56,340	27,342,612		
Gross Sales	544,338,612				1,813,606	3,190),713 3,66	62,074	418,106,482		
D'Lo											
Number of Taxpayers	15								7		
Gross Tax	111,752								69,896		
Gross Sales	1,614,492								1,007,416		
Doddsville											
Number of Taxpayers	6										
Gross Tax	45,739										
Gross Sales	45,739 655,247										
	000,247										
Drew	-								. –		
Number of Taxpayers	27								17		
Gross Tax	491,344								269,319		
Gross Sales	7,262,739								4,068,043		

Real Es	state	Professional,	Management of	Administrative Support,		Health Care &	Arts,				
& Renta		Scientific, &	Companies &	Waste Management,	Educational	Social		Accommodations	Other	Public	
e Leasi	ing	Technical Services	Enterprises	& Remediation Services	Services	Assistance		& Food Services	Services	Administration	
											Courtla
											Number of Taxpayers
											Gross Tax
											Gross Sales
											Crawfo
											Number of Taxpayers
											Gross Tax
											Gross Sales
								5			Crensha Number of Taxpayers
								17,224			Gross Tax
								246,057			Gross Sales
								210,001			Cros
											Number of Taxpayers
											Gross Tax
											Gross Sales
											Crowd
											Number of Taxpayers
											Gross Tax
											Gross Sales
											Crug
											Number of Taxpayers
											Gross Tax
											Gross Sales
											Crystal Sprin
				4				23	1	13	Number of Taxpayers
				16,947				506,592	111,61		Gross Tax
				242,102				7,237,033	1,594,52	21	Gross Sales
											Deca
								4		4	Number of Taxpayers
								69,112	24,44		Gross Tax
								987,321	349,26	55	Gross Sales DeKa
								10		8	Number of Taxpayers
								53,412	41,22		Gross Tax
								763,034	588,91		Gross Sales
											Den
											Number of Taxpayers
											Gross Tax
											Gross Sales
											Diamondhe
	6						;	5 19		6	Number of Taxpayers
;	23,809						47,40	822,783	39,10	05	Gross Tax
34	340,130						677,25	2 11,754,050	558,65	50	Gross Sales
											D'Iberv
	7						4 1			50	Number of Taxpayers
	156,374	17,286					0 161,76		1,045,08		Gross Tax
2,23	233,918	246,946				(0 2,310,97	69,576,226	14,929,83	30	Gross Sales
											D
											Number of Taxpayers
											Gross Tax
											Gross Sales
											Doddsv
											Number of Taxpayers
											Gross Tax Gross Sales
								4			Dre Number of Taxpayers
								4 7,358			Gross Tax

		Agriculture,	Mining,							
	Total for	Forestry, Fishing,	Quarrying,	Utilities	Construction	Manufacturing	Wholesale Trade	Retail Trade	Transportation &	Information
	County	and Hunting	Oil & Gas Extraction	otinties	Construction	Manufacturing		Retail Hade	Warehousing	intormation
Duck Hill	county	and Hunting	On & Gas Extraction						Watenousing	
	10							10		
Number of Taxpayers	18							12		
Gross Tax	259,155							172,851		
Gross Sales	3,812,749							2,469,305		
Dumas										
Number of Taxpayers	4									
Gross Tax	63,822									
Gross Sales	1,014,866									
Duncan										
Number of Taxpayers	7									
Gross Tax	32,036									
Gross Sales	469,367									
Durant										
Number of Taxpayers	63						5	39		
Gross Tax	1,643,540						69,399	1,353,164		
Gross Sales										
	25,513,461						991,420	20,394,057		
East Mississippi CC										
Number of Taxpayers										
Gross Tax										
Gross Sales										
Ecru										
Number of Taxpayers	44							26		
Gross Tax	911,770							647,869		
Gross Sales	13,100,500							9,255,266		
Eden										
Number of Taxpayers										
Gross Tax										
Gross Sales										
Edwards										
Number of Taxpayers	26							10		
Gross Tax	409,847							263,515		
Gross Sales	5,885,724							3,781,910		
Ellisville	5,005,724							5,701,910		
	140		-				6	70		
Number of Taxpayers	149		5		4		6			
Gross Tax	5,863,561		1,165,324		6,588		249,744	2,679,641		
Gross Sales	85,433,540		16,647,484		94,116	5 109,878	3,871,849	39,603,694		
Enterprise										
Number of Taxpayers	19							13		
Gross Tax	326,575							241,706		
Gross Sales	4,668,185							3,452,938		
Ethel										
Number of Taxpayers	7									
Gross Tax	91,598									
Gross Sales	1,311,067									
Eupora										
Number of Taxpayers	111				7	, 4		70		
Gross Tax	2,156,405				38,082			1,345,007		
Gross Sales	30,992,137				544,026			19,333,448		
Falcon	55,552,157							10,000,740		
	4							4		
Number of Taxpayers	4									
Gross Tax	7,928							3,826		
Gross Sales	114,471							54,654		
Farmington										
Number of Taxpayers	18							8		
Gross Tax	204,022							47,255		
Gross Sales	2,936,875							687,822		
Faulkner										
Number of Taxpayers	15							7		
Gross Tax								226,539		
	308,218							220,009		

	Real Estate,	Professional,	Management of	Administrative Support,		Health Care &	Arts,				
Finance &	Rental &	Scientific, &	Companies &		Educational	Social		Accommodations	Other	Public	
nsurance	Leasing	Technical Services	Enterprises	& Remediation Services	Services	Assistance	& Recreation	& Food Services	Services	Administration	
											Duck
											Number of Taxpayers
											Gross Tax
											Gross Sales
											Dur
											Number of Taxpayers
											Gross Tax
											Gross Sales
											Dun
											Number of Taxpayers
											Gross Tax
											Gross Sales
											Dui
								5	,	6	Number of Taxpayers
								31,327	28,477		Gross Tax
								447,535	406,811	I	Gross Sales
											East Mississippi
											Number of Taxpayers
											Gross Tax
											Gross Sales
											E
								5	6	6	Number of Taxpayers
								139,744	6,143	3	Gross Tax
								1,996,345	87,760)	Gross Sales
											E
											Number of Taxpayers
											Gross Tax
											Gross Sales
											Edwa
								6	2	1	Number of Taxpayers
											Gross Tax
								8,702	17,644		
								124,317	252,050)	Gross Sales
											Ellisy
								26	15		Number of Taxpayers
								856,021	291,573		Gross Tax
								12,228,876	4,177,765	5	Gross Sales
											Enterp
											Number of Taxpayers
											Gross Tax
											Gross Sales
											E
											Number of Taxpayers
											Gross Tax
											Gross Sales
											Eup
								11		3	Number of Taxpayers
										3	
								356,132	12,700		Gross Tax
								5,087,605	181,433	5	Gross Sales
											Fal
											Number of Taxpayers
											Gross Tax
											Gross Sales
											Farming
											Number of Taxpayers
											Gross Tax
											Gross Sales
											Faulk
											Number of Taxpayers
											Gross Tax
											51000 Tax

		Agriculture,	Mining,							
	Total for County	Forestry, Fishing, and Hunting	Quarrying, Oil & Gas Extraction	Utilities	Construction	Manufacturing	Wholesale Trade	Retail Trade	Transportation & Warehousing	Information
Fayette										
Number of Taxpayers	60						4	31		
Gross Tax	1,028,613						201	725,818		
Gross Sales	14,770,503						2,876	10,368,834		
Flora										
Number of Taxpayers	80				4			47		
Gross Tax	1,662,556				6,261			1,139,377		
Gross Sales	24,263,013				89,446			16,672,220		
Florence										
Number of Taxpayers	135				4	5	14	68		
Gross Tax	4,802,362				9,311	80,913	368,786	2,634,909		
Gross Sales	73,120,180				133,008	1,155,906	5,289,040	41,921,425		
Flowood										
Number of Taxpayers	864		5		76	38	60	389	5	
Gross Tax	60,716,731		31,299		789,582	1,840,275	2,958,607	41,072,099	142,898	1,162,06
Gross Sales	894,931,865		447,134		11,292,988	26,301,981	49,161,522	605,873,425	2,041,398	16,600,94
Forest										
Number of Taxpayers	277				10	7	18	164		
Gross Tax	12,140,276				92,154		467,657	8,777,027		
Gross Sales	187,960,097				1,317,518		10,700,698	135,194,668		
French Camp	101,000,001				1,011,010	1,010,000		100,101,000		
Number of Taxpayers										
Gross Tax										
Gross Sales										
Friars Point										
	45							-		
Number of Taxpayers	15							7		
Gross Tax	131,354							60,371		
Gross Sales	1,900,294							862,447		
Fulton										
Number of Taxpayers	202				14		13	103		
Gross Tax	7,829,865				101,296		92,175	5,752,388		
Gross Sales	118,776,355				1,447,374	431,670	2,056,329	86,943,286		
Gattman										
Number of Taxpayers										
Gross Tax										
Gross Sales										
Gautier										
Number of Taxpayers	311				21	12	20	157		
Gross Tax	11,229,858				448,589		116,763	7,665,232		
Gross Sales	167,817,984				6,408,418	2,746,986	1,697,426	116,681,186		
Georgetown										
Number of Taxpayers	11							6		
Gross Tax	223,581							188,582		
Gross Sales	3,202,885							2,694,032		
Glen										
Number of Taxpayers	10							6		
Gross Tax	129,771							76,922		
Gross Sales	1,861,844							1,105,006		
Glendora										
Number of Taxpayers	9							7		
Gross Tax	28,583							6,064		
Gross Sales	410,011							86,636		
Gloster										
Number of Taxpayers	37							20		
Gross Tax	758,702							556,834		
Gross Sales	10,951,597							8,038,832		
Golden	.0,001,001							0,000,002		
Number of Taxpayers	23							12		
Number of Taxpayers	23				1			12		
Gross Tax	336,344							233,330		

R	eal Estate,	Professional,	Management of	Administrative Support,		Health Care &	Arts,				
	Rental &	Scientific, &	Companies &	Waste Management,	Educational	Social		Accommodations	Other	Public	
Insurance	Leasing	Technical Services	Enterprises	& Remediation Services	Services	Assistance	& Recreation	& Food Services	Services	Administration	
											Fayette
								13	(Number of Taxpayers
								55,847	5,982		Gross Tax
								797,820	85,454	1	Gross Sales
											Flora
								12	4		Number of Taxpayers
								171,028	75,560		Gross Tax
								2,443,253	1,079,430)	Gross Sales
											Florenc
	4							15	10		Number of Taxpayers
	200,517							778,874	230,29		Gross Tax
	2,864,533							11,126,766	3,359,068	5	Gross Sales
	10	07						100	-		Flowoo
	16			21		30			5		Number of Taxpayers
	113,612			1,008,419					1,798,643		Gross Tax
	1,623,516	2,234,232		14,501,967	0	504,260	103,448	119,398,007	25,694,900	j -	Gross Sales
	_										Fore
	5							37	23		Number of Taxpayers
	103,445							1,494,196	352,85		Gross Tax
	1,477,792							21,345,661	5,042,230)	Gross Sales
											French Cam
											Number of Taxpayers
											Gross Tax
											Gross Sales
											Friars Poi
								4			Number of Taxpayers
								690			Gross Tax
								9,853			Gross Sales
											Fulto
								30	18		Number of Taxpayers
								1,058,842	149,33		Gross Tax
								15,126,311	2,135,35	1	Gross Sales
											Gattma
											Number of Taxpayers
											Gross Tax
											Gross Sales
	47						-	40	0		Gautie
	17			6			7		2		Number of Taxpayers
	121,498	6,376		49,442			34,473		224,329		Gross Tax
	1,735,688	91,092		706,309	9		492,478	17,840,480	3,204,70)	Gross Sales
											Georgetow
											Number of Taxpayers
											Gross Tax
											Gross Sales
											Gle
											Number of Taxpayers
											Gross Tax
											Gross Sales
											Glendo
											Number of Taxpayers
											Gross Tax
											Gross Sales
											Glost
								9			Number of Taxpayers
								20,171			Gross Tax
								288,152			Gross Sales
											Golde
											Number of Taxpayers
											Gross Tax
											Gross Sales

	Total for County	Agriculture, Forestry, Fishing, and Hunting	Mining, Quarrying, Oil & Gas Extraction	Utilities	Construction	Manufacturing V	Vholesale Trade	Retail Trade	Transportation & Warehousing	Information
Goodman										
Number of Taxpayers	20							12		
Gross Tax	212,417							102,943		
Gross Sales	3,044,590							1,470,618		
Greenville										
Number of Taxpayers	1,029				38	37	91	529	6	
Gross Tax	33,799,195				372,985	489,172	775,599	22,808,176	239,335	2,167,69
Gross Sales	501,075,930				5,328,355	8,096,391	12,280,372	339,147,251	3,419,074	30,967,04
Greenwood										
Number of Taxpayers	650				27	24	42	357	4	
Gross Tax	25,246,630				164,441	331,146	3,093,615	15,700,665	152,290	
Gross Sales	408,790,880				2,349,160	7,498,107	65,773,085	246,857,293		
Grenada										
Number of Taxpayers	529				23	19	33	273		
Gross Tax	23,857,603				166,736	141,576	786,264	16,818,532		
Gross Sales	372,513,799				2,381,938	2,745,039	17,969,442	263,681,426		
Gulfport	0.2,010,100				2,001,000	2,. 40,000	,000,442	200,001,420		
Number of Taxpayers	2,150				181	100	142	1,013	23	1
Gross Tax	2,150				1,606,192	2,099,196	2,518,156	73,266,356		4,930,21
Gross Sales	1,662,676,580				22,945,975	30,017,751	38,687,263	1,111,165,690		70,431,79
Gunnison	1,002,070,580				22,943,975	30,017,731	30,007,203	1,111,105,090	4,147,011	70,431,79
	10							5		
Number of Taxpayers										
Gross Tax	51,405							26,359		
Gross Sales	739,029							376,560		
Guntown										
Number of Taxpayers	45							28		
Gross Tax	935,638							652,566		
Gross Sales	13,607,175							9,370,326		
Hatley										
Number of Taxpayers	4									
Gross Tax	22,863									
Gross Sales	327,850									
Hattiesburg										
Number of Taxpayers	1,993				80	78	119	1,017		1
Gross Tax	122,614,522				590,951	1,402,301	6,394,621	82,012,348	20,658	4,466,32
Gross Sales	1,851,766,362				8,444,506	20,401,368	109,653,649	1,240,306,837	295,119	63,804,69
Hazlehurst										
Number of Taxpayers	163				4		10	89		
Gross Tax	7,010,285				124,294		221,206	5,040,277		
Gross Sales	100,722,987				1,775,622		3,187,511	72,390,124		
Heidelberg										
Number of Taxpayers	45						7	28		
Gross Tax	1,478,540						272,464	583,363		
Gross Sales	21,220,121						3,892,341	8,361,520		
Hernando										
Number of Taxpayers	443			4	43	22	43	199		
Gross Tax	16,100,933			346,223	586,624	169,615	743,565	10,776,850		
Gross Sales	236,742,133			5,464,856	8,380,337	2,423,270	16,486,264	154,300,882		
Hickory								15		
Hickory Number of Taxpayers	21									
	21 351,158							237,625		
Number of Taxpayers								237,625 4,017,987		
Number of Taxpayers Gross Tax	351,158									
Number of Taxpayers Gross Tax Gross Sales Hickory Flat	351,158 5,871,930							4,017,987		
Number of Taxpayers Gross Tax Gross Sales Hickory Flat Number of Taxpayers	351,158 5,871,930 16							4,017,987 8		
Number of Taxpayers Gross Tax Gross Sales Hickory Flat Number of Taxpayers Gross Tax	351,158 5,871,930 16 290,073							4,017,987 8 223,282		
Number of Taxpayers Gross Tax Gross Sales Hickory Flat Number of Taxpayers Gross Tax Gross Sales	351,158 5,871,930 16							4,017,987 8		
Number of Taxpayers Gross Tax Gross Sales Hickory Flat Number of Taxpayers Gross Tax Gross Sales Hinds Jr. College	351,158 5,871,930 16 290,073 4,237,349							4,017,987 8 223,282		
Number of Taxpayers Gross Tax Gross Sales Hickory Flat Number of Taxpayers Gross Tax Gross Sales	351,158 5,871,930 16 290,073							4,017,987 8 223,282		

						Arts,	Health Care &		Administrative Support,		Professional,	Real Estate,	
		Public		Other	Accommodations		Social	Educational		Companies &	Scientific, &	Rental &	Finance &
Goodr		Administration	A	Services	& Food Services	& Recreation	Assistance	Services	& Remediation Services	Enterprises	Technical Services	Leasing	Insurance
nber of Taxpayers	Nu				5								
ss Tax					15,584								
ss Sales					222,627								
Green													
nber of Taxpayers	Nu		91		154	34	7		12		8	13	
ss Tax			890	1,261,8		100,655	0		229,613		18,972	287,326	
ss Sales	Gr		666	18,964,6	56,553,192	1,437,924	0		3,280,185		271,033	4,155,230	
Greenw													
nber of Taxpayers	Nu		52		93	17			8		5	9	
ss Tax	Gr		169	883,1	2,645,795	20,101			38,252		31,331	418,610	
ss Sales	Gr		695	12,648,6	37,797,070	287,151			546,461		447,582	6,357,763	
Gren													
nber of Taxpayers	Nu		55		86	9	8		4			6	4
ss Tax	Gr		821	899,8	2,857,319	18,328	0		194,155			533,813	1,548
ss Sales	Gr		475	12,944,4	40,818,850	261,822	0		2,773,643			7,625,897	22,112
Gulf													
nber of Taxpayers			171	1	305	31	30	4	38		27	60	4
		21,620		4,175,6		208,986	35,764	0	808,766		135,934	2,802,742	1,120
	Gr	308,852	502	59,707,5	222,510,445	2,985,518	510,920	0	11,553,806		1,941,921	42,611,888	15,999
Gunni													
nber of Taxpayers													
ss Tax													
ss Sales	Gr												
Gunto nber of Taxpayers	NU				6								
iss Tax					92,706								
ss Sales					1,324,368								
Ha	01				1,324,300								
nber of Taxpayers	Nu												
ss Tax													
ss Sales													
Hattiesb													
nber of Taxpayers	Nu		113	1	385	28	28	12	32		27	31	10
ss Tax	Gr		099	3,483,0	17,738,536	226,503	0	0	614,428		352,532	1,839,865	29,331
ss Sales	Gr		396	49,802,3	253,407,663	3,235,751	0	0	8,783,773		5,036,166	31,441,376	419,010
Hazleh													
nber of Taxpayers	Nu		15		36								
ss Tax	Gr		493	172,4	827,148								
ss Sales	Gr		190	2,464,1	11,816,394								
Heidelb													
nber of Taxpayers													
ss Tax													
ss Sales	Gr												
Herna			07				-				10		
nber of Taxpayers			27			11	5		6		12		
ss Tax ss Sales				273,8 3,912,2		1,681	0		21,443		20,990 299,853		
	Gi		222	3,912,2	31,229,202	24,009	0		306,331		299,653		
Hick nber of Taxpayers	N												
iss Tax													
ss Tax													
Hickory													
nber of Taxpayers	Nu				4								
ss Tax					342								
ss Sales					4,887								
Hinds Jr. Coll					.,								
nber of Taxpayers	Nu												
ss Tax													
	Gr												

		Agriculture,	Mining,							
	Total for	Forestry, Fishing,	Quarrying,	Utilities	Construction	Manufacturing	Wholesale Trade	Retail Trade	Transportation &	Information
	County	and Hunting	Oil & Gas Extraction	Otinties	Construction	manuracturing	Wholesale Trade	Retail Trade	Warehousing	information
Hollandale	oounty	and naming							Tharonouoling	
Number of Taxpayers	49						4	18		
Gross Tax	866,463						73	571,785		
Gross Sales	13,391,559						1,040	8,441,220		
Holly Springs										
Number of Taxpayers	249				12	9	10	147		
Gross Tax	6,470,699				133,533		44,789	4,618,638		
Gross Sales	92,995,146				1,907,611			66,449,699		
Horn Lake	- , , -							, -,		
Number of Taxpayers	446				28	15	57	201		
Gross Tax	21,524,211				267,562		837,691	13,337,883		
Gross Sales	309,833,337				3,875,610		12,588,783	191,318,614		
Houlka	,					-,,				
Number of Taxpayers	24							15		
Gross Tax	557,098							431,553		
Gross Sales	8,615,258							6,815,797		
	0,010,200							0,013,797		
Houston	177					5	10	100		
Number of Taxpayers	177				6					
Gross Tax	5,469,496				36,755					
Gross Sales	83,538,655				525,069	345,299	2,787,559	62,278,044		
Indianola					_					
Number of Taxpayers	252				7					
Gross Tax	9,041,808				41,477					
Gross Sales	144,782,480				592,526	2,449,638	14,439,007	92,954,593		
Inverness										
Number of Taxpayers	31							11		
Gross Tax	339,971							94,639		
Gross Sales	5,394,171							1,587,753		
Isola										
Number of Taxpayers	15							6		
Gross Tax	167,386							59,134		
Gross Sales	2,842,276							1,027,133		
Itta Bena										
Number of Taxpayers	50							29		
Gross Tax	697,922							473,135		
Gross Sales	10,095,134							6,848,067		
luka										
Number of Taxpayers	160				5		12	89		4
Gross Tax	3,990,475				20,360		142,537	2,680,252		234,442
Gross Sales	59,489,408				290,863		4,269,673	38,305,858		3,349,175
Jackson										
Number of Taxpayers	5,160	4	19		247	159	901	2,258	20	30
Gross Tax	181,074,618	0	408,823		3,006,443	2,184,722	10,944,797	112,319,157	8,173	9,853,789
Gross Sales	2,802,435,689	0	5,902,906		43,056,662	31,493,187	177,127,028	1,791,580,564	116,756	140,768,412
Jonestown										
Number of Taxpayers	16							10		
Gross Tax	125,327							61,213		
Gross Sales	1,815,898							876,955		
Jumpertown										
Number of Taxpayers										
Gross Tax										
Gross Sales										
Kilmichael										
Number of Taxpayers	16							13		
Gross Tax	336,514							271,286		
Gross Sales	4,816,976							3,875,518		
Kosciusko										
Number of Taxpayers	277				12	15	12	165		
Gross Tax	10,767,639				111,501					
· ·	159,131,099				1,592,876					

Sales and	Tax by	Industry	Group	and City
-----------	--------	----------	-------	----------

					Arts,	Health Care &		Administrative Support,	Management of	Professional,	Real Estate,	
	Public		Other	Accommodations			Educational		Companies &	Scientific, &	Rental &	Finance &
Holland	Administration	A	Services	& Food Services	& Recreation	Assistance	Services	& Remediation Services	Enterprises	Technical Services	Leasing	Insurance
Number of Taxpayers		7		12								
Gross Tax			36,9	51,898								
Gross Sales			971,0	741,406								
Holly Spri		011	071,0	741,400								
Number of Taxpayers		19		38	4	4						
Gross Tax			60,7	917,995	362	1,998						
Gross Sales			867,5	13,114,220	5,174	28,547						
Horn La			,-	,	-,							
Number of Taxpayers		47		72				6			8	
Gross Tax			887,1	4,144,007				45,848			182,757	
Gross Sales			12,672,9	59,310,301				654,965			2,610,815	
Hou												
Number of Taxpayers												
Gross Tax												
Gross Sales												
Hous												
Number of Taxpayers		14		25								
Gross Tax		005	141,0	591,970								
Gross Sales			2,031,8	8,456,712								
Indian												
Number of Taxpayers		20	:	43	7							
Gross Tax		407	184,4	992,768	28,485							
Gross Sales		847	2,788,8	14,182,399	406,922							
Invern												
Number of Taxpayers		8		4								
Gross Tax		854	17,8	33,235								
Gross Sales		055	255,0	474,789								
Is												
Number of Taxpayers												
Gross Tax												
Gross Sales												
Itta Be												
Number of Taxpayers		5		7								
Gross Tax		941	22,9	23,171								
Gross Sales		325	333,3	331,011								
li												
Number of Taxpayers		9		27								
Gross Tax		603	16,6	707,818								
Gross Sales		831	239,8	10,111,682								
Jack												
Number of Taxpayers	14	416	4	671	113	41	29	73		93	58	11
Gross Tax	658,236	188	7,547,1	23,559,457	364,211	41,813	0	1,513,777		725,122	1,808,154	278,611
Gross Sales	9,420,674	814	108,368,8	336,565,636	5,204,294	597,329	0	21,641,576		10,363,137	26,557,342	3,980,152
Jonesto												
Number of Taxpayers												
Gross Tax												
Gross Sales												
Jumperto												
Number of Taxpayers												
Gross Tax												
Gross Sales												
Kilmich												
Number of Taxpayers												
Gross Tax												
Gross Sales												
Kosciu												
Number of Taxpayers		20	:	40								
Gross Tax		292	405,2	1,139,777								
Gross Sales		686	5,866,6	16,282,532								

	Total for County	Forestry, Fishing, and Hunting	Quarrying, Oil & Gas Extraction	Utilities	Construction	Manufacturing \	Wholesale Trade	Retail Trade	Transportation & Warehousing	Information
Kossuth	oounty	unonung	on a out Exclusion						Hardhouddhig	
Number of Taxpayers	10							6		
Gross Tax	200,257							156,993		
Gross Sales	2,866,100							2,242,756		
Lake										
Number of Taxpayers	17							6		
Gross Tax	406,344							280,724		
Gross Sales	5,806,394							4,010,343		
.ambert	-,,							.,,		
Number of Taxpayers	23							11		
Gross Tax	157,384							73,192		
Gross Sales	2,258,957							1,045,595		
.aurel	2,200,007							1,040,000		
	856		18		32	39	65	455	5	
Number of Taxpayers Gross Tax					846,164		65 5 001 451			1 000 4
	53,068,322		1,607,188			2,016,021	5,991,451	31,006,489	9,005	1,802,4
Gross Sales	804,068,109		22,959,829		12,088,062	37,193,462	89,497,799	476,280,738	128,637	25,749,3
eakesville	.									
Number of Taxpayers	54							33		
Gross Tax	1,563,170							1,139,575		
Gross Sales	22,370,560							16,311,015		
Learned										
Number of Taxpayers										
Gross Tax										
Gross Sales										
eland										
Number of Taxpayers	132				6		10	63		
Gross Tax	2,608,072				9,133		299,489	1,430,698		
Gross Sales	44,671,408				130,471		8,743,942	23,227,100		
Lena										
Number of Taxpayers	4									
Gross Tax	117,072									
Gross Sales	1,673,236									
_exington										
Number of Taxpayers	95						5	56		
Gross Tax	2,303,185						146,086	1,729,763		
Gross Sales	36,636,878						5,627,295	24,778,711		
_iberty										
Number of Taxpayers	50							33		
Gross Tax	1,276,134							899,252		
Gross Sales	18,690,448							12,928,972		
_ong Beach										
Number of Taxpayers	328				39	14	23	137		
Gross Tax	7,400,948				262,630	50,278	166,665	3,476,720		
Gross Sales	107,244,879				3,751,859	718,255	2,393,217	51,095,112		
_ouin										
Number of Taxpayers	10							7		
Gross Tax	124,424							74,412		
Gross Sales	1,778,465							1,063,022		
Louise	,,							,,		
Number of Taxpayers	11									
Gross Tax	80,544									
Gross Sales	1,154,744									
Louisville	1,104,744									
					40		10	400		
Number of Taxpayers	244				16	14	16	129		
Gross Tax	10,947,414				140,158	142,430	312,301	7,993,304		
Gross Sales	169,504,467				2,002,255	2,103,715	5,097,851	126,520,146		
ucedale										
Number of Taxpayers	196				4	6	9	112		
Gross Tax	12,080,630				57,086	29,150	892,243	8,695,245		

	Public	Other	dations	\ccommodet	Arts, Entertainment,	Health Care & Social	, Educational	f Administrative Support, Waste Management,	Management of Companies &	Professional, Scientific, &	Real Estate, Rental &	Finance &
	Administration				& Recreation	Assistance		& Remediation Services		Technical Services	Leasing	Insurance &
	Auministration	ervices /	IVICES	& FOOU Serv	& Recleation	Assistance	s Services	a Remediation Services	Enterprises	Technical Services	Leasing	insulance
Number of Taxpa												
Gross Tax												
Gross Sales												
01000 00100												
Number of Taxpa		5										
Gross Tax												
		21,468										
Gross Sales		306,685										
N			_									
Number of Taxpa			7									
Gross Tax			2,548									
Gross Sales			36,395	36								
Number of Taxpa		56	122		5	10		9			14	
Gross Tax		2,310,771	185,479	5,185	63,240	C	3	191,183			642,227	
Gross Sales		33,106,361	043,541	74,043	903,429	C	4	2,733,194	5	105,303	9,174,676	
Lea												
Number of Taxpa		6	4									
Gross Tax		68,014	82,624	82								
Gross Sales		971,623	180,347	1,180								
Number of Taxpa												
Gross Tax												
Gross Sales												
Number of Taxpa		13	23		10							
Gross Tax		118,644	277,249	277	4,632							
Gross Sales		1,805,763	960,695		66,173							
Number of Taxpag												
Gross Tax												
Gross Sales												
L												
Number of Taxpa		7	15									
Gross Tax		32,029	177,126	177								
Gross Sales		457,556	530,373									
Gloss Gales		457,550	550,575	2,000								
Number of Tayna		4	4									
Number of Taxpay				100								
Gross Tax		7,670	108,070									
Gross Sales		109,578	543,854	1,543								
Lon							_					
Number of Taxpa		23	51		11			8			10	
Gross Tax		286,801	548,184		706			203,201			211,305	
Gross Sales		4,097,158	116,919	22,116	10,090		6	2,902,876	+	29,074	3,018,648	
Number of Taxpa												
Gross Tax												
Gross Sales												
Number of Taxpa												
Gross Tax												
Gross Sales												
L												
Number of Taxpa		24	30								5	
Gross Tax		503,499	135,003	1,135							53,195	
Gross Sales		7,266,218	214,324								762,740	
L				-,								
Number of Taxpa		14	34								7	
Gross Tax		240,652	194,444	1 10/							, 113,963	
Gross Sales		3,437,881	063,485								1,628,039	

	Total for County	Agriculture, Forestry, Fishing, and Hunting	Mining, Quarrying, Oil & Gas Extraction	Utilities	Construction	Manufacturing	Wholesale Trade	Retail Trade	Transportation & Warehousing	Information
Lula	ooung								Training	
Number of Taxpayers	8									
Gross Tax	38,034									
Gross Sales	550,267									
Lumberton										
Number of Taxpayers	46					4		25		
Gross Tax	916,441					1,835		605,610		
Gross Sales	13,160,130					26,211		8,708,762		
Lyon										
Number of Taxpayers	11							5		
Gross Tax	147,808							84,954		
Gross Sales	2,120,718							1,213,634		
Maben										
Number of Taxpayers	26							16		
Gross Tax	461,851							346,770		
Gross Sales	6,712,635							5,010,989		
Macon	5,. 12,000							0,010,000		
Number of Taxpayers	119					6		72		
Gross Tax	3,102,337					25,460		2,199,201		
Gross Sales	45,333,412					25,460 442,179		31,617,525		
	40,000,412					442,179		51,017,020	·	
Madison	740				73					
Number of Taxpayers	719						76	344		0 445 00
Gross Tax	33,962,402				426,605		212,163	24,538,666		2,415,833
Gross Sales	486,065,511				6,094,359	2,165,798	3,369,961	350,554,412		34,511,896
Magee										
Number of Taxpayers	242				6		12	134		
Gross Tax	11,288,552				51,128		647,544	7,634,368		
Gross Sales	165,744,293				730,394	195,017	12,098,824	109,902,529		
Magnolia										
Number of Taxpayers	79							45		
Gross Tax	2,009,605							1,026,908		
Gross Sales	35,660,609							14,695,066		
Mantachie										
Number of Taxpayers	48							26		
Gross Tax	1,276,205							960,027		
Gross Sales	18,524,718							13,722,423		
Mantee										
Number of Taxpayers	7							5		
Gross Tax	160,343							26,529		
Gross Sales	2,363,627							393,091		
Marietta										
Number of Taxpayers	9							7		
Gross Tax	254,190							178,328		
Gross Sales	3,671,923							2,547,543		
Marion										
Number of Taxpayers	55							32		
Gross Tax	1,109,515							705,880		
Gross Sales	16,946,839							11,119,574		
Marks										
Number of Taxpayers	81							52		
Gross Tax	1,230,675							879,945		
Gross Sales	17,981,294							12,927,327		
Mathiston	,.0,,204							,527,627		
Number of Taxpayers	30							16		
Gross Tax								617,228		
	961,192 13 815 421									
Gross Sales	13,815,421							8,817,538		
Mayersville										
Number of Taxpayers										
Gross Tax										
Gross Sales										

						Arts,	Health Care &		Administrative Support,	Management of	Professional,	Real Estate,	
		Public		Other	Accommodations		Social		Waste Management,	Companies &	Scientific, &	Rental &	Finance &
		Administration	5 <i>1</i>	Services	& Food Services	& Recreation	Assistance	Services	& Remediation Services	Enterprises	Technical Services	Leasing	Insurance
Lu	Number of Ta												
алраусто	Gross Tax												
	Gross Sales												
Lumberto													
axpayers	Number of Ta				10								
	Gross Tax				71,153								
	Gross Sales				1,016,468								
Lyo													
axpayers	Number of Ta												
	Gross Tax												
	Gross Sales												
Mabe													
axpayers	Number of Ta												
	Gross Tax												
	Gross Sales												
Масс													
	Number of Ta		9		19								
	Gross Tax			152,4	348,188								
	Gross Sales			2,231,	4,974,109								
Madiso	01000 00100		,001	2,201,	4,014,100								
	Number of Ta		29		78	13	9	5	19		28	6	
ахрауеть				040									
	Gross Tax			210,	4,670,716	89,754	4,339	0	157,075		335,123	58,125	
	Gross Sales		,386	3,001,3	66,723,735	1,282,198	61,991	0	2,243,922		4,787,478	830,359	
Mage													
axpayers	Number of Ta		19		43				4			7	
	Gross Tax),117	170,	1,723,090				18,872			185,506	
	Gross Sales		2,771	2,432,	24,615,576				269,596			2,650,091	
Magnoli													
axpayers	Number of Ta		6		16								
	Gross Tax		5,750	15,	239,237								
	Gross Sales		3,546	228,	3,417,666								
Mantach													
axpayers	Number of Ta				10								
	Gross Tax				132,437								
	Gross Sales				1,891,962								
Mante													
axpayers	Number of Ta												
	Gross Tax												
	Gross Sales												
Mariet	01000 00100												
	Number of T												
axpayers	Number of Ta												
	Gross Tax												
	Gross Sales												
Mario													
axpayers	Number of Ta		6		6								
	Gross Tax		8,991		58,644								
	Gross Sales		9,871	1,199,	837,778								
Marl													
axpayers	Number of Ta				18								
	Gross Tax				152,621								
	Gross Sales				2,180,295								
Mathisto													
axpayers	Number of Ta				5								
	Gross Tax				70,288								
	Gross Sales				1,004,117								
waversvil													
Mayersvil axpavers	Number of T												
	Number of Ta Gross Tax												

		Agriculture,	Mining,							
	Total for County	Forestry, Fishing, and Hunting	Quarrying, Oil & Gas Extraction	Utilities	Construction	Manufacturing	Wholesale Trade	Retail Trade	Transportation & Warehousing	Information
McComb										
Number of Taxpayers	566				22	13	19	326		
Gross Tax	30,950,028				165,875	72,947	954,266	22,314,746		
Gross Sales	462,186,073				2,369,638	1,042,095	16,279,084	335,550,511		
McCool										
Number of Taxpayers	5									
Gross Tax	79,969									
Gross Sales	1,144,037									
McLain										
Number of Taxpayers	12							10		
Gross Tax	309,297							270,621		
Gross Sales	4,420,536							3,866,011		
Meadville	1, 120,000							0,000,011		
	41							22		
Number of Taxpayers	41							23		
Gross Tax	714,602							470,038		
Gross Sales	10,284,796							6,744,393		
Mendenhall										
Number of Taxpayers	140				6			86		
Gross Tax	3,204,380				13,640			2,417,304		
Gross Sales	49,238,040				194,851			35,891,112		
Meridian										
Number of Taxpayers	1,491			4	69	54	99	747	5	1:
Gross Tax	81,861,445			2,255,815	728,396	985,084	6,021,966	53,065,632	101,491	2,326,398
Gross Sales	1,237,074,610			33,377,641	10,427,166	14,113,875	96,724,321	805,537,089	1,449,868	33,234,25
Merigold										
Number of Taxpayers	15							8		
Gross Tax	406,282							284,416		
Gross Sales	5,828,332							4,063,085		
Metcalfe	0,020,002							4,000,000		
	0							-		
Number of Taxpayers	9							5		
Gross Tax	70,489							31,014		
Gross Sales	1,017,494							443,058		
Mississippi Gulf Coast CC										
Number of Taxpayers										
Gross Tax										
Gross Sales										
Mississippi State University										
Number of Taxpayers	21									
Gross Tax	2,458,294									
Gross Sales	35,118,489									
MS Valley State Univ.										
Number of Taxpayers										
Gross Tax										
Gross Sales										
Mize										
	25							40		
Number of Taxpayers								10		
Gross Tax	945,574							264,812		
Gross Sales	13,646,177							3,903,586		
Monticello										
Number of Taxpayers	106					4		55		
Gross Tax	2,441,290					9,057		1,643,105		
Gross Sales	35,201,651					225,849		23,610,967		
Montrose										
Number of Taxpayers										
Gross Tax										
Gross Sales										
Moorhead										
	32						5	14		
Number of Taxnavers							5	17		
Number of Taxpayers Gross Tax	515,165						28,209	353,888		

Sales and Tax b	by Industry	Group	and City
-----------------	-------------	-------	----------

	Real Estate,	Professional,		Administrative Support,		Health Care &	Arts,				
Finance &	Rental &	Scientific, &	Companies &		Educational	Social		Accommodations	Other	Public	
nsurance	Leasing	Technical Services	Enterprises	& Remediation Services	Services	Assistance	& Recreation	& Food Services	Services	Administration	
											McCo
	13			8		6			4		Number of Taxpayers
	323,007			130,300		C			754,50		Gross Tax
	4,614,384	391,875		1,862,668		C	232,524	4 64,526,050	10,796,10	7	Gross Sales
											McC
											Number of Taxpayers
											Gross Tax
											Gross Sales
											Mc
											Number of Taxpayers Gross Tax
											Gross Sales
											Mead
								6			Number of Taxpayers
								22,576			Gross Tax
								322,517			Gross Sales
								322,317			Mender
								24	1:	2	Number of Taxpayers
								233,879	88,15		Gross Tax
								3,341,123	1,259,36		Gross Sales
								0,011,120	1,200,00	-	Meri
9	24	20		21	8	23	30	245	11	8	Number of Taxpayers
8	1,310,476			479,901					2,827,69		Gross Tax
119	26,957,419			6,855,732					40,417,40		Gross Sales
		,,							., , .		Meri
											Number of Taxpayers
											Gross Tax
											Gross Sales
											Mete
											Number of Taxpayers
											Gross Tax
											Gross Sales
											Mississippi Gulf Coas
											Number of Taxpayers
											Gross Tax
											Gross Sales
											Mississippi State Unive
					13						Number of Taxpayers
					1,180						Gross Tax
					16,858						Gross Sales
											MS Valley State I
											Number of Taxpayers
											Gross Tax
											Gross Sales
											Number of Taxpayers
											Gross Tax
											Gross Sales
											Mont
								18	1	2	Number of Taxpayers
								353,922	50,21	4	Gross Tax
								5,056,024	717,34	5	Gross Sales
											Mon
											Number of Taxpayers
											Gross Tax
											Gross Sales
											Moort
								9			Number of Taxpayers
								45,725			Gross Tax
								653,216			Gross Sales

	Total for	Agriculture, Forestry, Fishing,	Mining, Quarrying,	Utilities	Construction	Manufacturing	Wholesale Trade	Retail Trade	Transportation &	Information
	County	and Hunting	Oil & Gas Extraction						Warehousing	
Morgan City										
Number of Taxpayers										
Gross Tax										
Gross Sales										
Morton										
Number of Taxpayers	130				8			72		
Gross Tax	2,518,647				26,797			1,656,339		
Gross Sales	38,619,736				382,821	2,792,949		24,703,946	3	
Moss Point										
Number of Taxpayers	337				24			156		
Gross Tax	9,984,874				177,450					
Gross Sales	153,084,817				2,535,002	773,462	12,614,334	81,284,823	3	
Mound Bayou										
Number of Taxpayers	22							12	2	
Gross Tax	238,717							104,150)	
Gross Sales	3,451,137							1,496,147	7	
Mt. Olive										
Number of Taxpayers	32						4	17	7	
Gross Tax	519,423						15,748	338,684	Ļ	
Gross Sales	7,617,052						224,977	4,998,208	3	
Myrtle										
Number of Taxpayers	13							٤	3	
Gross Tax	278,292							175,673	3	
Gross Sales	4,064,860							2,538,844	Ļ	
Natchez										
Number of Taxpayers	828		30		28	30	40	366	6	
Gross Tax	31,211,714		384,829		410,803	395,198	1,698,877	19,810,710)	1,428,0
Gross Sales	465,849,206		5,497,553		5,868,620	5,648,406	25,324,269	296,288,757	,	20,400,8
Nettleton										
Number of Taxpayers	79					7		45	5	
Gross Tax	1,750,143					22,761		1,078,543	3	
Gross Sales	28,307,198					325,156		15,414,115		
New Albany										
Number of Taxpayers	387				16	16	14	215	5	
Gross Tax	16,846,390				258,647		786,767	11,705,422		
Gross Sales	250,191,276				3,694,957		11,742,685	174,073,479		
New Augusta	200,101,210				0,001,001	2,000,000	1,,, 12,000			
Number of Taxpayers	18							13	3	
Gross Tax	684,218							520,152		
Gross Sales	10,090,911							7,742,031		
New Hebron	10,000,011							1,142,001		
Number of Taxpayers	22							15		
Gross Tax	498,742							390,823		
Gross Sales	7,136,913							5,583,189		
	7,130,913							5,565,168	9	
Newton	140					0	_	77	-	
Number of Taxpayers	140				6		5			
Gross Tax	5,201,565				15,967		3,544	3,863,519		
Gross Sales	76,109,061				228,093	414,161	77,828	56,454,331		
No. Carrollton									-	
Number of Taxpayers	23							15		
Gross Tax	220,561							152,689		
Gross Sales	3,159,903							2,181,267	7	
Noxapater										
Number of Taxpayers	22							14	1	
Gross Tax	475,487							388,182	2	
Gross Sales	7,381,225							5,545,457	,	
Oakland										
Number of Taxpayers	23							11		
Gross Tax	393,120							280,322	2	
Gross Sales	5,656,973							4,022,531		

	Public			Accommodations		Health Care & Social	Educational		Companies &	Professional, Scientific, &	Real Estate, Rental &	Finance &
	Administration	ices /	Serv	& Food Services	& Recreation	Assistance	Services	& Remediation Services	Enterprises	Technical Services	Leasing	Insurance
Morgan												
Number of Taxpayers												
Gross Tax												
Gross Sales												
M												
Number of Taxpayers	1	18		16								
Gross Tax		25,534		331,114								
Gross Sales	1	364,769		4,730,196								
Moss												
Number of Taxpayers		27		63	9					6	5	
Gross Tax	1	284,150		1,933,388	10,989					211,273	99,709	
Gross Sales	1	059,279	4,	27,619,828	156,988					3,018,190	1,424,420	
Mound B												
Number of Taxpayers												
Gross Tax												
Gross Sales												
Mt.												
Number of Taxpayers				6								
Gross Tax				40,083								
Gross Sales				572,618								
N												
Number of Taxpayers												
Gross Tax												
Gross Sales												
Nat												
Number of Taxpayers		58		182	26	11		15		10	15	
Gross Tax	4	624,663		4,903,906	60,929	3,867		110,698		51,213	475,120	
Gross Sales		142,224	9,	70,224,689	870,413	55,237		1,581,404		731,620	10,912,091	
Nett												
Number of Taxpayers		8		12								
Gross Tax	1	78,119		211,960								
Gross Sales		117,322		3,027,995								
New Al				-,,								
Number of Taxpayers	1	30		55	5	6				8	10	5
Gross Tax		429,090		2,379,847	7,173	0					115,428	14,334
Gross Sales		129,857		33,997,821	102,474	0					1,732,450	204,768
		129,007	0,	33,397,021	102,474	0				227,301	1,752,450	204,700
New Aug												
Number of Taxpayers												
Gross Tax												
Gross Sales												
New He												
Number of Taxpayers				4								
Gross Tax				31,859								
Gross Sales				455,126								
Ne												
Number of Taxpayers		18		16				4				
Gross Tax	;	169,226		692,709				1,951				
Gross Sales	i	420,106	2,	9,895,846				27,864				
No. Carro												
Number of Taxpayers												
Gross Tax												
Gross Sales												
Noxa												
Number of Taxpayers				4								
Gross Tax				364								
Gross Sales				5,198								
Oal												
Number of Taxpayers				4								
Gross Tax				38,499								
Gross Sales				549,985								

Ocean SpringsNumber of Taxpayers712Gross Tax25,761,211Gross Sales373,003,730OkolonaNumber of Taxpayers82Gross Tax1,485,129Gross Sales21,656,146Olive Branch937Number of Taxpayers937Gross Tax51,121,556Gross Tax314,840Gross Tax314,840Gross Tax314,840Gross Tax314,840Gross Tax314,840Gross Tax43,932,423Gross Tax43,932,423Gross Tax37,892Gross Tax37,892Gross Tax37,892Gross Tax37,892Gross Tax37,892Gross Tax37,892Gross Tax37,892Gross Tax38,386Gross Tax88,386Gross Tax29,581,854Gross Tax29,581,854Gross Tax29,581,854Gross Sales1,266,865PadenNumber of TaxpayersNumber of Taxpayers669Gross Tax29,581,854Gross Tax29,581,854Gross Tax29,581,854Gross Tax29,581,854Gross Tax6,258,109Gross Tax6,258,109Gross Tax6,258,109Gross Tax5,6469,881Gross Tax5,6469,881Gross Tax5,6469,881Gross Sales830,516,945PelahatchieNumber of TaxpayersPelahatchie30,074,0	ng, Quarrying, Oil & Gas Extraction	Utilities	Construction	Manufacturing	Wholesale Trade	Retail Trade	Transportation & Warehousing	Information
Gross Tax25,761,211Gross Sales373,003,730Okolona82Number of Taxpayers82Gross Tax1,485,129Gross Sales21,656,146Olive Branch937Number of Taxpayers937Gross Tax51,121,556Gross Sales758,718,060Osyka314,840Gross Tax314,840Gross Sales4,521,705Oxford833Gross Tax43,932,423Gross Tax43,932,423Gross Tax37,892Gross Tax37,892Gross Tax37,892Gross Tax37,892Gross Tax37,892Gross Tax37,892Gross Tax88,386Gross Sales1,266,865PaceNumber of TaxpayersNumber of Taxpayers10Gross Tax29,581,854Gross Sales1,266,865Pacagoula10Number of Taxpayers669Gross Tax29,581,854Gross Tax29,581,854Gross Tax6,258,109Pass Christian101Number of Taxpayers101Gross Tax6,258,109Gross Tax6,258,109Gross Tax6,258,109Gross Tax6,258,109Gross Tax6,258,109Gross Tax6,258,109Gross Tax6,258,109Gross Tax56,469,881Gross Sales80,30,16,945Peal-Number of TaxpayersGros								
Gross Sales373,003,730Okolona82Number of Taxpayers82Gross Sales21,656,146Olive Branch937Gross Tax51,121,556Gross Sales758,718,060Osyka25Mumber of Taxpayers25Gross Tax314,840Gross Sales4,521,705Oxford833Mumber of Taxpayers833Gross Tax43,932,423Gross Sales647,998,885Pace7Number of Taxpayers7Gross Tax37,692Gross Sales544,983Pachuta10Number of Taxpayers10Gross Sales1,266,865Paden88,386Mumber of Taxpayers669Gross Tax29,581,854Gross Sales1,266,865Paden1Number of Taxpayers669Gross Tax29,581,854Gross Sales443,828,709Pascagoula171Mumber of Taxpayers669Gross Tax6,258,109Gross Tax6,258,109Gross Tax6,258,109Gross Tax6,258,109Gross Sales89,460,113Paulding1Number of Taxpayers900Gross Tax56,469,881Gross Tax56,469,881Gross Sales830,516,945PetalNumber of TaxpayersNumber of Taxpayers55Gross Sales30,074,055PetalNu			33	23	39	317	4	:
OklobnaNumber of Taxpayers82Gross Tax1,485,129Gross Sales21,656,146Olive Branch937Gross Tax51,121,556Gross Sales758,718,060Osyka25Number of Taxpayers25Gross Tax314,840Gross Sales647,998,885Oxford833Mumber of Taxpayers78Number of Taxpayers78Gross Tax37,892Gross Sales647,998,885Pace7Number of Taxpayers7Gross Tax37,892Gross Sales544,983Pachuta10Number of Taxpayers10Gross Tax88,386Gross Sales1,266,865Paden1,266,865Pacagoula669Gross Tax29,581,854Gross Sales443,828,709Pascagoula679Mumber of Taxpayers669Gross Tax29,581,854Gross Tax6,258,109Gross Tax6,258,109Gross Tax6,258,109Gross Tax6,258,109Gross Sales80,460,113PauldingNumber of TaxpayersNumber of Taxpayers900Gross Tax56,469,881Gross Sales830,516,945PetalNumber of TaxpayersMumber of Taxpayers55Gross Tax1,955,804Gross Sales30,074,055PetalNumber of TaxpayersNumber of Ta			287,658	124,160	934,099	16,926,062	79,740	1,744,76
Number of Taxpayers82Gross Tax1,485,129Gross Sales21,656,146Olive Branch937Mumber of Taxpayers937Gross Tax51,121,556Gross Sales758,718,060Osyka25Gross Sales314,840Gross Sales4,521,705Oxford833Gross Tax43,932,423Gross Sales647,998,885Pace7Number of Taxpayers73Gross Tax37,892Gross Sales544,983Pachuta10Number of Taxpayers10Gross Tax88,386Gross Sales1,266,865Paden1Number of Taxpayers669Gross Sales1,266,865Paden1Number of Taxpayers669Gross Tax29,581,854Gross Sales443,828,709Pass Christian71Number of Taxpayers619Gross Tax6,258,109Gross Tax6,258,109Gross Tax6,258,109Gross Sales89,460,113PauldingNumber of TaxpayersNumber of Taxpayers900Gross Sales830,516,945Pelahatchie1Number of Taxpayers55Gross Sales30,074,055PetalNumber of TaxpayersNumber of Taxpayers55Gross Sales30,074,055PetalNumber of TaxpayersNumber of Taxpayers55			4,270,200	1,773,710	13,344,278	246,508,440	1,139,143	24,925,14
Gross Tax1,485,129Gross Sales21,656,146Olive Branch937Mumber of Taxpayers937Gross Tax51,121,556Gross Sales758,718,060Osyka25Mumber of Taxpayers25Gross Sales4,521,705Oxford833Gross Tax43,932,423Gross Sales647,998,885Pace7Number of Taxpayers77Gross Tax37,892Gross Sales544,983Pachuta10Mumber of Taxpayers10Gross Tax88,386Gross Sales1,266,865Paden1Number of Taxpayers669Gross Tax29,581,854Gross Sales443,828,709Pascagoula669Number of Taxpayers669Gross Tax29,581,854Gross Tax29,581,854Gross Tax29,581,854Gross Tax6,258,109Gross Tax6,258,109Gross Tax6,258,109Gross Tax6,268,109Gross Tax56,469,881Gross Tax56,469,881Gross Tax56,469,881Gross Sales830,516,945Pelahatchie1Number of Taxpayers50Gross Tax56,469,881Gross Sales830,516,945Pelahatchie55Pelahatchie55PetalNumber of TaxpayersNumber of Taxpayers55Gross Sales <td< td=""><td></td><td></td><td></td><td></td><td></td><td></td><td></td><td></td></td<>								
Gross Sales21,656,146Olive Branch937Number of Taxpayers937Gross Tax51,121,556Gross Sales758,718,060Osyka25Number of Taxpayers25Gross Tax314,840Gross Sales4,521,705Oxford33Mumber of Taxpayers833Gross Sales647,998,885Pace647,998,885Number of Taxpayers7Gross Tax37,892Gross Sales544,963Pachuta10Number of Taxpayers10Gross Tax88,386Gross Sales1,266,865Paden833Number of Taxpayers669Gross Tax29,581,854Gross Sales1,266,865Paden9Number of Taxpayers669Gross Tax29,581,854Gross Sales1,266,865Pascagoula11Number of Taxpayers669Gross Tax29,581,854Gross Tax6,258,109Pass Christian11Number of Taxpayers171Gross Tax6,258,109Cross Sales89,460,113Paulding11Number of Taxpayers900Gross Tax56,469,881Gross Sales30,074,055Peal1,955,804Gross Sales30,074,055Petal1,955,804Number of Taxpayers55Gross Sales30,074,055Petal14				4		51		
Olive BranchNumber of Taxpayers937Gross Tax51,121,556Gross Tax51,121,556Gross Sales758,718,060OsykaXumber of Taxpayers25Gross Tax314,840Gross Sales4,521,705OxfordXumber of Taxpayers833Gross Tax43,932,423Gross Sales647,998,885Pace7Number of Taxpayers7Gross Tax37,892Gross Tax37,892Gross Tax38,386Gross Tax88,386Gross Sales1,266,865Paden1Number of Taxpayers10Gross Tax29,581,854Gross Sales443,828,709Pascagoula669Gross Tax29,581,854Gross Tax6,258,109Gross Tax6,258,109Pass Christian171Number of Taxpayers617Number of Taxpayers171Gross Tax6,258,109Paulding1Number of Taxpayers900Gross Tax56,469,881Gross Sales830,516,945PearlNumber of TaxpayersMumber of Taxpayers55Gross Sales30,074,055PetalNumber of TaxpayersNumber of Taxpayers55Gross Sales30,074,055PetalNumber of TaxpayersNumber of Taxpayers55Gross Sales30,074,055PetalNumber of TaxpayersNum				3,784		1,110,939)	
Number of Taxpayers937Gross Tax51,121,556Gross Sales758,718,060Osyka25Mumber of Taxpayers25Gross Sales4,521,705Oxford833Gross Sales4,521,705Number of Taxpayers833Gross Tax43,932,423Gross Sales647,998,885Pace7Gross Tax37,892Gross Sales544,983Pachuta10Number of Taxpayers10Gross Tax88,386Gross Sales1,266,865Paden1Number of Taxpayers669Gross Tax29,581,854Gross Sales443,828,709Pascagoula10Number of Taxpayers669Gross Tax29,581,854Gross Sales171Gross Tax6,258,109Gross Tax6,258,109Gross Tax6,258,109Gross Tax6,258,109Gross Tax6,258,109Gross Tax6,258,109Gross Tax6,258,109Gross Tax6,258,109Gross Tax6,469,881Gross Tax56,469,881Gross Sales900Gross Tax56,469,881Gross Sales30,074,055Petal1,955,804Number of Taxpayers55Gross Sales30,074,055Petal1,955,804Number of Taxpayers55Gross Sales30,074,055Petal14				54,055		15,967,333	5	
Gross Tax51,121,556Gross Sales758,718,060Osyka25Number of Taxpayers25Gross Tax314,840Gross Sales4,521,705Oxford833Gross Tax43,932,423Gross Sales647,998,885Pace7Gross Tax37,892Gross Tax37,892Gross Tax37,892Gross Tax83,386Gross Tax88,386Gross Tax88,386Gross Tax88,386Gross Tax88,386Gross Tax88,386Gross Tax88,386Gross Tax88,386Gross Tax29,581,854Gross Sales1266,865Paden1Number of Taxpayers669Gross Tax29,581,854Gross Tax29,581,854Gross Tax6,258,109Gross Tax6,258,109Gross Tax6,258,109Gross Tax6,258,109Gross Tax6,258,109Gross Tax6,258,109Gross Tax6,258,109Gross Tax6,258,109Gross Tax6,258,109Gross Tax6,469,881Gross Tax5,6,469,881Gross Tax56,469,881Gross Sales30,074,055Pelahatchie1Number of Taxpayers55,804Gross Sales30,074,055Petal1Number of Taxpayers314								
Gross Sales758,718,060Osyka25Number of Taxpayers25Gross Sales4,521,705Oxford833Gross Sales647,998,885Pace647,998,885Number of Taxpayers7Gross Sales544,983Pacbuta10Number of Taxpayers10Gross Sales1,266,865Paden1,266,865Number of Taxpayers10Gross Tax88,386Gross Sales1,266,865Paden1,266,865Paden1,266,865Paden609Number of Taxpayers669Gross Tax29,581,854Gross Tax6,258,109Gross Tax6,258,109Gross Sales89,460,113Paudding1Number of Taxpayers171Gross Tax6,258,109Gross Sales89,460,113Paudding1Number of Taxpayers900Gross Tax56,469,881Gross Tax56,469,881Gross Tax56,469,881Gross Tax56,469,881Gross Tax55,804Gross Tax1,955,804Pelahatchie1Number of Taxpayers55Gross Tax1,955,804Gross Tax1,955,804Gross Tax1,955,804Gross Sales30,074,055Petal1Number of Taxpayers55Gross Sales30,074,055Petal1Number o			65	71	116	399	10	
Osyka25Number of Taxpayers25Gross Tax314,840Gross Sales4,521,705Number of Taxpayers833Gross Tax43,932,423Gross Sales647,998,885Pace7Number of Taxpayers7Gross Sales544,983Pachuta10Number of Taxpayers10Gross Sales1,266,865Paden1,266,865Paden1,266,865Pacbuta609Gross Tax83,386Gross Sales1,266,865Paden1,266,865Paden669Number of Taxpayers669Gross Tax29,581,854Gross Sales443,828,709Pascagoula71Number of Taxpayers670Gross Tax6,258,109Gross Tax6,258,109Gross Tax6,258,109Gross Sales89,460,113PauldingNumber of TaxpayersNumber of Taxpayers900Gross Tax56,469,881Gross Tax56,469,881Gross Tax56,469,881Gross Tax55,604Pealhatchie1,955,804Public of Taxpayers55Gross Tax1,955,804Gross Tax1,955,804Gross Tax1,955,804Gross Tax1,955,804Gross Tax1,955,804Gross Tax1,955,804Gross Sales30,074,055PetalNumber of TaxpayersNumber of Tax			998,316	541,053	3,759,118	31,140,972	638,999	2,519,69
Number of Taxpayers25Gross Tax314,840Gross Sales4,521,705Number of Taxpayers833Gross Tax43,932,423Gross Tax647,998,885Pace647,998,885Number of Taxpayers7Gross Sales544,983Pachuta7Number of Taxpayers10Gross Tax88,386Gross Sales1,266,865Paden1Number of Taxpayers10Gross Tax88,386Gross Sales1,266,865Paden5Number of Taxpayers669Gross Tax29,581,854Gross Tax29,581,854Gross Tax6,258,109Gross Tax6,258,109Gross Tax6,258,109Gross Tax6,258,109Gross Tax6,258,109Gross Tax6,258,109Gross Tax6,258,109Gross Tax56,469,881Gross Tax56,469,881Gross Tax56,469,881Gross Tax56,469,881Gross Tax55,604Pealhatchie1,955,804Pealhatchie1,955,804Petalhatchie1,955,804Petalhatchie1,955,804Petalhatchie314			14,261,654	7,729,330	57,370,098	467,935,265	9,132,095	35,995,56
Gross Tax314,840Gross Sales4,521,705Number of Taxpayers833Gross Tax43,932,423Gross Sales647,998,885Pace7Gross Tax37,892Gross Sales544,983Pachuta10Number of Taxpayers10Gross Tax88,386Gross Sales1,266,865Paden1Number of Taxpayers10Gross Sales1,266,865Paden679Number of Taxpayers669Gross Tax29,581,854Gross Sales443,828,709Pascagoula71Gross Tax6,258,109Gross Tax6,258,109Gross Tax6,258,109Gross Tax6,258,109Gross Tax6,258,109Gross Tax6,258,109PauldingNumber of TaxpayersNumber of Taxpayers900Gross Tax56,469,881Gross Tax56,469,881Gross Tax56,469,881Gross Tax55,604Pealhatchie1,955,804Pealhatchie55Petalhatchie55Petal1,955,804Number of Taxpayers55Gross Tax1,955,804Gross Tax1,955,804Gross Tax1,955,804Petalhatchie1,955,804Petalhatchie1,955,804Petalhatchie1,955,804Petalhatchie1,955,804Petalhatchie1,955,804Petalhatchie<								
Gross Sales4,521,705Oxford833Number of Taxpayers833Gross Tax43,932,423Gross Sales647,998,885Pace7Gross Tax37,892Gross Sales544,983Pachuta10Number of Taxpayers10Gross Tax88,386Gross Sales1,266,865Paden1Number of Taxpayers609Gross Sales29,581,854Gross Tax29,581,854Gross Sales443,828,709Pascagoula171Gross Tax6,258,109Gross Tax6,258,109Gross Tax6,258,109Gross Tax6,258,109Gross Tax6,258,109Gross Tax6,258,109PauldingNumber of TaxpayersNumber of Taxpayers900Gross Tax56,469,881Gross Tax56,469,881Gross Tax56,469,881Gross Tax56,469,881Gross Tax55,604Pealhatchie1,955,804Number of Taxpayers55Gross Tax1,955,804Gross Sales30,074,055Petal <td></td> <td></td> <td></td> <td></td> <td></td> <td>14</td> <td>ŧ.</td> <td></td>						14	ŧ.	
Oxford833Number of Taxpayers833Gross Tax43,932,423Gross Sales647,998,885Pace7Gross Tax37,892Gross Sales544,983Pachuta10Gross Sales1,266,865Paden83,386Gross Sales1,266,865Paceagoula669Mumber of Taxpayers669Gross Tax29,581,854Gross Sales443,828,709Pascagoula679Number of Taxpayers669Gross Tax29,581,854Gross Sales443,828,709Pass Christian171Mumber of Taxpayers669Gross Tax6,258,109Gross Tax6,258,109Paulding171Number of Taxpayers900Gross Tax56,469,881Gross Tax56,469,881Gross Tax56,469,881Gross Tax56,469,881Gross Tax55,604Peatu-tchie1,955,804Number of Taxpayers55Gross Tax1,955,804Gross Tax1,955,804Gross Tax1,955,804Gross Tax1,955,804Gross Tax1,955,804Gross Tax1,955,804Gross Tax1,955,804Gross Tax1,955,804Gross Sales30,074,055Petal14Number of Taxpayers51Gross Sales30,074,055Petal14Number of Taxpayers51 </td <td></td> <td></td> <td></td> <td></td> <td></td> <td>177,185</td> <td>5</td> <td></td>						177,185	5	
Number of Taxpayers833Gross Tax43,932,423Gross Sales647,998,885Pace7Gross Tax37,892Gross Sales544,983Pachuta10Gross Tax88,386Gross Tax88,386Gross Sales1,266,865Paden6Number of Taxpayers10Gross Sales1,266,865Paden6Number of Taxpayers669Gross Tax29,581,854Gross Sales29,581,854Gross Sales171Gross Tax6,258,109Pascagoula171Number of Taxpayers6,258,109Gross Tax6,258,109Gross Tax6,258,109Gross Tax6,258,109Gross Tax6,258,109PauldingNumber of TaxpayersNumber of Taxpayers900Gross Tax56,469,881Gross Tax56,469,881Gross Tax555Gross Tax1,955,804Gross Sales30,074,055PetalNumber of TaxpayersNumber of Taxpayers555Gross Sales30,074,055PetalNumber of TaxpayersPauloing1,955,804Gross Sales30,074,055PetalNumber of TaxpayersNumber of Taxpayers555Gross Sales30,074,055PetalNumber of TaxpayersNumber of Taxpayers314						2,538,952	2	
Gross Tax43,932,423Gross Sales647,998,885PaceNumber of Taxpayers7Gross Tax37,892Gross Sales544,983PachutaNumber of Taxpayers10Gross Tax88,386Gross Sales1,266,865PadenNumber of Taxpayers669Gross Tax29,581,854Gross Sales29,581,854Gross Sales443,828,709Pascagoula443,828,709Number of Taxpayers669Gross Tax29,581,854Gross Tax6,258,109Gross Tax6,258,109Gross Tax6,258,109Gross Tax6,258,109Gross Tax6,258,109Gross Tax6,258,109Gross Tax56,469,881Gross Tax56,469,881Gross Tax56,469,881Gross Tax55Gross Tax1,955,804Gross Tax1,955,804Gross Sales30,074,055PetalNumber of TaxpayersNumber of Taxpayers55Gross Tax1,955,804Gross Sales30,074,055								
Gross Sales647,998,885PaceNumber of Taxpayers7Gross Tax37,892Gross Sales544,983PachutaNumber of Taxpayers10Gross Tax88,386Gross Sales1,266,865PadenNumber of Taxpayers609Gross Sales29,581,854Gross Sales29,581,854Gross Sales443,828,709Pascagoula171Number of Taxpayers669Gross Tax29,581,854Gross Tax6,258,109Gross Tax6,258,109Gross Tax6,258,109Gross Tax6,258,109Gross Tax6,258,109Gross Tax6,258,109Gross Tax6,258,109Gross Tax56,469,881Gross Sales89,460,113PauldingNumber of TaxpayersNumber of Taxpayers900Gross Tax56,469,881Gross Sales830,516,945Pelahatchie1,955,804Gross Sales30,074,055PetalNumber of TaxpayersNumber of Taxpayers55Gross Sales30,074,055			54	17	32	407	,	1
PaceNumber of Taxpayers7Gross Tax37,892Gross Sales544,983Pachuta10Number of Taxpayers10Gross Tax88,386Gross Sales1,266,865PadenNumber of TaxpayersNumber of Taxpayers669Gross Tax29,581,854Gross Sales443,828,709Pascagoula443,828,709Number of Taxpayers669Gross Tax29,581,854Gross Sales171Gross Tax6,258,109Gross Tax6,258,109Gross Sales89,460,113PauldingNumber of TaxpayersNumber of Taxpayers900Gross Tax56,469,881Gross Sales830,516,945Pelahatchie1,955,804Number of Taxpayers55Gross Tax1,955,804Gross Sales30,074,055PetalNumber of TaxpayersNumber of Taxpayers55Gross Tax1,955,804Gross Sales30,074,055			221,446	262,020	521,888	27,998,975	5	2,607,41
Number of Taxpayers7Gross Tax37,892Gross Sales544,983Pachuta10Gross Tax88,386Gross Tax88,386Gross Sales1,266,865PadenKumber of TaxpayersNumber of Taxpayers669Gross Tax29,581,854Gross Sales443,828,709Pascagoula171Number of Taxpayers669Gross Tax29,581,854Gross Sales443,828,709Pass Christian171Number of Taxpayers171Gross Tax6,258,109Gross Tax6,258,109Gross Tax6,258,109Gross Tax6,258,109PauldingNumber of TaxpayersNumber of Taxpayers900Gross Tax56,469,881Gross Sales830,516,945PetalNumber of TaxpayersStales30,074,055Petal1,955,804Number of Taxpayers55Gross Tax1,955,804Gross Sales30,074,055			3,163,521	3,745,480	8,378,481	419,450,053	6	37,248,78
Gross Tax37,892Gross Sales544,983Pachuta10Mumber of Taxpayers10Gross Tax88,386Gross Sales1,266,865PadenKumber of TaxpayersNumber of Taxpayers669Gross Tax29,581,854Gross Sales443,828,709Pass Christian171Number of Taxpayers6,258,109Gross Tax6,258,109Gross Sales89,460,113Paulding89,460,113Paulding10Number of Taxpayers900Gross Sales830,516,945Pearl10Number of Taxpayers55Gross Tax56,469,881Gross Tax55,804Gross Tax1,955,804Gross Sales30,074,055Petal11Number of Taxpayers55Gross Tax1,955,804Gross Sales30,074,055Petal11Number of Taxpayers55Gross Tax1,955,804Gross Sales30,074,055								
Gross Sales544,983Pachuta10Number of Taxpayers10Gross Tax88,386Gross Sales1,266,865Paden10Number of Taxpayers669Gross Sales29,581,854Gross Sales443,828,709Pass Christian171Gross Tax6,258,109Gross Sales89,460,113Paulding89,460,113Paulding10Number of Taxpayers6,258,109Paulding10Number of Taxpayers900Gross Tax56,469,881Gross Sales830,516,945Pearl10Number of Taxpayers55Gross Tax5,469,881Gross Tax56,469,881Gross Tax1,955,804Gross Sales30,074,055Petal10Number of Taxpayers55Gross Sales30,074,055						4	L .	
Pachuta Number of Taxpayers 10 Gross Tax 88,386 Gross Sales 1,266,865 Paden Number of Taxpayers Gross Tax Gross Sales 29,581,854 Gross Sales 29,581,854 Gross Sales 443,828,709 Pass Christian 171 Number of Taxpayers 6,258,109 Gross Tax 6,258,109 Gross Tax 6,258,109 Paulding 171 Number of Taxpayers 6,258,109 Paulding 171 Gross Sales 89,460,113 Paulding 171 Number of Taxpayers 6,258,109 Gross Tax 6,258,109 Gross Tax 6,258,109 Gross Tax 6,258,109 Gross Tax 6,258,109 Gross Sales 89,460,113 Petal 100 Gross Tax 56,469,881 Gross Sales 830,516,945 Petal- 1,955,804 Gross Sales 30,074,055 Petal Number of Taxpayers 3						19,217		
Number of Taxpayers10Gross Tax88,386Gross Sales1,266,865PadenNumber of TaxpayersGross TaxGross TaxGross SalesPascagoula669Gross Tax29,581,854Gross Sales443,828,709Pass Christian171Number of Taxpayers6,258,109Gross Tax6,258,109Gross Sales89,460,113Paulding171Number of Taxpayers6,258,109Paulding171Number of Taxpayers900Gross Sales830,516,945Peart900Gross Tax56,469,881Gross Sales830,516,945Pelahatchie1,955,804Gross Sales30,074,055Petal1,955,804Number of Taxpayers55Gross Sales30,074,055Petal1,955,804Number of Taxpayers55Gross Sales30,074,055Petal14						274,532	2	
Gross Tax88,386Gross Sales1,266,865PadenNumber of TaxpayersGross TaxGross SalesPascagoula669Gross Tax29,581,854Gross Sales443,828,709Pass Christian171Number of Taxpayers6,258,109Gross Tax6,258,109Gross Sales89,460,113PauldingSross SalesPaulding171Number of Taxpayers900Gross Sales900Gross Sales56,469,881Gross Sales830,516,945Pelahatchie1,955,804Gross Sales30,074,055PetalXumber of TaxpayersNumber of Taxpayers55Gross Sales30,074,055PetalXumber of TaxpayersNumber of Taxpayers55Gross Tax1,955,804Gross Sales30,074,055PetalXumber of TaxpayersNumber of Taxpayers55Gross Sales30,074,055PetalXumber of TaxpayersNumber of Taxpayers51								
Gross Tax88,386Gross Sales1,266,865PadenNumber of TaxpayersGross TaxGross SalesPascagoula669Gross Tax29,581,854Gross Sales443,828,709Pass Christian171Number of Taxpayers6,258,109Gross Tax6,258,109Gross Sales89,460,113PauldingSross SalesPaulding171Number of Taxpayers900Gross Sales900Gross Sales56,469,881Gross Sales830,516,945Pelahatchie1,955,804Gross Sales30,074,055PetalXumber of TaxpayersNumber of Taxpayers55Gross Sales30,074,055PetalXumber of TaxpayersNumber of Taxpayers55Gross Tax1,955,804Gross Sales30,074,055PetalXumber of TaxpayersNumber of Taxpayers55Gross Sales30,074,055PetalXumber of TaxpayersNumber of Taxpayers51						5	5	
Gross Sales1,266,865PadenNumber of Taxpayers Gross Tax Gross Sales						55,718	5	
Paden Number of Taxpayers Gross Tax Gross Sales Pascagoula Number of Taxpayers Gross Tax 29,581,854 Gross Sales 443,828,709 Pass Christian Number of Taxpayers Gross Tax Gross Tax Gross Sales Paulding Number of Taxpayers Gross Tax Gross Sales Pearl Number of Taxpayers Gross Tax Gross Sales Pearl Number of Taxpayers Gross Tax Gross Sales Pearl Number of Taxpayers 56,469,881 Gross Sales Pelahatchie Number of Taxpayers 55 Gross Tax 1,955,804 Gross Sales Petal Number of Taxpayers 314						798,443		
Number of TaxpayersGross TaxGross SalesPascagoulaNumber of Taxpayers669Gross Tax29,581,854Gross Sales443,828,709Pass Christian171Number of Taxpayers6,258,109Gross Tax6,258,109Gross Sales89,460,113PauldingKumber of TaxpayersNumber of Taxpayers6,000Gross Sales800,516,945Pearl900Gross Tax56,469,881Gross Sales830,516,945Pelahatchie55Gross Tax1,955,804Gross Sales30,074,055PetalNumber of TaxpayersNumber of Taxpayers314						, -		
Gross TaxGross SalesPascagoulaNumber of Taxpayers669Gross Tax29,581,854Gross Sales443,828,709Pass Christian171Gross Tax6,258,109Gross Sales89,460,113Paulding89,460,113Number of Taxpayers6,758,109Gross Sales89,460,113PauldingGross SalesNumber of Taxpayers900Gross Sales900Gross Sales830,516,945Pearl100Number of Taxpayers900Gross Sales830,516,945Pelahatchie55Gross Tax1,955,804Gross Sales30,074,055Petal114								
Gross SalesPascagoulaNumber of Taxpayers669Gross Tax29,581,854Gross Sales443,828,709Pass Christian171Gross Tax6,258,109Gross Sales89,460,113Paulding89,460,113Number of Taxpayers6,758,109Gross Sales89,460,113PauldingGross TaxNumber of Taxpayers900Gross Sales900Gross Tax56,469,881Gross Sales830,516,945Pelahatchie55Gross Tax1,955,804Gross Sales30,074,055Petal14								
Pascagoula Number of Taxpayers 669 Gross Tax 29,581,854 Gross Sales 443,828,709 Pass Christian Number of Taxpayers 171 Gross Tax 6,258,109 Gross Tax 6,258,109 Gross Sales 89,460,113 Paulding Number of Taxpayers 89,06 Gross Tax 6,258,109 Caross Sales 89,460,113 Paulding Number of Taxpayers 900 Gross Tax 56,469,881 Gross Sales 830,516,945 Pelahatchie Pelahatchie Number of Taxpayers 55 Gross Tax 1,955,804 Gross Sales 30,074,055 Petal Number of Taxpayers 314								
Number of Taxpayers669Gross Tax29,581,854Gross Sales443,828,709Pass Christian171Number of Taxpayers171Gross Tax6,258,109Gross Sales89,460,113PauldingKerner StateNumber of Taxpayers6,258,109Gross Sales89,460,113PauldingKerner StateNumber of Taxpayers900Gross Tax56,469,881Gross Sales830,516,945Pelahatchie55Gross Tax1,955,804Gross Sales30,074,055PetalKerner StateNumber of Taxpayers314								
Gross Tax29,581,854Gross Sales443,828,709Pass Christian171Number of Taxpayers171Gross Tax6,258,109Cross Sales89,460,113Paulding100Number of Taxpayers6,258,109Paulding100Number of Taxpayers900Gross Sales900Gross Tax56,469,881Gross Sales830,516,945Pelahatchie1,955,804Gross Sales30,074,055Petal1,955,804Number of Taxpayers314			47	32	42	316	3	
Gross Sales443,828,709Pass Christian171Number of Taxpayers171Gross Tax6,258,109Gross Sales89,460,113PauldingNumber of TaxpayersNumber of TaxpayersGross TaxGross Sales900Gross Tax56,469,881Gross Sales830,516,945Pelahatchie55Gross Tax1,955,804Gross Sales30,074,055Petal11Number of Taxpayers314			202,480		663,385	20,709,002		
Pass ChristianNumber of Taxpayers171Gross Tax6,258,109Gross Sales89,460,113PauldingNumber of TaxpayersNumber of TaxpayersGross TaxGross Sales900Gross Tax56,469,881Gross Sales830,516,945Pelahatchie1,955,804Mumber of Taxpayers55Gross Tax1,955,804Gross Sales30,074,055Petal14			2,982,614		9,898,297	315,245,361		
Number of Taxpayers171Gross Tax6,258,109Gross Sales89,460,113PauldingImage: Consect of TaxpayersNumber of TaxpayersGross TaxGross Sales900Gross Tax56,469,881Gross Sales830,516,945Pelahatchie55Gross Tax1,955,804Gross Sales30,074,055PetalImage: Consect of TaxpayersNumber of Taxpayers314			2,002,014	0,001,010	0,000,201	010,240,001		
Gross Tax6,258,109Gross Sales89,460,113PauldingNumber of TaxpayersGross TaxGross SalesPearl900Gross Tax56,469,881Gross Sales830,516,945Pelahatchie55Gross Tax1,955,804Gross Sales30,074,055PetalXumber of TaxpayersNumber of Taxpayers314			22	6	13	55		
Gross Sales89,460,113PauldingNumber of TaxpayersGross TaxGross SalesPearlNumber of Taxpayers900Gross Tax56,469,881Gross Sales830,516,945PelahatchieNumber of Taxpayers55Gross Tax1,955,804Gross Sales30,074,055Petal314			126,202		35,029	4,875,768		
Paulding Number of Taxpayers Gross Tax Gross Sales Pearl Number of Taxpayers 900 Gross Tax 56,469,881 Gross Sales 830,516,945 Pelahatchie Number of Taxpayers 55 Gross Tax 1,955,804 Gross Sales 30,074,055 Petal Number of Taxpayers 314			1,802,884		500,417	69,680,715		
Number of TaxpayersGross TaxGross SalesPearlNumber of Taxpayers900Gross Tax56,469,881Gross Sales830,516,945PelahatchieNumber of Taxpayers55Gross Tax1,955,804Gross Sales30,074,055PetalNumber of Taxpayers314			1,002,004	1,120,077	000,411	00,000,710	,	
Gross Tax Gross Sales Pearl Number of Taxpayers 900 Gross Tax 56,469,881 Gross Sales 830,516,945 Pelahatchie Number of Taxpayers 55 Gross Tax 1,955,804 Gross Sales 30,074,055 Petal Number of Taxpayers 314								
Gross SalesPearlNumber of Taxpayers900Gross Tax56,469,881Gross Sales830,516,945Pelahatchie1Number of Taxpayers55Gross Tax1,955,804Gross Sales30,074,055Petal1Number of Taxpayers314								
PearlNumber of Taxpayers900Gross Tax56,469,881Gross Sales830,516,945Pelahatchie1Number of Taxpayers55Gross Tax1,955,804Gross Sales30,074,055Petal1Number of Taxpayers314								
Number of Taxpayers900Gross Tax56,469,881Gross Sales830,516,945Pelahatchie55Gross Tax1,955,804Gross Sales30,074,055Petal1Number of Taxpayers314								
Gross Tax56,469,881Gross Sales830,516,945PelahatchieNumber of Taxpayers55Gross Tax1,955,804Gross Sales30,074,055PetalNumber of Taxpayers314					404	100		
Gross Sales830,516,945PelahatchieNumber of Taxpayers55Gross Tax1,955,804Gross Sales30,074,055Petal1000000000000000000000000000000000000			56		104	422		4 070 07
Pelahatchie Number of Taxpayers 55 Gross Tax 1,955,804 Gross Sales 30,074,055 Petal Number of Taxpayers 314			714,577		4,113,489	38,118,998		1,970,07
Number of Taxpayers55Gross Tax1,955,804Gross Sales30,074,055PetalNumber of Taxpayers314			10,208,242	14,546,555	63,092,331	560,412,069	,	28,143,97
Gross Tax 1,955,804 Gross Sales 30,074,055 Petal Number of Taxpayers 314								
Gross Sales 30,074,055 Petal Number of Taxpayers 314			5		7	27		
Petal Number of Taxpayers 314			146,146		65,586	1,231,493		
Number of Taxpayers 314			2,087,804		938,717	19,627,633	5	
			19	14	29	151		
Gross Tax 12,806,906			136,249	59,844	349,686	9,252,864	ł	
Gross Sales 184,052,956			1,946,413	854,911	5,191,699	133,023,270)	
Philadelphia								
Number of Taxpayers 390			22	11	26	222	2	
Gross Tax 21,824,220			509,206	122,858	1,574,595	15,557,056	;	

				Arts,	Health Care &		Administrative Support,	Management of	Professional,	Real Estate,	
	Public	Other	Accommodations			Educational		Companies &	Scientific, &	Rental &	Finance &
	Administration		& Food Services		Assistance		& Remediation Services	Enterprises	Technical Services		Insurance &
Ocean Spri	Auministration	Services	& FOOU Services	Recreation	Assistance	Services	& Remediation Services	Enterprises	Technical Services	Leasing	insulance
Number of Taxpayers		46	144	40	12		7		15	20	
Gross Tax		530,080	4,045,167	44,144	0		138,116			208,812	
					0				829,647		
Gross Sales		7,572,572	57,788,095	630,628	0		1,973,088		029,047	2,983,029	
Okol		-	10								
Number of Taxpayers		7	13								
Gross Tax		47,084	109,406								
Gross Sales		672,635	1,562,942								
Olive Bra			110		10	-	10		10		
Number of Taxpayers		65	110	17	10	5	16			28	
Gross Tax		1,825,432	7,439,703	208,389	0	0	199,426		17,093	127,647	
Gross Sales		26,097,443	106,281,472	2,976,981	0	0	2,848,937		244,181	2,024,321	
Os											
Number of Taxpayers		7									
Gross Tax		27,359									
Gross Sales		394,584									
Oxt											
Number of Taxpayers		41	165	22	10		14		27	15	7
Gross Tax		1,167,392	9,413,554	174,164	2,296		175,003		337,212	62,529	3,267
Gross Sales		16,677,022	134,479,341	2,488,063	32,799		2,500,037		4,817,317	893,266	46,668
P											
Number of Taxpayers											
Gross Tax											
Gross Sales											
Pach											
Number of Taxpayers											
Gross Tax											
Gross Sales											
Pa											
Number of Taxpayers											
Gross Tax											
Gross Sales											
Pascago											
Number of Taxpayers		51	112	21	7		9		10	14	4
Gross Tax		986,080	3,572,571	131,515	0		325,841		12,678	182,625	36,379
Gross Sales		14,086,857	51,036,734	1,878,793	0		4,654,874		181,113	2,608,928	519,701
Pass Chris											
Number of Taxpayers	9	8	30	11			5			5	
Gross Tax		85,258	502,579	82,655			3,440			14,582	
Gross Sales		1,217,965	7,179,696	1,180,784			49,144			208,321	
Paulo											
Number of Taxpayers											
Gross Tax											
Gross Sales											
Pi											
Number of Taxpayers		78	95	10	4		20		11	27	5
Gross Tax		1,757,458	5,923,964	81,515	4		793,822		34,847	811,801	5 145,522
Gross Sales		25,407,545	84,628,054	1,164,500	0		11,363,300		497,821	11,597,157	2,078,892
Pelahato		20,707,040	0-7,020,034	1,104,000	0		11,303,300		497,021	11,007,107	2,010,092
Number of Taxpayers		4	4								
Gross Tax		137,821	86,760								
Gross Sales		1,968,871	1,239,423								
P											
Number of Taxpayers		35	34	9			4		8		
Gross Tax		306,223	1,382,896	28,780			20,530		64,328		
Gross Sales		4,382,442	19,755,658	411,143			293,282		918,976		
Philadelp											
Number of Taxpayers		22	57		5					8	4
Gross Tax		428,220	2,273,989		0					181,105	0
61055 144											

	Total for County	Agriculture, Forestry, Fishing, and Hunting	Mining, Quarrying, Oil & Gas Extraction	Utilities	Construction	Manufacturing	Wholesale Trade	Retail Trade	Transportation & Warehousing	Information
Picayune										
Number of Taxpayers	557		4		20	24	46	276		4
Gross Tax	24,588,235		30,172		46,299	47,432	233,933	18,248,458		1,030,061
Gross Sales	366,095,788		431,029		661,414	678,935	4,345,276	273,569,883		14,715,163
Pickens										
Number of Taxpayers	28							21		
Gross Tax	427,926							351,427		
Gross Sales	6,151,430							5,020,381		
	0,101,400							0,020,001		
Pittsboro										
Number of Taxpayers	4									
Gross Tax	34,966									
Gross Sales	504,689									
Plantersville										
Number of Taxpayers	21							10		
Gross Tax	264,052							145,885		
Gross Sales	3,893,965							2,121,459		
Polkville										
Number of Taxpayers	5							4		
Gross Tax	19,599							15,575		
Gross Sales	294,019							222,504		
Pontotoc	. ,,									
Number of Taxpayers	320				11	20	16	181		
Gross Tax	12,490,882				69,178			9,447,660		
Gross Sales	187,975,138				988,261	1,384,044	9,612,669	138,563,493		
Pope								_		
Number of Taxpayers	9							7		
Gross Tax	164,807							75,315		
Gross Sales	2,357,426							1,075,930		
Poplarville										
Number of Taxpayers	159				7		11	90		
Gross Tax	3,563,388				17,642		488,356	1,948,586		
Gross Sales	58,220,146				252,033		13,961,662	28,142,869		
Port Gibson										
Number of Taxpayers	71							35		
Gross Tax	1,195,905							849,645		
Gross Sales	17,236,266							12,174,806		
Potts Camp										
Number of Taxpayers	24							19		
Gross Tax	416,203							292,750		
Gross Sales	6,008,516							4,188,063		
	0,008,510							4,100,003		
Prentiss										
Number of Taxpayers	91							47		
Gross Tax	2,272,042							1,658,849		
Gross Sales	33,123,696							24,293,503		
Puckett										
Number of Taxpayers	27							17		
Gross Tax	523,521							410,457		
Gross Sales	8,000,751							6,229,031		
Purvis										
Number of Taxpayers	125				7	5		77		
Gross Tax	4,012,781				179,884			2,647,870		
Gross Sales	60,965,063				2,569,773			41,225,207		
Quitman	00,000,000				2,000,110	555,610		,0,_07		
	400						-			
Number of Taxpayers	108						5	64		
Gross Tax	3,017,147						41,732	2,019,390		
Gross Sales	44,505,585						596,174	29,362,425		
Raleigh										
Number of Taxpayers	49				5			25		
Gross Tax	1,039,433				77,428			668,069		
Gross Sales	14,888,091	<u> </u>			1,106,111			9,543,837		

	Real Estate,	Professional,	Management of	Administrative Support,		Health Care &	Arts,				
Finance &	Rental &	Scientific, &	Companies &		Educational			Accommodations	Other	Public	
Insurance	Leasing	Technical Services		& Remediation Services		Assistance		& Food Services	Services	Administration	
											Picayu
6	8	3		4			9	5 96	4	8	Number of Taxpayers
25,915	191,758	3		61,723			0 28,53	2 2,888,002	1,165,99	3	Gross Tax
370,208	2,739,393	3		881,763	i		0 407,60	2 41,257,171	16,657,04	3	Gross Sales
											Picker
											Number of Taxpayers
											Gross Tax
											Gross Sales
											Pittsbo
											Number of Taxpayers
											Gross Tax
											Gross Sales
											Plantersvi
											Number of Taxpayers
											Gross Tax
											Gross Sales
											Polkvi
											Number of Taxpayers
											Gross Tax
											Gross Sales
											Pontot
	5	5						40	3	1	Number of Taxpayers
	85,906	3						1,288,735	293,03	8	Gross Tax
	1,227,231	I						18,410,505	4,240,02	5	Gross Sales
											Po
											Number of Taxpayers
											Gross Tax
											Gross Sales
											Poplarvi
								32		7	Number of Taxpayers
								576,336	69,83	9	Gross Tax
								8,233,369	997,69	8	Gross Sales
											Port Gibs
								17		4	Number of Taxpayers
								44,892			Gross Tax
								641,314	664,49	5	Gross Sales
											Potts Car
											Number of Taxpayers
											Gross Tax
											Gross Sales
											Prent
								21		2	Number of Taxpayers
								266,786			Gross Tax
								3,811,225	680,87	9	Gross Sales
											Puck
											Number of Taxpayers
											Gross Tax
											Gross Sales
										6	Pur
								17		6	Number of Taxpayers
								529,970	155,74		Gross Tax
								7,570,998	2,237,03	1	Gross Sales
										•	Quitm
								11		2	Number of Taxpayers
								412,941	97,17		Gross Tax
								5,899,153	1,388,17	Ø	Gross Sales
								-			Raleig
								4			Number of Taxpayers
								49,044			Gross Tax
						1		700,636	1		Gross Sales

		Agriculture,	Mining,							
	Total for County	Forestry, Fishing, and Hunting	Quarrying, Oil & Gas Extraction	Utilities	Construction	Manufacturing	Wholesale Trade	Retail Trade	Transportation & Warehousing	Information
Raymond	oounty	und hunding	on a dus Extraction						Waterlousing	
Number of Taxpayers	45							25		
Gross Tax	1,201,045							682,220		
Gross Sales	17,217,135							9,762,032		
Renova	, ,							-, - ,		
Number of Taxpayers	11									
Gross Tax	153,332									
Gross Sales	2,233,317									
Richland	2,200,011									
Number of Taxpayers	309				25	16	42	126		
Gross Tax	31,856,096				453,851	732,104	10,920,450	12,914,548		
Gross Sales	483,280,515				6,492,365	11,657,754	172,926,928	187,904,308		
	403,200,313				0,492,303	11,057,754	172,920,920	187,904,308		
Richton										
Number of Taxpayers	55							39		
Gross Tax	1,717,306							1,229,865		
Gross Sales	24,804,154							17,828,451		
Ridgeland										
Number of Taxpayers	1,393		8		71	50	130	721		1
Gross Tax	70,811,299		898,819		2,004,432	785,717	4,339,303	41,614,391		2,516,57
Gross Sales	1,048,733,389		12,840,266		28,634,745	11,224,523	62,441,324	629,389,672		35,956,84
Rienzi										
Number of Taxpayers	11							8		
Gross Tax	252,055							131,954		
Gross Sales	3,602,259							1,885,054		
Ripley										
Number of Taxpayers	256				11	5	19	152		
Gross Tax	7,016,504				118,074	11,235	127,961	5,069,718		
Gross Sales	105,821,874				1,694,841	160,501	2,754,335	76,911,691		
Rolling Fork										
Number of Taxpayers	72						6	39		
Gross Tax	2,020,092						316,609	1,248,438		
Gross Sales	43,771,042						18,658,650	18,379,328		
Rosedale							,,	,		
Number of Taxpayers	42							23		
Gross Tax	610,095							479,972		
Gross Sales	8,892,232							6,904,560		
	0,092,232							0,904,000		
Roxie										
Number of Taxpayers	4									
Gross Tax	96,865									
Gross Sales	1,386,475									
Ruleville										
Number of Taxpayers	64					5		37		
Gross Tax	1,204,582					11,626		821,989		
Gross Sales	17,574,975					166,081		12,058,969		
Sallis										
Number of Taxpayers	5									
Gross Tax	123,591									
Gross Sales	1,767,172									
Saltillo										
Number of Taxpayers	148				11	6	9	82		
Gross Tax	4,887,920				22,287	86,831	304,360	3,377,983		
Gross Sales	83,023,285				325,341	1,241,046	7,873,840	56,206,110		
Sandersville										
Number of Taxpayers	33		8					11		
Gross Tax	4,885,005		4,240,795					351,613		
Gross Sales	69,924,991		60,582,789					5,023,047		
	,,,001		10,002,000					2,020,047		
Sardis										
Sardis Number of Taxpavers	07						5	52		
Sardis Number of Taxpayers Gross Tax	97 1,632,462						5 22,980	52 1,059,860		

	Real Estate,	Professional,	Management of	Administrative Support,		Health Care &	Arts,				
Finance &	Rental &	Scientific, &	Companies &	Waste Management,	Educational			Accommodations	Other	Public	
Insurance	Leasing	Technical Services	Enterprises	& Remediation Services		Assistance		& Food Services	Services	Administration	
											Raymo
								9			Number of Taxpayers
								246,975			Gross Tax
								3,528,214			Gross Sales
											Renov
											Number of Taxpayers
											Gross Tax
											Gross Sales
											Richlar
	9			8	3			36	35	5	Number of Taxpayers
	814,873			412,298	3			1,558,713	3,002,193	3	Gross Tax
	17,478,132			5,890,668	3			22,267,334	43,007,932	2	Gross Sales
											Richte
								5			Number of Taxpayers
								121,607			Gross Tax
								1,737,240			Gross Sales
											Ridgelar
6	26	37		25	5 6	15	14	179	83	3	Number of Taxpayers
52,469	1,872,745			652,852					2,889,458		Gross Tax
749,559	26,753,506			9,326,453					41,292,406	3	Gross Sales
											Rien
											Number of Taxpayers
											Gross Tax
											Gross Sales
											Ripl
	4			4	Ļ		4	32	17	7	Number of Taxpayers
	118,928			7,899)		10,429	874,950	202,043	3	Gross Tax
	1,706,808			112,839			148,985		2,931,912		Gross Sales
											Rolling Fo
							4	10	4	1	Number of Taxpayers
							4,022		44,605		Gross Tax
							57,451		793,367		Gross Sales
											Roseda
								9			Number of Taxpayers
								18,989			Gross Tax
								271,275			Gross Sales
											Rox
											Number of Taxpayers
											Gross Tax
											Gross Sales
											Rulevi
								11	6	3	Number of Taxpayers
								54,251	139,810		Gross Tax
								775,010	2,002,434	1	Gross Sales
											Sal
											Number of Taxpayers
											Gross Tax
											Gross Sales
											Salti
								14	12	2	Number of Taxpayers
								282,058	100,265		Gross Tax
								4,029,406	1,432,356		Gross Sales
								4,020,400	1,-02,000	-	Sandersv
								6			Number of Taxpayers
								19,640 280 567			Gross Tax
								280,567			Gross Sales
											Sard
							2		1.00		Number of Taxpayers
							24,233		4,024		Gross Tax
			1				346,181	3,422,685	57,487	r	Gross Sales

		Agriculture,	Mining,								
	Total for County	Forestry, Fishing, and Hunting	Quarrying, Oil & Gas Extraction	Utilities	Construction	Manufa	cturing W	holesale Trade	Retail Trade	Transportation & Warehousing	Information
Satartia											
Number of Taxpayers											
Gross Tax											
Gross Sales											
Schlater											
Number of Taxpayers	5								4		
Gross Tax	54,471								30,970		
Gross Sales	917,734								578,358	1	
Scooba											
Number of Taxpayers	14								5		
Gross Tax	298,032								214,854		
Gross Sales	4,276,369								3,069,342		
Sebastopol											
Number of Taxpayers	27								16	i	
Gross Tax	1,032,798								919,797		
Gross Sales	15,384,453								13,486,049	1	
Seminary											
Number of Taxpayers	39								24		
Gross Tax	763,614								583,126	;	
Gross Sales	10,936,122								8,347,384		
Senatobia											
Number of Taxpayers	272				12	2	7	19	151		
Gross Tax	11,432,958				26,718		, 20,957	30,163			
Gross Sales	168,018,815				381,680	J	299,385	549,342	127,178,050		
Shannon											
Number of Taxpayers	73						8	8			
Gross Tax	750,564						12,998	4,797			
Gross Sales	11,620,239						803,325	84,431	8,097,323	i	
Shaw											
Number of Taxpayers	40								28	ł	
Gross Tax	461,240								265,446	i	
Gross Sales	6,988,314								4,182,008		
Shelby											
Number of Taxpayers	52							8	28		
Gross Tax	581,329							9,338	435,203		
Gross Sales	8,935,602							133,402			
Sherman	-,,							,	-,		
Number of Taxpayers	23								14		
Gross Tax									603,812		
	1,041,596										
Gross Sales	15,630,436								9,198,037		
Shubuta											
Number of Taxpayers	10								5		
Gross Tax	246,007								139,443		
Gross Sales	3,741,573								1,992,048	1	
Shuqualak											
Number of Taxpayers	18								g	1	
Gross Tax	113,169								50,851		
Gross Sales	1,784,157								877,007		
Sidon											
Number of Taxpayers											
Gross Tax											
Gross Sales											
Silver City											
Number of Taxpayers	6										
Gross Tax	30,986										
Gross Sales	444,394										
Silver Creek											
Number of Taxpayers	13								6	;	
Gross Tax	180,049								46,248		
Gross Sales	2,577,039								660,692		

	De al Catata	Durfersional	M	A day in interactions Occurrent			A				
Finance &	Real Estate, Rental &	Professional, Scientific, &	Companies &	Administrative Support, Waste Management,	Educational	Health Care & Social	Arts, Entertainment	Accommodations	Other	Public	
Insurance	Leasing	Technical Services		& Remediation Services		Assistance		& Food Services	Services	Administration	
											Satartia
											Number of Taxpayers
											Gross Tax
											Gross Sales
											Schlater
											Number of Taxpayers
											Gross Tax
											Gross Sales
											Scooba
								4			Number of Taxpayers
								44,219			Gross Tax
								631,705			Gross Sales
											Sebastopol
											Number of Taxpayers
											Gross Tax
											Gross Sales
											Seminary
											Number of Taxpayers
											Gross Tax
											Gross Sales
											Senatobia
	(6			4		4	38	2	22	Number of Taxpayers
	121,23	7			0		4,569	1,536,402	319,66	68	Gross Tax
	1,731,963	3			0		65,274	21,948,607	4,567,27	75	Gross Sales
											Shannon
								8		5	Number of Taxpayers
								12,490	11,11	17	Gross Tax
								178,428	158,81	17	Gross Sales
											Shaw
											Number of Taxpayers
											Gross Tax
											Gross Sales
											Shelby
								11			Number of Taxpayers
								16,992			Gross Tax
								242,741			Gross Sales
											Sherman
								4			Number of Taxpayers
								92,566			Gross Tax
								1,322,377			Gross Sales
											Shubuta
											Number of Taxpayers
											Gross Tax
											Gross Sales
											Shuqualak
								5			Number of Taxpayers
								3,860			Gross Tax
								55,148			Gross Sales
											Sidon
											Number of Taxpayers
											Gross Tax
											Gross Sales
											Silver City
								4			Number of Taxpayers
								1,273			Gross Tax
								18,180			Gross Sales
											Silver Creek
											Number of Taxpayers
											Gross Tax
											Gross Sales

	Total for	Agriculture, Forestry, Fishing,	Mining, Quarrying,	Utilities	Construction	Manufacturing	Wholesale Trade	Retail Trade	Transportation &	Information
	County	and Hunting	Oil & Gas Extraction						Warehousing	
Slate Springs										
Number of Taxpayers										
Gross Tax										
Gross Sales										
Sledge								_		
Number of Taxpayers	11							7		
Gross Tax	98,880							65,413		
Gross Sales	1,421,536							935,449		
Smithville										
Number of Taxpayers	16							11		
Gross Tax	358,622							234,751		
Gross Sales	5,140,259							3,363,184		
Snow Lake Shores										
Number of Taxpayers										
Gross Tax										
Gross Sales										
Soso										
Number of Taxpayers	26							17		
Gross Tax	809,323							446,814		
Gross Sales	12,088,242							6,906,578		
Southaven										
Number of Taxpayers	1,216				65	64	147	560	6	
Gross Tax	76,389,373				740,618		2,086,379	52,548,250		3,042,52
Gross Sales	1,130,238,021				10,596,516		32,480,464	783,924,577		43,464,70
Southwest Miss. Jr. College	1,100,200,021				10,000,010	0,000,000	02,400,404	100,024,011	140,040	40,404,70
Number of Taxpayers										
Gross Tax										
Gross Sales										
Starkville										
Number of Taxpayers	724				41		34	315		
Gross Tax	33,940,273				347,773		1,246,094	20,351,771		2,040,12
Gross Sales	488,569,075				4,980,631	6,475,198	17,801,338	293,290,259		29,144,59
State Line										
Number of Taxpayers	22							14		
Gross Tax	652,964							400,179		
Gross Sales	10,128,752							5,716,841		
Stonewall										
Number of Taxpayers	25							10		
Gross Tax	411,163							329,056		
Gross Sales	5,917,899							4,741,047		
Sturgis										
Number of Taxpayers	18							12		
Gross Tax	179,804							103,359		
Gross Sales	2,600,155							1,483,278		
Summit										
Number of Taxpayers	81				7	6		50		
Gross Tax	2,191,798				57,708			1,247,819		
Gross Sales	39,521,752				836,934			19,689,619		
Sumner										
Number of Taxpayers	14							10		
Gross Tax	207,584							75,763		
Gross Sales	5,261,258							1,082,335		
	0,201,208							1,002,335		
Sumrall										
Number of Taxpayers	80				5			44		
Gross Tax	2,651,375				807,461			1,197,767		
Gross Sales	38,321,967				11,535,159	42,066		17,176,512		
Sunflower										
Number of Taxpayers	21							10		
Gross Tax	149,951							112,904		
Gross Sales	2,198,739							1,619,861		

						5,		Health Care &		Administrative Support,	Management of	Professional,	Real Estate,	
		Public		Other	Accommodations			Social	Educational	Waste Management,	Companies &	Scientific, &	Rental &	Finance &
		dministration	Ac	Services	& Food Services	ation	& F	Assistance	Services	& Remediation Services	Enterprises	Technical Services	Leasing	nsurance
Slate Spr	Number of Ta													
	Gross Tax													
	Gross Sales													
Sle	Number of T													
	Number of Ta													
	Gross Tax Gross Sales													
	GIUSS Sales													
Smith	Number of Ta													
	Gross Tax													
	Gross Sales													
ow Lake Sh														
	Number of Ta													
	Gross Tax													
	Gross Sales													
55	GIUSS Gales													
	Number of Ta													
	Gross Tax													
	Gross Tax Gross Sales													
South	51055 00165													
	Number of Ta	4	81		170	25	3			26		18	21	5
	Gross Tax			2,489,9	11,685,326	214,585	0			765,747			402,072	34,810
	Gross Sales			35,570,6	166,933,233	065,501	0			10,939,238			5,743,888	497,288
	Southwest Mis		555	55,570,0	100,333,233	00,001	0			10,303,200		557,404	3,743,000	437,200
	Number of Ta													
	Gross Tax													
	Gross Sales													
Stark	01000 00100													
	Number of Ta		57		151	11	0		5	21		17	12	
	Gross Tax			722,5	7,136,595	23,922	0			335,299			316,892	
	Gross Sales			10,322,0	101,951,358	341,741	0			4,789,991			4,527,026	
State	01033 08163		555	10,522,0	101,331,330	,,,,,,,	0		0	4,703,331		1,303,030	4,521,020	
	Number of Ta													
	Gross Tax													
	Gross Sales													
Ston														
	Number of Ta		6											
	Gross Tax			15,9										
	Gross Sales			227,5										
St														
	Number of Ta													
	Gross Tax													
	Gross Sales													
Su														
	Number of Ta		5		7									
	Gross Tax			139,9	65,261									
	Gross Sales			1,998,6	932,295									
Su														
	Number of Ta													
	Gross Tax													
	Gross Sales													
Su														
	Number of Ta		6		14									
	Gross Tax			53,7	227,151									
	Gross Sales			767,4	3,245,010									
-	5.000 00100			-, 107	5,2-10,010									
Sunfl														
Sunfle	Number of Tr													
Taxpayers	Number of Ta Gross Tax													

		Agriculture,	Mining,							
	Total for	Forestry, Fishing,	Quarrying,	Utilities	Construction	Manufacturing	Wholesale Trade	Retail Trade	Transportation &	Information
	County	and Hunting	Oil & Gas Extraction	U		manaraotannig	interoculo induo	iteration in the second s	Warehousing	
Sylvarena										
Number of Taxpayers										
Gross Tax										
Gross Sales										
Taylor										
Number of Taxpayers	15							10	J	
Gross Tax	101,261							56,551		
Gross Sales	1,446,592							807,865	j	
Taylorsville										
Number of Taxpayers	58					6		26	j	
Gross Tax	1,702,604					27,845		1,098,412	1	
Gross Sales	31,490,402					397,785		16,096,208	i	
Tchula										
Number of Taxpayers	31							19	J	
Gross Tax	435,346							357,908		
Gross Sales	6,331,088							5,167,412		
Terry	-,									
Number of Taxpayers	58				4	5	8	27	,	
Gross Tax	1,850,250				11,100		231	1,508,051		
Gross Sales	31,794,226				158,576		3,293			
Thaxton	01,104,220					51,000	0,200			
Number of Taxpayers	10									
Gross Tax	238,406									
Gross Sales	3,406,440									
The Univ. of Mississippi	3,400,440									
Number of Taxpayers	25									
Gross Tax	2,054,918									
Gross Sales	29,355,965									
Tishomingo	29,333,903									
Number of Taxpayers	24							18	,	
Gross Tax	588,367							469,541		
Gross Sales	8,515,586							6,795,251		
Toccopola	0,515,560							0,795,251		
Number of Taxpayers										
Gross Tax										
Gross Sales										
Tremont										
Number of Taxpayers	8							4		
Gross Tax	88,332							44,158		
Gross Sales	1,303,269							641,446		
Tunica	1,303,209							041,440		
Number of Taxpayers	132						4	73	4	
Gross Tax	2,454,184						78,262			
Gross Sales	38,129,870						2,345,158			
	30,129,070						2,545,156	24,304,991		
Tupelo Number of Taxpayers	2,321				104	i 111	195	1,024	+ 11	2
Gross Tax	2,321				1,051,329					3,135,60
Gross Sales	1,581,909,732				15,333,467		107,747,597	1,077,210,263		44,794,35
Tutwiler	1,301,303,732				10,000,407	19,000,063	101,141,391	1,011,210,203	117,742	44,794,3
Number of Taxpayers	15							g		
Gross Tax	250,488							160,384		
Gross Sales	3,589,474							2,293,472		
	১,১৫৪,4/4							2,293,472		
Tylertown						-				
Number of Taxpayers	141					7		2 054 759		
Gross Tax	3,291,020					25,579		2,054,758		
Gross Sales	47,942,776					365,412	3,796,256	29,806,306		
Union										
Number of Taxpayers	62					4		37		
Gross Tax	2,047,301					17,664		1,598,642		
Gross Sales	33,628,584					252,344		26,332,279		

Real Estate	e, Professional,	Management of	Administrative Support,		Health Care &	Arts,				
Finance & Rental &		Companies &		Educational	Social		Accommodations	Other	Public	
Insurance Leasing	Technical Services	Enterprises	& Remediation Services	Services	Assistance	& Recreation	& Food Services	Services	Administration	0.1
										Sylvare Number of Taxpayers
										Gross Tax
										Gross Sales
										Tayl
										Number of Taxpayers
										Gross Tax
										Gross Sales
										Taylorsvil
							6	6	3	Number of Taxpayers
							114,736	205,081		Gross Tax
							1,639,083	9,670,051		Gross Sales
										Tchu
							8			Number of Taxpayers
							588			Gross Tax
							8,401			Gross Sales
										Ter
							4	6	6	Number of Taxpayers
							1,830	53,538	3	Gross Tax
							26,149	764,830)	Gross Sales
										Thaxto
										Number of Taxpayers
										Gross Tax
										Gross Sales
										The Univ. of Mississi
	21									Number of Taxpayers
	1,600,700									Gross Tax
	22,867,146									Gross Sales
										Tishoming
										Number of Taxpayers
										Gross Tax
										Gross Sales
										Тоссорс
										Number of Taxpayers
										Gross Tax
										Gross Sales
										Tremo
										Number of Taxpayers
										Gross Tax
										Gross Sales
										Tuni
							24	16	3	Number of Taxpayers
							384,551	13,263	3	Gross Tax
							5,493,589	293,586	3	Gross Sales
										Tupe
14	80 42		46	4	37	7 50	453	122	2	Number of Taxpayers
72,387 1,380,8	385 255,622		558,857	0	20,579	92,042	2 13,081,365	3,768,416	6	Gross Tax
1,034,096 23,517,1	102 3,651,744		7,983,671	0	293,990	1,314,879	186,876,279	56,644,429)	Gross Sales
										Tutwi
							5			Number of Taxpayers
							3,495			Gross Tax
							49,927			Gross Sales
										Tylertov
							22	12	2	Number of Taxpayers
							385,202	39,557	7	Gross Tax
							5,502,890	565,093	3	Gross Sales
										Unic
							6	7		Number of Taxpayers
							67,752	141,725		Gross Tax
							967,881	2,024,643	3	Gross Sales

		Agriculture,	Mining,							
	Total for County	Forestry, Fishing, and Hunting	Quarrying, Oil & Gas Extraction	Utilities	Construction	Manufacturing	Wholesale Trade	Retail Trade	Transportation & Warehousing	Information
Utica										
Number of Taxpayers	34							19		
Gross Tax	610,597							421,900		
Gross Sales	8,881,655							6,169,686		
Vaiden										
Number of Taxpayers	39							21		
Gross Tax	537,912							420,128		
Gross Sales	7,727,623							6,004,869		
Vardaman										
Number of Taxpayers	36							24		
Gross Tax	646,480							493,191		
Gross Sales	9,911,302							7,305,413		
Verona										
Number of Taxpayers	78				6		14	30		
Gross Tax	1,133,355				9,337		19,720	791,485		
Gross Sales	16,581,180				133,387		291,777	11,420,815		
Vicksburg	,,							,,		
Number of Taxpayers	965		5		48	36	59	493	7	
Gross Tax	41,964,872		29,732		445,363		1,486,729	27,352,894		1,691,89
Gross Sales	628,846,357		424,749		6,373,489		29,396,521	410,524,336		24,169,96
Walls	020,040,337		424,749		0,373,489	3,003,080	29,390,321	410,324,330	200,975	24,109,90
	20							10		
Number of Taxpayers	28				4			12		
Gross Tax	442,376				42,329			235,763		
Gross Sales	6,402,620				604,701			3,412,317		
Walnut										
Number of Taxpayers	50						4	31		
Gross Tax	1,178,310						3,669	931,137		
Gross Sales	16,925,762						108,684	13,337,481		
Walnut Grove										
Number of Taxpayers	23							16		
Gross Tax	403,408							208,935		
Gross Sales	6,861,294							4,078,505		
Walthall										
Number of Taxpayers										
Gross Tax										
Gross Sales										
Water Valley										
Number of Taxpayers	131				8		6	78		
Gross Tax	2,542,127				32,474		7,695	1,820,797		
Gross Sales	36,715,880				463,914		240,318	26,158,993		
Waveland										
Number of Taxpayers	196				25	13	6	93		
Gross Tax	12,136,064				69,644	68,175	61,970	10,190,288		
Gross Sales	176,539,171				994,916	973,929	885,280	148,605,375		
Waynesboro										
Number of Taxpayers	318				10	12	29	180		
Gross Tax	10,880,732				52,593	98,878	440,529	7,516,542		
Gross Sales	165,527,534				751,326	1,797,429	13,555,274	108,956,455		
Webb										
Number of Taxpayers	25							16		
Gross Tax	455,303							338,345		
Gross Sales	8,277,809							5,478,498		
Weir										
Number of Taxpayers	11							9		
Gross Tax	148,868							83,462		
Gross Sales	2,147,936							1,204,053		
	2, ,000							.,204,000		
Wesson					1					
Wesson	AE						A	05		
Wesson Number of Taxpayers Gross Tax	45 774,645						4 1,665	25 485,906		

	De al Catata	Ductoccional	Manage	A dura in interations Occurrent			A				
Finance &	Real Estate, Rental &	Professional, Scientific, &	Companies &	Administrative Support, Waste Management,	Educational	Health Care & Social	Arts, Entertainment	Accommodations	Other	Public	
Insurance	Leasing	Technical Services	Enterprises	& Remediation Services		Assistance		& Food Services	Services	Administration	
											Utica
								4	6	5	Number of Taxpayers
								34,207	20,880)	Gross Tax
								488,670	298,284	Ļ	Gross Sales
											Vaider
								11			Number of Taxpayers
								31,256			Gross Tax
								446,508			Gross Sales
											Vardama
								6			Number of Taxpayers
								57,261			Gross Tax
								818,011			Gross Sales
											Verona
								7	10)	Number of Taxpayers
								102,614	32,896	5	Gross Tax
								1,465,919	469,937	,	Gross Sales
											Vicksburg
4				11		6			58		Number of Taxpayers
100,921	331,746			139,371		214			1,175,779		Gross Tax
1,441,726	4,773,205	296,215		1,992,749		3,053	6,110,413	3 97,172,860	16,796,837	,	Gross Sales
											Wall
								7			Number of Taxpayers
								9,075			Gross Tax
								129,638			Gross Sales
											Walnu
								6			Number of Taxpayers Gross Tax
								101,771 1,453,876			Gross Sales
								1,400,070			Walnut Grove
								5			Number of Taxpayers
								30,628			Gross Tax
								437,545			Gross Sales
								,			Waltha
											Number of Taxpayers
											Gross Tax
											Gross Sales
											Water Valle
								15	11		Number of Taxpayers
								209,205	36,018	3	Gross Tax
								2,988,639	514,542	2	Gross Sales
											Waveland
	8						5	5 29	12	2	Number of Taxpayers
	114,010						3,792	2 957,306	192,216	5	Gross Tax
	1,628,710						54,170	13,675,807	2,745,944	Ļ	Gross Sales
											Waynesbor
	6			4				40	26	j	Number of Taxpayers
	105,123			56,072				1,133,034	431,994		Gross Tax
	1,501,758			801,032				16,186,205	6,215,796	5	Gross Sales
											Web
											Number of Taxpayers
											Gross Tax
											Gross Sales
											We
											Number of Taxpayers
											Gross Tax
											Gross Sales
											Wessor
								5	4		Number of Taxpayers
								67,405	21,169		Gross Tax
								962,927	302,413	5	Gross Sales

	Total for County	Agriculture, Forestry, Fishing, and Hunting	Mining, Quarrying, Oil & Gas Extraction	Utilities	Construction	Manufacturing	Wholesale Trade	Retail Trade	Transportation & Warehousing	Information
West		~								
Number of Taxpayers	9							8	ł	
Gross Tax	63,919							40,558	j.	
Gross Sales	918,592							579,398	ł	
West Point										
Number of Taxpayers	305				21	14	16	151		
Gross Tax	12,696,122				154,494	79,895	1,431,718	7,729,751		
Gross Sales	189,050,551				2,213,187	1,141,362	20,774,997	116,609,927		
Wiggins										
Number of Taxpayers	214				14	10	6	98	i	
Gross Tax	9,427,334				86,009	78,594	111,726	6,975,681		
Gross Sales	141,582,092				1,229,136	2,238,832	2,754,614	104,010,658	i .	
Winona										
Number of Taxpayers	183				13	9	7	96	i	
Gross Tax	5,372,410				33,784	106,693	133,728	3,558,270	1	
Gross Sales	80,001,376				482,632	1,524,193	4,195,305	51,544,970	(
Winstonville										
Number of Taxpayers	7									
Gross Tax	21,141									
Gross Sales	304,562									
Woodland										
Number of Taxpayers	7									
Gross Tax	296,469									
Gross Sales	4,812,434									
Woodville										
Number of Taxpayers	81							50	1	
Gross Tax	1,883,264							1,319,956	·	
Gross Sales	28,769,901							19,684,654		
Yazoo City										
Number of Taxpayers	380				24	14	25	192		
Gross Tax	9,731,939				65,358	22,469	1,485,130	5,369,974		
Gross Sales	162,193,916				933,688	325,104	35,157,945	84,617,885	<u>.</u>	
Total For Cities										
Number of Taxpayers	54,373	60	177	243	2,831	2,099	4,237	27,122	234	329
Gross Tax	\$2,308,930,217	\$441,813	\$10,096,803	\$59,499,817	\$29,343,623	\$26,782,061	\$113,937,566	\$1,512,988,131	\$2,356,770	\$112,136,280
Gross Sales	\$34,775,243,323	\$6,929,861	\$144,441,232	\$923,386,777	\$421,451,138	\$435,919,277	\$2,018,682,617	\$22,827,408,946	\$33,945,771	\$1,601,952,768
Non City										
Number of Taxpayers	36,813	129	557	516	7,651	2,117	4,840	12,578	163	564
Gross Tax	\$705,673,647	\$296,282	\$16,558,969	\$21,246,232		\$17,741,244	\$98,702,913	\$181,465,926		\$77,315,740
Gross Sales	\$13,019,817,940	\$4,912,940	\$253,858,609	\$347,924,044	\$5,039,613,968	\$347,189,990	\$1,605,574,176	\$2,777,565,033	\$15,064,646	\$1,104,515,279
Total For State										
Number of Taxpayers	91,186	189	734	759	10,482	4,216	9,077	39,700	397	893
Gross Tax	\$3,014,603,864	\$738,095	\$26,655,772			\$44,523,304	\$212,640,479	\$1,694,454,057		\$189,452,020
Gross Sales	\$47,795,061,263	\$11,842,801	\$398,299,841	\$1,271,310,821	\$5,461,065,106	\$783,109,266	\$3,624,256,793	\$25,604,973,979	\$49,010,416	\$2,706,468,047

	Real Estate,	Professional,	Management of	Administrative Support,		Health Care &	Arts,				
Finance &	Rental &	Scientific, &	Companies &	Waste Management,	Educational	Social	Entertainment,	Accommodations	Other	Public	
Insurance	Leasing	Technical Services	Enterprises	& Remediation Services	Services	Assistance	& Recreation	& Food Services	Services	Administration	
											Wes
											Number of Taxpayers
											Gross Tax
											Gross Sales
											West Point
	5	4		5		5	5	39	30		Number of Taxpayers
	76,962	2,690		8,875		(1,508,871	490,273		Gross Tax
	1,099,460	38,430		126,785)	21,555,304	7,026,003		Gross Sales
	.,,	,		,				_ ,,,	.,,		Wiggins
	9	5		4		4	1	40	18		Number of Taxpayers
	63,031	1,328		42,191		(-	1,091,150	259,429		Gross Tax
	900,443	18,970		602,724		(-	15,587,850	3,706,374		Gross Sales
	900,443	10,970		002,724)	15,567,650	3,700,374		
								20	10		Winona
								36	12		Number of Taxpayers
								767,489			Gross Tax
								10,964,130	2,173,211		Gross Sales
											Winstonville
								4			Number of Taxpayers
								0			Gross Tax
								0			Gross Sales
											Woodland
											Number of Taxpayers
											Gross Tax
											Gross Sales
											Woodville
								12			Number of Taxpayers
								144,112	120,125		Gross Tax
								2,058,749	2,327,694		Gross Sales
											Yazoo City
		5					1:	2 77	20		Number of Taxpayers
		124					4,302	1,391,426	248,889		Gross Tax
		1,771					61,459	19,877,520	4,191,736		Gross Sales
											Total For Cities
204	995	760	6	777	168	560	0 1,05	8 8,334	4,056	128	Number of Taxpayers
\$1,115,180	\$25,275,541	\$6,064,704	\$12,728	\$13,443,777	\$4,535	\$178,209	\$5,137,95	\$310,942,151	\$75,790,688	\$3,381,882	Gross Tax
\$15,942,926	\$394,798,884	\$86,727,590	\$181,830	\$192,214,980	\$64,779	\$2,545,840	\$73,417,884	\$4,442,275,829	\$1,098,397,310	\$54,557,083	Gross Sales
											Non City
155	1,290	703	6	976	57	184	43	1,679	2,137	80	Number of Taxpayers
\$2,384,349	\$36,220,403	\$5,243,777	\$9,014	\$11,804,884	\$2,473	\$22,153	\$3,459,952	\$25,180,492	\$19,764,247	\$457,151	Gross Tax
\$34,689,312	\$534,336,966	\$75,856,204	\$128,767	\$169,527,979	\$35,332	\$316,464	\$49,427,880	\$360,096,216	\$291,163,545	\$8,020,593	Gross Sales
											Total For State
359	2,285	1,463	12	1,753	225	744	4 1,484	10,013	6,193	208	Number of Taxpayers
\$3,499,528	\$61,495,943	\$11,308,481	\$21,742	\$25,248,661	\$7,008	\$200,361	1 \$8,597,91 ⁻	\$336,122,643	\$95,554,935	\$3,839,033	Gross Tax
\$50,632,238	\$929,135,850	\$162,583,794	\$310,598	\$361,742,960	\$100,111	\$2,862,305	5 \$122,845,764	\$4,802,372,045	\$1,389,560,855	\$62,577,675	Gross Sales

		Agriculture,	Mining,							
	Total for	Forestry, Fishing,	Quarrying,	Utilities	Construction	Manufacturing	Wholesale Trade	Retail Trade	Transportation &	Information
A -l	County	and Hunting	Oil & Gas Extraction						Warehousing	
Adams Number of Taxpayers	1,122		57		50	43	66	468		
Gross Tax	36,630,937		945,483		2,024,167			20,974,497		1,429,90
Gross Sales	564,402,005		14,177,780		47,408,176		32,847,968	313,897,495		
Alcorn	504,402,005		14,177,700		47,400,170	9,104,950	52,047,500	515,097,495		20,427,18
Number of Taxpayers	1,011			7	62	44	65	563		
Gross Tax	35,913,029			1,157,855			1,856,301	24,548,193		1,411,98
Gross Sales	553,836,589			17,411,168			41,634,311	366,352,285		20,171,14
Amite	555,050,505			17,411,100	23,210,401	3,430,403	41,004,011	500,552,205		20,171,14
Number of Taxpayers	214			6	25	7	9	103		
Gross Tax	4,730,874			153,188			40,183	2,255,146		
Gross Sales	88,813,579			2,316,670			896,822	32,434,952		
Attala	00,010,079			2,510,070	42,400,575	555,550	030,022	32,434,332		
Number of Taxpayers	462			9	27	26	30	249		
Gross Tax	12,546,353			249,344			429,295	8,560,115		
Gross Sales				3,728,119				127,500,590		
	194,344,316			3,720,119	20,380,143	3,231,039	6,630,769	127,500,590		
Benton	120				10	0	11	70		
Number of Taxpayers	130				12			70		
Gross Tax	1,423,208				139,510		1,491	994,725		
Gross Sales	21,995,070				3,387,747	269,001	21,299	14,361,951		
Bolivar	000			45				100	-	
Number of Taxpayers	993			15			151	489		
Gross Tax	25,626,887			642,972			887,250	16,140,784	6,692	1,566,63
Gross Sales	421,394,307			10,139,717	40,768,633	7,257,032	33,735,263	244,347,190	95,604	22,380,53
Calhoun										
Number of Taxpayers	339	6		10			11	201		(
Gross Tax	6,902,129			258,849			383,615			417,82
Gross Sales	124,269,808	294,264		3,831,283	23,278,805	1,695,548	17,582,797	65,075,571		5,968,93
Carroll				_		_				
Number of Taxpayers	206			5						
Gross Tax	1,762,085			40,232			28,321	969,961		
Gross Sales	27,060,674			631,784	3,192,805	132,850	569,998	13,875,103		
Chickasaw										
Number of Taxpayers	436	5		11	31	16	28	234		
Gross Tax	8,970,938	941		421,580	490,673	63,295	338,618	5,866,395		
Gross Sales	144,341,330	20,003		7,027,975	11,543,311	1,565,755	6,317,431	89,354,274		
Choctaw										
Number of Taxpayers	149			7	5	5	8	76		
Gross Tax	3,088,699			65,449	995,332	5,263	92,144	1,214,048		
Gross Sales	59,337,672			1,234,202	28,159,015	75,291	1,957,148	17,645,089		
Claiborne										
Number of Taxpayers	198			5	5	7	10	88		
Gross Tax	2,713,117			54,928	476,684	14,614	1,152	1,506,143		
Gross Sales	45,244,367			889,438	13,112,008	208,772	26,592	21,584,758		
Clarke										
Number of Taxpayers	308		7	6	23	15	23	157		
Gross Tax	6,278,635		733,067	239,249	890,365	98,669	64,391	2,965,643		
Gross Sales	103,327,163		10,472,388	4,543,119	22,859,887	1,894,190	1,166,517	43,177,302		
Clay										
Number of Taxpayers	454			4	38		23	221		
Gross Tax	16,060,574			325,564	2,748,798	98,041	1,462,461	8,303,967		
Gross Sales	273,678,649			5,779,807	75,780,750	1,417,907	21,234,176	124,820,654		
Coahoma										
Number of Taxpayers	680	5		14	29	23	47	323	3	
Gross Tax	17,230,918	64,520		462,624	385,634	544,974	732,062	10,051,211	144,532	1,152,43
Gross Sales	295,567,996	1,354,737		7,139,845	10,227,696	28,181,167	21,165,536	155,286,837	2,105,890	16,463,34
Copiah										
Number of Taxpayers	598		5	7	42	24	37	293		
Gross Tax	13,881,645		59,971	311,907	1,162,896	103,492	233,696	9,103,538		
Gross Sales	215,010,131		903,757	4,711,945	28,999,555	1,478,957	3,410,695	133,988,856		

				Arts,	Health Care &		Administrative Support,	Management of	Professional,	Real Estate,	
	Public	Other	Accommodations			Educationa		Companies &	Scientific, &	Rental &	Finance &
	Administration	Services	& Food Services	& Recreation	Assistance	Services	& Remediation Services	Enterprises	Technical Services	Leasing	Insurance
Ada Number of Taxpayers		90	212	34	17		24		13	24	
Gross Tax		1,045,615		86,516	3,867		368,608		52,967	506,713	
Gross Sales											
Gross Sales Alc		15,155,829	78,894,167	1,235,943	55,237		5,265,830		756,670	11,363,424	
Number of Taxpayers		80	120	8	13		12		6	16	5
Gross Tax		996,565	4,226,012	43,461	1,754		108,621		2,111	307,005	347
Gross Sales		14,236,684		620,874	25,059		1,560,131		30,163	4,385,780	4,963
An		14,200,004	00,011,004	020,014	20,000		1,000,101		00,100	4,000,700	4,000
Number of Taxpayers		23	26								
Gross Tax		98,570	146,325								
Gross Sales		1,408,145	2,090,358								
Att											
Number of Taxpayers		33	61	7			5			6	
Gross Tax		427,338		2,152			75,851			106,662	
Gross Sales		6,181,629	17,496,250	30,748			1,571,858			1,523,736	
Ben											
Number of Taxpayers		9	10								
Gross Tax		59,426	16,504								
Gross Sales		889,275	235,778								
Boli											
Number of Taxpayers		60	124	23	7		10		5	12	
Gross Tax		844,823	2,959,360	27,089	0		189,084		8,052	164,817	
Gross Sales		12,785,186	42,276,575	386,982	0		2,701,201		115,028	2,357,413	
Calho											
Number of Taxpayers		27	36								
Gross Tax		116,868	290,498								
Gross Sales		1,706,415	4,149,973								
Car											
Number of Taxpayers		14	23				6		4		
Gross Tax		30,813	72,229				111,623		10,085		
Gross Sales		448,731	1,031,840				1,594,610		144,071		
Chickas											
Number of Taxpayers		38	46							12	
Gross Tax		443,596	713,833							46,260	
Gross Sales		9,227,441	10,197,620							719,714	
Choc											
Number of Taxpayers		17	13		4						
Gross Tax		134,312	214,616		490						
Gross Sales		1,944,069	3,065,948		7,002						
Claibo		10	50	7							
Number of Taxpayers Gross Tax		10 58,860		7 818							
Gross Sales		840,859		11,687							
Cla		040,009	5,175,604	11,007							
Number of Taxpayers		37	19				5		6		
Gross Tax		209,995	515,732				18,367		202,559		
Gross Sales		2,999,923	7,367,606				262,392		3,718,159		
Citos Gales		2,000,020	.,007,000				202,002		0,110,100		
Number of Taxpayers	5	36	73	5	5		7		4	5	
Gross Tax		538,790		86	0		20,424		2,690	76,962	
Gross Sales		7,732,547		1,228	0		291,769		38,430	1,099,460	
Coaho	011,011	.,.02,077	22,122,001	1,220	0		201,709		30,+30	.,000,400	
Number of Taxpayers		59	115	21			11		6	12	
Gross Tax		460,538		437,765			166,378			259,945	
Gross Sales		6,656,667		6,253,787			2,376,827		11,473	3,713,506	
Cop		.,,		2,230,701			2,0.0,021		,	.,	
Number of Taxpayers		61	82	6	4		8		5	9	
Gross Tax		397,704		905	1,972		34,933			114,733	
		5,681,486		12,928	28,173		499,045		26,972	1,639,038	

		Agriculture,	Mining,							
	Total for	Forestry, Fishing,	Quarrying,	Utilities	Construction	Manufacturing	Wholesale Trade	Retail Trade	Transportation &	Information
	County	and Hunting	Oil & Gas Extraction						Warehousing	
Covington										
Number of Taxpayers	441		4	5	27	12	30	245		
Gross Tax	11,653,543		16,424	117,179	1,107,167	20,754	349,512	6,962,086		
Gross Sales	208,185,586		234,628	2,113,938	28,696,387	296,493	10,420,029	122,237,900		
Desoto										
Number of Taxpayers	3,665	9	5	10	284	199	478	1,603	23	26
Gross Tax	177,309,629	38,536	43,630	4,793,770	9,007,319	1,218,810	7,833,622	111,014,914	651,630	7,851,615
Gross Sales	2,697,270,979	550,520	623,285	73,624,676	213,965,862	17,607,859	124,892,815	1,645,452,608	9,312,539	112,165,932
Forrest										
Number of Taxpayers	2,240	4	7	8	152	96	171	1,079	19	7
Gross Tax	87,138,941	1,317	110,892	3,786,297	6,126,519	1,371,319	8,094,259	45,445,386	34,141	4,705,057
Gross Sales	1,426,199,210	18,810	1,584,170	62,368,649	158,492,527	20,900,098	145,546,765	717,154,754	487,722	67,215,096
Franklin										
Number of Taxpayers	152		5	4	15	8	4	69		
Gross Tax	2,525,411		59,862	80,209	526,806	25,217	1,520	1,215,760		
Gross Sales	41,174,768		1,095,746	1,254,594	11,921,926	360,246	21,716	17,704,860		
George										
Number of Taxpayers	474	6		11	50	19	43	221	4	
Gross Tax	19,052,086	8,038		1,016,620	3,555,592	116,551	1,251,336	10,357,045	6,973	
Gross Sales	341,536,164	114,830		14,739,663	96,576,297	1,986,452	33,103,929	155,756,593	99,620	
Greene										
Number of Taxpayers	112							77		
Gross Tax	2,502,354							1,922,989		
Gross Sales	36,031,540							27,550,650		
Grenada										
Number of Taxpayers	701			5	38	29	51	354		
Gross Tax	25,803,369			570,300	736,309	222,983	830,614	17,841,570		
Gross Sales	409,889,141			8,871,848	18,042,889	3,925,275	18,772,215	279,396,878		
Hancock										
Number of Taxpayers	1,152	5	5	6	122	47	47	473	6	5
Gross Tax	32,592,972	11,217	3,392	1,966,359	5,382,759	363,472	142,814	17,057,130	8,576	1,131,050
Gross Sales	541,702,317	160,240	48,456	30,039,468	145,934,102	5,193,046	2,116,029	248,658,036	122,509	16,157,864
Harrison										
Number of Taxpayers	5,169		13	11	510	220	324	2,257	39	32
Gross Tax	265,229,114		261,901	9,167,607	23,119,990	3,647,054	11,863,267	147,964,079	361,911	11,690,259
Gross Sales	4,220,034,426		3,741,440	133,749,031	621,432,617	58,094,825	187,553,910	2,223,225,667	6,019,305	167,003,798
Hinds										
Number of Taxpayers	7,016	5	26	15	399	231	1,179	3,020	24	55
Gross Tax	306,051,017	234	433,088	12,573,809	18,388,949	2,582,620	37,022,429	141,700,734		46,203,534
Gross Sales	4,829,112,996	3,343	6,249,548	196,881,714	454,135,219	37,199,820	569,261,690	2,229,722,802	1,147,418	660,050,487
Holmes										
Number of Taxpayers	387		4	14			29			
Gross Tax	5,825,027		34,745	193,742	274,938	34,499	466,634	4,038,893		
Gross Sales	93,303,833		625,868	3,008,717	7,581,838	563,293	10,234,474	59,019,735		
Humphreys										
Number of Taxpayers	233			5	16	9	16	105		5
Gross Tax	3,493,223			90,351	264,885	19,821	187,546	2,032,893		443,988
Gross Sales	57,834,396			1,406,764	5,931,168	283,156	6,100,865	31,144,679		6,342,680
Issaquena										
Number of Taxpayers	16							8		
Gross Tax	503,483							37,356		
Gross Sales	13,633,290							537,906		
Itawamba										
Number of Taxpayers	460			10	54	21	26	218		
Gross Tax	10,716,698			261,475	506,680	88,949	130,263	7,415,421		
Gross Sales	164,229,054			5,114,427	10,601,756	1,611,000	2,638,263	111,000,892		
Jackson										
Number of Taxpayers	2,866		4	9	238	122	177	1,326	10	10
Gross Tax	99,854,189		16,113	2,447,241	11,726,152	936,657	2,729,654	58,668,428	82,928	4,942,869
Gross Sales	1,616,430,504		230,179	36,903,811	311,912,659	13,493,508	41,489,790	879,097,252	1,184,687	70,612,412

	Real Estate,	Professional,	Management of	Administrative Support,		Health Care &	Arts,				
Finance &	Rental &	Scientific, &	Companies &	Waste Management,	Educational	Social	Entertainment,	Accommodations	Other	Public	
nsurance	Leasing	Technical Services	Enterprises	& Remediation Services	Services	Assistance	& Recreation	& Food Services	Services	Administration	
											Covingt
	7			6			10	48	32		Number of Taxpayers
	70,826			18,368			132,029	1,313,601	873,901		Gross Tax
	1,011,794			262,407			1,886,124	18,765,725	12,653,703		Gross Sales
											Desc
9	69	64		72	9	35	65	447	251	7	Number of Taxpayers
63,533	742,443	125,498		1,097,103	0	0	517,293	25,853,719	6,052,641	403,555	Gross Tax
907,611	10,807,120	1,792,828		15,682,233	0	0	7,389,897	369,449,036	86,515,655	6,530,503	Gross Sales
											Forre
6	31	34		47	14	15	42	340	160	7	Number of Taxpayers
13,628	1,459,272	420,591		631,601	0				4,122,075		Gross Tax
194,683	23,729,415	6,008,438		9,029,090	0	0	3,277,241	149,859,169	58,946,303	1,386,280	Gross Sales
											Frank
	4							18	7		Number of Taxpayers
	983							63,375	16,691		Gross Tax
	14,043							905,358	238,442		Gross Sales
											Georg
	12			4		4			41		Number of Taxpayers
	153,825			17,548		0			490,615		Gross Tax
	2,197,506			250,688		0	196,446	20,143,719	7,025,705		Gross Sales
											Greer
								12	12		Number of Taxpayers
								136,892	113,967		Gross Tax
								1,955,598	1,832,352		Gross Sales
											Grena
4	9			4		9	11	104	70		Number of Taxpayers
1,548	533,813			194,155		0			967,581		Gross Tax
22,112	7,625,897			2,773,643		0	271,880	42,239,555	13,932,286	i	Gross Sales
											Hanco
	46	17		21	4	6			71		Number of Taxpayers
	253,911	42,403		108,106					563,560		Gross Tax
	3,627,293	605,761		1,544,370	0	72,511	11,483,328	67,282,570	8,104,096	549,242	Gross Sales
											Harriso
12	181	69		88					403		Number of Taxpayers
79,658	4,544,629			1,280,811	0	36,963			7,659,444		Gross Tax
1,137,968	67,518,559	3,027,237		18,297,302	0	528,037	29,067,932	587,102,067	109,567,092	2,966,279	Gross Sales
											Hind
15	96	127		121	38				563		Number of Taxpayers
303,510	2,419,486	851,790		2,515,153					9,470,437		Gross Tax
4,335,855	35,290,651	12,252,914		35,946,952	0	597,329	6,943,941	433,336,872	135,961,849	9,504,332	Gross Sales
							_				Holme
							7		28		Number of Taxpayers
							549		78,895		Gross Tax
							7,844	3,862,432	1,209,249		Gross Sales
											Humphre
							6		17		Number of Taxpayers
							4,832		72,017		Gross Tax
							69,022	4,079,557	1,115,175		Gross Sales
											Issaque
											Number of Taxpayers
											Gross Tax
											Gross Sales
											Itawam
	4	4		9			7		40		Number of Taxpayers
	25,277	1,179		42,725			23,578		225,246		Gross Tax
	361,094	16,849		610,351			336,827	19,041,217	3,228,034		Gross Sales
											Jacks
11	89	49		36		29			206		Number of Taxpayers
95,506	710,966			816,392					2,673,799		Gross Tax
1,364,369	10,175,046	4,387,155		11,662,746	0	0	4,461,101	190,935,865	38,197,131		Gross Sales

		Agriculture,	Mining,							
	Total for County	Forestry, Fishing, and Hunting	Quarrying, Oil & Gas Extraction	Utilities	Construction	Manufacturing	Wholesale Trade	Retail Trade	Transportation & Warehousing	Information
Jasper										
Number of Taxpayers	317		12	12	32	16	24	148		5
Gross Tax	8,799,359		363,201	191,688	2,424,963	423,735	402,911	3,757,217		601,767
Gross Sales	161,845,982		5,188,588	3,010,319	66,904,521	6,239,697	7,903,767	54,920,009		8,596,678
Jefferson										
Number of Taxpayers	141			5	6	5	9	65		
Gross Tax	2,153,796			522,915	308,118	5,166	4,969	997,465		
Gross Sales	37,521,025			9,654,149						
Jefferson Davis	,			-,,	-,,					
Number of Taxpayers	226			6	13		13	121		
Gross Tax	3,475,883			92,346			57,949			
Gross Sales	52,407,144			1,400,287			894,336			
Jones	02,407,144			1,400,207	0,010,000		004,000	00,000,007		
	1 792		67	20	146	02	147	0.07	10	10
Number of Taxpayers	1,783		67	20				827		13
Gross Tax	77,018,902		8,622,724	2,493,861	4,145,893					2,506,938
Gross Sales	1,186,354,871		123,181,769	35,950,212	88,951,189	43,872,005	116,496,291	575,174,658	186,181	35,813,402
Kemper										
Number of Taxpayers	154			4	17	5	11	68		
Gross Tax	7,103,017			69,488	4,676,844	549,341	30,974	1,470,354		
Gross Sales	284,968,750			1,126,145	220,955,614	35,259,446	962,830	22,293,081		
Lafayette										
Number of Taxpayers	1,288			11	146	42	63	584		17
Gross Tax	58,809,345			1,426,495	7,955,367	382,440	815,941	31,291,557		2,698,754
Gross Sales	962,448,244			20,381,372	213,444,212	5,472,184	12,669,618	468,476,233		38,553,625
Lamar										
Number of Taxpayers	1,564	5	8	9	140	69	93	785	3	14
Gross Tax	80,155,516	1,514	83,800	300,424	3,925,808	761,931	893,999	59,948,559	357	1,229,685
Gross Sales	1,206,567,798	21,630	1,197,148	4,456,242	84,373,256	11,097,269	13,645,305	883,172,298	5,107	17,566,927
Lauderdale										
Number of Taxpayers	2,214			15	165	80	155	1,071	9	20
Gross Tax	93,515,942			2,949,837	3,808,435	1,104,243	6,368,475	58,260,266	102,761	2,967,500
Gross Sales	1,447,901,816			44,525,282	91,771,236			882,879,129		42,392,856
Lawrence										
Number of Taxpayers	264			6	15	13	12	141		
Gross Tax	4,202,771			104,769				2,543,311		
Gross Sales	67,600,167			1,604,604						
	07,000,107			1,004,004	13,429,072	394,000	1,154,025	30,009,042		
Leake	201			40		40	20	100		4
Number of Taxpayers	381	4		10						4
Gross Tax	10,961,333			634,524						294,973
Gross Sales	170,513,034	70,006		9,361,364	15,095,583	2,668,727	8,060,860	107,462,103		4,213,900
Lee										
Number of Taxpayers	3,604			14						48
Gross Tax	130,214,443	3,473		3,019,222		2,108,852	9,189,800	81,550,976	46,072	7,439,489
Gross Sales	2,045,626,082	49,616		53,099,217	120,754,201	48,911,454	154,148,864	1,240,242,059	658,177	106,278,415
Leflore										
Number of Taxpayers	892	4		6	51	40	62	464	7	
Gross Tax	29,597,104	3,796		1,058,229	1,350,241	447,255	3,236,359	17,360,516	186,934	
Gross Sales	497,445,317	103,643		16,765,532	34,786,376	10,895,870	68,419,158	273,362,320	2,670,491	
Lincoln										
Number of Taxpayers	923		11	4	75	35	62	452		
Gross Tax	37,861,994		614,975	571,170	1,724,542	495,063	1,701,626	25,135,927		
Gross Sales	607,149,728		8,820,926	8,759,853	40,629,336	12,962,881	37,373,179	388,726,482		
Lowndes										
Number of Taxpayers	1,879		6	10	172	70	121	896	10	6
Gross Tax	66,444,026		34,195	2,114,972						2,135,315
Gross Sales	1,084,757,756		488,500	35,519,216						
Madison	.,		-00,000	-0,0.0,210		20,.02,110	00,000,010	2.0,000,004	504,000	20,004,400
	3,308	4	12	0	258	131	200	1 6 4 6		32
Number of Taxpayers				8						
Gross Tax	138,932,596			2,504,444						6,190,486
Gross Sales	2,134,493,187	70,058	15,593,178	38,343,092	239,626,352	24,418,344	103,834,233	1,219,423,539	144,820	88,441,329

					Arts,	Health Care &		Administrative Support,	-	Professional,	Real Estate,	
	Public		Other	Accommodations		Social	Educational		Companies &	Scientific, &	Rental &	Finance &
Ja	Iministration	5 4	Services	& Food Services	& Recreation	Assistance	Services	& Remediation Services	Enterprises	Technical Services	Leasing	nsurance
Number of Taxpayers		25		18	4			7				
Gross Tax			133,1	426,426	2,614			47,367				
Gross Sales			1,929,2	6,091,797	37,343			676,677				
Jeffe		,	.,,-	-,,				,				
Number of Taxpayers		13		32								
Gross Tax		,064		84,446								
Gross Sales			215,1	1,206,369								
Jefferson D												
Number of Taxpayers		27		29	4							
Gross Tax		,912	65,9	329,382	1,200							
Gross Sales		,604	941,6	4,705,463	17,150							
J												
Number of Taxpayers	5	142	1	188	13	14		29		20	37	7
Gross Tax	9,342	,905	3,703,9	6,401,955	110,622	0		364,307		150,477	880,468	3,784
Gross Sales	133,464	,024	53,173,0	91,421,100	1,580,312	0		5,206,396		2,150,402	12,578,115	54,062
Ker												
Number of Taxpayers		16		29								
Gross Tax		,025	63,0	150,299								
Gross Sales		,353	900,3	2,147,135								
Lafa												
Number of Taxpayers		75		193	28	11	6	22		56	19	8
Gross Tax		,177	1,491,1	9,957,426	199,499	2,296	0	232,719		1,946,813	64,908	6,270
Gross Sales		,525	21,302,5	142,248,938	2,849,990	32,799	0	3,324,556		27,811,618	927,260	89,567
La												
Number of Taxpayers		83		197	11	23		44		37	32	7
Gross Tax		,603	1,306,6	10,227,563	105,320	22,153		504,548		79,466	742,003	18,722
Gross Sales		,844	18,677,8	146,108,039	1,504,578	316,464		7,207,834		1,153,976	15,752,731	267,459
Lauder												
Number of Taxpayers		194	1	305	51	28	8	38		28	36	9
Gross Tax		,589	3,460,5	12,048,226	167,867	7,280	0	623,422		135,667	1,403,190	8
Gross Sales		,725	49,458,7	172,117,511	2,398,099	103,995	0	8,906,023		1,938,099	28,281,903	119
Lawr												
Number of Taxpayers		24		33				4				
Gross Tax		,699	202,6	411,989				39,969				
Gross Sales		,402	2,957,4	5,885,564				570,986				
L												
Number of Taxpayers		32		41							4	
Gross Tax			346,0	1,139,685							79,133	
Gross Sales		,489	4,959,4	16,281,221							1,130,476	
Number of Taxpayers		208		570	61		5	70		61	138	20
Gross Tax			4,184,1	14,443,826	114,358		0	641,007		676,671	1,767,805	73,139
Gross Sales		,664	62,985,6	206,340,008	1,633,692	293,990	0	9,157,242		9,666,728	30,146,286	1,044,847
Le		- 4		105							10	
Number of Taxpayers		71		125	22	4		11		6	13	
Gross Tax			1,015,1	2,794,361	24,223	0		97,877		31,666	651,175	
Gross Sales		,456	14,543,4	39,919,450	346,040	0		1,398,240		452,371	14,541,170	
Lir		101		400	-	_		10		15	~~~	
Number of Taxpayers		101		100	7	7		16		15	26	
Gross Tax			2,313,7	3,392,316	3,136	0		232,935		95,201	319,130	
Gross Sales		,371	34,092,3	48,461,662	44,805	0		3,327,646		1,360,021	4,559,004	
Low							-					-
Number of Taxpayers		155		264	40		6	26		29	41	4
Gross Tax			2,326,0	7,542,003	114,954	0	0	383,660		172,845	751,609	0
Gross Sales		,218	33,259,2	107,741,607	1,642,194	0	0	5,480,864		2,469,211	12,117,597	0
Mac		105				-	. –					
							15	64	1	85	57	10
Number of Taxpayers Gross Tax		183	1 4,298,3	376 19,162,209	46 234,042	32 18,530	71	1,070,392		910,190	2,266,071	92,622

		Agriculture,	Mining,							
	Total for County	Forestry, Fishing, and Hunting	Quarrying, Oil & Gas Extraction	Utilities	Construction	Manufacturing	Wholesale Trade	Retail Trade	Transportation & Warehousing	Information
Marion	ooung	und Hundrig							Traiteriouening	
Number of Taxpayers	673		23	16	42	38	42	327		
Gross Tax	22,694,519		664,351	1,390,587	1,993,738	639,042	1,803,368	12,500,051		
Gross Sales	368,703,144		9,492,264	25,626,910	50,021,056	11,246,657	31,909,694	187,442,822		
Marshall										
Number of Taxpayers	727	5			69	35	53	387		
Gross Tax	17,611,113	5,668			4,198,367	297,336	235,045	9,592,683		
Gross Sales	312,548,109	80,977			114,754,376	8,823,568	3,380,977	138,386,010		
Monroe										
Number of Taxpayers	878		8	12	77	47	41	432	4	;
Gross Tax	19,628,703		149,608	228,358	1,617,443	216,968	534,317	12,648,228	1,768	762,11
Gross Sales	312,859,870		2,137,260	3,471,240	39,255,942	3,810,373	11,086,050	190,819,164	25,260	10,887,34
Montgomery										
Number of Taxpayers	289			10	21	12	19	143		
Gross Tax	6,611,087			164,012	228,709	112,939	287,061	4,150,870		
Gross Sales	100,351,484			2,685,781	4,842,752	1,613,411	6,805,892	60,049,266		
Neshoba										
Number of Taxpayers	602				54	21	41	315		
Gross Tax	24,196,644				1,403,341	134,253	1,611,156	16,345,510		781,01
Gross Sales	390,801,440				30,835,777	2,268,719	35,139,759	252,285,966		11,157,36
Newton										
Number of Taxpayers	418			8	35	23	23	207		
Gross Tax	9,723,502			253,342	696,559	69,285	211,439	6,686,280		
Gross Sales	154,641,316			4,166,775		989,780	4,863,928	101,452,068		
Noxubee					,,		,			
Number of Taxpayers	287			6	25	23	7	142		
Gross Tax	4,843,549			112,254	434,644	109,046		3,003,397		
Gross Sales	77,164,520			1,856,123	11,129,276	2,852,739		43,538,719		
Oktibbeha										
Number of Taxpayers	986			14	83	44	42	420		-
Gross Tax	44,669,915			856,367	5,851,312	466,736		23,966,098		2,158,946
Gross Sales	719,169,505			13,308,543	157,330,554	6,667,651	18,179,981	348,229,087		30,842,08
Panola	.,,					-,,	-, -,	, -,		
Number of Taxpayers	895		6	10	76	41	61	453	4	
Gross Tax	30,123,234		11,723	863,146		321,322		18,632,220		
Gross Sales	476,057,912		167,467	12,995,694	38,240,597	4,593,751	50,746,987	283,893,345		
Pearl River					,					
Number of Taxpayers	1,275		15	8	97	63	113	619	6	
Gross Tax	33,742,368		320,596	701,066		226,776			35,693	1,344,91
Gross Sales	523,484,308		4,579,949	10,991,721	30,788,571	3,245,627		348,772,244		19,213,114
Perry									· · · ·	
Number of Taxpayers	185	4		4	17	7	7	110		
Gross Tax	3,774,567	105,396		131,704		38,663		2,320,161		
Gross Sales	61,237,832			1,902,339		1,437,547	323,174	33,829,265		
Pike		,,			,		/			
Number of Taxpayers	1,143		8	11	73	33	52	617		
Gross Tax	43,939,984		445,280	1,121,780		285,923				1,650,50
Gross Sales	698,422,927		11,962,808	19,299,424	57,704,447	6,089,584	69,542,239	403,683,271		23,578,59
Pontotoc	.,,		,,-90			.,				.,
Number of Taxpayers	661			14	54	33	35	346		
Gross Tax	17,706,392			548,520		105,133				
Gross Sales	279,037,535			9,665,245		1,878,384	15,010,125	172,846,771		
Prentiss	,001,000			2,300,240		.,070,004	. 5,6 16,120	,0.10,771		
Number of Taxpayers	587			12	42	25	20	332	6	
Gross Tax	13,193,038			356,473	569,776	129,922		8,461,021	10,447	
Gross Sales	200,317,158			6,008,608	12,670,826	1,882,337	926,041	126,320,435		
Quitman	200,017,100			3,000,000	12,010,020	1,002,007	520,04 I	120,020,400	140,237	
Number of Taxpayers	177			8	8		10	96		
inumber of Taxpayers	177			8	8		10	96		
Gross Tax	1,957,039			78,984	344,528		10,876	1,118,196		

				Arts,	Health Care &		Administrative Support,	Management of	Professional,	Real Estate,	
	Public	Other	Accommodations		Social	Educational		Companies &	Scientific, &	Rental &	Finance &
	Administration	Services	& Food Services	& Recreation	Assistance	Services	& Remediation Services	Enterprises	Technical Services	Leasing	nsurance
Ma											
Number of Taxpayers		52	81	6	7		7		4	16	4
Gross Tax		901,039	1,710,170	3,994	0		91,160		30,487	192,736	792
Gross Sales		12,912,440	24,430,997	57,054	0		1,303,115		438,549	2,753,368	23,100
Mar											
Number of Taxpayers		59	77	14	5		7				
Gross Tax		351,435	1,326,283	23,723	1,998		80,546				
Gross Sales		5,020,500	18,946,906	338,902	28,547		1,157,326				
Мо											
Number of Taxpayers	7	77	104	13	11		14		6	11	
Gross Tax	312,627	1,028,581	1,907,888	12,000	0		109,658		19,406	74,525	
Gross Sales	5,256,558	15,298,399	27,640,761	188,625	0		1,566,547		277,222	1,064,637	
Montgo											
Number of Taxpayers		18	47		4						
Gross Tax		243,267	785,541		0						
Gross Sales		3,475,242	11,222,019	40	0						
Nesl											
Number of Taxpayers		50	65		7		4		6	10	5
Gross Tax		631,046	2,359,730		0		33,535		35,869	290,580	18,116
Gross Sales	0	9,124,375	33,710,432	907,620	0		485,519		512,408	6,781,864	258,806
Ne											
Number of Taxpayers		47	32	9			10			5	
Gross Tax		443,826	901,869	9,754			11,279		6,620	86,300	
Gross Sales		6,344,688	12,883,841	139,337			161,129		94,568	1,232,861	
Nox											
Number of Taxpayers		24	42								
Gross Tax		259,093	449,955								
Gross Sales		3,921,785	6,427,933								
Oktibl Number of Taxpayers		85	169	18	13	19	27		20	19	
Gross Tax		1,072,746	8,116,886		0		346,778		140,473	320,546	
Gross Sales		15,331,612	115,954,344		0		4,977,819		2,006,762	4,725,086	
Pa		15,551,012	115,954,544	700,200	0	10,000	4,977,019		2,000,702	4,723,000	
Number of Taxpayers	5	71	109	18			13		7	13	
Gross Tax		700,327	3,107,814	45,211			90,248			341,182	
Gross Sales		10,004,669	44,397,343	645,875			1,289,264		989,927	4,874,025	
Pearl F	., ,	.,,	,,				, , -		,.		
Number of Taxpayers		110	156	15	12		16		8	19	6
Gross Tax		1,695,527	3,760,783		0		109,856		14,168	241,467	25,915
Gross Sales		24,321,445	53,725,470		0		1,569,365		202,395	3,449,531	370,208
F											
Number of Taxpayers		12	14				4				
Gross Tax		75,871	283,683				10,795				
Gross Sales		1,083,878	4,052,615				154,208				
Number of Taxpayers	5	97	154	18	9		22		12	20	
Gross Tax	5,702	1,698,871	5,084,626	21,210	0		204,983		53,514	363,545	
Gross Sales	81,462	24,390,786	72,640,613	303,004	0		2,929,565		764,484	5,193,494	
Pon											
Number of Taxpayers		67	66	5			12		8	9	
Gross Tax		794,771	1,669,757	3,862			279,197		26,332	99,917	
Gross Sales		11,512,906	23,853,676	55,172			3,996,316		376,178	1,427,383	
Pre											
Number of Taxpayers		56	64	4			6			7	
Gross Tax		782,551	1,551,535	55,434			45,042			54,568	
Gross Sales		11,327,501	22,164,791	791,920			643,460			779,540	
Quit											
Number of Taxpayers		9	31				5				
Gross Tax		13,434	157,724				2,223				
Gross Sales		191,919	2,253,194				31,763				

		Agriculture,	Mining,							
	Total for	Forestry, Fishing,	Quarrying,	Utilities	Construction	Manufacturing	Wholesale Trade	Retail Trade	Transportation &	Information
	County	and Hunting	Oil & Gas Extraction						Warehousing	
Rankin		_								
Number of Taxpayers	4,109		14	33			450	1,801		27
Gross Tax	214,916,733	14,059	373,720	3,893,625			19,773,176	127,550,221		7,573,803
Gross Sales	3,337,411,613	200,844	5,338,852	63,171,863	250,875,232	64,912,805	316,385,824	1,942,364,384	2,972,729	108,197,179
Scott										
Number of Taxpayers	638		4	10	49	24	36	334	5	
Gross Tax	18,237,618		19,692	463,855	1,314,657	249,233	517,043	12,288,052	28,042	
Gross Sales	298,209,399		281,321	7,472,378	34,717,807	5,313,268	11,414,666	190,593,649	400,601	
Sharkey										
Number of Taxpayers	138				9		16	69		
Gross Tax	2,508,944				196,514		341,324	1,399,126		
Gross Sales	53,551,249				5,287,856		19,133,455	20,661,149		
Simpson										
Number of Taxpayers	639		9	12	45	18	41	339		
Gross Tax	16,515,804		54,775	381,786	1,025,356	93,467	832,918	10,519,902		
Gross Sales	256,692,292		782,505	6,354,307	25,161,248	3,334,386	16,867,026	152,642,828		
Smith										
Number of Taxpayers	247	4	7	15	28	18	14	108		
Gross Tax	5,744,977	6,550	26,163	1,163,511	787,820		549,223	2,240,343		
Gross Sales	108,483,500	93,568	444,698	25,284,546				33,862,205		
Stone	100,400,000	00,000	444,000	20,204,040	20,000,022	000,000	0,007,000	00,002,200		
Number of Taxpayers	386			6	47	18	22	166		
Gross Tax	10,778,139			246,820				7,401,196		
Gross Sales	168,026,290			3,798,553	16,581,888	3,640,058	2,995,443	110,262,572		
Sunflower		_							_	
Number of Taxpayers	577	5		5				288		
Gross Tax	13,482,824			487,700	962,667			8,075,921		
Gross Sales	226,172,083	327,201		7,616,637	24,294,567	6,343,832	22,530,285	122,079,510	1,246,756	
Tallahatchie										
Number of Taxpayers	281			8	24	5	13	153		
Gross Tax	3,649,761			139,219	309,621	71,117	302,835	2,023,503		
Gross Sales	61,522,729			2,070,943	8,389,472	3,302,627	5,814,317	29,925,912		
Tate										
Number of Taxpayers	569			5	48	21	51	279		
Gross Tax	14,625,824			347,748	1,046,728	129,897	118,420	10,042,360		
Gross Sales	229,305,887			5,665,125	27,441,636	1,858,851	2,293,422	150,028,440		
Tippah										
Number of Taxpayers	504			11	34	13	27	282		
Gross Tax	10,452,820			353,871	614,706	17,591	137,142	7,080,571		
Gross Sales	163,320,924			5,060,309	15,346,627	353,603	2,965,975	107,205,987		
Tishomingo										
Number of Taxpayers	531			10	27	24	33	298	4	5
Gross Tax	9,304,424			379,837				5,637,520		498,493
Gross Sales	142,711,024			6,123,941	11,489,502		8,798,396	81,042,312		7,121,32
Tunica	,. 11,024			5,.20,041		0,207,200	0,. 00,000	01,072,012	.00,000	.,,
Number of Taxpayers	343				11	5	17	164		
Gross Tax	12,085,733				919,586					
Gross Sales								46,751,191		
	199,217,413				25,390,091	2,493,296	16,588,907	40,751,191		
Union				_				<i></i>		
Number of Taxpayers	677			7			29	341		001.05
Gross Tax	19,395,867			10,232				12,539,811		661,954
Gross Sales	299,483,569			149,472	28,095,790	3,010,569	12,583,033	186,915,827	714,808	9,456,483
Walthall										
Number of Taxpayers	298		4		17	16	15	147		
Gross Tax	4,620,976		45,624		289,743	54,530	275,445	2,769,279		
Gross Sales	69,429,875		790,390		5,759,727	1,011,645	4,060,542	40,608,858		
Warren										
Number of Taxpayers	1,276		6	7	111	49	85	615	7	14
Gross Tax	47,306,996		30,032	1,627,062	2,621,709	419,453	2,363,934	28,825,760	19,668	1,788,675
Gross Sales	733,283,307		429,034	24,618,776			42,634,460	432,157,866		25,552,498

				Arts,	Health Care &		Administrative Support,	Management of	Professional,	Real Estate,	
	Public	Other	Accommodations		Social	Educational		Companies &	Scientific, &	Rental &	Finance &
	Administration	Services	& Food Services	& Recreation	Assistance	Services	& Remediation Services	Enterprises	Technical Services	Leasing	Insurance
Ra	_	0.15	100	10	10	45	110			101	10
Number of Taxpayers		315		40	48	15	140		92	101	10
Gross Tax		9,761,064		365,738	35,298	0	5,269,478		394,924	2,697,935	146,578
Gross Sales	329,950	140,219,573	309,199,875	5,224,825	504,260	0	75,398,166		5,641,772	44,379,512	2,093,968
Number of Taxpayers	4	66	70	5			6		7	10	
	4 12,027	525,530	1,964,544	17,518			40,651		16,436	158,359	
Gross Sales		7,565,518	28,064,912	250,261			580,731		234,806	2,262,269	
Sha	111,012	7,000,010	20,004,012	200,201			000,701		204,000	2,202,200	
Number of Taxpayers		9	18	4							
Gross Tax		66,577	140,310	4,022							
Gross Sales		1,143,180	2,004,425	57,451							
Sim											
Number of Taxpayers		51	75	5	4		12		5	17	
Gross Tax		402,782	2,046,619	1,061	0		48,013		1,518	233,874	
Gross Sales		5,764,230	29,237,420	15,163	0		685,900		21,685	3,343,701	
s											
Number of Taxpayers		20	16				5		4		
Gross Tax		300,124	226,457				31,508		842		
Gross Sales		11,077,454	3,235,107				450,119		12,033		
S											
Number of Taxpayers		33	48	9	5		10		9	9	
Gross Tax		291,197	1,260,075	29,416	0		42,774		7,834	65,729	
Gross Sales		4,160,199	18,001,078	420,235	0		611,059		111,920	938,991	
Sunfle											
Number of Taxpayers		48		16			4			5	
Gross Tax		446,369	1,219,655	29,203			36,389			98,669	
Gross Sales		6,581,808	17,423,648	417,180			519,837			1,409,550	
Tallaha											
Number of Taxpayers		26	42				6				
Gross Tax Gross Sales		87,598 1,261,826	237,783 3,396,901				124,472				
Gloss Sales		1,201,020	3,390,901				1,778,164				
Number of Taxpayers		67	53	6		4	10			9	
Gross Tax		457,180	1,579,730	4,569		0	80,244			129,251	
Gross Sales		6,539,987	22,567,566	65,274		0	1,146,343			1,846,445	
Tip											
Number of Taxpayers		42	51	6			9			11	
Gross Tax		301,424	1,024,127	13,825			129,611			143,415	
Gross Sales		4,359,742	14,630,390	197,505			1,851,586			2,056,623	
Tishom											
Number of Taxpayers		30	69	9					4	6	
Gross Tax		228,650	1,039,879	378,084					11,059	18,322	
Gross Sales		3,363,053	14,855,419	5,401,205					157,983	261,748	
Tu											
Number of Taxpayers		25		10					4	8	
Gross Tax		28,730		111,976					98,514	11,001	
Gross Sales		567,815	99,934,419	1,599,656					1,407,337	157,159	
U	-				_		-				-
Number of Taxpayers		65		8	7		7		16	12	14 224
Gross Tax		533,407		7,746	0		95,593		23,358	162,054	14,334
Gross Sales Wa	9,964,944	7,700,399	36,472,272	110,651	0		1,365,619		333,680	2,405,256	204,768
Wa Number of Taxpayers		37	38	5					4	5	
Gross Tax		37 122,368		5,496					4 2,502	20,799	
Gross Tax Gross Sales		1,748,121	7,681,258	5,496 78,511					35,746	20,799	
Gloss Sales Wa		1,170,121	1,001,200	10,011					55,740	201,101	
Number of Taxpayers		88	198	26	6		19		14	24	4
Gross Tax		1,342,741		431,382	214		153,950		22,056	688,003	4 100,921
		19,182,019		6,162,600	3,053		2,201,025		315,084	9,862,582	1,441,726

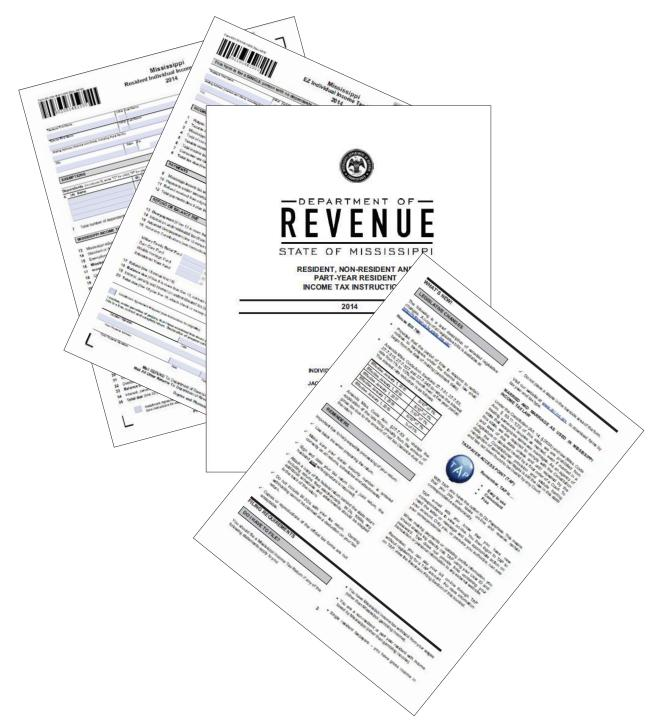
		Agriculture,	Mining,							
	Total for	Forestry, Fishing,	Quarrying,	Utilities	Construction	Manufacturing	Wholesale Trade	Retail Trade	Transportation &	Information
	County	and Hunting	Oil & Gas Extraction						Warehousing	
Washington										
Number of Taxpayers	1,538	4		7	82	46	181	725	8	7
Gross Tax	44,929,850	8,554		1,435,606	2,727,175	526,617	2,969,932	26,589,443	239,483	2,763,171
Gross Sales	722,355,514	262,484		23,227,780	70,826,078	9,261,336	67,059,460	397,234,269	3,421,187	39,473,866
Wayne										
Number of Taxpayers	511		12	6	30	20	42	260		
Gross Tax	14,657,172		1,133,429	300,402	695,702	203,228	669,631	8,729,852		
Gross Sales	228,223,204		16,191,843	5,119,091	17,526,518	3,366,220	17,638,437	126,402,788		
Webster										
Number of Taxpayers	251			5	23	10	9	141		
Gross Tax	3,844,015			83,075	288,324	59,633	168,524	2,241,708		
Gross Sales	58,138,471			1,258,922	6,743,060	851,903	2,657,218	32,191,816		
Wilkinson										
Number of Taxpayers	198		5	6	13	7		101	4	
Gross Tax	4,276,953		26,786	75,807	938,224	5,446		2,347,142	19,738	
Gross Sales	79,644,635		505,792	1,126,725	24,729,887	77,803		36,373,216	281,966	
Winston										
Number of Taxpayers	399	4		9	38	24	21	196		
Gross Tax	13,085,824	2,779		20,683	1,133,053	231,958	366,252	8,650,118		
Gross Sales	210,752,529	39,705		324,939	25,697,068	3,942,927	5,972,775	136,013,143		
Yalobusha										
Number of Taxpayers	310		5	8	28	8	18	157		
Gross Tax	4,553,391		15,753	137,000	712,085	11,953	55,523	2,749,308		
Gross Sales	74,309,887		290,779	2,094,883	18,870,625	170,752	944,436	39,484,549		
Yazoo										
Number of Taxpayers	621		5	11	57	23	40	302		
Gross Tax	13,177,409		15,181	472,662	1,938,577	77,315	1,563,102	6,350,698		
Gross Sales	229,789,745		225,893	7,589,786	43,630,640	1,109,797	38,240,701	98,857,831		
Total For Counties										
Number of Taxpayers	76,146	179	444	689	5,824	3,157	6,368	36,178	353	479
Gross Tax	\$2,789,824,817	\$696,716	\$18,016,286	\$80,546,565	\$204,931,174	\$35,396,498	\$168,600,442	\$1,623,965,378	\$2,902,279	\$154,940,087
Gross Sales	\$44,435,283,158	\$11,220,381	\$268,792,551	\$1,268,461,060	\$5,276,819,255	\$642,189,135	\$2,938,630,612	\$24,553,826,907	\$43,183,863	\$2,213,435,723
Out Of State										
Number of Taxpayers	15,040	10	290	70	4,658	1,059	2,709	3,522	44	414
Gross Tax	\$224,779,047	\$41,379	\$8,639,486	\$199,483	\$11,264,904	\$9,126,806	\$44,040,037	\$70,488,679	\$399,486	\$34,511,933
Gross Sales	\$3,359,778,105	\$622,419	\$129,507,290	\$2,849,761	\$184,245,851	\$140,920,132	\$685,626,180	\$1,051,147,071	\$5,826,553	\$493,032,324
Total For State										
Number of Taxpayers	91,186	189	734	759	10,482	4,216	9,077	39,700	397	893
Gross Tax	\$3,014,603,864	\$738,095	\$26,655,772	\$80,746,048	\$216,196,078			\$1,694,454,057	\$3,301,765	\$189,452,020
Gross Sales	\$47,795,061,263	\$11,842,801		\$1,271,310,821						\$2,706,468,047

				Arts,	Health Care &		Administrative Support,	Management of	Professional,	Real Estate,	
	Public	Other	Accommodations	Entertainment,	Social	Educational	Waste Management,	Companies &	Scientific, &	Rental &	Finance &
	Administration	Services	& Food Services	& Recreation	Assistance	Services	& Remediation Services	Enterprises	Technical Services	Leasing	Insurance
Washingto											
Number of Taxpayers	7	141	207	57	8		22		12	20	
Gross Tax	85,983	1,774,596	4,549,843	405,142	0		490,262		22,512	293,964	
Gross Sales	1,228,334	26,992,745	64,997,762	5,787,736	0		7,003,748		321,594	4,250,048	
Wayr											
Number of Taxpayers		51	55				7		5	13	
Gross Tax		499,899	1,287,514				184,192		36,796	144,227	
Gross Sales		7,223,786	18,393,060				2,632,822		525,655	2,170,137	
Webst											
Number of Taxpayers		22	18				5		5		
Gross Tax		167,727	427,920				38,587		9,234		
Gross Sales		2,500,782	6,113,142				551,241		131,911		
Wilkinso											
Number of Taxpayers		13	36								
Gross Tax		182,697	276,701								
Gross Sales		3,221,592	3,952,875								
Winsto											
Number of Taxpayers		39	42							8	
Gross Tax		590,770	1,141,915							164,375	
Gross Sales		8,530,219	16,313,070							2,357,881	
Yalobush											
Number of Taxpayers	4	28	36		4		5				
Gross Tax	0	54,983	331,123		0		71,965				
Gross Sales	0	785,474	4,730,332		0		1,028,073				
Yazo											
Number of Taxpayers		38	94	18			11		7	6	
Gross Tax		319,524	1,421,143	7,507			41,482		8,624	120,885	
Gross Sales		5,200,805	20,302,038	107,243			592,595		160,329	1,726,929	
Total For Countie											
Number of Taxpayers	199	5,933	9,982	1,422	658	198	1,296	8	1,066	1,483	230
Gross Tax	\$3,839,033	\$93,350,285	\$335,405,080	\$8,469,324	\$200,361	\$4,606	\$20,629,640	\$21,182	\$7,559,284	\$29,159,205	\$1,191,391
Gross Sales	\$62,577,675	\$1,357,215,795	\$4,792,118,975	\$121,008,814	\$2,862,305	\$65,799	\$295,409,549	\$302,607	\$108,959,806	\$461,170,693	\$17,031,653
Out Of Sta											
Number of Taxpayers	9	260	31	62	86	27	457	4	397	802	129
Gross Tax	\$0	\$2,204,650	\$717,562	\$128,586	\$0	\$2,402	\$4,619,020	\$559	\$3,749,197	\$32,336,738	\$2,308,138
Gross Sales	\$0	\$32,345,060	\$10,253,070	\$1,836,950	\$0	\$34,312	\$66,333,411	\$7,991	\$53,623,988	\$467,965,156	\$33,600,585
Total For Sta											
Number of Taxpayers	208	6,193	10,013	1,484	744	225	1,753	12	1,463	2,285	359
Gross Tax	\$3,839,033	\$95,554,935	\$336,122,643	\$8,597,911	\$200,361	\$7,008	\$25,248,661	\$21,742	\$11,308,481	\$61,495,943	\$3,499,528
Gross Sales	\$62,577.675	\$1,389,560,855	\$4,802.372.045	\$122,845,764	\$2,862,305	\$100,111	\$361,742,960	\$310,598	\$162,583,794	\$929,135,850	\$50,632.238



Income Tax

Income Tax Summary	page 95
Who Pays Income Tax?	page 96
Individual Check-Offs & Offsets	page 97
Individual Income by County	page 98
Corporate & Franchise by Industry	page 99
Corporate Tax Credits	page 99
Corporate & Franchise by County	page 100





Income Taxes Support the State General Fund

Mississippi enacted the state's first income tax in 1912. At that time, the tax rate was ½ of 1% imposed on all net income in excess of \$2,500. Over 100 years later, the laws have been amended numerous times providing exemptions, deductions, exclusions, inclusions and various filing status classifications. Income tax is imposed on the net taxable income of individuals, corporations, estates and trusts.

The below chart provides the amounts transferred to the State's General Fund, which revenues are utilized by other agencies to provide services to the citizens of Mississippi such as education and public safety.

Individual Income Tax	FY 2015	FY 2014	Change
General Fund	\$1,743,427,423	\$1,666,791,328	4.60%
Income Tax Withheld Job Incentive / Advantage	\$15,520,141	\$12,105,353	28.21%
Income Tax Existing Industry Withholding Rebate	\$0	-\$756,505	
Income Tax Production Company Rebate	\$875,581	\$890,128	-1.63%
MS Major Economic Impact Authority Rebate Fund	\$4,179,600	\$2,575,821	62.26%
Tax Refunds	\$356,321,184	\$383,802,788	-7.16%
Income Tax Withheld Collection Fee	\$583,692	\$473,459	23.28%
Total Individual Income Tax Transfers	\$2,120,907,620	\$2,065,882,371	2.66%
Corporate and Franchise Tax	FY 2015	FY 2014	
General Fund	\$714,085,965	\$677,045,552	5.47%
Tax Refunds	\$68,138,217	\$62,927,490	8.28%
Total Corporate Tax Transfers	\$782,224,183	\$739,973,042	5.71%



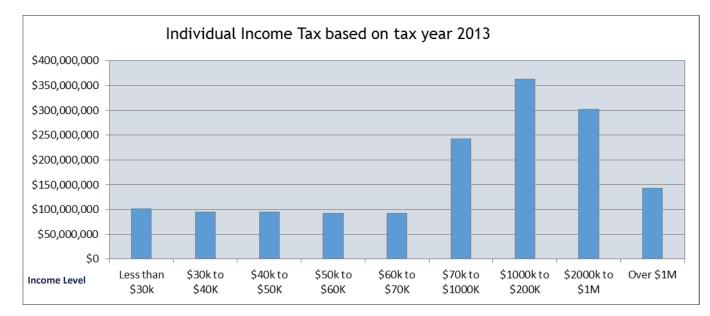
91%

"There is hereby assessed and levied...upon the entire net income of every resident individual, corporation, association, trust or estate...a tax at the following rates:

On the first Five Thousand Dollars (\$ 5,000.00) of taxable income, or any part thereof, at the rate of three percent (3%); On the next Five Thousand Dollars (\$ 5,000.00) of taxable income, or any part thereof, at the rate of four percent (4%); and On all taxable income in excess of Ten Thousand Dollars (\$ 10,000.00), at the rate of five percent (5%.)"

MCA §27-7-5

Who Pays Income Tax?



Income Level of			Number of	
Taxpayers	Tax Paid	%	Taxpayers	%
Less than \$30k	\$101,826,287	6.66%	599,357	43.90%
\$30k to \$40K	\$94,674,810	6.19%	152,417	11.16%
\$40k to \$50K	\$95,496,911	6.25%	112,770	8.26%
\$50k to \$60K	\$92,435,304	6.05%	89,546	6.56%
\$60k to \$70K	\$92,763,622	6.07%	76,422	5.60%
\$70k to \$100K	\$242,785,255	15.88%	156,240	11.44%
\$100k to \$200K	\$362,813,263	23.74%	138,163	10.12%
\$200k to \$1M	\$302,443,035	19.79%	38,012	2.78%
Over \$1M	\$143,219,992	9.37%	2,259	0.17%
	\$1,528,458,479	100%	1,365,186	100%

80.9% of the Individual Income tax is paid by those making over \$50,000 annually. They represent 37% of the total number of taxpayers.

52.9% of the tax is paid by those making over \$100,000 annually. They represent 13% of the total number of taxpayers.

599,357 taxpayers (43.9%) reported income of less than \$30,000 annually. Together they paid 6.66% of the total tax.

Corporate Income Tax based on tax year 2013

	Number of Corporate Taxpayers	Total Income Tax Liability	Tax Due
	34,162	Zero	Zero
20% of taxpayers pay 99% of the Corporate Income Tax.	16,614	Less than \$150	\$368,269
107.	1,671	From \$150 to \$350	\$401,020
	13,867	Over \$350	\$316,158,453

Individual Income

Voluntary Check Offs

An Individual Income Taxpayer may designate a portion of an income tax refund to authorized organizations.

Organization	FY 2015	FY 2014
Wildlife Heritage Fund	\$8,793	\$8,834
Educational Trust Fund	\$12,580	\$11,861
Commission for Volunteer Service Fund	\$3,641	\$3,123
MS Burn Care Fund	\$25,984	\$14,938
Military Family Relief Fund	\$46,669	\$38,127
MS Wildlife, Fisheries and Parks Foundation	\$18,416	\$13,708
MS Bicentennial Celebration Fund	\$2,118	\$1,713
Total Checkoffs	\$118,201	\$92,304

Offsets

An Individual Income Tax refund may be offset or reduced by a taxpayer's delinquent debt due to state agencies or universities.

Organization	FY 2015	FY 2014
Institute of Higher Learning	\$60,119	\$56,503
University of Mississippi	\$134,728	\$94,164
Jackson State University	\$9,843	\$0
Department of Human Services	\$81,770	\$104,243
Medicaid	\$0	\$0
MS Dept of Employment Security	\$2,700,693	\$2,564,917
Collection Fee (DOR)	\$305,949	\$289,948
Total Offsets	\$3,293,103	\$3,109,775

791,412 Individual Tax Refunds Issued

\$346,929,292, Returned to MS Taxpayers

(Tax Year 2013 filed in Calendar 2014)

Individual Income Tax by County

	Returns				Returns		
County	Filed	Gross Income Tax	Net Taxable Income	County	Filed	Gross Income Tax	Net Taxable Income
Adams	11,375	\$14,934,516	\$322,802,541	Marshall	13,037	\$11,796,769	\$264,470,182
Alcorn	12,176	\$13,765,565	\$304,266,603	Monroe	12,566	\$13,741,399	\$305,894,502
Amite	3,761	\$4,643,503	\$101,541,148	Montgomery	3,840	\$3,485,774	\$78,215,663
Attala	6,485	\$6,838,507	\$151,403,930	Neshoba	9,326	\$10,800,621	\$238,400,139
Benton	2,370	\$1,975,997	\$44,879,754	Newton	7,444	\$7,633,198	\$170,943,997
Bolivar	11,857	\$13,144,139	\$288,643,152	Noxubee	3,542	\$2,649,039	\$60,139,585
Calhoun	5,192	\$4,576,723	\$103,888,446	Oktibbeha	15,534	\$20,465,852	\$445,918,834
Carroll	3,116	\$3,899,568	\$85,544,210	Panola	12,599	\$12,504,915	\$277,311,034
Chickasaw	6,800	\$5,300,677	\$121,198,210	Pearl River	17,814	\$22,377,159	\$489,527,868
Choctaw	3,576	\$3,498,870	\$78,442,521	Perry	3,996	\$4,265,243	\$94,497,285
Claiborne	3,056	\$2,353,047	\$52,922,667	Pike	14,532	\$15,363,115	\$337,629,501
Clarke	5,628	\$6,972,895	\$152,979,592	Pontotoc	11,028	\$11,503,885	\$258,972,914
Clay	7,241	\$7,655,629	\$168,466,318	Prentiss	9,199	\$8,722,338	\$196,403,924
Coahoma	8,140	\$8,763,670	\$191,078,882	Quitman	2,321	\$2,118,980	\$46,874,062
Copiah	9,840	\$10,000,563	\$222,309,266	Rankin	55,764	\$97,181,401	\$2,103,441,714
Covington	6,921	\$7,313,269	\$161,721,615	Scott	9,703	\$9,549,533	\$213,920,619
Desoto	65,203	\$99,846,653	\$2,172,090,786	Sharkey	1,388	\$1,422,751	\$31,274,109
Forrest	30,296	\$47,979,202	\$1,029,118,014	Simpson	9,094	\$10,421,125	\$229,919,489
Franklin	2,849	\$3,308,620	\$72,886,695	Smith	5,053	\$6,202,360	\$136,708,266
George	8,181	\$11,495,116	\$250,965,043	Stone	5,811	\$6,370,879	\$141,627,679
Greene	3,414	\$4,159,522	\$91,500,601	Sunflower	7,735	\$6,685,345	\$148,577,610
Grenada	8,524	\$8,873,254	\$196,696,079	Tallahatchie	4,069	\$3,439,866	\$76,719,710
Hancock	15,006	\$20,375,436	\$442,946,307	Tate	9,582	\$10,868,220	\$240,596,724
Harrison	71,225	\$88,052,618	\$1,926,060,505	Tippah	8,099	\$7,944,567	\$178,573,988
Hinds	93,262	\$117,495,511	\$2,554,607,263	Tishomingo	6,900	\$7,027,946	\$157,975,029
Holmes	6,334	\$4,114,594	\$94,356,556	Tunica	3,792	\$4,222,782	\$91,727,475
Humphreys	2,810	\$2,605,206	\$57,501,289	Union	10,023	\$11,042,631	\$246,586,251
Issaquena	449	\$519,446	\$11,361,494	Walthall	4,759	\$4,736,214	\$104,522,477
Itawamba	7,695	\$8,139,253	\$183,392,374	Warren	17,940	\$22,932,675	\$501,237,670
Jackson	50,557	\$73,446,413	\$1,595,327,320	Washington	16,815	\$17,309,975	\$380,336,237
Jasper	6,045	\$6,843,577	\$150,844,871	Wayne	7,368	\$10,248,906	\$221,553,208
Jefferson	2,446	\$1,729,714	\$39,251,218	Webster	3,301	\$3,522,255	\$78,643,746
Jefferson Davis	4,204	\$3,544,709	\$79,202,209	Wilkinson	2,528	\$2,398,441	\$53,167,693
Jones	23,448	\$33,044,576	\$718,027,015	Winston	6,360	\$6,726,691	\$148,972,024
Kemper	2,886	\$2,222,277	\$50,627,512	Yalobusha	4,860	\$4,377,184	\$98,459,708
Lafayette	16,463	\$28,800,567	\$617,348,164	Yazoo	8,057	\$8,709,008	\$192,058,312
Lamar	19,099	\$33,992,352	\$730,637,771				
Lauderdale	28,262	\$39,773,573	\$861,502,930	Total For Counties	1,061,256	\$1,405,114,379	\$30,631,728,393
Lawrence	4,499	\$5,964,649	\$129,942,257				
Leake	7,258	\$8,177,990	\$180,621,602	Total Out-Of-State	136,077	\$143,661,996	\$3,113,206,093
Lee	34,811	\$48,164,887	\$1,049,614,336				
Leflore	9,893	\$12,121,693	\$262,616,902	Grand Total	1,197,333	\$1,548,776,375	\$33,744,934,486
Lincoln	12,199	\$17,424,399	\$378,619,137				
Lowndes	20,788	\$27,988,542	\$607,403,047				
Madison	40,835	\$106,465,488	\$2,242,267,183				
Marion	9,002	\$12,038,362	\$260,503,833				

Corporate Income and Franchise

By Industry Group

Industry Group	Number of Taxpayers	Income Tax	Franchise Tax	Taxes Before Credits	Tax Credits	Taxes After Credits
Agricultural	3,007	\$1,715,932	\$3,603,568	\$5,319,500	\$14,846	\$5,304,654
Mining	750	\$12,495,479	\$13,193,741	\$25,689,220	\$151,297	\$25,537,923
Construction	5,885	\$5,475,928	\$5,904,796	\$11,380,724	\$186,822	\$11,193,902
Manufacturing	4,969	\$113,994,556	\$81,135,104	\$195,129,660	\$13,476,721	\$181,652,939
Public Utilities	1,832	\$31,397,280	\$23,015,362	\$54,412,642	\$9,976,565	\$44,436,077
Wholesale & Retail Trade	7,067	\$90,014,281	\$41,420,113	\$131,434,394	\$13,227,296	\$118,207,098
Finance, Insurance & Real Estate	7,274	\$36,813,244	\$42,526,168	\$79,339,412	\$7,364,404	\$71,975,008
Services	15,220	\$58,270,451	\$39,558,471	\$97,828,922	\$15,785,637	\$82,043,285
Miscellaneous	18,965	\$11,234,083	\$10,283,403	\$21,517,486	\$159,661	\$21,357,825
Totals	64,969	\$361,411,233	\$260,640,727	\$622,051,960	\$60,343,249	\$561,708,711

Corporate Income Tax Credits

Type of Credit	FY 2015	# Accounts	FY 2014	# Accounts	FY 2013	# Accounts
Finance Company Privilege	\$337,053	63	\$762,420	64	\$1,031,035	41
Jobs Tax	\$2,494,462	27	\$2,432,398	24	\$5,762,251	17
Ad Valorem	\$10,718,973	740	\$7,206,943	696	\$6,529,743	282
Gaming	\$7,715,567	9	\$18,585,489	11	\$12,854,386	9
Manufacturing Investment	\$11,704,859	21	\$7,094,731	16	\$9,829,352	9
Bank Share	\$516,676	11	\$192,876	7	\$157,330	6
Rural Economic Development (RED)	\$10,796,344	21	\$3,447,531	22	\$11,120,273	20
Broadband Technology	\$7,838,686	46	\$9,433,296	52	\$4,269,631	10
New Market	\$5,127,053	12	\$6,814,143	10	\$4,552,640	6
* All Other Credits	\$3,093,576	12	\$928,195	6	\$10,491,296	7
Total Corporate Credits	\$60,343,249	962	\$56,898,022	908	\$66,597,937	407

*All Other Credits

The amounts of credits taken by three or less taxpayers are grouped together in order to protect the confidentiality of each taxpayer's financial information. The below listing provides the remaining Corporate Tax Credits available of which nine have been utilized at least once in the past three years.

Airport Cargo Charges	Historical Rehab	Motion Picture Incentive
Brownfield	Import	National Headquarters
Child Care	Insurance	R & D Skills
Enterprise Tax	Insurance Guaranty	Reforestation
Export Port	Job Training	TANF
Financial Institution New Jobs	Land Donation	

The above statistics are based on the Tax Year as reported.

Corporate Income and Franchise Tax by County

	Number of			Taxes Before		Taxes After
County	Taxpayers	Income Tax	Franchise Tax	Credits	Tax Credits	Credits
Adams	434	\$356,131	\$420,397	\$776,528	\$49,493	\$727,035
Alcorn	490	\$159,826	\$408,210	\$568,036	\$85,759	\$482,277
Amite	91	\$9,426	\$29,602	\$39,028	\$512	\$38,516
Attala	163	\$67,886	\$155,363	\$223,249	\$9,648	\$213,601
Benton	39	\$6,238	\$12,244	\$18,482	\$0	\$18,482
Bolivar	733	\$384,255	\$454,852	\$839,107	\$63,024	\$776,083
Calhoun	218	\$47,650	\$132,779	\$180,429	\$3,283	\$177,146
Carroll	64	\$1,356	\$39,504	\$40,860	\$9,126	\$31,734
Chickasaw	295	\$520,396	\$253,764	\$774,160	\$571,087	\$203,073
Choctaw	78	\$89,995	\$60,994	\$150,989	\$9,446	\$141,543
Claiborne	84	\$6,112	\$3,758,525	\$3,764,637	\$0	\$3,764,637
Clarke	90	\$17,962	\$61,753	\$79,715	\$0	\$79,715
Clay	149	\$352,956	\$171,232	\$524,188	\$28,230	\$495,958
Coahoma	665	\$632,930	\$561,911	\$1,194,841	\$9,575	\$1,185,266
Copiah	260	\$145,427	\$169,940	\$315,367	\$18,135	\$297,232
Covington	202	\$58,102	\$196,106	\$254,208	\$9,049	\$245,159
Desoto	1,014	\$1,204,078	\$889,514	\$2,093,592	\$18,754	\$2,074,838
Forrest	936	\$1,114,828	\$1,910,003	\$3,024,831	\$1,522,609	\$1,502,222
Franklin	72	\$163,136	\$87,826	\$250,962	\$21,719	\$229,243
George	168	\$115,419	\$119,338	\$234,757	\$0	\$234,757
Greene	89	\$5,962	\$30,873	\$36,835	\$0	\$36,835
Grenada	246	\$158,176	\$225,854	\$384,030	\$18,232	\$365,798
Hancock	376	\$81,046	\$146,077	\$227,123	\$3,535	\$223,588
Harrison	2,203	\$927,382	\$9,305,162	\$10,232,544	\$1,572,255	\$8,660,289
Hinds	3,796	\$11,095,130	\$8,346,082	\$19,441,212	\$3,187,553	\$16,253,659
Holmes	144	\$43,864	\$124,045	\$167,909	\$116	\$167,793
Humphreys	155	\$55,362	\$279,236	\$334,598	\$0	\$334,598
Issaquena	26	\$37,438	\$17,648	\$55,086	\$0	\$55,086
Itawamba	242	\$49,533	\$239,729	\$289,262	\$9,617	\$279,645
Jackson	1,310	\$2,545,096	\$1,319,689	\$3,864,784	\$93,151	\$3,771,633
Jasper	141	\$58,310	\$287,534	\$345,844	\$21,517	\$324,327
Jefferson	33	\$96,585	\$51,463	\$148,048	\$26,700	\$121,348
Jefferson Davis	67	\$7,881	\$45,940	\$53,822	\$5,605	\$48,217
Jones	640	\$4,388,227	\$1,979,355	\$6,367,581	\$524,092	\$5,843,489
Kemper	60	\$5,923	\$58,610	\$64,532	\$651	\$63,881
Lafayette	655	\$285,259	\$429,702	\$714,961	\$19,238	\$695,723
Lamar	746	\$319,202	\$312,390	\$631,592	\$16,154	\$615,438
Lauderdale	1,021	\$467,232	\$1,362,596	\$1,829,828	\$153,840	\$1,675,988
Lawrence	79	\$11,385	\$42,532	\$53,917	\$2,424	\$51,493
Leake	122	\$113,264	\$110,260	\$223,523	\$18,945	\$204,578
Lee	1,381	\$1,888,995	\$4,378,527	\$6,267,521	\$214,175	\$6,053,346
Leflore	592	\$876,696	\$1,199,280	\$2,075,977	\$194,019	\$1,881,958
Lincoln	495	\$288,461	\$450,966	\$739,427	\$10,601	\$728,826
Lowndes	755	\$247,793	\$699,822	\$947,614	\$31,465	\$916,149
Madison	2,486	\$4,030,825	\$2,942,269	\$6,973,094	\$3,606,741	\$3,366,353
Marion	384	\$42,352	\$552,117	\$594,469	\$14,889	\$579,580
Mississippi Department	of Povenue Annual Pe	nort Fiscal Voar 2015				

Corporate Income and Franchise Tax by County

County	Number of Taxpayers	Income Tax	Franchise Tax	Taxes Before Credits	Tax Credits	Taxes After Credits
Marshall	167	\$193,369	\$309,547	\$502,916	\$5,592	\$497,324
Monroe	357	\$410,535	\$206,418	\$616,953	\$10,041	\$606,912
Montgomery	80	\$9,927	\$39,507	\$49,434	\$1,270	\$48,164
Neshoba	242	\$1,158,998	\$651,035	\$1,810,033	\$59,847	\$1,750,186
Newton	145	\$33,436	\$130,795	\$164,232	\$11,753	\$152,479
Noxubee	85	\$427,706	\$270,232	\$697,938	\$228,347	\$469,591
Oktibbeha	378	\$1,126,913	\$237,044	\$1,363,957	\$16,860	\$1,347,097
Panola	315	\$328,378	\$386,028	\$714,406	\$14,402	\$700,004
Pearl River	474	\$202,101	\$413,888	\$615,989	\$11,094	\$604,895
Perry	56	\$18,421	\$46,787	\$65,209	\$3,673	\$61,536
Pike	525	\$220,542	\$417,089	\$637,631	\$26,381	\$611,250
Pontotoc	286	\$369,399	\$275,803	\$645,202	\$351,819	\$293,383
Prentiss Quitman	286 101	\$31,520 \$13,261	\$113,440	\$144,960 \$199,508	\$0 \$21.255	\$144,960 \$170,252
Rankin	2,892	\$13,201 \$2,017,051	\$186,247 \$2,104,433	\$199,508	\$21,255 \$76,351	\$178,253 \$4,045,132
Scott	332	\$2,017,051	\$2,104,433	\$293,681	\$70,331	\$4,045,152
Sharkey	257	\$148,123	\$96,953	\$245,076	\$3,450	\$241,626
Simpson	228	\$55,166	\$367,249	\$422,414	\$4,798	\$417,616
Smith	95	\$755	\$51,571	\$52,326	\$0	\$52,326
Stone	219	\$146,649	\$228,116	\$374,765	\$2,940	\$371,825
Sunflower	512	\$910,140	\$579,977	\$1,490,117	\$319,193	\$1,170,924
Tallahatchie	141	\$79,015	\$128,214	\$207,228	\$21,879	\$185,349
Tate	124	\$205,791	\$138,326	\$344,117	\$320	\$343,797
Tippah	228	\$159,706	\$433,640	\$593,345	\$10,568	\$582,777
Tishomingo	197	\$234,489	\$280,731	\$515,221	\$175,939	\$339,282
Tunica	322	\$404,231	\$520,765	\$924,995	\$299,333	\$625,662
Union	247	\$612,270	\$282,036	\$894,306	\$559	\$893,747
Walthall	148	\$2,930	\$64,137	\$67,066	\$971	\$66,095
Warren	732	\$140,478	\$1,013,636	\$1,154,114	\$8,667	\$1,145,447
Washington	992	\$728,909	\$875,226	\$1,604,135	\$41,970	\$1,562,165
Wayne	227	\$335,127	\$443,100	\$778,226	\$96,482	\$681,744
Webster	98	\$55,488	\$93,080	\$148,568	\$11,324	\$137,244
Wilkinson	78	\$17,806	\$42,712	\$60,518	\$0	\$60,518
Winston	199	\$1,559,277	\$720,003	\$2,279,281	\$18,990	\$2,260,291
Yalobusha	87	\$255,515	\$82,162	\$337,677	\$1,175	\$336,502
Yazoo	312	\$314,100	\$314,578	\$628,678	\$73,927	\$554,751
Total For Counties	36,653	\$46,574,969	\$57,603,835	\$104,178,804	\$14,114,942	\$90,063,862
Total Out-Of-State	28,316	\$314,836,264	\$203,036,892	\$517,873,156	\$46,228,307	\$471,644,849
Grand Total	64,969	\$361,411,233	\$260,640,727	\$622,051,960	\$60,343,249	\$561,708,711







Gaming Tax Collections and Transfers	page 105
Severance Tax Collections and Transfers	page 106
Severance Distributions to Counties	page 107

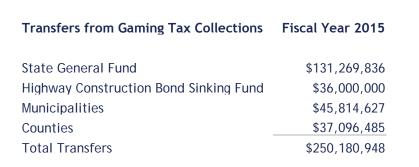


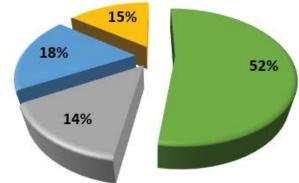




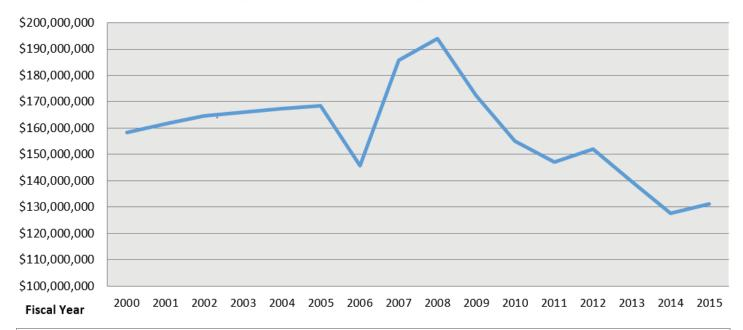
Gaming Taxes

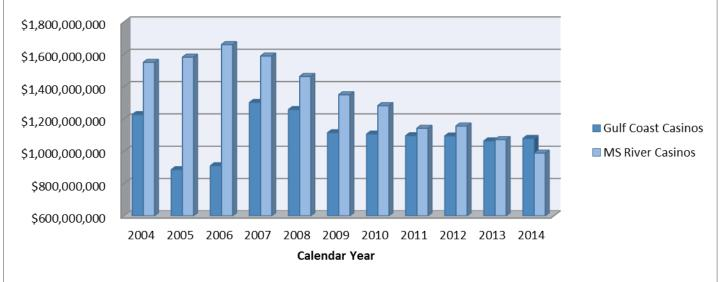
All legal gaming conducted in Mississippi is subject to taxation. All establishments where gaming is conducted and where gambling devices are operated, and manufacturers, sellers and distributors of certain gambling devices and equipment are subject to tax.





State General Fund Highway Construction Bond Sinking Fund Municipalities Counties

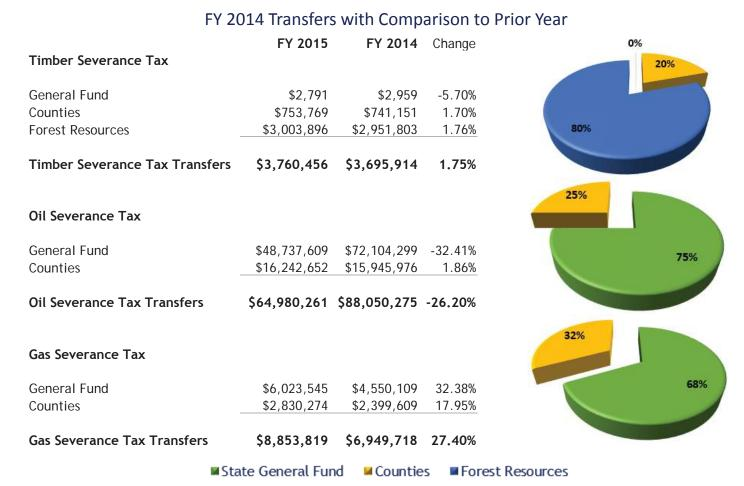


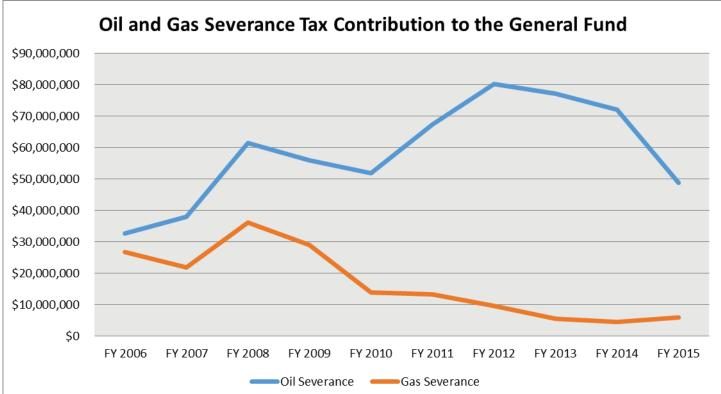


Hurricane Katrina, August 29, 2005 impacted all Coast casinos. The economic recession impacted 2008, 2009, and 2010. The Mississippi River Flood occurred during 2011 and impacted most river casinos.

Severance Taxes

Severance Taxes are imposed on persons who remove or extract certain natural resources from within the soil or waters of Mississippi. Oil and Gas are taxed at 6% of the value determined at the point of production. The tax rates for Timber Severance are determined upon type, quantity or weight of timber products produced and vary by the type of product.





\$10,128	 \$16,128 \$9,088 \$3,218 \$15,034 \$11,016 \$4,415 \$4,415 \$19,490 \$13,298 \$13,298 \$13,298 \$13,298
	\$45,448 \$172,985 \$469,625 \$23,966 \$12,604 \$41 \$368,315 \$678,594
	\$188,763 \$47,284 \$8,940 \$295 \$6,388 \$6,388 \$56,388 \$56,398 \$56,995
	Oktibbeha Panola Pearl River Perry Pontotoc Prentiss Quitman Rankin Scott Simpson Smith
÷707	\$231,080 \$20,125 \$2,735 \$711,207 \$301 \$301 \$301 \$3090 \$3,090 \$201,132 \$4,838 \$7,040 \$2,552
<u> </u>	
\$25,380	\$4,728 \$2,853 \$22,735 \$10,134 \$301 \$4,629 \$15,795 \$4,629 \$3,090 \$3,090 \$3,090 \$3,090 \$3,102 \$3,102 \$555 \$552 \$5552 \$2,55552 \$2,55552 \$2,55552 \$2,5555555555
	\$2,308 \$4,728 \$520,042 \$2,853 \$2,853 \$2,853 \$2,853 \$301,134 \$301,134 \$301,134 \$301,134 \$301,134 \$309 \$3094 \$16,795 \$3,096 \$93,994 \$15,795 \$3,096 \$33,994 \$15,795 \$3,096 \$33,994 \$15,795 \$3,705\$
	\$2,308 \$71,563 \$399,587 \$93,994 \$774

Severance Tax Distributions to Counties



Alcoholic Beverages

ABC Collections and Transfers	page 111
Operations Statement and Prior Year Comparison	page 112
Product Sales and Collections by County	page 113
Permit Fees Distributed to Counties and Municipalities	page 115
Collections and Volume Sales since 1967	page 116
Wet Dry Map for Alcoholic Beverages	page 117





ABC Collections and Transfers

The Mississippi Alcoholic Beverage Control was created for the purpose of enforcing the liquor laws and for the distribution of alcohol products in this state. Along with 17 other states, Mississippi is a control state meaning it exercises complete control over the wholesale distribution of alcoholic beverages. All legal alcohol entering Mississippi from manufacturers must be shipped directly to the ABC's Liquor Distribution Center from which ABC sells the products to licensed retailers for ultimate sale to the public.

An alcoholic beverage is either a distilled spirit or a wine product that contains more than 5% alcohol by weight. Beer and light wine products are not included and are not distributed by the ABC. The excise tax on sparkling wine and champagne is \$1.00 per gallon, other wines are 35 cents per gallon, and distilled spirits are \$2.50 per gallon. Additionally, all alcoholic beverage products are subject to an additional 27% markup on the wholesale purchase of alcoholic beverages. A permit is required to sell alcohol in this state.

. . .

...

The below collections result from the operations of the Liquor Distribution Center and the licensing of retail businesses.

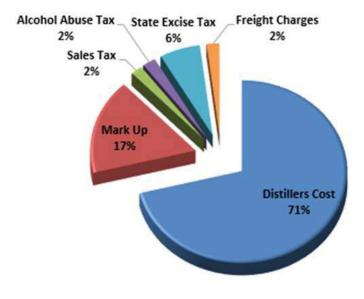
		Fiscal Year 2015	Fiscal Year 2014
Collections and Source			
	Net Proceeds from Sales	\$56,685,955	\$60,319,567
	Excise Tax	\$12,515,225	\$11,965,220
	Permit Filing Fees	\$75,750	\$72,850
	Permit License Fees	\$5,889,835	\$5,638,775
	Alcohol Abuse Tax	\$7,157,153	\$6,691,056
	Sales Tax	\$23,185,457	\$21,756,871
	Interest Earned	\$0	\$4
	Miscellaneous	\$0	\$5
	Permit Fines	\$10,000	\$11,750
	Total Collections	\$105,519,375	\$106,456,098
Transfers			
	Profit	\$58,499,237	\$56,593,732
	Excise Tax	\$12,332,534	\$11,974,808
	Permit Fees	\$3,011,790	\$2,944,890
	Other Interest	\$0	\$4
	Miscellaneous	\$0	\$5
	Permit Fines	\$10,250	\$11,500
	Transferred to General Fund	\$73,853,811	\$71,524,939
	Cities and Counties (Permit Fees)	\$2,854,540	\$2,793,425
	Department of Mental Health (Alcohol Abuse)	\$7,033,933	\$6,695,602
	Department of Revenue (Sales Tax)	\$22,789,072	\$21,773,457
	Total Transfers	\$106,531,356	\$102,787,423

Collections are transferred the month following collection. June 2014 collections were transferred in July 2014, which is the first month of Fiscal Year 2015.

"...It shall specifically be the duty of the Commissioner of Revenue, and he shall have power and authority...to administer and enforce the "Local Option Alcoholic Beverage Control Law," being Section 67-1-1 et seq..." MCA § 27-3-31

Statement of Operations for FY2015 Compared with Prior Year

	Fiscal Yea	r 2015	Fiscal Yea	r 2014
Sales of Alcoholic Beverages		\$312,934,457		\$292,878,741
Cost Of Goods Sold				
Beginning Inventory	\$841,006		\$956,080	
Purchases	\$242,114,268		\$219,040,095	
Freight In	\$154,822		\$156,535	
Cost Of Goods Available For Sale	\$243,110,096		\$220,152,710	
Less: Ending Inventory	\$1,027,886		\$841,006	
Cost Of Goods Sold	_	\$242,082,210	_	\$219,311,704
Gross Profit From Sales		\$70,852,247		\$73,567,037
Less: Freight Out	-	\$14,166,292	-	\$13,247,470
Net Profit From Sales		\$56,685,955		\$60,319,567
Non-Operating Income				
Miscellaneous	\$0		\$5	
Permit Fines	\$10,000		\$11,750	
Total Non-Operating Income	_	\$10,000	_	\$11,755
Net Profit		\$56,695,955		\$60,331,322



Average Cost for a 750 ml bottle of distilled spirits

\$24.36

Distillers Cost	\$17.32
Mark Up	\$4.11
Sales Tax	\$0.43
Alcohol Abuse Tax	\$0.49
State Excise Tax	\$1.53
Freight Charges	\$0.48
Average Cost	\$24.36

ABC Product Sales and Tax Collections by County

Revised

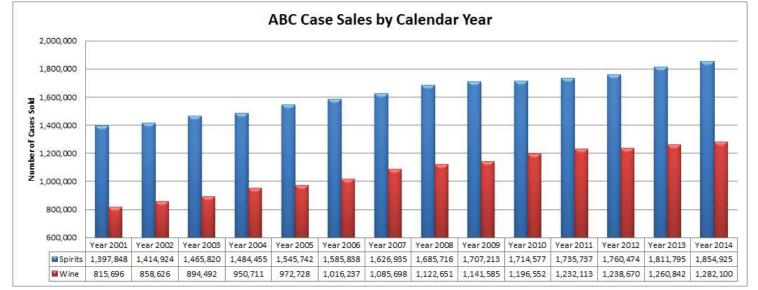
Taxes Collected by ABC from the Sale of Product

County	Number of ABC Gross Permits Sales		7% Sales Tax	Excise Tax	Alcohol Abuse Tax	Total Sales and Tax	Retail Cost of Product	
						Collections		
Adams	58	\$3,543,456	\$263,974	\$146,543	\$81,054	\$4,035,027	\$3,771,053	
Alcorn	24	\$3,515,417	\$262,694	\$157,092	\$80,224	\$4,015,427	\$3,752,733	
Amite	2	\$335,138	\$25,132	\$16,189	\$7,685	\$384,144	\$359,012	
Bolivar	26	\$4,354,108	\$324,630	\$183,603	\$99,843	\$4,962,184	\$4,637,554	
Calhoun	1	\$93,979	\$7,037	\$4,395	\$2,160	\$107,571	\$100,534	
Carroll	3	\$480,638	\$36,102	\$24,130	\$10,979	\$551,849	\$515,747	
Chickasaw	3	\$931,412	\$70,342	\$52,246	\$21,224	\$1,075,224	\$1,004,882	
Claiborne	7	\$678,322	\$50,883	\$33,076	\$15,511	\$777,792	\$726,909	
Clay	11	\$1,918,533	\$143,073	\$81,447	\$43,901	\$2,186,954	\$2,043,881	
Coahoma	23	\$3,334,977	\$250,166	\$162,760	\$76,056	\$3,823,959	\$3,573,793	
Copiah	14	\$2,136,996	\$160,390	\$105,492	\$48,763	\$2,451,641	\$2,291,251	
Desoto	127	\$24,100,622	\$1,791,813	\$946,020	\$550,326	\$27,388,781	\$25,596,968	
Forrest	92	\$10,990,793	\$815,713	\$440,639	\$251,620	\$12,498,765	\$11,683,052	
Grenada	17	\$2,586,385	\$193,578	\$119,880	\$59,140	\$2,958,983	\$2,765,405	
Hancock	66	\$5,503,483	\$401,209	\$215,889	\$125,096	\$6,245,677	\$5,844,468	
Harrison	294	\$35,331,128	\$2,560,034	\$1,265,184	\$809,285	\$39,965,631	\$37,405,597	
Hinds	215	\$49,476,824	\$3,662,788	\$1,817,431	\$1,133,628	\$56,090,671	\$52,427,883	
Holmes	9	\$1,895,635	\$142,663	\$99,142	\$43,239	\$2,180,679	\$2,038,016	
Humphreys	8	\$644,012	\$48,421	\$32,997	\$14,713	\$740,143	\$691,722	
Issaquena	1	\$946	\$70	\$33	\$22	\$1,071	\$1,001	
Itawamba	5	\$112,744	\$8,467	\$5,627	\$2,571	\$129,409	\$120,942	
Jackson	149	\$15,172,224	\$1,128,744	\$605,936	\$346,524	\$17,253,428	\$16,124,684	
Jasper	3	\$462,147	\$34,770	\$23,980	\$10,579	\$531,476	\$496,706	
Jefferson	4	\$504,422	\$38,043	\$27,527	\$11,511	\$581,503	\$543,460	
Jefferson Davis	4	\$1,325,119	\$99,618	\$67,674	\$30,304	\$1,522,715	\$1,423,097	
Jones	25	\$5,821,811	\$436,241	\$277,300	\$132,774	\$6,668,126	\$6,231,885	
Kemper	2	\$363,374	\$27,337	\$18,820	\$8,325	\$417,856	\$390,519	
Lafayette	95	\$12,056,901	\$891,629	\$404,187	\$276,500	\$13,629,217	\$12,737,588	
Lamar	52	\$5,670,383	\$419,134	\$187,500	\$129,703	\$6,406,720	\$5,987,586	
Lauderdale	62	\$9,674,629	\$714,108	\$417,702	\$221,015	\$11,027,454	\$10,313,346	
Lawrence	1	\$0	\$0	\$0	\$0	\$0	\$0	
Lee	103	\$13,536,387	\$1,008,793	\$565,926	\$308,929	\$15,420,035	\$14,411,242	
Leflore	28	\$3,744,106	\$280,333	\$175,210	\$85,432	\$4,285,081	\$4,004,748	
Lincoln	14	\$2,571,509	\$192,065	\$113,513	\$58,722	\$2,935,809	\$2,743,744	
Lowndes	45	\$6,066,368	\$440,270	\$248,518	\$138,398	\$6,893,554	\$6,453,284	
Madison	154	\$25,212,124	\$1,859,966	\$780,992	\$577,718	\$28,430,800	\$26,570,834	
Marion	12	\$1,683,610	\$126,065	\$78,869	\$38,434	\$1,926,978	\$1,800,913	
Marshall	14	\$2,124,661	\$159,711	\$108,527	\$48,386	\$2,441,285	\$2,281,574	
Monroe	7	\$1,322,784	\$99,347	\$66,320	\$30,117	\$1,518,568	\$1,419,221	
Montgomery	4	\$716,301	\$53,751	\$35,237	\$16,339	\$821,628	\$767,877	
Neshoba	13	\$3,358,561	\$251,450	\$156,523	\$77,021	\$3,843,555	\$3,592,105	

ABC Product Sales and Tax Collections by County

		Taxes Col	lected by ABC from	the Sale of Pr	oduct		
County	Number of	ABC Gross	7% Sales Tax	Excise Tax	Alcohol	Total Sales	Retail Cost of
	Permits	Sales			Abuse Tax	and Tax	Product
						Collections	
Noxubee	5	\$916,760	\$68,838	\$45,640	\$20,978	\$1,052,216	\$983,378
Oktibbeha	49	\$7,375,731	\$549,341	\$303,377	\$168,641	\$8,397,090	\$7,847,749
Panola	22	\$3,170,612	\$237,986	\$156,829	\$72,354	\$3,637,781	\$3,399,795
Pearl River	10	\$87,868	\$6,530	\$3,405	\$2,015	\$99,818	\$93,288
Perry	3	\$361,679	\$27,128	\$17,609	\$8,253	\$414,669	\$387,541
Pike	38	\$4,050,591	\$302,493	\$178,083	\$92,648	\$4,623,815	\$4,321,322
Pontotoc	2	\$573,845	\$43,083	\$28,543	\$13,067	\$658,538	\$615,455
Quitman	4	\$474,104	\$35,667	\$24,584	\$10,852	\$545,207	\$509,540
Rankin	41	\$523,018	\$36,784	\$17,027	\$11,966	\$588,795	\$552,011
Sharkey	2	\$525,013	\$39,481	\$26,986	\$12,005	\$603,485	\$564,004
Sunflower	20	\$2,585,533	\$193,884	\$125,123	\$59,114	\$2,963,654	\$2,769,770
Tallahatchie	6	\$711,097	\$53,477	\$36,592	\$16,235	\$817,401	\$763,924
Tate	11	\$1,788,944	\$134,165	\$86,969	\$40,716	\$2,050,794	\$1,916,629
Tippah	5	\$912,988	\$68,716	\$47,873	\$20,790	\$1,050,367	\$981,651
Tishomingo	3	\$503,519	\$37,901	\$26,423	\$11,495	\$579,338	\$541,437
Tunica	33	\$4,547,268	\$338,226	\$180,152	\$104,384	\$5,170,030	\$4,831,804
Union	8	\$1,375,864	\$103,121	\$65,903	\$31,368	\$1,576,256	\$1,473,135
Warren	56	\$6,069,501	\$452,071	\$249,738	\$138,846	\$6,910,156	\$6,458,085
Washington	42	\$7,241,227	\$541,067	\$322,658	\$165,573	\$8,270,525	\$7,729,458
Wayne	7	\$1,260,066	\$94,554	\$61,805	\$28,858	\$1,445,283	\$1,350,729
Wilkinson	4	\$275,725	\$20,587	\$12,007	\$6,359	\$314,678	\$294,091
Winston	10	\$1,249,624	\$94,200	\$67,619	\$28,462	\$1,439,905	\$1,345,705
Yalobusha	7	\$773,925	\$58,139	\$39,035	\$17,588	\$888,687	\$830,548
Yazoo	15	\$2,226,986	\$167,464	\$114,499	\$50,815	\$2,559,764	\$2,392,300
Common Carrier &							
Native Wineries				\$6,670		\$6,670	
Totals	2,200	\$312,934,457	\$23,185,457	\$12,515,225	\$7,157,153	\$355,792,292	\$332,600,165

Taxes Collected by ABC from the Sale of Product



Mississippi Department of Revenue Annual Report Fiscal Year 2015

ABC Permit Fees Distributed to Counties and Municipalities

Counties

Revised

Municipalities

0 d a 1 a 1 a 1	¢4.050		¢0	Culferent	¢150.005	Dittalsana	¢000
Adams Alcorn	\$4,050 \$0	Abbeville Aberdeen	\$0 \$3,375	Gulfport Guntown	\$150,825 \$2,250	Pittsboro Plantersville	\$900 \$450
Amite	\$0 \$0	Alligator	\$900	Hattiesburg	\$2,250	Pope	\$450
Bolivar	\$0 \$1,125	Anguilla	\$900 \$0	Hazlehurst	\$4,050	Port Gibson	\$3,600
Calhoun	\$0	Baldwyn	\$4,950	Heidelburg	\$900	Potts Camp	\$900
Carroll	\$0 \$0	Bassfield	\$1,800	Hernando	\$14,625	Prentiss	\$1,800
Chickasaw	\$225	Batesville	\$9,675	Hollandale	\$1,800	Richton	\$1,350
Claiborne	\$225	Bay St. Louis	\$43,800	Holly Springs	\$6,300	Ridgeland	\$142,350
Clay	\$900	Beaumont	\$900	Horn Lake	\$10,800	Ripley	\$2,700
Coahoma	\$9,900	Belzoni	\$3,825	Indianola	\$6,975	Rollingfork	\$1,575
Copiah	\$225	Benoit	\$0	Inverness	\$0	Rosedale	\$900
Desoto	\$2,475	Benton	\$0	Isola	\$0	Ruleville	\$1,800
Forrest	\$4,275	Bentonia	\$900	Itta Bena	\$900	Saltillo	\$2,925
Grenada	\$0	Biloxi	\$494,100	luka	\$1,800	Sardis	\$1,350
Hancock	\$32,010	Boyle	\$675	Jackson	\$258,250	Schlater	\$900
Harrison	\$13,950	Brandon	\$3,600	Jonestown	\$900	Scooba	\$0
Hinds	\$450	Brookhaven	\$9,450	Kilmichael	\$0	Senatobia	\$5,850
Holmes	\$0	Brooksville	\$1,800	Lambert	\$900	Senatobia	\$0
Humphreys	\$450	Burnsville	\$900	Laurel	\$20,475	Shannon	\$900
Issaquena	\$450	Byhalia	\$1,800	Leland	\$7,425	Shaw	\$900
Itawamba	\$0	Byram	\$9,675	Lexington	\$900	Shelby	\$1,800
Jackson	\$15,750	Caledonia	\$900	Liberty	\$900	Shuqualak	\$900
Jasper	\$2,700	Canton	\$11,700	Long Beach	\$15,525	Silver City	\$225
Jefferson	\$900	Carrollton	\$900	Louise	\$0	Soso	\$1,800
Jefferson Davis	\$0	Centreville	\$0	Louisville	\$4,950	Southaven	\$56,925
Jones	\$450	Charleston	\$2,250	Lula	\$900	Starkville	\$57,600
Kemper	\$0	City Of Pontotoc	\$1,800	Maben	\$900	Sturgis	\$900
Lafayette	\$4,950	Clarksdale	\$13,500	Macon	\$1,800	Summit	\$2,700
Lamar	\$3,825	Cleveland	\$15,300	Madison	\$37,725	Sumner	\$900
Lauderdale	\$0	Clinton	\$13,725	Magnolia	\$1,575	Sunflower	\$1,800
Lee	\$3,600	Coffeeville	\$900	Marion	\$2,250	Tchula	\$1,800
Leflore	\$1,125	Columbia	\$6,300	Marks	\$2,250	Terry	\$1,800
Lincoln	\$0	Columbus	\$40,050	Mccomb	\$27,900	Tunica	\$4,500
Lowndes	\$450	Como	\$5,175	Meridian	\$56,450	Tupelo	\$74,325
Madison	\$17,250	Corinth	\$15,450	Merigold	\$3,375	Tutwiler	\$900
Marion	\$225	Crawford	\$900	Moorehead	\$900	Vaiden	\$900
Marshall	\$0 \$0	Crenshaw	\$900	Moss Point	\$14,400	Verona	\$1,800
Monroe	\$0 \$0	Crystal Springs	\$2,025	Mound Bayou	\$1,800	Vicksburg	\$55,885
Montgomery	\$0 \$0	Dekalb Diamondhead	\$1,800	Natchez	\$55,710	Water Valley	\$2,250
Neshoba Noxubee	\$0 \$0	D'Iberville	\$675 \$30,150	Nesbit Nettleton	\$0 \$2,250	Waveland	\$6,525 \$5,625
Oktibbeha	۵۵ \$3,825	Diberville	\$30,150 \$1,800	New Albany	\$2,250 \$4,875	Waynesboro Webb	\$5,625 \$0
Panola	\$3,825	Durant	\$1,800 \$1,800	North Carrollton	\$4,875	Wesson	\$0 \$900
Parl River	\$0 \$0	Fayette	\$1,800 \$2,700	Noxapater	\$0 \$0	West	\$900 \$900
Perry	\$0 \$0	Flora	\$2,700 \$2,250	Oakland	\$900	West Point	\$900
Pike	\$3,375	Flowood	\$39,825	Ocean Springs	\$54,300	Winona	\$2,250
Pontotoc	\$0,575	Friars Point	\$900	Okolona	\$1,800	Woodville	\$2,230
Quitman	\$0 \$0	Fulton	\$3,150	Olive Branch	\$27,675	Yazoo City	\$9,000
Rankin	\$1,125	Gautier	\$12,600	Oxford	\$152,025		\$7,000
Sharkey	\$0	Georgetown	\$1,800	Pascagoula	\$22,425		
Sunflower	\$1,125	Glendora	\$0	Pass Christian	\$17,100		
Tallahatchie	\$450	Gloster	\$900	Pearl	\$10,800		
Tate	\$0	Goodman	\$900	Petal	\$6,300		
Tippah	\$0	Greenville	\$29,025	Philadelphia	\$7,200		
Tishomingo	\$0	Greenwood	\$20,685	Picayune	\$6,975		
Tunica	\$167,475	Grenada	\$14,625	Pickens	\$900	Total Municipalities	\$2,545,555
Union	\$0		* • • • • • • • •				<i>q</i> _ <i>jj</i>
Warren	\$225						
Washington	\$8,100						
Wayne	\$0						
Wilkinson	\$1,125						
Winston	\$0						
Yalobusha	\$225						
Yazoo	\$0						

\$308,985

Total Counties

ABC Gross Revenue Collections and Volume Sales Since 1967

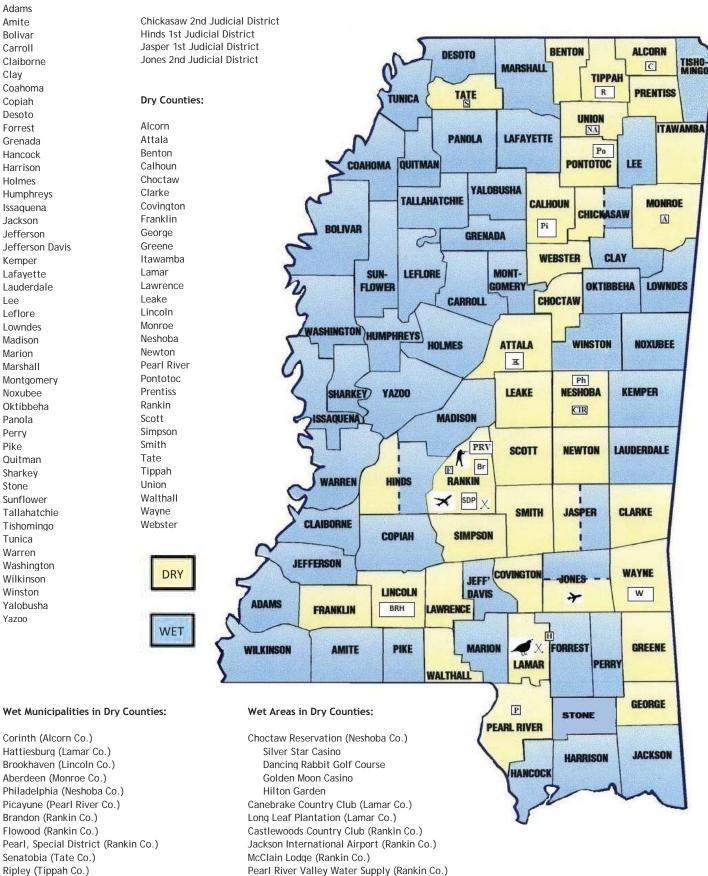
Matrix Matrix<																					R	ev	ise	d																							
Mutuality Mutuality <t< th=""><th>Number of Cases Sold</th><th>759,373</th><th>898,832</th><th>1,061,396</th><th>1,191,768</th><th>1,513,110</th><th>1,627,104</th><th>1,640,151</th><th>1,781,558</th><th>1,955,566</th><th>1,954,092</th><th>2,059,957</th><th>2,104,817 2,185,010</th><th>2,189,019</th><th>2,193,343</th><th>2,184,785</th><th>2,125,978</th><th>2,113,954</th><th>2,015,335</th><th>1,935,543</th><th>1,864,543</th><th>1,855,216</th><th>1,823,924</th><th>1,797,456</th><th>1,840,891</th><th>1,813,367</th><th>1,840,328 154</th><th>1 875 436</th><th>1.924.249</th><th>1,948,881</th><th>2,003,085</th><th>2,056,408</th><th>2,039,630</th><th>2,099,390</th><th>2,267,301</th><th>2,328,683</th><th>2,430,038</th><th>2,519,164</th><th>2,620,971</th><th>2,698,421</th><th>2,743,597</th><th>2,815,972</th><th>2,847,005</th><th>2,888,914</th><th>2,961,424</th><th>3,089,226</th><th>99,870,994</th></t<>	Number of Cases Sold	759,373	898,832	1,061,396	1,191,768	1,513,110	1,627,104	1,640,151	1,781,558	1,955,566	1,954,092	2,059,957	2,104,817 2,185,010	2,189,019	2,193,343	2,184,785	2,125,978	2,113,954	2,015,335	1,935,543	1,864,543	1,855,216	1,823,924	1,797,456	1,840,891	1,813,367	1,840,328 154	1 875 436	1.924.249	1,948,881	2,003,085	2,056,408	2,039,630	2,099,390	2,267,301	2,328,683	2,430,038	2,519,164	2,620,971	2,698,421	2,743,597	2,815,972	2,847,005	2,888,914	2,961,424	3,089,226	99,870,994
Matrix Matrix<	Fotal Revenue	\$11,246,363	\$12,946,045	\$15,857,762	\$17,550,516 \$10,000,747	\$21,273,091	\$22,625,192	\$23,410,667	\$25,704,367	\$27,191,987	\$28,351,476	\$31,948,166 \$25 271 210	\$30,0/1,018 \$26 267 165	\$38.447.070	\$40,373,228	\$40,646,750	\$40,280,420	\$41,380,801	\$46,277,591	\$44,980,671	\$43,896,003	\$43,641,618	\$43,213,944	\$43,974,921	\$45,644,551	\$47,582,371	\$50,665,256	\$51.305.558	\$54,142,440	\$56,027,628	\$58,896,903	\$60,176,879	\$62,078,085 ** 4,028,045	\$66.740.535	\$69,191,419	\$72,626,526	\$78,358,913	\$82,853,009	\$87,999,416	\$91,658,411	\$91,358,833	\$92,448,229	\$95,362,438	\$99,945,149	\$106,456,098	\$105,519,375	\$2,537,332,718
Math Math <th< th=""><th></th><th></th><th></th><th></th><th></th><th></th><th></th><th></th><th></th><th></th><th></th><th></th><th></th><th></th><th></th><th></th><th></th><th></th><th></th><th></th><th></th><th></th><th></th><th></th><th></th><th></th><th></th><th></th><th></th><th></th><th></th><th></th><th></th><th></th><th></th><th></th><th></th><th></th><th></th><th></th><th>\$1,119</th><th>\$0</th><th>\$0</th><th>\$0</th><th>\$0</th><th>\$0</th><th>\$1,119</th></th<>																																									\$1,119	\$0	\$0	\$0	\$0	\$0	\$1,119
Math Interfact Andre Math	L.																																					\$5,600	\$4,000	\$5,656	\$5,500	\$4,000	\$7,500	\$3,500	\$11,750	\$10,000	\$57,506
Hart No. Anton No. <th< th=""><th></th><th></th><th></th><th></th><th></th><th></th><th></th><th></th><th></th><th></th><th></th><th></th><th></th><th></th><th></th><th></th><th></th><th></th><th></th><th></th><th></th><th></th><th></th><th></th><th></th><th></th><th></th><th></th><th></th><th></th><th></th><th></th><th></th><th></th><th></th><th></th><th></th><th>\$3,744</th><th>\$697</th><th>\$944</th><th>\$398</th><th>\$0</th><th>\$426</th><th>\$1,609</th><th>\$2</th><th>\$0</th><th>\$7,823</th></th<>																																						\$3,744	\$697	\$944	\$398	\$0	\$426	\$1,609	\$2	\$0	\$7,823
Hart Instruction Antion Marthone Permit instruction 100 Function Function Surcharge Surcharge Feasi 101 Function Surcharge Surcharge Surcharge Feasi 101 Surcharge S1/21/01/01 Substruction Surcharge Surcharge Feasi 101 Stassistic S1/21/01/01 Substruction Substruction Surcharge Feasi 101 Stassistic S1/21/01/01 Substruction Substruction Substruction Substruction Feasi 101 Stassistic S1/21/01/01 Substruction Substruction Substruction Substruction Substruction Substruction Feasi Substruction 101 Stassistic Substruction																\$11,074	\$58,887	\$53,089	\$54,316	\$21,660	\$31,807	\$29,250	\$48,702	\$35					\$87	\$102	\$5	\$1	\$3	00¢	\$48	\$365	\$531	\$1,684	\$139	\$2	\$4	\$78	\$0	\$0	\$4	\$0	\$311,963
Hat International Attractional	it D																										\$68 474	\$33 469	\$32.091	\$32,886	\$26,660	\$0	\$0	D¢	\$0	\$0	\$0	\$0	\$0	\$0	\$0	\$0	\$0	\$0	\$0		\$193,530
Fixed Nat Proceeds Action 765 Form Sales Smith Frees Sale Tax Action 766 Se, 56, 32, 35 S1, 130, 35 S1, 130, 35 S1, 130, 35 S1, 141, 28 Action 766 Se, 56, 13, 23 S1, 130, 35 S1, 33, 34, 46 S6, 66, 95 S2, 20, 74 S1, 147, 28 Action 775 S5, 50, 323 S1, 130, 33 S1, 46, 56 S6, 66, 95 S5, 63, 38, 47 S1, 147, 28 S2, 30, 76 S2, 31, 33, 46 S6, 66, 95 S5, 63, 38, 85 S6, 66, 95 S5, 64, 93 S5, 56, 93 S6, 66, 95 S5, 64, 93 S2, 34, 94 S6, 94, 93 S2, 34, 94 S6, 94, 93 S2, 44, 95 S6, 94, 93 S2, 44, 95 S6, 94, 93 S2, 44, 94 S2	υ													\$177.378	\$1,224,341	\$1,239,211	\$1,210,797	\$1,216,727	\$1,252,836	\$1,221,726	\$723,144																										\$8,266,160
Fiscal Nat Proceeds Funct Fies Excise Tax Sales Tax 1967 \$4, 828, 867 \$1, 181, 755 \$4, 0007, 971 \$1, 147, 286 1978 \$5, 567, 423 \$1, 130, 150 \$5, 567, 433 \$1, 130, 120 \$3, 401, 706 1971 \$5, 567, 423 \$1, 21, 050 \$5, 567, 333, 864 \$3, 401, 706 \$3, 401, 706 1971 \$5, 567, 423 \$1, 21, 050 \$5, 567, 333, 867, 783 \$3, 401, 706 \$3, 401, 706 1971 \$5, 567, 423 \$1, 21, 21, 605 \$5, 563, 386, 733 \$6, 560, 886 \$3, 401, 706 \$3, 401, 706 1971 \$5, 507, 512 \$5, 507, 513 \$5, 507, 513 \$3, 401, 706 \$5, 560, 538 \$3, 401, 706 1975 \$1, 207, 500 \$1, 416, 456 \$1, 427, 580 \$5, 507, 502 \$5, 507, 502 \$5, 507, 502 \$5, 507, 502 \$5, 507, 502 \$5, 507, 502 \$5, 506, 502 \$5, 506, 502 \$5, 706, 502 \$5, 706, 502 \$5, 706, 502 \$5, 706, 502 \$5, 706, 502 \$5, 706, 502 \$5, 706, 502 \$5, 706, 502 \$5, 706, 502 \$5, 706, 502 \$5, 706, 502												\$1,947,635 \$2,240,270	\$2,348,279 \$2 AF1 826	\$2.564.859	\$2,672,414	\$2,704,710	\$2,642,476	\$2,637,088	\$2,636,743	\$2,570,149	\$2,540,811	\$2,567,762	\$2,585,537	\$2,693,982	\$2,876,451	\$2,905,543 *2,020,00	\$3,030,000 \$3,075,087	\$3,151,923	\$3.342.457	\$3,485,748	\$3,676,579	\$3,884,495	\$4,042,894 *4,030,707	\$4,030,747 \$4,308,763	\$4,521,670	\$4,707,201	\$5,130,088	\$5,440,523	\$5,728,320	\$5,895,659	\$5,889,787	\$6,031,743	\$6,194,862	\$6,442,912	\$6,691,056	\$7,157,153	\$147,214,599
Fiscal Net Proceeds Extise Tax S Year from Sales Parmit Fess Krise Tax S 1967 s4, 828, 867 s1, 181, 755 s4, 003, 917 1968 s5, 567, 423 s1, 181, 755 s4, 003, 917 1971 s5, 567, 423 s1, 131, 755 s4, 003, 917 1972 s5, 567, 423 s1, 132, 130 s5, 566, 656 1972 s5, 567, 423 s1, 132, 130 s5, 566, 656 1972 s5, 51, 567 s1, 347, 466 s6, 666, 560 1972 s5, 51, 526 s1, 347, 466 s6, 666, 560 1972 s5, 144, 780 s1, 347, 347 s6, 191, 486 1972 s51, 720, 582 s1, 347, 347 s6, 191, 486 1973 s1, 347, 347 s1, 347, 347 s6, 191, 486 1974 s1, 540, 556 s6, 56, 533, 346 s6, 56, 533, 347 1971 s1, 347, 346 s1, 347, 347 s6, 194, 496 1973 s1, 347, 346 s1, 344, 456 s1, 346, 476 1988 s1, 31, 210, 328, 313	les Tax	\$1,147,824	\$1,417,298	\$2,320,442	\$2,620,758 *2 054 554	\$3 193 897	\$3,401,796	\$3,505,894	\$3,836,778	\$4,153,929	\$4,303,337	\$4,758,703 \$E 117 1E1	\$5,111,451 \$5,550,878	\$5,883,819	\$6,120,166	\$6,194,795	\$6,716,105	\$7,297,796	\$7,514,385	\$7,327,801	\$7,264,074	\$7,328,730	\$7,352,475	\$7,580,569	\$8,105,931	\$9,416,045 \$0,000,000	\$9,822,289 \$9,965,060	\$10,170,602	\$10,736,535	\$11,177,977	\$11,754,810	\$12,342,673	\$12,643,686 \$12,170,522	\$13,762,978	\$14,420,033	\$15,078,043	\$16,441,442	\$17,473,136	\$18,524,541	\$19,095,037	\$19,101,630	\$19,552,571	\$20,119,713	\$20,908,166	\$21,756,871	\$23,185,457	
Fiscal Net Proceeds Permit Fees Vear Itom Sales Permit Fees 1967 \$4,828,867 \$1,181,755 1971 \$4,828,867 \$1,181,755 1973 \$5,567,423 \$1,130,533 1971 \$8,153,146 \$1,221,605 1973 \$5,567,423 \$1,333,466 1974 \$5,567,423 \$1,317,555 1975 \$5,567,423 \$1,333,466 1974 \$51,60,506 \$1,464,780 1974 \$10,423,278 \$1,464,780 1975 \$1,479,476 \$1,326,550 1974 \$10,425 \$1,742,350 1983 \$17,712,639 \$1,742,350 1984 \$17,712,639 \$1,742,350 1985 \$13,479,476 \$1,936,200 1986 \$15,720,582 \$1,742,350 1988 \$15,710,082 \$2,161,495 1988 \$17,712,639 \$1,724,300 1988 \$17,712,639 \$2,560,423 1986 \$2,25,607,320 \$2,96,505		\$4,087,917	\$4,830,794	\$5,633,854	\$6,191,212 \$4 440 E01	\$7,347,164	\$7,763,130	\$7,954,870	\$8,561,649	\$9,134,882	\$9,610,716	\$9,826,062 *10,002,470	\$10,083,470 \$10 AFQ ADA	\$10,467.578	\$10,329,876	\$10,226,646	\$9,882,331	\$9,695,175	\$9,097,333	\$8,704,561	\$8,540,257	\$8,468,491	\$8,305,621	\$8,252,943	\$8,415,656	\$8,425,356 *0 / F / 024	\$8,000,031 \$8,683,665	\$8,551,722	\$8.693.618	\$8,740,911	\$8,885,494	\$9,053,704	\$8,925,690 \$0,052,170	\$9,330,042	\$9,596,379	\$9,812,682	\$10,242,680	\$10,418,795	\$10,797,084	\$11,179,710	\$11,273,564	\$11,393,527	\$11,502,405	\$11,674,915	\$11,965,220	\$12,515,225	
Fiscal Net Proceeds Year from Sales 1967 \$4,828,867 1970 \$5,567,423 1971 \$5,567,423 1970 \$5,567,423 1971 \$8,153,146 1971 \$8,153,146 1973 \$5,567,423 1973 \$5,567,423 1973 \$5,567,423 1973 \$5,567,423 1973 \$51,720,582 1973 \$51,717,12,639 1974 \$51,720,582 1975 \$51,77,13,639 1976 \$51,773,278 1977 \$51,645,131 1978 \$51,7712,639 1971 \$51,645,131 1975 \$51,773,233,779 1981 \$51,773,233,779 1982 \$51,644,627 1983 \$51,7712,639 1984 \$51,773,233,779 1981 \$51,644,627 1982 \$51,646 1992 \$51,646,820 1992 \$52,647,250 <tr< th=""><th></th><th>\$1,181,755</th><th>\$1,130,530</th><th>\$1,221,605</th><th>\$1,218,174 \$1,222,425</th><th>\$1 464 780</th><th>\$1,540,525</th><th>\$1,526,625</th><th>\$1,626,550</th><th>\$1,742,350</th><th>\$1,817,905</th><th>\$1,936,290 \$2,041,010</th><th>\$2,001,910 \$2,184,465</th><th>\$2,388,305</th><th>\$2,486,980</th><th>\$2,557,675</th><th>\$2,575,197</th><th>\$2,528,245</th><th>\$2,518,270</th><th>\$2,401,495</th><th>\$2,293,890</th><th>\$2,335,140</th><th>\$2,296,915</th><th>\$2,304,200</th><th>\$2,284,835</th><th>\$2,515,710 \$2,675,230</th><th>\$3,075,220 \$3,103,240</th><th>\$3,121,990</th><th>\$3.290.370</th><th>\$3,443,800</th><th>\$3,786,555</th><th>\$3,996,505</th><th>\$4,246,400 \$4,272,785</th><th>\$4,272,785 \$4,326,205</th><th>\$4,580,100</th><th>\$4,731,015</th><th>\$4,673,904</th><th>\$5,404,315</th><th>\$5,696,650</th><th>\$5,446,140</th><th>\$5,453,000</th><th>\$5,492,395</th><th>\$5,645,335</th><th>\$5,700,880</th><th>\$5,711,625</th><th>\$5,965,585</th><th></th></tr<>		\$1,181,755	\$1,130,530	\$1,221,605	\$1,218,174 \$1,222,425	\$1 464 780	\$1,540,525	\$1,526,625	\$1,626,550	\$1,742,350	\$1,817,905	\$1,936,290 \$2,041,010	\$2,001,910 \$2,184,465	\$2,388,305	\$2,486,980	\$2,557,675	\$2,575,197	\$2,528,245	\$2,518,270	\$2,401,495	\$2,293,890	\$2,335,140	\$2,296,915	\$2,304,200	\$2,284,835	\$2,515,710 \$2,675,230	\$3,075,220 \$3,103,240	\$3,121,990	\$3.290.370	\$3,443,800	\$3,786,555	\$3,996,505	\$4,246,400 \$4,272,785	\$4,272,785 \$4,326,205	\$4,580,100	\$4,731,015	\$4,673,904	\$5,404,315	\$5,696,650	\$5,446,140	\$5,453,000	\$5,492,395	\$5,645,335	\$5,700,880	\$5,711,625	\$5,965,585	
		\$4,828,867	\$5,567,423	\$6,681,861	\$7,520,372 \$8,152,145	\$9.267.250	\$9,919,741	\$10,423,278	\$11,679,390	\$12,160,826	\$12,619,518	\$13,479,476 \$14,040 E00	\$10,U0U,DU8 \$15,720,582	\$16.965.131	\$17,539,451	\$17,712,639	\$17,194,627	\$17,952,681	\$23,203,708	\$22,733,279	\$22,502,020	\$22,912,245	\$22,624,694	\$23, 143, 192	\$23,961,678	\$24,319,717 \$25,405,227	\$25,769,780 \$25,769,780	\$26,275,852	\$28,047,282	\$29,146,204	\$30,766,800	\$30,899,501	\$32,219,412 \$32,405 244	\$35 012 545	\$36,073,189	\$38,297,220	\$41,870,269	\$44,105,211	\$47,247,985	\$50,035,263	\$49,633,831	\$49,973,915	\$51,892,197	\$55,213,167	\$60,319,567	\$56,685,955	\$1,295,233,436
	Fiscal Year	1967	1968	1969																																									2014	2015	Totals

Sales Tax rate was 5% 1967 through November, 1983; 6% December, 1983 through May, 1992; and 7% June 1992 to present date. Notes

Warehouse Surcharge was repealed February 1, 1988 when the loan for construction of the Liquor Distribution Center was paid in full.

Beginning March 3, 1999, ABC no longer required employee ID cards and discontinued permittee ID fees.

Prior to FY 2007, Miscellaneous and Permit Fines are included in the Net Proceeds of Sales.



Counties with 2 Judicial Districts Wet Districts include:

Wet Counties:

Pine Belt Airport (Jones Co.)

Waynesboro (Wayne Co.)

Wet Dry Map for Alcoholic Beverages



Petroleum Taxes

Transfers	page 121
Distributions to Counties	page 122
Quantities and Collections by Fuel Type	page 124





Petroleum Transfers

Mississippi Department of Transportation (MDOT) State Aid Road Program		\$282,781,442 \$54,081,933
Harrison County Road Protection	\$1,751,537	
Hancock County Road Protection	\$447,262	
Jackson County Road Protection	\$1,025,165	
Total Coastal Road Protection		\$3,223,963
Municipal Aid		\$973,674
County Distribution 5/14ths - Motor Fuel Tax		\$41,265,933
Harrison County Seawall	\$3,174,591	
Hancock County Seawall	\$809,094	
Jackson County Seawall	\$1,858,639	
Total Seawall Tax		\$5,842,324
Mississippi Aeronautics Commission		\$1,246,977
Department of Marine Resources		\$3,050,000
Department of Environmental Quality		\$7,229,201
MS Propane Education		\$124,537
Penalty Dyed-Diesel Fuel		\$12,150
Fire Marshall's Office		\$322,636
General Fund (Natural Gas)		\$608,901
Collection Fees Compressed Gas		\$853
Department of Wildlife, Fisheries and Parks		\$8,625,000
Locomotive Fuel Railroad Revitalization Fund		\$218,365

Total Transfers

\$409,607,889

Collections are transferred the month following collection. June 2014 collections were transferred in July 2014, which is the first month of Fiscal Year 2015.

Petroleum Tax Distributions to Counties

Revised

	Municipal	Fiscal Year 201	15	Fiscal Year 2014 Municipal										
County	Share *	County Share	Surplus	Total	Share	County Share	Surplus	Total						
Adams	\$13,662	\$183,091	\$300,800	\$497,553	\$6,909	\$183,091	\$288,179	\$478,179						
Alcorn	\$22,734	\$181,152	\$303,410	\$507,296	\$8,848	\$181,152	\$290,972	\$480,972						
Amite	\$10,497	\$188,865	\$293,993	\$493,355	\$1,135	\$188,865	\$281,900	\$471,900						
Attala	\$10,617	\$185,956	\$314,779	\$511,351	\$4,044	\$185,956	\$301,922	\$491,922						
Benton	\$4,362	\$189,162	\$217,487	\$411,012	\$838	\$189,162	\$208,597	\$398,597						
Bolivar	\$42,764	\$180,984	\$387,214	\$610,961	\$9,017	\$180,983	\$371,327	\$561,327						
Calhoun	\$18,695	\$186,740	\$271,706	\$477,141	\$3,260	\$186,740	\$260,581	\$450,581						
Carroll	\$4,093	\$189,214	\$266,358	\$459,665	\$786	\$189,214	\$255,387	\$445,387						
Chickasaw	\$16,257	\$186,025	\$262,668	\$464,951	\$3,975	\$186,025	\$251,881	\$441,881						
Choctaw	\$8,203	\$188,763	\$219,212	\$416,178	\$1,237	\$188,763	\$210,357	\$400,357						
Claiborne	\$4,591	\$189,119	\$235,873	\$429,583	\$881	\$189,119	\$226,122	\$416,122						
Clarke	\$13,591	\$187,391	\$297,581	\$498,563	\$2,609	\$187,391	\$285,361	\$475,361						
Clay	\$12,147	\$183,640	\$254,734	\$450,521	\$6,360	\$183,640	\$244,085	\$434,085						
Coahoma	\$24,960	\$180,600	\$299,591	\$505,151	\$9,400	\$180,600	\$287,568	\$477,568						
Copiah	\$19,726	\$184,942	\$353,404	\$558,072	\$5,058	\$184,942	\$338,860	\$528,860						
Covington	\$11,373	\$187,816	\$252,245	\$451,435	\$2,184	\$187,816	\$241,909	\$431,909						
Desoto	\$104,474	\$120,372	\$700,697	\$925,542	\$61,906	\$128,094	\$672,308	\$862,308						
Forrest	\$43,378	\$170,705	\$432,946	\$647,029	\$19,295	\$170,705	\$415,269	\$605,269						
Franklin	\$5,886	\$188,870	\$246,235	\$440,991	\$1,130	\$188,870	\$236,264	\$426,264						
George	\$8,564	\$188,356	\$274,132	\$471,052	\$1,644	\$188,356	\$262,843	\$452,843						
Greene	\$5,529	\$189,076	\$294,550	\$489,155	\$924	\$189,076	\$282,509	\$472,509						
Grenada	\$13,536	\$182,636	\$261,053	\$457,225	\$7,364	\$182,636	\$250,325	\$440,325						
Hancock	\$18,912	\$181,172	\$339,070	\$539,154	\$8,828	\$181,172	\$325,625	\$515,625						
Harrison	\$73,657	\$154,816	\$799,573	\$1,028,046	\$28,687	\$161,313	\$767,825	\$957,825						
Hinds	\$71,247	\$163,112	\$1,035,922	\$1,270,280	\$26,888	\$163,112	\$993,457	\$1,183,457						
Holmes	\$27,566	\$185,193	\$317,842	\$530,601	\$4,807	\$185,193	\$304,745	\$494,745						
Humphreys	\$10,207	\$188,040	\$221,759	\$420,007	\$1,960	\$188,040	\$212,615	\$402,615						
Issaquena	\$1,603	\$189,692	\$196,182	\$387,477	\$308	\$189,692	\$188,132	\$378,132						
Itawamba	\$10,816	\$186,867	\$287,196	\$484,879	\$2,803	\$187,197	\$275,377	\$465,377						
Jackson	\$55,979	\$162,959	\$682,340	\$901,278	\$27,041	\$162,959	\$654,949	\$844,949						
Jasper	\$8,535	\$188,357	\$295,617	\$492,508	\$1,620	\$188,380	\$283,478	\$473,478						
Jefferson	\$4,729	\$189,092	\$234,724	\$428,545	\$908	\$189,092	\$226,665	\$416,665						
Jefferson Davis	\$3,911	\$189,249	\$231,102	\$424,262	\$751	\$189,249	\$219,992	\$409,992						
Jones	\$21,891	\$182,460	\$455,288	\$659,639	\$7,540	\$182,460	\$436,521	\$626,521						
Kemper	\$5,436	\$189,052	\$292,803	\$487,291	\$948	\$189,052	\$280,818	\$470,818						
Lafayette	\$20,237	\$178,943	\$380,186	\$579,366	\$11,057	\$178,943	\$364,546	\$554,546						
Lamar	\$17,575	\$184,013	\$379,585	\$581,174	\$5,987	\$184,013	\$364,086	\$554,086						
Lauderdale	\$29,036	\$176,679	\$495,533	\$701,248	\$13,321	\$176,679	\$475,242	\$665,242						
Lawrence	\$6,527	\$188,747	\$235,088	\$430,362	\$1,253	\$188,747	\$225,443	\$415,443						
Leake	\$12,886	\$186,433	\$298,220	\$497,539	\$3,567	\$186,433	\$285,964	\$475,964						
Lee	\$63,698	\$168,328	\$454,287	\$686,312	\$21,672	\$168,328	\$435,645	\$625,645						
Leflore	\$22,038	\$181,982	\$326,272	\$530,292	\$8,019	\$181,981	\$312,834	\$502,834						
Lincoln	\$12,309	\$183,730	\$332,890	\$528,928	\$6,270	\$183,730	\$319,211	\$509,211						
Lowndes	\$25,392	\$177,119	\$393,749	\$596,260	\$11,091	\$178,909	\$377,169	\$567,169						
Madison	\$55,539	\$162,047	\$543,874	\$761,460	\$27,953	\$162,047	\$522,256	\$712,256						
Marion	\$8,472	\$186,298	\$300,434	\$495,203	\$3,702	\$186,298	\$288,131	\$478,131						
Marshall	\$14,688	\$184,643	\$363,297	\$562,627	\$5,357	\$184,643	\$348,452	\$538,452						
Monroe	\$19,605	\$183,180	\$374,235	\$577,020	\$6,820	\$183,180	\$358,789	\$548,789						
Montgomery	\$11,467 \$14,716	\$186,358 \$185,504	\$224,305 \$212,700	\$422,131 \$514,019	\$3,642	\$186,358 \$185,504	\$215,100 \$200,027	\$405,100 \$400,027						
Neshoba	\$14,716	\$185,504	\$313,799	\$514,019	\$4,496	\$185,504	\$300,927	\$490,927						
Newton	\$15,044 \$12,880	\$185,750 \$187,754	\$290,861 \$282 311	\$491,655 \$482,945	\$4,250	\$185,750 \$187,754	\$278,948 \$270,718	\$468,948 \$460,718						
Noxubee	\$12,880 \$24,027	\$187,754 \$176,007	\$282,311 \$247,204	\$482,945 \$547,528	\$2,246	\$187,754 \$177,224	\$270,718 \$222,107	\$460,718 \$522,107						
Oktibbeha Panola	\$24,037 \$23,786	\$176,097 \$183 025	\$347,394 \$351,646	\$547,528 \$559,357	\$12,766 \$6,075	\$177,234 \$183,025	\$333,107 \$337,129	\$523,107 \$527,120						
Panola Pearl River	\$23,780 \$19,437	\$183,925 \$183,100	\$351,646 \$441,239	\$559,357 \$643,776	\$6,900	\$183,925 \$183,100	\$337,129 \$423,267	\$527,129 \$613,267						
Pearry	\$19,437	\$183,100	\$441,239 \$275,167	\$043,770 \$471,471	\$6,900	\$183,100	\$423,267 \$263,891	\$013,207 \$453,891						
Pike	\$7,802 \$25,462	\$181,323	\$275,167 \$315,459	\$522,244	\$1,498	\$188,502	\$203,891 \$302,517	\$453,891						
T INC	Ψ 2 3,402	ψ101,323	ΨU10,407	¥UZZ1277	φ0,047	ψισι, τοι	$\psi \cup \cup z_1 \cup I I$	ΨΤ / Ζ , Ο Ι /						

Petroleum Tax Distributions to Counties

		Fiscal Year 20	15		F			
	Municipal				Municipal			
County	Share *	County Share	Surplus	Total	Share	County Share	Surplus	Total
Pontotoc	\$15,079	\$185,765	\$300,551	\$501,394	\$4,236	\$185,764	\$288,198	\$478,198
Prentiss	\$12,668	\$183,593	\$270,051	\$466,311	\$6,407	\$183,593	\$258,987	\$448,987
Quitman	\$11,829	\$187,649	\$215,601	\$415,078	\$2,352	\$187,648	\$206,748	\$396,748
Rankin	\$64,264	\$160,546	\$698,383	\$923,192	\$29,454	\$160,546	\$669,669	\$859,669
Scott	\$14,673	\$184,527	\$317,058	\$516,259	\$5,473	\$184,527	\$304,060	\$494,060
Sharkey	\$9,323	\$188,210	\$210,434	\$407,967	\$1,790	\$188,210	\$201,242	\$391,242
Simpson	\$15,977	\$185,755	\$310,802	\$512,534	\$4,245	\$185,755	\$298,022	\$488,022
Smith	\$11,756	\$187,950	\$286,068	\$485,774	\$2,050	\$187,950	\$274,303	\$464,303
Stone	\$6,767	\$187,531	\$252,926	\$447,223	\$2,469	\$187,531	\$242,549	\$432,549
Sunflower	\$34,177	\$181,117	\$337,768	\$553,061	\$8,883	\$181,117	\$323,381	\$513,381
Tallahatchie	\$15,138	\$186,613	\$284,356	\$486,107	\$3,388	\$186,612	\$272,529	\$462,529
Tate	\$14,616	\$184,464	\$279,162	\$478,242	\$5,536	\$184,464	\$267,686	\$457,686
Tippah	\$15,386	\$185,461	\$269,023	\$469,869	\$4,539	\$185,461	\$258,011	\$448,011
Tishomingo	\$16,263	\$186,270	\$254,356	\$456,889	\$3,730	\$186,270	\$243,925	\$433,925
Tunica	\$3,018	\$189,421	\$233,148	\$425,586	\$579	\$189,421	\$223,612	\$413,612
Union	\$11,189	\$185,541	\$275,886	\$472,616	\$4,460	\$185,540	\$264,567	\$454,567
Walthall	\$4,714	\$189,095	\$237,620	\$431,429	\$905	\$189,095	\$227,861	\$417,861
Warren	\$18,927	\$179,563	\$376,090	\$574,580	\$10,437	\$179,563	\$360,434	\$550,434
Washington	\$38,295	\$176,559	\$409,944	\$624,799	\$13,441	\$176,559	\$393,057	\$583,057
Wayne	\$7,324	\$187,017	\$333,146	\$527,486	\$2,984	\$187,016	\$319,459	\$509,459
Webster	\$7,714	\$188,025	\$225,047	\$420,786	\$1,975	\$188,025	\$216,085	\$406,085
Wilkinson	\$3,525	\$188,443	\$273,812	\$465,780	\$1,557	\$188,443	\$262,415	\$452,415
Winston	\$9,893	\$186,005	\$288,760	\$484,657	\$3,995	\$186,005	\$276,899	\$466,899
Yalobusha	\$10,355	\$187,287	\$241,421	\$439,063	\$2,765	\$187,235	\$231,538	\$421,538
Yazoo	\$12,474	\$184,750	\$377,379	\$574,602	\$5,250	\$184,750	\$361,462	\$551,462
Total	\$1,582,104	\$14,981,137	\$27,408,709	\$43,971,950	\$581,284	\$14,998,716	\$26,284,796	\$41,864,796

* For Fiscal Year 2015 the Municipal share column reports both the 5/14ths and the 9/14ths distributive share.

This schedule is based on month of diversion, not the month of collection.

Section 27-5-101 sets forth the distribution of the taxes to the counties from gasoline and special fuels. The counties share is derived from the "base" rate of tax. For gasoline, the base tax is the first 7 cents per gallon, and for un-dyed diesel, the base rate is the first 10 cents per gallon. After specified transfers are made from the base tax collections, 5/14ths of the remainder is distributed to the counties. The law provides that a portion of the counties share is shared with the municipalities within that county.

The following is the distribution of 5/14ths between the counties:

- 1. Pay each county \$190,000 annually. The municipalities share is paid from the \$190,000.
- 2. Annually, the remainder is divided according to the following formula (This split is listed as "surplus" in the above chart):
 - 1/3 share split evenly among all the counties;
 - 1/3 share split based upon the population of each county;
 - 1/3 share split based on the square miles of each county.

The 9/14ths share provides a monthly transfer of \$83,333.33 to the Municipal Aid Fund; 50% of the tax on gasoline collected in the three coastal counties is returned to those counties for Road Protection; amounts specified to retire the bond sinking funds; and the remainder for the benefit of the State Highway Fund.

The additional tax **is 11 cents** a gallon on gas and **the 8 cents a gallon** on diesel. The amount of tax collections from the first 2 cents per gallon of the additional tax is used exclusively for the construction, reconstruction and maintenance of highways or the payment of interest and principal on bonds. Of the remaining additional tax:

- 23 1/4% is for the State Aid Road Fund
- The remainder to the State Highway Fund

The reporting method for the monthly and fiscal year reports for Petroleum Tax has changed. Starting from the September 2014 filing period going forward, the total due will no longer equal the total collected for each period. The Gross Gallons, Exempt Sales, 2% Allowance, Net Taxable Gallons, Government Exemptions, and Tax Due will reflect the return totals for the return period. The Collections will reflect the total collected during that period.

All motor fuels including gasoline, diesel, kerosene, fuel oil, compressed gas, natural gas and lubricating oil, are subject to Petroleum Excise Taxes. These taxes are collected from petroleum product distributors, interstate motor carriers, and persons using petroleum products.

Automotive Gasoline

Gross Gallons	4,370,923,511	Tax (including Penalty and Credit)	\$299,026,528
Exempt Sales	2,698,272,804	Government Exemption	-\$1,829,616
2% Allowance	34,172,933		
Net Taxable Gallons	1 674 477 774	Total Tax	\$297,196,912
Net Taxable Gallons	1,674,477,774		\$297,190,912

Total Collections

\$295,250,968

Special Fuels

	Gallons	Tax	
Dyed Diesel & Kerosene	125,265,827	\$7,264,702	5.75 cents
Fuel Oil	3,522	\$203	5.75 cents
Undyed Diesel Fuel	577,326,596	\$103,933,345	18 cents (road use)
Jet Fuel	23,849,718	\$1,252,504	5.25 cents
Penalty		\$9,692	
Subtotal		\$112,460,446	
Government Exemptions		-\$1,284,521	
Authorized Credits		-\$350,482	
Total Tax		\$110,825,443	
Total Collections		\$111,134,547	

Special Fuel Contractor's Direct Pay Permits

	Gallons	Tax	
Dyed Diesel & Kerosene	1,406,473	\$80,872	5.75 cents
Fuel Oil	59,392	\$3,415	5.75 cents
Undyed Diesel Fuel	1,251,463	\$225,263	18 cents (road use)
Dyed Diesel Fuel	892,279	\$109,304	12.25 cents
Subtotal		\$418,855	
Credits		-\$28,373	
Total Tax		\$390,482	

Total Collections

\$374,982

Aviation Gasoline

Gross Gallons	4,411,209	Tax (including Penalty and Credit)	\$58,588
Exempt Sales	3,228,856	Government Exemption	-\$14,574
2% Allowanxce	23,467		
Net Taxable Gallons	1,158,886	Total Tax	\$44,014
	.,		¥,
Total Collections	\$86,433		

Environmental Protection Fee

Type of Fuel	Gallons	Tax
Auto Gasoline Gallons	1,392,496,391	\$5,569,986
Aviation Gasoline Gallons	3,186,820	\$12,747
Diesel & Kerosene Gallons	591,095,743	\$2,364,383
Fuel Oil Gallons	12,835,751	\$51,343
Jet Fuel Gallons	18,055,714	\$72,223
Total Fees		\$8,070,682
Credit		-\$6,103
Total Tax		\$8,064,579
Total Collections		\$8,069,970
rotar concentris		20,007,770

Section 49-17-4407 (2a) & (2b) imposes an additional fee of 4/10ths of 1 cent on gasoline and special fuel for the support of the Groundwater Trust Fund. The law provides that when the balance in the Trust Fund exceeds \$10 million, then the imposition of the fee is suspended until the balance falls below \$6 million.

Compressed Gas

	Gallons	Tax	
Compressed Gas	127,806,041	\$447,198	.35 cents
Highway Use Compressed Gas	66,524	\$11,143	16.75 cents
Natural Gas	3,691,210	\$664,418	18 cents (road use)
Penalty		\$34	
Subtotal	\$	1,122,792	
Government Exemptions		-\$540	
Authorized Credits	-\$119		
Total Tax	\$1,122,133		
Compressed Gas Decal Fees		\$46,611	
Total Collections		\$1,119,781	

Natural Gas, Compressed Gas & Locomotive Fuel Collections

	Quantity Tax		
Natural Gas	14,447,500	\$433,425	3 cents per MCF
Natural Gas	1,296,761	\$155,611	12 cents per MCF
Compressed Gas	109,823	\$549	1/2 cents per MCF
Compressed Gas	458,592	\$9,172	2 cents per MCF
Locomotive Fuel	27,811,557	\$208,587	3/4 cents per gallon
Penalty		\$184	
Total Tax		\$807,528	

Total Collections

\$814,207

Crankcase Lubricating Oil (Motor Oil)

	Net Taxable Gallons	11,377,526
The tax on lubricating oil is 2 cents per quart, or 8 cents	Тах	\$910,202
per gallon. The revenue is designated for the State		
Highway Fund to construct or reconstruct highways under	Penalty	\$71
the Four Lane Highway Program Section 27-57-1 & 37	Credits	-\$1,732
	Total Tax	\$908,541

Seawall Tax Collections

Section 65-33-47 imposes an additional tax on gasoline in Harrison, Hancock and Jackson Counties for the support and maintenance of the Seawall. The tax is 3 cents per gallon and is only imposed on gasoline.

	Gallons	Tax
Harrison County	106,272,137	\$3,190,147
Jackson County	62,180,552	\$1,865,417
Hancock County	27,416,274	\$822,488
Total Tax		\$5,878,052
Total Collections		\$5,859,176
Total concerions		<i>Ş</i> 3,037,170

International Fuel Tax Agreement (IFTA)

	Gallons	Tax
Diesel	-24,230,267	-\$4,411,542
Gasoline		\$0
CNG	25,596	\$5,958
Penalty		\$29,057
Credits		-\$23,289
Audits		\$31
Total		-\$4,399,786

IFTA is a compact of the 48 contiguous States, the IRS, the 10 Canadian provinces, and the federal government of Canada.

A motor carrier licensed under IFTA reports to its home state all miles traveled in all jurisdictions, total fuel consumed, and the total fuel purchased. IFTA apportions tax collections among the states based on miles traveled and the fuel used by carriers within each state according to each state's tax rates.

THE DOR collects the taxes from Mississippi based licensees on behalf of all member jurisdictions and makes a payment to IFTA for taxes collected for those jurisdictions. Likewise, the DOR receives payments from other states who collect Mississippi taxes from their licensees.

Mississippi is a payout state. That means carriers purchase more fuel in the State than they consume and why the amount "collected" is a negative.



Privilege Taxes and Titles

Privilege Tax Receipts and Disbursements	page 131
Registrations Issued the Counties	page 132
Vehicle Fees and Tax Receipts	page 133
Vehicle Registrations by County	page 134
Titles	page 135











Honoring Veterans

I Care for Animals

I Love Mississippi

Institute for Marine Mammal Studies

Iraq Veteran











Jackson State University

Kappa Alpha Psi Fraternity, Inc.

Knights of Columbus

Lanier High School

Law Enforcement Police











Law Enforcement

Law Enforcement State

Law Enforcement Supporter LeBonheur Children's Hospital Lighting Mississippi











Live Healthy

Louisiana State University M. W. Stringer Grand Lodge, F & A Mason, Prince Hall Affiliated Madison Jaguars

Marine Corps



Privilege Tax Receipts and Disbursements

Revised

Disbursements

Receipts	and Col	llections
----------	---------	-----------

Interstate Vehicles (Apportioned)	\$62,799,140	Department of Transportation	\$55,345,552
		Four Lane Highway Project	\$15,745,046
		Counties	\$26,880,682
Intrastate Vehicles		General Fund	\$9,443,156
Trucks, Trailers, & Buses (100% MS)	\$19,567,688	License Tag Acquisition Fund	\$2,274,857
Government and Sheriff Offices	\$44,004	Mississippi Department Of Revenue	\$108,075
Dealers	\$929,137	Mississippi Burn Center	\$354,248
Regular Tags	\$34,014,903	Mississippi Dept Of Archives And History	\$511,183
Special Fee Tags	\$10,381,077	Mississippi Trauma Care Fund	\$11,282,192
		Organizations For Specialty Plates	\$5,355,789
Total Intrastate Vehicles	\$64,936,809	Mailing Expenses	\$435,170
Total Receipts	\$127,735,949	Total Disbursements	\$127,735,949

Organizations Receiving Payments from Specialty License Plates

Total: \$5,355,789

4-H Club Foundation, Inc.	\$4,872	MS Academy of Family Physicians	\$9,192
Adult Education Dept. of Rankin County	\$34,804	MS Blood Services, Inc.	\$4,512
Afghanistan Veterans	\$16,488	MS Children's Museum	\$11,264
Afterschool Alliance of MS	\$552	MS Comm. Volunteer Service	\$2,256
Alpha Kappa Alpha Sorority	\$34,656	MS Department of Education	\$34,368
Animal Care Fund	\$63,250	MS Donate Life	\$10,200
Alpha Phi Alpha Fraternity	\$8,832	MS Forestry Association	\$19,704
Autism Awareness in MS	\$31,680	MS Law Enforcement Assoc. Retired	\$17,376
Baptist Hosp & Healthcare Foundation	\$28,864	MS Loggers Association, Inc.	\$13,056
Bayou Bengal Booster Club of MS	\$110,000	MS Nurses Foundation	\$231,912
Bicycle Advocacy Group of MS	\$17,016	MS State Equine Association	\$21,288
Big Red Athletic Foundation	\$13,824	MS Tennis Association	\$10,920
Blair E. Batson Children's Hospital	\$272,220	MS Toughest Kids Foundation	\$9,384
Board of Contractors	\$6,264	MS Troopers Assoc, Inc.	\$7,128
Blues Heritage Fund	\$16,896	MS Youth Soccer Association	\$6,072
Boy Scouts of America	\$6,000	M W Stringer GL, F & A Mason, Prince Hall Affiliated	\$24,696
Breast Cancer Awareness	\$114,384	NASCAR	\$7,891
Catch A Dream	\$6,072	National Rifle Association	\$11,688
Cattleman's Association	\$44,802	Navy Marine Corp Relief Society	\$5,928
Choose Life	\$171,984	New Orleans Saints	\$224,664
Civil Air Patrol	\$1,152	Oak Grove High School	\$9,840
Conservation Education	\$9,075	Ocean Springs Athletic Foundation Tag	\$21,264
Delta Sigma Theta	\$42,408	Olive Branch High School	\$3,072
Delta Waterfowl Foundation	\$18,552	Omega Psi Phi Fraternity	\$16,296
Dental Hygienist Assn	\$8,040	Oxford School District	\$8,016
Down Syndrome Society	\$6,672	Pearl Public School District	\$8,400
Diabetic Foundation of MS	\$8,256	Pearl River Valley Water Supply District	\$9,744
Ducks Unlimited	\$79,056	Petal Education Foundation	\$15,408
Dyslexia Awareness	\$8,832	Phi Beta Sigma	\$7,968
Electric Power Associations	\$47,184	Profession of Pharmacy	\$7,392
Emergency Management Systems	\$7,608	Professional Fire Fighters of MS	\$29,088
Fannie Lou Hamer Cancer Foundation	\$9,264	Professional Hair Designers Inc.	\$21,312
Farm Families	\$39,264	Race Plates	\$75,257
Fire Fightes Association	\$100,721	Rankin County School District	\$5,664
Friends of the Med, Coahoma County	\$8,496	Ridgeland High School Athletic	\$2,808
Germantown High School	\$7,872	Seafood Fund	\$21,820
Gold Star	\$1,272	Sons of Confederate Veterans	\$14,928
Grand Lodge	\$31,920	South Panola	\$6,720
Gulfport Police PAL	\$1,104	St. Jude Children's Research Hospital	\$62,760
Gulfport School District	\$7,920	Sunflower School	\$35,880
Habitat for Humanity	\$25,440	Tupelo Elvis Presley Fan Club	\$33,576
Heroines Of Jericho	\$8,280	Tupelo Public School District	\$4,200
Honoring Veterans	\$18,216	Universities & Colleges	\$1,741,565
Institute for Marine Mammal Studies	\$41,160	Vancleave Home Run Club	\$8,040
Jackson Zoo	\$7,248	Veterans Nursing Home Fund	\$300,126
Kappa Alpha Psi	\$12,192	Vietnam Veteran	\$30,990
Knights of Columbus of Mississippi	\$4,944	West Jones	\$3,744
Lanier High School Natl Alumni Assoc	\$11,736	Wildlife Federation	\$15,408
LeBonheur Hospital	\$12,144	Wildlife Heritage	\$520,020
Madison Central Jaguars Booster Club	\$7,056	Wildlife Turkey Federation	\$12,360
MS Athletic Commission	\$4,776	Zeta Phi Beta, Inc	\$17,304
	ψτ, 110	Zota i in bota, inc	ψ17,504

Mississippi Department of Revenue Annual Report Fiscal Year 2015

Registrations (License Plates and/or Decals) Issued by Mississippi Counties

Revised	
Motorcycles	46,730
Regular Passenger	1,299,662
Pickups	503,460
Trailers	205,386
Specialty Plates	694,068
Total County Issued Tags	2,749,306

Specialty, Military, University or Personalized Plates Issued Total: 694,068

Active Forces Reserves	1,095	Lanier High School	460	Retired Law Enforcement	443
Afghanistan Veteran	608	Law Enforcement:		Retired Troopers	266
Afterschool Alliance of MS	22	Police	717	Ridgeland HS	111
Air Medal	233	Sheriff	592	School Bus	1,425
АКА	1,347	State	281	Silver Star	39
Alpha Phi Alpha	334	LeBonheur Hospital	486	Soccer Association	222
Amateur Radio	860	Legislative:	100	Soil Conservation	337
Ambulance	418	House of Representatives-MS	37	South Panola School District	244
American Legion	2	House of Representatives-US	4	St. Jude Children's Research Hospital	2,429
Antique	171,174	Senate-US	0	Street Rod	979
Autism Awareness	1,215	License Board of Contractors	239	Sunflower Schools	1,379
Bicycle Advocacy	664	Living Healthy	356	Support Teachers	1,348
Biloxi Indians	526	Lt. Govenor/Governor & Ex Gov/Lt. Gov	0	Supporter of Marine Corps	234
Blair E. Batson Children's Hospital	4,162	Madison Jaguars	284	Taxi	459
Boy Scouts	227	Marine Mammal	1,532	Toughest Kids	282
Breast Cancer Awareness	4,532	M W Stringer Lodge	972	Tupelo School District	184
Bronze Star	831	Medal of Honor	2	Universities and Colleges: In State	104
Catch A Dream	253	MS Blood Services	170	Alcorn State University	1,764
Cattleman's Foundation	2,160	MS Blues Foundation	632	Belhaven College	151
Choose Life	6,673	MS Children's Museum	230	Delta State University	696
Church Bus	5,861	MS Law Enforcement Officers Assoc	143	Jackson State University	3,197
Civil Air Patrol	43	MS Loggers Association	469	Millsaps College	290
Confederate Veteran	568	MS Loggers Association MS Nurses Foundation	8,882	Mississippi College	369
Delta Sigma Theta	1,666	MS State Equine Assoc	812	Mississippi State University	19,313
Delta Waterfowl	687	MS State Equine Assoc	425	Mississippi University for Women	250
Dental Hygenist	317	NASCAR:	420	Mississippi Valley State University	983
Diabetics Foundation	1,252	Generic	1,558	Rust College	162
Disabled	1,252	Drivers	6,944	Tougaloo College	662
Disabled Disabled Veteran	7,726	Robert Burroughs	65	University of Mississippi	16,390
	337	National Guard			
Dsylexia Awareness			5,213	University of Southern Mississippi	5,525
Distinguished Flying Cross	81	National Rifle	438 55	William Carey College	318
Down Syndrome Awareness	242	Navy Marine Corp Oak Grove		Universities and Colleges: Out of State	704
Ducks Unlimited Electric Power Assoc	2,957		371 804	Auburn University	736 2,279
	1,851	Ocean Springs Atheletic Assoc Olive Branch School	804 111	Louisiana State University	
Elvis Fan Club	1,315			University of Alabama	3,389
Emergency Management	433 194	Omega Psi Phi	611 412	University of Memphis New Orleans Saints	667
4-H Club Foundation Farm Families		Organ Donor	412		4,668 199
	1,525 10,293	Pearl Harbor	334	Vancleave School District	80,433
Farm Property Carrier		Pearl River Valley (REZ) Pearl School District		Vanity	
Fire Fighter	2,207		325	Veteran	7,390
Fleet	2,622 745	Petal School District Phi Beta Sigma	569 313	Veteran of Foreign Wars	1 965
Forestry Association				Vietnam Veteran Volunteer	
Germantown School Friends of the Med	260 313	Prisoner of War (EX)	286 283	West Jones	84 211
	95	Profession of Pharmacy	812		211
Gold Star	93	Professional Hair Designers, Inc.		Wildlife:	2 470
Governor Crond Lodge		Professional Fire Fighters Property Carriers 10,000 LBS	1,180	Bass Butterfly	2,478
Grand Lodge	1,192		78,712		3,576
Gulfport Police Gulfport School District	38 170	Purple Heart Rankin School Dist	4,263 206	Deer Eagle	7,055 333
		Realtor's Association	208 965		
Hearing Impaired	61			Hummingbird	3,639
Hearse	492	Rental	7,942	Lab Mallard	2,028
Heroines of Jericho	322	Retired Armed Forces:	(020		1,597
Historical	830	Air Force	6,830	Rabbit	836
Honoring Veterans	708	Army	7,090	Speckled Trout	1,029
I Care for Animals	2,342	Coast Guard	341	Turkey	2,454
Iraq Veteran	1,413	Marine	959	Wild Turkey Federation	487
Kappa Alpha Psi	480	Merchant Marine	9	Wildlife Federation	592
kickboxing	179	Navy National Guard	4,761	Zeta Phi Beta	690
Killed in Action Surving Spouse	23	National Guard	2,922		
Knights of Columbus MS	189	Retired Armed Forces Reserve	436		400

Mississippi Department of Revenue Annual Report Fiscal Year 2015

Vehicle Fees and Tax Receipts Collected by Department of Revenue

Interstate Vehicle Fee and Tax Receipts for Apportioned Trucks, Trailers and Buses

	Classification	Number of Decals and Plates	Decal and Plate Fees	Privilege Tax	Total Collections
Carriers based in MS	5				
	Privilege Tax			\$10,483,880	\$10,483,880
	Additional Privilege			\$3,377,292	\$3,377,292
	Penalties			\$37,312	\$37,312
	Trauma Care Fund		\$159,425		\$159,425
	Decal and Plate Fees	48,154	\$380,683		\$380,683
	Mailing Fees		\$102,639		\$102,639
	Permanent Trailer Fees	6,244	\$405,884		\$405,884
	Cab Card	2,217	\$8,314		\$8,314
	Total Carriers in MS	56,615	\$1,056,945	\$13,898,484	\$14,955,429
Carriers based outsi	de MS				
	Privilege Tax			\$33,273,976	\$33,273,976
	Additional Privilege			\$14,569,735	\$14,569,735
	Total Carriers outside MS			\$47,843,711	\$47,843,711
Total Interstate		56,615	\$1,056,945	\$61,742,195	\$62,799,140

Intrastate Vehicle Fee and Tax Receipts

	Classification	Number of Decals and Plates	Decal and Plate Fees	Privilege Tax	Total Collections
State Issued Tags					
	Privilege Tax	64,478	\$585,297	\$14,053,018	\$14,638,315
	Additional Privilege			\$4,331,095	\$4,331,095
	Trauma Care Fund		\$265,460		\$265,460
	Mailing Fees		\$332,531		\$332,531
	Miscellaneous Expense		\$287	·	\$287
	Sub Total	64,478	\$1,183,575	\$18,384,113	\$19,567,688
	Government Tags	3,933	\$38,331		\$38,331
	Sheriff Office Tags	618	\$5,673		\$5,673
	Dealer Tags	7,790	\$65,704	\$296,448	\$362,152
	Dealer Permits	3,757		\$371,510	\$371,510
	Temporary Tags	37,140		\$185,699	\$185,699
	In Transit Tags	4,888		\$9,776	\$9,776
	Sub Total	58,126	\$109,708	\$863,433	\$973,141
	Total State Issued Plates	122,604	\$1,293,283	\$19,247,546	\$20,540,829
County Issued Tags	Regular Tags	2,055,238	\$34,014,903		\$34,014,903
	Special Fee Tags	694,068	\$10,381,077		\$10,381,077
	Total County Issued Plates	2,749,306	\$44,395,980		\$44,395,980
Total Intrastate		2,871,910	\$45,689,263	\$19,247,546	\$64,936,809

Motor Vehicle Registrations by County

County	Amount	County	Amount	County	Amount	County	Amount
Adams	29,427	Grenada	21,117	Leflore	22,540	Scott	26,291
Alcorn	33,970	Hancock	45,337	Lincoln	35,799	Sharkey	3,688
Amite	16,287	Harrison	181,216	Lowndes	55,389	Simpson	26,751
Attala	18,992	Hinds	193,569	Madison	100,642	Smith	16,915
Benton	8,381	Holmes	15,186	Marion	24,765	Stone	17,922
Bolivar	26,491	Humphreys	6,460	Marshall	38,277	Sunflower	18,621
Calhoun	18,873	Issaquena	1,539	Monroe	34,603	Tallahatchie	10,583
Carroll	11,921	Itawamba	22,684	Montgomery	10,599	Tate	25,383
Chickasaw	16,266	Jackson	135,461	Neshoba	26,889	Tippah	23,239
Choctaw	8,973	Jasper	17,544	Newton	20,721	Tishomingo	21,327
Claiborne	8,341	Jefferson	7,333	Noxubee	9,209	Tunica	8,857
Clarke	17,640	Jeff Davis	13,253	Oktibbeha	32,687	Union	25,835
Clay	18,720	Jones	64,356	Panola	30,554	Walthall	15,507
Coahoma	17,239	Kemper	9,201	Pearl River	55,572	Warren	44,299
Copiah	28,128	Lafayette	38,683	Perry	13,239	Washington	37,200
Covington	20,665	Lamar	53,260	Pike	38,265	Wayne	21,474
Desoto	169,525	Lauderdale	66,425	Pontotoc	29,836	Webster	10,230
Forrest	58,808	Lawrence	13,769	Prentiss	21,902	Wilkinson	8,748
Franklin	9,027	Leake	19,160	Quitman	6,056	Winston	17,758
George	23,270	Lee	77,130	Rankin	152,263	Yalobusha	12,496
Greene	11,400					Yazoo	21,348

Total: 2,749,306

Additional Privilege Tax Collected on Vehicles in Excess of 10,000 Pounds

Revised

County	Amount	County	Amount	County	Amount	County	Amount
Adams	\$399,667	Grenada	\$157,675	Leflore	\$324,653	Scott	\$330,752
Alcorn	\$334,739	Hancock	\$183,314	Lincoln	\$347,410	Sharkey	\$84,079
Amite	\$160,571	Harrison	\$1,285,827	Lowndes	\$579,329	Simpson	\$198,584
Attala	\$202,849	Hinds	\$1,716,131	Madison	\$505,047	Smith	\$176,871
Benton	\$64,920	Holmes	\$120,909	Marion	\$731,650	Stone	\$190,699
Bolivar	\$417,121	Humphreys	\$91,689	Marshall	\$316,125	Sunflower	\$227,975
Calhoun	\$198,508	Issaquena	\$54,907	Monroe	\$284,302	Tallahatchie	\$142,116
Carroll	\$133,734	Itawamba	\$203,679	Montgomery	\$107,768	Tate	\$249,213
Chickasaw	\$169,835	Jackson	\$748,283	Neshoba	\$264,473	Tippah	\$360,925
Choctaw	\$72,122	Jasper	\$179,486	Newton	\$183,902	Tishomingo	\$238,976
Claiborne	\$55,174	Jefferson	\$81,980	Noxubee	\$125,318	Tunica	\$95,134
Clarke	\$147,830	Jeff Davis	\$82,841	Oktibbeha	\$161,010	Union	\$275,409
Clay	\$216,944	Jones	\$1,020,891	Panola	\$349,811	Walthall	\$172,979
Coahoma	\$183,913	Kemper	\$72,657	Pearl River	\$343,039	Warren	\$345,116
Copiah	\$203,156	Lafayette	\$253,090	Perry	\$95,985	Washington	\$384,756
Covington	\$260,723	Lamar	\$356,654	Pike	\$359,303	Wayne	\$401,669
Desoto	\$1,054,269	Lauderdale	\$570,839	Pontotoc	\$297,943	Webster	\$91,861
Forrest	\$707,344	Lawrence	\$90,800	Prentiss	\$231,133	Wilkinson	\$93,949
Franklin	\$99,732	Leake	\$266,714	Quitman	\$77,923	Winston	\$158,540
George	\$179,992	Lee	\$713,499	Rankin	\$3,013,571	Yalobusha	\$121,607
Greene	\$114,341					Yazoo	\$210,424

Total: \$26,880,681

Titles

Receipts and Transfers with Comparison to Prior Year

Revised

	Fiscal Year 2015	Fiscal Year 2014
Title Fees	\$7,425,489	\$7,886,130
Fast Track Title Fees	\$2,188,152	\$2,151,399
Total Receipts	\$9,613,642	\$10,037,529

Transferred to DOR Special Funds	\$9,613,642	\$10,037,529
----------------------------------	-------------	--------------

Fiscal Year 2015: Issued 842,976 Motor Vehicle Titles

"...The Department of Revenue shall have charge of all the affairs of administering the laws of the state relative to vehicle registration and titling and manufactured housing titling..." MCA §63-21-3



Property Tax





Homestead Exemption

Applications by County & School Districts	page 139
Reimbursements by County & School Districts	page 140
Exempt Assessed Value by County & School Districts	page 141
Tax Loss County & Municipal Schools	page 142
Tax Loss Municipalities	page 143

In Lieu

TVA Diversions to Counties & Municipalities	page 144
TVA Diversions to School Districts	page 145
Rail Car In Lieu Distributions by County	page 146
Grand Gulf Nuclear In Lieu Distributions	page 147

Ad Valorem Assessments

2014 Ad Valorem Assessments, Total Mississippi	page 148
Public Utilities Assessments by Class	page 149
Assessment of Personal Property by Category	page 150
Assessment of Real Property by Category	page 152
Ad Valorem Assessments, All Counties	page 154
Public Service and Transportation Assessments	page 156
Total All Counties 2006 through 2014	page 160



Mississippi Department of Revenue Annual Report Fiscal Year 2015



Homestead Exemption Applications

Number of applications filed for regular Homestead Exemption and the number of applications filed for those over 65 and/or disabled. Elderly and Disabled are NOT included in the Totals for Regular Applicants.

By County

By Separate School District

	Regular	Elderly &		Regular	Elderly &	Separate School	Regular	Elderly &
County	Applicants	Disabled	County	Applicants	Disabled	District	Applicants	Disabled
						1		
Adams	3,735	3,523	Lincoln	4,618	3,711	Aberdeen	1,041	1,130
Alcorn	4,514	4,375	Lowndes	7,436	5,427	Amory	1,341	1,240
Amite	1,741	1,541	Madison	18,278	6,324	Baldwyn	666	592
Attala	2,458	2,453	Marion	3,172	3,002	Bay St Louis	1,957	1,503
Benton	1,014	1,174	Marshall	4,892	3,814	Biloxi	3,092	2,683
Bolivar	3,731	2,923	Monroe	5,068	4,519	Booneville	587	620
Calhoun	1,913	1,901	Montgomery	1,433	1,442	Brookhaven	2,273	2,011
Carroll	1,594	1,371	Neshoba	3,427	2,805	Canton	1,915	1,419
Chickasaw	2,133	2,073	Newton	2,926	2,502	Clarksdale	1,294	1,241
Choctaw	1,114	1,089	Noxubee	1,091	1,274	Clinton	5,370	2,227
Claiborne	947	888	Oktibbeha	4,905	3,040	Columbia	1,144	1,140
Clarke	2,294	2,141	Panola	4,026	3,706	Columbus	2,915	2,825
Clay	2,260	2,182	Pearl River	7,116	6,477	Corinth	1,471	1,610
Coahoma	2,367	2,033	Perry	1,523	1,302	Durant	197	271
Copiah	3,615	3,119	Pike	4,406	4,258	Forest	807	674
Covington	2,638	1,949	Pontotoc	4,363	2,967	Greenville	2,602	2,693
Desoto	27,546	12,454	Prentiss	3,287	3,163	Greenwood	1,609	1,325
Forrest	8,125	6,085	Quitman	778	965	Grenada	2,707	2,577
Franklin	1,068	1,031	Rankin	25,023	12,008	Gulfport	3,424	3,108
George	3,194	2,339	Scott	3,187	2,396	Hattiesburg	2,638	2,354
Greene	1,626	1,312	Sharkey	423	441	Hazlehurst	1,260	1,131
Grenada	2,707	2,577	Simpson	3,481	2,727	Holly Springs	1,261	1,131
Hancock	6,303	4,905	Smith	2,263	1,903	Houston	1,301	1,188
Harrison	22,264	15,299	Stone	2,341	1,766	Jackson	19,012	8,485
Hinds	33,378	13,951	Sunflower	2,470	2,112	Kosciusko	1,475	1,360
Holmes	1,622	1,947	Tallahatchie	1,200	1,341	Laurel	1,363	1,664
Humphreys	848	883	Tate	3,748	2,826	Long beach	2,188	1,538
Issaquena	117	133	Tippah	2,964	2,809	Louisville	2,394	2,350
Itawamba	3,377	2,904	Tishomingo	2,813	2,779	McComb	1,608	1,747
Jackson	11,354	20,951	Tunica	763	432	Meridian	3,936	3,345
Jasper	2,267	2,048	Union	3,732	3,026	Moss Point	2,388	2,768
Jefferson	819	845	Walthall	1,888	1,963	New Albany	1,327	1,173
Jefferson Davis	1,539	1,675	Warren	6,512	4,164	Ocean Springs	2,317	5,025
Jones	7,607	7,064	Washington	4,957	4,692	Okolona	569	635
Kemper	1,043	1,168	Wayne	2,687	2,126	Oxford	3,414	1,646
Lafayette	6,061	3,296	Webster	1,428	1,242	Pascagoula	2,940	5,107
Lamar	8,599	4,076	Wilkinson	933	913	Pass Christian	1,552	1,182
Lauderdale	9,858	7,026	Winston	2,394	2,350	Pearl	2,791	1,929
Lawrence	1,766	1,629	Yalobusha	1,662	1,881	Petal	3,203	1,843
Leake	2,560	2,250	Yazoo	2,566	2,403	Philadelphia	792	723
Lee	11,922	7,257				Picayune	2,603	2,610
Leflore	2,863	2,376	Totals	380,681	281,214	Pontotoc	1,691	1,197
						Richton	443	385
						Senatobia	1,169	730
						Starkville		
						Starkville	3,432	1,894

Calendar Year 2014

Totals

Tupelo

Winona

West Point

Yazoo City

5,490

1,964

615

990

3,369

1,875

1,052

610

Homestead Exemption Reimbursements

By County

By Separate School District

County	County Reimbursement Regular	Municipality Reimbursement Elderly & Disabled	County	County Reimbursement Regular	Municipality Reimbursement Elderly & Disabled		Combined Regular, Elderly & Disabled
Adams	\$717,121	\$301,299	Lincoln	\$611,914	\$216,665	Aberdeen	\$107,051
Alcorn	\$726,411	\$284,737	Lowndes	\$987,766	\$379,815	Amory	\$127,212
Amite	\$324,267	\$34,645	Madison	\$2,266,317	\$193,855	Baldwyn	\$61,898
Attala	\$345,439	\$131,286	Marion	\$499,491	\$78,997	Bay St Louis	\$170,884
Benton	\$216,179	\$21,133	Marshall	\$742,254	\$109,524	Biloxi	\$310,640
Bolivar	\$657,462	\$369,101	Monroe	\$707,299	\$299,214	Booneville	\$65,347
Calhoun	\$376,858	\$96,160	Montgomery	\$223,737	\$133,421	Brookhaven	\$237,859
Carroll	\$292,935	\$26,871	Neshoba	\$540,990	\$57,802	Canton	\$164,564
Chickasaw	\$246,586	\$126,871	Newton	\$536,308	\$115,848	Clarksdale	\$163,667
Choctaw	\$225,457	\$41,310	Noxubee	\$233,668	\$82,180	Clinton	\$375,326
Claiborne	\$181,301	\$20,770	Oktibbeha	\$521,972	\$193,441	Columbia	\$112,539
Clarke	\$438,211	\$93,840	Panola	\$763,983	\$203,811	Columbus	\$349,443
Clay	\$249,288	\$158,455	Pearl River	\$1,091,484	\$216,049	Corinth	\$151,861
Coahoma	\$356,987	\$286,827	Perry	\$238,561	\$29,719	Durant	\$23,123
Copiah	\$547,774	\$174,177	Pike	\$691,254	\$269,265	Forest	\$82,850
Covington	\$453,223	\$37,299	Pontotoc	\$582,309	\$15,493	Greenville	\$330,956
Desoto	\$3,952,299	\$287,004	Prentiss	\$544,807	\$193,635	Greenwood	\$193,007
Forrest	\$921,667	\$605,688	Quitman	\$172,213	\$69,569	Grenada	\$261,048
Franklin	\$207,400	\$28,784	Rankin	\$3,425,760	\$342,998	Gulfport	\$396,542
George	\$546,687	\$27,978	Scott	\$478,801	\$70,893	Hattiesburg	\$288,727
Greene	\$290,270	\$22,559	Sharkey	\$85,371	\$50,463	Hazlehurst	\$117,577
Grenada	\$261,048	\$170,572	Simpson	\$613,399	\$90,099	Holly Springs	\$117,917
Hancock	\$931,058	\$422,347	Smith	\$411,607	\$39,969	Houston	\$122,566
Harrison	\$2,784,634	\$1,991,827	Stone	\$405,796	\$33,000	Jackson	\$2,173,011
Hinds	\$2,942,718	\$2,455,270	Sunflower	\$452,736	\$293,000	Kosciusko	\$139,755
Holmes	\$329,527	\$113,477	Tallahatchie	\$251,073	\$72,458	Laurel	\$199,424
Humphreys	\$171,021	\$59,200	Tate	\$555,697	\$75,072	Long beach	\$220,429
Issaquena	\$24,700	\$2,131	Tippah	\$570,411	\$40,627	Louisville	\$234,336
Itawamba	\$620,588	\$63,373	Tishomingo	\$552,484	\$54,157	McComb	\$205,091
Jackson	\$2,176,986	\$940,402	Tunica	\$118,076	\$0	Meridian	\$472,166
Jasper	\$426,340	\$32,381	Union	\$544,864	\$32,978	Moss Point	\$341,642
Jefferson	\$164,406	\$22,270	Walthall	\$380,498	\$42,084	New Albany	\$122,865
Jefferson Davis	\$317,557	\$20,547	Warren	\$1,128,463	\$317,121	Ocean Springs	\$362,724
Jones	\$1,300,177	\$345,348	Washington	\$691,846	\$636,025	Okolona	\$59,231
Kemper	\$218,451	\$21,174	Wayne	\$475,555	\$59,931	Oxford	\$249,784
Lafayette	\$674,749	\$174,384	Webster	\$263,790	\$47,001	Pascagoula	\$481,166
Lamar	\$1,238,986	\$120,459	Wilkinson	\$182,394	\$28,401	Pass Christian	\$134,824
Lauderdale	\$1,308,726	\$600,080	Winston	\$234,336	\$88,856	Pearl	\$261,166
Lawrence	\$335,442	\$39,525	Yalobusha	\$350,071	\$90,742	Petal Distanta habita	\$249,190
Leake	\$475,207	\$57,934	Yazoo	\$390,239	\$167,323	Philadelphia	\$74,745
Lee	\$1,428,893	\$604,444	Tatala		¢47 204 042	Picayune	\$257,101
Leflore	\$392,870	\$241,521	Totals	\$55,317,500	\$17,206,963	Pontotoc	\$141,934
						Richton	\$40,560
						Senatobia	\$93,810 \$262,016
						Starkville	\$263,016 \$427,221
						Tupelo West Point	\$437,321 \$189,608
						Winona	\$189,608 \$63,494
						Yazoo City	\$83,494 \$100,735
							\$100,733
						Totals	\$11,901,732
Mississipp	oi Department of Re	venue Annual Report Fis	scal Year 2015				140

Exempt Assessed Values Homestead Exemption

By County

By Separate School District

Exempt Assessed			Exempt Assessed		Exempt Assessed
County	Value	County	Value	Separate School District	Value
Adams	\$39,422,113	Lincoln	\$48,816,808	Aberdeen	\$11,324,251
Alcorn	\$48,279,041	Lowndes	\$79,008,137	Amory	\$14,775,765
Amite	\$18,692,411	Madison	\$172,633,313	Baldwyn	\$6,969,890
Attala	\$26,960,016	Marion	\$34,465,642	Bay St Louis	\$24,213,304
Benton	\$9,998,337	Marshall	\$51,734,944	Biloxi	\$40,165,909
Bolivar	\$38,723,746	Monroe	\$52,731,983	Booneville	\$6,308,670
Calhoun	\$20,316,956		\$14,915,485	Brookhaven	\$25,602,914
Carroll	\$16,444,406	Montgomery Neshoba	\$36,714,100	Canton	\$25,002,914
Chickasaw	\$20,703,901	Newton	\$28,937,705	Clarksdale	\$19,323,009 \$12,179,427
Choctaw	\$12,324,783	Noxubee		Clinton	
Claiborne	\$8,741,200	Oktibbeha	\$11,211,809 \$52,052,505	Columbia	\$53,279,902 \$12,286,246
Clarke		Panola	\$52,053,595	Columbus	\$13,386,246 \$22,770,490
	\$23,804,204		\$42,098,476		\$33,779,489
Clay	\$26,835,227	Pearl River	\$82,987,695	Corinth	\$17,537,573
Coahoma	\$22,143,336	Perry	\$15,775,581	Durant	\$1,776,913
Copiah	\$35,527,706	Pike	\$48,073,354	Forest	\$7,913,349
Covington	\$25,380,516	Pontotoc	\$39,761,393	Greenville	\$26,176,618
Desoto	\$287,300,017	Prentiss	\$32,813,787	Greenwood	\$16,960,482
Forrest	\$87,591,874	Quitman	\$6,980,067	Grenada	\$31,544,706
Franklin	\$11,188,046	Rankin	\$253,697,596	Gulfport	\$42,886,089
George	\$33,308,019	Scott	\$28,972,245	Hattiesburg	\$29,615,254
Greene	\$16,309,071	Sharkey	\$4,367,122	Hazlehurst	\$11,982,652
Grenada	\$31,544,706	Simpson	\$33,433,199	Holly Springs	\$14,039,242
Hancock	\$77,596,865	Smith	\$23,794,820	Houston	\$12,729,910
Harrison	\$253,760,929	Stone	\$23,206,365	Jackson	\$159,682,046
Hinds	\$292,246,389	Sunflower	\$23,493,955	Kosciusko	\$16,515,961
Holmes	\$14,525,143	Tallahatchie	\$11,970,886	Laurel	\$17,276,252
Humphreys	\$8,662,673	Tate	\$40,680,409	Long beach	\$26,033,101
Issaquena	\$1,304,895	Tippah	\$29,405,005	Louisville	\$25,865,487
Itawamba	\$32,416,328	Tishomingo	\$31,312,394	McComb	\$18,779,071
Jackson	\$207,158,821	Tunica	\$6,256,008	Meridian	\$41,625,390
Jasper	\$24,531,651	Union	\$36,813,411	Moss Point	\$28,492,838
Jefferson	\$7,764,664	Walthall	\$21,705,720	New Albany	\$14,080,237
Jefferson Davis	\$17,007,085	Warren	\$67,658,633	Ocean Springs	\$50,908,080
Jones	\$87,543,472	Washington	\$49,465,335	Okolona	\$5,698,750
Kemper	\$11,532,014	Wayne	\$27,917,917	Oxford	\$35,510,253
Lafayette	\$61,699,935	Webster	\$16,100,445	Pascagoula	\$50,818,495
Lamar	\$85,274,457	Wilkinson	\$9,093,118	Pass Christian	\$18,478,011
Lauderdale	\$102,989,083	Winston	\$25,865,487	Pearl	\$30,344,597
Lawrence	\$20,364,851	Yalobusha	\$17,310,050	Petal	\$32,819,204
Leake	\$26,932,990	Yazoo	\$26,618,016	Philadelphia	\$9,231,929
Lee	\$125,449,454			Picayune	\$31,387,632
Leflore	\$29,432,127	Totals	\$4,010,585,468	Pontotoc	\$16,400,318
				Richton	\$4,795,929
				Senatobia	\$13,283,646
				Starkville	\$36,985,564

Calendar Year 2014

Tupelo

Winona

West Point

Yazoo City

\$61,917,640

\$23,417,273

\$6,498,581

\$10,186,216

Homestead Exemption Actual Tax Loss Combined County and Municipal School Districts

County	Regular	Elderly & Disabled	County	Regular	E
Adams	\$819,023	\$2,183,806	Lincoln	\$1,113,545	
Alcorn	\$1,024,130	\$2,477,485	Lowndes	\$1,899,122	
Amite	\$400,618	\$700,255	Madison	\$5,244,140	
Attala	\$557,292	\$1,383,376	Marion	\$734,705	
Benton	\$190,548	\$628,600	Marshall	\$1,195,071	
Bolivar	\$901,517	\$1,893,515	Monroe	\$1,161,960	
Calhoun	\$419,760	\$1,165,532	Montgomery	\$306,792	
Carroll	\$361,992	\$781,749	Neshoba	\$822,464	
Chickasaw	\$437,747	\$1,317,733	Newton	\$642,801	
Choctaw	\$254,982	\$475,468	Noxubee	\$219,310	
Claiborne	\$183,042	\$462,713	Oktibbeha	\$1,321,596	
Clarke	\$507,861	\$1,033,374	Panola	\$908,142	
Clay	\$560,640	\$1,361,434	Pearl River	\$1,789,395	
Coahoma	\$499,182	\$1,091,781	Perry	\$351,597	
Copiah	\$784,810	\$1,847,380	Pike	\$1,016,479	
Covington	\$595,408	\$847,193	Pontotoc	\$975,703	
Desoto	\$7,985,670	\$8,861,176	Prentiss	\$693,525	
Forrest	\$2,072,522	\$4,483,315	Quitman	\$127,392	
Franklin	\$232,146	\$559,277	Rankin	\$6,995,928	
George	\$785,886	\$1,635,754	Scott	\$668,906	
Greene	\$375,030	\$862,562	Sharkey	\$90,429	
Grenada	\$683,598	\$1,437,693	Simpson	\$771,901	
Hancock	\$1,761,486	\$2,973,161	Smith	\$524,544	
Harrison	\$6,111,998	\$9,528,153	Stone	\$549,333	
Hinds	\$7,587,060	\$11,790,407	Sunflower	\$527,106	
Holmes	\$269,244	\$999,230	Tallahatchie	\$232,422	
Humphreys	\$173,887	\$707,736	Tate	\$951,984	
Issaquena	\$24,618	\$68,758	Tippah	\$623,610	
Itawamba	\$717,320	\$1,856,295	Tishomingo	\$643,769	
Jackson	\$4,961,424	\$9,142,672	Tunica	\$162,222	
Jasper	\$525,817	\$1,134,213	Union	\$844,854	
Jefferson	\$158,915	\$487,751	Walthall	\$427,983	
Jefferson Davis	\$325,373	\$1,121,942	Warren	\$1,690,115	
Jones	\$1,879,841	\$5,056,865	Washington	\$1,086,210	
Kemper	\$218,799	\$581,825	Wayne	\$630,924	
Lafayette	\$1,643,546	\$1,938,277	Webster	\$347,040	
Lamar	\$2,368,177	\$4,869,921	Wilkinson	\$189,840	
Lauderdale	\$2,480,891	\$4,879,159	Winston	\$530,028	
Lawrence	\$430,012	\$1,057,936	Yalobusha	\$329,802	
Leake	\$580,395	\$1,249,622	Yazoo	\$566,563	
Lee	\$3,197,430	\$4,531,959			
Leflore	\$673,476	\$1,442,690	Total	\$96,632,365	

nty	Regular	Elderly & Disabled
oln	\$1,113,545	\$2,305,233
ndes	\$1,899,122	\$3,009,062
ison	\$5,244,140	\$3,829,176
on	\$734,705	\$1,821,222
shall	\$1,195,071	\$2,922,906
roe	\$1,161,960	\$2,603,492
tgomery	\$306,792	\$927,371
noba	\$822,464	\$1,727,413
rton	\$642,801	\$1,522,523
ubee	\$219,310	\$610,223
bbeha	\$1,321,596	\$2,285,739
ola	\$908,142	\$2,561,630
I River	\$1,789,395	\$4,337,214
у	\$351,597	\$765,648
	\$1,016,479	\$2,670,538
totoc	\$975,703	\$2,058,483
ntiss	\$693,525	\$2,029,652
man	\$127,392	\$483,984
kin	\$6,995,928	\$7,231,977
t	\$668,906	\$1,406,201
key	\$90,429	\$243,395
oson	\$771,901	\$1,374,215
:h	\$524,544	\$1,064,688
e	\$549,333	\$1,278,950
lower	\$527,106	\$1,191,859
ahatchie	\$232,422	\$700,445
;	\$951,984	\$2,581,649
ah	\$623,610	\$1,813,228
omingo	\$643,769	\$1,385,478
са	\$162,222	\$182,677
n	\$844,854	\$1,855,366
thall	\$427,983	\$1,258,254
ren	\$1,690,115	\$3,632,359
hington	\$1,086,210	\$2,673,981
ne	\$630,924	\$1,028,768
ster	\$347,040	\$844,523
inson	\$189,840	\$498,275
ston	\$530,028	\$1,285,367
busha	\$329,802	\$1,183,272
00	\$566,563	\$1,396,489
al	\$96 632 365	\$177 492 670

\$177,492,670

Mississippi Department of Revenue Annual Report Fiscal Year 2015

Homestead Exemption Actual Tax Loss Municipalities: \$29,521,921

Municipality	Amount	Municipality	Amount	Municipality	Amount	Municipality	Amount
Abbeville	\$1,957	Duncan	\$6,595	Macon	\$86,556	Roxie	\$5,142
Aberdeen	\$193,681	Durant	\$49,296	Madison	\$377,781	Ruleville	\$89,540
Ackerman	\$53,247	Ecru	\$12,979	Magee	\$43,492	Sallis	\$1,027
Alligator	\$805	Eden	\$0	Magnolia	\$39,063	Saltillo	\$62,242
Amory	\$206,848	Edwards	\$19,029	Mantachie	\$0	Sandersville	\$11,790
Anguilla	\$20,344	Ellisville	\$72,672	Mantee	\$0	Sardis	\$45,445
Arcola	\$7,747	Enterprise	\$18,442	Marietta	\$2,725	Satartia	\$0
Artesia	\$4,333	Ethel	\$6,027	Marion	\$16,830	Schlater	\$0
Ashland	\$9,548	Eupora	\$35,581	Marks	\$48,810	Scooba	\$7,890
Baldwyn (Lee Cnty)	\$34,843	Falcon	\$867	Mathiston (Choctaw Cnty)	\$1,183	Sebastapol	\$1,887
Baldwyn (Prentiss Cnty)	\$32,314	Farmington	\$44,857	Mathiston (Webster Cnty)	\$7,930	Seminary	\$3,280
Bassfield	\$1,593	Faulkner	\$0	Mayersville	\$6,572	Senatobia	\$100,557
Batesville	\$133,906	Fayette	\$40,589	Mccomb	\$244,036	Shannon	\$18,528
Bay Springs	\$26,733	Flora	\$25,931	Mccool	\$991	Shaw (Bolivar Cnty)	\$60,659
Bay St Louis	\$162,110	Florence	\$41,757	Mclain	\$7,997	Shaw (Sunflower Cnty)	\$1,603
Beaumont	\$15,111	Flowood	\$59,472	Meadville	\$9,368	Shelby	\$56,969
Beauregard	\$1,290	Forest	\$27,328	Mendenhall	\$47,211	Sherman (Lee Cnty)	\$0
Belmont	\$30,847	Friars Point	\$26,940	Meridian	\$932,136	Sherman (Pontotoc Cnty)	\$7,218
Belzoni	\$100,306	Fulton	\$70,380	Merigold	\$28,602	Sherman (Union Cnty)	\$2,635
Benoit	\$7,081	Gattman	\$547	Metcalfe	\$12,248	Shubuta	\$13,083
Bentonia Beulah	\$2,992	Gautier	\$382,121	Mize Monticello	\$5,280	Shuqulak	\$16,322 \$0
	\$6,039	Georgetown	\$6,537 \$0	Montrose	\$54,032 \$915	Sidon	
Big Creek	\$1,492	Glen				Silver Creek	\$3,245
Biloxi Blue Mountain	\$659,870	Glendora	\$1,832 \$21,392	Moorehead Morgon City	\$58,133 \$0	Silver City Slate Springs	\$2,242 \$945
Blue Mountain	\$6,764 \$1,925	Gloster Golden	\$2,830	Morgan City Morton			
Blue Springs Bolton	\$1,925	Goodman	\$2,830 \$7,474	Moss Point	\$48,565 \$509,337	Sledge Smithville	\$12,835 \$19,329
Booneville	\$185,557	Greenville	\$858,612	Mound Bayou	\$309,337 \$44,757	Snow Lake Shores	\$19,329
Boyle	\$185,557	Greenwood	\$330,037	Mt. Olive	\$18,553	Soso	\$8,000
Brandon	\$453,646	Grenada	\$436,057	Myrtle	\$9,743	Southaven	\$0 \$1,133,674
Braxton	\$1,276	Gulfport	\$1,218,222	N Carrollton	\$8,765	Starkville	\$206,002
Brookhaven	\$272,481	Gunnison	\$9,945	Natchez	\$418,765	State line (Greene Cnty)	\$3,249
Brooksville	\$37,489	Guntown	\$20,829	Nettleton (Lee Cnty)	\$20,511	State line (Wayne Cnty)	\$3,407
Bruce	\$26,931	Hatley	\$12,269	Nettleton (Monroe Cnty)	\$21,965	Stonewall	\$33,529
Bude	\$15,558	Hattiesburg (Forrest Cnty)	\$742,730	New Albany	\$33,335	Sturgis	\$7,999
Burnsville	\$10,260	Hattiesburg (Lamar Cnty)	\$67,898	New Augusta	\$11,099	Summit	\$42,250
Byhalia	\$17,170	Hazlehurst	\$84,581	New Hebron	\$7,933	Sumner	\$18,642
Byram	\$163,872	Heidelberg	\$7,494	Newton	\$66,508	Sumrall	\$27,284
Caledonia	\$3,482	Hernando	\$280,184	Noxapater	\$7,386	Sunflower	\$25,286
Calhoun City	\$40,642	Hickory	\$3,119	Oakland	\$7,853	Sylvarena	\$0
Canton	\$245,981	Hickory Flat	\$4,651	Ocean Springs	\$275,716	Taylor	\$2,079
Carrollton	\$9,155	Hollandale	\$80,183	Okolona	\$73,163	Taylorsville	\$38,567
Carthage	\$54,708	Holly Springs	\$141,042	Olive Branch	\$769,660	Tchula	\$17,558
Cary	\$6,348	Horn Lake	\$428,177	Osyka	\$10,879	Terry	\$12,353
Centreville (Amite Cnty)	\$2,874	Houlka	\$8,812	Oxford	\$181,957	Thaxton	\$0
Centreville (Wilkinson Cnty)	\$22,057	Houston	\$78,511	Pace	\$12,206	Tishomingo	\$6,240
Charleston	\$83,363	Indianola	\$187,768	Pachuta	\$6,498	Toccopola	\$0
Chunky	\$3,042	Inverness	\$37,751	Paden	\$654	Tremont	\$0
Clarksdale	\$494,313	Isola	\$20,424	Pascagoula	\$501,093	Tunica	\$0
Cleveland	\$261,421	Itta Bena	\$35,295	Pass Christian	\$209,385	Tupelo	\$737,589
Clinton	\$651,113	luka	\$34,938	Paulding	\$0 \$202.105	Tutwiler	\$18,001
Coahoma	\$3,089	Jackson (Hinds Cnty)	\$3,587,211	Pearl	\$393,105	Tylertown	\$59,333
Coffeeville Coldwater	\$26,373 \$27,558	Jackson (Madison Cnty) Jonestown	\$953 \$29,741	Pelahatchie Petal	\$18,107 \$290,209	Union (Neshoba Cnty) Union (Newton Cnty)	\$8,296 \$29,630
Collins	\$17,091	Jumpertown	\$3,857	Philidelphia	\$290,209 \$80,907	Union (Pontotoc Cnty)	\$29,030 \$0
Columbia	\$82,927	Kilmichael	\$27,572	Picayune	\$284,103	Utica	\$7,589
Columbus	\$504,004	Kosciusko	\$135,511	Pickens	\$16,530	Vaiden	\$15,929
Como	\$28,572	Kossuth	\$0	Pittsboro	\$2,012	Vardaman	\$21,222
Corinth	\$308,741	Lake	\$545	Plantersville	\$20,094	Verona	\$37,421
Courtland	\$2,464	Lake	\$2,786	Polkville	\$0	Vicksburg	\$396,180
Crawford	\$5,832	Lambert	\$52,352	Pontotoc	\$0	Walls	\$9,133
Crenshaw (Panola Cnty)	\$10,120	Laurel	\$347,934	Pope	\$1,418	Walnut	\$3,124
Crenshaw (Quitman Cnty)	\$2,022	Leakesville	\$15,774	Poplarville	\$73,788	Walnut Grove	\$2,759
Crosby (Amite Cnty)	\$2,690	Learned	\$1,257	Port Gibson	\$30,551	Walthall	\$818
Crosby (Wilkinson Cnty)	\$3,448	Leland	\$89,174	Potts Camp	\$12,222	Water Valley	\$77,242
Crowder (Panola Cnty)	\$4,652	Lena	\$1,065	Prentiss	\$39,092	Waveland	\$123,699
Crowder (Quitman Cnty)	\$8,583	Lexington	\$47,046	Puckett	\$0	Waynesboro	\$77,747
Cruger	\$4,565	Liberty	\$13,121	Purvis	\$55,764	Webb	\$12,314
Crystal Springs	\$116,162	Long Beach	\$499,649	Quitman	\$63,850	Weir	\$5,241
D Lo	\$3,937	Louin	\$1,203	Raleigh	\$17,285	Wesson (Copiah Cnty)	\$25,184
Decatur	\$31,751	Louise	\$6,262	Raymond	\$16,260	Wesson (Lincoln Cnty)	\$702
Dekalb	\$19,159	Louisville	\$86,837	Renova	\$14,993	West	\$3,968
Derma	\$15,936	Lucedale	\$28,315	Richland	\$59,231	West Point	\$259,119
Diamondhead	\$354,694	Lula	\$4,272	Richton	\$26,425	Wiggins	\$41,232
D'Iberville	\$130,621	Lumberton (Lamar Cnty)	\$48,397	Ridgeland	\$161,604	Winona	\$129,199
Doddsville	\$3,877	Lumberton (Pearl River Cnty)	\$0	Rienzi	\$13,281	Winstonville	\$12,012
Drew	\$52,012	Lyon	\$10,647	Ripley Ballian Factor	\$31,835	Woodland	\$0
Duck Hill	\$28,389	Maben (Oktibbeha Cnty)	\$11,243	Rolling Fork	\$70,319	Woodville	\$15,450
Dumas	\$0	Maben (Webster Cnty)	\$5,077	Rosedale	\$66,497	Yazoo	\$323,151

Mississippi Department of Revenue Annual Report Fiscal Year 2015

Tennessee Valley Authority Payments to Counties and Municipalities

December 2014 payments were made for TVA receipts between April 2014 and September 2014 June 2015 payments were made for TVA receipts between October 2014 and March 2015

County	December 2014	June 2015	Municipality	December 2014	June 2015	Municipality	December 2014	June 2015
Alcorn	\$159,485	\$178,629	Abbeville	\$1,637	\$1,968	Maben	\$2,559	\$3,007
Attalla	\$8,926	\$10,906	Aberdeen	\$76,612	\$81,861	Macon	\$13,499	\$14,953
Benton	\$0	\$0	Ackerman	\$5,882	\$6,075	Mantachie	\$4,489	\$5,410
Calhoun	\$28,706	\$34,378	Algoma	\$2,470	\$3,020	Mantee	\$569	\$667
Chickasaw	\$38,142	\$45,284	Amory	\$57,099	\$65,550	Marietta	\$2,286	\$2,614
Choctaw	\$35,780	\$44,146	Artesia	\$1,328	\$1,475	Mathiston	\$2,637	\$2,919
Clay	\$49,423	\$58,516	Ashland	\$5,866	\$6,719	Myrtle	\$1,787	\$2,165
Desoto	\$0	\$0	Baldwyn	\$23,245	\$24,520	Nettleton	\$8,042	\$9,233
Grenada	\$310,968	\$335,514	Batesville	\$107,932	\$117,159	New Albany	\$50,857	\$57,387
Itawamba	\$61,337	\$73,723	Belmont	\$10,462	\$12,754	Noxapater	\$2,336	\$2,631
Kemper	\$47,484	\$55,631	Big Creek	\$445	\$522	Oakland	\$182	\$205
Lafayette	\$162,860	\$195,392	Blue Mountain	\$4,091	\$4,679	Okolona	\$12,072	\$14,034
Leake	\$82,715	\$93,403	Blue Springs	\$2,868	\$1,936	Olive Branch	\$262,521	\$304,544
Lee	\$181,658	\$209,217	Booneville	\$67,905	\$77,039	Oxford	\$111,986	\$135,789
Lowndes	\$1,237,190	\$1,430,667	Brooksville	\$2,766	\$3,192	Paden	\$364	\$411
Marshall	\$92,763	\$107,684	Bruce	\$21,500	\$24,689	Philadelphia	\$65,700	\$76,737
Monroe	\$470,486	\$563,818	Burnsville	\$4,998	\$9,996	Pittsboro	\$879	\$1,028
Neshoba	\$102,921	\$118,839	Byhalia	\$14,757	\$16,841	Plantersville	\$3,588	\$4,208
Newton	\$18,613	\$22,286	Caledonia	\$4,943	\$5,952	Pontotoc	\$41,253	\$48,252
Noxubee	\$46,978	\$55,563	Calhoun City	\$7,975	\$9,041	Potts Camp	\$2,777	\$3,181
Oktibbeha	\$70,910	\$86,700	Carthage	\$1,016	\$1,168	Rienzi	\$1,146	\$1,312
Panola	\$63,833	\$76,273	Coffeeville	\$3,465	\$4,357	Ripley	\$30,784	\$35,361
Pontotoc	\$70,281	\$83,546	Columbus	\$173,540	\$186,909	Saltillo	\$22,795	\$26,332
Prentiss	\$42,865	\$50,813	Corinth	\$84,325	\$97,034	Scooba	\$3,581	\$4,455
Quitman	\$1,272	\$1,492	Crawford	\$1,022	\$1,126	Sebastopol	\$2,405	\$2,832
Rankin	\$67,386	\$76,285	Crowder	\$1,901	\$2,187	Shannon	\$7,381	\$8,553
Scott	\$43,836	\$51,411	Dekalb	\$6,038	\$7,299	Sherman	\$2,925	\$3,396
Tallahatchie	\$15,943	\$18,936	Derma	\$2,365	\$2,793	Shuqualak	\$1,284	\$1,489
Tate	\$26,185	\$31,064	Dumas	\$1,259	\$1,464	Slate Springs	\$380	\$473
Tippah	\$68,833	\$80,817	Ecru	\$12,429	\$14,425	Smithville	\$2,914	\$3,353
Tishomingo	\$1,053,128	\$1,213,265	Eupora	\$14,939	\$17,006	Snow Lake	\$1,072	\$1,228
Tunica	\$105	\$126	Falkner	\$1,245	\$7,682	Southaven	\$6,179	\$7,007
Union	\$99,080	\$117,968	Farmington	\$6,575	\$1,462	Starkville	\$166,454	\$191,715
Webster	\$22,206	\$26,268	Flowood	\$3,147	\$3,615	Sturgis	\$1,177	\$1,093
Winston	\$38,718	\$45,201	Forest	\$3,381	\$3,786	Taylor	\$1,167	\$1,335
Yalobusha	\$35,292	\$40,368	French Camp	\$1,243	\$1,472	Thaxton	\$1,843	\$2,171
			Fulton	\$43,207	\$49,096	Tishomingo	\$1,905	\$2,209
Total	\$4,856,307	\$5,634,131	Gattman	\$309	\$389	Toccopola	\$566	\$677
			Glenn	\$1,363	\$1,611	Tremont	\$1,846	\$2,085
			Golden	\$1,776	\$2,018	Tupelo	\$331,369	\$386,115
			Grenada	\$4,253	\$5,336	Union	\$124	\$260
			Guntown	\$8,479	\$9,964	Vardaman	\$5,693	\$6,780
			Hatley	\$1,785	\$2,083	Verona	\$9,195	\$10,416
			Hickory Flat	\$2,367	\$2,715	Walnut	\$5,475	\$6,263
			Holly Springs	\$50,006	\$57,275	Walnut Grove	\$3,402	\$4,080
			Houlka	\$3,134	\$3,743	Walthall	\$531	\$625
			Houston	\$27,671	\$31,312	Water Valley	\$25,369	\$29,283
			luka	\$19,242	\$22,317	Weir	\$1,164	\$1,253
			Jumpertown	\$1,574	\$1,768	West Point	\$49,736	\$53,470
			Kosciusko	\$209	\$233	Woodland	\$678	\$740
			Kossuth	\$1,468	\$1,672			
			Lake	\$42	\$43			
			Louisville	\$35,426	\$40,715	Total	\$2,225,903	\$2,546,798
Missis	sinni Donortmont of F		apart Final Vaar 201E					144

Tennessee Valley Authority Payments to School Districts

December 2014 payments were made for TVA receipts between April 2014 and September 2014

June 2015 payments were made for TVA receipts between October 2014 and March 2015

December 2014 June 2015

December 2014 June 2015

	D - Separate school District		Total	\$1,039,674	\$1,192,623
	5D - County School District 5D - Separate School District		ME21 LOUIT 22D	\$31,919	\$36,289
			Water Valley SPD West Point SSD	\$13,885 \$31,010	\$16,278 \$26,280
			Union SPD (Newton Cnty)	\$1,034 \$12,005	\$1,251 \$14,279
Total	\$1,334,647	\$1,547,937	Union SPD (Neshoba Cnty)	\$4,658	\$5,500 \$1,251
			Tupelo SSD	\$89,262	\$102,328
Yalobusha	\$0	\$0	Tippah South SPD	\$25,024	\$29,276
Winston	\$0	\$0	Tippah North SPD	\$12,276	\$14,145
Webster CSD	\$13,106	\$15,239	Tallahatchie West SPD	\$2,161	\$2,479
Union CSD	\$28,053	\$33,047	Tallahatchie East SPD	\$3,154	\$3,833
Tunica CSD	\$35	\$42	Starkville SSD	\$65,458	\$77,875
Tishomingo CS	SD \$364,369	\$421,401	Senatobia SSD	\$3,600	\$4,140
Tate CSD	\$5,128	\$6,215	Pontotoc SSD	\$16,951	\$20,029
Scott CSD	\$12,046	\$14,141	Philadelphia SSD	\$13,659	\$15,684
Rankin CSD	\$19,530	\$22,056	Pearl SSD	\$3,982	\$4,577
Quitman CSD	\$881	\$1,027	Panola South SPD	\$40,555	\$46,245
Prentiss CSD	\$26,199	\$29,655	Panola North SPD	\$16,876	\$18,432
Pontotoc CSD	\$26,473	\$31,222	Oxford SSD	\$54,464	\$66,168
Oktibbeha CSI		\$16,542	Okolona SSD (Monroe Cnty)	\$2,379	\$2,002
Noxubee CSD	\$21,592	\$25,148	Okolona SSD (Chickasaw Cnty)	\$5,795	\$7,183
Newton CSD	\$3,202	\$3,912	Newton SPD	\$2,020	\$2,363
Neshoba CSD	\$38,058	\$44,176	New Albany SSD	\$24,008	\$27,383
Monroe CSD	\$79,252	\$92,576	Nettleton Line SPD (Monroe Cnty)	\$15,603	\$22,125
Marshall CSD	\$35,624	\$41,969	Nettleton Line SPD (Lee Cnty)	\$10,570	\$12,099
Lowndes CSD	\$243,970	\$282,509	Louisville SSD	\$25,737	\$29,760
Lee CSD	\$87,727	\$103,012	Kosciusko SSD	\$2,030	\$2,479
Leake CSD	\$29,044	\$32,884	Houston SSD	\$16,787	\$19,000
Lafayette CSD	\$38,086	\$45,327	Holly Springs SSD	\$17,811	\$19,692
Kemper CSD	\$19,034	\$22,462	Grenada SSD	\$105,074	\$113,617
Itawamba CSD	\$36,986	\$43,464	Forest SSD	\$4,498	\$5,206
Desoto CSD	\$89,567	\$103,850	Corinth SSD	\$33,026	\$38,086
Clay CSD	\$1,794	\$1,700	Columbus SSD	\$237,688	\$268,517
Choctaw CSD	\$15,615	\$18,656	Coffeeville SPD	\$7,551	\$8,460
Chickasaw CSI	D \$4,885	\$5,756	Booneville SSD	\$12,798	\$14,726
Calhoun CSD	\$22,648	\$26,568	Baldwyn SSD (Prentiss Cnty)	\$4,696	\$5,224
Benton CSD	\$3,102	\$3,554	Baldwyn SSD (Lee Cnty)	\$4,756	\$5,471
Attalla CSD	\$1,015	\$1,234	Amory SSD	\$60,425	\$67,953
Alcorn CSD	\$52,461	\$58,593	Aberdeen SSD	\$47,499	\$56,750
Alcorn CSD	\$52,461	\$58,593	Aberdeen SSD	\$47,499	\$56,750

Rail Car In Lieu Distributions to Counties

County	Distribution
Adams	\$39,760
Alcorn	\$112,350
Amite	\$17,040
Attala	\$38,113
Benton	\$34,799
Bolivar	\$86,430
Calhoun	\$19,880
Carroll	\$62,537
Chickasaw	\$44,739
Choctaw	\$36,920
Claiborne	\$0
Clarke	\$94,628
Clay	\$96,635
Coahoma	\$72,874
Copiah	\$50,457
Covington	\$54,850
Desoto	\$88,172
Forrest	\$133,347
Franklin	\$80,959
George	\$72,439
Greene	\$23,742
Grenada	\$67,478
Hancock	\$58,106
Harrison	\$95,310
Hinds	\$303,159
Holmes	\$150,955
Humphreys	\$0
Issaquena	\$0
Itawamba	\$24,594
Jackson	\$108,772
Jasper	\$61,798
Jefferson	\$0
Jeff Davis	\$0
Jones	\$101,918
Kemper	\$58,068
Lafayette	\$29,347
Lamar	\$85,427
Lauderdale	\$314,349
Lawrence	\$84,064
Leake	\$4,033
Lee	\$98,017

County	Distribution
Leflore	\$104,682
Lincoln	\$96,484
Lowndes	\$172,293
Madison	\$49,643
Marion	\$76,206
Marshall	\$107,030
Monroe	\$213,018
Montgomery	\$78,175
Neshoba	\$86,298
Newton	\$101,691
Noxubee	\$48,980
Oktibbeha	\$64,373
Panola	\$65,774
Pearl River	\$83,723
Perry	\$38,151
Pike	\$114,092
Pontotoc	\$53,316
Prentiss	\$39,362
Quitman	\$53,524
Rankin	\$122,782
Scott	\$63,862
Sharkey	\$0
Simpson	\$60,454
Smith	\$31,372
Stone	\$32,527
Sunflower	\$36,447
Tallahatchie	\$82,095
Tate	\$33,720
Tippah	\$58,523
Tishomingo	\$103,300
Tunica	\$30,293
Union	\$78,043
Walthall	\$0
Warren	\$77,286
Washington	\$110,267
Wayne	\$62,139
Webster	\$39,760
Wilkinson	\$15,147
Winston	\$59,848
Yalobusha	\$61,325
Yazoo	\$83,799

\$5,795,866 \$179,254 \$5,975,120

Total County Disbursements	
3% Administration Fee	
Total Collections	
Mississippi Department of Revenue Annual Report Fiscal Year 2015	

Grand Gulf Nuclear In Lieu Disbursements

County	Amount		Municipality	Amount	Municipality	Amount
Adams	\$60,040	I.	Alligator	\$1,124	Lula	\$2,471
Amite	\$34,012		Anguilla	\$4,736	Lyon	\$161
Attala	\$78,702		Arcola	\$3,219	Madison	\$251,936
Bolivar	\$97,596		Beauregard	\$1,908	Magee	\$43,587
Calhoun	\$85		Belzoni	\$20,896	Magnolia	\$65,151
Carroll	\$6,875		Benoit	\$3,147	Marks	\$14,641
Choctaw	\$836		Bentonia	\$2,633	Mccomb	\$157,125
Claiborne	\$7,865,097		Beulah	\$1,829	Mccool	\$798
Coahoma	\$22,686		Bolton	\$5,546	Meadville	\$8,490
Copiah	\$118,198		Boyle	\$4,824	Mendenhall	\$26,053
Covington	\$1,516		Brandon	\$157,161	Merigold	\$4,922
Desoto Franklin	\$237,795		Braxton Brookhaven	\$1,097 \$172,411	Metcalfe Mize	\$882 \$3,435
Grenada	\$15,472 \$80,120		Byram	\$76,352	Monticello	\$3,435
Hinds	\$266,966		Bude	\$13,775	Moorhead	\$15,296
Holmes	\$30,653		Canton	\$48,238	Morgan City	\$1,067
Humphreys	\$19,136		Carrollton	\$2,392	Morton	\$58,267
Issaquena	\$20,164		Carthage	\$44,050	Mound Bayou	\$10,667
Jefferson	\$7,010		Cary	\$3,090	Mt. Olive	\$7,577
Jefferson Davis	\$344		Centreville	\$16,500	Natchez	\$195,029
Lawrence	\$5,281		Charleston	\$21,942	Newhebron	\$4,023
Leake	\$9,681		Clarksdale	\$15,372	North Carrollton	\$4,709
Leflore	\$17,938		Cleveland	\$125,603	Oakland	\$2,851
Lincoln	\$142,248 \$594,066		Clinton Coahoma	\$186,146	Osyka	\$4,528 \$2,448
Madison Montgomery	\$584,066 \$14,982		Coldwater	\$1,826 \$13,733	Pace Pearl	\$2,440 \$199,857
Panola	\$52,791		Como	\$9,906	Pelahatchie	\$27,487
Pike	\$173,340		Courtland	\$2,804	Pickens	\$23,468
Quitman	\$24,917		Crenshaw	\$6,076	Pope	\$2,227
Rankin	\$408,892		Crosby	\$2,041	Port Gibson	\$177,256
Scott	\$5,602		Cruger	\$2,123	Prentiss	\$15,590
Sharkey	\$6,399		Crystal Springs	\$45,212	Raleigh	\$12,482
Simpson	\$43,865		D'Lo	\$3,139	Raymond	\$17,653
Smith	\$5,451		Doddsville	\$1,024	Renova	\$3,220
Sunflower	\$63,818		Drew Duck Hill	\$12,614	Richland	\$123,724 \$257,107
Tallahatchie	\$32,693		Duck Hill	\$4,167	Ridgeland Rolling Fork	\$356,196
Tate Tunica	\$94,668 \$254,913		Duncan Durant	\$2,723 \$2,047	Rosedale	\$21,529 \$12,930
Walthall	\$10,620		Eden	\$705	Roxie	\$12,950
Warren	\$235,387		Edwards	\$4,930	Ruleville	\$23,167
Washington	\$71,751		Ethel	\$2,503	Sallis	\$2,148
Webster	\$3,118		Falcon	\$583	Sardis	\$16,371
Wilkinson	\$24,744		Fayette	\$15,400	Schlater	\$1,978
Yalobusha	\$4,837		Flora	\$15,579	Sentobia	\$114,877
Yazoo	\$16,825		Florence	\$23,618	Shaw	\$10,354
Tatal Counting	644 272 420		Flowood	\$398,646	Shelby	\$13,870
Total Counties	\$11,272,130		Friars Point Georgetown	\$8,108 \$2,702	Sidon Silver City	\$2,151 \$1,767
			Glendora	\$2,702	Silver Creek	\$1,626
			Gloster	\$12,278	Sledge	\$3,444
			Goodman	\$9,145	Southhaven	\$532,289
			Greenville	\$358,417	Summit	\$19,404
			Greenwood	\$3,160	Sumner	\$3,403
			Grenada	\$168,443	Sunflower	\$4,524
			Gunnison	\$3,194	Tchula	\$11,941
			Hazlehurst	\$57,610	Terry	\$8,066
			Hernando	\$117,495	Tunica	\$14,740
			Hollandale Horn Lake	\$12,253 \$177,749	Tutwiler Tylertown	\$6,446 \$21,155
			Indianola	\$89,899	Utica	\$21,155 \$4,689
Total Payments To Count	ies	\$11,272,130	Inverness	\$7,070	Vaiden	\$5,065
Total Payments To Munic	ipalities	\$7,527,870	Isola	\$4,339	Vicksburg	\$493,393
-	-		Jackson	\$1,609,758	Walls	\$4,818
Total Payments To Gener	ai Fund	\$1,200,000	Jonestown	\$18,735	Webb	\$17,732
Total Disbursements		\$20,000,000	Kilmichael	\$5,440	Wesson	\$1,960
			Kosciusko	\$9,349	West	\$32,724
			Lambert	\$6,881	Winona	\$1,703
			Learned Leland	\$779 \$1,333	Winstonville Woodville	\$14,660 \$7,083
			Lexington	\$1,333 \$19,846	Yazoo City	\$7,083 \$8,149
			Liberty	\$9,677	.uzoo ony	ΨŪ, I Ŧ /
			Louise	\$2,042	Total Municipalities	\$7,527,870
Mississippi Dopartmon	t of Povenue Annual	Poport Fiscal Voar			-	

Ad Valorem Assessment Calendar Year 2014

Personal Property

Species	Assessed Value	Percentage of Assessed Value	Assessed Valuation Subject Only to § 27-65-13 & School Tax	Percentage of Assessed Value	Sum of Valuations Including § 27-65-13 & School Tax
A. Automobiles	\$3,489,194,448	47.21%			
B. Mobile Homes	\$122,103,050	1.65%			
1. Furniture & Fixtures	\$804,661,191	10.89%			
2. Machinery & Equipment	\$1,240,324,143	16.78%			
3. Leased Equipment	\$193,188,058	2.61%			
4. Inventories	\$1,040,879,604	14.08%			
5. Banks	\$1,878,063	0.03%			
6. In Lieu	\$476,096,015	6.44%			
7. Miscellaneous	\$22,956,318	0.31%			
C: Total Value	\$7,391,280,890	100.00%	\$751,823,351	10.17%	\$8,143,104,241
D: Personal Property Valuation as a P	ercentage of Total Assessr	nent:		28.19%	6

Real Property

			Assessed Valuation		
Species	Assessed Value	Percentage of Assessed Value	Subject Only to § 27-65-13 & School Tax	Percentage of Assessed Value	Sum of Valuations Including § 27-65-13 & School Tax
1. Class 1 Lands	\$1,203,344,272	7.56%			
2. Class 1 Improvements	\$5,654,400,245	35.54%			
3. Cultivatable Land	1,066,330,884	6.70%			
4. Building & Improvements County Lands	\$1,654,055,173	10.40%			
5. Uncultivatable Land	\$491,954,622	3.09%			
6. Real Estate In Cities, Towns & Villages	\$1,581,907,800	9.94%			
7. Building & Improvements thereon	\$4,041,115,995	25.40%			
8. In Lieu (§27-31-104)	\$215,307,278	1.35%			
A. Total	\$15,908,416,269	100.00%	\$307,046,146	1.93%	\$16,215,462,415
B: Real Property Valuation as a Percentage	e of Total Assessment	:		60.67%	

Public Utilitites						
Species	Assessed Value	Percentage of Assessed Value	Assessed Valuation Subject Only to § 27-65-13 & School Tax	Percentage of Assessed Value	Sum of Valuations Including § 27-65-13 & School Tax	
1. Electric*	\$1,160,884,039	39.76%				
2. Oil & Gas	1,264,816,000	43.32%				
3. Telephone	307,860,000	10.54%				
4. Transportation*	186,128,050	6.37%				
5. Total	\$2,919,688,089	100.00%			\$2,919,688,089	
6. Public Utility Valuation as a	Percentage of Total Assessment:			11.14%		
Summary						
1. Total Assessment (Exc	\$26,219,385,248					
2. Total Assessment Sub	\$1,058,869,497					
3. Grand Total Assessme	\$27,278,254,745					

* Includes \$0 Assessed Value Subject to In Lieu Tax Only

The information provided above is a compilation of data from numerous outside sources and correct to extent of its source documents.

Assessment of Public Utilities by Class Calendar Year 2014

Assessn	nent of Public	-		endar year	
County	Electric	Oil & Gas	Telephone	Transportation	Total
Adams	\$9,628,597	\$2,725,285	\$3,465,194	\$141,554	\$15,960,630
Alcorn Amite	- \$3,354,396	\$4,751,616 \$5,397,895	\$3,631,521 \$1,417,023	\$3,491,449	\$11,874,586 \$10,169,314
Attala	\$35,294,052	\$35,192,766	\$2,045,297	-	\$72,532,115
Benton	+00/271/002	\$3,216,684	\$892,935	\$1,027,634	\$5,137,253
Bolivar	\$13,509,407	\$10,855,270	\$3,040,089	-	\$27,404,766
Calhoun	\$9,189	\$3,197,305	\$30	-	\$3,206,524
Carroll	\$870,505	\$1,426,874	\$1,151,589	\$366,116	\$3,815,084
Chickasaw	-	\$1,217,290	\$1,216,917	\$561,478	\$2,995,685
Choctaw Claiborne	\$1,799,827 \$5,883,949	\$3,221,925 \$12,726,140	\$914,215 \$1,367,900	\$769,300	\$6,705,267 \$19,977,989
Clarke	\$5,558,388	\$69,976,189	\$1,765,532	\$2,546,013	\$79,846,122
Clay	\$795	\$6,039,025	\$1,686,961	\$1,090,013	\$8,816,794
Coahoma	\$3,261,190	\$24,913,318	\$2,818,888	-	\$30,993,396
Copiah	\$4,709,257	\$43,165,712	\$2,592,708	\$5,574,376	\$56,042,053
Covington	\$2,497,471	\$81,936,596	\$1,694,090	\$3,392,888	\$89,521,045
Desoto	\$26,176,498	\$9,721,440	\$3,063,435	\$2,031,683	\$40,993,056
Forrest	\$19,016,951	\$31,013,630	\$10,325,450	\$4,863,730	\$65,219,761
Franklin	\$6,998,383	\$3,318,663	\$2,009,831	\$279,992	\$12,606,869
George Greene	\$2,612,881 \$1,352,968	\$33,975,205 \$22,822,668	\$2,654,437 \$216,716	\$3,113,092 \$1,133,236	\$42,355,615 \$25,525,588
Grenada	\$8,342,025	\$3,423,834	\$2,365,630	\$227,583	\$14,359,072
Hancock	\$9,380,863	\$22,550,948	\$5,505,312	\$1,988,215	\$39,425,338
Harrison	\$143,095,870	\$8,854,945	\$26,768,396	\$7,197,727	\$185,916,938
Hinds	\$123,844,978	\$71,691,294	\$52,632,084	\$9,824,940	\$257,993,296
Holmes	\$5,873,724	\$17,647,426	\$2,125,745	\$5,836,441	\$31,483,336
Humphreys	\$1,646,681	\$24,749,695	\$887,723	-	\$27,284,099
Issaquena	\$146,456	\$5,754,382	\$188,441	-	\$6,089,279
Itawamba	-	\$4,263,585	\$123,383	-	\$4,386,968
Jackson	\$247,412,064	\$62,843,655 \$50,515,007	\$11,605,877 \$485,927	\$5,070,405	\$326,932,001
Jasper Jefferson	\$5,875,657 \$2,052,830	\$59,515,997 \$2,067,285	\$792,467	\$2,289,705	\$68,167,286 \$4,912,582
Jefferson Davis	\$2,032,030	\$38,846,844	\$97,008	\$11,175	\$40,051,781
Jones	\$13,747,587	\$30,809,478	\$4,805,097	\$4,338,175	\$53,700,337
Kemper	\$153,314,039	\$4,570,864	\$1,485,400	\$1,068,557	\$160,438,860
Lafayette	-	\$4,156,096	\$4,679,709	\$48,495	\$8,884,300
Lamar	\$6,932,964	\$10,772,172	\$3,265,157	\$2,735,598	\$23,705,891
Lauderdale	\$34,789,010	\$19,914,657	\$9,763,399	\$7,745,876	\$72,212,942
Lawrence	\$1,592,549	\$13,410,446	\$1,312,502	\$702,558	\$17,018,055
Leake	\$1,749,786	\$2,290,374	\$2,034,210	\$900	\$6,075,270
Lee Leflore	- ¢0.750.444	\$5,087,029 \$5,772,040	\$8,988,639	\$3,791,430	\$17,867,098
Lincoln	\$2,750,644 \$8,061,241	\$5,773,960 \$2,677,292	\$6,114,492 \$3,630,000	\$8,029,153 \$5,897,998	\$22,668,249 \$20,266,531
Lowndes	-	\$14,101,806	\$7,100,360	\$5,333,376	\$26,535,542
Madison	\$26,171,185	\$9,811,758	\$8,695,711	\$2,449,411	\$47,128,065
Marion	\$2,201,657	\$16,183,074	\$2,427,311	\$350,631	\$21,162,673
Marshall	-	\$5,797,050	\$2,210,939	\$3,449,839	\$11,457,828
Monroe	-	\$32,055,827	\$4,527,307	\$5,856,116	\$42,439,250
Montgomery	\$2,389,708	\$392,864	\$2,072,157	\$497,997	\$5,352,726
Neshoba	\$194,706	\$235,651	\$2,450,335	\$1,483,219	\$4,363,911
Newton	\$4,780,475	\$281,374	\$1,777,834	\$2,247,640	\$9,087,323
Noxubee Oktibbeha	-	\$9,284,107 \$2,769,130	\$1,111,791 \$4,810,093	\$1,052,972 \$1,140,369	\$11,448,870 \$8,719,592
Panola	\$4,403,672	\$15,581,494	\$3,025,671	\$1,488,394	\$24,499,231
Pearl River	\$7,754,683	\$11,808,173	\$5,547,995	\$4,800,571	\$29,911,422
Perry	\$2,402,704	\$27,200,613	\$1,599,348	\$960,026	\$32,162,691
Pike	\$6,866,504	\$9,767,646	\$4,027,224	\$5,570,997	\$26,232,371
Pontotoc	-	\$711,691	\$2,000,244	\$220,113	\$2,932,048
Prentiss	-	\$231,074	\$1,953,079	\$726,711	\$2,910,864
Quitman	\$1,677,603	\$21,132,774	\$699,950	\$5,910,350	\$29,420,677
Rankin	\$21,716,243 \$5,023,878	\$30,240,989	\$12,652,551	\$12,501,964 \$1,180,508	\$77,111,747 \$8,000,818
Scott Sharkey	\$5,033,878 \$1,735,603	\$398,374 \$6,910,972	\$2,386,968 \$740,956	\$1,180,598	\$8,999,818 \$9,387,531
Simpson	\$3,751,241	\$51,255,392	\$740,958 \$2,724,483	\$3,360,644	\$9,387,531 \$61,091,760
Smith	\$1,659,318	\$29,104,082	\$787,030	\$147,761	\$31,698,191
Stone	\$3,993,046	\$1,503,611	\$2,559,871	\$680,040	\$8,736,568
Sunflower	\$7,102,216	\$7,960,233	\$1,907,055	\$656,269	\$17,625,773
Tallahatchie	\$2,577,642	\$6,136,797	\$1,046,405	\$4,668,356	\$14,429,200
Tate	\$3,979,089	\$4,124,249	\$2,172,763	\$1,307,436	\$11,583,537
Tippah	-	\$1,676,984	\$2,022,057	\$52,429	\$3,751,470
Tishomingo	- ¢5 554 702	\$68,564	\$1,637,636	\$2,076,073 \$4,226,924	\$3,782,273
Tunica Union	\$5,554,792	\$3,143,282 \$2,586,687	\$1,264,933 \$1,888,138	\$4,226,834 \$2,751,345	\$14,189,841 \$7,226,170
Walthall	- \$3,348,564	\$2,586,687 \$19,043,360	\$1,888,138 \$1,448,864	\$2,751,345	\$7,226,170 \$23,840,788
Warren	\$3,340,504 \$69,827,757	\$23,963,561	\$1,448,884 \$5,607,046	- \$2,162,577	\$23,840,788 \$101,560,941
Washington	\$47,668,638	\$34,104,593	\$4,745,031	\$871,943	\$87,390,205
Wayne	\$2,678,941	\$6,318,663	\$1,527,830	\$21,654	\$10,547,088
Webster	\$132,630	\$652,199	\$965,868	\$336,829	\$2,087,526
Wilkinson	\$1,597,394	\$1,430,863	\$1,147,597	-	\$4,175,854
Winston	-	\$9,747,764	\$1,476,267	\$981,037	\$12,205,068
Yalobusha	\$1,996,899	\$2,562,195	\$1,001,738	\$154,759	\$5,715,591
Yazoo	\$3,446,825	\$12,052,726	\$2,484,208	\$7,263,285	\$25,247,044
Subject To In Lieu Tax*	\$480,000,000			\$46,968,457	\$526,968,457
Subject TO III LIEU TAX	\$400,000,000			φ 4 0,700,437	\$JZU,700,437
Total	\$1,640,884,039	\$1,264,816,000	\$307,860,000	\$233,096,507	\$3,446,656,546
	•				

*Grand Gulf & Private Railcar Assessments

Assessment of Personal Property by Category Calendar Year 2014

County	Automobiles	Mobile Homes	Furniture & Fixtures	Machinery & Equipment	Leased Equipment	Inventories	Banks	In Lieu
Adams	\$36,803,287	\$1,376,523	\$10,727,649	\$9,617,553	\$4,915,091	\$8,901,035	\$0	\$0
Alcorn	\$32,046,805	\$627,290	\$6,863,444	\$10,815,282	\$1,238,811	\$17,219,957	\$0	\$0
Amite	\$19,575,192	\$1,612,021	\$1,503,796	\$2,827,874	\$555,291	\$924,240	\$0	\$0
Attala	\$22,606,347	\$821,425 \$225,722	\$3,259,022 \$1,022,291	\$3,188,333	\$391,786 \$54,610	\$3,816,493	\$0 \$0	\$0 \$0
Benton Bolivar	\$6,876,201 \$38,219,259	\$335,723 \$647,039	\$8,897,325	\$239,025 \$4,786,310	\$54,610 \$1,478,300	\$673,165 \$10,499,220	\$0 \$202,907	\$0 \$0
Calhoun	\$15,067,906	\$463,035	\$2,479,094	\$3,177,541	\$277,511	\$3,435,910	\$0	\$0 \$0
Carroll	\$17,223,151	\$464,646	\$976,960	\$693,154	\$164,818	\$482,140	\$67,794	\$0
Chickasaw	\$15,709,500	\$1,021,783	\$1,575,251	\$2,396,648	\$1,153,493	\$7,375,600	\$0	\$0
Choctaw	\$10,347,955	\$523,837	\$413,679	\$90,781,369	\$532,841	\$4,691,010	\$0	\$0
Claiborne Clarke	\$9,491,361 \$24,853,660	\$1,065,105 \$1,907,688	\$710,443 \$539,241	\$1,231,164 \$4,559,229	\$378,162 \$438,008	\$8,533,010 \$1,747,281	\$1,267 \$0	\$0 \$0
Clay	\$21,356,536	\$1,188,815	\$3,395,428	\$2,730,529	\$473,052	\$5,085,405	\$0 \$0	\$0 \$0
Coahoma	\$26,079,597	\$481,155	\$10,017,701	\$2,025,299	\$3,670,719	\$8,629,694	\$0	\$0
Copiah	\$31,170,592	\$2,569,271	\$5,690,198	\$8,047,668	\$832,353	\$5,888,681	\$0	\$0
Covington	\$24,931,243	\$1,899,618	\$1,781,257	\$18,893,964	\$1,430,911	\$15,398,669	\$0	\$0
Desoto	\$231,885,533	\$951,816	\$42,910,913	\$44,818,112	\$11,451	\$49,500,185	\$4	\$6,760,484
Forrest Franklin	\$69,793,961 \$10,761,357	\$2,728,537 \$933,284	\$24,237,288 \$1,974,730	\$14,284,101 \$2,387,551	\$7,592,663 \$287,276	\$42,189,851 \$556,293	\$11,600 \$0	\$0 \$0
George	\$29,138,501	\$755,204	\$2,831,135	\$388,371	\$563,874	\$2,966,442	\$0 \$0	\$0 \$0
Greene	\$14,813,589	\$1,130,915	\$1,881,560	\$5,807,090	\$321,100	\$761,170	\$0	\$0
Grenada	\$27,721,155	\$536,648	\$4,104,477	\$11,590,663	\$2,636,133	\$6,699,467	\$0	\$0
Hancock	\$57,510,132	\$1,780,536	\$15,277,187	\$34,639,376	\$2,850,061	\$7,823,105	\$0	\$0
Harrison	\$216,949,615	\$5,952,682	\$104,327,537	\$47,953,281	\$16,795,939	\$55,755,729	\$0	\$0
Hinds Holmes	\$233,784,660 \$16,430,826	\$2,898,997 \$1,652,682	\$75,802,197 \$2,944,589	\$49,140,727 \$372,883	\$21,093,409 \$1,445,036	\$68,321,575 \$2,479,845	\$0 \$506	\$0 \$0
Humphreys	\$8,475,767	\$298,613	\$1,448,572	\$770,692	\$167,320	\$926,136	\$508	\$0 \$0
Issaguena	\$2,214,614	\$171,188	\$16,702	\$461,529	\$96,737	\$4,674	\$0	\$0
Itawamba	\$25,622,151	\$660,405	\$1,787,023	\$6,049,075	\$195,461	\$3,493,329	\$329,761	\$0
Jackson	\$133,064,712	\$2,077,310	\$13,077,185	\$180,721,705	\$9,471,922	\$86,632,040	\$0	\$154,328
Jasper	\$21,347,425	\$2,195,050	\$1,966,387	\$23,944,202	\$8,433,751	\$2,709,558	\$0	\$0
Jefferson Jefferson Davis	\$4,493,971	\$849,035	\$299,090	\$770,220	\$158,860	\$245,470	\$171,040 \$0	\$0 \$ 409
Jefferson Davis Jones	\$13,364,041 \$86,089,058	\$1,094,763 \$6,476,454	\$1,805,878 \$13,454,590	\$427,242 \$22,953,400	\$193,591 \$3,644,400	\$750,066 \$28,610,400	\$0 \$11,660	\$408 \$0
Kemper	\$6,266,516	\$104,386	\$584,028	\$1,776,506	\$1,721,165	\$1,212,153	\$0	\$0 \$0
Lafayette	\$60,033,756	\$1,531,186	\$8,855,644	\$12,362,550	\$4,725,488	\$11,554,795	\$0	\$0
Lamar	\$83,419,664	\$2,929,471	\$22,410,822	\$703,021	\$3,116,793	\$17,291,481	\$0	\$0
Lauderdale	\$81,996,045	\$3,459,464	\$31,752,847	\$3,480,462	\$3,577,950	\$31,998,779	\$0	\$0
Lawrence	\$18,465,033	\$963,661	\$1,104,108	\$35,096,565	\$1,284,645	\$3,286,799	\$0	\$0 \$0
Leake Lee	\$24,675,802 \$107,642,570	\$1,196,673 \$2,524,374	\$2,877,178 \$23,988,864	\$3,403,370 \$35,453,829	\$2,298,022 \$9,685,450	\$2,595,999 \$53,778,880	\$172,916 \$87,893	\$0 \$21,928,172
Leflore	\$30,182,113	\$504,206	\$23,988,804	\$7,975,501	\$9,085,450	\$14,664,400	\$07,893 \$0	\$21,928,172
Lincoln	\$53,615,210	\$2,955,018	\$12,691,410	\$2,191,427	\$1,822,737	\$6,824,118	\$475	\$0
Lowndes	\$73,355,866	\$2,326,573	\$16,183,649	\$199,484,645	\$4,236,517	\$50,901,514	\$0	\$260,663,416
Madison	\$204,227,969	\$1,454,172	\$56,931,480	\$33,201,060	\$4,360,160	\$42,028,920	\$110	\$49,210,990
Marion	\$31,782,757	\$2,381,174	\$4,752,470	\$2,407,163	\$1,307,131	\$4,987,459	\$0	\$0
Marshall Monroe	\$31,455,577 \$38,403,034	\$1,830,569 \$2,062,451	\$4,442,457 \$4,481,463	\$8,452,799 \$27,584,434	\$543,033 \$3,179,342	\$4,475,241 \$25,188,316	\$0 \$0	\$0 \$9,858,707
Montgomery	\$11,860,190	\$2,002,431	\$1,013,266	\$661,935	\$319.753	\$1,718,521	\$0 \$0	\$7,000,707
Neshoba	\$32,721,500	\$1,540,492	\$4,863,614	\$4,522,119	\$1,591,710	\$6,796,282	\$56,463	\$0
Newton	\$24,325,710	\$1,173,509	\$1,781,065	\$4,765,388	\$687,146	\$4,427,018	\$0	\$849,930
Noxubee	\$8,821,853	\$863,452	\$706,184	\$2,900,080	\$356,849	\$2,436,044	\$3	\$0
Oktibbeha	\$46,134,659	\$1,810,786	\$8,651,378	\$6,384,210	\$4,233,866	\$11,916,905	\$0	\$0
Panola Pearl River	\$35,559,106 \$65,655,088	\$1,077,528 \$3,745,628	\$6,074,348 \$7,261,640	\$14,184,831 \$4,267,197	\$2,079,971 \$985,151	\$12,791,615 \$9,253,061	\$0 \$0	\$12,317,183 \$0
Perry	\$15,321,007	\$1,454,419	\$1,663,050	\$14,767,470	\$388,320	\$1,388,790	\$0 \$0	\$0 \$0
Pike	\$46,643,358	\$3,236,284	\$12,005,806	\$11,690,084	\$3,660,162	\$11,236,486	\$0	\$0
Pontotoc	\$31,324,734	\$1,687,845	\$2,325,487	\$5,708,483	\$1,570,593	\$13,743,109	\$0	\$0
Prentiss	\$20,435,814	\$1,047,900	\$3,316,158	\$5,317,327	\$767,107	\$11,129,634	\$0	\$0
Quitman	\$6,157,629	\$134,980 \$5,376,362	\$473,758 \$40,176,208	\$688,542	\$337,783	\$1,041,026	\$152,969	\$0 \$0
Rankin Scott	\$249,821,721 \$27,633,946	\$5,376,362 \$2,359,970	\$40,176,208 \$7,170,300	\$33,665,873 \$8,437,570	\$11,789,837 \$2,000,230	\$66,414,685 \$5,127,050	\$412 \$0	\$0 \$0
Sharkey	\$5,351,808	\$320,760	\$754,909	\$156,958	\$2,000,230	\$1,700,352	\$0 \$0	\$0 \$0
Simpson	\$30,627,158	\$2,265,873	\$5,667,617	\$27,208	\$1,059,768	\$5,018,498	\$0	\$21,577,171
Smith	\$20,534,014	\$1,208,231	\$990,890	\$10,342,290	\$580,470	\$12,841,450	\$0	\$5,163,520
Stone	\$19,448,446	\$772,039	\$3,139,337	\$5,582,331	\$988,306	\$3,372,274	\$0	\$0
Sunflower Tallahatchie	\$25,093,743	\$301,895 \$571,402	\$3,159,439	\$3,971,674 \$1,071,076	\$1,934,703	\$7,298,800	\$0 ¢171 404	\$0 \$0
Tate	\$12,974,510 \$28,923,219	\$571,402 \$399,662	\$1,167,646 \$2,419,902	\$5,006,110	\$606,007 \$439,044	\$1,266,692 \$4,672,298	\$171,484 \$0	\$0 \$0
Tippah	\$19,423,983	\$790,814	\$4,539,515	\$3,741,335	\$462,515	\$4,353,709	\$0 \$0	\$19
Tishomingo	\$21,673,387	\$431,334	\$1,736,687	\$5,931,027	\$1,398,810	\$10,381,253	\$257,736	\$0
Tunica	\$13,447,415	\$550,253	\$56,311,037	\$3,133,039	\$1,293,665	\$15,391,190	\$176,443	\$16,785,911
Union	\$27,094,676	\$1,525,827	\$4,668,108	\$3,387,797	\$2,034,409	\$9,845,766	\$0	\$60,913,490
Walthall Warren	\$17,631,833 \$62,666,874	\$1,385,084 \$1,804,810	\$2,193,156 \$30,701,426	\$467,986 \$52,190,285	\$65,459 \$5,107,303	\$1,510,126 \$21,044,831	\$0 \$0	\$0 \$9,912,286
Washington	\$62,666,874 \$45,885,630	\$1,804,810 \$955,067	\$30,701,426 \$6,861,439	\$52, 190,285 \$14,711,105	\$5,107,303 \$3,144,017	\$21,044,831 \$25,376,660	\$0 \$0	\$9,912,286 \$0
Wayne	\$32,845,685	\$2,638,840	\$1,766,587	\$9,970,794	\$950,655	\$5,198,959	\$4,620	\$0 \$0
Webster	\$12,521,165	\$491,042	\$1,364,355	\$780,314	\$334,818	\$1,014,378	\$0	\$0
Wilkinson	\$9,776,408	\$285,064	\$1,341,143	\$152,046	\$478,535	\$1,178,808	\$0	\$0
Winston	\$21,650,149	\$972,197	\$2,107,239	\$3,149,021	\$1,627,093	\$6,998,828	\$0	\$0
Yalobusha Yazoo	\$11,885,191 \$25,981,267	\$262,280 \$1,166,656	\$623,822 \$7,134,340	\$4,782,918 \$6,743,226	\$130,235 \$2,639,511	\$2,647,207 \$5,831,600	\$0 \$0	\$0 \$0
Total	\$25,981,207 \$3,489,194,448	\$1,100,000 \$122,103,050	\$7,134,340 \$804,661,191	\$0,743,220 \$1,240,324,143	\$2,639,511 \$193,188,058	\$5,831,600 \$1,040,879,604	۵0 \$1,878,063	\$476,096,015
	i Department of Peven			÷.,,,,,,,,,,,,,,,,,,,,,,,,,,,,,,,,,,		+ · , - · · , - · , 00 f		150

Assessment of Personal Property by Category Calendar Year 2014

	C CO7 00 000 0	Tabel Assessed	Tabl	Newslern	Perssonal	A	
Miscellaneous	Sec. §27-39-329 & School Tax	Total Assessed Value	Total True Value	Number of Parcels	Excluding Auto & Mobile Home	Average Value Per Parcel	County
\$1,018,100	\$2,712,774	\$76,072,012	\$383,863,943	\$1,357	\$35,179,428	\$25,924	Adams
\$126,385	\$23,642,309	\$92,580,283	\$510,379,032	\$1,065	\$36,263,879	\$34,051	Alcorn
\$0 \$35,622	\$1,045,620 \$645,653	\$28,044,034 \$34,764,681	\$121,709,577 \$156,406,684	\$392 \$629	\$5,811,201 \$10,691,256	\$14,824 \$16,997	Amite Attala
\$35,022	\$464,302	\$9,665,317	\$41,512,455	\$201	\$1,989,091	\$9,896	Benton
	\$12,458,397	\$77,188,757	\$387,193,893	\$1,444	\$25,864,062	\$17,911	Bolivar
\$203,099	\$145,644	\$25,249,740	\$118,103,110	\$576	\$9,573,155	\$16,620	Calhoun
\$15,520 \$0	\$455,588 \$2,248,384	\$20,543,771 \$31,480,659	\$79,546,184 \$157,505,828	\$274 \$904	\$2,400,386 \$12,500,992	\$8,761 \$13,829	Carroll Chickasaw
\$42,629	\$2,240,384	\$107,333,320	\$681,062,308	\$904 \$290	\$96,461,528	\$332,626	Choctaw
\$0	\$0	\$21,410,512	\$111,098,779	\$380	\$10,854,046	\$28,563	Claiborne
\$16,658	\$9,005,755	\$43,067,520	\$203,671,073	\$736	\$7,300,417	\$9,919	Clarke
\$140,936	\$198,013	\$34,568,714	\$159,266,318	\$650	\$11,825,350	\$18,193	Clay
\$435,540 \$0	\$1,637,390 \$5,643,566	\$52,977,095 \$59,842,329	\$255,332,709 \$295,046,891	\$990 \$900	\$24,778,953 \$20,458,900	\$25,029 \$22,732	Coahoma Copiah
\$24	\$646,531	\$64,982,217	\$350,110,637	\$744	\$37,504,825	\$50,410	Covington
\$1,734,312	\$30,300,069	\$408,872,879	\$1,952,838,423	\$4,564	\$145,735,461	\$31,932	Desoto
\$28,767	\$49,357,264	\$210,224,032	\$1,168,847,010	\$2,442	\$88,344,270	\$36,177	Forrest
\$1,877 \$0	\$26,362 \$0	\$16,928,730 \$37,474,427	\$76,986,988 \$152,701,177	\$329 \$680	\$5,207,727 \$6,749,822	\$15,829 \$9,926	Franklin George
\$0 \$0	\$14,948,860	\$39,664,284	\$215,047,949	\$313	\$8,770,920	\$28,022	Greene
\$0	\$10,618,464	\$63,907,007	\$333,642,666	\$988	\$25,030,740	\$25,335	Grenada
\$643,562	\$19,050,833	\$139,574,792	\$738,791,458	\$938	\$61,233,291	\$65,281	Hancock
\$0 \$4,289,641	\$10,488,913 \$857,234	\$458,223,696 \$456,188,440	\$2,331,659,257	\$6,401 \$7,854	\$224,832,486 \$218,647,549	\$35,125 \$27,839	Harrison Hinds
\$175,801	\$467,385	\$25,969,553	\$2,262,887,286 \$118,357,932	\$7,854	\$218,647,549	\$14,024	Holmes
\$0	\$586,514	\$12,673,614	\$56,238,173	\$360	\$3,312,720	\$9,202	Humphreys
\$0	\$0	\$2,965,444	\$12,387,582	\$91	\$579,642	\$6,370	Issaquena
\$0	\$12,534,894	\$50,672,099	\$252,406,821	\$629	\$11,854,649	\$18,847	Itawamba
\$538,488 \$0	\$212,451,071 \$2,952,480	\$638,188,761 \$63,548,853	\$3,811,042,703 \$352,500,802	\$3,582 \$602	\$290,595,668 \$37,053,898	\$81,127 \$61,551	Jackson Jasper
\$0 \$0	\$0	\$6,987,686	\$31,603,433	\$249	\$1,644,680	\$6,605	Jefferson
\$64,403	\$52,034	\$17,752,426	\$73,802,698	\$414	\$3,241,588	\$7,830	Jefferson Davis
\$669,770	\$23,719,160	\$185,628,892	\$950,550,777	\$2,404	\$69,344,220	\$28,845	Jones
\$0 \$0	\$0 \$11,171,550	\$11,664,754 \$110,234,969	\$56,876,605 \$534,786,994	\$322 \$1,474	\$5,293,852 \$37,498,477	\$16,441 \$25,440	Kemper Lafayette
\$0 \$0	\$11,171,550	\$129,871,252	\$587,742,529	\$1,474	\$43,522,117	\$25,440	Lanayette
\$0	\$4,375,739	\$160,641,286	\$797,621,756	\$3,676	\$70,810,038	\$19,263	Lauderdale
\$0	\$8,875	\$60,209,686	\$339,847,726	\$475	\$40,772,117	\$85,836	Lawrence
\$0	\$14,409	\$37,234,369	\$165,976,184	\$637	\$11,347,485	\$17,814	Leake
\$0 \$469,126	\$47,374,728 \$6,467,696	\$302,464,760 \$68,964,130	\$1,657,622,603 \$359,153,852	\$3,928 \$1,206	\$144,923,088 \$31,810,115	\$36,895 \$26,377	Lee Leflore
\$0	\$16,626,707	\$96,727,102	\$466,129,976	\$1,107	\$23,530,167	\$21,256	Lincoln
\$4,497,575	\$24,289,073	\$635,938,828	\$3,995,072,632	\$2,149	\$535,967,316	\$249,403	Lowndes
\$24,890	\$16,558,890	\$407,998,641	\$1,951,036,840	\$4,369	\$185,757,610	\$42,517	Madison
\$1,587 \$1,575	\$63,262 \$7,921,136	\$47,683,003 \$59,122,387	\$211,944,169 \$289,297,332	\$848 \$925	\$13,455,810 \$17,915,105	\$15,868 \$19,368	Marion Marshall
\$0	\$26,222,116	\$136,979,863	\$777,694,912	\$1,741	\$70,292,262	\$40,375	Monroe
\$69,676	\$0	\$15,934,735	\$66,695,610	\$422	\$3,783,151	\$8,965	Montgomery
\$0	\$293,699	\$52,385,879	\$240,167,452	\$854	\$17,830,188	\$20,878	Neshoba
\$96,519 \$5,352	\$0 \$1,394,816	\$38,106,285 \$17,484,633	\$172,956,139 \$87,157,901	\$650 \$553	\$12,607,066 \$6,404,512	\$19,395 \$11,581	Newton Noxubee
\$0,352	\$1,394,818	\$79,326,949	\$375,063,899	\$1,642	\$31,186,359	\$18,993	Oktibbeha
\$133,269	\$1,611,736	\$85,829,587	\$453,661,204	\$1,060	\$47,581,217	\$44,888	Panola
\$73,108	\$0	\$91,240,873	\$389,422,038	\$1,292	\$21,840,157	\$16,904	Pearl River
\$60,610 \$75	\$0 \$188,591	\$35,043,666 \$88,660,846	\$182,551,901 \$435 594 048	\$368 \$1.654	\$18,268,240 \$38,592,613	\$49,642 \$23,333	Perry Pike
\$75	\$186,591	\$88,660,846 \$61,956,253	\$435,594,048 \$264,675,863	\$1,654 \$765	\$38,592,613 \$23,351,185	\$23,333 \$30,524	Pontotoc
\$2,125,480	\$5,300,538	\$49,439,958	\$254,395,369	\$921	\$22,655,706	\$24,599	Prentiss
\$50,244	\$9,428	\$9,046,359	\$40,850,817	\$290	\$2,744,322	\$9,463	Quitman
\$0 \$0	\$25,085,712 \$15,346,940	\$432,330,810 \$68,076,006	\$2,053,969,709 \$361,720,501	\$5,137	\$152,047,015 \$22,735,150	\$29,598	Rankin Scott
\$324,003	\$15,340,940	\$8,722,881	\$40,313,131	\$1,023 \$257	\$3,050,313	\$22,224 \$11,869	Sharkey
\$11,758	\$1,228,025	\$67,483,076	\$347,796,491	\$758	\$33,362,020	\$44,013	Simpson
\$0	\$2,700	\$51,663,565	\$258,198,472	\$397	\$29,918,620	\$75,362	Smith
\$2,521 \$730,546	\$2,066,131 \$5,950,013	\$35,371,385 \$48,440,813	\$170,980,906 \$239,289,427	\$543 \$973	\$13,084,769 \$17,095,162	\$24,097 \$17,570	Stone Sunflower
\$128,143	\$0,750,015	\$17,956,960	\$76,464,594	\$463	\$4,411,048	\$9,527	Tallahatchie
\$230,419	\$1,357,888	\$43,448,542	\$193,241,303	\$568	\$12,767,773	\$22,478	Tate
\$98,977	\$9,509,436	\$42,920,303	\$231,828,137	\$1,012	\$13,196,070	\$13,040	Tippah
\$0 \$20 022	\$9,062,132	\$50,872,366 \$107,297,986	\$266,904,301 \$617,122,349	\$593 \$501	\$19,705,513 \$93,300,318	\$33,230 \$186,228	Tishomingo
\$209,033 \$0	\$0 \$9,560,311	\$107,297,986 \$119,030,384	\$617,122,349 \$703,220,184	\$501 \$915	\$93,300,318 \$80,849,570	\$186,228 \$88,360	Tunica Union
\$36,750	\$0	\$23,290,394	\$96,496,336	\$409	\$4,273,477	\$10,449	Walthall
\$1,715,037	\$0	\$185,142,852	\$1,025,396,102	\$1,485	\$120,671,168	\$81,260	Warren
\$1,444,630 \$50,270	\$13,611,379	\$111,989,927 \$50,801,333	\$593,646,896 \$280,780,705	\$2,153 \$1,072	\$51,537,851 \$17,941,885	\$23,938 \$16,737	Washington
\$50,270 \$71,344	\$6,464,923 \$1,797,111	\$59,891,333 \$18,374,527	\$289,789,705 \$85,010,134	\$1,072 \$344	\$17,941,885 \$3,565,209	\$16,737 \$10,364	Wayne Webster
\$0	\$0	\$13,212,004	\$62,158,689	\$357	\$3,150,532	\$8,825	Wilkinson
\$107,791	\$935,943	\$37,548,261	\$176,194,297	\$594	\$13,989,972	\$23,552	Winston
\$1,363	\$11,810,410	\$32,143,426	\$174,669,866	\$432	\$8,185,545	\$18,948 \$29,225	Yalobusha
\$0 \$22,956,318	\$12,992,211 \$751,823,351	\$62,488,811 \$8,143,104,241	\$329,987,850 \$42,452,498,287	\$789 \$101,221	\$22,348,677 \$3,779,983,392	\$28,325 \$37,344	Yazoo Total
		al Report Fiscal Year		,	. ,,	+, -	

Assessment of Real Property by Category Calendar Year 2014

County	Class 1 Land	Class 1 Improvements	Cultivatable Land	Building & Improvements on County Lands	Uncultivatible Lands	Urban Real Estate	Urban Improvements
Adams	\$9,423,539	\$53,801,040	\$7,100,871	\$30,579,794	\$4,965,150	\$11,410,442	\$44,034,013
Alcorn	\$4,831,466	\$59,667,969	\$3,160,751	\$11,504,282	\$3,306,816	\$7,856,162	\$29,015,940
Amite Attala	\$2,296,896 \$4,489,276	\$22,841,200 \$32,388,253	\$4,779,556 \$3,861,333	\$13,921,313 \$8,888,425	\$10,354,947 \$8,917,124	\$859,042 \$4,503,462	\$4,963,023 \$14,967,748
Benton	\$4,489,276	\$10,159,324	\$3,159,405	\$4,735,876	\$3,115,378	\$904,354	\$2,690,101
Bolivar	\$10,138,990	\$53,521,216	\$42,548,951	\$22,817,139	\$2,176,914	\$16,893,769	\$44,717,742
Calhoun	\$2,056,825	\$23,011,439	\$3,050,161	\$8,951,325	\$6,820,534	\$2,037,157	\$10,835,666
Carroll	\$2,773,031	\$20,962,906	\$9,218,578	\$8,745,416	\$7,044,040	\$386,659	\$2,092,083
Chickasaw Choctaw	\$2,442,214 \$1,794,330	\$22,912,662 \$13,361,855	\$5,268,814 \$86,025,412	\$5,690,102 \$5,591,637	\$3,442,876 \$5,307,410	\$2,461,161 \$866,447	\$13,438,005 \$2,963,529
Claiborne	\$1,148,735	\$9,232,859	\$3,154,352	\$6,222,340	\$6,922,608	\$564,640	\$3,033,364
Clarke	\$3,524,370	\$26,710,836	\$3,519,533	\$9,049,213	\$8,828,609	\$2,528,966	\$8,435,817
Clay	\$6,195,614	\$33,249,549	\$5,736,341	\$10,022,219	\$3,197,637	\$9,885,683	\$27,826,258
Coahoma	\$4,535,605	\$26,714,425	\$34,191,463	\$15,556,276	\$2,194,976	\$8,198,442	\$31,899,516
Copiah Covington	\$5,437,892 \$3,152,199	\$40,196,793 \$31,276,990	\$4,497,125 \$3,455,265	\$15,549,493 \$12,728,875	\$10,153,931 \$5,187,189	\$3,861,256 \$1,542,269	\$16,893,811 \$11,523,311
Desoto	\$129,314,476	\$498,221,438	\$22,957,123	\$13,326,653	\$1,270,188	\$124,434,078	\$263,522,480
Forrest	\$25,582,290	\$115,009,454	\$7,757,730	\$22,995,173	\$5,261,491	\$47,977,393	\$128,646,894
Franklin	\$1,235,583	\$11,729,091	\$1,939,086	\$5,651,037	\$6,021,045	\$616,602	\$3,025,334
George	\$5,031,666	\$41,945,171	\$4,664,048	\$15,815,978	\$5,617,536 \$10,266,889	\$2,080,125	\$7,777,337 \$2,730,609
Greene Grenada	\$1,953,561 \$7,854,843	\$18,112,024 \$43,421,461	\$1,740,984 \$5,923,902	\$9,431,920 \$9,742,736	\$10,266,889 \$2,864,346	\$517,318 \$9,056,779	\$2,730,609 \$35,534,007
Hancock	\$27,909,029	\$112,958,543	\$14,108,217	\$42,347,220	\$15,673,535	\$61,504,609	\$82,114,536
Harrison	\$111,643,059	\$370,647,412	\$43,140,912	\$58,884,712	\$2,783,177	\$236,159,157	\$535,282,334
Hinds	\$123,411,148	\$363,455,497	\$17,681,366	\$31,611,678	\$12,005,386	\$186,345,686	\$444,051,499
Holmes Humphreys	\$1,774,740	\$14,174,194 \$9,788,892	\$18,141,282	\$8,421,909	\$7,164,469	\$1,844,126	\$8,512,950
Issaquena	\$1,297,467 \$181,352	\$9,788,892 \$1,330,278	\$13,874,105 \$8,693,222	\$6,858,234 \$3,592,966	\$523,344 \$2,259,358	\$1,224,720 \$102,686	\$4,224,720 \$329,616
Itawamba	\$3,928,249	\$35,750,774	\$4,779,946	\$8,823,501	\$4,750,640	\$2,272,804	\$15,015,188
Jackson	\$68,946,366	\$278,596,212	\$30,838,924	\$91,120,016	\$35,634,633	\$82,946,644	\$184,165,420
Jasper	\$2,798,443	\$29,531,834	\$4,155,812	\$15,588,249	\$8,466,717	\$1,788,514	\$9,291,963
Jefferson Jefferson Davis	\$807,157 \$1,669,023	\$8,684,718 \$17,820,443	\$3,048,533 \$2,691,377	\$6,625,339 \$8,495,406	\$7,839,760 \$6,325,544	\$441,257 \$1,033,304	\$2,720,209 \$4,135,081
Jones	\$13,792,662	\$116,295,017	\$8,523,157	\$40,485,561	\$8,120,987	\$16,823,811	\$65,936,075
Kemper	\$752,318	\$12,039,690	\$1,856,078	\$5,668,381	\$9,653,496	\$328,171	\$2,513,087
Lafayette	\$34,251,092	\$118,730,961	\$16,899,079	\$46,084,517	\$9,010,072	\$67,813,676	\$137,335,648
Lamar	\$25,783,678	\$162,608,192	\$18,638,905	\$50,101,383	\$5,797,192	\$21,977,350	\$72,123,687
Lauderdale Lawrence	\$28,990,890 \$1,819,457	\$150,552,448 \$23,310,835	\$14,276,540 \$3,150,690	\$30,430,531 \$15,428,338	\$6,435,724 \$5,823,767	\$36,263,863 \$950,702	\$111,221,846 \$4,940,663
Leake	\$3,671,708	\$30,341,499	\$3,673,098	\$15,062,149	\$6,557,617	\$4,368,206	\$11,885,840
Lee	\$50,127,570	\$191,094,424	\$11,391,875	\$40,302,228	\$4,730,870	\$74,987,361	\$173,989,428
Leflore	\$7,829,831	\$38,479,047	\$35,571,017	\$20,908,708	\$2,530,353	\$11,265,792	\$40,595,426
Lincoln Lowndes	\$9,319,339 \$20,483,317	\$60,883,399	\$5,429,496 \$15,228,637	\$17,324,638 \$62,126,949	\$7,773,359 \$3,102,545	\$13,322,461 \$25,924,031	\$36,949,074 \$66,494,017
Madison	\$20,463,317 \$104,341,654	\$114,548,282 \$401,274,651	\$15,228,637 \$51,647,075	\$02,120,949 \$103,078,191	\$3,102,545 \$7,847,809	\$25,924,031 \$106,836,005	\$268,054,896
Marion	\$4,600,656	\$42,744,490	\$4,637,036	\$15,559,322	\$6,844,410	\$5,771,630	\$18,836,819
Marshall	\$11,754,339	\$65,097,081	\$19,325,862	\$23,477,558	\$4,711,919	\$6,016,151	\$26,698,693
Monroe	\$10,157,506	\$63,605,386	\$7,499,268	\$14,094,855	\$7,100,049	\$7,425,206	\$29,845,415
Montgomery Neshoba	\$1,696,933 \$5,774,404	\$17,711,254 \$48,118,432	\$2,436,111 \$3,747,796	\$4,104,890 \$15,902,337	\$4,644,126 \$5,596,309	\$2,291,231 \$8,090,665	\$8,940,636 \$25,201,492
Newton	\$3,442,639	\$33,972,866	\$3,326,261	\$9,132,932	\$5,694,403	\$2,577,320	\$13,438,102
Noxubee	\$1,396,277	\$11,588,346	\$5,703,578	\$7,967,812	\$5,920,360	\$1,346,403	\$4,778,511
Oktibbeha	\$22,192,106	\$86,010,257	\$11,389,428	\$33,758,547	\$3,661,662	\$31,483,689	\$80,891,763
Panola	\$11,220,641	\$52,799,274	\$17,200,248	\$15,308,059	\$4,660,936	\$9,578,781	\$35,273,797
Pearl River Perry	\$18,609,291 \$1,809,779	\$103,829,445 \$18,701,351	\$17,927,617 \$1,797,295	\$39,646,056 \$6,071,833	\$9,490,763 \$5,242,151	\$13,225,984 \$1,313,677	\$37,308,957 \$3,737,092
Pike	\$14,151,130	\$57,524,787	\$5,361,501	\$25,909,821	\$11,206,517	\$17,623,267	\$43,959,903
Pontotoc	\$8,989,805	\$44,628,033	\$6,807,087	\$15,235,607	\$3,617,364	\$4,662,653	\$23,224,469
Prentiss	\$3,532,993	\$35,485,613	\$3,003,019	\$5,662,786	\$4,248,996	\$4,737,603	\$23,793,718
Quitman	\$1,022,357	\$6,846,120	\$17,823,957	\$3,538,590	\$1,015,064	\$1,015,992	\$3,330,897
Rankin Scott	\$101,179,975 \$3,896,687	\$398,859,842 \$34,189,390	\$43,659,748 \$4,603,583	\$70,320,886 \$14,901,939	\$6,344,322 \$4,577,848	\$137,626,130 \$5,619,811	\$252,011,379 \$23,142,125
Sharkey	\$613,952	\$4,838,678	\$13,089,582	\$3,521,732	\$877,472	\$771,367	\$3,506,535
Simpson	\$4,970,408	\$38,366,378	\$4,405,645	\$14,901,839	\$7,532,844	\$6,016,794	\$18,702,516
Smith	\$2,560,903	\$28,352,230	\$2,742,602	\$14,931,294	\$6,635,340	\$1,307,034	\$5,613,448
Stone	\$4,142,990	\$27,639,210	\$3,835,859	\$10,027,711	\$4,566,995	\$4,340,266	\$12,710,571
Sunflower Tallahatchie	\$3,520,774 \$1,416,428	\$27,053,471 \$12,528,960	\$37,597,589 \$31,117,004	\$9,415,615 \$8,244,114	\$1,069,821 \$3,149,036	\$5,848,725 \$1,229,947	\$30,265,867 \$21,617,453
Tate	\$16,361,368	\$55,876,896	\$10,527,138	\$5,078,545	\$2,284,927	\$5,541,098	\$21,017,453
Tippah	\$3,392,641	\$32,644,214	\$3,310,985	\$10,790,082	\$4,741,838	\$3,207,953	\$12,331,426
Tishomingo	\$5,318,756	\$37,498,088	\$12,887,938	\$25,367,273	\$3,074,757	\$2,750,408	\$13,267,660
Tunica	\$1,751,611	\$10,387,538	\$32,600,800	\$89,798,959	\$1,121,421	\$523,637	\$2,810,445
Union Walthall	\$3,637,521 \$2,734,738	\$47,664,770 \$25,067,047	\$3,951,175 \$3,560,703	\$15,688,371 \$12,025,043	\$4,166,748 \$4,249,855	\$4,523,395 \$1,067,645	\$25,339,280 \$4,788,911
Walthall Warren	\$2,734,738 \$17,393,418	\$25,067,047 \$101,251,723	\$3,560,703 \$15,671,384	\$12,025,043 \$42,602,724	\$4,249,855 \$7,372,329	\$1,067,645 \$33,507,513	\$4,788,911 \$93,883,790
Washington	\$8,760,291	\$66,143,767	\$30,289,603	\$19,561,900	\$1,529,079	\$15,544,864	\$71,385,725
Wayne	\$3,699,470	\$35,163,356	\$3,365,562	\$12,843,931	\$8,959,969	\$5,898,207	\$14,934,036
Webster	\$2,158,208	\$19,794,781	\$28,833,579	\$5,451,325	\$4,797,809	\$1,304,858	\$8,416,516
Wilkinson	\$1,352,592	\$10,343,739	\$3,800,708	\$9,772,496	\$9,108,186	\$1,079,187	\$3,981,594
Winston Yalobusha	\$3,683,260 \$2,724,080	\$31,525,635 \$18,951,285	\$3,128,759 \$3,309,036	\$8,904,170 \$5,056,779	\$6,032,980 \$3,834,431	\$3,766,341 \$1,294,789	\$12,879,330 \$5,188,625
Yazoo	\$2,724,080 \$5,978,907	\$30,251,315	\$26,905,711	\$5,056,779	\$3,834,431 \$8,223,598	\$6,010,437	\$5,166,625
Total	\$1,203,344,272	\$5,654,400,245	\$1,066,330,884	\$1,654,055,173	\$491,954,622	\$1,581,907,800	\$4,041,115,995
	partment of Pevenue						

Assessment of Real Property by Category Calendar Year 2014

	Sec. §27-39-329 &	Total Assessed		Number of	Total Acreage Subject to	
In Lieu	School Tax	Value of Realty	True Value	Parcels	Taxation	County
\$1,490,365	\$148,559	\$162,953,773	\$1,297,107,058	17,748	233,731	Adams
\$0	\$7,296,391	\$126,639,777	\$1,059,228,970	21,367	237,145	Alcorn
\$0 \$0	\$0	\$60,015,977	\$483,860,820	16,097	419,477	Amite
\$0 \$31,811,481	\$402,499 \$0	\$78,418,120 \$57,577,407	\$648,656,780 \$421,034,848	16,674 8,555	448,781 202,344	Attala Benton
\$31,011,401	\$964,809	\$193,779,530	\$1,504,028,963	23,677	514,008	Bolivar
\$0	\$0	\$56,763,107	\$461,975,618	13,500	351,356	Calhoun
\$0	\$225,218	\$51,447,931	\$422,101,501	10,447	394,166	Carroll
\$0	\$1,028,303	\$56,684,137	\$462,389,640	13,175	280,707	Chickasaw
\$58,993,098 \$0	\$0 \$0	\$174,903,718 \$30,278,898	\$1,216,545,429 \$236,448,835	9,098 8,086	242,709 294,578	Choctaw Claiborne
\$0 \$0	\$3,055,305	\$65,652,649	\$538,436,170	16,293	415,576	Clarke
\$0	\$392,921	\$96,506,222	\$774,852,855	12,885	251,663	Clay
\$348,767	\$1,078,068	\$124,717,538	\$928,429,900	15,923	326,356	Coahoma
\$0	\$383,654	\$96,973,955	\$798,569,590	21,136	462,998	Copiah
\$0 \$7,507,838	\$2,224,117 \$102,209,259	\$71,090,215 \$1,162,763,533	\$588,698,730 \$9,843,545,525	16,062 70,509	254,909 248,001	Covington Desoto
\$0	\$15,827,939	\$369,058,364	\$2,874,124,686	40,593	204,862	Forrest
\$0	\$0	\$30,217,778	\$244,645,990	9,148	262,422	Franklin
\$0	\$0	\$82,931,861	\$709,433,760	17,814	263,599	George
\$0 \$0	\$201,324	\$44,954,629	\$366,556,403	12,460	409,093	Greene
\$0 \$0	\$1,623,599 \$18,182,922	\$116,021,673 \$374,798,611	\$944,391,580 \$2,968,197,401	15,684 51,928	205,974 230,987	Grenada Hancock
\$0 \$0	\$10,908,348	\$1,369,449,111	\$10,737,295,643	104,563	217,670	Harrison
\$0	\$4,329,307	\$1,182,891,567	\$9,479,861,009	115,119	529,306	Hinds
\$0	\$424,550	\$60,458,220	\$456,208,806	15,370	447,996	Holmes
\$0	\$134,454	\$37,925,936	\$288,614,632	8,832	261,692	Humphreys
\$0 \$0	\$0 \$4,444,987	\$16,489,478 \$79,766,089	\$114,962,800 \$664,037,336	2,954 16,229	243,030 309,828	Issaquena Itawamba
\$134,165	\$4,667,770	\$777,050,150	\$6,338,809,595	84,494	307,778	Jackson
\$0	\$366,068	\$71,987,600	\$587,444,645	18,841	401,596	Jasper
\$0	\$0	\$30,166,973	\$232,734,690	8,046	319,036	Jefferson
\$0	\$0	\$42,170,178	\$346,070,640	13,842	253,807	Jefferson Davis
\$0 \$0	\$16,220,264 \$117,127	\$286,197,534 \$32,928,348	\$2,341,529,660 \$262,158,024	39,377 11,822	377,523 464,601	Jones Kemper
\$0 \$0	\$1,915,127	\$432,040,172	\$3,390,173,510	27,615	309,193	Lafayette
\$0	\$15,782	\$357,046,169	\$3,008,229,660	31,665	289,362	Lamar
\$0	\$9,249,640	\$387,421,482	\$3,181,287,674	45,554	394,522	Lauderdale
\$0	\$369,425	\$55,793,877	\$455,719,364	12,507	271,739	Lawrence
\$0 \$16,189,459	\$31,287 \$5,175,147	\$75,591,404 \$567,988,362	\$617,283,673 \$4,590,621,687	16,027 41,253	350,791 249,344	Leake Lee
\$10,189,439	\$2,826,037	\$160,006,211	\$1,221,061,571	16,854	360,605	Leflore
\$0	\$892,931	\$151,894,697	\$1,242,640,432	24,581	352,467	Lincoln
\$34,010,668	\$14,362,698	\$356,281,144	\$2,825,312,956	30,563	277,298	Lowndes
\$0	\$6,831,740	\$1,049,912,021	\$8,684,750,171	50,829	408,834	Madison
\$0 \$0	\$197,900 \$13,010,581	\$99,192,263 \$170,092,184	\$825,765,570 \$1,390,110,191	19,685 24,736	326,232 392,549	Marion Marshall
\$795,495	\$1,173,453	\$141,696,633	\$1,190,484,725	24,730	433,824	Monroe
\$0	\$23,639	\$41,848,820	\$343,681,836	10,431	250,876	Montgomery
\$0	\$715,049	\$113,146,484	\$933,912,746	18,923	319,342	Neshoba
\$2,837,547	\$0	\$74,422,070	\$620,833,123	16,877	344,047	Newton
\$0 \$0	\$594,124 \$545,092	\$39,295,411 \$269,932,544	\$305,229,180 \$2,160,198,440	9,832 22,225	420,217 240,727	Noxubee Oktibbeha
\$1,869,519	\$2,326,429	\$150,237,684	\$1,214,970,255	23,719	398,160	Panola
\$0	\$155,488	\$240,193,601	\$2,009,333,072	43,537	469,004	Pearl River
\$0	\$0	\$38,673,178	\$326,167,500	10,777	233,358	Perry
\$0	\$505,650	\$176,242,576	\$1,413,841,649	25,440	241,708	Pike
\$0 \$0	\$2,584,739 \$1,095,257	\$109,749,757 \$91,550,095	\$893,139,561 \$673,762,979	18,906	302,502	Pontotoc Prentiss
\$0 \$0	\$1,095,257 \$30,470	\$81,559,985 \$34,623,447	\$257,048,463	17,229 8,255	249,983 241,085	Quitman
\$0	\$11,691,654	\$1,021,693,936	\$8,478,092,297	73,793	428,510	Rankin
\$0	\$10,541,845	\$101,473,228	\$803,400,439	20,340	280,846	Scott
\$0	\$188,061	\$27,407,379	\$200,884,075	4,842	201,275	Sharkey
\$14,489,649	\$1,976,299	\$111,362,372	\$886,831,090 \$510,747,074	20,451	351,526	Simpson
\$0 \$0	\$218,322 \$710,595	\$62,361,173 \$67,974,197	\$518,747,976 \$559,096,014	15,968 13,099	326,489 209,958	Smith Stone
\$0	\$307,589	\$115,079,451	\$869,104,135	16,307	421,029	Sunflower
\$0	\$57,482	\$79,360,424	\$575,549,932	11,076	394,375	Tallahatchie
\$0	\$1,431,027	\$114,208,389	\$1,002,175,664	16,457	234,356	Tate
\$0 \$0	\$2,835,268	\$73,254,407	\$605,723,165	16,799	272,452	Tippah
\$0 \$1,410,000	\$2,632,145 \$0	\$102,797,025 \$140,404,411	\$828,018,290 \$976,490,099	16,459 6,339	231,479 273,540	Tishomingo Tunica
\$43,419,227	\$5,245,696	\$153,636,183	\$970,490,099	18,484	245,036	Union
\$0	\$0	\$53,493,942	\$449,260,252	13,918	249,591	Walthall
\$0	\$0	\$311,682,881	\$2,473,369,670	26,279	341,345	Warren
\$0 \$0	\$2,111,586	\$215,326,815	\$1,685,147,625	30,840	403,721	Washington
\$0 \$0	\$123,188 \$505,699	\$84,987,719 \$71,262,775	\$696,084,630 \$375,257,008	16,329 9,619	414,109 259,494	Wayne Webster
\$0 \$0	\$303,849 \$0	\$39,438,502	\$301,911,116	10,343	407,060	Wilkinson
\$0	\$1,013,213	\$70,933,688	\$605,275,958	15,619	326,563	Winston
\$0	\$3,370,327	\$43,729,352	\$363,995,843	12,343	231,044	Yalobusha
\$0 \$215 207 278	\$600,703	\$106,081,403	\$827,900,148	19,622	514,991	Yazoo
\$215,307,278	\$307,046,146	\$16,215,462,415	\$130,696,079,083	1,899,399	26,435,862	Total

	Derconal	Personal Property	Dronorty	Boal Dronarty	Real Property s 27_30_5	Dublic Centre	Total Excluding	Total 8 77_20_270 6-	Total
County	Class 3	School Tax	Class 1	Class 2	School Tax	Class 4	School Tax	School Tax	Assessment
dams	\$73,359,238	\$2,712,774	\$63,224,579	\$99,580,635	\$148,559	\$15,960,630	\$252,125,082	\$2,861,333	\$254,986,415
Alcorn	\$68,937,974	\$23,642,309	\$64,499,435	\$54,843,951	\$7,296,391	\$11,874,586	\$200,155,946	\$30,938,700	\$231,094,646
Amite	\$26,998,414	\$1,045,620	\$25,138,096	\$34,877,881	\$0	\$10,169,314	\$97,183,705	\$1,045,620	\$98,229,325
Attala	\$34,119,028	\$645,653	\$36,877,529	\$41,138,092	\$402,499	\$72,532,115	\$184,666,764	\$1,048,152	\$185,714,916
g Benton	\$9,201,015	\$464,302	\$11,160,812	\$46,416,595	\$0	\$5,137,253	\$71,915,675	\$464,302	\$72,379,977
Bolivar	\$64,730,360	\$12,458,397	\$63,660,206	\$129,154,515	\$964,809	\$27,404,766	\$284,949,847	\$13,423,206	\$298,373,053
Calhoun	\$25,104,096	\$145,644	\$25,068,264	\$31,694,843	\$0	\$3,206,524	\$85,073,727	\$145,644	\$85,219,371
Carroll	\$20,088,183	\$455,588	\$23,735,937	\$27,486,776	\$225,218	\$3,815,084	\$75,125,980	\$680,806	\$75,806,786
Chickasaw	\$29,232,275	\$2,248,384	\$25,354,876	\$30,300,958	\$1,028,303	\$2,995,685	\$87,883,794	\$3,276,687	\$91,160,481
Choctaw	\$107,333,320	\$0	\$15,156,185	\$159,747,533	\$0	\$6,705,267	\$288,942,305	\$0	\$288,942,305
Claiborne	\$21,410,512	\$0	\$10,381,594	\$19,897,304	\$0	\$19,977,989	\$71,667,399	\$0	\$71,667,399
Clarke	\$34,061,765	\$9,005,755	\$30,235,206	\$32,362,138	\$3,055,305	\$79,846,122	\$176,505,231	\$12,061,060	\$188,566,291
Clay	\$34,370,701	\$198,013	\$39,445,163	\$56,668,138	\$392,921	\$8,816,794	\$139,300,796	\$590,934	\$139,891,730
Coahoma	\$51,339,705	\$1,637,390	\$31,250,030	\$92,389,440	\$1,078,068	\$30,993,396	\$205,972,571	\$2,715,458	\$208,688,029
e Copiah	\$54,198,763	\$5,643,566	\$45,634,685	\$50,955,616	\$383,654	\$56,042,053	\$206,831,117	\$6,027,220	\$212,858,337
Covington	\$64,335,686	\$646,531	\$34,429,189	\$34,436,909	\$2,224,117	\$89,521,045	\$222,722,829	\$2,870,648	\$225,593,477
ے Desoto	\$378,572,810	\$30,300,069	\$627,535,914	\$433,018,360	\$102,209,259	\$40,993,056	\$1,480,120,140	\$132,509,328	\$1,612,629,468
Forrest	\$160,866,768	\$49,357,264	\$140,591,744	\$212,638,681	\$15,827,939	\$65,219,761	\$579,316,954	\$65,185,203	\$644,502,157
Franklin	\$16,902,368	\$26,362	\$12,964,674	\$17,253,104	\$0	\$12,606,869	\$59,727,015	\$26,362	\$59,753,377
George	\$37,474,427	\$0	\$46,976,837	\$35,955,024	\$0	\$42,355,615	\$162,761,903	\$0	\$162,761,903
Greene	\$24,715,424	\$14,948,860	\$20,065,585	\$24,687,720	\$201,324	\$25,525,588	\$94,994,317	\$15,150,184	\$110,144,501
Grenada	\$53,288,543	\$10,618,464	\$51,276,304	\$63,121,770	\$1,623,599	\$14,359,072	\$182,045,689	\$12,242,063	\$194,287,752
Hancock	\$120,523,959	\$19,050,833	\$140,867,572	\$215,748,117	\$18, 182, 922	\$39,425,338	\$516,564,986	\$37,233,755	\$553,798,741
Harrison	\$447,734,783	\$10,488,913	\$482,290,471	\$876,250,292	\$10,908,348	\$185,916,938	\$1,992,192,484	\$21,397,261	\$2,013,589,745
Hinds	\$455,331,206	\$857,234	\$486,866,645	\$691,695,615	\$4,329,307	\$257,993,296	\$1,891,886,762	\$5,186,541	\$1,897,073,303
Holmes	\$25,502,168	\$467,385	\$15,948,934	\$44,084,736	\$424,550	\$31,483,336	\$117,019,174	\$891,935	\$117,911,109
Humphreys	\$12,087,100	\$586,514	\$11,086,359	\$26,705,123	\$134,454	\$27,284,099	\$77,162,681	\$720,968	\$77,883,649
lssaquena	\$2,965,444	\$0	\$1,511,630	\$14,977,848	\$0	\$6,089,279	\$25,544,201	\$0	\$25,544,201
Itawamba	\$38,137,205	\$12,534,894	\$39,679,023	\$35,642,079	\$4,444,987	\$4,386,968	\$117,845,275	\$16,979,881	\$134,825,156
Jackson	\$425,737,690	\$212,451,071	\$347,542,578	\$424,839,802	\$4,667,770	\$326,932,001	\$1,525,052,071	\$217,118,841	\$1,742,170,912
Jasper	\$60,596,373	\$2,952,480	\$32,330,277	\$39,291,255	\$366,068	\$68,167,286	\$200,385,191	\$3,318,548	\$203,703,739
Jefferson	\$6,987,686	\$0	\$9,491,875	\$20,675,098	\$0	\$4,912,582	\$42,067,241	\$0	\$42,067,241
Jefferson Davis	\$17,700,392	\$52,034	\$19,489,466	\$22,680,712	\$0	\$40,051,781	\$99,922,351	\$52,034	\$99,974,385
Jones	\$161,909,732	\$23,719,160	\$130,087,679	\$139,889,591	\$16,220,264	\$53,700,337	\$485,587,339	\$39,939,424	\$525,526,763
Kemper	\$11,664,754	\$0	\$12,792,008	\$20,019,213	\$117,127	\$160,438,860	\$204,914,835	\$117,127	\$205,031,962
Lafayette	\$99,063,419	\$11,171,550	\$152,982,053	\$277,142,992	\$1,915,127	\$8,884,300	\$538,072,764	\$13,086,677	\$551,159,441
Lamar	\$129,871,252	\$0	\$188,391,870	\$168,638,517	\$15,782	\$23,705,891	\$510,607,530	\$15,782	\$510,623,312
Lauderdale	\$156,265,547	\$4,375,739	\$179,543,338	\$198,628,504	\$9,249,640	\$72,212,942	\$606,650,331	\$13,625,379	\$620,275,710
Lawrence	\$60,200,811	\$8,875	\$25,130,292	\$30,294,160	\$369,425	\$17,018,055	\$132,643,318	\$378,300	\$133,021,618
Leake	\$37,219,960	\$14,409	\$34,013,207	\$41,546,910	\$31,287	\$6,075,270	\$118,855,347	\$45,696	\$118,901,043
Lee	\$255,090,032	\$47,374,728	\$241,221,994	\$321,591,221	\$5,175,147	\$17,867,098	\$835,770,345	\$52,549,875	\$888,320,220
Leflore	\$62,496,434	\$6,467,696	\$46,308,878	\$110,871,296	\$2,826,037	\$22,668,249	\$242,344,857	\$9,293,733	\$251,638,590

		Personal Property			Real Property	Dublic Commiss	Total Excluding	Total	Tatal
County	Class 3	School Tax	Class 1	Class 2	School Tax	Class 4	School Tax	School Tax	Assessment
Lincoln	\$80,100,395	\$16,626,707	\$70,202,738	\$80,799,028	\$892,931	\$20,266,531	\$251,368,692	\$17,519,638	\$268,888,330
Lowndes	\$611,649,755	\$24,289,073	\$135,031,599	\$206,886,847	\$14,362,698	\$26,535,542	\$980,103,743	\$38,651,771	\$1,018,755,514
Madison	\$391,439,751	\$16,558,890	\$505,616,305	\$537,463,976	\$6,831,740	\$47,128,065	\$1,481,648,097	\$23,390,630	\$1,505,038,727
Marion	\$47,619,741	\$63,262	\$47,345,146	\$51,649,217	\$197,900	\$21,162,673	\$167,776,777	\$261,162	\$168,037,939
g Marshall	\$51,201,251	\$7,921,136	\$76,851,420	\$80,230,183	\$13,010,581	\$11,457,828	\$219,740,682	\$20,931,717	\$240,672,399
Monroe	\$110,757,747	\$26,222,116	\$73,762,892	\$66,760,288	\$1,173,453	\$42,439,250	\$293,720,177	\$27,395,569	\$321,115,746
Montgomery	\$15,934,735	\$0	\$19,408,187	\$22,416,994	\$23,639	\$5,352,726	\$63,112,642	\$23,639	\$63,136,281
S Neshoba	\$52,092,180	\$293,699	\$53,892,836	\$58,538,599	\$715,049	\$4,363,911	\$168,887,526	\$1,008,748	\$169,896,274
Newton	\$38,106,285	\$0	\$37,415,505	\$37,006,565	\$0	\$9,087,323	\$121,615,678	\$0	\$121,615,678
Noxubee	\$16,089,817	\$1,394,816	\$12,984,623	\$25,716,664	\$594,124	\$11,448,870	\$66,239,974	\$1,988,940	\$68,228,914
Oktibbeha	\$79,131,804	\$195,145	\$108, 202, 363	\$161, 185, 089	\$545,092	\$8,719,592	\$357,238,848	\$740,237	\$357,979,085
Panola	\$84,217,851	\$1,611,736	\$64,019,915	\$83,891,340	\$2,326,429	\$24,499,231	\$256,628,337	\$3,938,165	\$260,566,502
Pearl River	\$91,240,873	\$0	\$122,438,736	\$117,599,377	\$155,488	\$29,911,422	\$361,190,408	\$155,488	\$361,345,896
Ferry	\$35,043,666	\$0	\$20,511,130	\$18,162,048	\$0	\$32,162,691	\$105,879,535	\$0	\$105,879,535
Pike	\$88,472,255	\$188,591	\$71,675,917	\$104,061,009	\$505,650	\$26,232,371	\$290,441,552	\$694,241	\$291,135,793
Pontotoc	\$56,363,764	\$5,592,489	\$53,617,838	\$53,547,180	\$2,584,739	\$2,932,048	\$166,460,830	\$8,177,228	\$174,638,058
^ی Prentiss	\$44,139,420	\$5,300,538	\$39,018,606	\$41,446,122	\$1,095,257	\$2,910,864	\$127,515,012	\$6,395,795	\$133,910,807
Quitman	\$9,036,931	\$9,428	\$7,868,477	\$26,724,500	\$30,470	\$29,420,677	\$73,050,585	\$39,898	\$73,090,483
Rankin	\$407,245,098	\$25,085,712	\$500,039,817	\$509,962,465	\$11,691,654	\$77,111,747	\$1,494,359,127	\$36,777,366	\$1,531,136,493
Scott	\$52,729,066	\$15,346,940	\$38,086,077	\$52,845,306	\$10,541,845	\$8,999,818	\$152,660,267	\$25,888,785	\$178,549,052
Sharkey	\$8,722,881	\$0	\$5,452,630	\$21,766,688	\$188,061	\$9,387,531	\$45,329,730	\$188,061	\$45,517,791
Simpson	\$66,255,051	\$1,228,025	\$43,336,786	\$66,049,287	\$1,976,299	\$61,091,760	\$236,732,884	\$3,204,324	\$239,937,208
Smith	\$51,660,865	\$2,700	\$30,913,133	\$31,229,718	\$218,322	\$31,698,191	\$145,501,907	\$221,022	\$145,722,929
Stone	\$33,305,254	\$2,066,131	\$31,782,200	\$35,481,402	\$710,595	\$8,736,568	\$109,305,424	\$2,776,726	\$112,082,150
Sunflower	\$42,490,800	\$5,950,013	\$30,574,245	\$84,197,617	\$307,589	\$17,625,773	\$174,888,435	\$6,257,602	\$181,146,037
Tallahatchie	\$17,956,960	\$0	\$13,945,388	\$65,357,554	\$57,482	\$14,429,200	\$111,689,102	\$57,482	\$111,746,584
Tate	\$42,090,654	\$1,357,888	\$72,238,264	\$40,539,098	\$1,431,027	\$11,583,537	\$166,451,553	\$2,788,915	\$169,240,468
Tippah	\$33,410,867	\$9,509,436	\$36,036,855	\$34,382,284	\$2,835,268	\$3,751,470	\$107,581,476	\$12,344,704	\$119,926,180
Tishomingo	\$41,810,234	\$9,062,132	\$42,816,844	\$57,348,036	\$2,632,145	\$3,782,273	\$145,757,387	\$11,694,277	\$157,451,664
Tunica	\$107,297,986	\$0	\$12,139,149	\$128,265,262	\$0	\$14,189,841	\$261,892,238	\$0	\$261,892,238
Union	\$109,470,073	\$9,560,311	\$51,302,291	\$97,088,196	\$5,245,696	\$7,226,170	\$265,086,730	\$14,806,007	\$279,892,737
Walthall	\$23,290,394	\$0	\$27,801,785	\$25,692,157	\$0	\$23,840,788	\$100,625,124	\$0	\$100,625,124
Warren	\$185,142,852	\$0	\$118,645,141	\$193,037,740	\$0	\$101,560,941	\$598,386,674	\$0	\$598,386,674
Washington	\$98,378,548	\$13,611,379	\$74,904,058	\$138,311,171	\$2,111,586	\$87,390,205	\$398,983,982	\$15,722,965	\$414,706,947
Wayne	\$53,426,410	\$6,464,923	\$38,862,826	\$46,001,705	\$123,188	\$10,547,088	\$148,838,029	\$6,588,111	\$155,426,140
Webster	\$16,577,416	\$1,797,111	\$21,952,989	\$48,804,087	\$505,699	\$2,087,526	\$89,422,018	\$2,302,810	\$91,724,828
Wilkinson	\$13,212,004	\$0	\$11,696,331	\$27,742,171	\$0	\$4,175,854	\$56,826,360	\$0	\$56,826,360
Winston	\$36,612,318	\$935,943	\$35,208,895	\$34,711,580	\$1,013,213	\$12,205,068	\$118,737,861	\$1,949,156	\$120,687,017
Yalobusha	\$20,333,016	\$11,810,410	\$21,675,365	\$18,683,660	\$3,370,327	\$5,715,591	\$66,407,632	\$15,180,737	\$81,588,369
Yazoo	\$49,496,600	\$12,992,211	\$36,230,222	\$69,250,478	\$600,703	\$25,247,044	\$180,224,344	\$13,592,914	\$193,817,258
Total	\$7,391,280,890	\$751,823,351	\$751,823,351 \$6,857,744,517 \$9,050,671,752	\$9,050,671,752		\$2,919,688,089	\$26,219,385,248	\$307,046,146 \$2,919,688,089 \$26,219,385,248 \$1,058,869,497 \$27,278,254,745	327,278,254,745
F									

155

ublic Service	£	Tr	ar	nsp	or	ta	tio	n (Coi	mp	bai	rat	cive	e S	Stat	eme	nt of	A	SS	ess	mer	nts 🛛	2(
2014	\$5,400,000	\$282,900,000	\$690,000	\$1,470,000		\$5,000,000	\$4,200,000	\$600,000	\$2,600,000	I	\$560,000	\$1,280,000	\$1,400,000	ı	\$1,760,000	\$307,860,000	2014	\$486,000,000	\$66,800,000	\$608,084,039	\$480,000,000	\$1,640,884,039	
2013	\$5,400,000	\$267,000,000	\$640,000	\$1,500,000		\$5,000,000	\$4,100,000	\$500,000	\$2,500,000	ı	\$370,000	\$1,240,000	\$2,200,000	ı	\$1,610,000	\$292,060,000	2013	\$479,000,000	\$54,400,000	\$526,418,200	\$471,000,000	\$1,530,818,200	
2012	\$5,600,000	\$282,000,000	\$610,000	\$1,520,000		\$4,900,000	\$4,200,000	I	\$2,800,000	I	\$390,000	\$1,260,000	\$2,200,000	ı	\$610,000	\$306,090,000	2012	\$435,800,000	\$46,800,000	\$450, 124, 378	\$449,000,000	\$1,381,724,378	
2011	\$5,900,000	\$296,600,000	\$550,000	\$1,700,000		\$4,900,000	\$4,000,000	ı	\$3,600,000	ı	\$180,000	\$540,000	\$2,600,000			\$320,570,000	2011	\$407,800,000	\$40,500,000	\$414,988,688	\$460,000,000	\$1,323,288,688	
2010	\$6,700,000	\$308,700,000	\$530,000	\$2,080,000		\$5,500,000	\$4,260,000	ı	\$3,900,000	ı	\$150,000	\$500,000	\$2,400,000			\$334,720,000	2010	\$375,600,000	\$40,400,000	\$397,100,000	\$470,000,000	\$1,283,100,000	
2009	\$7,000,000	\$322,100,000	\$480,000	\$2,800,000		\$7,000,000	\$4,950,000	I	\$3,600,000	I	\$170,000	\$540,000	\$2,500,000	ı		\$351,140,000	2009	\$359,500,000	\$41,600,000	\$391,300,000	\$490,000,000	\$1,282,400,000	
2008	\$8,100,000	\$325,800,000	\$280,000	\$2,930,000		\$7,900,000	\$5,680,000		\$3,800,000		\$210,000	\$580,000	\$2,600,000	I	,	\$357,880,000	2008	\$365,600,000	\$39,900,000	\$378,400,000	\$510,000,000	\$1,293,900,000	
2007	\$8,800,000	\$315,300,000	\$230,000	\$3,050,000		\$8,000,000	\$6,430,000	I	\$2,000,000	I	\$350,000	\$770,000	\$2,900,000	ı		\$347,830,000	2007	\$351,600,000	\$39,900,000	\$367,800,000	\$540,000,000	\$1,299,300,000	
2006	\$11,400,000	\$324,000,000	\$270,000	\$3,160,000		\$7,600,000	\$5,820,000	ı	\$2,530,000	ı	\$950,000	\$380,000	\$2,000,000		,	\$358,110,000	2006	\$325,600,000	\$37,500,000	\$361,500,000	\$560,000,000	\$1,284,600,000	
2005 \$212,000	\$12,800,000	\$334,000,000		\$3,000,000	\$54,000	\$7,100,000	\$4,200,000	I	\$3,460,000	I	\$900,000	\$320,000	\$2,000,000	\$4,100,000	,	\$372,146,000	2005	\$324,800,000	\$36,300,000	\$363,000,000	\$580,000,000	\$1,304,100,000	
360 Networks (Usa) Inc.			Centurytel Fiber Company II, Llc	Delta Telephone Company		Franklin Telephone Company	 Level 3 Communications, Inc. Mci Metro Access Transmission 			G Mcleod Usa Network Services	Network Telephone Corporation	Owest Communications, Inc.	Sprint Communications Company Wiltel Communications (Williams	Network) (Network Services)	Windstream-Kentucky Data Link	Total Telephone	Electric Companies	Entergy Mississippi, Inc. (Mp&L)	Gulf Power Company	Mississippi Power Company	opsicent critery resources (or and Gulf)	Total Electric	

Public Service & Transportation Comparative Statement of Assessments 2005-2014

Pub	lic Se	ervi	ce	æ	т	ra	n	sp	00	rt	ati	ior	n C	Con	np	bai	ra	tiv	e	SI	ta	te	m	າຍ	nt	: C	of	A	SS	es	sn	າຍ	n	ts	2	00)5	-2	201	14
2014	\$9,100,000	- \$10,100,000	\$65,020,000	\$10,200,000	\$12,700,000 \$2,700,000		\$460,000	\$78,400,000	\$18,000,000	\$29,945,000 -	\$2,500,000	\$11,700,000	ı	\$33,800,000 \$22,600,000		\$4,200,000	\$153,800,000	\$13,100,000	ı	\$540 000	000/0404		\$173,000	\$92,000,000	\$209,000 \$10,100,000	\$23,600,000		\$18,500,000	\$20,500,000	000	\$179,000,000	\$132,800,000	\$78,800,000	\$46,500,000	\$97,300,000	\$41,400,000	\$15,300,000	\$9,410,000	\$3,320,000	\$1,264,816,000
2013	\$9,400,000	- \$10,400,000	\$61,450,000	- 000 FF	\$11,900,000 \$2,900,000		\$460,000	\$72,700,000	\$16,700,000	\$30, 605, 000 -	\$2,500,000	\$11,700,000	ı	\$32,800,000 \$24,000,000		\$3,400,000	\$154,700,000	\$13,100,000	ı	\$540 000			\$170,000	\$94,000,000	\$209,000	\$25,900,000		\$5,700,000	\$18,800,000	¢ 1E 000	\$179.500.000	\$127,800,000	\$67,800,000	\$44,400,000	\$101,200,000	\$46,700,000	\$16, 100, 000	\$9,120,000	\$3,240,000	\$1,207,639,900
2012	\$10,500,000	- \$11,100,000	\$58, 590, 000	- 000 000 LT#	\$3,500,000	1	\$470,000	\$66, 100, 000	\$15,800,000 \$20 F00,000	\$38, 500, 000 -	\$3,300,000	\$11,600,000	I	\$29,600,000 \$24,600,000		\$3,100,000	\$153,200,000	\$12,800,000	ı	\$540 000		0000	\$169,000	\$97,400,000	\$238,000	\$26,400,000		\$5,300,000	\$16, 900, 000	000 004	\$172.700.000	\$121,400,000	\$62,500,000	\$43,800,000	\$100,500,000	\$48,400,000	\$20, 500, 000	\$8,950,000	\$3,160,000	\$1,194,565,300
2011	\$11,000,000	- \$11,200,000	\$54,010,000	- 000 000 LT+	\$4,100,000		\$440,000	\$66,000,000	\$14,600,000 \$20 F00 000	\$39,500,000 -	\$3,700,000	\$11,200,000	ı	\$27,100,000 \$22,500,000		\$3,000,000	\$158,500,000	\$12,500,000	ı	\$540 000	\$4 600 000	00000	\$169,000	\$100,000,000	\$275,000	\$26,400,000		\$5,200,000	\$15,000,000	100	\$164.300.000	\$97,300,000	\$56,600,000	\$44,000,000	\$102,300,000	\$43,200,000	\$14,500,000	\$8,800,000	\$3,080,000	\$1,140,961,100
2010	\$11,000,000	- \$11,000,000	\$51,360,000	- 000 007 / 74	\$4,800,000	1	\$440,000	\$64,600,000	\$15,300,000 \$10,000	\$40, 300, 000 -	\$3,600,000	\$10,900,000	ı	- \$24,600,000		\$3,200,000	\$154,800,000	\$12,000,000		\$540 000	000'010¢ \$3 800 000		\$174,000	\$97,500,000	\$262,000	\$24,300,000		\$4,700,000	\$14,200,000	¢11 000	\$162.600.000	\$87,600,000	\$51,400,000	\$41,800,000	\$98, 300, 000	\$43,500,000	\$7,800,000	\$8,800,000	\$2,960,000	\$1,074,277,000
2009	\$10,900,000	- \$11,300,000	\$50,660,000	- 000 000 714	\$5,300,000 \$5,300,000	1	\$440,000	\$64,100,000	\$16,400,000	\$39,400,000 -	\$3,600,000	\$11,400,000	ı	- \$25,200,000		\$2,900,000	\$140,000,000	\$12,000,000		\$590 000	\$3 700 000		\$180,000	1	\$279,000	\$22,900,000		\$4,500,000	\$14,800,000	\$31,300	\$126.900.000	\$79,000,000	\$49,400,000	\$40,000,000	\$76,800,000	\$40,600,000	\$7,400,000	\$8,500,000	\$2,970,000	\$888,450,200
2008	000'006'6\$	- \$11,800,000	\$47,500,000	- 000 000 / 14	\$5,400,000 \$5,400,000		\$430,000	\$62,400,000	\$14,400,000	\$39,400,000 -	\$3,800,000	\$11,080,000	I	- \$25,500,000		\$2,850,000	\$51,000,000	\$12,000,000	ı	\$580 000	\$3 600 000		\$180,000	1	\$297,000	\$21,000,000		\$4,400,000	\$14,500,000	¢30 800	\$24.400.000	\$79,000,000	\$53,000,000	\$41,400,000	\$25,500,000	\$39,600,000	\$7,500,000	\$8,200,000	\$2,840,000	\$640,187,800
2007	\$8,500,000	- \$12,000,000	\$44,700,000	- 000 000	\$5,400,000 \$5,400,000		\$440,000	\$60,800,000	\$13,000,000 \$11,000,000	\$41,200,000 -	\$4,100,000	\$10,800,000	·	- \$26,000,000		\$2,200,000	\$26,000,000	\$11,400,000	ı	\$590 000	\$3 300 000	000000	\$200,000	1	\$280,000	\$20,600,000		\$4,600,000	\$13,800,000	000 20\$	-	\$77,700,000	\$51,700,000	\$40,200,000	\$23,500,000	\$40,800,000	\$7,500,000	\$7,500,000	\$3,050,000	\$579,887,000
2006	\$8,000,000	- \$10,800,000	\$44,100,000	- 000 000	\$5,600,000		\$420,000	\$58, 200, 000	\$13,400,000	\$42,700,000	\$4,000,000	\$11,100,000		- \$26,000,000		\$1,610,000	\$16,800,000	\$9,700,000	ı	\$660 000	\$3 300 000	000000	\$200,000	1	\$316,000	\$20,600,000		\$5,500,000	\$14,250,000	¢JJ EOO	-	\$82,600,000	\$47,600,000	\$40,000,000	\$23,200,000	\$42,200,000	\$7,600,000	\$6,700,000	\$3,200,000	\$569,178,500
2005	\$7,300,000	- \$10,400,000	\$42,600,000	- 000 000	\$5,400,000		\$420,000	\$58,000,000	\$13,700,000	\$40,000,000	\$4,300,000	\$10,900,000	ı	- \$25,600,000		\$1,250,000	\$14,000,000	\$7,900,000	\$830,000	\$490 000	\$3 400 000		\$210,000	1	\$290,000	\$22,200,000		\$5,700,000	\$14,900,000	¢10 000		\$82,000,000	\$44,000,000	\$37,700,000	\$24,100,000	\$38,700,000	\$7,700,000	\$6,900,000	\$3, 300,000	\$548,908,000
Oil & Gas Companies ∞	Southcross Energy (Crosstex Energy) ddi (Aim Pipeline) (Mississippi Fuel) di All American Pipeline Lp (Scurlock		 Atmos Energy (Mississippi Valley Gas Co) 		Captine system					B Devon Fnerray Production		ज्जं Centerpoint Energy Entex (Reliant छ Energy Entex)				line) Gulf South Pipeline Company (Koch	Gateway)	Gulfstream Natural Gas System Enbridge Pipelines (Ms) (Magnolia	Resources)	Endriage Pipelines (miata) (mia Louisiana Gas)	Mid Valley Dineline Company	Enbridge Pipelines (Alatenn)	(Midcoast Transmission)	Midcontinent Express Pipeline	Mississippi River Gas, Llc Darkway Diantina, 11c	Petal Gas Storage, Llc	Plains Pipeline (All American / Link	Energy)	Plantation Pipeline Company Enable Gas Transmission	(Centerpoint Energy Transmission,	Southeast Supply Header	Southern Natural Gas Company	Tennessee Gas Pipeline Company	Texas Eastern Transmission Corp.	Texas Gas Transmission Corporation Transcontinental Gas Dingling Cor-	poration	Tri-States Ngl Pipeline, Llc	Trunkline Gas Company	Willmut Gas & Oil Company	Total Oil & Gas

| Pu | b | lic | S | er | vie | ce | £ | Tr | ar

 | sp | 00

 | rta | ti | on | С | om | npa | arat
 | ive | e S | ita | te | m | en | nt (
 | of | Ass |
|----|-----------|---|--|---|--|--|--|--
--
--
---|---
--
--
--|--|---|--|---|---|--
--|--|--|---|---|--
---|--|---|--|
| | \$430,560 | ı | I | \$460,000 | \$52,000 | \$1,630 | \$1,250,060 | ı | \$16,500,000

 | \$5,500,000 | \$390

 | ı | · | ı | \$3,170,950 | \$8,400,000 | \$813,960 | \$31,110
 | ı | · | \$1,580,000 | \$81,200,000 | \$29,900,000 | ı | \$700,000
 | \$92,000 | \$4,230 |
| | \$364,030 | , | ı | \$460,000 | \$46,000 | \$128,500 | \$1,031,980 | | \$15,500,000

 | \$4,500,000 | \$21,500

 | ı | | | \$3,298,310 | \$8,400,000 | \$1,134,420 | \$906,400
 | \$160 | | \$1,670,000 | \$77,700,000 | \$26,500,000 | ı | \$710,000
 | \$101,000 | 1 |
| | | ı | ı | \$450,000 | \$46,000 | \$170,720 | \$1,044,520 | \$3,597,650 | \$12,700,000

 | \$3,150,000 | ,

 | \$526,180 | \$101,650 | | \$1,083,340 | \$8,500,000 | \$756,850 | \$797,710
 | \$150 | \$108,000 | \$1,730,000 | \$72,500,000 | \$23,200,000 | ' | \$710,000
 | \$101,000 | I |
| | | ı | \$64,670 | \$450,000 | \$44,000 | \$194,740 | \$1,159,980 | \$2,967,940 | \$11,900,000

 | \$1,950,000 | ,

 | , | \$415,480 | | \$1,727,670 | \$7,900,000 | \$500,480 | \$1,650,320
 | \$8,690 | \$136,000 | \$1,860,000 | \$69,900,000 | \$20,900,000 | ı | \$620,000
 | \$91,000 | ı |
| | \$730 | ı | \$20,300 | \$450,000 | \$39,000 | \$202,370 | \$1,309,510 | \$2,250,500 | \$10,400,000

 | \$1,540,000 |

 | | \$274,290 | | \$2,148,520 | \$6,600,000 | \$523,920 | \$2,572,570
 | | \$75,000 | \$1,860,000 | \$64,600,000 | \$17,400,000 | ' | \$640,000
 | \$101,000 | 1 |
| | | \$35,850 | \$187,830 | \$430,000 | \$36,000 | \$363,660 | \$1,400,510 | \$2,246,770 | \$8,800,000

 | \$970,000 | ı

 | ı | \$293,550 | ı | \$1,788,260 | \$6,200,000 | \$668,630 | \$2,683,510
 | \$4,590 | \$23,000 | | \$63,100,000 | \$17,100,000 | \$48,830 | \$600,000
 | \$106,000 | \$1,570 |
| | \$196,320 | \$107,230 | \$185,500 | \$430,000 | \$37,400 | \$8,350 | \$1,684,190 | \$2,765,620 | \$8,500,000

 | \$600,000 | ı

 | ı | \$262,460 | ı | \$1,548,820 | \$5,700,000 | \$1,049,010 | \$2,388,400
 | \$2,900 | \$23,000 | | \$41,725,000 | \$15,700,000 | \$110,560 | \$650,000
 | \$85,000 | \$423,620 |
| | \$602,830 | \$87,910 | \$786,340 | \$430,000 | \$27,000 | | \$851,950 | \$2,760,030 | \$7,500,000

 | \$550,000 | \$186,000

 | ı | \$400,190 | \$401,160 | \$1,119,330 | \$5,380,000 | \$766,560 | \$1,699,300
 | \$800 | \$23,000 | | \$39,530,000 | \$14,100,000 | \$86,820 | \$670,000
 | \$90,000 | \$240,960 |
| | | \$102,600 | \$423,250 | \$485,000 | \$1,800 | | \$617,840 | \$2,767,740 | \$6,600,000

 | \$550,000 | \$66,900

 | , | \$341,770 | \$499,150 | \$884,150 | \$4,900,000 | \$941,030 | \$768,280
 | \$2,510 | \$23,000 | ı | \$37,330,000 | \$12,350,000 | \$45,510 | \$570,000
 | \$100,000 | \$532,100 |
| | | \$69,530 | \$526,460 | \$488,000 | | | \$549,760 | \$1,868,360 | \$6,300,000

 | \$540,000 | \$4,130

 | | \$502,460 | \$490,310 | \$779,960 | \$4,910,000 | \$1,424,870 | \$1,712,840
 | \$670 | \$23,000 | ı | \$35,140,000 | \$13,900,000 | \$70,640 | \$560,000
 | \$120,000 | \$624,440 |
| | | Sec. Abx Air, Inc. (Airborne Express) | 편. Airtran Airways | G Alabama & Gulf Coast Railroad | Alabama Southern Railroad | ue Allegiant Air Llc | American Eagle (American Airlines) | |

 | uv Columbus & Greenville Railway | B Chautauqua Airlines

 | od Colgan Air Inc | t Fi | | | Csx Transportation, Inc. | ص
Delta Airlines, Inc. | Endeavor Air Inc. (Fka Pinnacle
Airlines ,Northwest Airlink / Express
 | Federal Express Corporation | Gloster Southern Railroad Company | Grenada Railway, Llc | Illinois Central - Gulf R.R. | Kansas City Southern Railway Co. | Martinaire, Inc. | Meridian & Bigbee Railroad
 | Meridian Southern Railroad | Mesa Airlines (U.S. Air Express) |
| | | Air Wisconsin Airlines - 5364,030 \$196,320 - \$602,830 \$196,320 - \$364,030 \$430,560 | Air Visconsin Airlines \$602,830 \$196,320 - \$196,320 - \$730 \$430,560
Abx Air , Inc. (Airborne Express) \$69,530 \$102,600 \$87,910 \$107,230 \$35,850 | Air Wisconsin Airlines - - \$602,830 \$196,320 - \$730 - \$364,030 \$430,560 Abx Air, Inc. (Airborne Express) \$69,530 \$102,600 \$87,910 \$107,230 \$35,850 - - - 5364,030 \$430,560 Abx Air, Inc. (Airborne Express) \$69,530 \$102,600 \$87,910 \$107,230 \$35,850 - | Air Wisconsin Airlines - - - \$602,830 \$196,320 - \$730 - - \$364,030 \$430,560 Abx Air, Inc. (Airborne Express) \$69,530 \$102,600 \$87,910 \$107,230 \$35,850 - | Air Wisconsin Airlines\$602,830\$196,320-\$730\$364,030\$430,560Abx Air, Inc. (Airborne Express)\$69,530\$102,600\$87,910\$107,230\$35,850 | Air Wisconsin Airlines5602,830\$196,320-\$7305364,030\$430,560Abx Air, Inc. (Airborne Express)\$69,530\$102,600\$87,710\$107,230\$55,850 | Air Wisconsin Airlines - - 5602,830 \$196,320 - \$730 - - \$364,030 \$ Abx Air, Inc. (Airbome Express) \$69,530 \$102,600 \$87,910 \$107,230 \$35,850 -< | Air Wisconsin Airlines - 5602,830 \$196,320 - \$730 \$7364,030 \$430,560 Abx Air, Inc. (Airborne Express) \$69,530 \$102,600 \$87,910 \$107,230 \$35,850 - - 5364,070 - - 549,560 \$430,000 \$460,000 \$460,000 \$460,000 - </td <td>Air Wisconsin Airlines - - 5602,830 \$196,320 - \$730 - 5364,030 \$430,560 \$430,560 \$430,560 \$430,560 \$436,560 \$436,670 - - \$364,670 \$436,560 \$436,560 \$436,560 \$456,060 \$466,00</td> <td>Air Visconsin Airlines - 5602,830 5196,320 - 5730 - 5334,030 5430,500 5430,500 5430,500 5430,500 5430,500 5430,500 5430,500 5446,70 -<td>Air Wisconsin Airlines · 5730 5730 5730 535,650 5430,550 5430,550 5430,550 5430,550 5430,550 5430,550 5430,550 5430,550 5430,550 5430,550 5430,550 5430,550 5430,500 5430,500 5430,500 5430,500 5430,500 544,670 ·</td><td>Ar Wisconsin Airlines -</td><td>Air Wisconsin Airlines 5302, 400 \$102, 200 \$196, 320 \$196, 320 \$196, 320 \$196, 320 \$196, 320 \$196, 320 \$196, 320 \$196, 320 \$107, 230 \$107, 200 \$100, 000 \$1</td><td>Arr Wisconsin Alrines 5</td><td>Mr Wisconsh Arlines 5903 519,320 519,320 533,850 5730 533,650 533,650 533,650 533,650 533,650 533,650 533,650 533,650 533,650 533,650 533,650 533,650 533,650 543,670 536,600 530,000 543,670 546,670 546,000</td><td>Mit Wisconsin Airlines Solutione State S</td><td>1 540.520 519.6220 519.6220 519.620 546.600 54</td><td>Aff Inc. (Aff Inc.) S (A 1 m c) (Aff Inc.) S (A 1 m c) (Aff Inc.) S (A 1 m c) (A 1</td><td>All Vincupinities S130 S19,230 S19,200</td><td>All functioning State State</td><td>All Network State State</td><td>Number Number Number Number Number Number Number Number Number Number Number Number Number Number Number Nu</td><td>All Networkshelling Statistic Statis Statistic Statis</td><td>Max Waterin Multine State Multine St</td><td>Mercenth Milling Set 0.00 Set 0.00</td><td>Markensinklite Statistic Statistic</td></td> | Air Wisconsin Airlines - - 5602,830 \$196,320 - \$730 - 5364,030 \$430,560 \$430,560 \$430,560 \$430,560 \$436,560 \$436,670 - - \$364,670 \$436,560 \$436,560 \$436,560 \$456,060 \$466,00 | Air Visconsin Airlines - 5602,830 5196,320 - 5730 - 5334,030 5430,500 5430,500 5430,500 5430,500 5430,500 5430,500 5430,500 5446,70 - <td>Air Wisconsin Airlines · 5730 5730 5730 535,650 5430,550 5430,550 5430,550 5430,550 5430,550 5430,550 5430,550 5430,550 5430,550 5430,550 5430,550 5430,550 5430,500 5430,500 5430,500 5430,500 5430,500 544,670 ·</td> <td>Ar Wisconsin Airlines -</td> <td>Air Wisconsin Airlines 5302, 400 \$102, 200 \$196, 320 \$196, 320 \$196, 320 \$196, 320 \$196, 320 \$196, 320 \$196, 320 \$196, 320 \$107, 230 \$107, 200 \$100, 000 \$1</td> <td>Arr Wisconsin Alrines 5</td> <td>Mr Wisconsh Arlines 5903 519,320 519,320 533,850 5730 533,650 533,650 533,650 533,650 533,650 533,650 533,650 533,650 533,650 533,650 533,650 533,650 533,650 543,670 536,600 530,000 543,670 546,670 546,000</td> <td>Mit Wisconsin Airlines Solutione State S</td> <td>1 540.520 519.6220 519.6220 519.620 546.600 54</td> <td>Aff Inc. (Aff Inc.) S (A 1 m c) (Aff Inc.) S (A 1 m c) (Aff Inc.) S (A 1 m c) (A 1</td> <td>All Vincupinities S130 S19,230 S19,200</td> <td>All functioning State State</td> <td>All Network State State</td> <td>Number Number Number Number Number Number Number Number Number Number Number Number Number Number Number Nu</td> <td>All Networkshelling Statistic Statis Statistic Statis</td> <td>Max Waterin Multine State Multine St</td> <td>Mercenth Milling Set 0.00 Set 0.00</td> <td>Markensinklite Statistic Statistic</td> | Air Wisconsin Airlines · 5730 5730 5730 535,650 5430,550 5430,550 5430,550 5430,550 5430,550 5430,550 5430,550 5430,550 5430,550 5430,550 5430,550 5430,550 5430,500 5430,500 5430,500 5430,500 5430,500 544,670 · | Ar Wisconsin Airlines - | Air Wisconsin Airlines 5302, 400 \$102, 200 \$196, 320 \$196, 320 \$196, 320 \$196, 320 \$196, 320 \$196, 320 \$196, 320 \$196, 320 \$107, 230 \$107, 200 \$100, 000 \$1 | Arr Wisconsin Alrines 5 | Mr Wisconsh Arlines 5903 519,320 519,320 533,850 5730 533,650 533,650 533,650 533,650 533,650 533,650 533,650 533,650 533,650 533,650 533,650 533,650 533,650 543,670 536,600 530,000 543,670 546,670 546,000 | Mit Wisconsin Airlines Solutione State S | 1 540.520 519.6220 519.6220 519.620 546.600 54 | Aff Inc. (Aff Inc.) S (A 1 m c) (Aff Inc.) S (A 1 m c) (Aff Inc.) S (A 1 m c) (A 1 | All Vincupinities S130 S19,230 S19,200 | All functioning State State | All Network State State | Number Number Number Number Number Number Number Number Number Number Number Number Number Number Number Nu | All Networkshelling Statistic Statis Statistic Statis | Max Waterin Multine State Multine St | Mercenth Milling Set 0.00 Set 0.00 | Markensinklite Statistic Statistic |

sessments 2005-2014

	Pub	lic	: Se	erv	vic(e 8	Ì	Fra	an	sp	or	ta	tic	n	Сс	om	pa	ara	ati	ve	Sta	iten	nent of
2014	1	\$183,000	\$2,200,000		\$93,000	\$109,000	\$640,000	\$26,800,000		\$1,314,020	\$46,968,457	ı	\$1,004,690		\$94,750	·		\$1,320,120	\$2,193,780	\$88,800		\$233,096,507	\$3,446,656,546
2013	ı	\$170,000	\$2,600,000		\$95,000	000'66\$	\$620,000	\$26,300,000	ı	\$1,269,090	\$40,687,478	\$40,000	\$484,490	I	\$94,750	I	ı	\$2,209,170	\$2,119,770	\$75,600		\$219,336,648	\$3,249,854,748
2012	\$1,374,430	\$184,000	\$2,900,000	·	\$107,000	\$105,000	\$680,000	\$24,700,000	,	\$1,300,140	\$33,084,222	\$50,000		ı		ı		\$1,528,190	\$2,008,600	\$67,500	I	\$199,362,852	\$3,081,742,530
2011	\$1,011,510	\$190,000	\$2,900,000	\$19,000	\$108,000	\$90,000	\$810,000	\$23,900,000	ı	\$1,376,900	\$33,439,667	\$50,000		ı		ı		\$1,395,880	\$2,019,650	\$71,000		\$191,822,577	\$2,976,642,365
2010	\$667,160	\$203,000	\$3,050,000	\$63,000	\$102,000	\$92,000	\$810,000	\$22,800,000		\$1,287,100	\$36,775,214	ı		ı		ı	ı	\$2,525,490	\$1,960,210	\$73,000	I	\$183,415,884	\$2,875,512,884
2009	\$914,110	\$219,000	\$2,920,000	\$65,000	\$94,000	\$94,000		\$22,000,000	\$3,610	\$740,190	\$36,574,142	ı						\$1,609,310	\$1,972,880	\$71,000	\$3,510	\$174,369,312	\$2,696,359,512
2008	\$908,850	\$227,000	\$2,840,000	\$68,000	\$85,000	\$124,000		\$20,700,000	\$5,310	\$295,570	\$37,282,022	ı		ı		\$50,600	ı	\$2,131,530	\$1,923,820	\$84,000		\$150,909,082	\$2,442,876,882
2007	\$915,380	\$198,000	\$2,340,000	\$110,000	\$420,000	\$154,000		\$19,200,000	\$595,530	,	\$33, 332, 485	ı		\$83,000		ı		\$2,030,050	\$1,422,600	\$69,000		\$139,160,225	\$2,366,177,225
2006	\$1,137,130	\$135,000	\$2,050,000	\$115,000	\$57,000	\$174,000	,	\$17,000,000	\$576,780	·	\$30,860,945			ı		ı		\$1,359,750	\$1,056,760			\$125,424,995	\$2,337,313,495
2005	\$2,128,900	\$128,000	\$1,800,000	\$114,000		\$210,000		\$15,100,000	\$264,730		\$29,836,568			ı		ı	ı	\$1,329,950	\$718,950	ı	I	\$122,236,528	\$2,347,390,528
Transportation Companies	Mesaba Airlines	Mississippi Central Railroad	Mississippi Export Railroad	(Donated To County-2012)	Mississippi Southern Railroad	Mississippi & Tennessee Railnet)	d Natchez Railway, Llc	Norfolk Southern Corporation	Northwest Airlines, Inc.	Psa Airlines	Private Car Lines	Redmont Railway Company, Inc.	Republic Airline, Inc.	Shuttle America Corporation	Silver Airways	Skybus Airlines, Inc.	Skywest, Inc.	Southwest Airlines Company	United Parcel Service Company	Vicksburg Southern Railroad	Xtra Airways (Tem Enterprises)	Total Transportation	Total Public Service & Transportation

Mississippi Department of Revenue Annual Report Fiscal Year 2015

Public Service & Transportation Comparative Statement of Assessments 2005-2014

Total Assessments for all Counties Calendar Years 2006 through 2014

2014	\$254,986,415 \$231,094,646 \$98,229,325 \$185,714,916 \$72,379,977 \$298,373,053 \$85,219,371 \$75,806,786 \$91,160,481 \$71,667,399 \$71,667,399 \$71,667,399 \$71,667,399 \$71,667,399 \$71,667,399 \$71,667,399 \$71,667,399 \$71,667,399 \$71,667,399 \$71,617,903 \$110,144,501 \$162,761,903 \$162,761,903 \$162,761,903 \$162,761,903 \$162,761,903 \$162,761,903 \$162,761,903 \$17,911,109 \$525,544,201 \$134,825,156 \$51,742,170,912 \$526,744,201 \$134,825,156 \$51,742,170,912 \$523,703,733,733 \$117,911,109 \$77,883,649 \$77,883,649 \$77,883,649 \$77,883,649 \$77,883,649 \$77,883,649 \$77,883,649 \$77,883,649 \$726,7241 \$134,825,156 \$526,767,241 \$997,067,241 \$999,974,385	\$525,526,763 \$205,031,962 \$551,159,441 \$510,623,312 \$620,275,710 \$133,021,618 \$118,901,043 \$888,320,220 \$251,638,590
2013	\$247,482,300 \$224,300,825 \$94,502,597 \$185,946,019 \$70,982,341 \$321,272,272 \$83,205,982,341 \$321,272,272 \$74,132,079 \$92,901,759 \$72,176,335 \$72,176,335 \$72,176,335 \$72,176,335 \$160,797,910 \$105,798,931 \$537,774,611 \$537,774,611 \$537,774,611 \$537,774,611 \$537,774,611 \$537,774,611 \$537,774,611 \$537,774,611 \$540,343,114 \$524,798,931 \$540,343,114 \$540,343,114 \$540,944,648 \$78,894,648 \$78,894,648 \$71,657,296,431 \$1,657,296,53,726 \$1,553,726 \$1,553,756 \$1,553,756 \$1,553,756 \$1,553,756 \$1,553,756 \$1,553,756 \$1,553,756 \$1,553,756 \$1,553,756	\$517,166,208 \$134,499,038 \$525,198,695 \$521,957,700 \$610,797,876 \$131,013,282 \$119,494,241 \$834,344,437 \$248,275,884
2012	<pre>\$242,865,663 \$255,265,829 \$95,205,172 \$291,846,870 \$291,846,870 \$291,846,870 \$291,846,870 \$291,846,877,049 \$197,021,253 \$206,2877,049 \$183,532,400 \$138,198,138 \$197,021,253 \$206,2877,440 \$138,532,400 \$138,792,033 \$101,473,879 \$192,192,675 \$543,397,059 \$192,192,675 \$543,397,059 \$192,192,675 \$543,397,059 \$192,192,675 \$543,397,059 \$192,192,675 \$543,397,059 \$114,029,1133 \$101,473,879 \$114,029,1133 \$101,939,705 \$114,029,1133 \$114,029,1133 \$114,029,1133 \$114,029,1133 \$114,029,1133 \$114,029,1133 \$117,797,079 \$131,797,079</pre>	\$513,368,584 \$77,127,904 \$490,972,891 \$591,468,749 \$125,647,383 \$87,668,995 \$849,109,078 \$238,576,629
2011	 \$238, 784, 898 \$228, 848, 088 \$94, 516, 398 \$187, 347, 689 \$68, 001, 690 \$68, 001, 690 \$313, 352, 976 \$82, 114, 511 \$73, 119, 988 \$99, 0077, 134 \$231, 320, 750 \$68, 618, 894 \$174, 600, 554 \$195, 603, 947 \$231, 320, 750 \$58, 518, 725, 597 \$206, 282, 658 \$156, 131, 859 \$598, 725, 597 \$58, 535, 057 \$156, 131, 859 \$598, 725, 597 \$156, 131, 859 \$162, 832, 655 \$17, 365, 392 \$162, 832, 655 \$17, 582, 995, 965 \$162, 832, 593, 365 \$162, 832, 565 \$17, 851, 302 \$162, 832, 565 \$162, 832, 565 \$17, 851, 302 \$162, 832, 565 \$17, 851, 302 \$162, 832, 565 \$17, 851, 305 \$162, 832, 565 \$17, 862 \$17, 862 \$162, 832, 565 \$17, 862 \$17, 862 \$162, 832, 565 \$162, 832, 565 \$17, 862 \$17, 862 \$17, 862 \$17, 862 \$17, 862 \$162, 832, 565 \$162, 832, 565 \$164, 800 \$17, 862 \$164, 800 \$166, 800 \$166, 800 \$166, 800 \$166, 800 \$166, 800 \$166, 800	\$503,059,809 \$52,370,106 \$479,719,098 \$484,719,265 \$599,939,516 \$118,738,978 \$118,738,978 \$118,738,978 \$815,449,838 \$815,449,838
2010	<pre>\$241,512,367 \$230,815,110 \$97,485,497 \$175,490,603 \$68,021,978 \$281,765,264 \$79,855,876 \$79,855,876 \$791,134,277 \$91,134,277 \$91,134,277 \$173,881,167 \$173,881,167 \$173,881,167 \$17,553,312 \$17,555,312 \$173,881,167 \$17,553,314,200 \$59,655,312 \$17,553,314,200 \$59,655,312 \$17,553,317,500 \$59,655,312 \$156,731,301 \$260,155,065 \$17,553,344,200 \$59,655,312 \$156,731,301 \$260,155,065 \$118,354,471 \$156,607,124 \$118,354,471 \$165,607,124 \$1657,619 \$165,607,124 \$165,607,614 \$16</pre>	\$50/,716,885 \$53,484,357 \$476,357,659 \$480,386,840 \$605,087,555 \$124,488,139 \$117,286,358 \$117,286,358 \$117,286,358 \$233,876,795
2009	<pre>\$243,320,620 \$29,361,166 \$176,588,678 \$69,083,976 \$176,588,678 \$69,083,976 \$273,035,748 \$78,569,440 \$289,460,124 \$89,460,124 \$179,568,235 \$201,603,552 \$199,811,087 \$167,372,406 \$179,568,235 \$201,603,552 \$199,811,087 \$66,499,450 \$157,372,406 \$157,372,406 \$157,372,406 \$157,372,406 \$157,372,406 \$157,372,406 \$157,372,406 \$157,372,406 \$157,372,406 \$157,372,406 \$157,372,406 \$157,372,406 \$157,372,406 \$157,372,406 \$157,372,406 \$157,372,406 \$157,372,406 \$179,556,333 \$152,170,309 \$61,831,703 \$152,115,884 \$1648,881,049 \$159,115,884 \$1648,881,049 \$1648,881,0408,881,049\\\$1648,881,0408,881,0408,881,0408,861,0408,861,0408,881,040</pre>	\$479,790,534 \$47,360,468 \$473,231,269 \$478,391,088 \$606,163,460 \$116,457,700 \$116,457,700 \$811,198,404 \$236,352,646
2008	<pre>\$207,697,237 \$231,903,486 \$98,868,157 \$164,525,205 \$70,341,377 \$76,590,745 \$78,106,407 \$76,590,745 \$90,217,804 \$290,217,804 \$59,334,487 \$59,334,487 \$139,279,562 \$139,279,562 \$133,291,315 \$57,3093,177 \$174,853,545 \$174,853,545 \$174,853,545 \$179,825,212 \$174,853,545 \$179,825,212 \$179,825,212 \$179,825,212 \$179,825,212 \$179,825,212 \$179,825,212 \$179,825,212 \$179,825,212 \$179,825,212 \$179,826,904,620 \$11,653,093,177 \$128,904,620 \$11,653,928,469 \$11,653,2341,716 \$121,454,620 \$11,663,341,716 \$165,923,872 \$165,924,957<\$175 \$165,923,872 \$165,923,872 \$165,924,957<\$165 \$165,924,957<\$175 \$165,924,957<\$175 \$165,924,957<\$175 \$165,924,957<\$175 \$165,926,974<\$175 \$165,926,974<\$175 \$165,926,974<\$175 \$165,926,974<\$175 \$165,927<\$175 \$165,926,974<\$175 \$165,926,974<\$175 \$165,927<\$175 \$165,926,974<\$175 \$165,926,974<\$175 \$165,927<\$175 \$165,927<\$175 \$175,926,974<\$175 \$165,926,974<\$175 \$165,926,974<\$175 \$165,926,974<\$175 \$165,927<\$175 \$165,927<\$175 \$165,926,926,926,926<\$175 \$165,926,926,926,926<\$175 \$165,926,926,926,926,926<\$175,926,926,926,926,926,926,926,926,926,926</pre>	\$451,668,608 \$52,389,869 \$439,946,583 \$465,313,036 \$596,179,798 \$126,989,004 \$115,602,919 \$809,057,732 \$226,554,551
2007	<pre>\$198,927,206 \$208,938,419 \$97,458,886 \$156,123,356 \$67,578,234 \$274,764,857 \$79,543,565 \$77,154,452 \$91,729,157 \$141,807,658 \$141,807,658 \$141,807,658 \$141,807,658 \$140,948,189 \$169,213,874 \$143,994,930 \$169,213,874 \$143,994,930 \$169,213,874 \$143,994,930 \$169,213,874 \$143,994,930 \$175,565,7707 \$526,557,707 \$526,557,707 \$526,557,707 \$526,557,707 \$176,958 \$119,547,124 \$119,547,124 \$119,547,124 \$119,547,124 \$119,547,124 \$119,547,124 \$119,547,124 \$119,547,124 \$119,547,124 \$119,547,124 \$119,547,124 \$119,555,472 \$119,547,124 \$119,547,124 \$119,547,124 \$119,547,124 \$119,547,124 \$119,547,124 \$119,547,124 \$119,547,124 \$119,547,124 \$119,547,124 \$122,502,755 \$119,547,124 \$122,502,755 \$119,547,124 \$122,502,755 \$119,547,124 \$122,502,755 \$119,547,124 \$122,502,755 \$119,547,124 \$122,502,755 \$119,547,124 \$122,502,755 \$119,547,124 \$122,502,755 \$119,547,124 \$122,502,755 \$119,547,124 \$122,502,755 \$119,547,124 \$122,502,755 \$119,547,124 \$122,502,755 \$119,547,124 \$122,502,755 \$119,547,124 \$122,502,755 \$119,555,477</pre>	\$442,884,029 \$52,952,873 \$416,434,826 \$433,237,320 \$515,702,921 \$119,173,002 \$762,996,489 \$225,553,224
2006	<pre>\$194,955,598 \$206,934,351 \$93,800,629 \$150,319,921 \$67,090,166 \$273,794,023 \$70,319,441 \$75,220,833 \$89,934,393 \$146,653,072 \$58,232,598 \$139,296,345 \$144,753,502 \$159,074,923 \$159,074,923 \$159,074,923 \$159,074,923 \$159,074,923 \$159,074,923 \$177,707,986 \$144,753,502 \$159,208,917 \$103,354,017 \$171,112 \$172,455,907 \$174,667,237 \$1,434,667,237 \$1,434,667,237 \$1,434,667,237 \$1,434,667,237 \$1,434,667,237 \$1,434,667,237 \$1,434,667,237 \$1,355,680,570 \$21,495,141 \$123,659,208,917 \$103,354,017 \$556,680,570 \$21,495,141 \$1233,639,653 \$1,233,639,653 \$1,233,639,653 \$1,233,639,653 \$1,233,639,653 \$1,233,639,653 \$1,233,639,653 \$1,233,639,653 \$1,233,639,653 \$1,233,639,653 \$1,233,639,653 \$1,233,639,553 \$1,233,639,553 \$1,233,639,653 \$1,233,639,653 \$1,233,639,653 \$1,233,639,653 \$1,233,639,553 \$1,233,639,553 \$1,233,639,553 \$1,233,639,653 \$1,233,639,553 \$1,233,639,553 \$1,233,639,653 \$1,233,655,655,655,655,655,655,655,655,655,6</pre>	\$428,407,953 \$50,810,841 \$385,215 \$390,888,082 \$506,985,909 \$115,748,880 \$115,748,880 \$115,748,880 \$741,681,333 \$216,908,291
County Mise		Jones Kemper Lafayette Lamar Lawrence Leake Leake Leflore

Table I Assessments for Consell C		2004 (1)
Total Assessments for all C	ounties Calendar Year.	s 2006 through 2014

2014	<pre>\$268,888,330 \$1,018,755,514 \$1,505,038,727 \$168,037,939 \$2216,072,399 \$231,115,746 \$63,136,274 \$169,896,274 \$169,896,274 \$169,896,274 \$105,879,535 \$286,502 \$361,345,896 \$133,910,807 \$174,638,058 \$133,910,807 \$174,638,058 \$133,910,807 \$174,638,058 \$133,910,807 \$174,638,058 \$173,990,483 \$1781,146,037 \$178,549,052 \$45,517,791 \$239,937,208 \$174,538,056 \$111,746,584 \$119,926,180 \$119,926,180 \$119,926,180 \$119,926,180 \$119,926,180 \$119,926,180 \$119,926,180 \$119,926,180 \$119,926,180 \$119,926,180 \$119,926,180 \$119,926,180 \$119,926,180 \$119,926,180 \$119,926,180 \$119,926,180 \$119,926,180 \$119,926,180 \$119,926,180 \$119,724,828 \$55,826,360 \$111,746,588 \$119,724,828 \$56,826,360 \$111,724,828 \$56,826,360 \$111,724,828 \$56,826,360 \$113,724,828 \$56,826,360 \$113,724,828 \$56,826,360 \$111,724,828 \$56,826,360 \$111,724,828 \$56,826,360 \$111,724,828 \$56,826,360 \$111,724,828 \$56,826,360 \$111,724,828 \$56,826,360 \$111,724,828 \$56,826,360 \$111,724,828 \$56,827,017 \$113,728 \$113,729 \$113,729 \$113,729 \$123,737<\$126 \$123,737<\$126 \$124,726 \$1</pre>	\$27,278,254,745
2013	<pre>\$271,938,608 \$1,009,533,390 \$1,440,387,164 \$235,519,532 \$62,519,532 \$66,837,167 \$115,439,513 \$66,837,187 \$115,439,513 \$66,837,187 \$115,439,513 \$66,837,187 \$115,439,513 \$104,449,025 \$170,246,843 \$770,343,765 \$170,246,843 \$770,343,765 \$170,246,843 \$770,343,765 \$170,903 \$770,343,765 \$170,903 \$711,167,478 \$176,510,521 \$176,510,521 \$176,510,521 \$176,510,523 \$111,167,478 \$176,510,521 \$176,510,521 \$176,510,521 \$176,510,523 \$111,167,478 \$176,510,521 \$176,510,523 \$111,167,478 \$176,510,523 \$111,167,478 \$176,510,521 \$176,510,521 \$176,510,521 \$177,870 \$555,867,526 \$111,167,475 \$137,580,602 \$111,167,478 \$126,908 \$121,881,841 \$127,870 \$555,867,526 \$127,933 \$527,3127,816 \$127,816,504 \$128,899,704 \$788,869,379 \$190,749,480 \$190,749,480 \$190,749,480 \$190,749,480</pre>	\$26,730,160,346
2012	<pre>\$261,667,056 \$957,128,847 \$1,360,513,131 \$1360,513,131 \$145,370,408 \$2313,080,224 \$51,485,907 \$162,323,517 \$111,646,853 \$54,528,143 \$111,646,853 \$54,528,143 \$111,646,853 \$54,528,143 \$111,646,853 \$52,50,685 \$335,743,797 \$106,741,220 \$174,520,885 \$577,692,829 \$176,572,974 \$171,2578,550 \$176,580 \$179,795,814 \$172,878 \$577,769,289 \$174,437,119 \$172,578,550 \$112,578,550 \$112,578,550 \$112,578,550 \$179,795,814 \$179,795,814 \$179,795,814 \$179,653,355 \$112,578,550 \$112,578,550 \$112,578,550 \$112,578,550 \$114,437,119 \$172,373 \$577,769,289 \$174,973 \$577,769,289 \$172,214,197 \$577,769,289 \$122,214,197 \$577,769,289 \$122,214,197 \$577,769,289 \$122,214,197 \$577,769,289 \$122,214,197 \$577,730 \$122,214,197 \$577,769,289 \$122,214,197 \$577,769,289 \$122,214,197 \$577,769,289 \$122,214,197 \$577,769,289 \$122,214,197 \$577,769,289 \$122,214,197 \$572,214,197 \$577,769,289 \$122,214,197 \$577,769,289 \$122,214,197 \$512,214,197 \$512,214,197 \$512,214,197<\$553,558 \$122,214,197<\$553,558 \$122,214,197<\$553,558<\$573,558<\$577,692,283,657<\$580 \$512,214,197<\$580 \$512,214,197<\$580 \$512,214,197<\$580 \$512,214,197<\$581 \$512,214,197<\$581 \$512,214,197<\$581 \$512,214,197<\$553,558<\$553,558<\$577,560 \$512,214,197<\$553,558<\$553,557<\$560 \$512,214,197<\$553,558<\$553,557<\$560 \$512,214,197<\$553,558<\$553,557<\$560 \$512,214,197<\$553,558<\$553,558<\$577,560 \$512,214,197<\$553,558<\$553,557<\$560 \$512,512,512,512<\$578,550<\$578,550<\$580 \$512,512,512<\$580 \$512,512,512<\$580 \$522,514,775<\$572,512<\$580 \$522,514,775<\$572,512<\$580 \$522,514,775<\$572,512<\$580 \$522,514,775<\$572,512<\$580 \$522,514,775<\$572,512<\$572,512<\$572,512<\$572,512<\$572,512<\$572,512<\$572,512<\$572,512<\$572,512<\$572,512<\$572,512<\$572,512<\$572,512<\$572,512<\$572,512<\$572,512<\$572,512<\$572,512<\$572,512<\$572,512<\$572,512<\$572,512<\$572,512<\$572,512<\$572,512<\$572,512<\$572,512<\$572,512<\$572,512<\$572,512<\$572,512<\$572,512<\$572,512<\$572,512<\$572,512<\$572,512<\$572,512<\$572,512<\$572,512<\$572,512<\$572,512<\$572,512<\$572,512<\$572,512<\$572,512<\$572,512<\$572,512<\$572,512<\$572,512<\$572,512<\$572,512<\$572,512<\$572,512<\$572,512<\$572,512<\$572<</pre>	\$26,189,551,662
2011	<pre>\$265, 111, 533 \$907, 886, 499 \$1,366, 262, 748 \$143, 627, 196 \$223, 455, 628 \$502, 103, 662 \$62, 103, 662 \$62, 103, 662 \$65, 004, 210 \$565, 004, 210 \$565, 004, 210 \$565, 004, 210 \$5129, 064, 764 \$172, 133, 549 \$172, 133, 549 \$172, 133, 178, 713 \$129, 064, 764, 846 \$172, 281, 386 \$172, 281, 386 \$174, 464, 846 \$172, 133, 194 \$565, 264, 808 \$174, 464, 846 \$172, 133, 194 \$565, 264, 808 \$174, 464, 846 \$172, 133, 194 \$565, 264, 808 \$172, 133, 194 \$565, 264, 808 \$172, 133, 194 \$565, 264, 808 \$172, 135, 194 \$565, 264, 808 \$172, 135, 194 \$565, 264, 808 \$172, 135, 194 \$565, 264, 808 \$172, 135, 194 \$566, 264, 808 \$172, 135, 194 \$522, 336, 901, 493 \$561, 469 \$117, 780, 469 \$117, 597, 633 \$561, 475, 772 \$180, 184, 249 \$180, 184, 249</pre>	\$25,699,535,798
2010	<pre>\$257,691,039 \$911,171,951 \$1,368,418,768 \$911,171,951 \$224,949,716 \$5307,257,606 \$53,541,701 \$160,564,843 \$111,473,897 \$63,541,129 \$63,541,129 \$63,541,129 \$537,570,689 \$272,002,719 \$111,473,897 \$63,541,129 \$517,724,311 \$284,173,285 \$170,722 \$199,342,715 \$179,273,753 \$199,342,715 \$179,273,753 \$179,273,753 \$199,342,715 \$179,273,753 \$199,342,715 \$179,273,753 \$199,342,715 \$179,273,753 \$170,705,673 \$173,386,129 \$173,386,129 \$172,998,052 \$203,457,509 \$172,909,202 \$203,457,509 \$172,968,129 \$518,255,671 \$118,229,628 \$172,556,170<}</pre>	\$25,667,614,569
2009	<pre>\$257,873,650 \$785,104,421 \$1,281,011,167 \$277,435,615 \$277,435,615 \$277,435,245 \$290,521,456 \$58,290,932 \$163,128,623 \$161,990,092 \$61,990,092 \$379,184,098 \$103,324,964 \$103,324,964 \$171,619,370 \$128,657,105 \$379,184,098 \$103,5266 \$379,184,098 \$103,5266 \$379,1878,351 \$168,035,256 \$171,066,598 \$171,066,598 \$171,066,598 \$171,066,598 \$171,066,598 \$171,052,668 \$337,900,609 \$177,056,514 \$168,035,256 \$117,325,202 \$150,225,308 \$254,765,814 \$150,225,308 \$254,765,814 \$150,225,308 \$254,765,814 \$171,058,955 \$170,883,025 \$170,883,025 \$170,883,025</pre>	\$25,252,995,244
2008	<pre>\$238,594,501 \$756,411,016 \$756,411,016 \$733,281,755 \$142,394,604 \$236,195,729 \$236,195,729 \$59,123,505 \$168,389,155 \$168,389,155 \$168,389,155 \$168,389,155 \$168,389,155 \$168,339,153 \$547,776 \$2264,701,052 \$374,913,524 \$593,477,349 \$547,776 \$124,706,615 \$124,706,615 \$124,706,615 \$124,706,615 \$124,706,615 \$124,706,615 \$124,706,615 \$124,706,615 \$124,706,615 \$124,706,615 \$124,706,615 \$124,706,615 \$124,706,615 \$124,706,615 \$124,706,615 \$124,706,615 \$124,706,518 \$124,706,615 \$126,283 \$100,712,019 \$126,492,088 \$120,701,910 \$120,415 \$119,292,264 \$877,722,731 \$556,283,044 \$3369,252,882 \$139,198,039 \$5119,292,264 \$877,722,731 \$556,283,044 \$358,352,945 \$119,292,264 \$877,722,731 \$556,283,044 \$877,722,731 \$556,283,044 \$877,722,731 \$556,283,044 \$877,722,731 \$556,283,044 \$877,722,731 \$556,283,044 \$877,722,731 \$556,283,044 \$877,722,731 \$556,283,044 \$877,722,731 \$556,283,044 \$877,722,731 \$556,283,044 \$877,722,731 \$556,283,044 \$877,722,731 \$556,283,044 \$877,722,731 \$556,283,044 \$877,722,731 \$556,283,044 \$877,722,731 \$558,355,264 \$877,722,731 \$556,283,044 \$877,722,731 \$556,283,044 \$877,722,731 \$556,283,044 \$877,722,731 \$556,283,044 \$877,722,731 \$556,283,044 \$877,722,731 \$556,283,044 \$877,722,731 \$556,283,044 \$877,722,731 \$556,283,044 \$877,722,731 \$556,283,044 \$877,722,731 \$556,283,044 \$877,722,731 \$556,283,044 \$877,722,731 \$556,283,044 \$877,722,731 \$556,283,044 \$526,882 \$526,010,701 \$526,882 \$526,0100,701 \$526,882 \$526,01</pre>	\$24,511,868,543
2007	<pre>\$242,816,275 \$556,651,959 \$141,550,015 \$141,550,015 \$184,740,692 \$184,750,699 \$58,877,919 \$58,877,919 \$58,877,919 \$58,877,919 \$58,905,684 \$53,905,684 \$53,905,684 \$53,905,684 \$53,905,684 \$245,840,091 \$142,274 \$245,840,091 \$166,716,010 \$1215,738,409 \$166,713,092 \$52,143,092 \$1215,738,409 \$167,542,272 \$97,954,007 \$167,542,272 \$97,954,007 \$167,542,272 \$97,954,007 \$157,786,967 \$157,786,967 \$157,786,967 \$157,786,967 \$157,795 \$58,068,374 \$157,292,575 \$58,068,374 \$157,292,575 \$58,068,374 \$157,292,575 \$58,068,374 \$157,292,575 \$58,068,374 \$157,292,575 \$58,068,374 \$157,292,575 \$58,068,374 \$157,292,575 \$58,068,374 \$157,292,575 \$58,068,374 \$157,292,575 \$58,068,374 \$157,292,575</pre>	\$22,534,224,825
2006	<pre>\$233,978,314 \$510,147,880 \$1,208,165,385 \$138,433,023 \$138,433,023 \$138,433,023 \$138,433,023 \$138,7311,320 \$259,730,761 \$557,113,873 \$146,259,282 \$166,5923 \$164,259,282 \$286,532,422 \$286,532,422 \$286,532,422 \$286,532,422 \$286,532,422 \$286,532,422 \$286,532,422 \$286,532,422 \$286,532,422 \$286,532,422 \$286,532,422 \$286,532,422 \$286,532,422 \$286,532,423 \$286,532,423 \$286,532,423 \$286,532,423 \$286,532,423 \$286,532,423 \$297,558,673 \$293,828,120 \$154,226,047 \$1,137,682,005 \$154,226,047 \$131,778,206 \$214,546,369 \$286,225,761 \$512,446,369 \$286,221,332,126 \$514,346,369 \$286,221,332,346,333 \$51,418,943 \$51,418,943 \$52,461,322 \$52,461,322 \$523,461,323 \$523,461,322 \$523,461,323 \$523,461,322 \$523,461,323 \$523,461,323 \$523,461,323 \$523,461,323 \$523,461,323 \$523,461,323 \$523,461,323 \$523,461,323 \$523,461,323 \$523,461,323 \$523,461,323 \$523,424 \$526,50</pre>	Ş21,448,949,584
County Miss	Lincoln Lowndes Madison Marion Marion Marion Monroe Monroe Monroe Monroe Monroe Monroe Monroe Monroe Monroe Monroe Panola Panola Panola Panola Panola Panola Panola Panola Panola Panola Panola Panola Store Sunflower Tallahatchie Tate Tunica Union Washington Washington Washington Winston Wilkinson Winst	Grand Totals



Mississippi Department of Revenue

Performance Report

Fiscal Year 2015

Activities

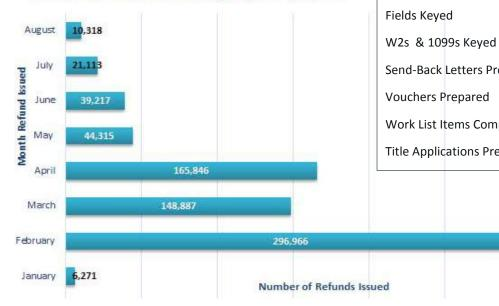
ENSURE DATA QUALITY PASSING TO AGENCY SYSTEMS

Process and post information from tax returns, payments, and documents. Perform Tax Return Validation. Generate Income Tax Refunds. Resolve worklist items.

More taxpayers are filing electronically which improves the overall efficiency and speed of processing returns. Still, a great number of taxpayers prefer to send paper returns through the mail. DOR has invested in technologies for the imaging and electronic capture of data from paper to allow faster processing of information and enable a more rapid receipt of revenue. It is critical that the images and data captured are accurate and available in DOR systems for customer service representatives, on TAP (online portal) for viewing by taxpayers, and for use by other agency employees in the completion of their work. DOR scans and prepares all paper checks received for electronic deposit using Check 21.

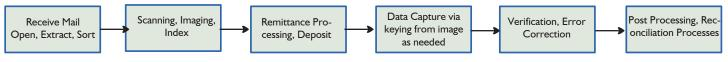
Total Refunds Paid	\$320,709,627
Refunds Made by Direct Deposit	\$226,154,226
Number of Refunds Issued	732,933

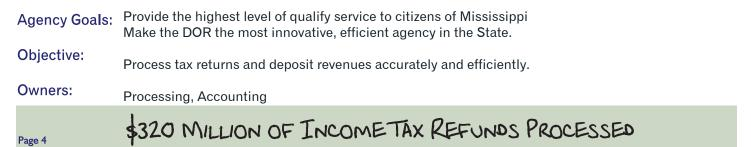
83% of Refunds Issued by April 30, 2015



Submission Processing, Scanning, Imagi	ng
CRT Batches Paper Returns Imaged/Scanned	1,587
Batches Scanned	104,286
Pages Scanned	11,714,712
Fields Keyed	7,398,397
W2s & 1099s Keyed	27,881
Send-Back Letters Processed	11,884
Vouchers Prepared	35,514
Work List Items Completed	419,731
Title Applications Prepped / Scanned	14,019

PROCESSING TAX RETURNS AND PAYMENTS INCLUDES THE FOLLOWING ACTIVITIES:

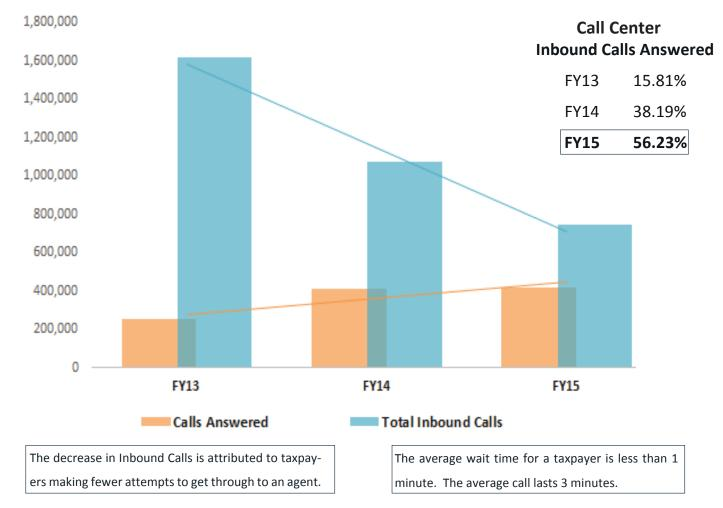




PROVIDE CUSTOMER SERVICE: ANSWERTHE PHONE

Activities: Answer phone calls to provide taxpayer assistance and information. Provide accurate, timely information to taxpayers / tax professionals through the website / publications. Make adjustments on return and/or payment postings. Validate identity information.

Taxpayers seek answers to their questions about taxes, and their service demands increase in direct relation to the evolution of private sector services. Taxpayers vary widely in their readiness to accept and utilize new technologies; for many, the preferred method to receive information is still the telephone. Taxpayers expect to receive accurate information in a timely manner. There is no single solution to provide quality service, but instead a multi-faceted approach is required.



Total Inbound Calls Compared to Answered Calls

Agency Goal: Provide the highest level of quality service to the citizens of Mississippi

Objective: Provide assistance and information to the public that is helpful and responsive.

Owners: Individual Income Tax, Call Center

AVERAGE WATTTIME "ON HOLD" FOR TAXPAYERS IS LESS THAN ONE MINUTE

PROVIDE TAXPAYERS CONVENIENT ALTERNATIVES FOR FILING AND PAYING TAX



Cost of mailing notices

Return on Investment Per Dollar of Cost

Cost to collect \$1

Provide an electronic based system for taxpayers to receive information. Provide self-management of tax affairs through web-based info and tools. Enhance security for electronic data and remittance submissions. Send monthly billing statements that are clear and informative. Provide online registration and ability to update demographics.



152,548

2015

271,320

Taxpayer Activities Using Online Po	ortal: TAP	180,000	Тахрауе	rs Utilizing TAP
Active Taxpayers Utilizing TAP	152,548	160,000		
Active Tax Accounts Managed in TAP	271,320	140,000		
Number of "Paperless" Taxpayers	49,157	120,000		
		100,000		
TAP Registration Activities	104,219	60,000		122,122
Permits Applied for Online	9,900	40,000	70,461	
	-,	20,000		
Number of Returns Submitted	1,194,101	0	2013	2014
Number of Payments Submitted	831,474		Active T	AP Tax Accounts
		300,000 —		
View Correspondence from DOR	127,614	250,000 —		
Tax Clearance Letter Request Made	3,325	200,000 —		
Password Recovery Self-Service	53,339	150,000 —		
Refund Verification Quiz Response	34,191	150,000		
		100,000 —		206,835
Appeal Request Made Using TAP	289	50,000 —	82,941	
Request Payment Plan Online	513	0 —		
Submit Power of Attorney Documentation	156		2013	2014
Economic Incentive Application Completed	13		Taxpayers Cho	osing to Go Pape
Update Industry Code on TAP	7,275	60,000 —		
	,)=;;;;;;;;;;;;;;;;;;;;;;;;;;;;;;;;;;;;	50,000 —		
Statement of Account Provided to	Taxpayers	40,000 —		
Statement of Account Notices Mailed	1,391,616	30,000		
Payments Received in Response	\$40,300,355	20,000 —		48,258

2014 2015 oosing to Go Paperless 48,258 49,157 20,000 10,000 928 0 2013 2014 2015

Agency Goals: Provide the highest level of quality service to the citizens of Mississippi. Make the DOR the most innovative, efficient agency in the State.

Develop effective alternatives that encourages compliance with the tax laws and helps taxpayers meet **Objective:** their responsibilities.

\$584,479

\$0.0145

\$68.95

Owners: Information Technologies, Call Center & Registration Bureau, Tax Enforcement, Tax Administration

INCREASING ONLINE SERVICES IMPROVES EFFICIENCY, ACCURACY, INTERNAL CONTROLS

MANAGE AND MAINTAIN TAXPAYER ACCOUNTS

Activities:

ities: Provide tax education, information, and assistance to taxpayers and preparers. Resolve tax account errors or issues. Perform taxpayer account maintenance tasks. Produce billings, adjustment notices & other correspondence. Develop tax reporting forms (paper and electronic). Issue permits, licenses, decals, tax indicia, and credentials.

Sales Tax Cases Closed	47,901
Sales Tax Work List Items Completed	128,882
Material Purchase Certificates Issued	13,859
Direct Pay Permit Cases Closed	137
Sales Tax Phone Queue, Calls Answered	45,433
Sales Tax Inbound Calls Answered	77.18%
Tobacco (Cigarette) Stamps Issued	186,698,250
Tobacco Permits Issued	4,143
Regular Beer Permits Issued	6,204
Temporary Beer Permits Issued	626
Petroleum Tax Cases Closed	1,179
Petroleum Tax Work List Items Completed	10,745
IRP Decals Issued	38,540
IFTA Decals Issued	30,158
IFTA & IRP Phone Queue, Calls Answered	49,065
IFTA/IRP Inbound Calls Answered	86.00%
Individual Income Cases Closed	21,155
Individual Income Work List Items Completed	199,404
Individual Payment Plans (Paper) Managed	1,585
Corporate Cases Closed	5,213
Corporate Work List Items Completed	53,315
Withholding Cases Closed	819
Withholding Work List Items Completed	52,542
Correspondence (received mail) Cases	149,626
Refunds Issued, Business Tax	310

Tax Accounts

	ATV Motoroucle Trauma Caro Foo	462
	ATV, Motorcycle, Trauma Care Fee	402
	Beer & Light Wine Tax Beer & Light Wine Permits	29 6,182
	City Utility	0,182
	Compressed Natural Gas Decal	36
	Compressed Natural Gas Tax	103
		83
	County Sales & Use	
	Corporate	36,854 156
	E-911 (Emergency)	387
	Environmental Protection	
	Fiduciary	18,732
	Finance Privilege	315
	Gaming License	79
	Gaming Tax	28
	Gas Severance	104
	Gasoline	356
	Homestead Exemption	82
	Individual Income	2,501,831
	Insurance Premium	1,400
	International Fuel Tax Agreement (IFTA)	3,176
	International Registration Plan (IRP)	6,115
	Lubricating Oil	172
N	Motor Vehicle Rental	143
	Municipal Gas Utility	32
	NCL Gas and Fuel User	103
	Nuclear In Lieu	1
	Occupancy	121
	Oil Severance	116
	Pass Through Entity	95,914
	Prepaid Wireless Charge	827
	Railroad Regulatory	17
	Railcar In Lieu	313
	Sales	69,498
	Seawall	84
	Special Fuels	403
	Statewide Privilege on Public Utilities	175
	Terminal Operating Carrier	67
	Timber Severance	107
	Tobacco, Cigarettes	298
	Tobacco Permit	4,291
	Tire Disposal	333
	TVA In Lieu	32
	Use	18,246
1	Utility Regulatory	555
	Waste Disposal Fee	146
	Withholding	71,326
	Withholding Gaming	52
	Withholding Leasing	124
	Total Accounts Administered	2,840,083

Agency Goal: Provide the highest level of quality service to the citizens of Mississippi.

Objective: Ensure that the taxpayer's accounts accurately reflect his activities.

Owner: Tax Administration

2,840,083 ACTIVE TAXPAYER ACCOUNTS

ENFORCE COMPLIANCE OF THOSE REFUSING TO VOLUNTARILY FILE AND/OR PAY



Collect tax receivables (delinquent taxes). Issue tax warrants and garnishments to enforce collection. Identify and register non-permitted businesses. Promote compliance with focused enforcement activities. Contact non-filing taxpayers before debt moves forward in collection cycle. Identify and register non-compliant businesses.

Research shows that an active tax enforcement program improves Voluntary Compliance. During FY15, Revenue Officers collected \$130 million representing a 13% increase over the prior year. Each agent collected an average of \$1.5 million. For each dollar of cost, agents returned \$27.63.

Total Active Collection Cases	\$800,713,301.16			
	FY15 Total	Per Month	Per Day	Per Agent
Debt Collected	\$130,699,420.56	\$10,891,618.38	\$524,897.27	\$1,519,760.70
New Debt Added	\$248,412,824.88	\$20,701,068.74	\$997,641.87	\$2,888,521.22

Number Active Collection Cases	275,249			
	FY15 Total	Per Month	Per Day	Per Agent
Bill Items Resolved	164,199	13,683	659	1,909
Bill Items Added	126,858	10,572	509	1,475

328,707 Assessment Notices equal to \$427.8 Million made during FY15.

Dnly 39% of that number moved forward into the collection cycle.

Visits to Taxpayer Locations Hours Spent on Taxpayer Visits	61,431 44,796
Non-Registered Businesses Found	236
Garnishments, Levies, Attachments	43,899
Cash & Property Seizures	167



Agency Goal: Improve voluntary compliance with all Mississippi tax laws, rules and regulations.

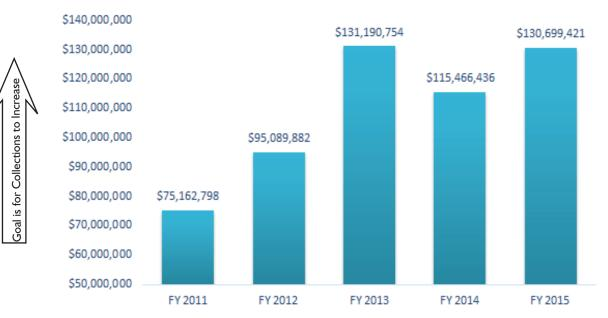
Objective: Decrease the amount of finally determined tax liabilities (tax receivables).

Owner: Tax Enforcement

164,199 BILLING FTEMS RESOLVED

MAINTAIN ONGOING PROGRAM OF ACTIVITIES TO SUPPORT COMPLIANCE

Fewer accounts passing to status of "finally determined tax liabilities" indicates improved voluntary compliance. The goal is to reach the point where collections equal or exceed the new debt going on the books each year. Progress has been made as we are narrowing the gap; but, there remains a great deal of work and catching-up left to do.



Tax Debt Collected

New Debt Added to Receivables



• New Tax Debt is decreasing. It is still too high; however, it is 30% less than 2013 and 7% less than 2014.

• Tax collections remain 37% higher than the "Section 12 Challenge" baseline year which is FY12.

• For every dollar we collect, another \$1.90 goes on the books. This is down from \$2.68 in FY13 and \$2.38 in FY14.

DELINQUENT TAX COLLECTIONS 13% GREATER THAN PREVIOUS YEAR

PROVIDE A UNIFORM STATEWIDE SYSTEM FOR FILING NOTICES OF TAX LIENS



Create and maintain online database of tax liens. Enroll and/or re-enroll Tax Liens on finally determined tax liabilities on timely basis. Update status of liens when satisfied on timely basis. Respond to taxpayer inquiries and requests for assistance.

The State Tax Lien Registry is a single, centralized tax lien filing system. Tax liens are electronically recorded and canceled on a dedicated website providing users single-point access to all state tax lien information. A tax lien recorded on the State Tax Lien Registry covers all property in Mississippi.

On January 1, 2015, the Department of Revenue began enrolling tax liens for unpaid tax debts on the State Tax Lien Registry. As of that date, tax liens are no longer recorded with the Circuit Clerks of each county. All existing tax liens previously enrolled with a county Circuit Clerk, which were not paid (or satisfied), were re-enrolled on the State Tax Lien Registry on January 1, 2015.

And The Lase Re-dovolvent EXCEPTION OF THE CONTROL	Number of Liens Enrolled or Re-Enrolled* Dollar Amount of Liens Enrolled	149,414 \$308,744,960
	Lien Correspondence Response Generated	7,606
Frequencies and a set of the set	Lien Work Items Closed	36,716
A list including the taxpayer name is displayed.	Lien Payments Processed	42,647
aining videos are available on the DOR	Inbound Phone Calls (Lien Administration)	74,926
bsite to assist new users with the system.	Inbound Phone Calls Answered	63,205
	Answer Rate	84.36%

* the above statistics do not include the initial transfer of all existing liens to the system on January 1, 2015.

Agency Goal:	Improve voluntary compliance with all Mississippi tax laws, rules and regulations.
Objective:	Protect the State of Mississippi's interest regarding unpaid tax liabilities.
Owner:	Tax Enforcement, Information Technologies
_	SYSTEM IMPLEMENTED JANUARY 1, 2015

DEVELOP CRIMINAL CASES FOR PROSECUTION



Activities: Apply audit and accounting principles to identify and develop tax crime cases. Assist in the prosecution of individuals/corporations for egregious violations. Investigate return preparer fraud.

	FY14	FY15	Increase
Criminal Cases Created	41	78	90.24%
Subpoenas Served	*	131	
Criminal Cases Completed	12	48	400.00%
Cases Sent to District Attorney	4	21	525.00%
Indictments / Capias	*	14	
Convictions	*	3	
Criminal Cases Open	*	30	
Review Cases Created	*	109	
Review Cases Completed	21	92	438.10%
Review Cases Open	*	17	
*statistics not available			

Tax Evasion is illegal activity undertaken by individuals or corporations to avoid paying taxes lawfully due the State of Mississippi. Research suggests that criminal sentences lead to higher tax compliance. Convictions act as a deterrent to tax evasion among the general public and helps reassure taxpayers that the system is fair.

Agency Goal: Improve voluntary compliance with all Mississippi tax laws, rules and regulations.

Objective: Prepare criminal cases for prosecution of those individuals who willfully defraud the state.

Owner: Criminal Investigations, Audit, Tax Administration

21 CASES SUBMITTED FOR PROSECUTION

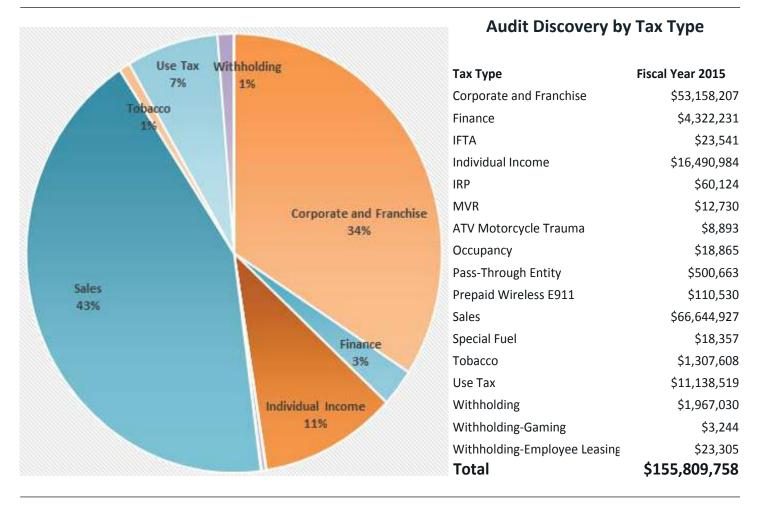
PROVIDE DISCOVERY OF UNDER AND/OR NON-REPORTED TAX

Activities:

Provide discovery of under-reporting and/or non-reporting taxpayers. Apply audit and accounting principles to determine correct tax liabilities. Utilize best practice audit standards and technologies to find under-reported taxes. Assist with efforts to combat fraud.

Business Tax (District) Auditors audit all taxes except Property Tax, primarily focusing on Sales & Use Tax. Most audits occur at taxpayer locations within the State. Foreign Auditors audit primarily Corporate & Franchise Tax with most audits occurring at taxpayer locations outside of Mississippi. Individual Income audits may be performed either in the field or in the office. IFTA and IRP audits ensure compliance with interstate motor vehicle compacts.

Audit Discovery for FY15 exceeded \$155 million. Foreign Auditor auditors return \$30.58 for each dollar of cost while Business Tax Auditors returned \$19.45 for each dollar of cost.



Agency Goal: Improve voluntary compliance with all Mississippi tax laws, rules and regulations

Objective: Identify unreported taxes

Owners: Business Tax Audit, Foreign Audit, Individual Income Tax

Page 12 AUDITORS DISCOVERED \$155 MILLION NON-REPORTED TAX

IDENTIFY COMMON AREAS OF NON-COMPLIANCE & EDUCATE TAXPAYERS

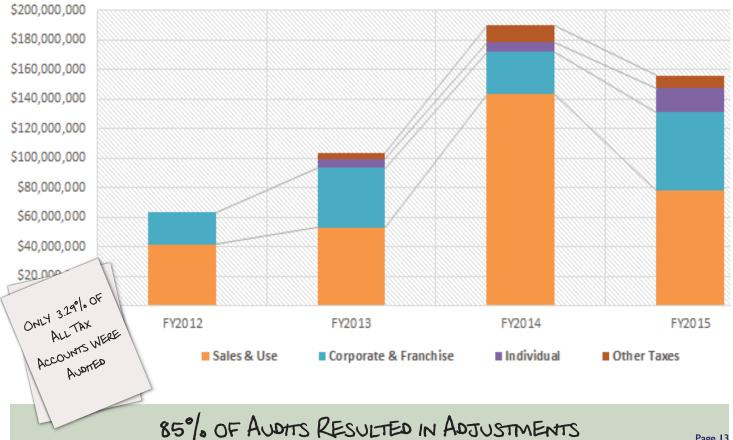
Agency auditors perform audits to ensure that businesses and individuals are correctly reporting taxes. Audits are conducted on any business, in-state or out-of-state, large or small, which may have a tax liability to this state. Audits are used to identify and resolve errors made in tax reporting. Audits not only cover state taxes, but also special funds or local government taxes collected by DOR.

Number of Field Audits Conducted:	9,357
IFTA & IRP Audits Individual Income Audits	240 4,459
Foreign Audits	1,068
District/Business Tax Audits	3,590
Total Field Audit Discovery	\$155,809,758
Individual Income Audit Team	\$9,932,854
Foreign Audit Team	\$52,588,234
District/Business Tax Audit Team	\$93,288,670

Percentage of Tax Accounts Audited:	3.29%
% of Audits Resulting in Adjustments:	85%

Average Annual Discovery by Classification				
Business Tax Auditors				
Auditor I	\$230,000			
Auditor II	\$568,000			
Auditor III	\$645,000			
Auditor IV	\$2,330,000			
Foreign Tax Auditors				
Auditor I	\$2,851,560			
Auditor II	\$7,143,966			
Auditor III	\$6,659,211			
Auditor IV	\$7,410,597			

Audit Discovery




Activities:

REVIEW AND VALIDATE INFORMATION ON FILED RETURNS

Perform Desk Audit of Tax Returns Intercept Fraudulent Tax Refund Requests Check Refunds/ Returns for Identity Theft Review Tax Returns to Discover Abusive Tax Schemes Detect Fraudulent Withholding Accounts

Identity theft is a growing problem in the U.S. and this state. Additionally, multiple forms of fraud are being used by criminals to obtain a tax refund or to avoid taxation. To protect the state's revenue, DOR has deployed a variety of ways to check returns for fraud and identity theft in order to deter fraudulent refund claims. Auditors assigned to the Individual Income Tax unit work returns flagged for review.



Objective: Promote correct and timely reporting and payment of taxes

Owners: Income Tax, Administrative Services

Page 14 \$22 MILLION FRAUDULENT REFUNDS SAVED AND NOT ISSUED

PROVIDE OPINIONS, RULINGS, ADVICE & REVIEW

Activities: Promulgate rules and regulations to reflect current practices and legislation. Issue determinations concerning exemption related requests. Ensure equitable compliance with tax laws in administrative reviews, taxpayer protests, and appeals. Represent the agency in administrative hearings and various courts on tax matters. File timely claims and represent the DOR in Bankruptcy Filings. Provide legal counsel and research to the agency. Respond to taxpayers who have guestions concerning taxes administered by DOR.

DOR assists the public by providing information and by helping resolve issues such as disputed tax liabilities or refund denials under provisions of Mississippi tax laws.

	Tax Policy & Tax Administration	Incentive Certifications Issued	10
		Private Letter Rulings Issued	48
	Carlos Carlynne	Tax Regulations Amended or Promulgated	1
	Review Board	Taxpayer Hearings Granted	58
		Hearings Held	20
	122.13	Hearings Canceled	19
		Hearings Involuntarily Withdrawn	
		Review Board Orders Issued	4
	E.P. C. B.	Percentage of Orders Appealed	17
	Legal	Review Board Orders Appealed Assigned to Legal	
		Administrative Hearings Held before Board of Tax Appeals	
		Administrative Hearings Held before Other State Agencies	
		New Trial Court Cases Involving Taxpayer Appeals or Injunctions	
	and the second second	New Trial Court Cases with DOR as Nominal Party	50
λ.	1. J. P. 194	Cases Appealed to MS Supreme Court	
		Negotiated Contracts	
	Bankruptcy	Bankruptcy Claims Filed	6
		Percentage of Claims Filed Timely	95
		Money Collected Through Bankruptcy Plans	\$2,017,0

Objective: Ensure equitable compliance with tax laws, consistency, and appropriateness of tax activities.

Owners: Legal, Tax Policy and Economic Development, Review Board, Bankruptcy, Tax Administration

485 PRNATE LETTER RULINGS ISSUED

PROTECT PUBLIC HEALTH & SAFETY RELATED TO THE CONSUMPTION OF ALCOHOL

Activities: Reduce access and possession of alcoholic beverages and beer by minors. Perform applicant background investigations, issue permits and monitor compliance. Reduce illegal sales, production and moonshine trafficking. Educate permit holders concerning alcohol laws and regulations.

ABC Enforcement is required by law to "vigorously enforce the prohibition laws throughout the state." (§67-1-3)

Criminal Violations	Total Search Warrants Executed	130		
	Search Warrants Yielding Negative Results	9		
	Percentage Yielding Negative Results	6.9%	<i>a</i>	
		The second secon		Ĩ.s
Underage Violations	Minor in Possession Alcohol/Beer	515		2
	Fake Identification Violations	159		8
	Providing Alcohol/Beer to Minors	70		bil
	Social Host: Allowing minors to consume alcohol on their property	32		
		A.	γ	FISCAL YEAR 2015
Alcohol Violations	Illegal Sales, Illegal Possession (not minors)	185		Ť
	Moonshine Possession	22		AR
	Stills, Possession Integral Parts	3		201
	Stills Seized/Destroyed	5		ហ
	R			
Other Violations Related to Alcohol Ca	Possession of Controlled Substances	30		$ \geq$
Related to Alcohol Ca	ISES Illegal Gambling, Possession Stolen Property, Firearm Charges, Resisting Arrest, etc.	34		
Compliance	New Permit Investigations	179		
Investigations	Manager Investigations	307		
	Transfer Permits Investigations	95		181
	Associated Permit Investigations	71		
	Compliance Investigations of Permitted Premises	1,772		
Agency Goal: Pro	vide the highest level of quality service to the citizens of Mi	ssissippi		
	vide the state with an effective regulatory system for alcoho safety incidents of youth under the influence.	ol. Reduce the p	revalence of heal	lth
Owner: ABC	C Law Enforcement			
	\$156,003 FINES COLLECT	ED		Page 17

CREATE AND MAINTAIN MOTOR VEHICLE REGISTRATION AND TITLE INFORMATION



Authenticate and validate title applications. Deliver license plates to the counties. Perfect security interest on vehicle records. Maintain registration network; serve as central repository of all vehicle information in state. Issue interstate trucking and government vehicle tags.

Any vehicle used on public roadways must be licensed and registered. Such registration is confirmed by the issuance of a license plate and/or decals. National and State security requires DOR to maintain a high level of compliance regarding certification and approvals of vehicle records and transactions. DOR must accurately collect and manage motor vehicle data and efficiently disseminate critical information to law enforcement.



Motor Vehicle Licensing

MVL Intrastate Collections	\$64,980,814
Inbound Calls Answered	77.30%
Phone Calls Answered	35,340
3-Day In Transit Permits Issued	5,593
7-Day Temporary Licenses Issued	45,082
Big Truck and Government Tags Issued	69,418
Motor Vehicle Dealer Tags Issued	7,385
Vehicle Dealer Licenses Issued	3,868
County Reports Audited	3,744

Titles

Title Fees Collected	\$9,644,331
Percentage of Calls Answered	84.23%
Phone Calls Received through Queue	162,519
Walk-In, Counter Customers Assisted	23,486
Average Titles Issued Per Day	3,685
Average Time to Process Title	6 Weeks
Title Applications Examined	917,535
Reject Letters Issued	19,520
Regular Original Titles Issued	842,976
Fast Track Replacement Titles Issued	46,225

Agency Goal: Provide the highest level of quality service to the citizens of Mississippi.

Objective: Ensure the integrity, security, and availability of vehicle information.

Owners: Motor Vehicle Licensing, Titles

Page 18 2,749,306 REGISTERED PASSENGER VEHICLES AND MOTORCYCLES

ENSURE EQUALIZATION OF PROPERTY VALUES THROUGHOUT THE STATE

Activities:

Develop and maintain personal property assessment manuals for county use.
 Calculate and perform Homestead Reimbursement.
 Conduct ratio studies to determine if assessments are within acceptable variance.
 Prepare assessments of public utilities, railroads and pipelines.
 Provide training and technical assistance to county tax assessors.
 Maintain an ongoing program performing verification of county activities.
 Distribute In Lieu payments.

Fiscal Year 2015 Tasks Completed		
County Property Rolls Examined	82	
Parcels Reviewed	35,768	
Errors Discovered	2,218	
Assessment Errors Discovered	\$9,400,000	
Training Classes Conducted County Personnel Completing DOR Training	29 884	
Assessed, Collected and Distributed In-Lieu Taxes	\$65,160,000	
Assessed Railroads and Public Service Corporations	\$2,960,000,000	
Industrial Exemptions Reviewed	173	
Homestead Reimbursements	\$84,454,641	
Homestead Application Disallowances	18,273	
Homesteads	662,000	
Legislative Tag Credit Reimbursements	\$225,716,739	

Agency Goal: Provide the highest level of quality service to the citizens of Mississippi

Objective: Facilitate and promote accurate and consistent property valuations in this state.

Owner: Property Tax

ACTIVITIES ENSURE COMPLIANCE WITH CONSTITUTION AND TAX CODE MANDATES Page 19

PROVIDE END-USER PC, TELEPHONE, HELP DESKAND OTHER TECHNICAL SERVICES

Develop, implement, and maintain various computer systems for the agency.
Provide data and telephone infrastructure services through computing systems and equipment.
Maintain a Local Wide Area Network.
Install and maintain all computer hardware and software.
Provide assistance in the acquisition and implementation of systems and technologies.
Complete MARS project plan on schedule and on budget.
Coordinate, review, and test business processes and applications.
Research emerging technologies as appropriate to deliver efficient/effective agency service.

A critical core function is to maintain the agency's computing infrastructure including workstations, servers, networks, operating systems, software applications and databases. By utilizing the latest technology, DOR is able to serve the public more promptly, more accurately, and more efficiently.



Activities:

Mail Date Tracking System Project:

In response to requirements of HB 799 (2014), this project implemented a system that tracks the United States Post Office mail date on all outgoing mail. The system provides an electronic audit trail of each touch point beginning at creation until entry in the USPS network. This information is available to taxpayers through the DOR taxpayer portal, TAP. Over 1.2 million letters, including 328,707 assessment notices, were mailed this past year. Every letter has a unique identifying number allowing each letter to be tracked.

Interactive Voice Response System Project:

This project replaced an older system and provides an improved automated telephone refund response for taxpayers. This service is available 24/7/365.

Team Performed and Completed:

Application Support (Form 1201) Tasks	1,035
Help Desk Response Activities	2,236

These are ongoing projects that began during FY15 to update the agency email system and the agency website. Both will be completed during FY16.

Email Conversion Project & Website Update Project:

Team Maintained and Supported:

Desk-Top Personal Computers	500
Desk-Top Telephones and Consoles	500
Notebook/Personal Computers	235
Cell Phones (for remote workers)	150

Automated Telephone Assistant (Marsha):

Income Tax Refund Calls

268,019

Agency Goals: Make the DOR the most innovative, efficient agency in the State.

Objective: Provide access to information and support agency infrastructure.

Owners: Information Technology

3,439,666 VISTORS TO DOR WEBSITE DURING FY15

Page 20

MAINTAIN AND DEVELOP INFRASTRUCTURE-TO MANAGE DOR OPERATIONS

Technology has transformed how we conduct business. Effectively and efficiently accomplishing the agency's mission requires us to pursue electronic solutions, modern tools, and technologies. DOR is dependent on technology in every aspect of its daily operations; employees rely on information systems to perform daily tasks. Information Technology performs activities that assist by developing, enhancing and maintaining application software and supporting hardware.

The MARS project successfully replaced multiple tax systems providing the DOR a single, integrated system, a data warehouse, and an Internet portal for taxpayers. To date, DOR has delivered 4 of 5 phases of the system implementation. The final phase is due October 2015. The following is an example of some of the operational benefits of the new system:



MISSISSIPPI AUTOMATED REVENUE SYSTEM

- MARS replaced 23 different applications and 9 vendor contracts;
- Correspondence received is imaged, indexed and passed to MARS where a correspondence case is created and routed to the correct division for handling;
- Processing of returned mail is now automated so that MARS takes actions based on the address and letter type;
- MARS creates tasks in the system for items needing user interactions. Workflow rules are configured allowing DOR to manage tasks and measure job performance;
- MARS allows the agency better ability to track return and payment receipt dates providing a better basis for charging penalties and interest;
- All taxes now have automated non-filer assessments, where applicable.

New and improved technologies reliably allow access to information and assist with tax collection and processing functions.

Voluntary compliance is enhanced with modern computing systems through improved customer service and improved

agency efficiencies. MARS provides taxpayers online access, review and update ability of their account information.

Agency Goals: Make the DOR the most innovative, efficient agency in the state.

Objective: Provide necessary information to meet the numerous, diverse business functions of the DOR.

Owners: Information Technology Support

ALL MARS PROJECT DEADLINES HAVE BEEN MET. ON TIME. ON BUDGET.

Contact and Mailing Information

Mailing Addresses

Income Tax (for refund) P.O. Box 23058 Jackson, MS 39225-3058 Correspondence P.O. Box 1033 Jackson, MS 39215-1033

Other Tax Returns P.O. Box 23050 Jackson, MS 39225-3050

Review Board P.O. Box 22828 Jackson, MS 39225 Fax: 601-923-7844 Motor Vehicle Licensing P.O. Box 1140 Jackson, MS 39215-1140

Titles P.O. Box 1383 Jackson, MS 39215-1383

Frequently Called Phone Numbers

Call Center	601-923-7700
Bankruptcy	601-923-7393
Income Tax Refund	601-923-7801
Liens, collections	601-923-7391
Registration	601-923-7700
Review Board	601-923-7440
Titles (Motor Vehicles)	601-923-7200

Taxpayer Service Offices

Main Office/Jackson District

500 Clinton Center Drive Clinton, MS 39056 601-923-7318 Fax: 601-923-7318

Brookhaven District 1385 Johhny Johnson Drive Brookhaven, MS 39601 601-833-4761

Greenwood District 117 B Grand Boulevard Greenwood, MS 38940 662-453-1742 Fax: 662-453-7981

Fax: 601-833-3096

Gulf Coast District 1141 Bayview Avenue Suite 400 Biloxi, MS 39530 228-436-0554 Hattiesburg District

17 JM Tatum Industrial Drive Suite 2 Hattiesburg, MS 39401 601-545-1261 Fax: 601-584-4051

Meridian District 900 Highway 19 South Meridian, MS 39301 601-482-2273 Fax: 601-693-2473


Senatobia District 2778 Highway 51 South Senatobia, MS 38668 662-562-4489 Fax: 662-562-7392

Tupelo District

2610 Traceland Drive Tupelo, MS 38801 662-842-4316 Fax: 662-842-5041

Alcoholic Beverage Control

Physical Address 1286 Gluckstadt Road Madison, MS 39110	Mailing Address P.O. Box 540 Madison, MS 39130-0540
Phone: 601-856-1301	ABC Permit Bureau
Fax: 601-856-1390	601-856-1330



Mississippi Department of Revenue P.O. Box 22828 Jackson, MS 39225 500 Clinton Center, Clinton, MS 39056

(601) 923-7700

Www.dor.ms.gov

Date of Publication: December 2015

Cover and Executive Staff Photos taken by Tommy Bennett Employee Honors and Service Award Photos taken by Christian McElveen Art Work of Mocking Bird and Magnolia by Carolyn Switzer