A ANDRONIA (= Customer Service Condic MAR **Somethics**

Annual Report Fiscal Year 2

Taxes and Fees Administered by the Department of Revenue

Sales and Use Taxes

Income Taxes

Petroleum Taxes

Trailer Tags \$27-19-17

Dealer Tags \$27-19-309(7)

Registration \$27-19-43(3)(a) and (b)

Miscellaneous Taxes

Alcoholic Beverages Excise Tax §27-71-7 Sales Tax §27-65-13 Alcoholic Beverages Permit Fees \$27-7-5 Use Tax §27-67-5 Alcoholic Beverages Mark-up \$27-7-11 Amusement or Admissions Tax \$27-65-22 Native Wine §67-5-13 Contractor's Tax §21-65-21 Beer and Light Wine \$27-71-307 Casual Auto Sales \$27-65-201 Beer Permits **§27-71-303** City Utility Tax §21-33-201 Tobacco, Cigarettes §27-69-13(a) Motor Vehicle Rental Tax \$27-65-231 Other Tobacco Products §27-69-13(b) Occupancy Tax, various Non-Settling Tobacco Manufacturers §27-70-5 Tourism and Economic Development Taxes (78 Levies) Insurance Premium §27-15-103 Waste Tire Disposal Fee \$17-17-423(1) State Fire Academy Tax §45-11-5(1) Income Tax §27-7-5 County and Municipal Volunteer Fire Department S Corporations §27-8-7 Tax §45-11-5(3) Franchise \$27-13-5, \$27-13-7 Fireman and Police Tax §21-29-229 Withholding §27-7-305 Gaming §75-76-183 Estimate Payments §27-7-319 License Fee (Gaming Manufacturer, Seller or Distributor) \$75-76-79 Withholding Gaming Winnings \$27-7-901, \$27-7-903 License Fee Based on Number of Games §75-76-191 Estate Tax §27-9-5 Gross Revenue Fee \$75-76-177 Gasoline §27-55-11 Municipal/County Fee \$75-76-195 Aviation Fuel §27-55-11 City/County Gross Revenue Tax (14 local levies) Un-dyed Diesel \$27-55-519, \$27-55-521 Gas Severance §27-25-703 Dyed Diesel §27-55-519 Oil Severance §27-25-503 Aircraft Fuel §27-55-519 Timber Severance §27-25-1 Compressed Gas/Motor Fuel \$27-59-11 E- 911 §19-5-357 Compressed Natural Gas / Motor Fuel \$27-59-11 Prepaid Wireless Charge §19-5-343 Lubricating Oil §27-57-11 Hazardous Waste §17-17-53 Environmental Protection Fee \$49-17-407(2) Installment Loan (Finance Privilege) §27-21-3 Propane Education §75-57-119 Non hazardous Waste §17-17-219 Compressed Gas §27-59-307 Municipal Gas Utility §77-11-201 Compressed Gas §27-59-49 Railroad Regulatory §77-9-493 Locomotive Fuel \$27-59-307, \$27-59-321 Statewide Privilege Tax Telephones §27-15-153 Sea Wall §65-33-47 Statewide Privilege Tax Railroad \$27-15-157 Compressed Gas §27-59-11(3), §27-59-11(4) Statewide Privilege Tax Pipeline \$27-15-165 International Fuel Tax Agreement (IFTA) §27-61-20 Statewide Privilege Tax Electrical Company \$27-15-155 Titles Motor Vehicles and Manufactured Homes \$63-21-3 Utility Regulatory Tax §77-3-87 International Registration Plan (IRP) \$27-19-143 Road and Bridge Privilege Tax \$27-19-1 Homestead Exemption §27-33-1 Industrial Exemptions §27-31-101 Private carrier of passengers §27-19-5 §27-19-5 Nuclear in lieu Tax \$27-35-309 Church or School Bus \$27-19-9

Rail Car in Lieu §27-35-515

TVA in lieu \$27-37-303

Legislative Tag Credit §27-51-101

Mississippi Department of Revenue







To the Governor, Legislature, and People of Mississippi:

We are pleased to submit the Annual Report of the Mississippi Department of Revenue for the Fiscal Year ending June 30, 2014. This report contains information about the Department of Revenue, its mission, functions, and statistical information highlighting our activities and performance for the year.

The dedicated employees of this agency and executive staff remain focused on our mission to collect revenue and to fairly administer the revenue, local option, property tax, and motor vehicle laws of this state. The agency's strategic plan is utilized as a roadmap to chart our course over the next several years. We are continually identifying and implementing best practices to improve our internal controls and technology platforms to provide long-term benefits for Mississippi and its citizens.

Accomplishments for FY 2014 include:

- DOR collected \$7.6 billion in State, Local, and Special Fund Revenue, a 4.9% increase over the prior year. DOR collected 97% of the State's General Fund and transferred revenues to over 300 Treasury Funds.
- The agency successfully implemented the 3rd phase of its integrated tax system (MARS) with roll-out of Sales, Use and other transaction taxes. Simultaneously, DOR successfully completed migration to GenTax Version 9 which provides a more robust and enhanced system. A component of the 5-year implementation of the system provides free online reporting and payment for over 40 tax types, and allows taxpayers online access to their tax filing information and online registration. Information for more than 2 million taxpayers is managed in this system.
- A strategy to improve voluntary compliance includes developing and maintaining a strong enforcement program which is proven to promote correct and timely reporting and payment of taxes. One enforcement measure is to monitor tax compliance through the examination of returns. Out-of-State Audit completed 588 audits with discovery of \$29.7 million in non-reported income. Business Tax Audit completed 3,943 audits with discovery of \$144.5 million in non-reported income. Auditors generated \$24 for each \$1 in cost.
- Fewer accounts passing to the collection cycle status of "finally determined tax liability" indicates improved voluntary compliance. During the past year, significant focus was placed on reducing the debt moving to the status of Finally Determined Tax Liabilities. Year-end results show an overall decrease in this status of \$110 million, new cases decreased by 20.75%, and the amount of debt for those cases decreased by 3.58%. Revenue Officers collected \$27 for each \$1 in costs.
- ABC completed the first phase of the 1½ mile conveyor system improvements project. This increased efficiency by raising the number of cases prepared for shipping from 2,200 to 3,200 per hour allowing ABC to ship more products each day. ABC shipped 2,934,160 cases of alcohol during FY14. The net profit from operations increased to \$56.5 million. All together, the transfer to the General Fund from profit and taxes was \$102.7 million.

Other accomplishments and performance indicators are provided throughout this report.

We hope that the Annual Report provides you with helpful information and that you will see how the Department of Revenue performs our statutory responsibilities for the citizens and taxpayers of the State of Mississippi.

> J. Ed Morgan Commissioner of Revenue



[&]quot;...Each and every...commission and department of government...shall prepare, on or before December 31 of each year, a detailed report covering the annual period ending the preceding June 30. ..." MCA §27-101-1

Catherine Pridgen, Employee of the Year

Catherine Pridgen is a stellar employee who brings to her job a high level of energy, professionalism, and commitment. During the past two years, DOR has created and continues to develop a Call Center to assist taxpayers who have questions concerning

correspondence they received from the agency, filing questions, and other questions related to their filing responsibilities. This unit is also responsible for registration of new accounts and updating demographics for established accounts.

Catherine, as the most experienced member of this unit, has been instrumental in developing and guiding the training of the new Call Center Staff. She has developed training and guidelines for new employees and is always on hand to answer a question or provide advice to her co-workers. As the unit continues to grow, Catherine has taken the lead in training all new employees.

Catherine's positive attitude and cheerful personality helps callers feel at ease and instills confidence in them that their issue will be handled quickly and professionally. Her willing spirit and dedication is an example to all of us.



Pictured: Jan Craig, Associate Commissioner, Income and Property Tax; Catherine Pridgen, Employee of the Year; and Ed Morgan, Commissioner of Revenue

DOR Employees of the Month



Pictured back row, left to right: Ellen Thompson, Revenue Analyst, Greenwood District; Tammy Goldman, Revenue Analyst, Registration; Ed Morgan, Commissioner of Revenue; Craig Bland, Senior Programmer Analyst, Information Technology; and Catherine Pridgen, Revenue Analyst, Call Center

Pictured front row, left to right: George Knight, Senior Support Technician, Mail Services; Betornia Vaughn, Data Entry Operator, Processing; Daniel Garrett, Business Systems Analyst, Systems Delivery; Christine Woodberry, Auditor, MARS Project; and Terrie Knight, Branch Director, Petroleum

Not pictured: Chris Jarrell, Auditor, Gulf Coast District; Tammy Judon, Programmer Analyst, Electronic Interfaces; Jeremy Lonie, Revenue Analyst, Lien Administration; Michael Jones, Revenue Officer, Meridian District; and Stacie Roy, Auditor, Meridian District

DOR Employees Honored for Years of Service

Thirty Years

Back Row: Rusty Hanna, ABC Enforcement Deputy Chief; Commissioner Morgan; Walt Ingram, Criminal Investigations, Gulf Coast

Front Row: Sylvia Coley, Branch Director, Data Entry; Terrie Knight, Branch Director, Petroleum; Beverly Ellis, Data Entry Operator

Not pictured: Charlye Lott



Twenty-Five Years

Back Row: Charles Luckett, Tax Enforcement Manager, Jackson; Carlton McGrone, Director, Print Shop; Commissioner Morgan; Joey Miles, ABC Enforcement Agent-in-Charge, Hattiesburg; Doug Holder, Tax Enforcement, Meridian

Front Row: Sally Ross Davis, Audit, Greenwood; Patti Curtis, Data Entry Operator; Linda Pickering, Branch Director, Data Perfection; Clara Bradford, Income Tax

Not pictured: Micelle Foil, Ricky Johnson, Arthur Manning and Kathy Oliver



Twenty Years

Back Row: Carl Perry, Senior Systems Administrator; Joe Williams, Systems Operator; Commissioner Morgan; Lynn Everett, Property Officer; Curtis Covington, Audit Manager, Jackson

Front Row: Delores Drane, Registration; Kimberly Robinson, Income; Debbie Jackson, Revenue Analyst, Sales Tax; Sarah Gary, Income Tax

Not pictured: David Garrett, Tyrone Harris and Wyatt Sanford



Fifteen Years

Back Row: Dan Garrett, Business Systems Analyst; Robert Livingston, Quality Management Director; Roger Ross, Income Tax; Commissioner Morgan; Adrian Johnson, Branch Director, Processing; Joe Taylor, IFTA/IRP Audit, Tupelo; Michael McBrayer, Tax Enforcement Manager, Tupelo

Front Row: Samantha Rockingham, Income Tax; Cassandra Steverson, Income Tax; Carrie Kendrick, Corporate Income; Shellie Willis, Data Entry; Cheryl Brock, Tax Enforcement; LaDonna Sewell, Revenue Analyst, Petroleum



Not pictured: Jason Adams, Willie Ruth Cager and Greg Roberts

Department of Revenue

Mission, Vision, Philosophy, and Goals

The Department of Revenue is guided by our vision, philosophy and goals. Our objective is to ensure that revenue is available to fund government programs. The Department's statutory responsibilities include the following requirements:

> Administer the Revenue Laws Administer the State's Motor Vehicle Registration and Title Laws Ensure Equalization of Property Values Administer Local Option Alcoholic Beverage Laws

The Mission of the Department of Revenue is to be the mechanism for the citizens of the State of Mississippi to fund their public services through the accurate collection of revenue, the efficient administration of revenue and licensing systems, and the fair and equitable enforcement of all Mississippi tax laws, rules and regulations.

The Mississippi Department of Revenue works to have each employee committed to accomplish the Mission with integrity; to instill public confidence in government; to continuously improve our performance; and to provide a positive and professional workplace for our taxpayers (customers) and each other.

The Department of Revenue is accountable to all in the collection of revenue according to the provisions of Mississippi law. We will not assess or collect any tax or fee that is not lawfully due. We strive to work with our taxpayers (customers) to achieve the highest level of voluntary compliance.

The Department of Revenue has four basic goals that connect our Mission to our Vision.

- Improve voluntary compliance with all Mississippi tax laws, rules and regulations.
- Make the DOR the most innovative, efficient agency in the state.
- Hire and sustain a skilled, professional, and motivated work force.
- Provide the highest level of quality service to the citizens of Mississippi.

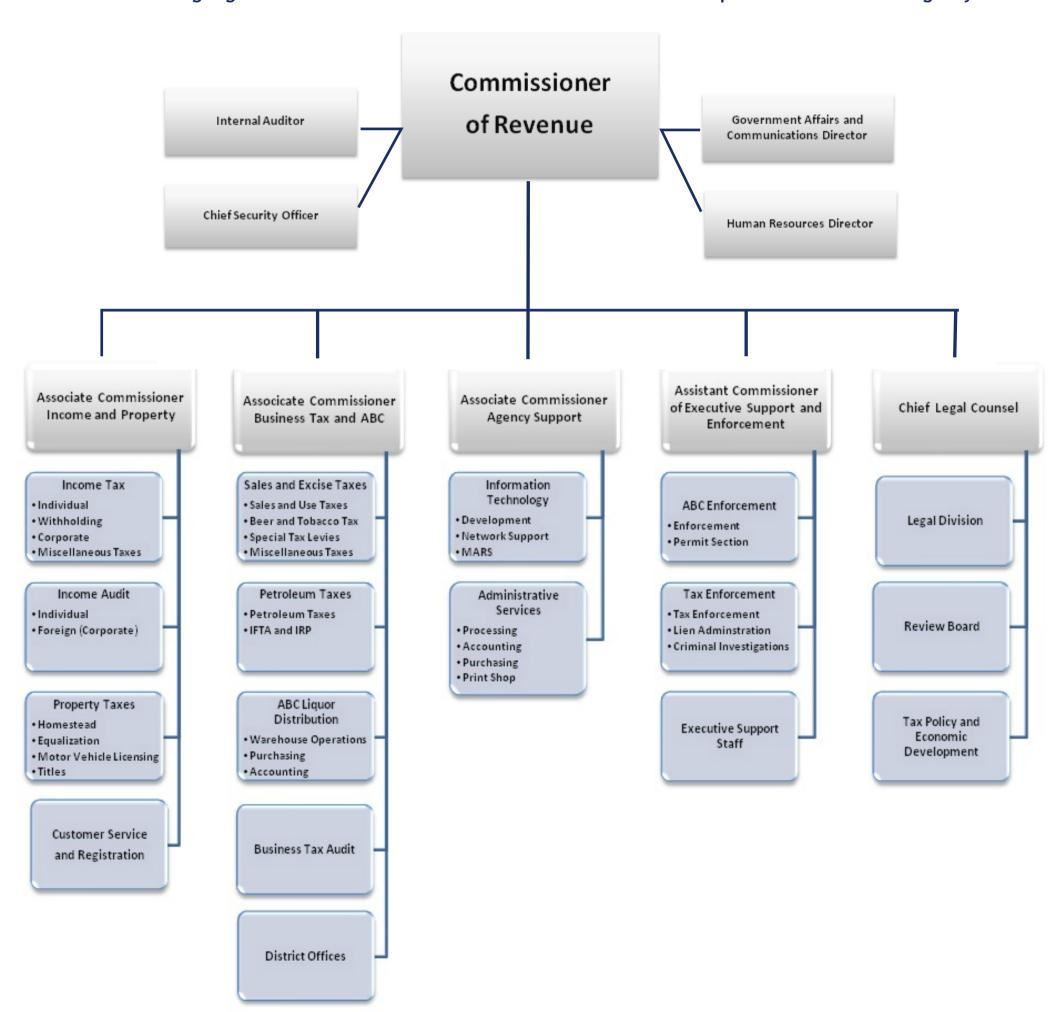
[&]quot;There is hereby created a Department of Revenue the head of which shall be the Commissioner of Revenue" MCA § 27-3-1

Agency Organization

The Commissioner of Revenue is the Executive Director of the Department. He is appointed by the Governor and confirmed by the Senate to serve a term of six years. Assisting the Commissioner include the Associate Commissioner of Income and Property Tax, Associate Commissioner of Business Taxes and ABC, Associate Commissioner of Agency Support, Assistant Commissioner for Executive Support and Enforcement, Chief Legal Counsel, Government Affairs and Communications Director, Chief Security Officer, Human Resources Director and the Internal Auditor.

The DOR accomplishes its mission through various programs focused on implementing tax laws, processing tax revenue and providing services to state government and the general public. The agency is an interconnected organization dedicated to continuous improvement.

The following organization chart identifies the functional areas that complete the work of the agency:



Executive Staff



Jan Craig, CPA, serves as the Associate Commissioner for Income and Property Tax and is responsible for direction of the Office of Income Tax, the Office of Property Tax and Customer Service and Registration.

Office of Income Tax administers Individual Income, Withholding and Corporate and Franchise Taxes. The Office provides taxpayer service through performing error resolution and technical assistance. They are responsible for managing taxpayer accounts, developing forms and filing guidelines, and issuing tax refunds.

Income Tax Audit is comprised of both Field Audit and Office Audit personnel. Field audit is performed outside Mississippi for Corporate and Franchise Taxes. Office audit includes examination and verification of Individual Income tax returns.

Property Tax ensures the fair and uniform property values for Mississippians. Property Tax Division is responsible for measuring county assessor performance for compliance and providing technical training. They administer the reimbursement to the counties for Homestead Exemption.

Motor Vehicle Licensing and Title Bureaus provide services used by nearly every citizen of the State. They are responsible for maintaining motor vehicle registration information, administering the motor vehicle network, and issuing Titles.

Customer Service and Registration is responsible for providing customer assistance through the agency's Taxpayer Access Point (TAP) and responding to phone calls and written correspondence. Duties include answering general questions, assisting with registration and licensing of new businesses, and providing assistance with online services.



Terry Smith serves as the Assistant Commissioner for Executive Support and Enforcement. She is responsible for direction of the Office of Tax Enforcement, Alcoholic Beverage Control Enforcement, and assisting the Commissioner with administrative duties of the Department.

Office of Tax Enforcement includes field personnel responsible for the collection of delinquent tax liabilities. The Lien Administration Section provides support functions including issuance of garnishments, levies and recording Liens. The Criminal Investigations Section investigates tax evasion, improper or fraudulent tax activity, and related issues. Investigators prepare cases for criminal prosecution by the District Attorneys.

ABC Enforcement is responsible for the enforcement of the Local Option and Prohibition Laws. This includes licensing and regulatory responsibilities for entities that produce, import, distribute or sell alcoholic beverages in this state. Activities include receiving and investigating applications, renewals, transfers, registrations and monitoring existing permit holders for compliance.



Ashley May, Esq., serves as the Chief Legal Counsel for the Department. The Legal Division, Review Board, and Office of Tax Policy and Economic Development are under her direction.

Tax Policy and Economic Development develops administrative tax policy and rules for the DOR. The section is responsible for monitoring response of letter rulings and declaratory opinions. This unit is also responsible for oversight of tax incentive programs.

Review Board provides the first level of administrative review for taxpayer appeals on matters administered by the DOR. Its purpose is to resolve disputed tax matters in an informal and consistent manner by conducting hearings with taxpayers.

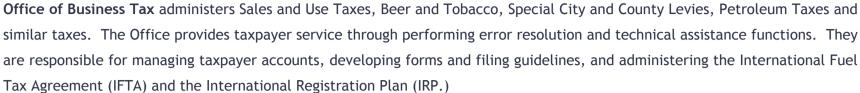
Legal Division provides legal guidance, support and representation to the Department of Revenue and Commissioner. They represent the agency in administrative hearings and court proceedings. **Bankruptcy Section** is responsible for the administration of bankruptcy cases, claims, and payments for the Mississippi Department of Revenue.



Lamar Wilson serves as Director of Human Resources. This office is the source of services and information for applicants and employees concerning employment with the Department. Duties include maintaining employee records, providing employee training and development, workforce planning, performance appraisal systems, employee health and wellness, fringe benefit administration, and the implementation of various human resource functions such as unemployment compensation reporting and worker's compensation reporting.

Executive Staff

Meg Bartlett serves as the Associate Commissioner for Business Taxes and ABC. She is responsible for direction of the Office of Business Taxes, Business and Transaction Tax Audit, Office of Alcoholic Beverage Control, and for oversight of the district offices located across the state.

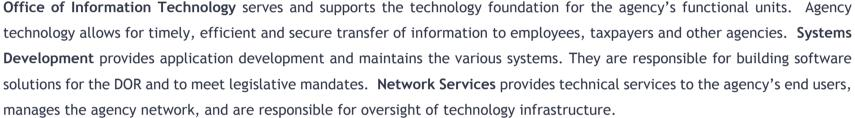




Business and Transaction Tax Audit is performed by field personnel located in District Offices across the state. District auditors perform most of their work inside Mississippi, but also examine business taxes for taxpayers whose records are located outside the state.

Alcoholic Beverage Control is responsible for the ensuring an orderly system for the convenient distribution of alcoholic beverages through the state controlled system. ABC includes warehouse shipping and receiving, accounts receivable and payable, inventory management, liquor order processing, and customer service.

Jennifer Wentworth serves as the Associate Commissioner for Agency Support. She is responsible for direction of the Office of Information Technology and the Office of Administrative Services.





Office of Administrative Services provides support to the agency through return and payment processing, financial reporting and related support services for the agency. Accounting manages the agency budget, provides efficient and accurate distribution of tax funds, and provides financial reporting of tax collections and disbursements. Purchasing is responsible for procuring goods and services required by the DOR and coordinates building facility maintenance and security. Print Shop is responsible for records management, mail services, and printing agency forms and publications. Processing is responsible for opening, batching, scanning, imaging and processing tax returns and payments. They ensure a daily tax deposit of the funds received that day.

Kathy Waterbury serves as the Government Affairs and Communications Director. She coordinates the response of constituent issues for legislative and other government offices. She is the agency contact for the news media, participates in the development of external reporting for the Department such as budget requests, strategic planning, risk assessment, and similar reports. Additionally, she represents the Department at the State Capitol during the legislative session and legislative hearings, tracks pending legislation, and advises Executive Staff concerning legislative issues affecting the Department.



Jeff Bynum serves as Chief Security Officer. He is responsible for direction of the agency's security program and planning, and for implementing and monitoring information security systems policies and procedures. He advises the Commissioner and executive staff regarding data security integrity and privacy. He coordinates response to internal and external threats, manages compliance with federal and state regulations, and works to implement best practices in agency security procedures.



Charles Fairchild, performs internal audit functions by making financial and operational audits of DOR offices. He performs other investigations and reviews as needed, including evaluating and providing reasonable assurance that DOR systems are functioning as expected and enable the agency's objectives and goals to be met. He provides recommendations for improving the Department's operations with regard to developing more effective outcomes.



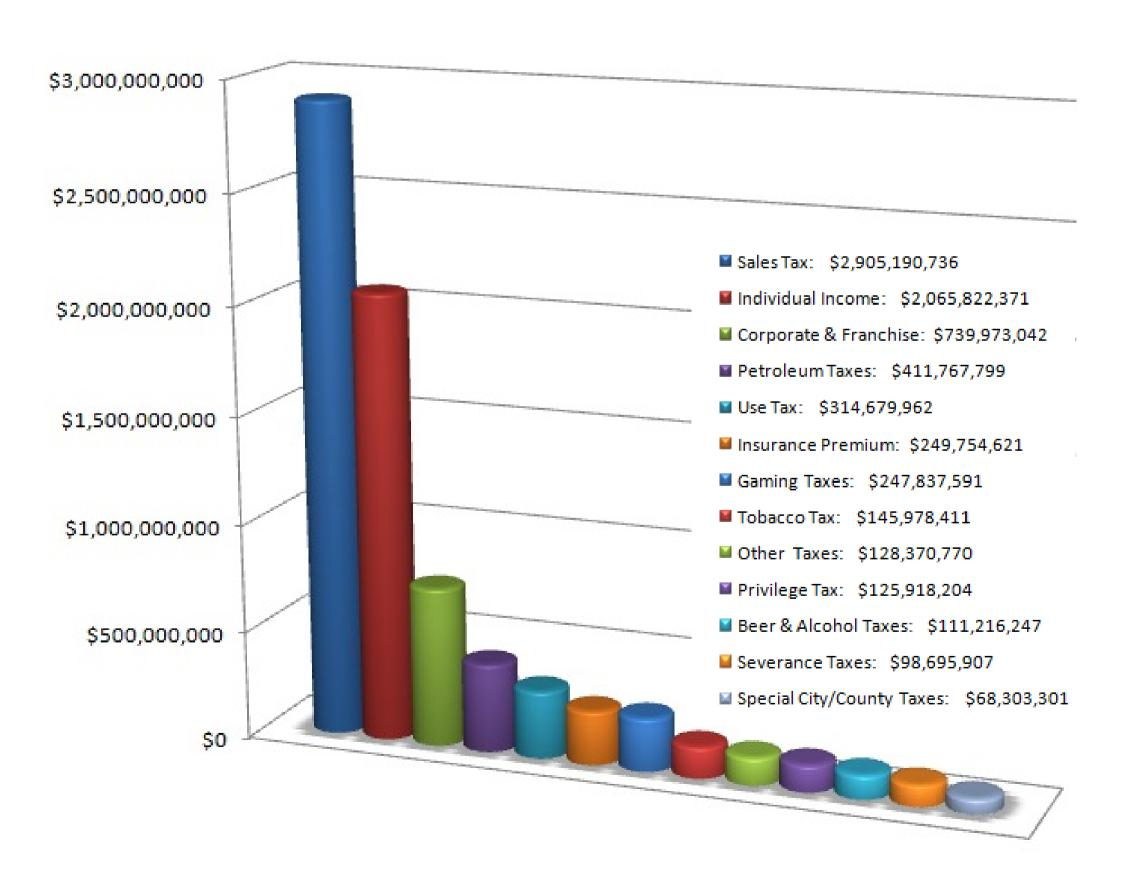
Agency Purpose

The Mississippi Department of Revenue is responsible for the majority of revenue generation and collection activities for the State, including taxation, licensing, registration, and the wholesale distribution of alcoholic beverages and enforcement of these activities. During Fiscal Year 2014, DOR collected and accounted for \$7.6 billion in total tax revenue derived from over 40 taxes from which collections were transferred to over 300 Treasury Funds.

Tax revenues collected by the Department of Revenue provide support for state operations by funding programs and services that benefit all citizens of Mississippi. Taxes collected go to education, transportation, public safety, health, management of Mississippi's natural resources, and other public services.

\$7,613,568,962

Fiscal Year 2014
Total Receipts and Disbursements
General and Special Funds



Core Functions of the DOR

The following information provides an overview of the core functions that comprise the duties and responsibilities of the Department of Revenue as authorized by the laws of this state. The agency's programs include the following core functions:

- Manage receipt and disbursement of tax revenues;
- Manage and maintain taxpayer accounts;
- Provide quality customer service and assistance;
- Enforce compliance of those who refuse to voluntarily submit tax returns or pay taxes due;
- Monitor tax compliance through examination of returns;
- Protect the public health and safety in the consumption of alcoholic beverages;
- Distribute alcoholic beverages through the state controlled system;
- Ensure equalization of property values throughout the state;
- Create and maintain motor vehicle registration and title information;
- Support agency activities through administrative functions, including executive leadership, technology management, facilities management, human resources, and accounting.



Taxpayer Account administrative duties are defined by the taxes imposed by the State of Mississippi. There are over 40 state imposed taxes administered by the Department. Additionally, the DOR administers 78 Special Levies and another 14 Gaming Taxes imposed by the local governments. DOR provides assistance to the local governments in the collection of Ad Valorem Taxes, Homestead Exemption and collecting other special fund taxes, such as license plate fees.

Responsibilities include performing registration activities, licensing of businesses, responding to taxpayer inquiries, performing post audit of returns and preparing diversions, assessing additional taxes, issuing refunds, and all other requirements necessary to maintain taxpayer accounts.

Functional Areas performing these duties are comprised of several work units: Sales and Use, Income, Petroleum Taxes, Property Taxes, and ABC. Each group is responsible for of a number of different taxes which vary in purpose, application, and rule.

Number of Tax Accounts Managed by Tax Type

Income, Severance, Regulatory Taxes		Sales, Use, Other Tra	ansaction Taxes	Petroleum Taxes		
Corporate Income	35,790	911 Emergency	140	Compressed Gas	101	
Pass Through Entity	91,020	Beer Permit	5,870	Environmental Protection	389	
Fiduciary	16,850	Beer Excise	32	Gasoline	351	
Finance Privilege	314	City Utility	79	IFTA	2,890	
Gaming License	84	County Sales / Use	82	IRP	5,990	
Gaming	29	Motorcycle ATV	291	Lubricating Oil	177	
Individual Income	2,380,000	Motor Vehicle Rental	137	NCL Gas Fuel User	100	
Insurance Premium	1,400	Occupancy	120	Seawall	86	
Withholding	70,314	Prepaid Wireless	655	Special Fuel	412	
Gas Severance	102	Sales	69,180	Total Accounts	10,496	
Municipal Gas	33	Tire Disposal	292		,	
Oil Severance	97	Tobacco Permit	4,490			
Public Utility	461	Tobacco Excise	274			
Railroad Regulatory	6	Use	17,120	Alcoholic Poverages		
Statewide Privilege	162	Waste Disposal	125	Alcoholic Beverages		
Timber Severance	95	Total Accounts	98,887	Excise & Alcohol Abuse Tax	1,927	
Total Accounts	2,596,757					

Manage receipt and disbursement of tax revenues

The objective is to ensure that revenue is available to fund government programs.

General Fund Collections 1 and 5 year Growth Comparisons

	General Fund Fiscal Year 2014	FY 2013	1-year Increase	Amount of Increase	FY 2012	FY 2011	FY 2010	5-year Increase	Amount of Increase
Sales	\$1,955,112,615	\$1,911,111,884	2.30%	\$44,000,731	\$1,854,730,386	\$1,790,783,988	\$1,781,276,812	9.76%	\$173,835,803
Individual	\$1,666,791,328	\$1,650,091,463	1.01%	\$16,699,865	\$1,489,167,466	\$1,382,736,224	\$1,339,889,032	24.40%	\$326,902,296
Corporate	\$677,045,552	\$524,077,200	29.19%	\$152,968,352	\$505,305,792	\$447,978,594	\$402,751,335	68.11%	\$274,294,217
Use	\$246,321,513	\$233,461,599	5.51%	\$12,859,914	\$215,878,937	\$209,672,354	\$202,173,625	21.84%	\$44,147,888
Gaming	\$127,776,693	\$139,630,194	-8.49%	-\$11,853,501	\$152,077,204	\$146,975,811	\$155,123,038	-17.63%	-\$27,346,345
Insurance	\$229,054,109	\$177,984,141	28.69%	\$51,069,968	\$171,717,723	\$156,041,101	\$135,785,600	68.69%	\$93,268,509
Tobacco	\$145,978,411	\$150,583,793	-3.06%	-\$4,605,382	\$157,357,889	\$157,616,708	\$156,666,355	-6.82%	-\$10,687,944
ABC	\$71,524,940	\$70,016,795	2.15%	\$1,508,145	\$66,668,806	\$63,233,797	\$64,240,001	11.34%	\$7,284,939
Beer	\$30,202,280	\$30,433,462	-0.76%	-\$231,182	\$30,621,470	\$30,749,767	\$29,941,319	0.87%	\$260,961
Oil	\$72,104,299	\$77,201,648	-6.60%	-\$5,097,349	\$80,262,017	\$67,418,743	\$51,883,604	38.97%	\$20,220,695
Gas	\$4,550,109	\$5,594,409	-18.67%	-\$1,044,300	\$9,651,420	\$13,336,941	\$13,969,445	-67.43%	-\$9,419,336
Other	\$23,869,957	\$35,021,672	-31.84%	-\$11,151,715	\$35,172,328	\$33,949,644	\$37,259,853	-35.94%	-\$13,389,896
Total	\$5,250,331,806	\$5,005,208,260	4.90%	\$245,123,546	\$4,768,611,438	\$4,500,493,672	\$4,370,960,019	16.75%	\$879,371,787

Strategy: Deposit revenue as quickly as possible

- \$5.6 billion (74% of total collections) was collected electronically during FY 2014;
- DOR deposits paper checks electronically using Check-21 in order to eliminate the manual deposit
 of checks and to get revenue into interest bearing accounts more quickly;
- 1,007,331 payments were submitted online through TAP (Taxpayer Access Portal).

Strategy: Make information available more rapidly

- Free online filing and payment is available for 46 tax types;
- 1,355,121 returns were submitted through TAP, an increase of 73.3% over prior year;
- 206,835 active tax accounts are utilizing TAP, up 149% over the prior year;
- 48,258 taxpayers elected to go paperless, up 5000%;
- 310,996 online registration activities were performed by taxpayers, such as opening or closing accounts and updating demographics;
- 6,797 online application for permits (including MPC and Direct Pay) were made online.



10,276,492 paper tax documents were scanned into agency systems during FY 2014

Deposit revenues in a timely manner to maximize interest earnings

Distribute revenues timely and accurately to provide a funding source for other services

Make information available more rapidly and securely through imaging and scanning technology

Enhance the security for electronic data and remittance submissions

Provide customer service and assistance

The Department of Revenue's customer base is one of the largest of Mississippi's governmental agencies with 2 million taxpayers. All persons with tax responsibilities to our state are customers whether located within our borders or across the nation.



Strategy: Maintain a Call Center

Providing quality assistance to Mississippi's taxpayers includes maintaining a Call Center with employees who have a broad and knowledgeable understanding of the entire DOR and its activities. This is so that questions may be answered accurately and completely, and to avoid transferring calls to other divisions.

During Fiscal Year 2014 taxpayer assistance representatives handled:

- 1,512,209 total inbound calls to a queue with 614,592 answered (41%)
- 86,079 taxpayer correspondence cases completed

Strategy: Contact taxpayers as quickly as possible once new debt is created.

DOR has begun sending taxpayers who fail to file a return, and who elect to receive email, a courtesy email 15 days after the due date of the return. This serves as a reminder to file and may help reduce penalty and interest charges. During the past year, 77,033 emails yielded response and payments of \$51,221,397.22.

Strategy: Expand and enhance filing and payment options

- TAP (taxpayer access portal) provides free online filing for 46 taxes. Taxpayers taking advantage of TAP increased to 122,122 taxpayers;
- DOR established a new, online option for taxpayer to create a payment plan with terms for up to 24 months for any tax;
- Additionally, taxpayers set up 1,923 Individual Income payment plans when they electronically filed their tax returns, up from 287 plans in the prior year;
- Taxpayers set up another 1,164 Individual Income payment plans with their paper-filed returns, which is up from 957 plans in the prior year.

In addition to the online option, DOR established over 2,000 other payment plans for taxpayers.



Provide assistance and information to the public that is helpful and responsive

Develop effective policies to help taxpayers meet their responsibilities

Provide and encourage taxpayers to utilize web-based information and tools

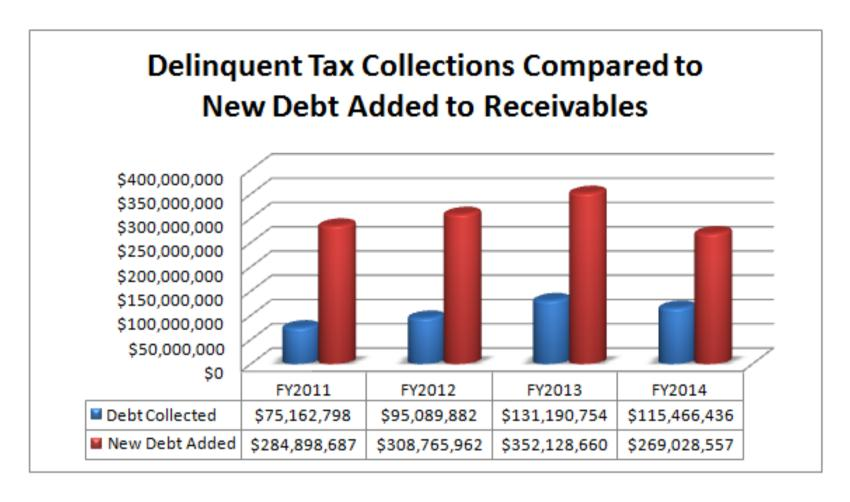
Reduce time for processing refunds

Maintain sufficient staffing of individuals who have a positive customer service ethic and awareness of the goals and principles of the DOR

Increasing online services improves efficiency, accuracy, internal controls and taxpayer satisfaction.

Enforce compliance of those who refuse to voluntarily file and/or to remit taxes due

Our objective is to reduce tax receivables and to reduce the number of new delinquent accounts.



A step in the right direction: We are seeing a slow-down in the growth of new debt as both the number of billing items and the amount of new debt added have decreased.

Reduce tax receivables

Collect delinquent taxes

Identify and register nonpermitted businesses

Send monthly billing statements that are clear, informative and accurate to facilitate prompt payment

Promote a more fair tax system by providing a level playing field for compliant taxpayers


Strategy: Collect delinquent tax debt to reduce tax accounts receivables

Total Debt Collected: \$115,466,436

Bill Items Resolved: 72,069

- Finally Determined Tax Liabilities decreased \$110 million;
- New enforcement cases decreased 20.75%;
- The amount of debt for new cases decreased 3.58%.

A debt moves to finally determined tax liability status when all appeals or the time to appeal the assessment have expired.

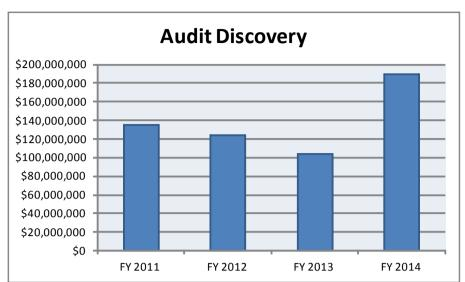


Revenue Officers collect \$27 for every \$1 of Cost

Compliance activities promote fairness and consistent treatment in the application of tax law. It helps ensure that no business gains an unfair competitive advantage over others by failing to comply with the tax laws.

Our objective is to promote voluntary compliance by auditing, discovering non-compliance, and educating taxpayers.





Strategy:

Perform audits and examinations of returns to improve voluntary compliance

Increase discovery and recovery of non-reported income

Review and validate information on filed returns

Recover revenues through detection and reduction of fraudulent returns

Audit Discovery by Tax Type

Corporate and Franchise Tax	\$28,766,552
Prepaid Wireless E-911 Fee	\$73,046
Environmental Protection Fee	\$330
Finance Company Tax	\$219,045
Gasoline	\$1,108
IFTA	\$17,423
Individual Income Tax	\$6,376,564
IRP	\$47,656
MVR	-\$1,426
Occupancy	\$2,385
Pass-Through Entity	\$477,106
Prepaid Wirless E911	\$52,901
Sales Tax	\$37,787,583
Special County	\$8,894,153
Special Fuel	\$365,894
Tobacco Excise Tax	\$21,727
Use Tax	\$105,334,695
Withholding Tax	\$1,383,273
Withholding Tax-Gaming	-\$9,494

^{*} Includes Foreign Audit and Business Tax Audit

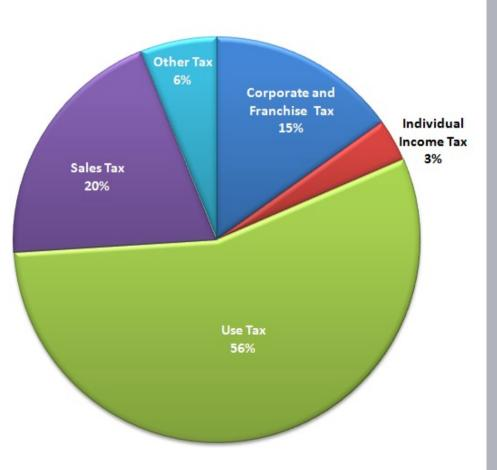
\$189,810,521

Total

Number of Audits Performed: 4,531

Audits Requiring Adjustments: 84%

Audit Discovery by Tax Type



Auditors Produce \$24 for every \$1 of Cost

Enforce Local Option and Prohibition Laws

The purpose of this program is to provide the state with an effective regulatory system for alcohol.



Strategy: Reduce access and possession of alcohol and beer by minors

ABC Enforcement continues its goal to reduce underage drinking and access to alcohol and beer in Mississippi. One strategy is working special operations in college towns and events around the state. During the last Fiscal Year:

- 712 underage persons cited for possession of alcohol, a 19.8% increase compared with prior year;
- 190 minors cited for possession of fake identification, a 14.4% decrease;
- 37 adults charged with buying for or furnishing alcohol to minors, a 15.6% increase;
- 10 adults were cited for allowing underage persons to consume alcohol on their property in violation of the Social Host Law, a 250% increase.

Strategy: Perform applicant background investigations, issue permits, and monitor compliance

ABC routinely makes site visits to permitted locations across the state. This visit is to ensure compliance as well as an opportunity to educate permit holders concerning the alcohol laws. ABC Agents performed:

- 212 new permit application investigations, a 23.9% increase over the prior year;
- 258 new manager investigations, a 21.3% decrease;
- 95 transfer permit investigations, a 15.9% decrease;
- 52 associated investigations, a 0.4% increase;
- 1,957 compliance inspections of licensee locations, a 58.4% increase.

Strategy: Reduce illegal sales, production, and moonshine trafficking

Moonshine is an issue of public safety due to the fact that it is manufactured in an unsanitary environment and the product has a very high alcohol content, sometimes as high as 190 proof. Most people do not realize the risk of alcohol poisoning if they consume almost pure grain alcohol.

- Agents served 121 search warrants with only 5 yielding negative results; a 57% increase over the prior year;
- 25 persons were arrested for possession and trafficking moonshine; a 39% increase;
- 11 Illegal distilleries were seized and destroyed;
- 33 persons were arrested for controlled substance violations with alcohol related investigations; a 100% increase.

Promote health, welfare and safety of the general public by approving suitable alcoholic beverage applicants and premises

Reduce beer and alcohol consumption by minors through an active enforcement system

Continuously monitor licensees to ensure compliance with state law

"...purpose and intent of this chapter is to vigorously enforce the prohibition laws throughout the state..." MCA § 67-1-3

Distribute Alcoholic Beverages through State Controlled System

ABC promotes the public interest through the responsible sale of alcoholic beverages.

The Alcoholic Beverage Control Division is the exclusive wholesaler of alcoholic beverages in this state. The objective for this work unit is to accurately and efficiently ship, receive, and maintain inventory control of the business that has sent \$2.4 billion to the state's coffers since Fiscal Year 1967.

Strategy: Provide quality administration of the liquor distribution process

- Gross sales for Fiscal Year 14 were \$292,878,741.
 Gross Sales have increased 7.9% over the past 2 years.
- The total warehouse costs, including renovation expenses, are 2% of total sales.
- ABC ships 3,200 cases per work hour.
- There was a 2.1% increase to the General Fund from operations over prior year.

\$ 56,593,732 Net Profit from Operations \$ 46,193,691 Excise and Sales Tax Collected \$ 102,787,423 Transfers to General Fund

• There was a 3% increase in total case sales.

2,934,160 cases sold, an increase of 56,279 cases 40% of total case sales are wine; 60% are spirits Spirits bring in 75% of dollar volume; wine 25%

99.9994% shipping accuracy attained

Ensure accurate timely distribution and delivery of liquor products to retail permittees

Modernize warehousing and distribution facilities to improve the efficiency of operations

Provide quality administration of the liquor distribution process.

Liquor Distribution returned \$9.57 in net profit for each \$1 of cost.

Adding excise and sales taxes collected with the sale of alcoholic beverages, \$1 cost returned \$17.39.



90% of all alcohol is sold by the 563 package stores in Mississippi

The top 180 package stores (32%) sell 73% of the total.

There are 1,240 On-Premises Permitted Businesses.

Create and Maintain Motor Vehicle Registration and Title Information



Strategy: Issue Titles for Vehicles and Manufactured Homes

- Increased number Titles issued by 8% (915,404) with 46,251 of those FastTrack Titles;
- Received an average of 10,000 Title applications daily;
- Averaged 3-4 weeks to process a Title, an improvement from prior year's 5-6 week average;
- Received 150,625 calls through the queue and answered 85% of those calls, a 2% decrease compared to prior year;
- Assisted 16,462 walk-in customers at the Customer Service Window, a 4% increase.

Deliver secure and valid licenses plates to counties

Issue tags for interstate trucking

Authenticate and validate title applications and create a record to properly identify the owner

Perfect security interests on vehicle records when proper documentation is supplied

Maintain registration network with records accessible by law enforcement and counties

Provide assistance to law enforcement in the investigation of motor vehicles

Identify and integrate best practices to mitigate fraud and protect personal information

Strategy: Deliver and/or Issue License Plates

- Maintained registration information for 2.9 million active license plates and decals;
- Issued license plates and decals to the 82 county offices;
- Issued 115,738 tags for big trucks and government vehicles;
- Issued 29,682 seven-day Temporary Licenses and 2,637 three-day In-Transit Licenses;
- Issued 4,029 Motor Vehicle Dealer Licenses and 7,385 Motor Vehicle Dealer tags.
- Audited 9,035 County reports to ensure proper accounting;
- Prepared and manually entered data for Legislative Tag Credit provided to taxpayers and transfered the reimbursement to the Tax Collector's offices;
- Printed annual renewal notices for 2.9
 million passenger license plates for the benefit of the counties and taxpayers
- Performed accounting of privilege tax revenues and made transfers to counties, state agenices, special organizations and general fund.



We serve the public by ensuring the integrity and security of vehicle information.

Ensure equitable and uniform assessments of real and tangible personal property throughout the state

The Mississippi Constitution requires that taxation of property is uniform and equal throughout Mississippi. Property Tax is collected by the County Tax Assessors and Collectors on behalf of county and city governments and the local school boards.

Strategy: Provide training, guidance, and technical assistance to county tax assessors including a certification program.

- Provided training for 17 students in DOR Certified Appraiser School
- Provided annual re-certification classes for 500+ existing certified appraisers
- Performed testing and other services for those holding designations above Certified Appraiser



Strategy: Perform timely and accurate distribution of county reimbursement funds

• Allocated and reimbursed \$81.1 million to counties, cities and school districts for Homestead Exemption.

Strategy: Aid and assist local governments

- Assessed collected and distributed \$52.5 million in lieu taxes (rail car, TVA, and nuclear) for local governments and school boards
- Performed property tax assessment function for railroads and other public service corporations providing \$2.75 billion in assessed value to local governments and taxed at the local level

Strategy: Perform audits in each county including at least 3 Personal Property audits, 3 Real Property audits and 3 Mapping and Industrial audits.

• DOR discovered over \$41 million of true value assessment errors in real and personal property and mapping.

Property Tax Performance Indicators

Types of	True Value					Assessed Value						
Property		Over		Under	er Total		Over		Under		Total	
Personal Property	\$	5,825,186.00	\$	7,595,962.00	\$	13,421,148.00	\$	1,045,887.00	\$	1,499,571.00	\$	2,545,458.00
Real Property	\$	1,736,737.00	\$	4,207,551.90	\$	5,944,288.90	\$	204,914.50	\$	530,265.73	\$	735,180.23
Mapping	\$	8,106,028.00	\$	5,815,825.00	\$	13,921,853.00	\$	1,215,904.20	\$	872,373.75	\$	2,088,277.95
Industrial	\$	1,713,395.00	\$	6,201,452.00	\$	7,914,847.00	\$	257,009.25	\$	930,217.80	\$	1,187,227.05
Total	\$	17,381,346.00	\$	23,820,790.90	\$	41,202,136.90	\$	2,723,714.95	\$	3,832,428.28	\$	6,556,143.23

Our objective is to facilitate efficient administration Mississippi's property tax laws.

Develop personal property assessment manuals for use by assessors to promote uniformity

Calculate and perform
Homestead
Reimbursement of funds
allocated by Legislature

Conduct ratio studies to determine whether assessments are within the acceptable variance

Develop curriculum and conduct property appraisal training

Develop assessment methods and procedures for assessing public utilities, railroads and pipelines



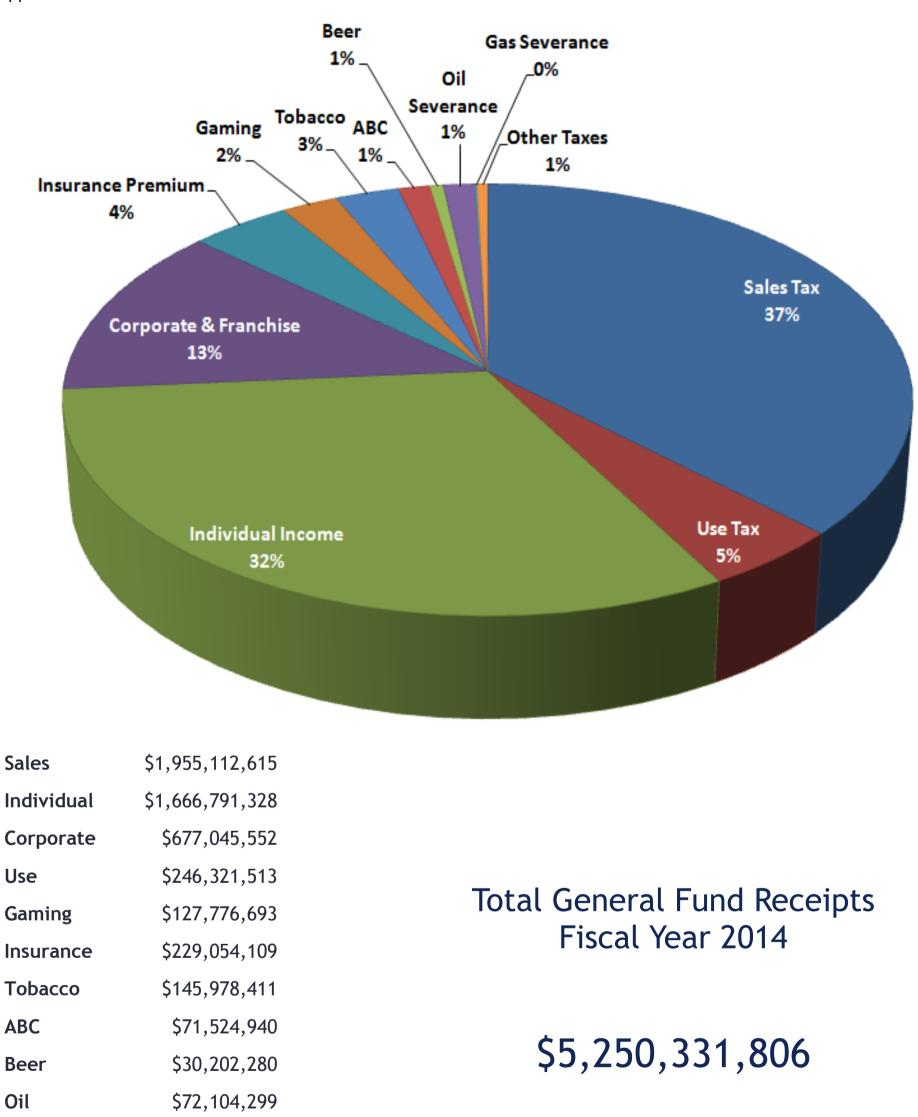
Receipts and Transfers Summary

General Fund Receipts page 25 Transfers & Disbursements by Tax page 26 Selected Special Fund Transfers page 29



General Fund Receipts

Tax revenues collected by the DOR provide support for state operations by funding programs and services that benefit all citizens of Mississippi. DOR collected 97% of the State's General Fund for Fiscal Year 2014.



Gas

Other

Total

\$4,550,109

\$23,869,957

\$5,250,331,806

[&]quot;All funds collected by the Commissioner of Revenue and by the Department of Revenue under the provisions of any law are designated as public funds of the State of Mississippi. All such funds shall be deposited in the State Treasury on the same day in which the funds are collected..." MCA § 27-3-57

Total Transfers and Distributions of Agency Collections

Тах Туре	Total Transfers	Transfer to General Fund	Transfers to Special Funds	Amounts to S	Special Funds
Sales Tax	\$2,905,190,736	\$1,955,112,615	\$950,078,120	\$407,815,310 \$276,440,265 \$173,093,465 \$42,000,000 \$19,999,992 \$3,000,000 \$9,365,088 \$4,009,347 \$458,255 \$341,454 \$804,253 \$8,141,645 \$1,292,968 \$1,516,079 \$1,800,000 \$950,078,120	Municipalities Education Enhancement MV Ad Valorem Reduction School Ad Valorem Public School Building State Aid Road Vehicle Rental Sales Tax Four Lane Construction MS Fair Commission MS Dept. of Agriculture Airport Parking Telecommunications Incentive Fund, MDA Incentive Fund, Tourism Job Training Grant, MDA Total Special Funds
Use Tax	\$314,679,962	\$246,321,513	\$68,359,449	\$34,321,896 \$4,000,000 <u>\$30,036,553</u> \$68,358,449	MV Ad Valorem Reduction School Ad Valorem Education Enhancement Total Special Funds
Individual Income	\$2,065,882,371	\$1,666,791,328	\$399,091,043	\$12,105,353 -\$756,505 \$890,128 \$2,575,821 \$383,802,788 \$473,459 \$399,091,043	Advantage Job Incentive Existing Industry Tax Rebate Production Company Rebate MMEIA Rebate Fund Refund Account Withheld Tax Collection Fee Total Special Funds
Corporate & Franchise	\$739,973,042	\$677,045,552	\$62,927,490	\$62,927,490	Refund Account
Insurance Premium	\$249,754,621	\$229,054,109	\$20,700,512	\$8,122,133 \$8,122,134 \$4,223,880 \$232,364 \$20,700,512	Municipalities Counties State Fire Academy City of Jackson Total Special Funds
Gaming Taxes	\$247,837,591	\$127,776,693	\$120,060,898	\$39,704,564 \$44,356,334 \$36,000,000 \$120,060,898	Counties Municipalities Highway Bond Sinking Fund Total Special Funds
Tobacco Tax	\$145,978,411	\$145,978,411	\$0	\$0	
Beer & Light Wine	\$30,202,280	\$30,202,280	\$0	\$0	
Alcoholic Beverages	\$81,013,967	\$71,524,940	\$9,489,027	\$320,535 \$2,472,890 \$6,695,602 \$9,489,027	Counties Municipalities Department of Mental Health Total Special Funds
Oil Severance	\$88,050,275	\$72,104,299	\$15,945,976	\$15,945,976	Counties
Sub-Totals this page	\$6,868,563,256	\$5,221,911,741	\$1,646,652,514		

Total Transfers and Distributions of Agency Collections

Тах Туре	Total Transfers	Transfer to General Fund	Transfers to Special Funds	Amounts to Spe	ecial Funds
Gas Severance	\$6,949,718	\$4,550,109	\$2,399,609	\$2,399,609	Counties
Timber Severance	\$3,695,914	\$2,959 4	\$3,692,954	\$741,151 \$2,951,803 \$3,692,954	Counties Timber Resources Total Special Funds
Statewide Privilege	\$709,834	\$709,834 4	\$0	\$0	
Finance Privilege	\$9,056,736	\$9,056,736	\$0	\$0	
Estate	\$4,463	\$4,463	\$0	\$0	
Casual Auto Sales	\$6,991,699	\$0	\$6,991,699	\$6,991,699	MV Ad Valorem Reduction
Titles	\$10,037,529	\$0	\$10,037,529	\$10,037,529	DOR Fee
Petroleum	\$411,767,799	\$708,300 4	\$411,059,499	\$285,247,107 \$52,623,704 \$41,037,651 \$3,008,387 \$5,697,689 \$1,656,365 \$1,581,287 \$191,781 \$123,182 \$9,126,353 \$3,050,000 \$319,124 \$1,646,869 \$5,750,000 \$411,059,499	Dept. of Transportation State Aid Road Fund Counties Counties Raod Protection Sea Wall Coast Counties Groundwater Trust Fund Municipalities Railroad Revitalization Fund Propane Education Fund IFTA Dept. of Marine Resources Fire Marshall Aeronautics Commission Dept. of Wildlife Conservation Total Special Funds
Privilege	\$125,918,204	\$9,758,927	\$116,159,277	\$52,825,083 \$15,405,329 \$23,040 \$11,313,480 \$26,613,594 \$2,160 \$432,384 \$568,570 \$264,657 \$257,904 \$544,320 \$10,325 \$64,325 \$516,421 \$4,212,997 \$4,944 \$3,059,976 \$34,080 \$5,688 \$116,159,277	Dept. of Transportation Four Lane Highway Project Dept. of Marine Resources Trauma Care Fund Counties Volunteer Services Comm. Mailing Fees Apportioned Tags MS Burn Care Fund Veterans Nursing Home Wildlife Heritage Soil & Water Conservation Ed. Animal Care Fund New Capitol R & R Specialty Plate Fees MS Athletic Commission License Plate Acquisition Dept. of Ed. Support Teachers MS Board of Contractors Total Special Funds
Nuclear In Lieu	\$20,000,000	\$1,200,000	\$18,800,000	\$11,196,450 \$7,603,550 \$18,800,000	Counties Municipalities Total Special Funds
Nuclear In Lieu TVA In Lieu	\$20,000,000 \$24,326,587	\$1,200,000 \$2,410,370 ⁴	\$18,800,000 \$21,916,217	\$7,603,550	Municipalities

Total Transfers and Distributions of Agency Collections

Other Collections and Transfers

		Total Transfers	Total to General Fund	Total to Special Funds
ATV Motorcycle Sales / 1	Frauma Care Fund	\$1,222,827		\$1,222,827
City and County Special	Levies	\$68,303,301		\$68,303,301
City Utility Tax, Municip	alities	\$569,913		\$569,913
Collection Fees		\$2,765,212		\$2,765,212
E911 Minimum Standards	s Service Charge	\$1,589,291		\$1,589,291
Hazardous Waste Tax, C	Counties	\$14,699		\$14,699
Hazardous Waste Tax, M	S DEQ	\$34,297		\$34,297
Interest on Deposits		\$356	\$356	\$0
Municipal Gas Utility Reg	gulation	\$26,587	\$1,697	\$24,890
Non-Hazardous Waste, E	nvironmental Protection Trust	\$3,901,543		\$3,901,543
Occupancy Tax, MS Tele	communication Facility	\$577,280		\$577,280
Prepaid Wireless / CMRS	Board	\$5,248,682		\$5,248,682
Prepaid Wireless E911 Co	ollection Fee	\$107,316		\$107,316
Public Utility Regulatory	Fund	\$8,740,461	\$16,314	\$8,724,147
Railcar In Lieu		\$4,949,502		\$4,949,502
Railroad Regulation		\$201,000		\$201,000
Refund Accounts		\$22,882,961		\$22,882,961
Sales and Services, outsi	de	\$495,354		\$495,354
Tobacco Mailing Fees		\$2,870		\$2,870
Warrant Fees		\$1,678,618		\$1,678,618
Waste Tire, Environment	tal Protection Trust	\$2,235,156		\$2,235,156
	Total Other Transfers	\$125,547,226	\$18,367	\$125,528,859
	Sub-Total, page 26	\$6,868,563,256	\$5,221,911,741	\$1,646,652,514
	Sub-Total, page 27	\$619,458,483	\$28,401,699	\$591,056,783
	Total Transfers	\$7,613,568,962	\$5,250,331,806	\$2,363,237,156

Notes:

- 1. AMS Settlement is no longer collected
- 2. The negative amount for "existing industry tax rebate" is due to a prior year adjustment
- 3. Finance Privilege Tax is also known as the Installment Loan Tax
- 4. These amounts are included as "miscellaneous" taxes on schedules A and B $\,$
- 5. Amounts paid to the counties and cities are found in Sales Tax section of the Annual Report

[&]quot;...The Commissioner of Revenue shall determine amounts due all municipalities, counties and such special funds as provided by law and shall certify to the State Treasurer at the end of each month the amount due each municipality, county or special fund..." MCA § 27-3-57

Selected Special Fund Transfers

Transfers Made for Local Government Support

Attended to a little of	FY 2014	FY 2013	
Municipalities			
Sales Tax	\$407,815,310	\$398,002,145	
Gaming Taxes and Permits	\$44,356,334	\$46,291,860	
Insurance Premium (fire protection)	\$8,122,133	\$8,047,318	
ABC Permits	\$2,472,890	\$2,432,745	
In Lieu Property Taxes	\$12,787,084	\$13,857,261	
City Special Levies	\$47,150,513	\$43,028,488	
City Utility Tax	\$569,913	\$576,716	
Total Transfers	\$523,274,177	\$512,236,533	
Counties			
Gaming Taxes and Permits	\$39,704,564	\$43,013,611	
Insurance Premium (fire protection)	\$8,122,134	\$7,806,580	
ABC Permits	\$320,535	\$344,375	
Oil Severance	\$15,945,976	\$17,486,811	
Gas Severance	\$2,399,609	\$2,886,923	
Timber Severance	\$741,151	\$698,534	
License Tags (big trucks)	\$26,613,594	\$25,681,890	
In Lieu Property Taxes	\$27,413,578	\$24,439,411	
MV Rental Sales Tax	\$7,002,806	\$6,587,748	
County Special Levies	\$21,152,788	\$20,845,122	
Total Transfers	\$149,416,735	\$149,791,005	
Transfers Made to Support Transportation	FY 2014	FY 2013	source
Dept of Transportation	\$338,072,200	\$332,921,486	Motor Fuel Tax, Tag Fees
Four Lane Highway Project	\$19,414,676	\$21,355,456	Tags, Sales Tax
State Aid Road	\$55,623,704	\$55,194,660	Motor Fuel, Sales Tax
Road Construction Bond Sinking Fund	\$36,000,000	\$36,000,000	Gaming
Counties (designated road use)	\$49,743,727	\$49,720,339	Motor Fuel Taxes
Municipalities (road use)	\$1,581,287	\$1,581,287	Motor Fuel Taxes
Total Transfers	\$500,435,594	\$496,773,228	
Transfers Made to Support Education	FY 2014	FY 2013	source

Transfers Mad

	2011	1 1 2015	
Public School Building Fund	\$19,999,992	\$19,999,992	Sales Tax
School Ad Valorem Reduction Fund	\$46,000,000	\$46,000,000	Sales Tax, Use Tax
Education Enhancement	\$306,476,818	\$296,710,130	Sales Tax. Use Tax
Department of Education (Support Teachers)	\$34,080	\$33,720	Specialty Plate
TVA in Lieu Schools Allocation	\$5,499,849	\$6,521,349	Property Tax
Total Transfers	\$378.010.739	\$369,265,191	


Transfers Made to Ad Valorem Reduction Fund (Vehicle Tag Credit)

	FY 2014	FY 2013	FY 2012	FY 2011	FY 2010	
Tax Transfers to Fund	\$214,407,060	\$201,730,962	\$182,987,716	\$166,776,171	\$148,780,050	source Sales, Use, Casual Auto Sales Taxes
Reimbursement Payments to Counties	\$203,011,465	\$197,816,190	\$178,984,271	\$136,530,785	\$145,809,935	
Tag Credit Percentage	6%	6%	5.75%	4.25%	4.25%	
Transfers from the Fund Made by Legislature	-\$17,000,000	-\$52,000,000			+52,000,000	
	(May 2014)	(April 2013)			(June 2009/July 2010)	



Sales Tax

Sales Tax Summary	page 33
Diversions/Transfers to Cities	page 34
Special Tax Collections	page 36
City Utility Tax	page 37
Motor Vehicle Rental Tax	page 37
Classification of Sales by Industry Groups	page 38
Sales and Tax by Industry and City	page 46
Sales and Tax by Industry and County	page 88



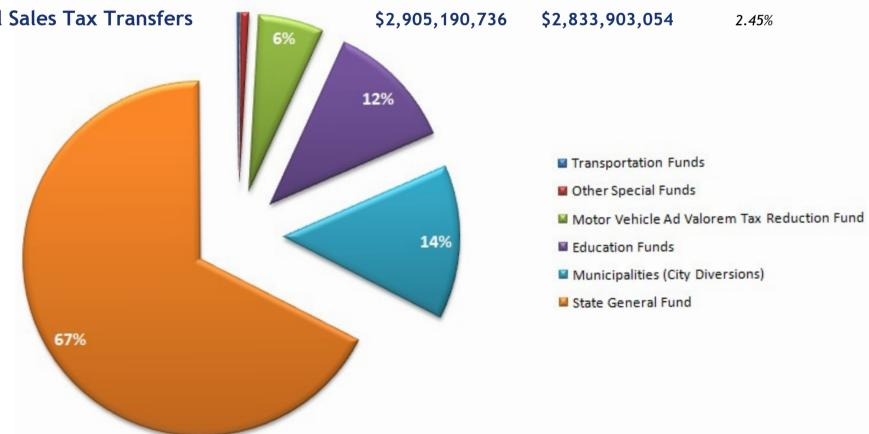


Sales Tax Supports the General Fund, Education, Municipalities, and Special Funds

All sales of tangible personal property in the State of Mississippi are subject to the regular retail rate of sales tax (7%) unless the law exempts the item or provides a reduced rate of tax for an item. The tax is based on gross proceeds of sales or gross income, depending on the type of business. Additionally, many services are subject to sales tax. Installation labor is taxable when connected to the sale of tangible personal property.

Each month, the DOR distributes and transfers the sales tax collected during the prior month to various Treasury Funds. The State General Fund receives the largest portion; however, Sales Tax is also an important revenue source for Municipal Governments and for Education in our state. Money transferred to the Motor Vehicle Ad Valorem Reduction Fund is used to reimburse the counties for the credit on motor vehicle license plates annually provided to each vehicle owner.

Sales Tax Transfers	FY 2014	FY 2013	Change
State General Fund	\$1,955,112,615	\$1,911,111,884	2.25%
Public School Building Fund	\$19,999,992	\$19,999,992	0.00%
Municipalities	\$407,815,310	\$398,002,145	2.41%
Motor Vehicle Rental (local governments)	\$9,365,088	\$6,618,823	29.32%
4-Lane Construction Project	\$4,009,347	\$5,864,168	-46.26%
State Aid Road Fund	\$3,000,000	\$3,000,000	0.00%
School Ad Valorem Tax Reduction	\$42,000,000	\$42,000,000	0.00%
Education Enhancement Fund	\$276,440,265	\$268,582,646	2.84%
Mississippi Fair Commission	\$458,255	\$362,916	20.80%
Motor Vehicle Ad Valorem Tax Reduction	\$173,093,465	\$162,405,491	6.17%
Department of Agriculture	\$341,454	\$569,322	-66.73%
Telecommunications Ad Valorem Reduction	\$8,141,645	\$8,938,019	-9.78%
Airport Parking	\$804,253	\$806,341	-0.26%
Sales Tax Incentive Fund - MMEIA	\$0	\$1,800,000	
Sales Tax Incentive Fund - MDA	\$1,292,968	\$3,439,901	-166.05%
Sales Tax Incentive Fund Tourism Project	\$1,516,079	\$404,406	73.33%
Job Training Grant, MDA	\$1,800,000	\$0	
Total Sales Tax Transfers	\$2,905,190,736	\$2,833,903,054	2.45%



[&]quot;There is hereby levied and assessed, and shall be collected, privilege taxes for the privilege of engaging or continuing in business or doing business within this state to be determined by the application of rates against gross proceeds of sales or gross income or values, ..."

MCA § 27-65-13

Diversions To Cities from Sales Tax Collections FY 2014 Compared with FY 2013

City	FY 2014	FY 2013	Change	City	FY 2014	FY 2013	Change
Abbeville	\$42,447	\$55,755	-23.87%	Dumas	\$12,898	\$13,115	-1.65%
Aberdeen	\$772,241	\$814,117	-5.14%	Duncan	\$8,906	\$15,253	-41.61%
Ackerman	\$273,629	\$278,835	-1.87%	Durant	\$299,913	\$290,950	3.08%
Alcorn State Univ.	\$7,054	\$9,607	-26.57%	East MS College	\$3,115	\$3,107	0.25%
Algoma	\$25,793	\$23,955	7.67%	Ecru	\$143,558	\$135,344	6.07%
Alligator	\$8,511	\$8,219	3.56%	Eden	\$812	\$638	27.24%
Amory	\$1,854,502	\$1,854,454	0.00%	Edwards	\$83,850	\$71,183	17.79%
Anguilla	\$29,820	\$34,687	-14.03%	Ellisville	\$1,062,120	\$1,043,036	1.83%
Arcola	\$17,333	\$19,354	-10.44%	Enterprise	\$60,333	\$60,683	-0.58%
Artesia	\$10,808	\$10,552	2.43%	Ethel	\$13,301	\$13,434	-0.99%
Ashland	\$156,729	\$142,542	9.95%	Eupora Falcon	\$419,031 \$1,320	\$415,129 \$623	0.94% 111.84%
Baldwyn	\$523,530	\$551,501	-5.07%	Farmington	\$1,320 \$46,219	\$623 \$51,638	-10.49%
Bassfield Batesville	\$137,498 \$3,969,809	\$147,672 \$3,868,833	-6.89% 2.61%	Faulkner	\$66,653	\$43,316	53.88%
Bay Springs	\$623,397	\$612,265	1.82%	Fayette	\$212,913	\$199,767	6.58%
Bay St Louis	\$1,245,806	\$1,289,008	-3.35%	Flora	\$304,575	\$328,318	-7.23%
Beaumont	\$70,352	\$73,930	-4.84%	Florence	\$770,890	\$748,024	3.06%
Beauregard	\$2,760	\$2,868	-3.77%	Flowood	\$10,672,856	\$10,293,771	3.68%
Belmont	\$295,156	\$273,910	7.76%	Forest	\$2,216,973	\$2,094,439	5.85%
Belzoni	\$493,769	\$542,715	-9.02%	French Camp	\$10,559	\$12,181	-13.32%
Benoit	\$77,890	\$78,032	-0.18%	Friars Point	\$26,641	\$28,462	-6.40%
Bentonia	\$293,763	\$313,335	-6.25%	Fulton	\$1,445,263	\$1,427,201	1.27%
Beulah	\$4,529	\$4,647	-2.53%	Gattman	\$1,478	\$1,522	-2.87%
Big Creek	\$4,092	\$4,635	-11.72%	Gautier	\$2,160,041	\$2,220,535	-2.72%
Biloxi	\$11,145,830	\$11,002,083	1.31%	Georgetown	\$42,782	\$42,713	0.16%
Blue Mountain	\$111,246	\$107,719	3.27%	Glen	\$23,818	\$20,673	15.21%
Blue Springs	\$33,489	\$31,997	4.66%	Glendora	\$5,128	\$4,289	19.56%
Bolton	\$118,626	\$123,232	-3.74%	Gloster	\$146,793	\$135,411	8.41%
Booneville	\$1,799,498	\$1,778,601	1.17%	Golden	\$54,007	\$52,392	3.08%
Boyle	\$201,606	\$182,912	10.22%	Goodman	\$43,187	\$42,182	2.38%
Brandon	\$4,968,260	\$5,047,575	-1.57%	Greenville	\$6,236,929	\$6,313,395	-1.21%
Braxton	\$15,192	\$14,154	7.33%	Greenwood	\$4,372,038	\$4,424,977	-1.20%
Brookhaven	\$5,444,656	\$5,187,466	4.96%	Grenada Gulfport	\$4,068,472 \$19,596,595	\$4,058,472 \$19,278,324	0.25%
Brooksville	\$114,507 \$495,862	\$104,354 \$488,576	9.73%	Gunnison	\$19,596,595	\$19,278,324	1.65% -4.39%
Bruce Bude	\$495,862 \$144,985	\$466,576 \$125,445	1.49% 15.58%	Guntown	\$186,309	\$181,640	-4.39% 2.57%
Burnsville	\$144,705	\$123,443	0.97%	Hatley	\$4,754	\$6,673	-28.75%
Byhalia	\$737,590	\$704,408	4.71%	Hattiesburg	\$21,489,158	\$21,093,774	1.87%
Byram	\$1,904,070	\$1,920,495	-0.86%	Hazlehurst	\$1,259,972	\$1,250,046	0.79%
Caledonia	\$150,566	\$136,567	10.25%	Heidelberg	\$360,043	\$412,827	-12.79%
Calhoun City	\$309,068	\$293,352	5.36%	Hernando	\$2,914,572	\$2,799,411	4.11%
Canton	\$2,453,284	\$2,411,543	1.73%	Hickory	\$52,806	\$47,479	11.22%
Carrollton	\$71,609	\$70,320	1.83%	Hickory Flat	\$63,328	\$69,609	-9.02%
Carthage	\$1,570,092	\$1,571,520	-0.09%	Hinds CC	\$9,392	\$9,464	-0.76%
Cary	\$9,042	\$17,549	-48.47%	Hollandale	\$167,290	\$172,244	-2.88%
Centreville	\$226,174	\$221,551	2.09%	Holly Springs	\$1,195,272	\$1,183,131	1.03%
Charleston	\$332,110	\$339,956	-2.31%	Horn Lake	\$3,922,606	\$3,908,687	0.36%
Chunky	\$8,597	\$7,124	20.67%	Houlka	\$97,747	\$98,788	-1.05%
Clarksdale	\$2,758,597	\$2,802,360	-1.56%	Houston	\$972,861	\$997,819	-2.50%
Cleveland	\$3,369,989	\$3,416,845	-1.37%	Indianola	\$1,887,439	\$1,852,286	1.90%
Clinton	\$4,391,152	\$4,490,605	-2.21%	Inverness	\$65,260	\$75,126	-13.13%
Coahoma	\$6,448 \$2,645	\$5,658 \$2,950	13.97%	Isola Itta Bena	\$28,947 \$136,509	\$19,128 \$140,398	51.34% -2.77%
Coahoma College Coffeeville	\$2,645 \$113,790	\$2,950 \$125,570	-10.34% -9.38%	luka	\$769,466	\$777,845	-2.77% -1.08%
Coldwater	\$206,463	\$205,709	0.37%	Jackson	\$31,779,314	\$31,560,947	0.69%
Collins	\$1,374,766	\$1,350,605	1.79%	Jonestown	\$47,256	\$45,513	3.83%
Columbia	\$3,413,139	\$3,310,803	3.09%	Jumpertown	\$8,276	\$9,886	-16.28%
Columbus	\$8,639,443	\$8,599,023	0.47%	Kilmichael	\$67,285	\$69,803	-3.61%
Como	\$169,058	\$171,982	-1.70%	Kosciusko	\$1,997,317	\$1,995,132	0.11%
Corinth	\$5,692,754	\$5,496,001	3.58%	Kossuth	\$43,336	\$45,198	-4.12%
Courtland	\$14,098	\$15,955	-11.64%	Lake	\$80,104	\$81,400	-1.59%
Crawford	\$16,523	\$16,351	1.05%	Lambert	\$34,568	\$42,078	-17.85%
Crenshaw	\$55,325	\$57,924	-4.49%	Laurel	\$9,679,508	\$9,201,077	5.20%
Crosby	\$28,292	\$12,575	124.98%	Leakesville	\$318,845	\$286,789	11.18%
Crowder	\$17,951	\$20,892	-14.08%	Learned	\$5,171	\$5,450	-5.11%
Cruger	\$6,302	\$6,904	-8.72%	Leland	\$535,511	\$518,278	3.33%
Crystal Springs	\$729,074	\$633,178	15.15%	Lena	\$20,081	\$20,566	-2.36%
D'Iberville	\$6,083,281	\$5,885,401	3.36%	Lexington	\$458,267	\$445,278	2.92%
D'Lo	\$37,949	\$36,992	2.59%	Liberty	\$235,707	\$232,337	1.45%
Decatur	\$149,338	\$141,939	5.21%	Long Beach	\$1,345,281	\$1,319,690	1.94%
Dekalb Derma	\$250,799 \$62,488	\$244,194 \$57,083	2.70% 9.47%	Louin Louise	\$28,872 \$11,886	\$28,728 \$13,196	0.50%
Diamondhead	\$62,488 \$465,117	\$57,083 \$464,341	9.47% 0.17%	Louisville	\$1,793,244	\$13,196 \$1,753,325	-9.93% 2.28%
Doddsville	\$6,546	\$5,487	19.30%	Lucedale	\$2,013,874	\$1,733,323	3.39%
Drew	\$114,111	\$115,569	-1.26%	Lula	\$39,960	\$39,237	1.84%
Duck Hill	\$49,009	\$44,539	10.04%	Lumberton	\$177,915	\$176,590	0.75%
		. ,		·	. , -	. , -	

Diversions To Cities from Sales Tax Collections FY 2014 Compared with FY 2013

City	FY 2014	FY 2013	Change	City	FY 2014	FY 2013	Change
Lyon	\$55,777	\$66,111	-15.63%	, Ridgeland	\$12,903,590	\$12,292,442	4.97%
Maben	\$73,915	\$75,608	-2.24%	Rienzi	\$47,009	\$34,138	37.70%
Macon	\$588,204	\$594,919	-1.13%	Ripley	\$1,230,596	\$1,212,031	1.53%
Madison	\$6,322,457	\$5,919,683	6.80%	Rolling Fork	\$422,564	\$414,451	1.96%
Magee	\$2,004,655	\$1,961,313	2.21%	Rosedale	\$111,013	\$120,800	-8.10%
Magnolia	\$390,909	\$419,119	-6.73%	Roxie	\$17,266	\$17,418	-0.87%
Mantachie	\$201,653	\$196,673	2.53%	Ruleville	\$243,782	\$231,114	5.48%
Mantee	\$29,180	\$32,975	-11.51%	Sallis	\$23,469	\$26,873	-12.67%
Marietta	\$55,923	\$56,587	-1.17%	Saltillo	\$654,940	\$709,407	-7.68%
Marion	\$218,521	\$196,537	11.19%	Sandersville	\$785,400	\$738,916	6.29%
Marks	\$233,931	\$235,849	-0.81%	Sardis	\$301,369	\$300,600	0.26%
Mathiston	\$183,898	\$188,121	-2.24%	Satartia	\$3,799	\$4,887	-22.26%
Mayersville	\$7,983	\$6,812	17.19%	Schlater	\$11,889	\$10,925	8.82%
McComb	\$5,487,761	\$5,357,593	2.43%	Scooba	\$74,065	\$74,260	-0.26%
McColl	\$21,633	\$6,087	255.39%	Sebastapol	\$189,088	\$183,202	3.21%
McLain	\$71,053	\$69,584	2.11%	Seminary Senatobia	\$142,258 \$2,054,296	\$131,842 \$1,880,806	7.90%
Meadville	\$127,071	\$124,509	2.06%	Shannon	\$2,034,296 \$148,178	\$1,880,806	9.22% -10.31%
Mendenhall	\$636,041	\$589,062	7.98%	Shaw	\$78,464	\$76,409	2.69%
Meridian	\$14,898,816	\$14,393,598	3.51%	Shelby	\$112,010	\$120,066	-6.71%
Merigold	\$81,734	\$84,708	-3.51%	Sherman	\$138,326	\$175,038	-20.97%
Metcalfe	\$14,123	\$13,335	5.91%	Shubuta	\$45,790	\$42,217	8.46%
MS Gulf Coast CC	\$5,186	\$6,181	-16.10%	Shuqualak	\$23,506	\$22,075	6.48%
MS State University	\$345,980	\$351,391	-1.54%	Sidon	\$9,816	\$9,583	2.43%
MS Valley State	\$8,744	\$7,941	10.11%	Silver City	\$4,429	\$4,657	-4.90%
Mize	\$198,005	\$156,076	26.86%	Silver Creek	\$36,383	\$35,690	1.94%
Monticello	\$458,460	\$458,160	0.07%	Slate Springs	\$3,476	\$3,851	-9. <i>7</i> 5%
Montrose	\$6,348	\$6,841	-7.21%	Sledge	\$21,179	\$18,161	16.62%
Moorhead	\$102,423	\$105,221	-2.66%	Smithville	\$71,091	\$66,695	6.59%
Morgan City	\$6,890	\$7,289	-5.47%	Snow Lake Shores	\$4,656	\$1,755	165.30%
Morton	\$486,380	\$466,283	4.31%	Soso	\$144,693	\$159,849	-9.48%
Moss Point	\$1,744,185	\$1,591,474	9.60%	Southaven	\$12,812,935	\$12,485,046	2.63%
Mound Bayou	\$43,618	\$56,818	-23.23%	Southwest MS CC	\$718	\$1,858	-61.34%
Mt Olive	\$93,505	\$97,436	-4.03%	Starkville	\$5,884,847	\$5,666,165	3.86%
Myrtle	\$54,314	\$46,482	16.85%	State Line	\$124,398	\$105,339	18.09%
Natchez	\$5,501,939	\$5,364,263	2.57%	Stonewall	\$80,537 \$31,912	\$78,509 \$41,915	2.58%
Nettleton New Albany	\$307,795 \$2,876,304	\$287,588 \$2,797,159	7.03% 2.83%	Sturgis Summit	\$31,912 \$394,460	\$379,776	-23.86% 3.87%
New Augusta	\$2,876,304	\$182,617	-3.64%	Sumner	\$67,335	\$51,654	30.36%
New Hebron	\$90,121	\$86,826	-3.6 4 % 3.79%	Sumrall	\$438,853	\$421,510	4.11%
Newton	\$1,022,244	\$1,026,317	-0.40%	Sunflower	\$24,785	\$23,221	6.73%
North Carrollton	\$38,472	\$35,802	7.46%	Slyvarena	\$3,324	\$3,695	-10.05%
Noxapater	\$101,252	\$110,823	-8.64%	Taylor	\$22,621	\$22,907	-1.25%
Oakland	\$70,512	\$70,131	0.54%	Taylorsville	\$304,200	\$295,630	2.90%
Ocean Springs	\$4,541,785	\$4,477,928	1.43%	Tchula	\$83,505	\$85,069	-1.84%
Okolona	\$315,129	\$295,264	6.73%	Terry	\$286,584	\$289,590	-1.04%
Olive Branch	\$8,075,903	\$7,526,248	7.30%	Thaxton	\$43,223	\$35,814	20.69%
Osyka	\$60,149	\$66,280	-9.25%	Tishomingo	\$105,584	\$99,479	6.14%
Oxford	\$7,270,724	\$6,865,080	5.91%	Toccopola	\$5,880	\$6,504	-9.59%
Pace	\$6,311	\$6,784	-6.97%	Tremont	\$20,993	\$20,291	3.46%
Pachuta	\$20,975	\$21,910	-4.27%	Tunica	\$554,626	\$494,511	12.16%
Paden	\$2,358	\$1,924	22.53%	Tupelo	\$17,956,944	\$17,826,167	0.73%
Pascagoula	\$5,527,669	\$5,370,489	2.93%	Tutwiler	\$46,541	\$46,148	0.85%
Pass Christian	\$1,153,974	\$1,108,368	4.11%	Tylertown	\$644,457	\$647,970	-0.54%
Paulding	\$1,773	\$1,395	27.07%	Union	\$347,662	\$347,695	-0.01%
Pearl	\$9,379,326	\$8,269,039	13.43%	University of MS Utica	\$430,275 \$143,779	\$371,051 \$140,302	15.96%
Pelahatchie	\$367,329	\$318,194	15.44%	Vaiden	\$143,779 \$110,893	\$140,302 \$121,974	2.48% -9.08%
Petal	\$2,290,782	\$2,177,697	5.19%	Vardaman	\$110,893	\$121,974	-9.08% 0.76 %
Philadelphia	\$4,099,447	\$3,828,137	7.09%	Vardaman	\$234,011	\$239,637	-2.35%
Picayune	\$4,205,895	\$4,103,412	2.50%	Vicksburg	\$7,675,221	\$7,631,735	0.57%
Pickens	\$89,221	\$92,875	-3.93%	Walls	\$58,746	\$40,657	44.49%
Pittsboro	\$4,871	\$5,188	-6.10%	Walnut	\$199,776	\$200,553	-0.39%
Plantersville	\$47,447	\$44,474	6.68%	Walnut Grove	\$78,146	\$79,479	-1.68%
Polkville	\$4,278	\$4,406	-2.91%	Walthall	\$21,902	\$21,807	0.43%
Pontotoc	\$2,261,646	\$2,200,870	2.76%	Water Valley	\$474,487	\$472,482	0.42%
Pope	\$28,242	\$44,891	-37.09%	Waveland	\$2,145,540	\$2,135,874	0.45%
Poplarville	\$656,406	\$619,194	6.01%	Waynesboro	\$2,109,034	\$2,047,818	2.99%
Port Gibson	\$237,281	\$240,063	-1.16%	Webb	\$93,302	\$95,226	-2.02%
Potts Camp	\$91,734	\$101,970	-10.04%	Weir	\$26,781	\$27,977	-4.27%
Prentiss	\$429,610	\$437,218	-1.74%	Wesson	\$155,802	\$171,236	-9.01%
Puckett	\$103,348	\$102,222	1.10%	West	\$20,517	\$18,170	12.92%
Purvis	\$758,062	\$689,023	10.02%	West Point	\$2,238,428	\$2,110,330	6.07%
Quitman	\$551,886	\$523,629	5.40%	Wiggins	\$1,719,246	\$1,680,342	2.32%
Raleigh	\$204,176	\$202,411	0.87%	Winona	\$1,009,324	\$1,047,060	-3.60%
Raymond	\$207,431	\$194,615	6.59%	Winstonville	\$2,801	\$4,671	-40.03%
Renova	\$29,407	\$32,685	-10.03%	Woodville	\$71,195 \$344,410	\$66,338	7.32%
Richland	\$4,887,083	\$4,504,116	8.50%	Woodville	\$344,419 \$1,600,206	\$314,832 \$1,762,388	9.40%
Richton	\$312,418	\$316,542	-1.30%	Yazoo City	\$1,690,296	\$1,762,388	-4.09%
				Totals	\$407.815.310	\$398 002 145	2 47%

2.47%

\$407,815,310

Totals

\$398,002,145

Transfer to Cities and Counties from Special Tax Collections

Most Special Taxes are imposed on the gross receipts of hotels, motels, restaurants and/or bars within certain cities or counties; however, the cities of Jackson and Tupelo impose a tax on retail sales and services subject to the general rate of state sales tax with certain exceptions. Revenues are dedicated to certain purposes as authorized by the enacting legislation and the tax rates vary by location. All special taxes are in addition to the regular Sales Tax. More information about these taxes may be found at www.dor.ms.gov.

City or County	FY 2014	FY 2013	Change	City or County	FY 2014	FY 2013	Change
Aberdeen Special Tax	\$69,654	\$68,669	1.41%	McComb Special Tax	\$272,060	\$256,985	5.54%
Adams County Convention	\$1,203,599	\$1,135,825	5.63%	Montgomery County Coliseum & Tourism	\$38,346	\$40,831	-6.48%
Baldwin Special Tax	\$125,685	\$128,484	-2.23%	Moss Point Special Tax	\$370,553	\$346,606	6.46%
Batesville Tourism Economic Developmen	\$1,081,063	\$1,065,068	1.48%	MS Gulf Coast Convention & Visitors	\$2,752,111	\$2,885,314	-4.84%
Bay Springs Special Tax	\$4,062	\$4,751	-16.98%	Natchez Special Tax	\$363,959	\$439,240	-20.68%
Brandon Special Tax	\$544,859	\$0		New Albany Special Tax	\$630,098	\$578,416	8.20%
Byhalia Tourism, Parks & Recreation	\$12,657	\$0		Newton Special Tax	\$10,167	\$10,396	-2.26%
Canton Tourist & Convention	\$574,531	\$616,052	-7.23%	Ocean Springs	\$1,066,164	\$1,034,163	3.00%
Cleveland Special Tax	\$712,202	\$706,356	0.82%	Oxford Stadium Tax	\$2,223,612	\$2,030,871	8.67%
Clinton Special Tax	\$181,701	\$135,274	25.55%	Oxford Tourism	\$226,966	\$209,971	7.49%
Coahoma County Special Tax	\$366,672	\$349,859	4.59%	Pascagoula Special Tax	\$109,633	\$124,411	-13.48%
Columbus Tourism	\$1,731,439	\$1,709,285	1.28%	Pearl Special Tax	\$728,549	\$730,021	-0.20%
Como Special Tax	\$8,719	\$52,106	-497.61%	Philadelphia Tourism	\$126,478	\$97,891	22.60%
Corinth Tourism	\$1,121,518	\$1,099,044	2.00%	Picayune Special Tax	\$421,282	\$442,414	-5.02%
Desoto County Special Tax	\$6,812,131	\$6,642,383	2.49%	Pontotoc Special Tax	\$357,366	\$338,785	5.20%
Florence Special Tax	\$212,283	\$197,443	6.99%	Rankin County Tourism	\$869,219	\$805,534	7.33%
Flowood Special Tax	\$2,081,320	\$2,018,870	3.00%	Richland Special Tax	\$347,903	\$348,826	-0.27%
Fulton Special Tax	\$44,358	\$25,929	41.55%	Ridgeland Special Tax	\$1,444,838	\$1,505,593	-4.20%
Greenwood Tourism Commission	\$434,161	\$413,843	4.68%	Ripley Special Tax	\$261,328	\$257,961	1.29%
Grenada Tourism	\$443,198	\$507,160	-14.43%	Sardis Special Tax	\$92,490	\$94,186	-1.83%
Hancock County Special Tax	\$97,323	\$104,379	-7.25%	Southaven Special Tax	\$1,325,262	\$970,424	26.77%
Harrison Co. Coliseum-Convention Center	\$3,363,837	\$3,526,495	-4.84%	Starkville Tourism and Convention	\$1,627,228	\$1,559,429	4.17%
Hattiesburg Special Tax	\$5,127,474	\$4,985,660	2.77%	Starkville-Oktibbeha Tourism	\$179,543	\$159,952	10.91%
Hernando Tourism	\$7,816	\$7,469	4.43%	Stone County Special Tax	\$337,014	\$368,435	-9.32%
Holly Springs Tourism	\$302,180	\$277,109	8.30%	Tishomingo County Promotion	\$28,560	\$26,958	5.61%
Horn Lake Special Tax	\$105,497	\$16,729	84.14%	Tunica County Special Tax	\$2,014,229	\$2,042,890	-1.42%
Indianola Tourism Commission	\$344,894	\$342,442	0.71%	Tupelo Convention and Tourism Promotion	\$3,839,192	\$3,770,138	1.80%
Jackson (city)Convention Center	\$4,843,981	\$4,285,317	11.53%	Tupelo Water Facilities	\$3,016,223	\$2,974,352	1.39%
Jackson (city) Infrastructure	\$2,227,346	\$0		Vicksburg Special Tax	\$548,131	\$547,519	0.11%
Jackson (city) Tourism	\$2,999,478	\$3,201,325	-6.73%	Warren County Tourism	\$1,090,903	\$1,104,789	-1.27%
Kosciusko Tourist Promotion	\$24,993	\$26,484	-5.96%	Washington County Board of Supervisors	\$195,201	\$134,998	30.84%
Lauderdale County Tourism	\$830,106	\$752,419	9.36%	Washington County Tourist Promotion	\$649,489	\$707,553	-8.94%
Laurel Special Tax	\$1,458,278	\$1,400,528	3.96%	West Point Special Tax	\$215,368	\$220,126	-2.21%
Louisville Special Tax	\$10,754	\$0		West Point-Clay County Special Tax	\$214,563	\$98,245	54.21%
Lowndes County Special Tax	\$109,942	\$118,216	-7.53%	Yazoo County Special Tax	\$425,534	\$440,209	-3.45%
Magee Special Tax	\$264,027	\$248,206	5.99%	Total Special Tax Transfers	\$68,303,301	\$63,873,610	6.49%

City Utility Tax Payments

City	Amount	City	Amount	City	Amount
Abbeville	\$1,117	Grenada	\$32,493	Oxford	\$53,680
Biloxi	\$81,256	Hattiesburg	\$3,868	Picayune	\$30,308
Centreville	\$176	Hollandale	\$4,303	Puckett	\$1,036
Clinton	\$39,011	Lake	\$850	Richton	\$2,922
Coffeeville	\$2,011	Laurel	\$54,211	Shelby	\$2,240
Coldwater	\$3,338	Liberty	\$251	Starkville	\$47,516
Columbus	\$63,656	McComb	\$33,883	Sunflower	\$774
Ellisville	\$7,159	Natchez	\$50,606	Tupelo	\$11,395
Forest	\$16,022	New Augusta	\$2,418	Waynesboro	\$13,570
		Newton	\$9,843	Total Payments	\$569,913

[&]quot;... there is hereby levied upon... all telephone or communication utilities as defined by Section 77-3-1 ... an additional tax of two per cent of the gross amount of revenue made and collected on local business from customers within the corporate limits of any municipality..." MCA § 21-33-203

Motor Vehicle Rental Tax Payments

County	Amount	County	Amount	County	Amount
Adams	\$87,881	Holmes	*	Pearl River	\$60,011
Alcorn	\$71,501	Itawamba	\$0	Perry	\$0
Attala	\$0	Jackson	\$179,564	Pike	\$88,657
Benton	\$0	Jones	\$108,383	Pontotoc	*
Bolivar	\$38,225	Lafayette	\$108,839	Prentiss	*
Chickasaw	*	Lamar	\$128,614	Rankin	\$2,157,615
Choctaw	\$0	Lauderdale	\$298,395	Scott	\$0
Clarke	\$0	Lawrence	\$0	Simpson	\$0
Clay	\$0	Leake	\$0	Stone	*
Coahoma	\$36,346	Lee	\$281,330	Sunflower	\$0
Copiah	\$0	Leflore	\$46,378	Tate	\$34,623
Covington	\$0	Lincoln	\$87,702	Tippah	*
Desoto	\$306,849	Lowndes	\$217,505	Tishomingo	\$0
Forrest	\$206,117	Madison	\$281,305	Tunica	*
Franklin	\$0	Marion	\$0	Union	\$0
George	*	Marshall	\$0	Warren	\$110,842
Greene	\$0	Monroe	*	Washington	\$97,868
Grenada	\$50,205	Neshoba	\$61,225	Wayne	\$0
Hancock	*	Newton	*	Wilkinson	\$0
Harrison	\$916,622	Oktibbeha	\$112,601	Winston	*
Hinds	\$827,604	Panola	*	Yazoo	\$0
	*All Other Payments			Total Payments	\$7,002,806
	The amounts paid to counties together in order to protect the			*All Other Payments	\$34,808

Total Payments \$7,037,614

[&]quot;...In addition to the sales tax ... levied upon ...the business of renting motor vehicles under rental agreements with a term of not more than thirty (30) continuous days each, a tax at the rate of six percent (6%) of the gross proceeds ...derived from the rental of motor vehicles..." MCA § 27-65-231

Classification of Sales by Industry Group

On October 7, 2013, Sales Tax converted to new computing technology. As part of that conversion, how the Department of Revenue collects sales tax data by industry type changed.

Prior to Fiscal Year 2014, the DOR used the Standard Industrial Classification (SIC) System to classify and organize industries. However, with the implementation of the new technology, DOR began using the North American Industry Classification System (NAICS) when classifying industry types for Sales Tax collections.

NAICS was developed in 1997 by the federal government and replaced the Standard Industrial Classification (SIC) System throughout the United States as the primary system for collecting statistical data.

As a result of the conversion, the previous fiscal year data included in prior year Sales Tax Collections Statistical Reports are not comparable to data published earlier than October 2013.

A crosswalk table mapping the SIC codes to the NAICS codes is provided on the statistics page of the Department of Revenue's website at www.dor.ms.gov.

	Industry Type	Number of Taxpayers	Gross Tax Collections	Gross Sales Reported
Agriculture, Fore	estry, Fishing and Hunting			
	Cattle Ranching and Farming	4	1,124	16,060
	Greenhouse, Nursery, and Floriculture Production	32	87,066	1,243,802
	Hunting and Trapping	4	418	5,976
	Logging	8	70,842	1,012,022
	Oilseed and Grain Farming	8	14,696	209,941
	Other Animal Production	6	4,363	62,329
	Other Crop Farming	63	121,912	2,200,173
	Support Activities for Animal Production	6	6,517	93,096
	Support Activities for Crop Production	32	214,313	4,111,581
	Support Activities for Forestry	9	157,281	2,246,871
	Vegetable and Melon Farming	6	12,007	171,522
	Total Agriculture, Forestry, Fishing, and Hunting	178	\$690,539	\$11,373,372
Mining, Quarryir	ng, and Oil and Gas Extraction			
	Metal Ore Mining	5	13,954	199,343
	Nonmetallic Mineral Mining and Quarrying	181	2,494,094	40,030,272
	Oil and Gas Extraction	37	1,552,903	29,230,976
	Support Activities for Mining	500	23,732,115	343,241,337
	Total Mining, Quarrying, and Oil and Gas Extraction	723	\$27,793,066	\$412,701,927
Utilities				
	Electric Power Generation, Transmission and Distribution	98	68,350,300	1,241,815,983
	Natural Gas Distribution	57	6,203,835	107,014,370
	Water, Sewage and Other Systems	608	5,616,314	90,189,973
	Total Utilities	763	\$80,170,449	\$1,439,020,326
Construction				
	Building Equipment Contractors	3,238	31,922,550	556,214,614
	Building Finishing Contractors	257	3,387,606	59,696,716
	Foundation, Structure, and Building Exterior Contractors	578	6,059,044	122,724,292
	Highway, Street, and Bridge Construction	158	22,350,755	633,610,613
	Land Subdivision	5	296,250	4,772,137
	Nonresidential Building Construction	2,214	86,828,900	2,509,167,615
	Other Heavy and Civil Engineering Construction	2,194	34,723,119	1,121,847,468
	Other Specialty Trade Contractors	1,355	14,312,919	255,159,310
	Residential Building Construction	287	4,213,111	108,934,887
	Utility System Construction	252	13,333,767	343,921,930
	Total Construction	10,538	\$217,428,021	\$5,716,049,581

Manufacturing	Industry Type	Number of Taxpayers	Gross Tax Collections	Gross Sales Reported
	Aerospace Product and Parts Manufacturing	7	149,920	2,141,708
	Agriculture, Construction, and Mining Machinery Manufacturing	51	3,754,308	175,844,001
	Animal Food Manufacturing	7	2,959	42,276
	Animal Slaughtering and Processing	24	224,571	3,208,161
	Apparel Accessories and Other Apparel Manufacturing	10	70,657	1,009,388
	Architectural and Structural Metals Manufacturing	420	4,682,018	67,043,449
	Audio and Video Equipment Manufacturing	9	70,964	1,013,767
	Bakeries and Tortilla Manufacturing	100	756,627	10,808,955
	Basic Chemical Manufacturing	23	1,446,699	20,667,128
	Beverage Manufacturing	55	569,138	7,909,128
	Boiler, Tank, and Shipping Container Manufacturing	18	42,148	602,109
	Cement and Concrete Product Manufacturing	110	3,964,679	56,638,267
	Clay Product and Refractory Manufacturing	20	746,725	10,667,499
	Coating, Engraving, Heat Treating, and Allied Activities	11	32,453	531,994
	Commercial and Service Industry Machinery Manufacturing	21	178,854	2,557,937
	Communications Equipment Manufacturing	22	123,454	1,763,631
	Computer and Peripheral Equipment Manufacturing	21	252,594	3,608,703
	Converted Paper Product Manufacturing	18	135,747	1,939,238
	Cut and Sew Apparel Manufacturing	53	78,055	1,119,686
	Cutlery and Hand Tool Manufacturing	10	30,880	441,195
	Dairy Product Manufacturing	13	397,268	5,675,263
	Electric Lighting Equipment Manufacturing	10	60,097	858,531
	Electrical Equipment Manufacturing	14	229,157	13,155,617
	Engine, Turbine, and Power Transmission Equipment Manufacturing	4	1,249,813	82,727,964
	Fabric Mills	10	439	6,270
	Forging and Stamping	6	15,076	215,374
	Fruit and Vegetable Preserving and Specialty Food Manufacturing	7	347	4,953
	Glass and Glass Product Manufacturing	8	22,873	326,756
	Household and Institutional Furniture and Kitchen Cabinet Manufacturing	78	737,837	10,540,533
	Household Appliance Manufacturing	8	17,244	246,342
	Industrial Machinery Manufacturing	28	702,183	44,459,999
	Iron and Steel Mills and Ferroalloy Manufacturing	8	46,575	665,361
	Machine Shops; Turned Product; and Screw, Nut, and Bolt Manufacturing	57	538,026	7,687,521
	Medical Equipment and Supplies Manufacturing	104	991,185	14,159,783
	Metalworking Machinery Manufacturing	20	180,593	10,172,665
	Motor Vehicle Body and Trailer Manufacturing	13	254,588	4,088,049
	Motor Vehicle Manufacturing	7	109,225	1,560,350
	Motor Vehicle Parts Manufacturing	20	21,536	307,661
	Navigational, Measuring, Electro Medical, Control Instruments Manufacturing	36	312,982	4,471,165
	Office Furniture (including Fixtures) Manufacturing	24	192,298	2,747,109
	Other Chemical Product and Preparation Manufacturing	20	61,459	877,987
	Other Electrical Equipment and Component Manufacturing	17	179,591	2,571,744
	Other Fabricated Metal Product Manufacturing	152	270,288	3,862,454
	Other Food Manufacturing	36	79,366	1,133,799
	Other Furniture Related Product Manufacturing	8	140,431	2,006,150
	Other General Purpose Machinery Manufacturing	68	1,031,319	15,120,725
	Other Miscellaneous Manufacturing	455	3,988,685	62,568,595
	Other Nonmetallic Mineral Product Manufacturing	139	1,888,760	26,982,287
	Other Textile Product Mills	24	18,316	261,656
	Other Transportation Equipment Manufacturing	4	60,955	872,708
	Other Wood Product Manufacturing	147	1,455,177	20,788,237
	Paint, Coating, and Adhesive Manufacturing	68	19,596	279,936
	Pesticide, Fertilizer, and Other Agricultural Chemical Manufacturing	4	338	4,831
	Petroleum and Coal Products Manufacturing	54	351,244	6,213,886

	Industry Type	Number of Taxpayers	Gross Tax Collections	Gross Sales Reported
Manufacturing	, continued			
	Pharmaceutical and Medicine Manufacturing	12	26,809	382,991
	Plastics Product Manufacturing	39	124,860	1,789,022
	Printing and Related Support Activities	651	4,756,498	68,029,161
	Resin, Synthetic Rubber, Artificial Synthetic Fibers, Filaments Mfg	38	30,170	431,005
	Rubber Product Manufacturing	26	2,726,972	39,131,063
	Sawmills and Wood Preservation	85	332,069	5,597,523
	Seafood Product Preparation and Packaging	7	30,501	435,728
	Semiconductor and Other Electronic Component Manufacturing	15	61,413	877,327
	Ship and Boat Building	111	2,117,033	30,243,489
	Soap, Cleaning Compound, and Toilet Preparation Manufacturing	28	1,442,148	20,602,121
	Spring and Wire Product Manufacturing	10	129,676	1,854,451
	Steel Product Manufacturing from Purchased Steel	8	154,492	2,207,027
	Sugar and Confectionery Product Manufacturing	6	22,786	325,516
	Textile and Fabric Finishing and Fabric Coating Mills	12	10,238	146,257
	Textile Furnishings Mills	14	2,080	29,716
	Tobacco Manufacturing	15	2,080	•
	Veneer, Plywood, and Engineered Wood Product Manufacturing	9	56,346	3,802 804,946
	Ventilation, Heating, Air-Conditioning, Commercial Refrigeration Equip. Mfg.	36	348,059	5,968,823
	ventitation, neating, Air-Conditioning, Commercial Remigeration Equip. Mig.	30	340,039	3,700,623
	Total Manufacturing	3,803	\$45,310,732	\$896,040,453
Retail Trade				
	Automobile Dealers	2,915	206,508,028	4,139,481,098
	Automotive Parts, Accessories, and Tire Stores	1,440	51,516,743	751,083,285
	Beer, Wine, and Liquor Stores	751	29,560,163	422,288,038
	Book Stores and News Dealers	46	390,013	5,571,620
	Building Material and Supplies Dealers	1,964	146,638,849	2,099,653,728
	Clothing Stores	2,914	62,989,648	900,314,168
	Department Stores	660	390,853,208	5,584,042,487
	Direct Selling Establishments	750	8,552,752	142,655,200
	Electronic Shopping and Mail-Order Houses	138	921,821	13,168,874
	Electronics and Appliance Stores	1,751	72,150,406	1,032,601,272
	Florists	816	5,694,992	81,357,031
	Furniture Stores	1,089	36,354,432	521,035,753
	Gasoline Stations	1,157	39,381,594	563,491,441
	Grocery Stores	3,667	253,631,788	3,623,727,251
	Health and Personal Care Stores	1,239	37,295,715	532,801,378
	Home Furnishings Stores	170	3,935,007	56,214,385
	Jewelry, Luggage, and Leather Goods Stores	408	8,343,435	119,191,935
	Lawn and Garden Equipment and Supplies Stores	549	12,159,249	195,947,713
	Office Supplies, Stationery, and Gift Stores Other General Merchandise Stores	1,888	23,577,382	337,121,819
	Other Miscellaneous Store Retailers	1,308	80,748,992	1,156,430,828
		9,804 723	100,267,101	1,510,145,717
	Other Motor Vehicle Dealers Shoe Stores	308	17,088,841 13,721,545	272,025,646 196,022,066
	Specialty Food Stores	1,095	16,085,098	229,787,112
	Sporting Goods, Hobby, and Musical Instrument Stores	1,049	28,647,057	409,505,962
	Used Merchandise Stores	1,049	7,706,090	110,106,158
	Vending Machine Operators	227	3,352,113	42,994,331
	Total Retail Trade	40,118	\$1,658,072,061	\$25,048,766,295

	Industry Type	Number of Taxpayers	Gross Tax Collections	Gross Sales Reported
Wholesale Trade				
	Apparel, Piece Goods, and Notions Merchant Wholesalers	29	185,645	2,652,065
	Beer, Wine, and Distilled Alcoholic Beverage Merchant Wholesalers	38	34,832,185	497,602,645
	Beverage Merchant Wholesalers	28	23,687,141	338,111,334
	Business-to-Business Electronic Markets, and Agents and Brokers	5	9,910	141,564
	Chemical and Allied Products Merchant Wholesalers	58	1,831,872	26,726,419
	Cigarette and Tobacco Product Merchant Wholesalers	7	0	0
	Computer and Communications Equipment, Supplies Merchant Wholesalers	8	43,131	619,725
	Construction, Forestry, Mining, Industrial Machinery, Equipment Supplies	184	10,026,813	143,631,612
	Drugs and Druggists' Sundries Merchant Wholesalers	24	327,324	4,676,060
	Electrical, Plumbing, Heating, Air-Conditioning Equipment, Supplies Merchant	684	12,399,742	184,979,089
	Farm Product Merchant Wholesalers	4	5,762	82,316
	Farm Product Raw Material Merchant Wholesalers	9	1,887	41,377
	Farm, Lawn and Garden Machinery and Equipment Merchant Wholesalers	257	20,636,849	495,029,505
	Food Merchant Wholesalers	36	256,494	3,671,269
	Furniture and Home Furnishing Merchant Wholesalers	83	471,270	6,732,426
	Grocery and Related Product Merchant Wholesalers	181	3,918,393	56,019,360
	Hardware, and Plumbing and Heating Equipment, Supplies Merchant Wholesalers	129	1,431,164	20,448,673
	Home Furnishings Merchant Wholesalers	16	130,593	1,865,614
	Household Appliances and Electrical, Electronic Goods Merchant Wholesalers	369	7,718,207	126,847,220
	Lumber and Other Construction Materials Merchant Wholesalers	74	1,316,622	18,808,882
	Lumber, Millwork, Hardware and Other Building Supplies Merchant Wholesalers	133	3,185,526	46,178,210
	Machinery, Equipment, and Supplies Merchant Wholesalers	985	26,057,229	592,771,980
	Metal and Mineral (except Petroleum) Merchant Wholesalers	28	539,534	7,726,577
	Miscellaneous Durable Goods Merchant Wholesalers Miscellaneous Nondurable Goods Merchant Wholesalers	452 246	3,084,028	45,499,112 25,433,868
	Motor Vehicle and Motor Vehicle Parts and Supplies Merchant Wholesalers	2,510	1,720,503 13,227,098	384,197,652
	Motor Vehicle Merchant Wholesalers	72	4,203,430	73,478,078
	New Motor Vehicle Parts and Accessories Merchant Wholesalers	14	452,071	6,474,794
	Other Machinery, Equipment and Supplies Merchant Wholesalers	168	2,292,145	36,677,896
	Other Miscellaneous Merchant Wholesalers	10	5,087	72,675
	Paper and Paper Product Merchant Wholesalers	30	225,428	3,220,403
	Paper, Paper Product and Disposable Plastic Product Merchant Wholesalers	42	1,389,386	20,006,852
	Petroleum and Petroleum Products Merchant Wholesalers	6	9,760	157,590
	Petroleum and Petroleum Products Merchant Wholesalers	279	2,894,817	46,182,250
	Pharmaceuticals, Toiletries, Cosmetics and Sundries Merchant Wholesalers	11	30,009	428,697
	Professional and Commercial Equipment and Supplies Merchant Wholesalers	1,866	29,726,706	425,725,004
	Recyclable Material Merchant Wholesalers	9	2,906	41,520
	Textile, Clothing and Footwear Merchant Wholesalers	9	485	6,931
	Used Motor Vehicle Parts and Accessories Merchant Wholesalers	7	38,045	556,678
	Wholesale Electronic Markets and Agents and Brokers	62	910,275	14,678,285
	Total Wholesale Trade	9,162	\$209,225,472	\$3,658,202,206
Information				
	Cable and Other Subscription Programming	51	12,644,039	180,629,125
	Data Processing, Hosting, and Related Services	37	690,540	9,868,470
	Motion Picture and Video Industries	58	5,092,276	72,746,795
	Newspaper, Periodical, Book, and Directory Publishers	78	450,996	6,442,806
	Other Information Services	16	106,216	1,517,368
	Other Telecommunications	94	1,369,649	19,566,409
	Radio and Television Broadcasting	6	4,107	58,670
	Satellite Telecommunications	5	1,976	28,233
	Software Publishers	52	503,108	7,205,318
	Sound Recording Industries Wind Talacommunications Country	10	28,879	412,562
	Wired Telecommunications Carriers (except Satellite)	335	120,466,845	1,720,968,219
	Wireless Telecommunications Carriers (except Satellite)	36	43,139,466	616,278,085
	Total Information	778	\$184,498,097	\$2,635,722,060

Industry Type	Number of	Gross Tax	Gross Sales
Industry Type	Taxpayers	Collections	Reported
Professional, Scientific and Technical Services			
Accounting, Tax Preparation, Bookkeeping, and Payroll Services	48	226,172	3,231,028
Advertising, Public Relations, and Related Services	139	1,215,070	17,360,356
Architectural, Engineering, and Related Services	104	575,392	8,273,610
Computer Systems Design and Related Services	295	3,666,813	52,472,146
Legal Services	9	12,026	171,805
Management, Scientific, and Technical Consulting Services Other Professional, Scientific, and Technical Services	80 362	639,706	9,143,153
Other Professional, Scientific, and Technical Services	38	1,945,939	27,805,303
Scientific Research and Development Services Specialized Design Services	36 130	1,676,608 320,764	23,951,548 4,584,839
specialized besign services	130	320,704	4,304,039
Total Professional, Scientific, and Technical Services	1,205	\$10,278,491	\$146,993,789
Management of Companies and Enterprises			
Total Management of Companies and Enterprises	12	\$20,588	\$294,115
Administrative, Support, Waste Management			
Business Support Services	94	2,499,948	35,801,691
Employment Services	8	466	6,650
Facilities Support Services	21	463,600	6,636,116
Investigation and Security Services	339	7,528,460	107,576,162
Office Administrative Services	11	73,588	1,051,252
Other Support Services	41	231,623	3,515,167
Remediation and Other Waste Management Services	60	201,957	2,899,670
Services to Buildings and Dwellings	1,083	11,950,050	171,526,601
Travel Arrangement and Reservation Services	10	263,603	3,765,757
Waste Collection	13	127,469	1,820,986
Waste Treatment and Disposal	6	39,380	562,573
Total Administrative, Support, Waste Management, Remediation Service	1,686	\$23,380,143	\$335,162,626
Educational Services			
Colleges, Universities, and Professional Schools	57	\$76,509	\$4,185,493
Educational Support Services	10	\$24	\$2,400
Elementary and Secondary Schools	13	\$411	\$41,116
Junior Colleges	26	\$1,118	\$306,769
Other Educational Services	10	\$0	\$0
Other Schools and Instruction	49	\$824	\$18,011
Total Educational Services	165	\$78,885	\$4,553,789
Health Care and Social Assistance			
Child Day Care Services	11	0	0
Community Food and Housing, and Emergency and Other Relief Services	8	0	0
General Medical and Surgical Hospitals	42	63,657	909,383
Home Health Care Services	48	0	0
Individual and Family Services	14	0	0
Medical and Diagnostic Laboratories	17	78,183	1,116,904
Nursing Care Facilities (Skilled Nursing Facilities)	22	0	0
Offices of Dentists	11	0	0
Offices of Other Health Practitioners	424	9,015	128,782
Offices of Physicians	75	20,663	295,185
Other Ambulatory Health Care Services	9	0	0
Outpatient Care Centers	6	0	0
Residential Intellectual/Developmental Disability, Mental Health, Substance Abuse Facilities	7	0	0
Vocational Rehabilitation Services	16	0	0
Total Health Care and Social Assistance	710	\$171,518	\$2,450,254

Industry Type	Number of	Gross Tax Collections	Gross Sales Reported
Auto Entertainment Degraption	Taxpayers	Collections	Reported
Arts, Entertainment, Recreation			.= === .= .
Amusement Parks and Arcades	172	1,091,344	15,590,624
Gambling Industries	24	2,799,584	39,994,054
Independent Artists, Writers, and Performers	122	125,247	1,789,248
Museums, Historical Sites, and Similar Institutions	45	140,863	2,012,326
Other Amusement and Recreation Industries	520	4,289,829	61,315,082
Performing Arts Companies	24	19,909	284,410
Promoters of Performing Arts, Sports, and Similar Events	211	170,255	2,432,087
Spectator Sports	33	107,593	1,537,049
Total Arts, Entertainment, and Recreation	1,151	\$8,744,624	\$124,954,880
Accommodation and Food Services			
Drinking Places (Alcoholic Beverages)	779	2,880,033	41,143,325
Restaurants and Other Eating Places	7,486	257,122,523	3,674,204,537
RV (Recreational Vehicle) Parks and Recreational Camps	28	191,107	2,730,100
Special Food Services	185	1,007,832	14,397,606
Traveler Accommodation	1,171	60,075,821	858,360,391
Total Accommodation and Food Services	9,649	\$321,277,316	\$4,590,835,958
Other Services			
Automotive Repair and Maintenance	3,533	75,603,085	1,083,596,868
Business, Professional, Labor, Political, and Similar Organizations	49	232,174	4,012,615
Civic and Social Organizations	48	0	0
Commercial/Industrial Machinery, Equipment (except Automotive and Electronic) Repair/Maintenance	196	2,295,649	40,124,223
Death Care Services	46	36,331	519,018
Dry-cleaning and Laundry Services	397	5,763,666	82,544,817
Electronic and Precision Equipment Repair and Maintenance	188	1,177,836	17,225,446
Grant Making and Giving Services	10	634	9,063
Other Personal Services	156	1,032,758	14,753,688
Personal and Household Goods Repair and Maintenance	922	5,780,159	89,765,892
Personal Care Services	239	214,373	3,062,469
Religious Organizations	39	0	0
Social Advocacy Organizations	11	2,470	164,671
Total Other Services (except Public Administration)	5,834	\$92,139,136	\$1,335,778,771
Public Administration			
Administration of Economic Programs	36	633,643	10,933,169
Administration of Environmental Quality Programs	34	12,389	176,988
Executive, Legislative, and Other General Government Support	37	238,688	9,547,916
Justice, Public Order, and Safety Activities	14	0	0
Municipal Protective Services	7	330,043	5,924,187
Other Local, Municipal and Regional Public Administration	70	2,394,958	39,825,160
Total Public Administration	198	\$3,609,722	\$66,407,419
Finance and Insurance			
Activities Related to Credit Intermediation	19	238,580	3,408,288
Agencies, Brokerages, and Other Insurance Related Activities	41	10,571	151,020
Depository Credit Intermediation	23	480,717	7,421,142
Insurance Carriers	15	65,277	932,533
Monetary Authorities-Central Bank	52	448,435	6,434,892
Non-depository Credit Intermediation	159	1,920,991	27,511,359
Other Financial Investment Activities	13	78,830	1,126,141
Other Investment Pools and Funds	5	400	5,712
Total Finance and Insurance	327	\$3,243,801	\$46,991,087

Industry Type	Number of Taxpayers	Gross Tax Collections	Gross Sales Reported
Transportation and Warehousing	. ,		•
General Freight Trucking	67	261,483	3,744,194
Inland Water Transportation	6	0	0
Nonscheduled Air Transportation	10	16,686	238,368
Other Pipeline Transportation	5	1,530	21,857
Other Support Activities for Transportation	8	90,689	2,785,290
Other Transit and Ground Passenger Transportation	8	460,539	9,093,925
Rail Transportation	9	139,599	2,013,585
Scheduled Air Transportation	12	166,249	2,628,874
Specialized Freight Trucking	31	201,415	2,877,362
Support Activities for Air Transportation	24	100,818	1,440,251
Support Activities for Rail Transportation	6	24,382	436,544
Support Activities for Road Transportation	57	218,767	3,125,787
Support Activities for Water Transportation	6	60,942	870,601
Taxi and Limousine Service	4	772	11,081
Warehousing and Storage	94	1,526,875	21,849,982
Total Transportation and Warehousing	347	\$3,270,746	\$51,137,702
Real Estate, Rental and Leasing			
Activities Related to Real Estate	62	886,029	12,657,552
Automotive Equipment Rental and Leasing	539	6,389,068	97,148,186
Commercial and Industrial Machinery and Equipment Rental and Leasing	287	16,703,096	292,586,061
Consumer Goods Rental	1,021	30,259,246	439,434,111
General Rental Centers	37	382,561	5,494,097
Lessors of Real Estate	200	1,035,933	14,799,776
Offices of Real Estate Agents and Brokers	14	33,223	474,620
Total Real Estate and Rental and Leasing	2,160	\$55,689,156	\$862,594,404
	Number of Taxpayers	Gross Tax Collections	Gross Sales Reported
	 	23.332.000	
TOTAL	89,519	\$2,945,015,557	\$47,381,504,094
Total of industry groups having less than four taxpayers*	103	\$564,934	\$8,137,250
GRAND TOTAL	89,622	\$2,945,580,491	\$47,389,641,344

^{*}Industry groups with less than four taxpayers are not published in order to protect confidentiality of taxpayer information.

		Forestry, Fishing,	Oil & Gas						Transportation &	
	Total for City	Hunting	Extraction	Utilities	Construction	Manufacturing	Wholesale Trade	Retail Trade	Warehousing	Information
Abbeville										
Number of Taxpayers	11							7		
Gross Tax	239,262							180,523		
Gross Sales	3,467,201							2,578,907		
Aberdeen										
Number of Taxpayers	190				11	8	6	100		
Gross Tax	3,899,573				79,684	54,759	104,183	2,609,613		
Gross Sales	61,382,690				1,138,336			37,811,875		
Ackerman	- 1,,				,,,,,,,,,		.,,			
Number of Taxpayers	69							38		
Gross Tax	1,369,824							909,176		
Gross Sales	20,138,684							13,269,378		
	20,130,004							13,209,376		
Alcorn State University										
Number of Taxpayers	4									
Gross Tax	38,318									
Gross Sales	547,406									
Algoma										
Number of Taxpayers	8									
Gross Tax	125,043									
Gross Sales	1,811,941									
Alligator										
Number of Taxpayers	7							5		
Gross Tax	41,777							32,083		
Gross Sales	599,105							458,329		
Amory										
Number of Taxpayers	307				13	19	13	177		
Gross Tax	10,224,890				57,889			7,795,507		382,03
Gross Sales	154,240,578				826,989			118,650,924		5,457,70
Anguilla	101,210,010				020,000	1,000,011	1,001,010	110,000,021		0,101,11
Number of Taxpayers	13							8		
Gross Tax	146,266									
								84,134		
Gross Sales	2,107,737							1,204,187		
Arcola										
Number of Taxpayers	12									
Gross Tax	89,865									
Gross Sales	1,322,317									
Artesia										
Number of Taxpayers	9									
Gross Tax	59,472									
Gross Sales	882,806									
Ashland										
Number of Taxpayers	34							26		
Gross Tax	754,244							595,957		
Gross Sales	10,858,256							8,513,670		
Baldwyn										
Number of Taxpayers	141					4		97		
Gross Tax	2,766,367					18,171		1,864,126		
Gross Sales	42,300,646					319,459		27,682,057		
Bassfield						,				
Number of Taxpayers	37							24		
Gross Tax	667,688							508,636		
Gross Sales	9,690,681							7,266,225		
	9,090,081							1,200,225		
Batesville										
Number of Taxpayers	440				31			251		
Gross Tax	23,312,524				148,545			15,895,979		
Gross Sales	359,475,388				2,122,075	6,856,798	33,210,959	245,346,649		
Bay Springs										
Number of Taxpayers	103					4		54		
Gross Tax	3,376,885					30,682		2,545,101		
	51,339,652	I .			1			37,830,867		

							Administrative		Professional,		
				Arts,	Health Care &		Support, Waste	Management of	Scientific,	Real Estate,	
	Public		Accommodations		Social	Educational	Management,	Companies,	Technical	Rental &	Finance &
	Adminstration	Other Services	& Food Services	Recreation	Assistance	Services	Remediation	Enterprises	Services	Leasing	Insurance
Abbeville											
Number of Taxpayers											
Gross Tax											
Gross Sales											
Aberdee											
Number of Taxpayers		18	39								
Gross Tax		151,226									
			423,852								
Gross Sales		2,160,366	6,055,028								
Ackerma			10								
Number of Taxpayers		9	10								
Gross Tax		87,113	139,968								
Gross Sales		1,282,551	1,999,540								
Alcorn State University											
Number of Taxpayers											
Gross Tax											
Gross Sales											
Algom											
Number of Taxpayers											
Gross Tax											
Gross Sales											
Alligato											
Number of Taxpayers											
Gross Tax											
Gross Sales											
Amor											
Number of Taxpayers		14	34	8	10					6	
Gross Tax		130,740	1,166,295		0					53,285	
Gross Sales		1,867,708	16,661,352		0					761,211	
		1,007,700	10,001,332	040,017						701,211	
Anguille											
Number of Taxpayers											
Gross Tax											
Gross Sales											
Arcol											
Number of Taxpayers											
Gross Tax											
Gross Sales											
Artesi											
Number of Taxpayers			5								
Gross Tax			1,056								
Gross Sales			15,089								
Ashlan											
Number of Taxpayers											
Gross Tax											
Gross Sales											
Baldwy											
Number of Taxpayers		12	19								
Gross Tax		104,129	410,699								
Gross Sales		1,487,564	5,867,127								
Bassfield		1,407,004	0,007,127								
			,								
Number of Taxpayers			4								
Gross Tax			65,890								
Gross Sales			941,287								
Batesville											
Number of Taxpayers		27	52		4		6		6	7	
Gross Tax		562,329	2,454,446	4,775	0		25,598		46,030	151,117	
Gross Sales		8,033,271	35,063,520	68,213	0		365,680	3	657,568	2,158,814	
Bay Springs											
							4				
Number of Taxpayers		8	14				·				
Number of Taxpayers Gross Tax		130,450	14 288,444				29,763				

		F	011.0.0						T	
	Total for City	Forestry, Fishing, Hunting	Oil & Gas Extraction	Utilities	Construction	Manufacturing	Wholesale Trade	Retail Trade	Transportation & Warehousing	Information
Bay St. Louis	Total for Oity	riuning	Extraction	Othities	Construction	Wandiacturing	Wilolesale Hade	Retail Frade	wateriousing	Information
Number of Taxpayers	373				26	13	15	169		
Gross Tax	6,772,787				171,913			2,784,305		
Gross Sales	98,440,687				2,455,902			40,358,650		
Beaumont	33,113,337					331,111	333,733	10,000,000		
Number of Taxpayers	16							11		
Gross Tax	363,314							242,163		
Gross Sales	5,468,705							3,459,471		
Beauregard										
Number of Taxpayers										
Gross Tax										
Gross Sales										
Belmont										
Number of Taxpayers	71					5	4	40		
Gross Tax	1,528,743					14,452	53,026	1,084,921		
Gross Sales	22,995,930					433,669	768,046	15,611,692		
Belzoni										
Number of Taxpayers	93				4		7	53		
Gross Tax	2,260,249				48,024		168,601	1,432,944		
Gross Sales	36,951,212				686,056		5,488,848	21,901,413		
Benoit										
Number of Taxpayers	9							5		
Gross Tax	149,286							95,852		
Gross Sales	2,391,399							1,618,563		
Bentonia	_,,							,,,,,,,,,,,,,,,,,,,,,,,,,,,,,,,,,,,,,,,		
Number of Taxpayers	23							14		
Gross Tax	1,513,558							217,031		
Gross Sales	21,652,952							3,100,448		
Beulah										
Number of Taxpayers										
Gross Tax										
Gross Sales										
Big Creek										
Number of Taxpayers	4									
Gross Tax	18,630									
Gross Sales	270,519									
Biloxi										
Number of Taxpayers	1,146				79	33	78	530	5	
Gross Tax	59,535,358				510,843	550,871	1,121,190	31,685,903	2,366	2,909,68
Gross Sales	870,391,859				7,297,754	8,161,063	17,629,672	460,682,559	33,804	41,566,89
Blue Mountain										
Number of Taxpayers	21							14		
Gross Tax	579,083							486,133		
Gross Sales	8,547,039							7,042,825		
Blue Springs										
Number of Taxpayers	10									
Gross Tax	160,639									
Gross Sales	2,294,843									
Bolton	2,207,070									
Number of Taxpayers	32						5	8		
Gross Tax	620,243						139,603	240,137		
Gross Sales	13,243,999						6,318,662	3,437,773		
Booneville										
Number of Taxpayers	316				13			191		
Gross Tax	9,403,746				135,279	66,231	55,654	6,614,837		
Gross Sales	140,055,826				1,932,563	1,043,810	1,001,531	97,378,577		
Boyle										
Number of Taxpayers	36						8	17		
Gross Tax	945,669						385,948	399,869		
Gross Sales	30,588,829						21,314,973	6,438,164		

Finance &	Real Estate, Rental & Leasing	Professional, Scientific, Technical Services	Management of Companies, Enterprises	Administrative Support, Waste Management, Remediation	Educational Services	Health Care & Social Assistance	Arts, Entertainment, Recreation	Accommodations & Food Services	Other Services	Public Adminstration	
Insurance	Leasing	Services	Enterprises	Remediation	Services	Assistance	Recreation	& Food Services	Other Services	Adminstration	Bay St. Louis
	16	5					20	73	25		Number of Taxpayers
	100,348	20,696					63,485	2,320,550	188,210		Gross Tax
	1,433,541	295,662					906,932	33,150,711	2,688,847		Gross Sales
											Beaumont
											Number of Taxpayers
											Gross Tax
											Gross Sales
											Beauregard
											Number of Taxpayers
											Gross Tax
											Gross Sales
											Belmont
								16			Number of Taxpayers
								187,546			Gross Tax
								2,679,232			Gross Sales
								45			Belzoni
								15			Number of Taxpayers
								190,208			Gross Tax
								2,717,257			Gross Sales
											Benoit Number of Taxpayers
											Gross Tax
											Gross Sales
											Bentonia
											Number of Taxpayers
											Gross Tax
											Gross Sales
											Beulah
											Number of Taxpayers
											Gross Tax
											Gross Sales
											Big Creek
											Number of Taxpayers
											Gross Tax
											Gross Sales
											Biloxi
5		16		13		14			67	6	Number of Taxpayers
7,009		39,415		190,489		211			988,557	181,676	Gross Tax
100,132	14,029,450	563,074		2,721,278		3,008	19,066,778	234,808,123	14,168,878	2,595,376	Gross Sales
											Blue Mountain
									4,119		Number of Taxpayers Gross Tax
									58,839		Gross Sales
									30,039		Blue Springs
											Number of Taxpayers
											Gross Tax
											Gross Sales
											Bolton
								5			Number of Taxpayers
								2,270			Gross Tax
								32,431			Gross Sales
											Booneville
	4							41	26		Number of Taxpayers
	79,910							1,082,045	565,863		Gross Tax
	1,141,572							15,457,786	8,146,712		Gross Sales
											Boyle
									4		Number of Taxpayers
									34,413		Gross Tax
									991,119		Gross Sales

			Mining, Quarrying,						-	
	Total for City	Forestry, Fishing, Hunting	Oil & Gas Extraction	Utilities	Construction	Manufacturing	Wholesale Trade	Retail Trade	Transportation & Warehousing	Informatio
Brandon	Total for City	nunting	EXTRACTION	Otilities	Construction	Manufacturing	willolesale ITaue	Retail Hade	wateriousing	Illioilliatio
Number of Taxpayers	606				53	23	56	290		
Gross Tax	31,479,921				395,553	124,184		22,174,147		
Gross Sales	520,899,996				5,658,080	1,774,059		382,758,928		
Braxton	320,039,930				3,030,000	1,774,039	9,947,101	302,730,920		
Number of Taxpayers	5									
Gross Tax	75,002									
Gross Sales	1,075,010									
	1,073,010									
Brookhaven	603		5		24	22	26	345		
Number of Taxpayers										
Gross Tax	30,284,053		141,601		221,319	330,305		21,884,483		
Gross Sales	472,170,997		2,022,871		3,171,677	5,559,227	22,238,777	341,188,900		
Brooksville										
Number of Taxpayers	27					4		18		
Gross Tax	563,967					4,255		391,646		
Gross Sales	8,215,158					60,792		5,683,791		
Bruce										
Number of Taxpayers	95					4		57		
Gross Tax	2,605,621					9,589		2,060,797		
Gross Sales	43,178,407					136,980	6,753,801	30,287,589		
Bude										
Number of Taxpayers	33							18		
Gross Tax	739,884							573,560		
Gross Sales	10,673,603							8,203,851		
Burnsville										
Number of Taxpayers	45							30		
Gross Tax	771,396							568,290		
Gross Sales	12,171,060							8,120,497		
Byhalia										
Number of Taxpayers	143				9	7	10	81		
Gross Tax	3,952,257				38,116	26,341	166,017	2,863,291		
Gross Sales	57,242,336				544,508	376,303	2,378,818	41,142,759		
Byram										
Number of Taxpayers	225				17	11	17	100		
Gross Tax	9,606,244				249,495	15,311	196,515	5,780,268		
Gross Sales	141,736,306				3,564,209	218,727	2,810,782	86,582,814		
Caledonia										
Number of Taxpayers	32							14		
Gross Tax	824,039							512,597		
Gross Sales	11,800,470							7,322,813		
Calhoun City										
Number of Taxpayers	74							53		
Gross Tax	1,654,770							1,220,554		
Gross Sales	25,493,866							19,133,214		
Canton										
Number of Taxpayers	444				14	12	50	251		
Gross Tax	13,917,647				85,009	54,252	707,195	9,046,745		
Gross Sales	214,217,372				1,214,416	775,028	19,529,320	134,799,107		
Carrollton										
Number of Taxpayers	18							11		
Gross Tax	366,178							266,023		
Gross Sales	5,241,440							3,800,328		
Carthage										
Number of Taxpayers	195				6	6	15	113		
Gross Tax	8,375,057				36,549	98,073	298,547	6,422,510		
Gross Sales	127,412,759				522,122			95,894,296		
Cary	, -,				,,	, ,	, , ,	, ,==0		
	7									
Number of Taxpavers	•							I		
Number of Taxpayers Gross Tax	69,074									

		Professional,	Administrative							
	Real Estate,	Scientific,	Management of Support, Waste		Health Care &	Arts,				
Finance &	Rental &	Technical	Companies, Management,	Educational	Social	Entertainment,	Accommodations		Public	
Insurance	Leasing	Services	Enterprises Remediation	Services	Assistance	Recreation	& Food Services	Other Services	Adminstration	
										Brandon
	6	22	23		7	6	63	48		Number of Taxpayers
	73,569	33,568	443,470		0	12,879	3,343,662	1,726,875		Gross Tax
	1,050,983	479,536	6,335,281		0		47,766,605	24,669,637		Gross Sales
	.,,-	,				,	,,			Braxton
										Number of Taxpayers
										Gross Tax
										Gross Sales
										Brookhaven
	16	5	6		7			49		Number of Taxpayers
	308,172	11,627	138,351		0	,		1,614,541		Gross Tax
	4,402,454	166,099	1,976,445		0	123,432	43,800,489	23,122,642		Gross Sales
										Brooksville
										Number of Taxpayers
										Gross Tax
										Gross Sales
										Bruce
							11	10		Number of Taxpayers
							166,951	25,136		Gross Tax
							2,385,007	367,703		Gross Sales
								<u> </u>		Bude
							6			Number of Taxpayers
							34,933			Gross Tax
							499,045			Gross Sales
							499,043			Burnsville
							-			
							5			Number of Taxpayers
							11,200			Gross Tax
							159,997			Gross Sales
										Byhalia
							15	15		Number of Taxpayers
							241,611	126,542		Gross Tax
							3,451,585	1,808,733		Gross Sales
										Byram
			4				38	27		Number of Taxpayers
			152,856				1,502,237	785,438		Gross Tax
			2,183,661				21,460,526	11,220,543		Gross Sales
										Caledonia
							4	4		Number of Taxpayers
							83,709	13,203		Gross Tax
							1,195,845	188,611		Gross Sales
										Calhoun City
							7			Number of Taxpayers
							58,268			Gross Tax
							832,401			Gross Sales
							*			Canton
	6	5	5		4	6	62	22		Number of Taxpayers
	77,151	76,812	33,828		0			283,273		Gross Tax
	1,102,161	1,097,321	483,261		0	166,551	32,129,839	4,046,759		Gross Sales
										Carrollton
										Number of Taxpayers
										Gross Tax
										Gross Sales
										Carthage
							23	16		Number of Taxpayers
							832,114	249,454		Gross Tax
							11,887,340	3,568,161		Gross Sales
										Cary
										Number of Taxpayers
										Gross Tax
										Gross Sales
			-		-					

		Agriculture, M	lining, Quarrying,							
		Forestry, Fishing,	Oil & Gas						Transportation &	
	Total for City	Hunting	Extraction	Utilities	Construction	Manufacturing	Wholesale Trade	Retail Trade	Warehousing	Information
Centreville										
Number of Taxpayers	38							24		
Gross Tax	1,206,366							990,313		
Gross Sales	17,777,056							14,570,097		
Charleston										
Number of Taxpayers	114					4		66		
Gross Tax	1,767,508					12,801		1,219,190		
Gross Sales	25,862,521					182,865		17,688,742		
Chunky	,,					,				
Number of Taxpayers	8									
Gross Tax	48,659									
Gross Sales	710,947									
Clarksdale	710,547									
Number of Taxpayers	484					12	20	250		
					50,630					
Gross Tax	14,789,041				50,639			9,307,875		
Gross Sales	245,317,483				723,416	11,992,784	31,718,658	138,914,758		
Cleveland										
Number of Taxpayers	473				25			266		
Gross Tax	18,583,825				498,014			12,938,493		
Gross Sales	288,094,613				7,114,492	2,933,114	18,781,375	194,864,488		
Clinton										
Number of Taxpayers	571				33		60	293		4
Gross Tax	23,303,132				307,286	103,113	311,363	15,329,984		1,617,656
Gross Sales	335,238,675				4,749,582	1,473,038	4,743,263	219,572,555		23,109,373
Coahoma										
Number of Taxpayers	7							4		
Gross Tax	35,885							17,064		
Gross Sales	522,184							250,192		
Coahoma Community College										
Number of Taxpayers										
Gross Tax										
Gross Sales										
Coffeeville										
Number of Taxpayers	40							28		
Gross Tax	605,146							492,999		
Gross Sales	8,769,676							7,044,529		
Coldwater										
Number of Taxpayers	80					5	6	35		
Gross Tax	1,137,505					93,522	14,179	662,206		
Gross Sales	17,430,117					1,339,525		10,192,047		
Collins	,,					, , - 20	,	,,,,,,,,,,,,,,,,,,,,,,,,,,,,,,,,,,,,,,,		
Number of Taxpayers	152						11	91		
Gross Tax	7,341,764						165,257	5,161,739		
Gross Sales	123,952,444						5,481,507	88,687,042		
Columbia							_, ,	, , 50 , 12		
Number of Taxpayers	384		5		17	17	18	199		
Gross Tax	18,001,073		336,357		355,435			11,570,062		
Gross Sales	275,666,958		4,805,338		6,768,371	9,729,337		172,576,075		
Columbus	5,555,550		.,550,000		5,. 55,011	5,725,007	_2,230,004			
Number of Taxpayers	1,148				75	29	78	621	5	6
Gross Tax	49,299,248				750,483			32,677,129		1,885,615
Gross Tax Gross Sales	743,398,133				10,721,191	6,427,302		495,085,537		26,937,352
	143,386,133				10,721,191	0,421,302	56,045,000	490,000,007	137,018	۷۵,۶۵ <i>۱</i> ,۵5۷
Como										
Number of Taxpayers	47					4		30		
Gross Tax	814,645					3,194		364,625		
Gross Sales	12,016,827					45,632		5,235,573		
Corinth										
Number of Taxpayers	708				29			417		(
Gross Tax	31,235,374				298,354	205,600	1,504,128	22,244,184		1,198,048
Gross Sales	473,577,744	I .			4,289,234	2,938,596	32,880,797	331,904,718		17,114,965

								Administrative		Professional,		
					Arts,	Health Care &		Support, Waste	Management of	Scientific,	Real Estate,	
		Public		Accommodations		Social	Educational	Management,	Companies,	Technical	Rental &	Finance &
			044									
		Adminstration	Other Services	& Food Services	Recreation	Assistance	Services	Remediation	Enterprises	Services	Leasing	Insurance
Centreville												
axpayers	Number of Tax			5								
	Gross Tax			19,960								
i	Gross Sales			285,145								
Charlestor												
	Number of To		11	20								
axpayers	Number of Tax		11	20								
	Gross Tax		16,016	176,605								
	Gross Sales		228,796	2,522,922								
Chunky												
axpayers	Number of Tax											
	Gross Tax											
	Gross Sales											
Clarksdale												
axpayers	Number of Tax		47	94	10			6		4	11	
	Gross Tax		283,845	1,811,878	77,551			159,630		2,208	201,794	
•	Gross Sales		4,125,085	25,884,784	1,107,877			2,280,430		31,548	2,882,774	
Cleveland			,,,,,,,,,,		.,,			_,,		21,212	_,,	
axpayers	Number of Tax		19	64	7	9		4		4	10	
	Gross Tax		521,130	2,301,708	2,153	0		79,644		11,493	175,399	
	Gross Sales		7,583,483	32,881,550	30,755	0		1,137,767		164,189	2,507,148	
Clintor												
axnavers	Number of Tax		38	80	6			13		17	5	
unpayoro				3,601,880								
	Gross Tax		920,858	, ,	40,832			147,357		110,441	244,130	
	Gross Sales		13,160,779	51,454,967	583,316			2,105,094		1,577,724	3,487,565	
Coahoma												
axpayers	Number of Tax											
	Gross Tax											
•	Gross Sales											
ommunity College												
axpayers	Number of Tax											
	Gross Tax											
,	Gross Sales											
Coffeeville												
avnavere	Number of Tax			6								
axpayers												
	Gross Tax			18,447								
	Gross Sales			263,522								
Coldwate												
axpayers	Number of Tax		23	6								
	Gross Tax		51,347	34,214								
4	Gross Sales		738,359	488,775								
			7 00,000	100,770								
Collins												
axpayers	Number of Tax		7	24	4							
	Gross Tax		463,018	919,654	88,134							
i.	Gross Sales		6,614,536	13,137,908	1,259,058							
Columbia												
axpavers	Number of Tax		29	65		4		7			7	5
,,	Gross Tax		667,437	1,600,629		0		72,304			188,708	1,187
	Gross Sales		9,547,182	22,866,124		0		1,033,112			2,695,825	49,010
Columbus												
axpayers	Number of Tax		71	179	20	12		12		13	22	
	Gross Tax		1,364,829	6,192,907	78,779	53		298,032		94,260	625,769	
	Gross Sales		19,503,481	88,470,098	1,125,412	755		4,257,606		1,346,571	11,745,286	
	2.000 Guico		.5,555,457	55,415,000	1,120,712	''00		1,201,000		1,040,011	11,170,200	
Como												
axpayers	Number of Tax			8								
	Gross Tax			219,236								
į	Gross Sales			3,131,940								
Corinth												
	Number of Tax		44	107	5	7		7			10	5
	Gross Tax		717,518	3,922,110	40,947	896		82,384			170,240	8
	Gross Sales		10,250,254	56,030,141	584,959	12,801		1,179,342	<u> </u>		2,431,997	113

		Agriculture,	Mining, Quarrying,							
		Forestry, Fishing,	Oil & Gas						Transportation &	
	Total for City	Hunting	Extraction	Utilities	Construction	Manufacturing	Wholesale Trade	Retail Trade	Warehousing	Information
Courtland										
Number of Taxpayers										
Gross Tax										
Gross Sales										
Crawford										
Number of Taxpayers	9							4		
Gross Tax	84,106							40,404		
Gross Sales	1,210,112							577,207		
Crenshaw	.,,									
Number of Taxpayers	25							14		
Gross Tax	284,215							209,757		
Gross Sales	4,143,678							3,048,596		
	4,143,076							3,040,090		
Crosby										
Number of Taxpayers	6									
Gross Tax	192,214									
Gross Sales	2,754,269									
Crowder										
Number of Taxpayers	10									
Gross Tax	99,090									
Gross Sales	1,446,469									
Cruger										
Number of Taxpayers	7							5		
Gross Tax	32,583							14,800		
Gross Sales	467,729							211,430		
Crystal Springs										
Number of Taxpayers	152				5	5	5 10	80		
Gross Tax	3,906,657				18,140	9,320	8,080	2,816,626		
Gross Sales	58,943,409				259,139	133,143	144,775	43,232,211		
Decatur										
Number of Taxpayers	35							19		
Gross Tax	792,762							606,546		
Gross Sales	11,540,121							8,728,391		
DeKalb										
Number of Taxpayers	59						6	32		
Gross Tax	1,386,726						40,708	1,115,427		
Gross Sales	21,559,992						913,411	17,202,325		
Derma										
Number of Taxpayers	20							12		
Gross Tax	293,886							235,663		
Gross Sales	4,627,641							3,437,167		
Diamondhead	.,-=-,									
Number of Taxpayers	89				7		5	35		
Gross Tax	2,549,157				11,365		1,559	1,553,934		
Gross Sales	36,645,855				162,360		22,272	22,199,057		
D'Iberville	55,545,550				102,000		,-1 <i>-</i>	22,100,007		
Number of Taxpayers	401				25	15	5 17	189		
Gross Tax	34,130,564				105,077			25,824,590		1,275,44
Gross Tax Gross Sales	513,348,622				1,501,100			393,380,085		18,220,630
D'Lo	010,040,022				1,501,100	0,004,100	, 5,0 9 0,041	090,000,000		10,220,030
	40									
Number of Taxpayers	116 006							9		
Gross Tax	116,906							69,260		
Gross Sales	1,702,184							1,006,585		
Doddsville										
Number of Taxpayers	6									
Gross Tax	33,498									
Gross Sales	480,896									
Drew										
Number of Taxpayers	29							18		
Tunniber of Tunpuyere										
Gross Tax	496,063							272,448		

		Professional,		Administrative							
- : 0	Real Estate,	Scientific,	Management of	Support, Waste		Health Care &	Arts,			D. 1.11	
Finance & Insurance	Rental & Leasing	Technical Services	Companies, Enterprises	Management, Remediation	Educational Services	Social Assistance	Entertainment, Recreation	Accommodations & Food Services	Other Services	Public Adminstration	
mourance	Leading	CCIVIOCS	Enterprises	Remediation	CCIVIOCS	Addictance	Redication	a i oou ociviocs	Other dervices	Administration	Courtland
											Number of Taxpayers
											Gross Tax
											Gross Sales
											Crawford
											Number of Taxpayers
											Gross Tax
											Gross Sales
											Crenshaw
								5			Number of Taxpayers
								19,727			Gross Tax
								281,815			Gross Sales
											Crosby
											Number of Taxpayers
											Gross Tax
											Gross Sales
											Crowder
											Number of Taxpayers Gross Tax
											Gross Tax Gross Sales
											Gross Sales Cruger
											Number of Taxpayers
											Gross Tax
											Gross Sales
											Crystal Springs
								25	14		Number of Taxpayers
								467,780	114,584		Gross Tax
								6,682,572	1,636,916		Gross Sales
											Decatur
									4		Number of Taxpayers
									10,917		Gross Tax
									155,964		Gross Sales
											DeKalb
								9	6		Number of Taxpayers
								56,027	38,000		Gross Tax
								800,380	542,860		Gross Sales
											Derma
									4		Number of Taxpayers
									3,562		Gross Tax
									50,887		Gross Sales
							4	23			Diamondhead Number of Taxpayers
							51,936				Gross Tax
							741,939				Gross Sales
							7 11,000	10,011,100			D'Iberville
	7	8				4	6	77	42		Number of Taxpayers
	170,977					0			834,700		Gross Tax
	2,442,522					0			11,924,281		Gross Sales
		,					•				D'Lo
											Number of Taxpayers
											Gross Tax
											Gross Sales
											Doddsville
											Number of Taxpayers
											Gross Tax
											Gross Sales
											Drew
								5			Number of Taxpayers
								7,200			Gross Tax
								102,851			Gross Sales

			lining, Quarrying,							
	Table 20	Forestry, Fishing,	Oil & Gas	I partie			140.		Transportation &	
	Total for City	Hunting	Extraction	Utilities	Construction	Manufacturing	Wholesale Trade	Retail Trade	Warehousing	Information
Duck Hill										
Number of Taxpayers	20							13		
Gross Tax	252,310							168,913		
Gross Sales	3,714,020							2,413,043		
Dumas										
Number of Taxpayers	5									
Gross Tax	62,436									
Gross Sales	1,025,930									
Duncan										
Number of Taxpayers	7									
Gross Tax	20,931									
Gross Sales	311,071									
Durant										
Number of Taxpayers	62						5	40		
Gross Tax	1,590,075						59,793	1,296,063		
Gross Sales	24,601,129						854,187	19,552,707		
East Mississippi Community C							334,107	10,002,707		
Number of Taxpayers	2.1090									
Gross Tax										
Gross Sales										
Ecru										
Number of Taxpayers	40							22		
Gross Tax	760,965							511,091		
Gross Sales	11,075,416							7,301,293		
Eden										
Number of Taxpayers										
Gross Tax										
Gross Sales										
Edwards										
Number of Taxpayers	32						4	12		
Gross Tax	397,154						300	250,208		
Gross Sales	5,712,138						4,279	3,592,468		
Ellisville	, ,						,			
Number of Taxpayers	148		5		7		5	76		
Gross Tax	5,727,688		1,100,923		6,908		245,976	2,606,562		
Gross Sales	84,187,285		15,727,469		98,685		3,736,415	38,363,777		
	04,107,203		15,727,409		90,000	'	3,730,413	30,303,777		
Enterprise	40									
Number of Taxpayers	16							11		
Gross Tax	297,424							218,506		
Gross Sales	4,309,790							3,121,514		
Ethel										
Number of Taxpayers	7									
Gross Tax	81,433									
Gross Sales	1,167,056									
Eupora										
Number of Taxpayers	108				6			71		
Gross Tax	2,094,579				32,705			1,297,006		
Gross Sales	30,616,433				467,214			18,682,183		
Falcon										
Number of Taxpayers	4									
Gross Tax	7,758									
Gross Sales	111,942									
	111,942									
Farmington								,.		
Number of Taxpayers	21							11		
Gross Tax	227,003							83,089		
Gross Sales	3,273,409							1,196,061		
Faulkner										
Number of Taxpayers	17							7		
Gross Tax	369,461							202,964		
	5,715,696				1			3,163,139		

		Professional,		Administrative							
	Real Estate,	Scientific,	Management of	Support, Waste		Health Care &	Arts,				
Finance &	Rental &	Technical	Companies,	Management,	Educational	Social	Entertainment,	Accommodations		Public	
Insurance	Leasing	Services	Enterprises	Remediation	Services	Assistance	Recreation	& Food Services	Other Services	Adminstration	
											Duck Hill
											Number of Taxpayers
											Gross Tax
											Gross Sales
											Dumas
											Number of Taxpayers
											Gross Tax
											Gross Sales
											Duncan
											Number of Taxpayers
											Gross Tax
											Gross Sales
											Durant
								7	4		Number of Taxpayers
								32,952	45,280		Gross Tax
								470,745	646,854		Gross Sales
										Eas	st Mississippi Community College
											Number of Taxpayers
											Gross Tax
											Gross Sales
											Ecru
								6	6		Number of Taxpayers
								134,392	6,179		Gross Tax
								1,919,891	88,269		Gross Sales
											Eden
											Number of Taxpayers
											Gross Tax
											Gross Sales
											Edwards
								8	5		Number of Taxpayers
								7,254	26,255		Gross Tax
								103,624	375,071		Gross Sales
											Ellisville
								24	13		Number of Taxpayers
								846,178	278,729		Gross Tax
								12,088,257	4,001,543		Gross Sales
								12,000,207	4,001,040		
											Enterprise
											Number of Taxpayers
											Gross Tax
											Gross Sales
											Ethe
											Number of Taxpayers
											Gross Tax
											Gross Sales
											Eupora
								13	6		Number of Taxpayers
								338,412	12,722		Gross Tax
								4,834,452	181,745		Gross Sales
								.,,			Falcon
											Number of Taxpayers
											Gross Tax
											Gross Sales
											Farmington
											Number of Taxpayers
											Gross Tax
											Gross Sales
											Faulkner
											Number of Taxpayers
											Gross Tax
											Gross Sales

		Agriculture,	Mining, Quarrying,							
		Forestry, Fishing,	Oil & Gas						Transportation &	
	Total for City	Hunting	Extraction	Utilities	Construction	Manufacturing	Wholesale Trade	Retail Trade	Warehousing	Information
Fayette										
Number of Taxpayers	64						4	34		
Gross Tax	1,027,820						257	731,469		
Gross Sales	14,802,935						3,674	10,449,564		
Flora										
Number of Taxpayers	76							50		
Gross Tax	1,660,953							1,193,553		
Gross Sales	24,146,863							17,354,622		
Florence										
Number of Taxpayers	139					4	16	72		
Gross Tax	4,134,237					67,680	361,028	2,259,046		
Gross Sales	62,508,678					966,857		34,742,149		
Flowood	,,						-,,			
Number of Taxpayers	801		4		69	32	57	377	4	6
Gross Tax	58,541,646		29,426		480,015	1,881,533		39,596,030	123,594	1,216,032
Gross Sales	862,257,856		420,365		6,857,354	26,972,907	40,216,591	583,960,683	1,765,625	17,371,880
Forest										
Number of Taxpayers	267				10	6		154		
Gross Tax	12,050,618				67,356	102,361		8,787,906		
Gross Sales	189,129,694				962,229	1,557,299	11,028,878	136,620,007		
French Camp										
Number of Taxpayers	4									
Gross Tax	89,028									
Gross Sales	1,289,453									
Friars Point										
Number of Taxpayers	17							10		
Gross Tax	122,069							54,101		
Gross Sales	1,787,826							772,870		
Fulton										
Number of Taxpayers	198				12	7	11	100		
Gross Tax	7,477,865				97,106	15,689		5,494,464		
	113,647,881							82,557,425		
Gross Sales	113,047,001				1,399,807	472,319	1,562,204	62,557,425		
Gattman										
Number of Taxpayers										
Gross Tax										
Gross Sales										
Gautier										
Number of Taxpayers	299				24	10	19	155		
Gross Tax	11,177,247				403,883	160,268	95,935	7,624,065		
Gross Sales	166,943,639				5,769,755	2,217,592	1,396,075	115,513,967		
Georgetown										
Number of Taxpayers	12							6		
Gross Tax	220,688							186,761		
Gross Sales	3,167,958							2,668,018		
Glen										
Number of Taxpayers	10							5		
Gross Tax	123,836							79,958		
Gross Sales	1,773,860							1,142,256		
Glendora	.,. / 5,530							1, 1, 2,230		
Number of Taxpayers	9							6		
Gross Tax	27,417							6,114		
Gross Sales	393,675							87,342		
Gloster										
Number of Taxpayers	36							23		
Gross Tax	728,692							566,507		
Gross Sales	10,532,890							8,165,053		
0.11										
Golden					and the second s			1		
Golden Number of Taxpayers	22							12		
	22 317,231							12 214,665		

	Real Estate,	Professional, Scientific,	Management of	Administrative Support, Waste		Health Care &	Arts,				
Finance &	Rental &	Technical	Companies,	Management,	Educational	Social	Entertainment,	Accommodations		Public	
Insurance	Leasing	Services	Enterprises	Remediation	Services	Assistance	Recreation	& Food Services	Other Services	Adminstration	
											Fayette
								16	6		Number of Taxpayers
								52,191	6,170		Gross Tax
								745,593	88,138		Gross Sales
											Flora
								7	5		Number of Taxpayers
								149,225	84,084		Gross Tax
								2,131,790	1,201,199		Gross Sales
											Florence
								15	17		Number of Taxpayers
								619,583	158,584		Gross Tax
								8,851,183	2,265,480		Gross Sales
											Flowood
	18	19		21		26			47		Number of Taxpayers
	168,570	164,458		1,017,270		16,214	7,936		2,064,868		Gross Tax
	2,408,142	2,349,393		14,533,855		231,629	113,370	115,575,245	29,498,121		Gross Sales
											Forest
								40	23		Number of Taxpayers
								1,474,483	321,640		Gross Tax
								21,064,038	4,658,211		Gross Sales
											French Camp
											Number of Taxpayers
											Gross Tax
											Gross Sales
											Friars Point
											Number of Taxpayers
											Gross Tax
											Gross Sales
											Fulton
						4	4		17		Number of Taxpayers
						0			144,386		Gross Tax
						0	311,527	14,201,496	2,063,528		Gross Sales
											Gattman
											Number of Taxpayers
											Gross Tax
											Gross Sales
							_				Gautier
	12			6			5		23		Number of Taxpayers
	84,589			49,099			35,913		242,174		Gross Tax
	1,208,420			701,415			513,044	18,239,706	3,459,634		Gross Sales
											Georgetown Number of Taxpayers
											Gross Tax
											Gross Sales
											Gross Sales Glen
											Number of Taxpayers
											Gross Tax
											Gross Sales
											Glendora
											Number of Taxpayers
											Gross Tax
											Gross Sales
											Gloster
								7			Number of Taxpayers
								9,905			Gross Tax
								141,496			Gross Sales
								171,400			Golden
											Number of Taxpayers
											Gross Tax
											Gross Sales
											EO.

		Agriculture,	Mining, Quarrying,							
		Forestry, Fishing,	Oil & Gas						Transportation &	
	Total for City	Hunting	Extraction	Utilities	Construction	Manufacturing	Wholesale Trade	Retail Trade	Warehousing	Information
Goodman										
Number of Taxpayers	19							11		
Gross Tax	221,755							116,271		
Gross Sales	3,180,983							1,661,014		
Greenville										
Number of Taxpayers	1,024				36	31	87	556	6	
Gross Tax	33,773,691				338,087	629,909	807,105	23,202,472	7,862	2,237,08
Gross Sales	501,333,842				4,829,810	10,149,396	12,499,313	345,468,624	112,316	31,958,36
Greenwood										
Number of Taxpayers	628				31	18	49	350		
Gross Tax	25,268,795				189,925	321,128	3,510,728	15,330,613		
Gross Sales	415,826,815				4,507,388	7,742,472	76,274,319	239,024,989		
Grenada										
Number of Taxpayers	515				24	17	32	283		
Gross Tax	22,908,453				141,708			16,167,080		
Gross Sales	357,169,629				2,024,398	2,469,194		251,973,873		
Gulfport	557,108,028				2,024,090	2,400,104	10,210,010	201,010,013		
	0.404				470	00	4.40	1 000	20	
Number of Taxpayers	2,104				1 590 599			1,023	20	1 000 63
Gross Tax	108,343,495				1,589,588	2,252,186		70,846,065	523,086	4,980,63
Gross Sales	1,627,246,919				22,742,897	32,217,194	37,400,570	1,075,230,122	7,749,221	71,155,92
Gunnison										
Number of Taxpayers	10							5		
Gross Tax	46,238							25,384		
Gross Sales	665,199							362,626		
Guntown										
Number of Taxpayers	44							28		
Gross Tax	967,864							697,037		
Gross Sales	14,236,336							10,041,375		
Hatley										
Number of Taxpayers	4									
Gross Tax	24,235									
Gross Sales	350,273									
Hattiesburg										
Number of Taxpayers	1,888				74	59	122	989	8	
Gross Tax	119,332,831				546,415	1,441,830	6,020,706	79,627,178	27,286	4,115,42
Gross Sales	1,809,764,746				7,806,673			1,202,152,647	389,805	58,791,72
Hazlehurst	, , ,				, ,	, ,	, ,		,	, ,
Number of Taxpayers	153				4		10	88		
Gross Tax	6,701,197				141,828		213,330	4,808,506		
Gross Sales	96,514,254				2,026,111		3,092,003	69,147,962		
	90,014,204				2,020,111		3,092,003	09,147,902		
Heidelberg								07		
Number of Taxpayers	1 727 001						6	27		
Gross Tax	1,737,901						333,638	566,733		
Gross Sales	25,078,750						4,766,255	8,165,879		
Hernando										
Number of Taxpayers	438			4	42			204		
Gross Tax	15,461,755			325,848	591,084			10,479,443		
Gross Sales	229,178,077			5,320,592	8,444,057	2,210,772	18,050,468	149,958,256		
Hickory										
Number of Taxpayers	21							15		
Gross Tax	275,493							193,140		
Gross Sales	4,024,603							2,807,851		
Hickory Flat								8		
Hickory Flat Number of Taxpayers	17							1		
	17 281,498							208,987		
Number of Taxpayers	281,498									
Number of Taxpayers Gross Tax Gross Sales								208,987 3,012,102		
Number of Taxpayers Gross Tax Gross Sales Hinds Jr. College	281,498 4,104,034									
Number of Taxpayers Gross Tax Gross Sales	281,498									

Finance &	Real Estate,	Professional, Scientific, Technical	Administrative Management of Support, Waste Companies, Management,		Health Care &	Arts, Entertainment,	Accommodations		Public	
Insurance	Leasing	Services	Enterprises Remediation	Services	Assistance	Recreation	& Food Services	Other Services	Adminstration	
							-			Goodman
							5			Number of Taxpayers
							15,018 214,545			Gross Tax Gross Sales
							214,545			Greenville
	11	7	1	4	9	19	152	83		Number of Taxpayers
	208,889	32,155			0			1,151,974		Gross Tax
	3,036,689	459,353	3,432,24		0			17,174,444		Gross Sales
	-,,	,	-,,			,	,			Greenwood
	10	4		8		7	85	52		Number of Taxpayers
	517,008	33,161	38,63			19,057		865,172		Gross Tax
	8,283,162	473,728	551,94	3		272,239	36,692,529	12,413,116		Gross Sales
										Grenada
4	5			4	6	7	77	49		Number of Taxpayers
1,648	388,288		178,55	0	0	14,612	2,784,004	870,732		Gross Tax
23,540	5,546,965		2,550,71	7	0	208,749	39,771,493	12,468,360		Gross Sales
										Gulfport
4	60	22	3	8	28	21	295	156	4	Number of Taxpayers
1,597	2,805,107	409,763	801,40	5	34,972	185,684	14,850,824	3,771,667	17,952	Gross Tax
22,812	41,687,382	5,853,761	11,448,64	6	499,599	2,652,634	212,154,633	53,994,037	256,460	Gross Sales
										Gunnison
										Number of Taxpayers
										Gross Tax
										Gross Sales
										Guntown
										Number of Taxpayers
										Gross Tax
										Gross Sales
										Hatley
										Number of Taxpayers
										Gross Tax Gross Sales
										Hattiesburg
10	28	17	2	6 13	29	27	364	102	4	Number of Taxpayers
26,615	2,130,811	299,878	568,40					3,810,455	91,975	Gross Tax
380,213	36,997,142	4,283,964	8,135,08					54,465,600	1,313,922	Gross Sales
										Hazlehurst
							29	13		Number of Taxpayers
							790,381	170,804		Gross Tax
							11,291,158	2,440,053		Gross Sales
										Heidelberg
										Number of Taxpayers
										Gross Tax
										Gross Sales
										Hernando
	4	9		7		4	61	24		Number of Taxpayers
	18,625	5,171	25,69	2		1,438	1,968,788	221,625		Gross Tax
	266,079	73,873	367,02	2		20,547	28,125,549	3,166,071		Gross Sales
										Hickory
										Number of Taxpayers
										Gross Tax
										Gross Sales
										Hickory Flat
							5			Number of Taxpayers
							9,612			Gross Tax
							137,315			Gross Sales
										Hinds Jr. College
										Number of Taxpayers
										Gross Tax
			<u> </u>		<u> </u>			<u> </u>		Gross Sales

		Forestry, Fishing,	Oil & Gas						Transportation &	
	Total for City	Hunting	Extraction	Utilities	Construction	Manufacturing	Wholesale Trade	Retail Trade	Warehousing	Information
Hollandale										
Number of Taxpayers	46						4	18		
Gross Tax	853,390						84	568,244		
Gross Sales	13,178,300						1,195	8,297,530		
Holly Springs										
Number of Taxpayers	246				13	9	9	145		
Gross Tax	6,122,945				24,519			4,390,729		
Gross Sales	88,867,885				350,271	961,918		63,184,699		
Horn Lake	00,007,000				000,271	001,010	001,120	00,104,000		
Number of Taxpayers	425				21	14	53	207		
Gross Tax	21,096,793				308,247			12,929,919		
Gross Sales	303,822,107				4,422,505	2,367,954	13,254,224	185,288,736		
Houlka										
Number of Taxpayers	22							14		
Gross Tax	554,310							424,070		
Gross Sales	8,512,484							6,597,374		
Houston										
Number of Taxpayers	175				6	6	13	95		
Gross Tax	5,314,993				37,975	26,402	123,773	3,928,135		
Gross Sales	81,705,626				542,497	384,941	2,669,280	60,337,415		
Indianola										
Number of Taxpayers	257				7	6	16	148		
Gross Tax	8,543,393				6,732	83,692	444,372	5,724,643		
Gross Sales	140,004,178				96,173	1,648,329	19,179,930	85,434,472		
Inverness										
Number of Taxpayers	29							7		
Gross Tax	335,313							114,230		
Gross Sales	5,235,837							1,764,239		
Isola										
Number of Taxpayers	15							6		
Gross Tax	165,279							67,587		
Gross Sales	3,855,162							1,341,893		
Itta Bena	0,000,102							1,041,000		
Number of Taxpayers	53							29		
Gross Tax	699,686							461,613		
Gross Sales	10,121,197							6,690,324		
luka	454						40			
Number of Taxpayers	151				4		13	86		
Gross Tax	3,978,670				27,736		152,958	2,631,608		235,4
Gross Sales	59,391,723				414,620		3,080,727	37,605,356		3,364,18
Jackson										
Number of Taxpayers	5,116		18		235			2,260	20	:
Gross Tax	181,729,049		268,739		2,508,040			112,429,661	7,480	10,702,2
Gross Sales	2,814,704,825		3,907,449		35,858,318	31,558,126	164,953,980	1,794,498,571	106,860	152,888,6
Jonestown										
Number of Taxpayers	17							10		
Gross Tax	123,436							58,722		
Gross Sales	1,790,055							843,563		
Jumpertown										
Number of Taxpayers										
Gross Tax										
Gross Sales										
Kilmichael										
Number of Taxpayers	18							14		
Gross Tax	336,970							269,158		
Gross Sales	4,833,046							3,845,113		
Kosciusko	1,000,040							3,310,110		
Number of Taxpayers	281				13	10	12	171		
Gross Tax	10,733,856				74,459			7,737,139		
	10.733.000	1			. /4.409	ZZZ. 1U5	402.019	1.131.139		

		Professional,		Administrative							
	Real Estate,	Scientific,	Management of	Support, Waste		Health Care &	Arts,				
Finance &	Rental &	Technical	Companies,	Management,	Educational	Social		Accommodations		Public	
Insurance	Leasing	Services	Enterprises	Remediation	Services	Assistance	Recreation	& Food Services	Other Services	Adminstration	
											Hollandale
								11	7		Number of Taxpayers
								65,382	41,604		Gross Tax
								934,027	1,220,847		Gross Sales
											Holly Springs
							5	40	16		Number of Taxpayers
							1,283	890,169	69,817		Gross Tax
							18,328	12,716,704	997,381		Gross Sales
											Horn Lake
	6			5				67	39		Number of Taxpayers
	201,689			42,146				4,121,871	815,257		Gross Tax
	2,881,266			602,083				58,883,865	11,646,526		Gross Sales
											Houlka
											Number of Taxpayers
											Gross Tax
											Gross Sales
											Houston
							4	23	14		Number of Taxpayers
							1,921	557,012	143,042		Gross Tax
							27,449	7,957,312	2,059,762		Gross Sales
											Indianola
							4	46	19		Number of Taxpayers
							24,803		185,275		Gross Tax
							354,324	14,241,952	2,829,203		Gross Sales
								-			Inverness
								5	9		Number of Taxpayers
								31,253	22,400		Gross Tax
								446,467	321,183		Gross Sales
											Isola Number of Taxpayers
											Gross Tax
											Gross Sales
											Itta Bena
								10	5		Number of Taxpayers
								21,519	22,619		Gross Tax
								307,412	329,772		Gross Sales
								,	,		luka
								23	9		Number of Taxpayers
								715,549	23,806		Gross Tax
								10,222,135	340,241		Gross Sales
											Jackson
13	57	85		78	28	37	96	683	392	14	Number of Taxpayers
288,977	2,548,341	616,413		1,484,004	0	38,359	421,135	23,854,241	7,900,058	603,291	Gross Tax
4,128,241	37,636,876	8,845,969		21,280,579	0	547,984	6,016,603	340,774,765	113,649,299	8,630,909	Gross Sales
											Jonestown
											Number of Taxpayers
											Gross Tax
											Gross Sales
											Jumpertown
											Number of Taxpayers
											Gross Tax
											Gross Sales
											Kilmichael
											Number of Taxpayers
											Gross Tax
											Gross Sales
											Kosciusko
								39	24		Number of Taxpayers
								1,080,112	406,618		Gross Tax
			I			<u> </u>		15,430,177	5,865,882		Gross Sales

		Agriculture, M Forestry, Fishing,	lining, Quarrying, Oil & Gas						Transportation &	
	Total for City	Hunting	Extraction	Utilities	Construction	Manufacturing	Wholesale Trade	Retail Trade	Warehousing	Information
Kossuth										
Number of Taxpayers	8							4		
Gross Tax	221,595							171,954		
Gross Sales	3,178,992							2,456,485		
Lake										
Number of Taxpayers	15							8		
Gross Tax	389,836							262,303		
Gross Sales	5,599,477							3,747,186		
Lambert										
Number of Taxpayers	24							12		
Gross Tax	171,174							83,899		
Gross Sales	2,464,751							1,198,554		
Laurel										
Number of Taxpayers	834		18		33	33	66	456		
Gross Tax	53,750,539		2,149,029		733,270	2,016,752	6,307,124	31,002,021		1,555,41
Gross Sales	819,752,845		30,700,419		10,475,292	36,972,292		477,219,492		22,220,27
Leakesville	,,_		,,		,,	, ,	,,,	,,,		,
Number of Taxpayers	54							33		
Gross Tax	1,535,413							1,094,344		
Gross Sales	22,149,571							15,670,829		
Learned	22,149,371							10,070,029		
Number of Taxpayers										
Gross Tax										
Gross Sales										
Leland										
Number of Taxpayers	124						10	65		
Gross Tax	2,609,985						490,086	1,456,989		
Gross Sales	53,747,568						20,823,180	23,316,316		
Lena										
Number of Taxpayers	4									
Gross Tax	106,710									
Gross Sales	1,538,916									
Lexington										
Number of Taxpayers	89						6	50		
Gross Tax	2,347,271						256,077	1,684,336		
Gross Sales	43,091,620						13,039,014	24,075,219		
Liberty										
Number of Taxpayers	52							36		
Gross Tax	1,191,863							858,605		
Gross Sales	17,454,449							12,360,249		
Long Beach										
Number of Taxpayers	308				34	9	22	145		
Gross Tax	7,262,219				235,742	24,759	159,483	3,508,872		
Gross Sales	106,190,856				3,367,742	353,699	2,303,074	51,461,774		
Louin										
Number of Taxpayers	11							8		
Gross Tax	119,571							74,166		
Gross Sales	1,728,687							1,059,516		
Louise										
Number of Taxpayers	11									
Gross Tax	60,891									
Gross Sales	880,599									
Louisville	,2									
Number of Taxpayers	251				14	12	18	138		
Gross Tax	10,198,443				92,303	135,830		7,440,156		
Gross Sales	158,270,990				1,318,610	2,100,411	5,060,770	117,539,103		
	150,270,990				1,318,610	∠,100,411	5,000,770	117,539,103		
Lucedale	40-					_	-	165		
Number of Taxpayers	183 11,384,275					5 30,931		109 8,424,175		
Gross Tax							744 570	. 0.404.475		

Finance &	Real Estate,	Professional, Scientific, Technical	Management of	Administrative Support, Waste Management,	Educational	Health Care &	Arts,	Accommodations		Public	
Insurance	Leasing	Services	Enterprises	Remediation	Services	Assistance	Recreation	& Food Services	Other Services	Adminstration	
											Kossuth
											Number of Taxpayers
											Gross Tax
											Gross Sales
											Number of Taxpayers
											Gross Tax
											Gross Sales
											Lambert
								7			Number of Taxpayers
								1,593			Gross Tax
								22,750			Gross Sales
											Laurel
	11	7		8		10	7	118	50		Number of Taxpayers
	933,674	6,650		402,455		0	67,925	4,947,826	2,206,140		Gross Tax
	13,338,194	94,994		5,749,364		0	970,357	70,639,638	31,551,755		Gross Sales
											Leakesville
								5	5		Number of Taxpayers
								75,059	71,809		Gross Tax
								1,072,273	1,025,847		Gross Sales
											Learned
											Number of Taxpayers
											Gross Tax
											Gross Sales
							6	20	12		Leland Number of Taxpayers
							3,421		111,647		Gross Tax
							48,878		1,701,259		Gross Sales
							10,010	2,001,000	1,701,200		Lena
											Number of Taxpayers
											Gross Tax
											Gross Sales
											Lexington
								17	8		Number of Taxpayers
								165,567	37,933		Gross Tax
								2,365,240	541,896		Gross Sales
											Liberty
								5			Number of Taxpayers
								96,320			Gross Tax
								1,376,003			Gross Sales
	0			^			^	40	40		Long Beach
	6 93,758			9 293,313			8 1,246		18 272,527		Number of Taxpayers Gross Tax
	1,339,402			4,190,186			17,797		3,893,236		Gross Sales
	1,000,402			4,100,100			17,737	20,474,323	0,000,200		Louin
											Number of Taxpayers
											Gross Tax
											Gross Sales
											Louise
											Number of Taxpayers
											Gross Tax
											Gross Sales
											Louisville
	4							31	25		Number of Taxpayers
	42,556							1,054,797	454,561		Gross Tax
	607,944							15,068,532	7,095,455		Gross Sales
											Lucedale
	4							30	15		Number of Taxpayers
	86,161							1,122,413	244,017		Gross Tax
	1,230,875		<u> </u>					16,034,474	3,487,316		Gross Sales

Lula Number of Taxpayers Gross Tax Gross Sales Lumberton Number of Taxpayers Gross Tax Gross Sales Lyon Number of Taxpayers Gross Tax Gross Tax	8 40,339 583,296 42 888,745 12,971,960 12 260,947 3,740,326 24 367,182	Oil & Gas Extraction	Utilities	Construction	Manufacturing	Wholesale Trade	22 594,791	Transportation & Warehousing	Information
Lula Number of Taxpayers Gross Tax Gross Sales Lumberton Number of Taxpayers Gross Tax Gross Sales Lyon Number of Taxpayers Gross Tax Gross Tax Gross Tax Gross Tax Maben	8 40,339 583,296 42 888,745 12,971,960 12 260,947 3,740,326	Extraction	Utilities	Construction	Manufacturing	Wholesale Trade	22		Information
Number of Taxpayers Gross Tax Gross Sales Lumberton Number of Taxpayers Gross Tax Gross Sales Lyon Number of Taxpayers Gross Tax Gross Tax Maben	40,339 583,296 42 888,745 12,971,960 12 260,947 3,740,326								
Gross Tax Gross Sales Lumberton Number of Taxpayers Gross Tax Gross Sales Lyon Number of Taxpayers Gross Tax Gross Tax Gross Tax Maben	40,339 583,296 42 888,745 12,971,960 12 260,947 3,740,326								
Gross Sales Lumberton Number of Taxpayers Gross Tax Gross Sales Lyon Number of Taxpayers Gross Tax Gross Sales Maben	583,296 42 888,745 12,971,960 12 260,947 3,740,326								
Lumberton Number of Taxpayers Gross Tax Gross Sales Lyon Number of Taxpayers Gross Tax Gross Sales Maben	42 888,745 12,971,960 12 260,947 3,740,326								
Number of Taxpayers Gross Tax Gross Sales Lyon Number of Taxpayers Gross Tax Gross Sales Maben	888,745 12,971,960 12 260,947 3,740,326								
Gross Tax Gross Sales Lyon Number of Taxpayers Gross Tax Gross Sales Maben	888,745 12,971,960 12 260,947 3,740,326								
Gross Sales Lyon Number of Taxpayers Gross Tax Gross Sales Maben	12,971,960 12 260,947 3,740,326						594,791		
Lyon Number of Taxpayers Gross Tax Gross Sales Maben	12 260,947 3,740,326								
Number of Taxpayers Gross Tax Gross Sales Maben	260,947 3,740,326 24						8,578,206		
Gross Tax Gross Sales Maben	260,947 3,740,326 24								
Gross Sales Maben	3,740,326 24			4			5		
Maben	3,740,326 24			19,083			92,622		
Maben	24			272,620			1,323,170		
							.,,		
italiber of Taxpayers							16		
Gross Tax	307.102								
							253,251		
Gross Sales	5,375,278						3,666,973		
Macon									
Number of Taxpayers	114				6		70		
Gross Tax	3,008,842				31,699		2,127,080		
Gross Sales	43,905,719				573,793		30,676,825		
Madison									
Number of Taxpayers	721			70	20	74	366		
Gross Tax	33,098,375			356,992	124,031	254,498	24,087,796		2,467,8
Gross Sales	473,927,886			5,099,887	1,771,867	3,755,540	344,140,436		35,254,4
Magee									
Number of Taxpayers	233			7	6	12	134		
Gross Tax	10,853,637			33,179	19,677	632,235	7,428,505		
Gross Sales	160,156,595			473,985	281,097		107,505,980		
Magnolia	, ,			,	,	, ,			
Number of Taxpayers	71						45		
Gross Tax	1,930,810						985,441		
Gross Sales	35,456,067						14,083,515		
Mantachie					_				
Number of Taxpayers	47				5		26		
Gross Tax	1,085,175				10,908		810,073		
Gross Sales	15,889,842				307,523	426,466	11,572,476		
Mantee									
Number of Taxpayers	7						5		
Gross Tax	141,940						23,967		
Gross Sales	2,074,244						358,775		
Marietta									
Number of Taxpayers	8						6		
Gross Tax	276,090						188,424		
Gross Sales	4,054,953						2,691,776		
Marion									
Number of Taxpayers	53						32		
Gross Tax	1,186,810						783,394		
Gross Sales	18,460,704						12,419,987		
	10,400,704						12,419,907		
Marks						_	,-		
Number of Taxpayers	74					5	45		
Gross Tax	1,227,312					3,135	882,657		
Gross Sales	17,898,489					44,782	12,892,085		
Mathiston									
Number of Taxpayers	31						16		
Gross Tax	982,222						645,219		
Gross Sales	14,145,283						9,217,420		
Mayersville									
Number of Taxpayers	4								
Gross Tax	43,077								
Gross Sales	626,482								

Finance &	Real Estate, Rental &	Professional, Scientific, Technical	Companies,	Administrative Support, Waste Management,	Educational	Health Care &		Accommodations	Other Services	Public		
Insurance	Leasing	Services	Enterprises	Remediation	Services	Assistance	Recreation	& Food Services	Other Services	Adminstration		Lula
											Number of Taxpayers	
											Gross Tax	
											Gross Sales	
											Lumb	berton
								7			Number of Taxpayers	
								60,074			Gross Tax	
								858,195			Gross Sales	
												Lyon
											Number of Taxpayers	
											Gross Tax	
											Gross Sales	
											N	Maben
											Number of Taxpayers	
											Gross Tax	
											Gross Sales	
												Macon
								17	9		Number of Taxpayers	
								331,245	143,195		Gross Tax	
								4,732,077	2,079,522		Gross Sales	
												adison
	6	27		20		8			26		Number of Taxpayers	
	31,279	314,984		138,498		913			237,516		Gross Tax	
	446,838	4,502,273		1,978,536		13,045	1,363,135	62,744,413	3,393,086		Gross Sales	
	-							00				Magee
	5			4				38	18		Number of Taxpayers	
	193,218			23,891				1,610,531	167,610		Gross Tax Gross Sales	
	2,760,262			341,306				23,007,590	2,396,672			ignolia
								9	5		Number of Taxpayers	giiolia
								225,704	12,016		Gross Tax	
								3,225,270	174,465		Gross Sales	
								_,	,			ntachie
								6			Number of Taxpayers	
								91,048			Gross Tax	
								1,300,689			Gross Sales	
											M	Mantee
											Number of Taxpayers	
											Gross Tax	
											Gross Sales	
											Ma	larietta
											Number of Taxpayers	
											Gross Tax	
											Gross Sales	
												Marion
								5	5		Number of Taxpayers	
								68,103	76,047		Gross Tax	
								972,900	1,086,392		Gross Sales	
												Marks
								17			Number of Taxpayers	
								150,837			Gross Tax	
								2,154,808			Gross Sales	
								_				thiston
								5			Number of Taxpayers	
								74,232			Gross Tax	
								1,060,454			Gross Sales	
												ersville
											Number of Taxpayers	
											Gross Tax	
			1			1			I		Gross Sales	

		Agriculture, M	Mining, Quarrying,							
		Forestry, Fishing,	Oil & Gas						Transportation &	
	Total for City	Hunting	Extraction	Utilities	Construction	Manufacturing	Wholesale Trade	Retail Trade	Warehousing	Information
McComb										
Number of Taxpayers	546				19	13	19	313		
Gross Tax	29,822,420				149,883	111,575	931,902	21,613,817		
Gross Sales	445,835,457				2,141,183			325,734,148		
McCool										
Number of Taxpayers	4									
Gross Tax	76,970									
Gross Sales	1,102,033									
McLain	.,,									
Number of Taxpayers	12							10		
Gross Tax	296,283							261,064		
Gross Sales	4,272,229							3,729,479		
Meadville	4,212,223							3,723,473		
Number of Taxpayers	38							27		
Gross Tax	671,751							439,791		
Gross Sales	9,781,112							6,413,951		
Mendenhall										
Number of Taxpayers	123				7			83		
Gross Tax	3,214,271				17,996			2,445,481		
Gross Sales	49,011,253				257,083			36,023,881		
Meridian										
Number of Taxpayers	1,414			5	70	47	100	719	4	12
Gross Tax	83,613,615			2,295,152	826,002	937,384	6,663,902	53,560,029	105,379	2,508,921
Gross Sales	1,274,292,757			41,626,594	11,828,059	13,429,043	106,242,562	812,648,963	1,505,411	35,841,734
Merigold										
Number of Taxpayers	15							8		
Gross Tax	394,751							274,667		
Gross Sales	5,674,922							3,923,809		
Metcalfe										
Number of Taxpayers	6									
Gross Tax	69,275									
Gross Sales	1,006,987									
Mississippi Gulf Coast Commu	unity College									
Number of Taxpayers										
Gross Tax										
Gross Sales										
Mississippi State University										
Number of Taxpayers	22									
Gross Tax	1,980,585									
Gross Sales	28,294,065									
Mississippi Valley State Unive										
Number of Taxpayers	•									
Gross Tax										
Gross Sales										
Mize										
Number of Taxpayers	25							10		
Gross Sales	1,118,990 16,162,944							285,050		
Gross Sales	10, 102,944							4,232,583		
Monticello										
Number of Taxpayers	94					7 077		52		
Gross Tax	2,312,294					7,277		1,597,118		
Gross Sales	33,455,551					240,949		22,950,751		
Montrose										
Number of Taxpayers										
Gross Tax										
Gross Sales										
Moorhead										
Number of Taxpayers	31						5	14		
Gross Tax	534,845						27,338	360,341		

		Professional,	Admin	istrative							
	Real Estate,	Scientific,	Management of Suppor	rt, Waste		Health Care &	Arts,				
Finance &	Rental &	Technical		gement,	Educational	Social		Accommodations		Public	
Insurance	Leasing	Services	Enterprises Reme	diation	Services	Assistance	Recreation	& Food Services	Other Services	Adminstration	
											McComb
	11	5		6		5			46		Number of Taxpayers
	296,578	835		109,347		C			741,951		Gross Tax
	4,236,827	11,935		1,569,592		C	199,528	60,910,083	10,617,286		Gross Sales
											McCool
											Number of Taxpayers
											Gross Tax
											Gross Sales
											McLain
											Number of Taxpayers
											Gross Tax
											Gross Sales
											Meadville
											Number of Taxpayers
											Gross Tax
											Gross Sales
											Mendenhall
								13	10		Number of Taxpayers
								231,742	87,132		Gross Tax
								3,310,602	1,244,749		Gross Sales
											Meridian
8		15		21	5	22			107		Number of Taxpayers
0		136,915		448,498	0		,		2,863,960		Gross Tax
0	31,399,473	1,955,929		6,407,108	0	15	1,425,840	167,880,215	40,927,940		Gross Sales
											Merigold
											Number of Taxpayers
											Gross Tax
											Gross Sales
											Metcalfe
											Number of Taxpayers
											Gross Tax
											Gross Sales
											MS Gulf Coast CC
											Number of Taxpayers
											Gross Tax
											Gross Sales
					13						Mississippi State Univ.
					1,074						Number of Taxpayers Gross Tax
					15,343						Gross Sales
					10,040						MS Valley State Univ.
											Number of Taxpayers
											Gross Tax
											Gross Sales
											Mize
											Number of Taxpayers
											Gross Tax
											Gross Sales
											Monticello
								13	12		Number of Taxpayers
								307,144	49,395		Gross Tax
								4,387,776	705,649		Gross Sales
											Montrose
											Number of Taxpayers
											Gross Tax
											Gross Sales
											Moorhead
								8			Number of Taxpayers
								63,626			Gross Tax
								908,946			Gross Sales
			l .			<u> </u>			<u> </u>		

Part			Agriculture,	Mining, Quarrying,							
Note of Engages										Transportation &	
Multiple Planguage		Total for City	Hunting	Extraction	Utilities	Construction	Manufacturing	Wholesale Trade	Retail Trade	Warehousing	Information
Color Tax Colo	Morgan City										
Montane Mont	Number of Taxpayers										
Method Tissagers 18	Gross Tax										
Monitor of Trangenin 10 7 8 74 76 76 76 76 76 76 76	Gross Sales										
Growte Tax	Morton										
Manuface 18,00 18,00 19,00 1	Number of Taxpayers	129				7	6	;	76		
Mase Park	Gross Tax	2,496,849				29,464	91,635	i	1,693,623		
Manuford Transpayer 329	Gross Sales	38,498,229				829,318	2,178,346	;	25,523,592		
Grows Take 1.96.714 1.96.717 1.95.705 3.91.726 3.91.726 Hamed Rispon Cores State 1.02.726.017 495.926 1.13.765.55 5.190.177 Honder of Rispone 26 1.97.702 1.97.702 1.97.702 Grows State 3.55.703 1.97.702 1.97.702 1.97.702 Honder of Rispone 3.98.703 2.98.702 2.98.702 2.98.702 2.98.702 Montand of Rispone 3.98.703 2.98.702	Moss Point										
Mound Raysum 10,272,077 20,695 11,376,561 13,201,77 10,001,77 10	Number of Taxpayers	339				27	13	19	164		
Number of Targayors 23 15 15 15 15 15 15 15 1	Gross Tax	8,901,110				189,211	62,190	736,678	3,618,751		
Nombord Tangoyon 28	Gross Sales	130,272,007				2,703,017	905,505	11,376,545	51,903,171		
Genes Take	Mound Bayou										
M. Olive	Number of Taxpayers	28							18		
Micholine Micholine Targayurs 30	Gross Tax	244,923							107,120		
Minchar of Targayara 36	Gross Sales	3,551,370							1,536,712		
Minchar of Targayara 36	Mt. Olive										
Consist Tax		36						4	19		
Myrite M											
Number of Tacangeres 12 18 18 18 18 18 18 18											
Number of Texpayers 12 Goos Tax 205,234 Goos Sales 3,6459 Natchez Number of Texpayers 75 Goos Sales 45,06250 Note Sales 1,063,062 Goos Sales 25,06272 Note Albarry Nomber of Texpayers 36 Goos Tax 1,063,062 Goos Sales 25,06272 Note Albarry Nomber of Texpayers 36 Goos Tax 1,064,070 Goos Sales 234,491,38 Nomber of Texpayers 36 Goos Tax 1,064,070 Goos Sales 234,491,38 Nomber of Texpayers 36 Goos Tax 1,064,070 Goos Sales 3,75,025 Goos Sales 7,73,164 Nomber of Texpayers 4,065,070 Nomber of Texpayers 4,065,070 Goos Sales 7,73,164 Nomber of Texpayers 51 Nomber of Texpayers 52 Nomber of Tex		7,007,120							3,001,700		
Gross Sakes 3,845.597		12							6		
National Sales 3,845,697 National Sales Sa											
Namber of Taxpayers 76 23 27 27 40 372 Grees Tax 30,612,466 303,835 42,754 434,265 1,868,609 19,226,540 1.46* Grees Sales 409,962,600 4,340,500 6,162,109 6,442,540 22,247,348 201,275,509 20,888* NetHeton											
Number of Tarpayers		3,645,697							2,400,100		
Gross Tax 30.612.406 303.835 432.754 434.235 1,086,809 19,289,840 1,465 Gross Sales 459,962,860 4,340,095 0,182,196 0,442,504 20,247,448 201278.598 20,881 Number of Taxpayers 75 Gross Tax 1,569,393 20,270 New Albany Number of Taxpayers 384 16,004,107 24,339 173,014 740,189 11,643,550 Gross Sales 22,401,130 3,462,270 2,773,119 11,128,185 102,119,274 New Augusta 16,884,107 243,39 173,014 740,189 11,643,550 Gross Sales 9,705,021 773,014 740,189 11,624,180 11,621,162,74 Number of Taxpayers 23 Gross Tax 466,83 5,705,86 Gross Sales 9,705,021 773,119 11,108,185 156 Gross Tax 466,83 5,705,86 Gross Sales 9,705,021 773,119 11,108,185 162,119,274 New Machron Number of Taxpayers 23 Gross Tax 466,83 5,705,86 Gross Sales 9,705,021 773,119 11,108,185 162,119,274 No.Gardillon Number of Taxpayers 24 Gross Sales 9,208,83 141,003 200,655 6,016,244 No.Gardillon Number of Taxpayers 19 Gross Tax 483,079 Gross Sales 7,300,55 19 Gross Tax 483,079 Gross Sales 7,300,55 19 Gross Tax 483,079 Gross Sales 7,300,55 19 Gross Sales 7,300,55 19 Gross Tax 483,079 G		70.4		00		0.7	0.7		070		
Mumber of Taxpayers 75 75 75 75 75 75 75 7											
Number of Taxpayers 75											
Number of Taxpayers 75 75 75 75 75 75 75 7		459,962,660		4,340,505		6,182,198	6,442,504	28,247,948	291,278,598		20,881,68
Cross Tax											
Cross Sales 25,000,270 291,105 13,015,107											
New Albany Number of Taxpayers											
Number of Taxpayers 384 15 16 14 214		25,600,270					291,105	i	13,015,107		
Gross Tax 15,894,107 242,359 173,614 749,189 11,043,550 Gross Sales 234,491,130 3,462,276 2,773,119 11,128,185 182,119,274 New Augusta 1 2 1 1 2 1 1 2 1 1 2 1 1 2											
New Augusta 3,462,276 2,773,119 11,126,185 162,119,274 11,126,185 162,119,274 11,126,185 162,119,274 11,126,185 162,119,274 11,126,185 162,119,274 11,126,185 12,119,274											
Number of Taxpayers 20 Gross Tax 655,483 Gross Sales 9,705,021 New Hebron Number of Taxpayers 23 Gross Sales 6,729,924 Newthon Number of Taxpayers 141 Gross Tax 5,213,062 Gross Tax 6,513,062 Gross Tax 5,213,062 Gross Sales 77,191,541 No. Carrollton Number of Taxpayers 23 Gross Sales 75,213,062 Gross Sales 75,213,062 Gross Sales 75,213,062 Gross Sales 75,213,062 Gross Tax 5,213,062 Gross Sales 75,213,062 Gross Sales 75,213,062 Gross Tax 5,213,062 Gross Sales 75,213,062 Gross Sales 75,213,062 Gross Sales 75,213,062 Gross Tax 75,213,062 Gross Tax 75,213,062 Gross Tax 75,213,062 Gross Tax 75,213,062 Gross Sales 75,213,062 Gross Sales 75,213,062 Gross Tax 75,213,062 Gross Sales 7	Gross Tax	15,894,107				242,359	173,614	749,169	11,043,550		
Number of Taxpayers 20 20 500,389 50	Gross Sales	234,491,130				3,462,276	2,773,119	11,128,185	162,119,274		
Gross Tax 656,483 Gross Sales 9,705,021 New Hebron 7,362,567 Number of Taxpayers 23 Gross Tax 469,668 Gross Sales 6,729,924 Newton 5,405,466 Mumber of Taxpayers 141 6 6 80 Gross Tax 5,213,062 17,489 9,870 20,347 3,818,372 Gross Sales 77,191,541 250,393 141,003 290,665 66,16,244 No. Carrollton 15 15 15 15 Number of Taxpayers 23 140,842 20,120,31 140,842 20,120,31 Noxapater Number of Taxpayers 19 14 402,481 402,481 402,481 402,481 402,481 6ross Tax 402,881 5,749,723 0akland Number of Taxpayers 2 12 12 12 12 12 12 12 12 12 12 12 12 12 12 12 12 12 <td>New Augusta</td> <td></td>	New Augusta										
Now Hebron 15 15 15 15 15 15 15 1	Number of Taxpayers	20							12		
New Hebron Number of Taxpayers 23 Gross Tax 469,668 Gross Sales 6,729,924 Newton Number of Taxpayers 141 Gross Tax 5,213,062 Gross Sales 77,191,541 No. Carrollton Number of Taxpayers 23 Gross Sales 2,928,831 Noxapater Number of Taxpayers 19 Gross Tax 203,852 Gross Sales 2,928,831 Noxapater Number of Taxpayers 19 Gross Tax 483,079 Gross Sales 7,303,885 Oakland Number of Taxpayers 24 Number of Taxpayers 25 Noxapater Number of Taxpayers 26 Noxapater Number of Taxpayers 27 Noxapater Number of Taxpayers 29 Noxapater 31 Nox	Gross Tax	656,483							500,389		
Number of Taxpayers 23 378,384 378,384 378,384 378,384 378,384 378,384 378,384 378,384 378,384 378,384 378,384 378,384 378,384 378,384 378,384 378,384 378,384 378,385	Gross Sales	9,705,021							7,362,567		
Gross Tax 469,668 Gross Sales 6,729,924 Newton Number of Taxpayers 141 Gross Tax 5,213,062 Gross Sales 77,191,541 No. Carrollton Number of Taxpayers 23 Gross Sales 2,928,831 Noxapater Number of Taxpayers 19 Gross Tax 483,079 Gross Sales 7,303,585 Gross Tax 483,079 Gross Sales 7,303,585 Oakland Number of Taxpayers 24 Number of Taxpayers 25 Number of Taxpayers 26 Number of Taxpayers 27 Number of Taxpayers 28 Number of Taxpayers 29 Number of Taxpayers 20	New Hebron										
Gross Sales 6,729,924 Newton Number of Taxpayers 141 6 6 6 80 Gross Tax 5,213,062 17,489 9,870 20,347 3,818,372 Gross Sales 77,191,541 250,393 141,003 290,665 56,016,244 No. Carrollton Number of Taxpayers 23 15 15 Gross Tax 203,852 2,928,831 2,012,031 Noxapater Number of Taxpayers 19 14 Gross Tax 483,079 402,481 Gross Sales 7,303,585 5,749,723 Oakland Number of Taxpayers 24 12	Number of Taxpayers	23							15		
Newton Number of Taxpayers 141 6 6 6 80 Gross Tax 5,213,062 17,489 9,870 20,347 3,818,372 Gross Sales 77,191,541 250,393 141,003 290,665 56,016,244 No. Carrollton Number of Taxpayers 23 15 15 Gross Tax 203,852 140,842 2,012,031 Noxapater Number of Taxpayers 19 14 Gross Tax 483,079 402,481 Gross Sales 7,303,585 5,749,723 Oakland Number of Taxpayers 24 12	Gross Tax	469,668							378,384		
Number of Taxpayers 141 6 6 80 Gross Tax 5,213,062 17,489 9,870 20,347 3,818,372 Gross Sales 77,191,541 250,393 141,003 290,665 56,016,244 No. Carrollton Number of Taxpayers 23 15 Gross Tax 203,852 140,842 2,012,031 Noxapater Number of Taxpayers 19 14 Gross Tax 483,079 402,481 402,481 Gross Sales 7,303,585 5,749,723 Oakland Number of Taxpayers 24 12	Gross Sales	6,729,924							5,405,486		
Gross Tax 5,213,062 17,489 9,870 20,347 3,818,372 Gross Sales 77,191,541 250,393 141,003 290,665 56,016,244 No. Carrollton Number of Taxpayers 23 15 Gross Tax 203,852 140,842 Gross Sales 2,928,831 2,012,031 Noxapater Number of Taxpayers 19 Gross Tax 483,079 402,481 Gross Sales 7,303,585 5,749,723 Oakland 12	Newton										
Cross Sales 77,191,541 250,393 141,003 290,665 56,016,244 No. Carrollton Number of Taxpayers 23 15 Gross Tax 203,852 140,842 Gross Sales 2,928,831 2,012,031 Noxapater Number of Taxpayers 19 14 Gross Tax 483,079 402,481 Gross Sales 7,303,585 5,749,723 Oakland Number of Taxpayers 24 12 Oakland Number of Taxpayers 24 12 Oakland 14 15 15 Oakland 15 15 Oakland 16 16 Oakland 17 Oakland 18 Oakland 19 Oakl	Number of Taxpayers	141				6	6	6	80		
No. Carrollton 15 Number of Taxpayers 23 Gross Tax 203,852 Gross Sales 2,928,831 Noxapater 2,012,031 Number of Taxpayers 19 Gross Tax 483,079 Gross Sales 7,303,585 Oakland 5,749,723 Number of Taxpayers 24	Gross Tax	5,213,062				17,489	9,870	20,347	3,818,372		
Number of Taxpayers 23 15 140,842 140,842	Gross Sales	77,191,541				250,393	141,003	290,665	56,016,244		
Gross Tax 203,852 Gross Sales 2,928,831 Noxapater 2,012,031 Number of Taxpayers 19 Gross Tax 483,079 Gross Sales 7,303,585 Oakland Number of Taxpayers 24	No. Carrollton										
Gross Sales 2,928,831 Noxapater 14 Number of Taxpayers 19 Gross Tax 483,079 Gross Sales 7,303,585 Oakland Number of Taxpayers 24	Number of Taxpayers	23							15		
Gross Sales 2,928,831 Noxapater 14 Number of Taxpayers 19 Gross Tax 483,079 Gross Sales 7,303,585 Oakland Number of Taxpayers 24	Gross Tax	203,852							140,842		
Noxapater 19 14 Gross Tax 483,079 402,481 Gross Sales 7,303,585 5,749,723 Oakland 12 Number of Taxpayers 24 12											
Number of Taxpayers 19 Gross Tax 483,079 Gross Sales 7,303,585 Oakland 5,749,723 Number of Taxpayers 24	Noxapater										
Gross Tax 483,079 Gross Sales 7,303,585 Oakland 5,749,723 Number of Taxpayers 24 12		19							14		
Gross Sales 7,303,585 Oakland 12											
Oakland Number of Taxpayers 24 12											
Number of Taxpayers 24 12		1,505,505							5,173,123		
		0.4							40		
300,200 259,084											
Gross Sales 5,511,322 3,719,823											

March Marc	Finance &	Real Estate,	Professional, Scientific, Technical	Management of Companies,	Administrative Support, Waste Management,	Educational	Health Care &		Accommodations		Public	
	Insurance	Leasing	Services	Enterprises	Remediation	Services	Assistance	Recreation	& Food Services	Other Services	Adminstration	
Contex Taylor												
Marie												
Marchan of Tappyres												
1												
									16	16		
1									304,042	29,051		
T									4,343,460	415,015		Gross Sales
274.87												Moss Point
		5						7	65	25		Number of Taxpayers
Mathematical Content		274,901						15,849	2,364,817	144,434		Gross Tax
		3,927,163						226,417	33,783,096	2,063,341		Gross Sales
Company												Mound Bayou
A									4			Number of Taxpayers
## 1									1,866			Gross Tax
Number of Tapayers Number									26,656			Gross Sales
Company												Mt. Olive
									7			Number of Taxpayers
Mytes									38,565			Gross Tax
Manufact of Tapagana									550,924			Gross Sales
Green Tax Nathbar of Tapayers Nathbar of Tapayers 14 17 17 17 17 17 17 17												Myrtle
Comman Sales												Number of Taxpayers
Mathematical Math												Gross Tax
14 7 12 12 16 16 16 16 16 17 18 11 18 17 11 11 11 11 11 11 11 11 11 11 11 11												Gross Sales
419,170 41,714 113,694 19.640 70.284 4,736,643 630,599 Gross Tax 9,747,992 955,919 1,621,491 271,994 1,004,091 67,627,604 8,190,441 Gross Salee New Albany 4 9 9 7 5 5 32,804 10,72,233 Gross Salee New Albany 4 9 9 7 5 5 38,803 7,833 2,244,556 383,115 Gross Salee New Albany 7,721 1,699,251 233,955 529,91 109,948 32,015,109 5,915,926 Gross Salee New Albany Nomber of Taxpayers Now Augusts Now Netword Taxpayers Now Tetrory												Natchez
\$\frac{9}{4} \begin{align*}{c c c c c c c c c c c c c c c c c c c		14	7		12		12	16	162	53		Number of Taxpayers
New Albany		419,170			113,504		19,040	70,284	4,738,643	630,599		
11 7 Number of Taxpayers		9,747,962	595,918		1,621,491		271,994	1,004,061	67,827,904	9,190,441		Gross Sales
197,994 74,990 Gross Tax 197,994 74,990 Gross Sales New Albany 1,072,253 Gross Sales New Albany 1,072,253 Gross Sales New Albany 1,072,253 Gross Tax New Habror 1,778 1,659,251 253,895 25,891 109,048 32,055,992 5,815,528 Gross Sales New Algusts 1,072,253 Gross Tax 1,078,245 Gross Tax												Nettleton
1,072,253 Gross Sales New Albany Residence R												
New Albamy												
4 9 9 9 9 7 5 57 27 Number of Taxpayers 4,950 109,304 17,759 3,888 7,833 2,244,559 383,115 Gross Tax 670,721 1,659,251 253,695 52,691 109,048 32,065,092 5,615,828 Gross Sales New Augusts 82,344 Gross Tax 670 as Sales 1,176,343 Gross Tax 670 as Sales 1,176,343 Gross Sales 1,176,343 Gros									2,828,484	1,072,253		
4,950 109,304 17,759 3,868 7,833 2,244,555 389,115 Gross Tax 70,721 1,859,251 253,895 525,895 52,691 109,048 32,005,092 5,815,928 Gross Sales New Augusts A Number of Taxpayers New Hebror Sales New Hebror S												
70,721 1,659,251 253,985												
New Augusta New Augusta New Augusta New Augusta New Hebror Taxpayers Gross Tax												
4 Number of Taxpayers	70,721	1,659,251	253,695				52,691	109,048	32,065,092	5,615,928		
82,344 Gross Tax 1,176,343 Gross Sales New Hebron Separation Separation Separation Separation Separation Separation Separation Separation Separation Separation Separation Separation Separation Separat												
1,176,343 Gross Sales												
New Hebror Number of Taxpayers Section Number of Taxpayers Section Number of Taxpayers Section Section Number of Taxpayers Section Sec												
5 Number of Taxpayers 22,026 Gross Tax 323,223 Gross Sales Newtor 21 15 Number of Taxpayers 692,179 193,402 Gross Tax 9,889,272 2,762,883 Gross Sales No. Carrolltor Number of Taxpayers Gross Tax Gross Sales No. Carrolltor Number of Taxpayers Gross Tax Gross Tax Gross Tax Gross Tax Gross Tax And Gross Tax									1,176,343			
22,626 Gross Tax 323,223 Gross Sales Newtor									F			
Section Sect												
Newtor Newtor Newtor Newtor September Sept												
15 Number of Taxpayers 692,179 193,402 Gross Tax 9,888,272 2,762,883 Gross Sales No. Carrollton Number of Taxpayers Gross Tax Gross Sales No. Carrollton Number of Taxpayers Gross Sales No. Carrollton Number of Taxpayers Gross Tax Gross Sales No. Carrollton Number of Taxpayers Gross Sales No. Carrollton Number of Taxpayers Gross Sales No. Carrollton Number of Taxpayers Gross Sales Oakland Oakla									323,223			
692,179									21	15		
9,888,272 2,762,833 Gross Sales No. Carrollton Number of Taxpayers Gross Tax Gross Sales Noxapater Number of Taxpayers Gross Tax												
No. Carrollton Number of Taxpayers Gross Tax Gross Sales Noxapater Number of Taxpayers Gross Tax Gross Sales A Sumber of Taxpayers Oakland 39,376 Gross Tax												
Number of Taxpayers Gross Tax Gross Sales Noxapater Number of Taxpayers Gross Tax Gross Sales Oakland 4 Number of Taxpayers 39,376 Gross Tax									0,000,212	2,702,000		
Gross Tax Gross Sales Noxapater Number of Taxpayers Gross Tax Gross Tax Gross Sales Oakland 4 Number of Taxpayers 39,376 Gross Tax												
Gross Sales Noxapater Number of Taxpayers Gross Tax Gross Sales Oakland 4 Number of Taxpayers 39,376 Gross Tax												
Number of Taxpayers Gross Tax Gross Sales Oakland Number of Taxpayers 4 Number of Taxpayers 39,376 Gross Tax												
Number of Taxpayers Gross Tax Gross Sales Oakland Number of Taxpayers Gross Tax Oakland Gross Tax Oakland												
Gross Tax Gross Sales Oakland Number of Taxpayers 39,376 Gross Tax												
Gross Sales Oakland 4 Number of Taxpayers 39,376 Gross Tax												
Oakland 4 Number of Taxpayers 39,376 Gross Tax												
4 Number of Taxpayers 39,376 Gross Tax												
39,376 Gross Tax									Δ			
1 00Z 0U0 1 Gross 53165									562,508			Gross Sales

		Forestry, Fishing,	Oil & Gas						Transportation &	
	Total for City	Hunting	Extraction	Utilities	Construction	Manufacturing	Wholesale Trade	Retail Trade	Warehousing	Information
Ocean Springs										
Number of Taxpayers	652				36	22	35	322	4	
Gross Tax	24,787,591				254,915	107,707	811,999	16,581,739	63,014	1,653,12
Gross Sales	361,226,724				3,905,588	1,538,674	11,599,989	241,753,083	900,255	23,616,00
Okolona										
Number of Taxpayers	84						4	57		
Gross Tax	1,633,583						127	1,222,832		
Gross Sales	24,039,759						1,816	17,546,417		
Olive Branch	, ,						,			
Number of Taxpayers	884				57	64	106	386	9	
Gross Tax	47,726,511				652,201	461,841		29,012,286		2,364,20
Gross Sales	716,609,435				9,317,159	8,307,719	56,387,911	435,558,463	10,674,734	33,774,30
Osyka										
Number of Taxpayers	23							15		
Gross Tax	306,822							174,859		
Gross Sales	4,438,427							2,503,075		
Oxford										
Number of Taxpayers	813				55	15	31	419		1
Gross Tax	39,794,250				216,938	191,010	476,898	26,605,346		1,486,20
Gross Sales	587,479,290				3,099,112	2,728,717	7,990,784	396,874,671		21,231,50
Pace										
Number of Taxpayers	8							4		
Gross Tax	35,492							14,921		
Gross Sales	512,075							213,158		
	312,073							213,130		
Pachuta	40							_		
Number of Taxpayers	10							5		
Gross Tax	87,846							56,747		
Gross Sales	1,295,904							811,426		
Paden										
Number of Taxpayers										
Gross Tax										
Gross Sales										
Pascagoula										
Number of Taxpayers	649				45	37	47	306		
Gross Tax	30,844,754				194,675	361,304	665,962	21,600,565		
Gross Sales	470,021,646				2,781,067	5,162,928	10,181,708	332,728,891		
Pass Christian										
Number of Taxpayers	165				24	4	10	63		
Gross Tax	5,919,305				70,158			4,679,811		
Gross Sales	85,205,697				1,002,255			66,876,543		
	00,200,007				1,002,233	307,710	331,400	00,070,040		
Paulding										
Number of Taxpayers										
Gross Tax										
Gross Sales										
Pearl										
Number of Taxpayers	883				58	48	104	426	4	
Gross Tax	54,460,632				689,588	916,021	3,218,854	37,642,865	56,132	2,196,80
Gross Sales	799,162,754				9,860,988	13,406,006	49,015,358	551,299,198	801,883	31,382,95
Pelahatchie										
Number of Taxpayers	60				5		6	30		
Gross Tax	1,991,927				137,637		88,846	1,235,448		
Gross Sales	30,447,846				1,966,248		1,275,650	19,463,184		
Petal	, .,_ ,				, ,,,,,,,,,,,,,,,,,,,,,,,,,,,,,,,,,,,,,		, ,	, ,,		
Number of Taxpayers	301				18	13	29	149		
Gross Tax	11,979,890				92,245			8,787,566		
Gross Sales	173,547,777				1,317,789	696,625	4,155,066	126,401,581		
Philadelphia										
Number of Taxpayers	394				21	11	28	224		
Gross Tax	21,328,884				502,310	230,641	1,450,079	15,506,855		
		I			1			1		

Administrative	
nagement of Support, Waste Health Care & Arts,	
Companies, Management, Educational Social Entertainment, Accommodations Public	
Enterprises Remediation Services Assistance Recreation & Food Services Other Services Adminstration	
	Ocean Springs
7 10 17 121 42 N umber of Tax	
	payers
143,086 0 61,321 3,773,922 510,576 Gross Tax	
2,044,087 0 876,013 53,913,169 7,293,939 Gross Sales	
	Okolona
11 7 Number of Tax	cpayers
100,113 43,373 Gross Tax	
1,430,181 619,618 Gross Sales	
	Olive Branch
18 7 16 108 63 Number of Tax	kpavers
191,694 0 215,126 6,618,952 1,706,579 Gross Tax	
2,738,482 0 3,073,226 94,556,450 24,456,205 Gross Sales	
	Osyka
5 Number of Tax	tpayers
26,232 Gross Tax	
403,593 Gross Sales	
	Oxford
17 9 14 160 34 Number of Tax	cpayers
182,483 202 108,370 8,203,571 1,192,982 Gross Tax	. ,
2,606,896 2,881 1,548,138 117,193,878 17,042,595 Gross Sales	_
	Pace
Number of Tax	tpayers
Gross Tax	
Gross Sales	
	Pachuta
Number of Tax	cpayers
Gross Tax	
Gross Sales	
Gross dates	Dadan
	Paden
Number of Tax	tpayers
Gross Tax	
Gross Sales	
	Pascagoula
9 9 11 110 52 Number of Tax	(payers
306,958 0 118,635 3,588,844 1,139,011 Gross Tax	
4,385,121 0 1,694,792 51,269,204 16,271,590 Gross Sales	
,,,,,,,,,,,,,,,,,,,,,,,,,,,,,,,,,,,,,,,	Pass Christian
O 24 7 Number of Tax	
9 34 7 Number of Tax	payers
74,669 449,644 67,884 Gross Tax	
1,066,703 6,423,488 969,775 Gross Sales	
	Paulding
Number of Tax	cpayers
Gross Tax	
Gross Sales	
	Pearl
20 5 9 95 73 Number of Ta x	
	payers
713,336 0 82,091 5,748,895 1,446,196 Gross Tax	
10,190,519 0 1,172,728 82,127,072 20,884,800 Gross Sales	
	Pelahatchie
4 Number of Tax	cpayers
4,536 85,407 Gross Tax	
64,797 1,220,097 Gross Sales	
	Petal
4 8 36 29 Number of Ta x	
	haheis
17,716 27,627 1,231,568 278,378 Gross Tax	
253,084 394,677 17,593,824 3,987,975 Gross Sales	
	Philadelphia
6 57 24 Number of Tax	cpayers
0 404000 075000	
0 1,984,666 375,333 Gross Tax	

			lining, Quarrying,							
	Total for City	Forestry, Fishing, Hunting	Oil & Gas Extraction	Utilities	Construction	Manufacturing	Wholesale Trade	Retail Trade	Transportation & Warehousing	Information
	Total for City	Hunting	Extraction	Utilities	Construction	wanuracturing	wholesale Trade	Retail Trade	warenousing	information
Picayune Number of Taxpayers	554				26	22	45	286		
Gross Tax	22,788,839				39,957	44,236		17,022,545		
Gross Sales	338,429,364				570,815	676,109		253,175,981		
	336,429,304				570,615	070,109	3,743,931	255,175,961		
Pickens										
Number of Taxpayers	30							22		
Gross Tax	416,450							336,483		
Gross Sales	6,011,431							4,806,904		
Pittsboro										
Number of Taxpayers	7									
Gross Tax	26,394									
Gross Sales	383,039									
Plantersville										
Number of Taxpayers	18							10		
Gross Tax	244,830							148,134		
Gross Sales	3,648,583							2,156,824		
Polkville										
Number of Taxpayers	4									
Gross Tax	21,424									
Gross Sales	325,927									
	J20,921									
Pontotoc	000				12	4.0	4.5			
Number of Taxpayers	300							175		
Gross Tax	11,954,732				76,524	104,514		8,837,112		
Gross Sales	185,247,579				1,093,194	1,601,107	15,006,709	129,572,713		
Pope										
Number of Taxpayers	7							4		
Gross Tax	132,421							65,358		
Gross Sales	1,896,674							933,686		
Poplarville										
Number of Taxpayers	153				6		10	91		
Gross Tax	3,346,558				16,545		415,759	1,922,047		
Gross Sales	56,061,907				236,352		13,381,944	27,790,856		
Port Gibson										
Number of Taxpayers	72							38		
Gross Tax	1,231,668							861,576		
Gross Sales	17,766,012							12,330,626		
Potts Camp	17,700,012							12,000,020		
Number of Taxpayers	31							24		
Gross Tax	429,983							316,388		
Gross Sales	6,198,226							4,525,071		
Prentiss										
Number of Taxpayers	79							45		
Gross Tax	2,188,290							1,589,542		
Gross Sales	32,116,943							23,436,709		
Puckett										
Number of Taxpayers	26							16		
Gross Tax	537,666							409,971		
Gross Sales	8,172,644							6,209,063		
Purvis										
Number of Taxpayers	118				7	4		74		
Gross Tax	3,733,528				156,202	33,116		2,498,154		
Gross Sales	56,901,183				2,231,461	473,092		38,692,413		
Quitman	, .,.20				, ,,	·,		, ,		
Number of Taxpayers	110						5	70		
Gross Tax	2,887,591						25,800	2,023,134		
Gross Sales	42,481,164						368,572	29,032,451		
Raleigh										
Number of Taxpayers	44				5			22		
Gross Tax	1,007,136				57,378			651,621		

			Professional,		Administrative							
		Real Estate,	Scientific,	Management of	Support, Waste		Health Care &	Arts,				
	Finance &	Rental &	Technical	Companies,	Management,	Educational	Social	Entertainment,	Accommodations		Public	
0	Insurance	Leasing	Services	Enterprises	Remediation	Services	Assistance	Recreation	& Food Services	Other Services	Adminstration	
1,274												Picayune
Part	6	7					g	9 4	94	41		Number of Taxpayers
Received	12,074	156,617					C	26,114	2,629,961	1,038,916		Gross Tax
Manuface of Tapagoyan Gene State Gene	172,490	2,237,391					0	372,929	37,571,966	14,841,650		Gross Sales
Gross Tax Gross State Manufact of Taxpayers Gross Tax Gross State Manufact of Taxpayers Gross Tax Gross State Manufact of Taxpayers Gross Tax Gross State Poblish Manufact of Taxpayers Gross State Poblish Manufact of Taxpayers Gross State Poblish Manufact of Taxpayers Gross State Poplish Manufact of Taxpayers Poplish Poplish Poplish Poplish Poplish Poplish Poplish Poplis												Pickens
Greek Soles												
Parties of Parties o												
Multiple of Transpure Multiple of Transpure Gene State Gene St												
Greek Par Gree												
Gross Selection Gross Selection Gross Selec												
Participation Participatio												
Municar of Expanyers Ocean Tax												
Gross Tax Gross Bales Gross Bales Gross Bales Gross Tax Gross Bales Gross Bale												
Gross Sales Petholic Number of Tapagopes Oceas Tax												
Number of Tapagers Grant Tax												
Number of Tarpayurs Grees Tax												
Gross Tax Gross Sales												
Gross Bales												
Posted P												
102,111												
192.111 1.456.723 1.456.72		-							25	00		
1,656,723												
Pope												
Number of Taxpayers		1,458,723							17,051,728	3,677,249		
Gross Tax Gross Sales												
Gross Sales Poplar/ille												
Poptarville												
10												
627,962									26	۵		
7,542,320 676,804 Gross Sales Port Gibson 10 4 Number of Taxpayers 50,001 51,906 Gross Tax 844,103 742,654 Gross Sales Potts Camp Number of Taxpayers Gross Tax Gross Sales Pentise 13 11 Number of Taxpayers Gross Tax Gross Sales Pentise 14 70,799 49,532 Gross Tax Prentise 15 707,802 Gross Sales Puckett Number of Taxpayers Gross Tax Gross Sales Puckett Number of Taxpayers Gross Tax Gross Sales 16 4 Number of Taxpayers Gross Tax Gross Sales 17 34,698 1,881,213 Gross Sales Purvis 18 7,344,698 1,881,213 Gross Tax Gross Tax Gross Sales 18 1,40,256 Gross Tax Quiltnan Quiltnan Quiltnan Quiltnan 10 9 Number of Taxpayers Quiltnan Quiltnan Quiltnan Quiltnan Quiltnan Quiltnan Quiltnan Quiltnan Al (1,40,256) Gross Tax Gross Sales Raleigh Number of Taxpayers												
Port Gibson Fort Gibson Fort Gibson Fort Gibson Fort Gampayers												
16									7,542,520	070,004		
S9,091 51,986 Gross Tax B44,163 742,654 Gross Sales Potts Camp Number of Taxpayers Gross Tax Gross Sales Prentise Prentise 13									16			
B44,163												
Potts Camp Number of Taxpayers Gross Tax Gross Sales Prentiss 270,799												
Number of Taxpayers Gross Tax Taxpayers Taxpayers Taxpayers Taxpayers Taxpayers Taxpayers Taxpayers Gross Tax Gross Sales Taxpayers									0.1,100	,		
Gross Tax Gross Sales												
Gross Sales Prentiss Prenti												
Prentiss 13												
270,799												
270,799									13	11		
3,868,533 707,602 Gross Sales Puckett												
Number of Taxpayers Gross Tax Gross Tax Gross Sales												Gross Sales
Gross Tax Gross Sales Purvis Purvis												Puckett
Gross Sales Purvis												Number of Taxpayers
Purvis 16 4 Number of Taxpayers 514,129 129,818 Gross Tax 7,344,698 1,881,213 Gross Sales Quitman 10 9 Number of Taxpayers 348,166 98,180 Gross Tax 4,973,798 1,402,566 Gross Sales Raleigh Number of Taxpayers												Gross Tax
16												Gross Sales
514,129 129,818 Gross Tax												Purvis
7,344,698 1,881,213 Gross Sales Quitman 10 9 Number of Taxpayers 348,166 98,180 Gross Tax 4,973,798 1,402,566 Gross Sales Raleigh Number of Taxpayers									16	4		Number of Taxpayers
Quitman 10 9 Number of Taxpayers 348,166 98,180 Gross Tax 4,973,798 1,402,566 Gross Sales Raleigh Number of Taxpayers									514,129	129,818		Gross Tax
10 9 Number of Taxpayers 348,166 98,180 Gross Tax 4,973,798 1,402,566 Gross Sales Raleigh Number of Taxpayers									7,344,698	1,881,213		Gross Sales
348,166 98,180 Gross Tax 4,973,798 1,402,566 Gross Sales Raleigh Number of Taxpayers												Quitman
4,973,798 1,402,566 Gross Sales Raleigh Number of Taxpayers									10	9		Number of Taxpayers
Raleigh Number of Taxpayers									348,166	98,180		Gross Tax
Number of Taxpayers									4,973,798	1,402,566		Gross Sales
												Raleigh
Gross Tax												Number of Taxpayers
												Gross Tax
Gross Sales												Gross Sales

		Agriculture, N	lining, Quarrying, Oil & Gas						Transportation &	
	Total for City	Hunting	Extraction	Utilities	Construction	Manufacturing	Wholesale Trade	Retail Trade	Warehousing	Information
Raymond										
Number of Taxpayers	39							21		
Gross Tax	1,150,213							684,485		
Gross Sales	16,514,962							9,787,476		
Renova										
Number of Taxpayers	10									
Gross Tax	154,546									
Gross Sales	2,299,320									
Richland	_,									
Number of Taxpayers	301				23	11	43	123		
Gross Tax	29,732,230				552,456	551,758		12,466,034		
Gross Sales	457,458,803									
	457,458,803				7,958,367	9,759,113	164,767,498	180,636,234		
Richton										
Number of Taxpayers	52							35		
Gross Tax	1,605,165							1,182,414		
Gross Sales	23,439,646							17,134,664		
Ridgeland										
Number of Taxpayers	1,279		7		70	43	114	706		1
Gross Tax	72,028,449		886,178		4,566,631	665,306	4,345,104	41,329,863		2,634,50
Gross Sales	1,068,969,303		12,659,683		65,237,580	9,504,372	62,631,351	626,941,206		37,635,81
Rienzi										
Number of Taxpayers	9							7		
Gross Tax	235,059							115,670		
Gross Sales	3,362,407							1,652,422		
Ripley										
Number of Taxpayers	255				10	4	21	159		
Gross Tax	6,606,190				119,513	12,097	127,477	4,754,791		
Gross Sales	100,093,442				1,707,917	172,817	2,795,677	71,060,746		
Rolling Fork										
Number of Taxpayers	67						7	37		
Gross Tax	2,153,026						433,638	1,332,587		
Gross Sales	50,842,326						25,658,384	19,418,831		
Rosedale	,						,			
Number of Taxpayers	40							20		
Gross Tax	554,950							443,502		
Gross Sales	8,103,238							6,381,331		
	6,103,236							0,361,331		
Roxie										
Number of Taxpayers	4									
Gross Tax	96,300									
Gross Sales	1,381,997									
Ruleville										
Number of Taxpayers	63							37		
Gross Tax	1,247,203							861,368		
Gross Sales	18,181,384							12,582,405		
Sallis										
Number of Taxpayers	5									
Gross Tax	124,036									
Gross Sales	1,774,855									
Saltillo										
Number of Taxpayers	144				7	4	10	83		
Gross Tax	3,417,138				25,360	76,443	296,549	1,987,071		
Gross Sales	53,904,283				362,281	1,093,463	7,052,381	29,129,054		
Sandersville										
Number of Taxpayers	33		8					11		
Gross Tax	4,984,338		4,275,705					337,876		
Gross Sales	71,418,722		61,081,495					4,830,174		
	1 1,7 10,1 22		51,001,400					7,000,174		
		I			I			I		
Sardis	00							1-		
Number of Taxpayers Gross Tax	86 1,447,670						4 21,104	899,935		

							Administrative		Professional,		
				Arts,	Health Care &		Support, Waste	Management of	Scientific,	Real Estate,	
	Public		Accommodations	Entertainment,	Social	Educational	Management,	Companies,	Technical	Rental &	Finance &
	Adminstration	Other Services	& Food Services	Recreation	Assistance	Services	Remediation	Enterprises	Services	Leasing	Insurance
Raymon											
Number of Taxpayers			9								
Gross Tax			218,271								
Gross Sales			3,118,155								
Renov			, ,								
Number of Taxpayers											
Gross Tax											
Gross Sales											
Richland			.=				_			40	
Number of Taxpayers		37	37				7			10	
Gross Tax		2,672,220	1,486,195				280,286			654,543	
Gross Sales		38,274,395	21,231,357				4,004,081			16,013,328	
Richton											
Number of Taxpayers			6								
Gross Tax			119,512								
Gross Sales			1,707,321								
Ridgeland											
Number of Taxpayers		67	160	4	10	4	21		31	21	4
Gross Tax		3,079,274	10,310,609	105,531	15,171	0	610,084		279,915	1,760,078	2,081
Gross Sales		44,005,293	147,294,417	1,507,583	216,729	0	8,715,491		3,998,779	25,143,966	29,723
Rienz											
Number of Taxpayers											
Gross Tax											
Gross Sales											
Riple											
Number of Taxpayers		17	28				4			4	
Gross Tax											
		153,056	836,274				3,695			116,569	
Gross Sales		2,186,933	11,946,773				52,791			1,676,445	
Rolling For											
Number of Taxpayers		4	9	4							
Gross Tax		47,263	157,629	1,578							
Gross Sales		797,811	2,251,846	22,539							
Rosedal											
Number of Taxpayers			10								
Gross Tax			10,416								
Gross Sales			148,798								
Roxi											
Number of Taxpayers											
Gross Tax											
Gross Sales											
Ruleville											
Number of Taxpayers		7	10								
Gross Tax		145,673	44,757								
Gross Sales		2,085,878	639,380								
Salli											
Number of Taxpayers											
Gross Tax											
Gross Sales											
Saltille											
Number of Taxpayers		12	12				4			4	
Gross Tax		69,101	270,441				4,965			253,808	
Gross Sales		987,161	3,863,436				70,927			4,197,744	
Sandersville		307,101	3,003,430				10,321			7,131,144	
			-								
Number of Taxpayers			15 100								
Gross Tax			15,199								
Gross Sales			217,128								
Sardi											
Number of Taxpayers		9	13								
Gross Tax		19,370	229,920								
Gross Sales		276,713	3,284,565		<u> </u>			<u> </u>			

		Agriculture, I	Mining, Quarrying,							
		Forestry, Fishing,	Oil & Gas						Transportation &	
	Total for City	Hunting	Extraction	Utilities	Construction	Manufacturing	Wholesale Trade	Retail Trade	Warehousing	Informatio
Sartartia										
Number of Taxpayers										
Gross Tax										
Gross Sales										
Schlater										
Number of Taxpayers	5							4		
Gross Tax	59,113									
								33,008		
Gross Sales	1,004,476							622,596		
Scooba								_		
Number of Taxpayers	15							5		
Gross Tax	294,483							208,178		
Gross Sales	4,232,988							2,973,966		
Sebastopol										
Number of Taxpayers	27							16		
Gross Tax	993,395							887,664		
Gross Sales	14,497,520							12,700,516		
Seminary										
Number of Taxpayers	38				4			24		
Gross Tax	714,494				159			570,092		
Gross Sales	10,340,408				2,270			8,161,753		
Senatobia										
Number of Taxpayers	278				10	7	20	155		
Gross Tax	10,912,630				25,980	18,499		8,355,249		
Gross Sales	161,300,640				371,143	329,901		123,484,457		
Shannon	,					3_3,55				
Number of Taxpayers	70					8	8	32		
Gross Tax	741,314					10,801		560,270		
Gross Sales	11,456,241					649,372	126,096	8,069,909		
Shaw										
Number of Taxpayers	39							25		
Gross Tax	370,271							273,079		
Gross Sales	5,615,558							4,207,991		
Shelby										
Number of Taxpayers	54						8	28		
Gross Tax	579,414						7,189	424,627		
Gross Sales	8,777,223						102,694	6,511,298		
Sherman										
Number of Taxpayers	18							13		
Gross Tax	807,285							498,125		
Gross Sales	12,572,365							7,946,381		
Shubuta										
Number of Taxpayers	12							7		
Gross Tax	235,888							130,895		
Gross Sales	3,988,459							1,869,931		
Shuqualak	,,									
Number of Taxpayers	18							10		
Gross Tax	103,157							45,109		
Gross Tax Gross Sales										
	1,651,956							799,089		
Sidon										
Number of Taxpayers										
Gross Tax										
Gross Sales										
Silver City										
Number of Taxpayers										
Gross Tax										
								I		
Gross Sales										
Gross Sales Silver Creek										
	10							4		
Silver Creek	10 179,864							4 52,246		

		Professional,		Administrative							
R	Real Estate,	Scientific,	Management of	Support, Waste		Health Care &	Arts,				
Finance &	Rental &	Technical	Companies,	Management,	Educational	Social	Entertainment,	Accommodations		Public	
Insurance	Leasing	Services	Enterprises	Remediation	Services	Assistance	Recreation	& Food Services	Other Services	Adminstration	
											Sartartia
											Number of Taxpayers
											Gross Tax
											Gross Sales
											Schlater
											Number of Taxpayers
											Gross Tax
											Gross Sales
											Scooba
								4			Number of Taxpayers
								53,916			Gross Tax
								770,226			Gross Sales
											Sebastopol
											Number of Taxpayers
											Gross Tax
											Gross Sales
											Seminary
											Number of Taxpayers
											Gross Tax
											Gross Sales
											Senatobia
	7				4		6	36	23		Number of Taxpayers
	39,915				0		3,558	1,390,427	306,244		Gross Tax
	570,214				0		50,835	19,863,237	4,374,912		Gross Sales
											Shannon
								7	5		Number of Taxpayers
								13,211	10,432		Gross Tax
								188,735	149,022		Gross Sales
											Shaw
								4			Number of Taxpayers
								4,045			Gross Tax
								57,788			Gross Sales
											Shelby
								11	4		Number of Taxpayers
								20,638	4,842		Gross Tax
								294,829	69,165		Gross Sales
											Sherman
											Number of Taxpayers
											Gross Tax
											Gross Sales
											Shubuta
											Number of Taxpayers
											Gross Tax
											Gross Sales
											Shuqualak
								A			
								2 207			Number of Taxpayers
								3,397			Gross Tax
								48,529			Gross Sales
											Sidon
											Number of Taxpayers
											Gross Tax
											Gross Sales
											Silver City
											Number of Taxpayers
											Gross Tax
											Gross Sales
											Silver Creek
											Number of Taxpayers
											Gross Tax
			1			1			I		Gross Sales

			Alleria Control							
		Agriculture, M	flining, Quarrying, Oil & Gas						Transportation &	
	Total for City	Hunting	Extraction	Utilities	Construction	Manufacturing	Wholesale Trade	Retail Trade	Warehousing	Information
Slate Springs										
Number of Taxpayers										
Gross Tax										
Gross Sales										
Sledge										
Number of Taxpayers	10							7		
Gross Tax	100,697							68,797		
Gross Sales	1,452,300							982,808		
Smithville										
Number of Taxpayers	19							13		
Gross Tax	368,680							246,561		
Gross Sales	5,312,631							3,543,755		
Snow Lake Shores										
Number of Taxpayers										
Gross Tax										
Gross Sales										
Soso										
Number of Taxpayers	25							17		
Gross Tax	761,776							363,010		
Gross Sales	10,948,353							5,189,201		
Southaven	. 5,5-0,500							5,100,201		
Number of Taxpayers	1,153				62	50	144	554	5	
Gross Tax	72,829,650				836,402			50,224,739		
Gross Sales	1,078,903,089				12,796,168			747,390,047		
Southwest Miss. Jr. College	1,070,000,000				12,700,700	2,400,040	30,731,073	147,000,047	100,404	
Number of Taxpayers										
Gross Tax										
Gross Sales										
Starkville										
Number of Taxpayers	668				37	29	35	307		
Gross Tax	31,860,434				357,897			19,381,608		1,903,88
Gross Sales	457,518,130				5,112,810			278,119,665		27,198,34
State Line	101,010,100				3,112,010	1,010,101	10,010,010	270,110,000		27,100,01
Number of Taxpayers	20							12		
Gross Tax	601,896							398,996		
Gross Sales	9,600,842							5,701,146		
Stonewall	5,555,612							,,,,,,,		
Number of Taxpayers	22							9		
Gross Tax	421,483							330,851		
Gross Sales	6,130,155							4,752,703		
Sturgis	0,100,100							4,702,700		
Number of Taxpayers	18							13		
Gross Tax	163,919							101,409		
Gross Sales	2,399,806							1,469,983		
Summit	2,000,000							1,100,000		
Number of Taxpayers	77				7	4		49		
Gross Tax	2,168,801				53,784			1,263,983		
Gross Sales	38,586,805				770,737			19,848,890		
Sumner	00,000,000				170,707	2,000,012		10,040,000		
Number of Taxpayers	15							10		
Gross Tax	348,233							68,272		
Gross Sales	14,207,084							975,307		
Sumrall	14,207,004							913,307		
Number of Taxpayers	73				6	4		41		
Gross Tax	2,307,550				588,575			1,152,910		
Gross Sales	33,569,034				8,408,214	32,352		16,544,731		
Sunflower										
Number of Terror								_		
Number of Taxpayers	130.651							9 620		
Number of Taxpayers Gross Tax Gross Sales	20 130,651 1,881,573							98,620 1,408,852		

						Administrative		Professional,		
			Arts,	Health Care &		Support, Waste	Management of	Scientific,	Real Estate,	
Public	Public	Accommodations	Entertainment,	Social	Educational	Management,	Companies,	Technical	Rental &	Finance &
Adminstration	Other Services Adminstra	& Food Services	Recreation	Assistance	Services	Remediation	Enterprises	Services	Leasing	Insurance
Slate Springs										
Number of Taxpayers										
Gross Tax										
Gross Sales										
Sledge										
Number of Taxpayers										
Gross Tax										
Gross Sales										
Smithville										
Number of Taxpayers										
Gross Tax										
Gross Sales										
Snow Lake Shores										
Number of Taxpayers										
Gross Tax										
Gross Sales										
Soso										
Number of Taxpayers										
Gross Tax										
Gross Sales										
Southaven										
	64	167	20	16		25		16	17	4
	2,336,678	11,282,269	170,271	0		567,407		36,353	239,672	34,595
	33,381,108	161,175,271	2,432,438	0		8,105,810		519,329	3,423,893	494,215
Southwest Miss. Jr. College										
Number of Taxpayers										
Gross Tax										
Gross Sales										
Starkville										
Number of Taxpayers	48	136	8	9	5	19		11	9	
	635,607	6,360,359	48,198	0	0	303,128		118,891	287,868	
	9,080,104	90,862,267	688,549	0	0	4,332,093		1,698,446	4,112,397	
State Line	3,000,104	90,002,207	000,049		O	4,002,000		1,030,440	4,112,557	
Number of Taxpayers										
Gross Tax										
Gross Sales										
Stonewall										
Number of Taxpayers	4									
Gross Tax	14,870									
Gross Sales	212,430									
Sturgis										
Number of Taxpayers										
Gross Tax										
Gross Sales										
Summit										
	5	7								
7 Gross Tax	138,997	61,282								
Gross Sales	1,985,678	875,463								
Sumner										
Number of Taxpayers										
Gross Tax										
Gross Sales										
Sumrall										
	_									
	5	12								
	51,232	203,104								
4 Gross Sales	731,884	2,901,489								
Sunflower										
Number of Taxpayers										
Gross Tax										
Gross Sales										

			Mining, Quarrying,						T anana (1986)	
	Total for City	Forestry, Fishing,	Oil & Gas	Litilities	Construction	Manufacturing	Wholesale Trade		Transportation &	Information
Sudverene	Total for City	Hunting	Extraction	Utilities	Construction	Manufacturing	Wholesale Trade	Retail Trade	Warehousing	Information
Sylvarena Number of Taxpayers										
Gross Tax										
Gross Sales										
Taylor										
Number of Taxpayers	15							11		
Gross Tax	117,271							75,438		
Gross Sales	1,707,909							1,077,692		
Taylorsville	1,707,000							1,077,002		
Number of Taxpayers	58					5		27		
Gross Tax	1,630,488					25,681		1,117,432		
Gross Sales	29,050,407					366,866		16,929,529		
Tchula	20,000,407					000,000		10,020,020		
Number of Taxpayers	34							16		
Gross Tax	420,003							340,368		
Gross Sales	6,135,944							4,942,030		
Terry Number of Taxpayers	50					-	0	26		
Number of Taxpayers Gross Tax						4 541				
	1,843,069					4,541 65,595		1,531,310		
Gross Sales	31,940,379					65,595	3,205	27,436,426		
Thaxton										
Number of Taxpayers	11									
Gross Tax	236,833									
Gross Sales	3,429,369									
The University of Mississippi	00									
Number of Taxpayers	26									
Gross Tax	2,358,336									
Gross Sales	33,690,521									
Tishomingo										
Number of Taxpayers	28							21		
Gross Tax	556,790							443,492		
Gross Sales	8,207,589							6,405,209		
Toccopola										
Number of Taxpayers										
Gross Tax										
Gross Sales										
Tremont	7									
Number of Taxpayers	7									
Gross Tax	93,923									
Gross Sales	1,409,643									
Tunica	134						4	69		
Number of Taxpayers Gross Tax	134 2,597,096				23,982		90,541	1,641,686		
Gross Tax Gross Sales	43,261,834				342,594					
	43,261,634				342,594		2,637,229	23,770,782		
Tupelo Number of Taxpayers	2,336			4	99	102	193	1,056	11	2
Gross Tax	101,142,124			2,117,136	1,006,021			69,558,098		3,032,99
Gross Sales	1,544,302,009			38,527,479	14,512,895			1,060,829,558		43,328,52
	1,344,302,009			30,327,479	14,512,695	20,959,765	111,617,030	1,000,629,556	02,347	43,326,32
Tutwiler	46									
Number of Taxpayers	16							8		
Gross Tax	239,461							147,526		
Gross Sales	3,442,024							2,107,520		
Tylertown	40.					_				
Number of Taxpayers	134					7		81		
Gross Tax	3,224,271					23,906		2,049,741		
Gross Sales	47,622,147					341,520		30,450,430		
Union										
Number of Taxpayers	60					4		35		
Gross Tax	1,987,571					18,687		1,521,202		
Gross Sales	32,439,980					266,964		24,938,494		

		Professional,		Administrative							
	Real Estate,	Scientific,	Management of	Support, Waste		Health Care &	Arts,				
Finance &	Rental &	Technical	Companies,	Management,	Educational	Social	Entertainment,	Accommodations		Public	
Insurance	Leasing	Services	Enterprises	Remediation	Services	Assistance	Recreation	& Food Services	Other Services	Adminstration	
											Sylvarena
											Number of Taxpayers
											Gross Tax
											Gross Sales
											Taylo
											Number of Taxpayers
											Gross Tax
											Gross Sales
											Taylorsville
								6	6		Number of Taxpayers
								98,013	133,503		Gross Tax
								1,400,186	6,462,573		Gross Sales
											Tchula
								11			Number of Taxpayers
								1,382			Gross Tax
								19,737			Gross Sales
											Terr
									6		Number of Taxpayers
									60,966		Gross Tax
									870,947		Gross Sales
											Thaxtor
											Number of Taxpayers
											Gross Tax
											Gross Sales
											The University of Mississipp
		21									Number of Taxpayers
		1,478,585									Gross Tax
		21,122,640									Gross Sales
											Tishomingo
											Number of Taxpayers
											Gross Tax
											Gross Sales
											Toccopola
											Number of Taxpayers
											Gross Tax
											Gross Sales
											Tremon
											Number of Taxpayers
											Gross Tax
											Gross Sales
											Tunica
	5							29	15		Number of Taxpayers
	7,818							495,027	12,583		Gross Tax
	111,688							7,071,811	263,620		Gross Sales
											Tupelo
18	79	36		51	5	38	24	478	116		Number of Taxpayers
39,526	1,060,514	218,482		634,553	0	1,352	90,498	12,132,244	3,242,266		Gross Tax
564,650	20,143,174	3,121,176		9,065,042	0	19,313	1,292,829	173,317,310	46,740,296		Gross Sales
											Tutwile
								6			Number of Taxpayers
								3,174			Gross Tax
								45,346			Gross Sales
											Tylertowi
								20	9		Number of Taxpayers
								388,385	64,321		Gross Tax
								5,548,358	918,867		Gross Sales
											Unio
								7	6		Number of Taxpayers
								68,913	146,730		Gross Tax
			<u> </u>			<u> </u>		984,471	2,096,137		Gross Sales

		Agriculture, M	Mining, Quarrying,							
		Forestry, Fishing,	Oil & Gas						Transportation &	
	Total for City	Hunting	Extraction	Utilities	Construction	Manufacturing	Wholesale Trade	Retail Trade	Warehousing	Information
Utica										
Number of Taxpayers	32							17		
Gross Tax	726,117							561,608		
Gross Sales	10,558,850							8,173,185		
Vaiden										
Number of Taxpayers	42							21		
Gross Tax	516,801							398,239		
Gross Sales	7,571,215							5,692,805		
Vardaman										
Number of Taxpayers	33							24		
Gross Tax	646,013							484,879		
Gross Sales	10,019,756							7,224,688		
Number of Taxpayers	79				6		15	29		
Gross Tax	1,114,864				11,392		30,131	765,677		
Gross Sales	16,493,606				162,741		473,825	11,066,685		
Vicksburg	,,						,			
Number of Taxpayers	974		6		53	38	60	500	6	
Gross Tax	41,308,203		20,247		564,951	312,312		26,477,168		1,884,2
Gross Sales	617,631,741		289,246		8,077,290	4,479,697	29,438,960	395,999,787	258,548	26,917,3
Walls										
Number of Taxpayers	24							13		
Gross Tax	333,769							189,527		
Gross Sales	4,842,625							2,736,360		
Walnut										
Number of Taxpayers	48						4	27		
Gross Tax	964,349						2,941	728,295		
Gross Sales	14,295,934						163,086	10,465,619		
Walnut Grove										
Number of Taxpayers	20							15		
Gross Tax	402,831							221,684		
Gross Sales	7,588,941							4,721,703		
 Walthall										
Number of Taxpayers										
Gross Tax										
Gross Sales										
Water Valley										
Number of Taxpayers	124				9		6	75		
Gross Tax	2,468,385				17,883		9,571	1,847,065		
Gross Sales	35,705,707				255,470		306,972	26,541,772		
Waveland										
Number of Taxpayers	192				26	11	6	87		
Gross Tax	11,847,834				74,006	74,701	51,591	9,945,546		
Gross Sales	173,735,294				1,057,222	1,067,162	737,012	146,126,018		
Waynesboro										
Number of Taxpayers	307				12	13	30	168		
Gross Tax	10,872,946				62,048	119,080	551,889	7,299,777		
Gross Sales	165,628,878				886,401	2,357,478	13,912,894	105,967,188		
Webb										
Number of Taxpayers	22							10		
Gross Tax	450,358							313,811		
Gross Sales	8,204,904							4,778,138		
	0,204,904							4,770,138		
Weir										
Number of Taxpayers	13							11		
Gross Tax	149,632							84,178		
Gross Sales	2,152,881							1,203,843		
Wesson										
Number of Taxpayers	49							27		
Gross Tax	838,991							512,184		

		Professional,		Administrative							
	Real Estate,	Scientific,		Support, Waste		Health Care &	Arts,				
Finance &	Rental &	Technical	Companies,	Management,	Educational	Social	Entertainment,	Accommodations		Public	
Insurance	Leasing	Services	Enterprises	Remediation	Services	Assistance	Recreation	& Food Services	Other Services	Adminstration	
											Utica
									6		Number of Taxpayers
									19,077		Gross Tax
									272,529		Gross Sales
											Vaiden
								13			Number of Taxpayers
								26,148			Gross Tax
								373,545			Gross Sales
								0.0,010			Vardaman
								5			Number of Taxpayers
								52,894			Gross Tax
								755,624			Gross Sales
								755,624			
											Verona
				4				9	9		Number of Taxpayers
				19,867				93,456	28,269		Gross Tax
				283,809				1,335,083	403,839		Gross Sales
											Vicksburg
4		11		12		7			59		Number of Taxpayers
101,384	309,638	14,210		138,842		647	469,679	6,629,655	1,372,101		Gross Tax
1,448,347	4,442,645	203,004		1,987,556		9,240	6,709,698	94,709,627	19,601,440		Gross Sales
											Walls
								4			Number of Taxpayers
								3,483			Gross Tax
								49,759			Gross Sales
											Walnut
								9			Number of Taxpayers
								88,948			Gross Tax
								1,270,685			Gross Sales
											Walnut Grove
											Number of Taxpayers
											Gross Tax
											Gross Sales
											Walthall
											Number of Taxpayers
											Gross Tax
											Gross Sales
											Water Valley
								11	9		Number of Taxpayers
								138,486	35,744		Gross Tax
								1,978,377	510,635		Gross Sales
								.,,,,,,,,,	1 0.10,000		Waveland
	7							34	11		Number of Taxpayers
	118,919							882,561	195,771		Gross Tax
	1,698,844							12,608,019	2,796,724		Gross Sales
	1,000,044							12,000,019	2,130,124		Waynesboro
	A							39	27		Waynesporo Number of Taxpayers
	4 115,622							1,122,298	582,969		Gross Tax
	1,651,738							16,032,829	8,399,318		Gross Sales
											Webb
											Number of Taxpayers
											Gross Tax
											Gross Sales
											Weir
											Number of Taxpayers
											Gross Tax
											Gross Sales
											Wesson
								7	5		Number of Taxpayers
			1						I		
								71,158	18,008		Gross Tax

			lining, Quarrying	,					Transportation	0
	Total for City	Forestry, Fishing, Hunting	Oil & Gas Extraction	Utilities	Construction	Manufacturing	Wholesale Trade	Retail Trade	Transportation Warehousing	
West	Total for Oity	Truning	LXII dollon	Othities	Construction	Manufacturing	Wilolesale Trade	Retail Hade	Waterlousing	momane
Number of Taxpayers	9							7		
Gross Tax	65,497							43,622		
Gross Sales	945,600							623,178		
West Point	,							,		
Number of Taxpayers	313				21	15	17	156		
Gross Tax	12,367,972				224,689	36,168		7,598,852		
Gross Sales	183,947,865				3,214,046	516,687	19,789,756	114,285,113		
Wiggins	, ,				,,,,,,,,,,,,,,,,,,,,,,,,,,,,,,,,,,,,,,,	,	,,.			
Number of Taxpayers	213				15	8	7	105		
Gross Tax	9,124,942				78,185	68,207	150,036	6,754,600		
Gross Sales	138,557,447				1,116,931	1,800,035		101,046,744		
Winona	100,001,141				1,110,001	1,000,000	0,707,020	101,040,744		
Number of Taxpayers	186				17	10	8	97		
Gross Tax	5,203,898				39,306	87,092		3,462,421		
Gross Sales	77,067,285				561,517	1,244,169		49,980,457		
Winstonville	11,001,200				301,317	1,244,109	0,074,010	+3,300,437		
	7									
Number of Taxpayers										
Gross Tax	18,105									
Gross Sales	260,829									
Woodland	7									
Number of Taxpayers	·									
Gross Tax	360,825									
Gross Sales	5,807,326									
Woodville						_				
Number of Taxpayers	79					5		47		
Gross Tax	1,787,752					3,557		1,304,278		
Gross Sales	27,017,097					50,813		19,413,987		
Yazoo City										
Number of Taxpayers	380				21	12		198		
Gross Tax	9,703,407				55,372			5,356,210		
Gross Sales	167,359,246				791,022	276,248	40,406,465	85,634,219		
Total for Cities										
Number of Taxpayers	52,867	63	173	249	2,765	1,890	4,239	27,187	196	297
Gross Tax	\$2,246,920,075	\$310,818	\$10,713,184	\$57,716,022	\$30,514,612	\$25,962,592	\$113,833,558	\$1,471,552,070	\$2,207,000	\$110,442,416
Gross Sales	\$34,045,063,725	\$5,342,246	\$153,114,043		\$441,707,425	\$432,719,271	\$2,065,497,309	\$22,201,207,912	\$32,069,247	\$1,577,752,783
		¥5,512,215			VIII, 101, 125			, , , , , , , , , , , , , , , , , , ,	, , , , , , , , , , , , , , , , , , ,	<u> </u>
Non-City										
Number of Taxpayers	36,652	115	550	514	7,773	1,913	4,923	12,931	151	481
Gross Tax	\$698,095,482	\$379,721	\$17,079,881	\$22,454,427	\$186,913,408	\$19,348,140	\$95,391,914	\$186,519,991	\$1,063,746	\$74,055,682
Gross Sales	\$13,336,440,369	\$6,031,125	\$259,587,884	\$423,385,350	\$5,274,342,156	\$463,321,182	\$1,592,704,896	\$2,847,558,383	\$19,068,455	\$1,057,969,277
Total for State										
Number of Taxpayers	89,519	178	723	763	10,538	3,803	9,162	40,118	347	778
Gross Tax	\$2,945,015,557	\$690,539	\$27,793,065	\$80,170,449	\$217,428,020	\$45,310,732	\$209,225,472	\$1,658,072,061	\$3,270,746	\$184,498,097
Gross Sales	\$47,381,504,094	\$11,373,372	\$412,701,927		\$5,716,049,581	\$896,040,453	\$3,658,202,206	\$25,048,766,295	\$51,137,702	\$2,635,722,060
Industry Groups	s having less t	han four taxp	oayers are	not publish	ned in order	to protect	confidentic	ality of taxpo	ayer infor	mation.
Industry Groups	s having less t	han four taxp	oayers are	not publish	ed in order	to protect	confidentio	ality of taxpo	ayer infor	ma

	Real Estate,	Professional, Scientific,		Administrative Support, Waste		Health Care &	Arts,				
Finance & Insurance	Rental & Leasing	Technical Services	Companies, Enterprises	Management, Remediation	Educational Services	Social Assistance	Entertainment, Recreation	Accommodations & Food Services	Other Services	Public Adminstration	
						7.00.010.1100					West
											Number of Taxpayers
											Gross Tax
											Gross Sales
											West Point
	5	4		6		5		40	31		Number of Taxpayers
	75,289	3,234		4,535		0		1,406,685	487,450		Gross Tax
	1,075,551	46,204		64,785		0		20,095,501	6,987,792		Gross Sales Wiggins
	7			4				40	16		Number of Taxpayers
	62,198			39,102				1,040,141	258,685		Gross Tax
	888,546			558,607				14,859,152	3,695,498		Gross Sales
											Winona
								30	14		Number of Taxpayers
								722,883	150,198		Gross Tax
								10,326,900	2,145,691		Gross Sales
											Winstonville
											Number of Taxpayers
											Gross Tax
											Gross Sales
											Woodland
											Number of Taxpayers Gross Tax
											Gross Sales
											Woodville
								11	5		Number of Taxpayers
								112,749	103,205		Gross Tax
								1,610,707	1,817,718		Gross Sales
											Yazoo City
							13	77	22		Number of Taxpayers
							7,047	1,311,563	285,160		Gross Tax
							100,667	18,736,609	5,435,253		Gross Sales
											Total for Cities
	***		_								Total for Cities
186	884	617	8	752	140	531	764	8,040	3,766	120	Number of Taxpayers
\$960,833	\$25,020,415	\$5,270,403	\$13,322	\$12,880,161	\$1,760	\$157,923	\$5,218,596	\$297,339,066	\$73,572,421	\$3,232,903	Gross Tax
\$13,786,919	\$399,251,105	\$75,336,440	\$190,313	\$184,123,222	\$25,140	\$2,256,048	\$74,583,054	\$4,247,801,433	\$1,063,446,157	\$59,218,682	Gross Sales
											Non City
141	1,276	588	4	934	37	179	387	1,609	2,068	78	Number of Taxpayers
\$2,282,969	\$30,668,741	\$5,008,088	\$7,266	\$10,499,983	\$121	\$13,594	\$3,526,028	\$23,938,250	\$18,566,714	\$376,818	Gross Tax
\$33,204,168	\$463,343,299	\$71,657,349	\$103,802	\$151,039,404	\$1,730	\$194,206	\$50,371,825	\$343,034,525	\$272,332,615	\$7,188,737	Gross Sales
	Ţ 100,0 10, <u>2</u> 00	V. 1,001,010	V100,002	4101,000,101	V 1,100	¥101,200	, , , , , , , , , , , , , , , , , , ,		1	ψ.,.σσ,.σ.	
											Total for State
327	2,160	1,205	12	1,686	177	710	1,151	9,649	5,834	198	Number of Taxpayers
\$3,243,801	\$55,689,156	\$10,278,491	\$20,588	\$23,380,143	\$1,881	\$171,518	\$8,744,624		\$92,139,136	\$3,609,722	Gross Tax
\$46,991,087	\$862,594,404	\$146,993,789	\$294,115	\$335,162,626	\$26,870	\$2,450,254	\$124,954,880	\$4,590,835,958	\$1,335,778,771	\$66,407,419	Gross Sales

		Agriculture, Forestry, Fishing,	Mining, Quarrying, Oil & Gas						Transportation &	
	Total for County	Hunting	Extraction	Utilities	Construction	Manufacturing	Wholesale Trade	Retail Trade	Warehousing	Information
Adams										
Number of Taxpayers	1,094		57		50	40	71	485		
Gross Tax	36,145,003		847,006		2,186,472	656,008	2,383,512	20,462,543		1,463,26
Gross Sales	563,414,826		12,966,764		52,620,893	9,625,819	36,403,267	308,850,188		20,903,72
Alcorn										
Number of Taxpayers	1,006			7	58	35	60	586		
Gross Tax	34,513,300			1,209,520	1,538,966	249,471		23,083,562		1,469,66
Gross Sales	541,976,549			19,748,662	41,033,820	4,266,633		345,000,646		20,995,19
Amite	041,070,040			10,140,002	41,000,020	4,200,000	00,101,400	0.10,000,010		20,000,10
Number of Taxpayers	209			6	22	7	9	106		
Gross Tax	4,627,781			111,235	1,658,680	19,933		2,193,754		
Gross Sales										
	89,693,160			1,811,864	46,392,425	284,755	786,594	31,735,635		
Attala										
Number of Taxpayers	458			9	28	17	30	258		
Gross Tax	12,279,339			262,034	630,847	261,744	481,549	8,347,471		
Gross Sales	189,108,296			3,902,668	15,513,563	3,834,985	7,436,923	124,829,985		
Benton										
Number of Taxpayers	137				12	7	11	80		
Gross Tax	1,718,328				507,916	14,458	1,810	917,471		
Gross Sales	31,491,689				13,946,807	206,541	25,856	13,153,686		
Bolivar										
Number of Taxpayers	988	7		14	49	25	156	486		
Gross Tax	25,423,565	51,854		581,773	2,510,026	346,080	1,027,049	15,660,320		1,365,45
Gross Sales	434,780,353	740,770		9,663,892	63,295,689	6,270,260	42,796,374	235,970,947		19,506,56
Calhoun										
Number of Taxpayers	336	4		10	20	8	13	200		
Gross Tax	6,266,778			261,035	536,548	45,629		4,170,485		424,37
Gross Sales	111,929,509			4,414,701	13,812,961	651,837		62,663,250		6,062,42
Carroll	111,020,000	200,740		4,414,701	10,012,001	001,007	17,230,170	02,000,200		0,002,42
	226			5	27	6	17	100		
Number of Taxpayers	226			5	27	6		109		
Gross Tax	1,740,912			37,926	243,600	9,841		958,509		
Gross Sales	26,895,613			753,441	5,028,075	141,233	893,945	13,710,395		
Chickasaw										
Number of Taxpayers	428	4		11	32	19	29	226		
Gross Tax	9,038,347	1,156		492,707	550,991	191,471	354,918	5,857,223		
Gross Sales	146,166,199	24,361		9,146,568	12,770,417	5,543,777	6,107,640	89,541,594		
Chowtaw										
Number of Taxpayers	163			7	7	7	8	86		
Gross Tax	2,329,620			61,098	294,454	10,411	91,644	1,183,388		
Gross Sales	38,970,965			1,261,289	8,095,622	220,640	2,302,569	17,213,202		
Clariborne										
Number of Taxpayers	198			5	6	6	10	90		
Gross Tax	2,763,937			53,188	633,325	23,049	6,394	1,519,891		
Gross Sales	48,398,436			895,244	17,662,852	329,268		21,816,394		
Clarke	, -,:			,	, -,	-,-30	,	, 2,23.		
Number of Taxpayers	308		7	6	23	12	24	160		
Gross Tax								2,951,525		
	6,682,411		884,246	211,211	1,313,998	89,834				
Gross Sales	115,384,585		12,632,084	4,615,643	35,248,896	2,215,594	781,624	42,845,928		
Clay				_		_				
Number of Taxpayers	451			5	36	21		218		
Gross Tax	14,954,689			331,417	2,049,337	55,116		8,158,222		
	246,672,774			6,016,536	54,811,274	937,549	20,196,651	122,289,224		
Gross Sales										
Gross Sales Coahoma		T. Control of the Con		13	28	21	44	333	4	
	673	6						1		
Coahoma	673 17,772,301	70,673		496,911	669,678	479,300	1,016,678	10,186,632	132,397	
Coahoma Number of Taxpayers		70,673		496,911 9,533,828	669,678 17,129,802			10,186,632 161,511,863	132,397 1,932,514	
Coahoma Number of Taxpayers Gross Tax	17,772,301	70,673								
Coahoma Number of Taxpayers Gross Tax Gross Sales Copiah	17,772,301	70,673	5		17,129,802	13,760,963	34,149,932	161,511,863		
Coahoma Number of Taxpayers Gross Tax Gross Sales	17,772,301 307,950,138	70,673 1,283,899	5 50,695	9,533,828			34,149,932 37			

					Arts,	Health Care &		Administrative Support,	Management	Professional,	Real Estate,	
		Public	Other	Accommodations		Social	Educational	Waste Management,	of Companies,		Rental &	Finance &
Adama		Adminstration	Services	& Food Services	Recreation	Assistance	Services	Remediation	Enterprises	Services	Leasing	Insurance
Adams	Number of Taxpayers		82	195	24	18		21		10	22	
	Gross Tax		1,036,384	5,343,995	96,462	19,040		371,710		42,528	444,939	
	Gross Sales		14,987,376	76,475,792	1,378,035	271,994		5,310,141		607,539	10,116,103	
Alcorn												
rs	Number of Taxpayers		78	116	6	15		11		5	13	5
	Gross Tax		927,562	4,043,239	42,369	896		101,918		3,367	174,665	8
	Gross Sales		13,277,523	57,760,561	605,268	12,801		1,479,180		48,105	2,495,217	113
Amite												
rs	Number of Taxpayers		22	25								
	Gross Tax		94,883	122,267								
	Gross Sales		1,355,467	1,746,669								
Attala												
rs	Number of Taxpayers		37	56	4			4			4	
	Gross Tax		429,873	1,176,533	3,731			76,198			114,762	
Bonton	Gross Sales		6,198,105	16,807,619	53,297			1,814,385			1,639,453	
Benton	Number of Taxpayers		9	10								
	Gross Tax		49,294	27,847								
	Gross Sales		758,646	397,808								
Bolivar			1 00,010									
	Number of Taxpayers		57	126	20	9	4	9		4	12	
	Gross Tax		738,720	2,771,456	26,302	0	0	154,184		11,493	177,351	
	Gross Sales		11,630,787	39,592,224	375,741	0	0	2,202,625		164,189	2,535,035	
Calhoun												
rs	Number of Taxpayers		28	30	4							
	Gross Tax		133,546	287,968	5,012							
	Gross Sales		1,922,234	4,113,824	71,600							
Carroll												
rs	Number of Taxpayers		15	28	4			7		4		
	Gross Tax		30,725	72,897	46			114,759		15,357		
	Gross Sales		450,454	1,041,391	657			1,639,419		219,380		
Chickasaw												
rs	Number of Taxpayers		38	42	4						10	
	Gross Tax		273,418	667,719	2,253						60,888	
Chowtaw	Gross Sales		4,158,884	9,538,842	32,192						936,176	
	Number of Taxpayers		17	15								
10	Gross Tax		133,002	204,077								
	Gross Sales		1,940,168	2,915,390								
Clariborne												
rs	Number of Taxpayers		10	54	6							
	Gross Tax		64,839	216,976	398							
	Gross Sales		926,271	3,099,826	5,684							
Clarke												
rs	Number of Taxpayers	4	34	17				6		7		
	Gross Tax	6,860	214,241	452,465				12,307		196,653		
	Gross Sales	98,002	3,060,580	6,463,783				175,808		2,809,331		
Clay												
rs	Number of Taxpayers		36	72	4	5		8		5	5	
	Gross Tax		562,394	1,475,267	1,430	0		12,382		3,234	75,289	
Caalaa	Gross Sales		8,130,154	21,075,239	20,428	0		176,882		46,204	1,075,551	
Coahoma			60	440	24			7			11	
19	Number of Taxpayers Gross Tax		499,136	113 1,921,123	21 440,786			7 161,459		2,208	201,794	
	Gross Tax Gross Sales		7,212,800	1,921,123 27,445,421	6,296,946			2,306,552		31,548	2,882,774	
Copiah	C. CGG Gales		7,212,000	∠1, 14 0,4∠1	0,230,340			2,300,332		31,040	2,002,114	
	Number of Taxpayers		61	75	8	4		7			7	
	Gross Tax		400,078	1,415,239	2,041	2,684		31,792			127,336	
			5,727,465	20,217,706	29,152	38,341		454,167			1,819,085	

		Agriculture, M	lining, Quarrying,							
		Forestry, Fishing,	Oil & Gas						Transportation &	
	Total for County	Hunting	Extraction	Utilities	Construction	Manufacturing	Wholesale Trade	Retail Trade	Warehousing	Information
Covington										
Number of Taxpayers	426		4	5	25	9	27	243		
Gross Tax	11,457,229		16,086	157,489	1,563,684	19,256	305,436	6,550,488		
Gross Sales	208,211,163		229,805	3,405,315	42,105,207	287,785	8,398,419	113,016,764		
DeSoto										
Number of Taxpayers	3,490	8	6	10	262	174	465	1,586	20	15
Gross Tax	171,017,942	19,279	28,028	4,553,797	11,464,857	986,974	7,470,332	105,622,449	761,803	7,988,030
Gross Sales	2,653,655,355	275,414	400,394	77,143,626	287,785,170	16,158,066	124,078,719	1,562,446,363	10,883,436	114,114,719
Forrest										
Number of Taxpayers	2,170		8	9	151	82	174	1,060	17	6
Gross Tax	86,102,578		109,382	3,740,810	8,381,511	1,279,590	7,472,366	43,612,912	49,180	4,322,999
Gross Sales	1,442,295,699		1,562,598	70,795,145	222,899,224	19,860,829	133,628,409	684,008,988	702,569	61,757,129
Franklin										
Number of Taxpayers	141		5	4	14	4		71		
Gross Tax	2,456,523		46,049	69,722	490,632	12,008		1,209,235		
Gross Sales	39,441,161		692,421	1,149,457	10,598,191	171,545		17,845,580		
George										
Number of Taxpayers	417	6		5	33	11	32	216		
Gross Tax	15,772,504	17,502		945,202	1,338,822	73,016	1,057,388	9,822,487		
Gross Sales	264,385,623	250,029		15,503,833	36,004,829	1,661,074	27,862,499	147,116,852		
Greene										
Number of Taxpayers	153			6	15	4	8	87		
Gross Tax	2,929,482			72,653	310,677	33,509	51,885	1,926,428		
Gross Sales	45,270,922			1,267,565	7,283,169	615,523		27,567,005		
Grenada	, ,			,,,,	1,255,155	5.15,525	552, 151			
Number of Taxpayers	700			5	39	27	52	368		
Gross Tax	24,862,178			537,058	947,999	176,868		17,048,170		
Gross Sales	397,436,491			8,756,645	24,395,451	3,154,992		265,329,680		
Hancock	007,400,401			0,700,040	24,000,401	0,104,002	10,040,104	200,020,000		
Number of Taxpayers	1,090	4	5	6	131	40	49	469	6	
Gross Tax	30,610,203		4,547	1,893,904	4,818,906	271,592		16,379,094	6,844	
Gross Sales	515,521,847		64,957	31,689,073	130,471,564	5,941,206		243,856,088	106,490	
Harrison	313,321,047	107,000	04,937	31,009,073	130,471,304	3,941,200	1,369,632	243,630,066	100,490	
Number of Taxpayers	4,929		12	11	497	201	320	2,281	31	26
Gross Tax	252,160,296		198,395		17,235,593					12,041,767
Gross Sales	3,990,578,285		2,834,211	9,507,221 173,667,708	450,887,561	4,024,174 77,613,286		142,383,176 2,138,584,696	844,343 14,576,835	172,029,232
	3,990,376,263		2,034,211	173,007,700	450,667,561	77,013,200	176,720,331	2,130,364,090	14,576,635	172,029,232
Hinds	0.040		24	40	204	204	4.400	2.002	22	40
Number of Taxpayers	6,918		24	16	394	221		3,023	23	40
Gross Tax	303,480,185		312,776	11,410,327	19,396,109	2,660,670		141,699,359	86,751	44,889,197
Gross Sales	4,842,623,529		4,536,552	188,758,253	496,507,142	45,868,955	544,510,984	2,232,799,992	2,729,029	641,274,239
Holmes	000			4 5		_	00	100		
Number of Taxpayers	382		27.424	167.808	13	30.377		199		
Gross Tax	5,889,154		27,431	167,898	397,612	29,377		3,922,149		
Gross Sales	101,525,355	18,485	533,058	2,736,919	11,022,515	495,474	17,168,073	57,228,769		
Humphreys	000			-		_	40	101		
Number of Taxpayers	228			5	17	30.405		104		
Gross Tax	3,452,451			89,415	272,440	20,405		1,977,009		
Gross Sales	59,887,488			1,439,340	6,663,764	291,499	8,222,726	30,562,315		
Issaquena										
Number of Taxpayers	17							7		
Gross Tax	281,241							45,117		
Gross Sales	7,129,125							646,881		
Itawamba										
Number of Taxpayers	461			9	52	22	25	223		
Gross Tax	10,248,868			319,124	485,200	110,309	130,683	7,028,641		
Gross Sales	160,278,511			8,294,189	10,848,400	2,737,372	2,350,338	104,749,671		
Jackson										
Number of Taxpayers	2,773		5	9	254	120	176	1,337	9	9
	00 450 070	1	14,256	2,720,842	9,434,097	896,996	2,619,826	57,318,494	66,378	5,033,292
Gross Tax	96,456,376		14,200	2,720,042	0,404,007	,	_,,-			-,,

Finance &	Real Estate, Rental & Leasing	Professional, Scientific, Technical Services	Management of Companies, Enterprises	Administrative Support, Waste Management, Remediation	Educational Services	Health Care & Social Assistance	Arts, Entertainment, Recreation	Accommodations & Food Services	Other Services	Public Adminstration	
											Covington
	6			6			10		29		Number of Taxpayers
	67,168			21,513			118,448	1,222,153	819,686		Gross Tax
	959,549			307,322			1,692,115	17,459,327	11,828,474		Gross Sales
_											DeSoto
7	64	55		72		32		434	220		Number of Taxpayers
60,682	590,057	83,614		872,723		0		24,240,982	5,412,962		Gross Tax
866,885	8,584,297	1,194,482		12,474,823	0	0	6,842,520	346,299,742	77,404,534	6,702,166	Gross Sales Forrest
5	31	26		39	14	16	40	332	148	8	Number of Taxpayers
11,497	1,542,132	324,985		613,458		0		10,127,173	4,197,892		Gross Tax
164,245	24,270,128	4,644,855		8,778,699		0		144,673,893	60,024,831	1,467,235	Gross Sales
101,210	21,210,120	1,011,000		5,115,000	·		5,515,212	, ,	00,021,001	1,101,200	Franklin
	5							15	7		Number of Taxpayers
	6,774							67,090	18,843		Gross Tax
	96,771							958,425	269,182		Gross Sales
	,										George
	11					4	6	40	41		Number of Taxpayers
	109,573					0		1,322,384	460,498		Gross Tax
	1,565,332					0		18,891,206	6,592,378		Gross Sales
											Greene
								14	12		Number of Taxpayers
								124,189	116,026		Gross Tax
								1,774,135	1,759,459		Gross Sales
											Grenada
4	7			7		7	10	98	65		Number of Taxpayers
1,648	388,288			182,206		0	15,572	2,871,418	922,819		Gross Tax
23,540	5,546,965			2,602,942		0	222,456	41,020,263	13,232,661		Gross Sales
											Hancock
4	38	17		22	4	5	40	181	60	6	Number of Taxpayers
3,044	244,702	30,601		98,224	0	12,061	759,713	4,266,311	584,226	27,899	Gross Tax
43,488	3,495,750	437,163		1,403,203	0	172,298	10,853,036	60,936,637	8,359,569	398,561	Gross Sales
											Harrison
13	152	58		78	5	51	102	718	355	15	Number of Taxpayers
31,974	4,402,862	464,338		1,349,568	0	35,182	2,087,614	39,099,482	6,904,690	199,629	Gross Tax
456,770	64,545,354	6,633,397		19,279,547	0	502,606	29,823,054	558,766,058	98,798,135	2,851,836	Gross Sales
											Hinds
18	91	117		121	34	47	119	887	532	16	Number of Taxpayers
346,083	3,089,130	740,720		2,492,872	0	38,359	516,848	29,862,084	10,116,932	608,368	Gross Tax
4,944,040	45,364,801	10,621,795		35,692,980	0	547,984	7,383,926	426,598,623	145,483,129	8,703,437	Gross Sales
											Holmes
							8	59	30		Number of Taxpayers
							0	262,998	109,348		Gross Tax
							0	3,757,110	1,633,406		Gross Sales
											Humphreys
							8	40	17		Number of Taxpayers
							6,615	297,348	67,721		Gross Tax
							94,495	4,247,827	1,064,156		Gross Sales
											Issaquena
											Number of Taxpayers
											Gross Tax
											Gross Sales
											Itawamba
	5			8		4	8		39		Number of Taxpayers
	23,020			35,830		0	,	1,245,227	218,331		Gross Tax
	328,859			511,861		0	341,532	17,788,954	3,134,649		Gross Sales
											Jackson
7	77	29		36		30			200		Number of Taxpayers
85,654	845,470	72,890		756,687		0			2,668,247		Gross Tax
1,223,628	12,081,868	1,041,286		10,809,821		0	4,637,077	194,228,559	38,117,819		Gross Sales

					_			1		
		Agriculture,	Mining, Quarrying,							
	Total for County	Forestry, Fishing, Hunting	Oil & Gas Extraction	Utilities	Construction	Manufacturing	Wholesale Trade	Retail Trade	Transportation & Warehousing	Information
Jasper	Total for County	Hunting	Extraction	Otilities	Construction	Manufacturing	Wilolesale Haue	Retail Trade	wateriousing	Illiormation
Number of Taxpayers	308		12	12	31	12	21	147		
Gross Tax	8,731,022		571,802	226,021	2,240,334	424,639		3,649,406		594,87
Gross Sales	157,895,042		8,168,601	4,462,032	60,939,819	6,315,399		53,714,491		8,498,19
Jefferson	, , , , , , , , , , , , , , , , , , , ,		_,,.	.,,		-,,	, , , , , , , , , , , , , , , , , , , ,			-,,
Number of Taxpayers	140			5	6	4	8	67		
Gross Tax	2,029,997			485,737	213,748	14,210		1,014,594		
Gross Sales	34,793,893			9,145,932	5,741,015	723,152		14,795,993		
Jefferson Davis	0.,,,,,,,,,,			5,115,552	3,7 11,010	720,102	. 2,000	,,		
Number of Taxpayers	217			6	14		13	122		
Gross Tax	3,424,944			86,091	402,206		28,376	2,252,780		
Gross Sales	53,370,461			1,449,139	9,157,580		465,081	32,934,517		
Jones	00,010,401			1,140,100	0,101,000		400,001	32,004,017		
Number of Taxpayers	1,783		70	20	150	81	153	856	6	10
Gross Tax	80,001,146		10,983,271	2,679,120	4,338,930	2,448,267		37,272,403		2,184,71
Gross Sales										
	1,240,912,149		156,903,868	49,454,203	89,355,287	45,543,989	129,626,102	572,264,044	23,285	31,210,23
Kemper	480					_	40	=-		
Number of Taxpayers	13.454.065			4	18	7		72		
Gross Tax	13,151,965			69,012	10,971,560	144,891		1,564,808		
Gross Sales	683,092,170			1,162,080	644,141,850	8,092,838	914,298	23,625,046		
Lafayette										
Number of Taxpayers	1,273			11	145	35		607		14
Gross Tax	54,405,046			1,317,398	7,772,968	303,283		29,702,144		1,580,034
Gross Sales	900,441,228			23,168,507	208,851,894	5,477,918	11,844,484	442,941,141		22,571,913
Lamar										
Number of Taxpayers	1,481	4		9	142	58	95	777		1
Gross Tax	75,729,866	694	72,692	269,782	2,746,034	711,219	795,976	57,617,879		1,165,454
Gross Sales	1,128,864,084	9,912	1,038,453	4,763,920	55,238,407	10,381,059	11,906,798	847,565,188		16,649,345
Lauderdale										
Number of Taxpayers	2,111			15	170	72		1,034		18
Gross Tax	95,910,179			3,020,874	4,577,762	1,073,283	7,090,742	58,931,978	105,970	3,131,186
Gross Sales	1,506,762,971			54,112,036	112,288,158	15,908,339	116,324,334	892,692,694	1,513,851	44,731,222
Lawrence										
Number of Taxpayers	255			6	12	12	12	139		
Gross Tax	3,838,166			93,626	286,358	25,676	56,792	2,461,896		
Gross Sales	59,898,343			1,515,854	8,005,411	1,009,689	811,315	35,417,007		
Leake										
Number of Taxpayers	370	4		10	31	14	28	200		
Gross Tax	10,571,759	2,169		655,570	458,720	134,863	342,111	7,053,435		
Gross Sales	169,360,845	35,634		13,161,636	10,566,678	3,891,778	7,528,537	106,673,628		
Lee										
Number of Taxpayers	3,607			14	202	169	303	1,668	16	5′
Gross Tax	123,008,530			3,087,142	4,584,923	2,421,111	7,827,631	78,305,323	45,366	6,725,245
Gross Sales	1,939,320,635			60,388,512	111,478,784	56,187,002	132,567,556	1,189,961,871	648,080	96,074,925
Leflore										
Number of Taxpayers	875			7	53	30	69	464	6	
Gross Tax	29,435,460			1,280,171	1,194,420	495,538	3,675,132	16,647,733	98,256	
Gross Sales	511,083,102			27,776,664	31,875,047	16,348,933	79,485,388	259,279,498	1,403,659	
Lincoln										
Number of Taxpayers	935		11	4	76	32	63	484		
Gross Tax	36,731,308		631,997	496,072	1,883,937	513,053	1,731,727	24,292,038		
Gross Sales	597,768,823		9,033,984	8,061,543	46,141,203	12,146,834	41,568,323	376,732,423		
Lowndes										
Number of Taxpayers	1,829		6	10	170	59	125	903	8	7
Gross Tax	63,171,691		75,158	2,203,888	4,962,596	946,955	4,635,621	37,885,360	67,899	2,053,247
Gross Sales	1,027,330,575		1,073,691	40,813,931	123,450,786	16,188,984	84,280,349	580,496,806		29,332,09
Madison										
Madison Number of Taxpayers	3,141		13	8	247	109	340	1,630	10	26
Madison Number of Taxpayers Gross Tax	3,141 138,356,075		13 1,083,486	8 2,168,386	247 12,605,930	109 1,705,998		1,630 81,218,876		6,301,677

Finance &	Real Estate, Rental &	Professional, Scientific, Technical	of Companies,	Administrative Support, Waste Management,	Educational	Health Care &	,	Accommodations	Other	Public	
Insurance	Leasing	Services	Enterprises	Remediation	Services	Assistance	Recreation	& Food Services	Services	Adminstration	loon
				5			4	22	24		Jasp Number of Taxpayers
				36,606			2,532	402,357	139,942		Gross Tax
				522,937			36,174	5,747,955	2,011,536		Gross Sales
				,			,	, ,			Jeffers
								32	14		Number of Taxpayers
								74,085	15,838		Gross Tax
								1,058,364	226,254		Gross Sales
								.,,			Jefferson Day
							5	19	27		Number of Taxpayers
							1,409	340,110	77,894		Gross Tax
							20,130	4,858,682	1,112,765		Gross Sales
							,	, ,			Jon
7	27	15		27	4	15	16	178	142	5	Number of Taxpayers
534	1,176,563	226,236		470,388	0			6,064,228	3,548,336		Gross Tax
7,635	16,808,045	3,236,445		6,719,829		0	1,703,218	86,587,493	50,897,697	308,586	Gross Sales
1,000	10,000,010	3,233,113		5,7.15,525			1,7 00,2 10	33,337,133	00,007,007	000,000	Kemp
								28	14		Number of Taxpayers
								208,182	60,998		Gross Tax
								2,974,025	871,404		Gross Sales
								2,374,023	071,404		Lafayet
7	24	46		26	6	10	19	184	68		Number of Taxpayers
7,062	73,319	1,741,894		245,326			113,688	9,080,130	1,479,535		Gross Tax
100,885	1,047,418	24,884,194		3,504,662			1,624,113	129,716,144	21,136,210		Gross Sales
100,003	1,047,410	24,004,194		3,304,002	O	2,001	1,024,113	129,710,144	21,130,210		Lam
6	22	27		36		22	10	170	66		
19.024	23	27				23	107.038				Number of Taxpayers
18,021	788,187	68,248		453,845		22,821	107,028	9,618,001	1,271,705		Gross Tax
257,438	16,095,727	982,638		6,483,495		326,018	1,528,968	137,410,251	18,193,880		Gross Sales
9	24	20		26	-	27	30	201	174		Lauderda Number of Taxpayers
8	34	20		36			39	291	174		
0	1,397,011	140,612		585,633			183,304	12,142,300	3,447,351		Gross Tax
0	32,301,375	2,008,740		8,366,179	0	15	2,618,633	173,461,430	49,262,095		Gross Sales
				,				20	07		Lawren
				4				30	27		Number of Taxpayers
				26,948				353,920	198,658		Gross Tax
				384,966				5,056,003	2,922,491		Gross Sales
								00			Lea
	4						4	32	29		Number of Taxpayers
	37,800						6,436	1,088,328	406,690		Gross Tax
	539,994						91,948	15,547,544	5,814,389		Gross Sales
											L
24	136	53		77			34	601	200		Number of Taxpayers
51,341	1,423,192	630,878		714,162		· · · · · ·	115,883	13,513,383	3,554,057		Gross Tax
733,448	25,896,204	9,012,540		10,204,408	0	19,313	1,655,474	193,047,867	51,336,917		Gross Sales
											Leflo
	14	6		11		4	13		71		Number of Taxpayers
	800,868	33,309		86,411		0	24,376	2,712,085	986,932		Gross Tax
	18,598,701	475,842		1,234,509		0	348,229	38,744,078	14,287,933		Gross Sales
											Linco
	21	11		13		7	8		97		Number of Taxpayers
	315,840	79,985		207,664		0	8,925	3,146,139	2,273,556		Gross Tax
	4,512,001	1,142,645		2,966,631		0	127,506	44,944,843	33,956,968		Gross Sales
											Lownd
4	39	23		25		15	29	253	145		Number of Taxpayers
3,155	797,653	122,340		423,526		53	122,934	6,701,487	2,167,814		Gross Tax
45,064	14,318,737	1,795,063		6,050,366		755	1,756,205	95,734,385	30,994,749		Gross Sales
											Madiso
8	51	75		61	8	25	29	338	157		Number of Taxpayers
45,756	2,068,405	826,895		990,104	121	16,084	254,859	17,875,075	4,302,747		Gross Tax
		11,815,277		14,144,344	1,730	229,774	3,640,846	255,357,004	61,491,423		Gross Sales

		-								
		Agriculture,	Mining, Quarrying,							
		Forestry, Fishing,	Oil & Gas						Transportation &	
	Total for County	Hunting	Extraction	Utilities	Construction	Manufacturing	Wholesale Trade	Retail Trade	Warehousing	Information
Marion										
Number of Taxpayers	655		27	15	42			320		
Gross Tax	22,677,054		908,458	1,365,335	1,792,917	702,290	1,723,697	12,702,468		
Gross Sales	366,514,212		12,978,424	25,353,133	43,790,068	14,541,808	30,406,939	189,651,721		
Marshall	700					0.5	5.4	404		
Number of Taxpayers	728				61	35		401		
Gross Tax	16,133,075				3,343,553	293,173		9,068,286		
Gross Sales	280,916,112				92,899,973	6,813,433	3,271,591	130,625,974		
Monroe			_							_
Number of Taxpayers	874		8	12	74	46		449	4	7
Gross Tax	19,042,833		257,423	234,627	1,423,339	225,709	534,966	12,288,503	6,826	777,320
Gross Sales	305,757,700		3,711,932	3,741,455	33,546,105	3,796,786	10,922,406	184,695,857	97,516	11,104,574
Montgomery										
Number of Taxpayers	300			10	27	13	20	149		
Gross Tax	6,439,036			146,917	262,213	90,893	264,857	4,053,662		
Gross Sales	97,620,104			2,760,654	5,650,705	1,298,478	5,897,311	58,453,507		
Neshoba										
Number of Taxpayers	607				51	20	44	323		
Gross Tax	23,218,805				962,910	245,236	1,552,722	16,308,960		
Gross Sales	381,413,035				18,668,768	13,368,444	34,894,825	252,471,150		
Newton										
Number of Taxpayers	410			8	31	22	25	210		
Gross Tax	9,259,670			286,478	561,190	59,302	176,795	6,423,481		
Gross Sales	145,966,198			5,581,144	13,806,150	976,267	3,922,320	96,644,356		
Noxubee										
Number of Taxpayers	276	4		6	22	22	7	139		
Gross Tax	5,002,653	14,344		100,166	694,906	146,390	82,920	2,908,362		
Gross Sales	82,570,976	231,341		1,950,251	18,258,485	3,020,080	1,446,358	42,450,537		
Oktibbeha										
Number of Taxpayers	926			15	80	37	44	413		7
Gross Tax	41,024,136			841,852	5,075,496	347,025	1,336,058	22,358,921		2,015,725
Gross Sales	654,401,207			12,904,466	134,945,796	5,076,060	19,225,902	323,810,380		28,796,069
Panola										
Number of Taxpayers	882		6	11	79	40	61	455		
Gross Tax	29,627,796		9,177	1,021,555	1,268,786	384,129	3,059,987	18,413,673		
Gross Sales	481,861,733		149,110	21,635,195	30,892,670	7,488,553	60,046,417	282,398,917		
Pearl River										
Number of Taxpayers										
	1,259		14	8	95		117	640	4	5
Gross Tax	1,259 31,308,296		14 341,610	8 690,220	95 1,292,781		117 770,301	640 21,431,319	4 5,901	
Gross Tax Gross Sales						56 159,151	770,301			1,267,721
	31,308,296		341,610	690,220	1,292,781	56 159,151	770,301	21,431,319	5,901	5 1,267,721 18,110,297
Gross Sales	31,308,296		341,610	690,220	1,292,781	56 159,151 2,327,928	770,301 19,803,127	21,431,319	5,901	1,267,721
Gross Sales Perry	31,308,296 487,230,557		341,610	690,220 12,385,828	1,292,781 31,284,385	56 159,151 2,327,928	770,301 19,803,127	21,431,319 321,840,978	5,901	1,267,721
Gross Sales Perry Number of Taxpayers	31,308,296 487,230,557		341,610	690,220 12,385,828 4	1,292,781 31,284,385	56 159,151 2,327,928	770,301 19,803,127	21,431,319 321,840,978 109	5,901	1,267,721
Gross Sales Perry Number of Taxpayers Gross Tax Gross Sales	31,308,296 487,230,557 184 3,522,368		341,610	690,220 12,385,828 4 154,323	1,292,781 31,284,385 16 455,269	56 159,151 2,327,928 8 32,184	770,301 19,803,127 7 22,577	21,431,319 321,840,978 109 2,214,435	5,901	1,267,721
Gross Sales Perry Number of Taxpayers Gross Tax	31,308,296 487,230,557 184 3,522,368		341,610	690,220 12,385,828 4 154,323	1,292,781 31,284,385 16 455,269	56 159,151 2,327,928 8 32,184	770,301 19,803,127 7 22,577 322,530	21,431,319 321,840,978 109 2,214,435	5,901	1,267,721
Gross Sales Perry Number of Taxpayers Gross Tax Gross Sales Pike	31,308,296 487,230,557 184 3,522,368 58,170,210		341,610 4,880,138	690,220 12,385,828 4 154,323 2,848,458	1,292,781 31,284,385 16 455,269 11,967,328	56 159,151 2,327,928 8 32,184 1,496,087	770,301 19,803,127 7 22,577 322,530	21,431,319 321,840,978 109 2,214,435 32,195,288	5,901	1,267,721 18,110,297
Gross Sales Perry Number of Taxpayers Gross Tax Gross Sales Pike Number of Taxpayers	31,308,296 487,230,557 184 3,522,368 58,170,210 1,098		341,610 4,880,138	690,220 12,385,828 4 154,323 2,848,458	1,292,781 31,284,385 16 455,269 11,967,328	56 159,151 2,327,928 8 32,184 1,496,087 30 330,403	770,301 19,803,127 7 22,577 322,530 52 3,675,513	21,431,319 321,840,978 109 2,214,435 32,195,288 607	5,901	1,267,721 18,110,297 4 1,596,057
Gross Sales Perry Number of Taxpayers Gross Tax Gross Sales Pike Number of Taxpayers Gross Tax	31,308,296 487,230,557 184 3,522,368 58,170,210 1,098 42,288,774		341,610 4,880,138 7 409,095	690,220 12,385,828 4 154,323 2,848,458 11 1,144,817	1,292,781 31,284,385 16 455,269 11,967,328 71 2,128,473	56 159,151 2,327,928 8 32,184 1,496,087 30 330,403	770,301 19,803,127 7 22,577 322,530 52 3,675,513	21,431,319 321,840,978 109 2,214,435 32,195,288 607 25,929,454	5,901	1,267,721 18,110,297 4 1,596,057
Gross Sales Perry Number of Taxpayers Gross Tax Gross Sales Pike Number of Taxpayers Gross Tax Gross Tax Gross Tax	31,308,296 487,230,557 184 3,522,368 58,170,210 1,098 42,288,774		341,610 4,880,138 7 409,095	690,220 12,385,828 4 154,323 2,848,458 11 1,144,817	1,292,781 31,284,385 16 455,269 11,967,328 71 2,128,473	56 159,151 2,327,928 8 32,184 1,496,087 30 330,403	770,301 19,803,127 7 22,577 322,530 52 3,675,513 68,642,261	21,431,319 321,840,978 109 2,214,435 32,195,288 607 25,929,454	5,901	1,267,721 18,110,297 4 1,596,057
Gross Sales Perry Number of Taxpayers Gross Tax Gross Sales Pike Number of Taxpayers Gross Tax Gross Tax Gross Sales	31,308,296 487,230,557 184 3,522,368 58,170,210 1,098 42,288,774 679,566,903		341,610 4,880,138 7 409,095	690,220 12,385,828 4 154,323 2,848,458 11 1,144,817 20,472,469	1,292,781 31,284,385 16 455,269 11,967,328 71 2,128,473 53,087,142	56 159,151 2,327,928 8 32,184 1,496,087 30 330,403 8,771,856	770,301 19,803,127 7 22,577 322,530 52 3,675,513 68,642,261	21,431,319 321,840,978 109 2,214,435 32,195,288 607 25,929,454 391,003,000	5,901	1,267,721 18,110,297 4 1,596,057
Gross Sales Perry Number of Taxpayers Gross Tax Gross Sales Pike Number of Taxpayers Gross Tax Gross Tax Gross Sales Pontotoc Number of Taxpayers	31,308,296 487,230,557 184 3,522,368 58,170,210 1,098 42,288,774 679,566,903		341,610 4,880,138 7 409,095	690,220 12,385,828 4 154,323 2,848,458 11 1,144,817 20,472,469	1,292,781 31,284,385 16 455,269 11,967,328 71 2,128,473 53,087,142	56 159,151 2,327,928 8 32,184 1,496,087 30 330,403 8,771,856	770,301 19,803,127 7 22,577 322,530 52 3,675,513 68,642,261 34 598,194	21,431,319 321,840,978 109 2,214,435 32,195,288 607 25,929,454 391,003,000	5,901	1,267,721 18,110,297 4 1,596,057
Gross Sales Perry Number of Taxpayers Gross Tax Gross Sales Pike Number of Taxpayers Gross Tax Gross Sales Pontotoc Number of Taxpayers Gross Tax Gross Sales	31,308,296 487,230,557 184 3,522,368 58,170,210 1,098 42,288,774 679,566,903 632 16,309,957		341,610 4,880,138 7 409,095	690,220 12,385,828 4 154,323 2,848,458 11 1,144,817 20,472,469 13 621,142	1,292,781 31,284,385 16 455,269 11,967,328 71 2,128,473 53,087,142 54 867,339	56 159,151 2,327,928 8 32,184 1,496,087 30 330,403 8,771,856 26 133,642	770,301 19,803,127 7 22,577 322,530 52 3,675,513 68,642,261 34 598,194	21,431,319 321,840,978 109 2,214,435 32,195,288 607 25,929,454 391,003,000 335 10,766,317	5,901	1,267,721 18,110,297 4 1,596,057
Perry Number of Taxpayers Gross Tax Gross Sales Pike Number of Taxpayers Gross Tax Gross Sales Pontotoc Number of Taxpayers Gross Tax Gross Sales Pontotoc Number of Taxpayers Gross Tax Gross Tax	31,308,296 487,230,557 184 3,522,368 58,170,210 1,098 42,288,774 679,566,903 632 16,309,957		341,610 4,880,138 7 409,095	690,220 12,385,828 4 154,323 2,848,458 11 1,144,817 20,472,469 13 621,142	1,292,781 31,284,385 16 455,269 11,967,328 71 2,128,473 53,087,142 54 867,339	56 159,151 2,327,928 8 32,184 1,496,087 30 330,403 8,771,856 26 133,642	770,301 19,803,127 7 22,577 322,530 52 3,675,513 68,642,261 34 598,194 19,153,713	21,431,319 321,840,978 109 2,214,435 32,195,288 607 25,929,454 391,003,000 335 10,766,317	5,901	1,267,721 18,110,297 4 1,596,057
Perry Number of Taxpayers Gross Tax Gross Sales Pike Number of Taxpayers Gross Tax Gross Sales Pontotoc Number of Taxpayers Gross Tax Gross Tax Gross Sales Pentiss	31,308,296 487,230,557 184 3,522,368 58,170,210 1,098 42,288,774 679,566,903 632 16,309,957 263,236,711		341,610 4,880,138 7 409,095	690,220 12,385,828 4 154,323 2,848,458 11 1,144,817 20,472,469 13 621,142 13,181,956	1,292,781 31,284,385 16 455,269 11,967,328 71 2,128,473 53,087,142 54 867,339 21,405,904	56 159,151 2,327,928 8 32,184 1,496,087 30,403 8,771,856 26 133,642 3,236,522	770,301 19,803,127 7 22,577 322,530 52 3,675,513 68,642,261 34 598,194 19,153,713	21,431,319 321,840,978 109 2,214,435 32,195,288 607 25,929,454 391,003,000 335 10,766,317 158,626,216	5,901 84,302	1,267,721 18,110,297 4 1,596,057
Perry Number of Taxpayers Gross Tax Gross Sales Pike Number of Taxpayers Gross Tax Gross Sales Pontotoc Number of Taxpayers Gross Tax Gross Tax Gross Tax Gross Sales Pentiss Number of Taxpayers	31,308,296 487,230,557 184 3,522,368 58,170,210 1,098 42,288,774 679,566,903 632 16,309,957 263,236,711		341,610 4,880,138 7 409,095	690,220 12,385,828 4 154,323 2,848,458 11 1,144,817 20,472,469 13 621,142 13,181,956	1,292,781 31,284,385 16 455,269 11,967,328 71 2,128,473 53,087,142 54 867,339 21,405,904	56 159,151 2,327,928 8 32,184 1,496,087 30,403 8,771,856 26 133,642 3,236,522	770,301 19,803,127 7 22,577 322,530 52 3,675,513 68,642,261 34 598,194 19,153,713	21,431,319 321,840,978 109 2,214,435 32,195,288 607 25,929,454 391,003,000 335 10,766,317 158,626,216	5,901 84,302	1,267,721 18,110,297 4 1,596,057
Gross Sales Perry Number of Taxpayers Gross Tax Gross Sales Pike Number of Taxpayers Gross Tax Gross Sales Pontotoc Number of Taxpayers Gross Tax Gross Sales Prentiss Number of Taxpayers Gross Sales Prentiss Number of Taxpayers Gross Tax Gross Sales	31,308,296 487,230,557 184 3,522,368 58,170,210 1,098 42,288,774 679,566,903 632 16,309,957 263,236,711 575 14,379,850		341,610 4,880,138 7 409,095	690,220 12,385,828 4 154,323 2,848,458 11 1,144,817 20,472,469 13 621,142 13,181,956	1,292,781 31,284,385 16 455,269 11,967,328 71 2,128,473 53,087,142 54 867,339 21,405,904 37 526,812	56 159,151 2,327,928 8 32,184 1,496,087 30,330,403 8,771,856 26 133,642 3,236,522 23 115,878	770,301 19,803,127 7 22,577 322,530 52 3,675,513 68,642,261 34 598,194 19,153,713	21,431,319 321,840,978 109 2,214,435 32,195,288 607 25,929,454 391,003,000 335 10,766,317 158,626,216	5,901 84,302 6 11,341	1,267,721 18,110,297 4 1,596,057
Perry Number of Taxpayers Gross Tax Gross Sales Pike Number of Taxpayers Gross Tax Gross Sales Pontotoc Number of Taxpayers Gross Tax	31,308,296 487,230,557 184 3,522,368 58,170,210 1,098 42,288,774 679,566,903 632 16,309,957 263,236,711 575 14,379,850		341,610 4,880,138 7 409,095	690,220 12,385,828 4 154,323 2,848,458 11 1,144,817 20,472,469 13 621,142 13,181,956	1,292,781 31,284,385 16 455,269 11,967,328 71 2,128,473 53,087,142 54 867,339 21,405,904 37 526,812	56 159,151 2,327,928 8 32,184 1,496,087 30,403 8,771,856 26 133,642 3,236,522 23 115,878 2,553,811	770,301 19,803,127 7 22,577 322,530 52 3,675,513 68,642,261 34 598,194 19,153,713	21,431,319 321,840,978 109 2,214,435 32,195,288 607 25,929,454 391,003,000 335 10,766,317 158,626,216	5,901 84,302 6 11,341	1,267,721 18,110,297 4 1,596,057
Perry Number of Taxpayers Gross Tax Gross Sales Pike Number of Taxpayers Gross Tax Gross Sales Pontotoc Number of Taxpayers Gross Tax Gross Tax Gross Sales Prentiss Number of Taxpayers Gross Tax Gross Sales Prentiss Number of Taxpayers Gross Tax Gross Sales Quitman	31,308,296 487,230,557 184 3,522,368 58,170,210 1,098 42,288,774 679,566,903 632 16,309,957 263,236,711 575 14,379,850 222,957,905		341,610 4,880,138 7 409,095	690,220 12,385,828 4 154,323 2,848,458 11 1,144,817 20,472,469 13 621,142 13,181,956 13 441,277 10,081,794	1,292,781 31,284,385 16 455,269 11,967,328 71 2,128,473 53,087,142 54 867,339 21,405,904 37 526,812 12,583,514	56 159,151 2,327,928 8 32,184 1,496,087 30,403 8,771,856 26 133,642 3,236,522 23 115,878 2,553,811	770,301 19,803,127 7 22,577 322,530 52 3,675,513 68,642,261 34 598,194 19,153,713 20 100,894 2,583,131	21,431,319 321,840,978 109 2,214,435 32,195,288 607 25,929,454 391,003,000 335 10,766,317 158,626,216 333 8,505,552 127,365,324	5,901 84,302 6 11,341	1,267,721 18,110,297

	Real Estate,	Professional,	Management	Administrative Support,		Health Care &	Arts,				
Finance &	Rental &	Scientific, Technical	of Companies,	Waste Management,	Educational	Social	Entertainment,	Accommodations	Other	Public	
Insurance	Leasing	Services	Enterprises	Remediation	Services	Assistance	Recreation	& Food Services	Services	Adminstration	
											Marior
5	13			8		5	4	78	50		Number of Taxpayers
1,187	227,772			80,093		0	6,390	1,690,260	827,878		Gross Tax
49,010	3,253,881			1,144,373		0	91,292	24,146,570	11,839,196		Gross Sales
											Marshal
				8		4		74	57		Number of Taxpayers
				81,515		1,999			333,434		Gross Tax
				1,164,503		28,553	351,822	18,064,836	4,764,337		Gross Sales
	10			40		40	40	404	70		Monroe
	10 68,765	6		13 99,968		10			72		Number of Taxpayers Gross Tax
	982,362	43,354 619,349		1,428,109		0		1,817,862 26,633,443	827,881 12,426,116	408,377 11,595,832	Gross Tax Gross Sales
	902,302	019,549		1,420,109		0	334,733	20,033,443	12,420,110	11,595,652	Montgomer
				5		4		41	21		Number of Taxpayers
				11,091		0		728,615	244,059		Gross Tax
				158,445		0		10,408,782	3,486,557		Gross Sales
				100,110				10,100,102	0,400,007		Neshob
5	10	5		4		8	4	65	51	5	Number of Taxpayers
2,329	234,895	31,629		24,270		0			561,725		Gross Tax
33,265	4,204,948	451,838		346,707		0			8,165,313		Gross Sales
		·		<u> </u>			·				Newtor
	4	6		8			6	38	39		Number of Taxpayers
	79,600	5,812		9,289			11,384	862,710	431,641		Gross Tax
	1,137,144	83,036		132,697			162,624	12,324,428	6,167,637		Gross Sales
											Noxubee
								37	26		Number of Taxpayers
								425,908	247,981		Gross Tax
								6,084,400	3,677,009		Gross Sales
											Oktibbeha
	16	13		22	19	12	14	157	71		Number of Taxpayers
	289,293	121,780		311,495	1,074	0	68,579	7,242,305	966,953		Gross Tax
	4,135,071	1,739,712		4,451,623	15,343	0	979,695	103,460,370	13,860,475		Gross Sales
											Panola
	11	7		12		5	15	102	64	6	Number of Taxpayers
	159,088	50,329		78,631		0	36,742	2,999,169	703,811	216,342	Gross Tax
	2,272,687	718,989		1,123,297		0	524,883	42,845,275	10,054,443	4,191,627	Gross Sales
											Pearl Rive
6	16	7		16		11		151	94		Number of Taxpayers
12,074	183,262	4,431		81,524		0			1,470,120		Gross Tax
172,490	2,618,028	63,300		1,164,628		0	604,508	50,794,638	21,095,982		Gross Sales
								16	12		Perry Number of Taxpayers
								262,386	68,111		Gross Tax
								3,748,367	973,012		Gross Sales
								5,1 70,001	370,012		Pike
	18	6		18		8	13	148	92	5	Number of Taxpayers
	332,654	26,310		182,449		0			1,680,008		Gross Tax
	4,752,195	375,853		2,614,191		0			24,204,234	84,296	Gross Sales
		,		, ,:=-			, -	. ,		•	Pontotoo
	10	4		13			5	59	65		Number of Taxpayers
	116,179	422		249,752			6,523	1,545,416	689,232		Gross Tax
	1,659,699	6,034		3,569,205			93,187		10,001,226		Gross Sales
											Prentiss
	6			5				60	57		Number of Taxpayers
	102,816			58,942				1,457,981	782,030		Gross Tax
	1,468,806			842,027				20,828,305	11,392,273		Gross Sales
											Quitmar
				5				32	7		Number of Taxpayers
				1,698				155,945	7,243		Gross Tax
				24,252				2,227,792	103,474		Gross Sales

		Agriculture,	Mining, Quarrying,							
	Total for County	Forestry, Fishing, Hunting	Oil & Gas Extraction	Utilities	Construction	Manufacturing	Wholesale Trade	Retail Trade	Transportation & Warehousing	Information
Rankin										
Number of Taxpayers	4,010		13	34	392	179	439	1,817	18	24
Gross Tax	208,359,753		344,016	3,611,891	11,322,960	4,188,624	17,675,790	125,465,969	194,091	7,550,735
Gross Sales	3,264,107,053		4,914,510	62,384,680	272,463,952	62,706,227	289,767,963	1,910,971,660	2,772,729	107,867,646
Scott										
Number of Taxpayers	624		4	10	45	23	41	330	5	
Gross Tax	17,886,140		16,809	435,301	956,742	209,803		12,227,884	20,593	
Gross Sales	289,491,244		240,133	8,764,949	25,181,827	4,142,328		189,026,679		
Sharkey	200,101,211		2.0,.00	3,7 3 1,3 13	20,101,021	1,112,020	,,,,	.55,525,5.5	201,	
Number of Taxpayers	129				9		14	66		
Gross Tax	2,642,708				177,541		465,535	1,485,597		
Gross Sales	60,540,564				4,815,031		26,284,315	21,812,981		
	00,540,504				4,010,031		20,204,313	21,012,901		
Simpson	040		0	40	47	40	44	222		4
Number of Taxpayers	612		9	12	47	18		333		4
Gross Tax	15,669,214		81,791	366,889	538,963	104,626		10,392,619		766,403
Gross Sales	238,067,676		1,168,443	6,579,275	11,536,319	3,385,601	15,849,023	151,121,521		10,948,610
Smith										
Number of Taxpayers	235		6	15	28	14	14	103		
Gross Tax	5,895,829		31,447	1,392,669	505,871	153,901	718,517	2,267,961		
Gross Sales	116,705,812		453,683	33,841,759	12,315,572	8,170,549	10,442,160	35,134,195		
Stone										
Number of Taxpayers	385			6	49	14	22	180		
Gross Tax	10,483,590			288,184	754,400	148,381	160,809	7,165,726		
Gross Sales	166,683,165			5,295,676	19,314,263	2,957,159	3,947,237	107,081,848		
Sunflower										
Number of Taxpayers	563	10		5	27	12	58	283	4	
Gross Tax	13,190,075	26,533		431,604	1,146,511	236,023	786,293	7,595,737	40,381	
Gross Sales	228,954,360	501,424		7,204,138	29,791,194	8,162,819	26,388,615	113,581,285	576,865	
Tallahatchie										
Number of Taxpayers	288	4		8	24	6	16	143		
Gross Tax	3,731,288	63,485		130,482	290,862	141,284	386,543	1,947,622		
Gross Sales	69,391,147	1,651,250		2,016,576	7,824,434	7,398,073		28,522,135		
Tate										
Number of Taxpayers	583			6	47	16	58	288		
Gross Tax	14,279,684			320,962	1,367,889	116,462		9,684,543		
Gross Sales	229,909,422			5,655,726	36,998,140			145,042,407		
Tippah	220,000,122			0,000,120	00,000,110	1,7 02,07 0	2,200,201	110,012,107		
Number of Taxpayers	508			11	32	12	29	292		
Gross Tax	9,695,235			402,913	427,728	49,882		6,484,976		
Gross Sales	153,764,143				10,206,479	2,499,813		97,178,487		
	153,764,143			8,731,066	10,200,479	2,499,613	3,218,345	97,170,407		
Tishomingo	F00			40	000	00	20	20.1		_
Number of Taxpayers	509			10	23			294		409.640
Gross Tax	8,973,803			460,313	262,365	223,723		5,410,739		498,649
Gross Sales	139,750,971			11,257,739	6,782,018	4,377,463	7,507,968	77,790,516	137,031	7,123,555
Tunica										
Number of Taxpayers	361				12			167		
Gross Tax	13,679,657				747,515	110,166	590,575	3,558,523		
Gross Sales	232,179,571				19,986,753	6,601,542	29,747,227	51,661,927		
Union										
Number of Taxpayers	668			8	64	32	29	340		6
Gross Tax	18,849,759			12,249	1,625,964	200,976	798,194	11,854,930		668,964
		I .		241,166	40,524,615	3,167,102	12,060,915	174,715,643		9,556,624
Gross Sales	295,786,769									
Gross Sales Walthall	295,786,769									
	295,786,769 294				16	16	16	153		
Walthall					16 323,170	16 65,843		153 2,747,565		
Walthall Number of Taxpayers	294					65,843	256,723			
Walthall Number of Taxpayers Gross Tax Gross Sales	294 4,608,876				323,170	65,843	256,723	2,747,565		
Walthall Number of Taxpayers Gross Tax	294 4,608,876		8	7	323,170	65,843 1,168,876	256,723 3,764,678	2,747,565		14
Walthall Number of Taxpayers Gross Tax Gross Sales Warren	294 4,608,876 70,723,849		8 20,785	7 1,463,346	323,170 6,963,422	65,843 1,168,876	256,723 3,764,678	2,747,565 41,127,634	6	14 1,989,464


	Real Estate,	Professional,		Administrative Support,		Health Care &	Arts,				
	Rental & Leasing	Scientific, Technical Services	of Companies, Enterprises	Waste Management, Remediation	Educational Services	Social Assistance	Entertainment, Recreation	Accommodations & Food Services	Other Services	Public Adminstration	
	Locating		Zinorprices	- Nomoulation		Accionance			Convious	7.4	Rankin
7	87	74		145	9	44	38	381	302	4	Number of Taxpayers
146,344	1,978,538	261,898		5,258,566	0	16,214	411,521	20,613,509	9,283,714	23,477	Gross Tax
2,090,622	34,927,541	3,741,399		75,123,802	0	231,629	5,878,875	294,478,705	133,279,779	335,390	Gross Sales
											Scott
	9	4		5			4	70	64		Number of Taxpayers
	157,839	11,969		37,674			19,330	1,927,966	498,125		Gross Tax
	2,254,845	170,988		538,206			276,141	27,744,406	7,238,952	115,282	Gross Sales
							4	17	9		Sharkey Number of Taxpayers
							1,578	166,803	77,768		Gross Tax
							22,539	2,382,895	1,253,852		Gross Sales
							,	, ,			Simpson
	14			12		4	5	59	46		Number of Taxpayers
	235,479			54,312		0	1,679	1,920,519	402,989		Gross Tax
	3,363,992			775,882		0	23,985	27,435,987	5,766,132		Gross Sales
											Smith
		4		5				15	20		Number of Taxpayers
		151		24,859				201,364	236,812		Gross Tax
		2,158		355,135				2,876,626	7,938,415		Gross Sales
											Stone
	7	5		7			8	50	31		Number of Taxpayers
	65,628	4,447		39,471			24,585	1,167,178	292,784		Gross Tax
	937,545	63,524		563,876			351,214	16,673,965	4,182,633		Gross Sales Sunflower
	4			5			9	86	49		Number of Taxpayers
	96,403			36,990			25,179	1,230,906	437,139		Gross Tax
	1,377,184			528,432			359,702	17,584,365	6,507,702		Gross Sales
											Tallahatchie
				5			5	46	30		Number of Taxpayers
				115,653			1,897	233,150	84,589		Gross Tax
				1,658,746			27,097	3,330,713	1,224,648		Gross Sales
											Tate
	10			11	4	4	8	49	70		Number of Taxpayers
	47,826			76,474		0	3,596	1,440,337	423,791		Gross Tax
	683,222			1,092,481	0	0	51,377	20,576,245	6,061,521		Gross Sales
	40							40	40		Tippah
	12 226,298			9 116,888			9,333	48	43		Number of Taxpayers Gross Tax
	3,244,007			1,669,828			133,328	974,979 13,928,277	235,149 3,369,758		Gross Sales
	0,244,007			1,000,020			100,020	10,020,277	0,000,700		Tishomingo
	5						9	59	31	4	Number of Taxpayers
	15,748						398,151	1,000,736	216,267		Gross Tax
	224,965						5,687,864	14,296,229	3,154,174	1,152,249	Gross Sales
											Tunica
	10						9	103	25		Number of Taxpayers
	14,840						159,746	8,115,184	27,855		Gross Tax
	212,000						2,282,081	115,931,197	547,925		Gross Sales
											Union
4	11	16		7		8	8	69	58		Number of Taxpayers
4,950	155,411	35,850		101,622		3,688	7,973	2,358,849	543,861		Gross Tax
70,721	2,317,918	512,149		1,451,744		52,691	113,898	33,697,847	7,769,439	9,201,098	Gross Sales
											Walthal
	6	2.500					5	36	30		Number of Taxpayers
	62,612	3,528					1,087	532,302	142,977		Gross Tax
	894,461	50,395					15,530	7,604,311	2,046,107		Gross Sales
4	19	13		20		7	25	188	88		Warrer Number of Taxpayers
101,384	603,532	15,887		148,558		647	473,592	6,692,565	1,530,351		Gross Tax
1,448,347	8,641,119	226,957		2,126,361		9,240		95,608,333	21,862,164		Gross Sales
., , , 10,047	5,5 11,110	220,307		2,120,501		3,240	5,7 55,000		1 -1,002,104		2.000 34100

		Agriculture, N	lining, Quarrying,							
		Forestry, Fishing,	Oil & Gas						Transportation &	
	Total for County	Hunting	Extraction	Utilities	Construction	Manufacturing	Wholesale Trade	Retail Trade	Warehousing	Information
Washington										
Number of Taxpayers	1,514	7		7	81	37		746	9	1
Gross Tax	44,078,980	7,626		1,271,901	2,179,792	716,977		26,866,546	8,624	2,846,45
Gross Sales	708,464,238	177,612		22,325,393	54,465,963	13,591,901	71,552,410	401,517,407	123,198	40,663,57
Wayne										
Number of Taxpayers	492		11	6	30	21		245		
Gross Tax	14,532,601		1,497,988	305,055	620,541	195,352		8,382,206		
Gross Sales	225,663,181		21,399,824	6,222,626	15,342,101	3,507,329	16,343,386	121,472,946		
Webster										
Number of Taxpayers	250			5	24	7		140		
Gross Tax	3,777,927			87,128	265,949	49,997		2,220,651		
Gross Sales	58,012,703			1,590,118	6,389,258	714,248	2,525,083	31,927,606		
Wilkinson										
Number of Taxpayers	201			6	13	9	5	105	4	
Gross Tax	3,925,928			67,052	513,746	6,727	252,778	2,479,696	18,073	
Gross Sales	69,053,917			1,040,594	13,401,482	96,096	7,190,758	38,308,962	258,190	
Winston										
Number of Taxpayers	404	4		9	37	22	24	205		
Gross Tax	12,278,580	3,748		113,958	927,618	215,989	366,659	8,086,056		
Gross Sales	198,677,772	53,546		1,809,470	22,066,396	4,782,944	5,681,256	126,869,470		
Yalobusha										
Number of Taxpayers	298			8	27	8	18	157		
Gross Tax	4,345,360			151,400	608,579	11,855	59,518	2,710,821		
Gross Sales	70,469,840			2,403,585	16,145,405	186,875	1,020,506	38,945,724		
Yazoo										
Number of Taxpayers	617		6	11	54	20	40	310		
Gross Tax	13,806,077		19,767	577,088	2,528,494	106,447	1,676,457	6,272,857		
Gross Sales	247,033,280		282,381	9,879,832	53,134,693	1,913,139	44,030,244	98,931,909		
Total for State Number of Taxpayers Gross Tax Gross Sales	74,441 \$2,719,308,796 \$43,929,608,618	171 \$581,083 \$9,809,718	442 \$20,916,588 \$311,992,239	695 \$79,938,226 \$1,435,702,856	5,748 \$204,818,783 \$5,513,159,229	2,840 \$35,366,917 \$681,635,372	6,397 \$165,728,150 \$2,971,909,720	36,458 \$1,578,682,139 \$23,868,805,913	310 \$3,014,400 \$47,387,389	428 \$151,539,457 \$2,164,871,433
Total Out of State										
Number of Taxpayers	15,078	7	281	68	4,790	963	2,765	3,660	37	350
Gross Tax	\$225,706,761	\$109,456	\$6,876,478	\$232,223	\$12,609,238	\$9,943,815	\$43,497,321	\$79,389,922	\$256,346	\$32,958,640
Gross Sales	\$3,451,895,476	\$1,563,653	\$100,709,688	\$3,317,470	\$202,890,353	\$214,405,081	\$686,292,486	\$1,179,960,383	\$3,750,313	\$470,850,626
Grand Total										
Number of Taxpayers	89,519	178	723	763	10,538	3,803	9,162	40,118	347	778
Gross Tax	\$2,945,015,557	\$690,539	\$27,793,066	\$80,170,449	\$217,428,021	\$45,310,732	\$209,225,472	\$1,658,072,061	\$3,270,746	\$184,498,09
Gross Sales	\$47,381,504,094	\$11,373,372	\$412,701,927	\$1,439,020,326	\$5,716,049,581	\$896,040,453	\$3,658,202,206	\$25,048,766,295	\$51,137,702	\$2,635,722,060
*Industry group statistic	s with less than fou	r taxpayers are not p	ublished due to co	onfidentiality of ta	kpayer information).				

Finance &	Real Estate, Rental & Leasing	Professional, Scientific, Technical Services	Management of Companies, Enterprises	Administrative Support, Waste Management, Remediation	Educational Services	Health Care & Social Assistance	Arts, Entertainment, Recreation	Accommodations & Food Services	Other Services	Public Adminstration	Washington
	17	12		20		10	33	197	134	7	Washington Number of Taxpayers
	214,457	35,963		363,548		0	369,725	4,464,519	1,624,917		Gross Tax
	3,116,241	513,763		5,193,537		0	5,284,774	63,778,840	24,842,936		Gross Sales
	5,115,211	0.0,.00		3,100,001			5,251,111	00,110,010	21,012,000	1,000,000	Wayne
	11	5		6				52	48		Number of Taxpayers
	198,229	39,909		52,146				1,263,373	633,598		Gross Tax
	2,958,513	570,127		744,942				18,048,185	9,156,333		Gross Sales
											Webste
		5		7				21	21		Number of Taxpayers
		7,331		33,900				435,869	154,564		Gross Tax
		104,721		484,284				6,226,694	2,809,538		Gross Sales
											Wilkinsor
								36	12		Number of Taxpayers
								258,080	158,702		Gross Tax
								3,686,858	2,610,540		Gross Sales
								, ,			Winstor
	10						4	38	40		Number of Taxpayers
	246,612						1,207	1,121,073	544,924		Gross Tax
	3,523,030						17,249		8,420,539		Gross Sales
								,	.,,,,,,,,,,,,,,,,,,,,,,,,,,,,,,,,,,,,,,		Yalobusha
	4			4		4		30	26	4	Number of Taxpayers
	6,761			65,814		0		272,693	50,377		Gross Tax
	96,581			940,202		0		3,895,613	719,667	0	Gross Sales
	,			,				-,,			Yazoo
	4			9			19	95	40		Number of Taxpayers
	105,129			23,624			10,954	1,343,658	344,686		Gross Tax
	1,501,837			337,481			156,482	19,195,116	6,285,627		Gross Sales
											Total for State
214	1,333	870	10	1,247	163	626	1,091	9,618	5,590	0 190	Number of Taxpayers
\$1,059,401	\$28,218,527	\$6,704,652		\$19,747,596	\$1,881	\$171,518	\$8,556,747	\$320,703,803	\$89,928,780		Gross Tax
\$15,195,030	\$452,887,027	\$95,885,230	\$291,741	\$283,031,721	\$26,870	\$2,450,254	\$122,270,924	\$4,582,639,037	\$1,303,249,49	7 \$66,407,419	Gross Sales
											Total Out of State
113	827	335		439	14	84	60	31	244	4 8	Number of Taxpayers
\$2,184,401	\$27,470,629	\$3,573,838		\$3,632,548	\$0	\$0	\$187,877	\$573,514	\$2,210,350	0 \$0	Gross Tax
\$31,796,058	\$409,707,377	\$51,108,559		\$52,130,905	\$0	\$0	\$2,683,956	\$8,196,921	\$32,529,274	4 \$0	Gross Sales
											Grand Tota
207	0.100	4.00=	10	4.000	4	710	4.454	0.040	F 00	4 100	
327 \$3 243 801	2,160			1,686 \$23,380,143	177 \$1.881	710 \$171 518	1,151 \$8,744,624	9,649	5,834		Number of Taxpayers Gross Tax
\$3,243,801 \$46,991,087	\$55,689,156 \$862,594,404		\$20,588 \$294,115	\$23,380,143 \$335,162,626	\$1,881 \$26,870	\$171,518 \$2,450,254	\$8,744,624 \$124,954,880	\$321,277,316 \$4,590,835,958	\$92,139,136 \$1,335,778,775		
\$46,991,087	\$862,594,404	\$146,993,789	\$294,115	\$335,162,626	\$26,870	\$2,450,254	\$124,954,880	\$4,590,835,958	\$1,335,778,77	1 \$66,407,419	Gross Sales



Income Taxes



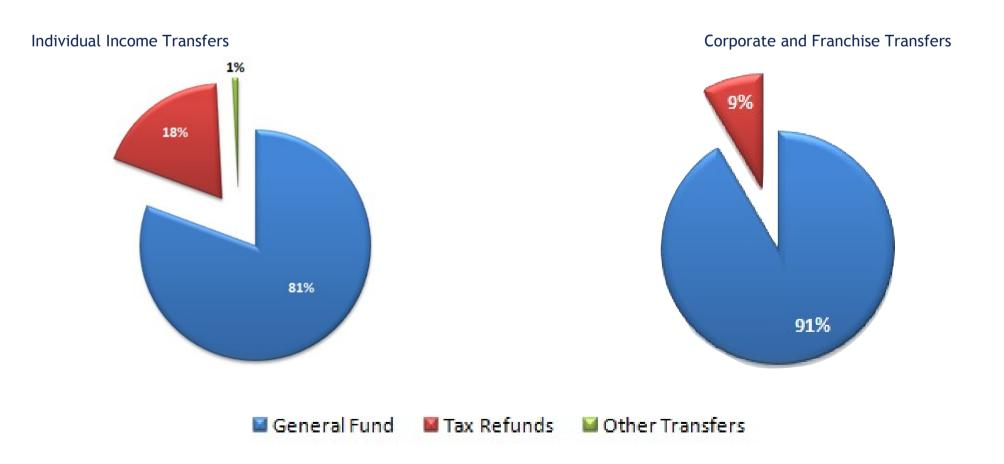


Income Taxes Support the State General Fund

Mississippi enacted the state's first income tax in 1912. At that time, the tax rate was ½ of 1% imposed on all net income in excess of \$2,500. Over 100 years later, the laws have been amended numerous times providing exemptions, deductions, exclusions, inclusions and various filing status classifications. Income tax is imposed on the net taxable income of individuals, corporations, estates and trusts.

The below chart provides the amounts transferred to the State's General Fund, which revenues are utilized by other agencies to provide services to the citizens of Mississippi such as education and public safety.

Individual Income Tax	FY 2014	FY 2013	Change
General Fund	\$1,666,791,328	\$1,650,091,463	1.00%
Income Tax Withheld Job Incentive/Advantage	\$12,105,353	\$9,899,674	18.22%
Income Tax Existing Industry Withholding Rebate	-\$756,505	\$74,104	109.80%
Income Tax Production Company Rebate	\$890,128	\$1,792,558	-101.38%
MS Major Economic Impact Authority Rebate Fund	\$2,575,821	\$1,485,056	42.35%
Tax Refunds	\$383,802,788	\$266,911,791	30.46%
Income Tax Withheld Collection Fee	\$473,459	\$406,754	14.09%
Total Individual Income Tax Transfers	\$2,065,882,371	\$1,930,661,400	6.55%
Corporate and Franchise Tax			
General Fund	\$677,045,552	\$524,077,200	22.59%
Tax Refunds	\$62,927,490	\$77,650,639	-23.40%
Total Corporate Tax Transfers	\$739,973,042	\$601,727,839	18.68%



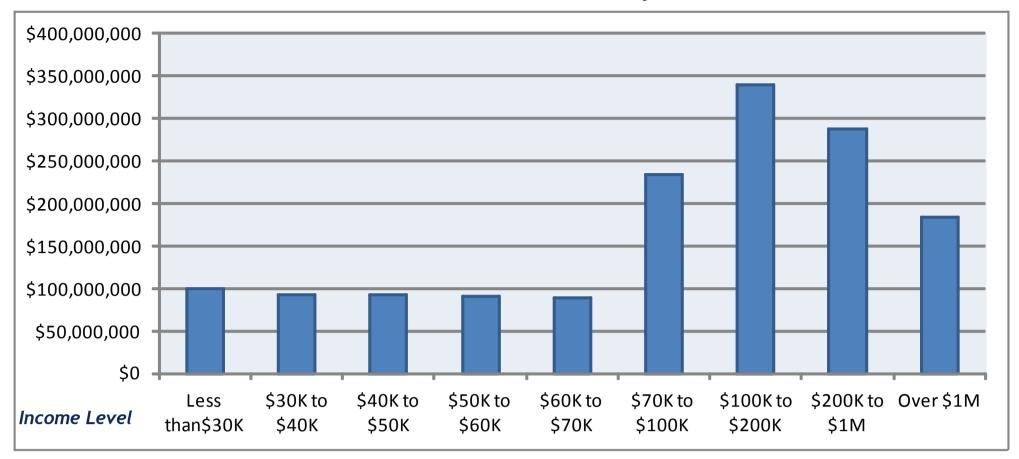
[&]quot;There is hereby assessed and levied...upon the entire net income of every resident individual, corporation, association, trust or estate...a tax at the following rates:

On the first Five Thousand Dollars (\$ 5,000.00) of taxable income, or any part thereof, at the rate of three percent (3%); On the next Five Thousand Dollars (\$ 5,000.00) of taxable income, or any part thereof, at the rate of four percent (4%); and On all taxable income in excess of Ten Thousand Dollars (\$ 10,000.00), at the rate of five percent (5%.)"

MCA §27-7-5

Who Pays Income Tax?

Individual Income Tax based on tax year 2012



Income Level of Taxpayers	Tax Paid	%	Number of Taxpayers	%
Less than\$30K	\$100,115,442	6.63%	442,955	37.13%
\$30K to \$40K	\$92,756,360	6.14%	150,283	12.59%
\$40K to \$50K	\$92,485,117	6.12%	111,354	9.30%
\$50K to \$60K	\$91,168,463	6.03%	89,722	7.50 %
\$60K to \$70K	\$88,922,450	5.89%	74,971	6.29%
\$70K to \$100K	\$234,806,628	15.54%	153,794	12.89%
\$100K to \$200K	\$340,123,749	22.51%	131,531	11.03%
\$200K to \$1M	\$286,908,078	18.99%	35,522	2.90%
Over \$1M	\$183,582,666	12.15%	2,682	0.22%
	\$1,510,868,953		1,192,814	

81.1% of the Individual Income tax is paid by those making over \$50,000 annually. They represent 41% of the total number of taxpayers.

53.6% of the tax is paid by those making over \$100,000 annually. They represent 14% of the total number of taxpayers.

442,955 taxpayers (37.13%) reported income of less than \$30,000 annually. Together they paid 6.63% of the total tax.

Corporate Income Tax based on tax year 2012

	Number of Corporate Taxpayers	Total Income Tax Liability	Tax Due
	42,241	Zero	Zero
12% of the taxpayers pay 99% of the Corporate Income Tax.	16,642	Less than \$150	\$408,107
	3,372	From \$150 to \$350	\$713,351
	8,470	Over \$350	\$292,031,757
Total	70,725		\$293,153,215

Individual Income

Voluntary Check Offs

An Individual Income Taxpayer may designate a portion of an income tax refund to authorized organizations.

Organization	FY 2014	FY 2013
Wildlife Heritage Fund	\$8,834	\$5,361
Educational Trust Fund	\$11,861	\$6,104
Commission for Volunteer Service Fund	\$3,123	\$1,431
MS Burn Care Fund	\$14,938	\$11,332
Military Family Relief Fund	\$38,127	\$25,346
MS Wildlife, Fisheries and Parks Foundation	\$13,708	\$8,028
MS Bicentennial Celebration Fund	\$1,713	\$861
Total Checkoffs	\$92,304	\$58,463

Offsets

An Individual Income Tax refund may be offset or reduced by a taxpayer's delinquent debt due state agencies or universities.

Organization	FY 2014	FY 2013	
Institutions of Higher Learning	\$56,503	\$15,062	
University of Mississippi	\$94,164	\$99,009	
Jackson State University	\$0	\$610	
Department of Human Services	\$104,243	\$91,997	
Medicaid	\$0	\$164	
MS Dept of Employment Security	\$2,564,917	\$2,325,905	
Collection Fee (DOR)	\$289,948	\$266,353	
Total Offsets	\$3,109,775	\$2,799,101	

792,783 Individual Income Tax Refunds Issued \$357,238,234, Returned to MS Taxpayers (Tax Year 2012 filed in Calendar 2013)



Individual Income Tax by County

County	Returns Filed	Gross Income Tax	Net Taxable Income	County	Returns Filed	Gross Income Tax	Net Taxable Income
Adams	11,027	\$15,410,572	\$331,806,572	Marshall	12,506	\$11,397,464	\$256,333,914
Alcorn	11,730	\$13,177,486	\$291,701,840	Monroe	12,067	\$13,217,269	\$294,158,863
Amite	3,764	\$4,226,970	\$93,309,996	Montgomery	3,902	\$3,539,449	\$79,599,512
Attala	6,394	\$6,581,154	\$146,387,599	Neshoba	9,233	\$10,751,308	\$237,231,296
Benton	2,357	\$1,745,372	\$40,080,556	Newton	7,014	\$7,064,631	\$158,677,678
Bolivar	11,696	\$21,335,088	\$452,621,951	Noxubee	3,615	\$2,654,826	\$60,267,367
Calhoun	4,873	\$4,079,947	\$93,248,942	Oktibbeha	14,757	\$18,921,062	\$413,419,893
Carroll	2,898	\$3,587,060	\$78,749,389	Panola	12,043	\$13,035,991	\$287,613,607
Chickasaw	6,780	\$5,521,717	\$125,791,014	Pearl River	16,901	\$21,257,167	\$465,681,454
Choctaw	2,624	\$2,587,389	\$58,097,332	Perry	3,804	\$3,773,222	\$84,503,414
Claiborne	2,566	\$2,011,581	\$45,286,690	Pike	14,059	\$15,050,552	\$331,010,601
Clarke	5,682	\$6,374,149	\$141,257,255	Pontotoc	10,535	\$10,511,690	\$237,989,372
Clay	6,952	\$7,155,383	\$158,074,997	Prentiss	8,756	\$7,926,595	\$179,873,410
Coahoma	8,135	\$9,724,466	\$210,572,464	Quitman	2,327	\$2,577,515	\$56,119,517
Copiah	10,028	\$9,821,331	\$219,110,710	Rankin	54,419	\$91,846,593	\$1,993,979,207
Covington	6,574	\$6,646,751	\$147,728,044	Scott	9,425	\$8,710,936	\$196,426,283
Desoto	61,213	\$93,697,589	\$2,044,341,809	Sharkey	1,335	\$1,495,905	\$32,764,760
Forrest	30,981	\$44,967,520	\$971,258,550	Simpson	9,027	\$9,826,163	\$217,588,790
Franklin	2,812	\$3,131,232	\$69,436,263	Smith	4,848	\$5,412,898	\$120,410,970
George	8,078	\$10,572,429	\$232,143,766	Stone	5,653	\$6,309,377	\$140,114,264
Greene	3,246	\$3,748,248	\$83,026,540	Sunflower	7,556	\$8,491,695	\$185,201,251
Grenada	8,261	\$8,898,885	\$196,860,058	Tallahatchie	4,070	\$3,976,802	\$87,682,740
Hancock	14,536	\$20,503,388	\$444,764,914	Tate	9,509	\$10,192,400	\$227,529,090
Harrison	68,832	\$87,736,088	\$1,916,056,021	Tippah	7,929	\$7,214,378	\$164,017,697
Hinds	90,928	\$128,989,186	\$2,783,557,064	Tishomingo	6,689	\$6,538,986	\$147,899,299
Holmes	6,227	\$4,035,456	\$92,570,311	Tunica	3,839	\$3,364,344	\$74,863,495
Humphreys	2,712	\$2,654,757	\$58,241,497	Union	9,691	\$10,195,878	\$228,915,150
Issaquena	355	\$553,932	\$11,917,748	Walthall	4,633	\$4,677,805	\$103,253,784
Itawamba	7,285	\$8,024,180	\$180,063,659	Warren	17,411	\$24,046,268	\$523,344,882
Jackson	48,204	\$73,859,411	\$1,601,061,281	Washington	16,949	\$18,550,410	\$406,778,256
Jasper	5,728	\$6,138,407	\$136,586,225	Wayne	6,890	\$9,270,705	\$201,239,323
Jefferson	2,302	\$1,664,280	\$37,845,373	Webster	3,278	\$3,588,592	\$79,941,230
Jefferson Davis	4,121	\$3,220,230	\$72,594,464	Wilkinson	2,316	\$2,560,558	\$56,262,574
Jones	23,280	\$30,843,356	\$674,577,785	Winston	6,230	\$6,100,535	\$136,364,278
Kemper	2,963	\$2,142,434	\$49,288,031	Yalobusha	4,987	\$4,180,891	\$94,957,625
Lafayette	15,670	\$27,865,321	\$596,340,306	Yazoo	7,423	\$8,315,213	\$183,205,631
Lamar	17,304	\$32,191,275	\$690,296,219		,	40,010,=10	, ,,
Lauderdale	27,834	\$39,544,570	\$856,904,072				
Lawrence	4,649	\$5,564,156	\$122,348,900				
Leake	7,193	\$7,187,707	\$160,473,244				
Lee	34,396	\$48,339,715	\$1,053,589,756	Total For Counties	1,028,703	\$1,388,191,831	\$30,252,296,810
Leflore	9,776	\$14,846,720	\$317,601,440	Total Out-Of-State	123,213	\$160,534,268	\$3,434,064,099
Lincoln	11,681	\$16,501,452	\$359,144,670	Total Out-OI-State	123,213	۱۰۵۰, <i>۵۵۹</i> ,۷۵۵	,J,,TJT,UU4,U77
Lowndes	20,548	\$26,835,590	\$583,762,555	Grand Total	1,151,916	\$1,548,726,099	\$33,686,360,908
Madison	39,090	\$106,323,482	\$2,235,426,773				
Marion	8,792	\$11,078,346	\$241,171,693				

Corporate Income and Franchise

By Industry Group

Industry Group	Number of Taxpayers	Income Tax	Franchise Tax	Taxes Before Credits	Tax Credits	Taxes After Credits
Agricultural	2,980	\$1,565,517	\$3,494,881	\$5,060,398	\$0	\$5,060,398
Mining	650	\$23,370,960	\$10,965,308	\$34,336,269	\$22,505	\$34,313,764
Construction	6,038	\$6,891,264	\$7,967,999	\$14,859,262	\$163,785	\$14,695,477
Manufacturing	3,265	\$73,643,144	\$56,131,898	\$129,775,042	\$4,500,768	\$125,274,274
Public Utilities	2,184	\$44,604,563	\$41,321,350	\$85,925,913	\$16,761,808	\$69,164,105
Wholesale & Retail Trade	7,768	\$53,348,757	\$35,487,621	\$88,836,378	\$8,613,399	\$80,222,979
Finance, Insurance & Real Estate	6,973	\$41,120,834	\$37,050,221	\$78,171,055	\$6,455,396	\$71,715,659
Services	23,765	\$63,760,297	\$36,926,277	\$100,686,574	\$18,765,909	\$81,920,665
Miscellaneous	12,691	\$8,622,405	\$12,680,232	\$21,302,637	\$1,614,452	\$19,688,185
Totals	66,314	\$316,927,742	\$242,025,787	\$558,953,529	\$56,898,022	\$502,055,507

Corporate Income Tax Credits

Type of Credit	FY 2014	# Accounts	FY 2013 #	Accounts	FY 2012	# Accounts
Finance Company Privilege	\$762,420	64	\$1,031,035	41	\$993,539	70
Jobs Tax	\$2,432,398	24	\$5,762,251	17	\$2,126,585	26
Ad Valorem	\$7,206,943	696	\$6,529,743	282	\$5,726,073	272
Gaming	\$18,585,489	11	\$12,854,386	9	\$10,992,034	14
Manufacturer's Investment	\$7,094,731	16	\$9,829,352	9	\$2,722,662	17
Bank Share	\$192,876	7	\$157,330	6	\$188,064	6
Rural Economic Development (RED	\$3,447,531	22	\$11,120,273	20	\$10,967,105	30
Broadband Technology	\$9,433,296	52	\$4,269,631	10	\$10,747,602	39
New Market	\$6,814,143	10	\$4,552,640	6	\$4,205,752	6
*All Other Credits	\$928,195	6	\$10,491,296	7	\$12,122,608	11
Total Corporate Credits	\$56,898,022	908	\$66,597,937	407	\$60,792,024	491

*All Other Credits

The amounts of credits taken by three or less taxpayers are grouped together in order to protect the confidentiality of each taxpayer's financial information. The below listing provides the remaining Corporate Tax Credits available of which nine have been utilized at least once in the past three years.

Airport Cargo Charges	Historical Rehab	Motion Picture Incentive
Brownfield	Import	National Headquarters
Child Care	Insurance	R & D Skills
Enterprise Tax	Insurance Guaranty	Reforestation
Export Port	Job Training	TANF
Financial Institution New Jobs	Land Donation	

Corporate Income and Franchise Tax by County

County	Number of Taxpayers	Income Tax	Franchise Tax	Taxes Before Credits	Tax Credits	Taxes After Credits
Adams	453	\$266,957	\$500,406	\$767,363	\$38,406	\$728,957
Alcorn	504	\$182,824	\$439,576	\$622,401	\$49,465	\$572,936
Amite	95	\$16,478	\$30,280	\$46,759	\$1,792	\$44,967
Attala	164	\$44,941	\$507,686	\$552,627	\$16,218	\$536,409
Benton	38	\$8,286	\$11,523	\$19,809	\$9,192	\$10,617
Bolivar	725	\$313,774	\$502,239	\$816,013	\$93,907	\$722,106
Calhoun	206	\$103,630	\$132,320	\$235,950	\$4,056	\$231,894
Carroll	55	\$401	\$58,903	\$59,304	\$18,978	\$40,326
Chickasaw	302	\$747,863	\$270,388	\$1,018,251	\$375,097	\$643,154
Choctaw	68	\$95,629	\$42,950	\$138,578	\$7,021	\$131,557
Claiborne	87	\$3,444	\$3,655,721	\$3,659,165	\$0	\$3,659,165
Clarke	87	\$10,134	\$91,361	\$101,495	\$0	\$101,495
Clay	149	\$140,358	\$155,114	\$295,472	\$7,588	\$287,884
Coahoma	691	\$578,806	\$601,631	\$1,180,437	\$6,849	\$1,173,588
Copiah	246	\$147,295	\$172,929	\$320,225	\$5,632	\$314,593
Covington	190	\$92,158	\$190,341	\$282,499	\$112	\$282,387
Desoto	1,049	\$841,327	\$822,278	\$1,663,605	\$13,535	\$1,650,070
Forrest	950	\$1,134,232	\$1,385,309	\$2,519,541	\$170,062	\$2,349,479
Franklin	74	\$103,379	\$87,046	\$190,426	\$24,894	\$165,532
George	160	\$105,358	\$114,678	\$220,036	\$31	\$220,005
Greene	101	\$12,408	\$32,325	\$44,733	\$0	\$44,733
Grenada	272	\$200,236	\$245,587	\$445,822	\$15,493	\$430,329
Hancock	378	\$84,247	\$146,213	\$230,460	\$1,589	\$228,871
Harrison	2,251	\$2,832,650	\$8,240,762	\$11,073,411	\$2,116,977	\$8,956,434
Hinds	3,858	\$22,884,517	\$9,723,846	\$32,608,363	\$7,873,383	\$24,734,980
Holmes	128	\$42,928	\$125,044	\$167,972	\$1,976	\$165,996
Humphreys	156	\$72,348	\$250,000	\$322,349	\$0	\$322,349
Issaquena	22	\$40,784	\$30,800	\$71,584	\$0	\$71,584
Itawamba	236	\$54,293	\$181,994	\$236,287	\$9,263	\$227,024
Jackson	1,340	\$2,817,043	\$1,337,376	\$4,154,419	\$40,432	\$4,113,987
Jasper	148	\$136,497	\$317,718	\$454,214	\$19,337	\$434,877
Jefferson Davis	32 78	\$106,112	\$47,362	\$153,474	\$63,060	\$90,414
Jefferson Davis Jones	76 679	\$21,918 \$1,667,647	\$100,527 \$2,114,237	\$122,445 \$3,781,883	\$0 \$951,971	\$122,445 \$2,829,912
Kemper	54	\$1,007,047	\$2,114,237	\$3,761,663	\$5,409	\$114,084
Lafayette	629	\$441,602	\$451,369	\$892,971	\$18,551	\$874,420
Lamar	722	\$214,899	\$384,581	\$599,480	\$6,404	\$593,076
Lauderdale	1,033	\$502,329	\$1,937,833	\$2,440,162	\$103,473	\$2,336,689
Lawrence	82	\$14,941	\$1,737,833	\$49,834	\$2,844	\$46,990
Leake	114	\$237,765	\$95,909	\$333,673	\$3,768	\$329,905
Lee	1,367	\$1,077,077	\$3,929,441	\$5,006,518	\$181,955	\$4,824,563
Leflore	566	\$1,156,920	\$1,006,156	\$2,163,077	\$199,684	\$1,963,393
Lincoln	457	\$1,130,720	\$297,023	\$441,622	\$46,444	\$395,178
Lowndes	764	\$464,455	\$870,867	\$1,335,322	\$55,799	\$1,279,523
Madison	2,467	\$1,738,082	\$3,405,563	\$5,143,645	\$708,696	\$4,434,949
Marion	392	\$127,176	\$451,816	\$578,991	\$10,411	\$568,580
· emicaci	÷, =	Ţ. = ,,,,,	+ .51,510	+	T. 0, 111	+=30,300

Corporate Income and Franchise Tax by County

Total Out-Of-State	tate 29,691 \$261,403,657 \$183,839,757 \$445,243,414		\$39,822,874 \$405,420			
Total by County	36,623 \$55,524,085 \$58,186,030 \$113,710,114		\$17,075,148	\$96,634,966		
Yazoo	328	\$147,121	\$179,729	\$326,850	\$74,207	\$252,643
'alobusha	82	\$134,472	\$128,212	\$262,683	\$62	\$262,621
Vinston	199	\$41,351	\$277,039	\$318,390	\$5,327	\$313,063
/ilkinson	84	\$19,601	\$41,827	\$61,428	\$0	\$61,428
/ebster	96	\$35,288	\$41,355	\$76,643	\$11,428	\$65,215
/ayne	227	\$180,365	\$384,029	\$564,393	\$110,091	\$454,302
/ashington	972	\$1,189,427	\$880,662	\$2,070,089	\$38,985	\$2,031,104
/arren	744	\$2,673,002	\$863,480	\$3,536,482	\$2,431,092	\$1,105,390
/althall	143	\$7,142	\$60,961	\$68,104	\$1,382	\$66,722
Inion	252	\$27,891	\$313,312	\$341,203	\$1,468	\$339,735
unica	320	\$144,250	\$447,337	\$591,587	\$8,104	\$583,483
ishomingo	184	\$110,864	\$283,589	\$394,452	\$8,521	\$385,931
ippah	210	\$453,617	\$438,233	\$891,850	\$29,602	\$862,248
ate	135	\$184,984	\$328,667	\$513,652	\$1,066	\$512,586
allahatchie	153	\$18,514	\$145,692	\$164,206	\$24,466	\$139,740
unflower	513	\$947,460	\$505,561	\$1,453,021	\$291,482	\$1,161,539
tone	211	\$161,683	\$227,507	\$389,190	\$6,543	\$382,647
mith	84	\$22,535	\$46,514	\$69,049	\$6,151	\$62,898
impson	235	\$74,380	\$377,851	\$452,231	\$5,952	\$446,279
harkey	263	\$165,704	\$212,890	\$378,594	\$1,695	\$376,899
cott	324	\$81,776	\$247,532	\$329,308	\$7,442	\$321,866
ankin	2,805	\$2,911,612	\$2,354,324	\$5,265,936	\$82,784	\$5,183,152
Quitman	96	\$27,688	\$40,388	\$68,076	\$0	\$68,076
Prentiss	266	\$9,253	\$79,935	\$89,189	\$0	\$89,189
Pontotoc	272	\$254,138	\$338,975	\$593,113	\$238,400	\$354,713
Pike	534	\$184,744	\$436,823	\$621,567	\$60,993	\$560,574
Perry	63	\$11,048	\$68,418	\$79,466	\$6,614	\$72,852
Pearl River	479	\$162,537	\$405,676	\$568,214	\$19,222	\$548,992
Panola	322	\$396,771	\$461,127	\$857,898	\$10,300	\$834,049
Oktibbeha	374	\$967,078	\$303,695	\$1,270,772	\$18,388	\$1,252,384
Noxubee	86	\$584,232	\$267,021	\$851,253	\$235,417	\$615,836
Newton	140	\$56,430	\$134,388	\$1,337,003	\$9,832	\$1,337,277
Montgomery Neshoba	234	\$731,208	\$628,478	\$1,359,685	\$20,408	\$1,339,277
	77	\$260,235 \$22,275	\$65,016	\$87,291	\$10,137 \$0	\$342,034
Marshall Monroe	155 342	\$70,407	\$248,671 \$291,956	\$319,079 \$552,191	\$4,284	\$314,795 \$542,054
a wala a li	455	¢70, 407	¢2.49.774	\$240.0 7 0	¢4.204	\$24.4. 7 05
	Taxpayers	Income Tax	Franchise Tax	Credits	Tax Credits	Credit



Gaming and Severance

Gaming Tax Collections and Transfers page 113

Severance Tax Collections and Transfers page 114

Severance Distributions to Counties page 115

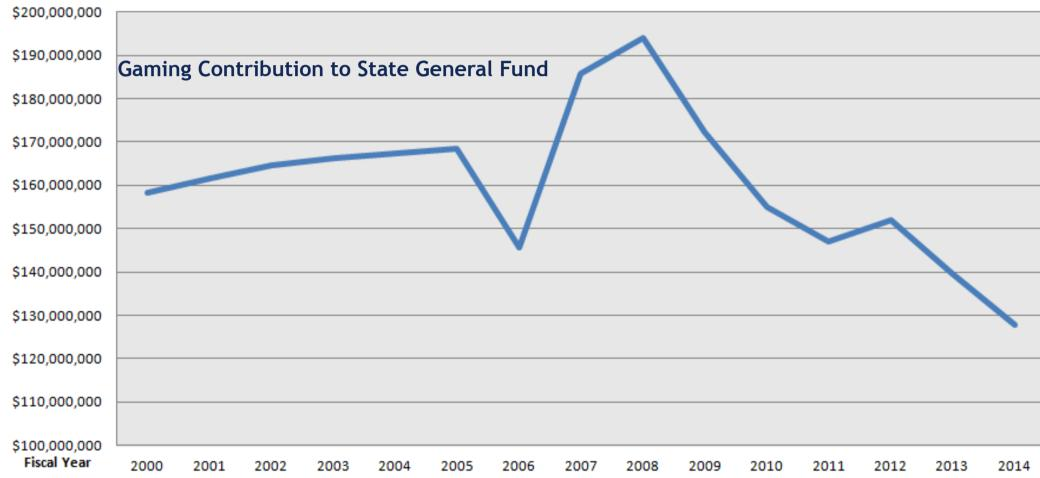


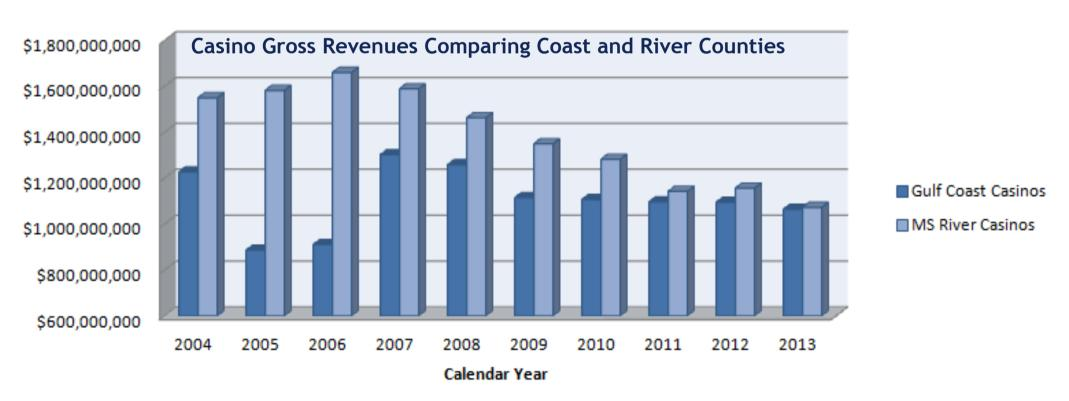


Gaming Taxes

All legal gaming conducted in Mississippi is subject to taxation. All establishments where gaming is conducted and where gambling devices are operated, and manufacturers, sellers and distributors of certain gambling devices and equipment are subject to tax.







Hurricane Katrina, August 29, 2005 impacted all Coast casinos. The economic recession impacted 2008, 2009, and 2010. The Mississippi River Flood occurred during 2011 and impacted most river casinos.

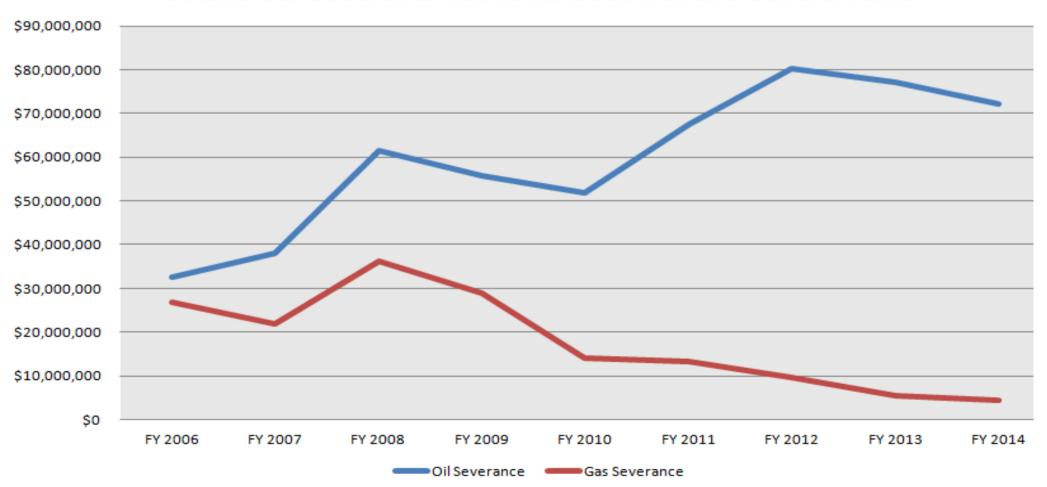
Severance Taxes

Severance Taxes are imposed on persons who remove or extract certain natural resources from within the soil or waters of Mississippi. Oil and Gas are taxed at 6% of the value determined at the point of production. The tax rates for Timber Severance are determined upon type, quantity or weight of timber products produced and vary by the type of product.

FY 2014 Transfers with Comparison to Prior Year

Timber Severance Tax	FY 2014	FY 2013	Change	0%
General Fund	\$2,959	\$8		
Counties	741,151	698,534	6.10%	80%
Forest Resources	2,951,803	2,794,085	5.64%	
Timber Severance Tax Transfers	\$3,695,914	\$3,492,627	5.82%	
Oil Severance Tax				18%
General Fund	\$72,104,299	\$77,201,648	-6.60%	
Counties	15,945,976	17,486,811	-8.81%	
Oil Severance Tax Transfers	\$88,050,275	\$94,688,459	-7.01%	
Gas Severance Tax				
General Fund	\$4,550,109	\$5,594,409	-18.67%	
Counties	2,399,609	2,886,923	-16.88%	35%
Gas Severance Tax Transfers	\$6,949,718	\$8,481,332	-18.06%	

Oil and Gas Severance Tax Contribution to the General Fund




Severance Tax Distributions to Counties

County	Gas Severance	Oil Severance	Timber Severance	Total Payments	County	Gas Severance	Oil Severance	Timber Severance	Total Payments
Adams	\$25,238	\$721,627	\$4,152	\$751,017	Lincoln	\$243	\$1,063,401	\$17,150	\$1,080,794
Alcorn			\$3,563	\$3,563	Lowndes	\$11,552	\$117,078	\$4,062	\$132,691
Amite	\$14,220	\$533,490	\$24,021	\$571,731	Madison		\$5,934	\$9,623	\$15,557
Attala			\$20,417	\$20,417	Marion	\$115,857	\$156,125	\$13,080	\$285,062
Benton			\$2,270	\$2,270	Marshall			\$2,894	\$2,894
Bolivar			\$299	\$299	Monroe	\$74,332	\$20,016	\$9,084	\$103,432
Calhoun			\$11,486	\$11,486	Montgomery			\$7,262	\$7.262
Carroll			\$9,555	\$9,555	Neshoba			\$11,733	\$11.733
Chickasaw	\$13,615	\$2,340	\$8,476	\$24,431	Newton			\$18,684	\$18,684
Choctaw			\$15,163	\$15,163	Noxubee			\$13.200	\$13,200
Claiborne	\$2,483	1	\$12,954	\$15,437	Oktibbeha	\$209,474		\$7,752	\$217.226
Clarke	\$17,196	\$565,716	\$26,440	\$609,351	Panola			\$3,549	\$3.549
Clay	08c,01¢	\$4, 328	\$4,268	\$45,377 \$001	Pearl River	\$60,134	\$56,292	\$69,65	\$126,124
Coanoma			1995	1995 450	Perry	\$6,203	\$338.296	\$9,053	\$353,552
Copian	\$88 000	089 6903	\$20,130	\$20,130	Pike	\$540	\$351,910	\$11,088	\$363.538
Desorto	500,005	7,000	\$3,000 \$198	\$10%	Pontotoc	\$8,012		\$5,206	\$13,218
Forrest	\$114 155	\$106.478	\$5,519	\$226,152	Prentiss			\$4,003	\$4,003
Franklin	\$1,449	\$495,271	\$20,059	\$516,779	Quitman			\$27	\$27
George			\$4,225	\$4,225	Rankin	\$217,906	\$39,951	\$16,641	\$274,499
Greene	\$96,202	\$163,150	\$12,967	\$272,320	Scott		\$25,922	\$16,035	\$41,957
Grenada			\$5,325	\$5,325	Sharkey			\$236	\$236
Hancock	\$11,071	\$1,677	\$3,318	\$16,066	Simpson	\$3,494	\$340,051	\$14,219	\$357,764
Harrison			\$1,774	\$1,774	Smith	\$3,106	\$683,907	\$12,175	\$699,188
Hinds		\$209,143	\$10,897	\$220,040	Stone	\$1,455		\$4,466	\$5,921
Holmes		\$6,602	\$10,138	\$16,740	Sunflower			\$43	\$43
Humphreys			\$209	\$209	Tallahatchie			\$1,214	\$1,214
Issaquena			\$2,975	\$2,975	Tate			\$1,135	\$1,135
Itawamba	\$391		\$10,330	\$10,721	Tippah			\$2,609	\$2,609
Jackson	7	70 000	53,941	\$3,941	Tishomingo			\$7,622	\$7,622
Jasper	5373,000	\$2,230,634	513,034	\$2,021,34/ \$220 409	Tunica			\$18	\$18
Jefferson Davis	\$18,748	\$100,072	\$14,787	\$520,407	Union			\$3,435	\$3,435
Jones	\$33 556	\$1,663,813	\$10,733	\$1 709 002	Walthall	\$40,968	\$58,838	\$8,637	\$108,442
Kemper	, , , , ,	,,,,,,,,,,,,,,,,,,,,,,,,,,,,,,,,,,,,,,,	\$31,567	\$31.567	Warren	\$13,495	\$39,758	\$8,461	\$61,714
Lafavette			\$5.496	\$5.496	Washington			\$296	\$296
Lamar	\$233,992	\$625,063	\$9,525	\$868,580	Wayne	\$223,554	\$1,897,222	\$16,844	\$2,137,619
Lauderdale			\$19,890	\$19,890	Webster			\$13,501	\$13,501
Lawrence	\$29,924	\$99,196	\$13,242	\$142,361	Wilkinson	\$11,288	\$369,847	\$11,153	\$392,288
Leake			\$17,125	\$17,125	Winston			\$14,254	\$14,254
Lee	\$11,045		\$1,351	\$12,395	Yalobusha			\$5,456	\$5,456
Leflore		\$12,400	\$196	\$12,596	Yazoo		\$2,063,870	\$3,672	\$2,067,542
					Grand Totals	\$2,399,609	\$15,945,975	\$741,151	\$19,086,735



Alcoholic Beverages

ABC Collections and Transfers	page 119
Operations Statement and Prior Year Comparison	page 120
Product Sales and Collections by County	page 121
Permit Fees Distributed to Counties and Municipalities	page 123
Collections and Volume Sales since 1967	page 124
Wet Dry Map for Alcoholic Beverages	page 125





ABC Collections and Transfers

The Mississippi Alcoholic Beverage Control was created for the purpose of enforcing the liquor laws and for the distribution of alcohol products in this state. Along with 17 other states, Mississippi is a control state meaning it exercises complete control over the wholesale distribution of alcoholic beverages. All legal alcohol entering Mississippi from manufacturers must be shipped directly to the ABC's Liquor Distribution Center from which ABC sells the products to licensed retailers for ultimate sale to the public.

An alcoholic beverage is either a distilled spirit or a wine product that contains more than 5% alcohol by weight. Beer and light wine products are not included and are not distributed by the ABC. The excise tax on sparkling wine and champagne is \$1.00 per gallon, other wines are 35 cents per gallon, and distilled spirits are \$2.50 per gallon. Additionally, all alcoholic beverage products are subject to an additional $27\frac{1}{2}$ % markup on the wholesale purchase of alcoholic beverages. A permit is required to sell alcohol in this state.

The below collections result from the operations of the Liquor Distribution Center and the licensing of retail businesses.

		Fiscal Year 2014	Fiscal Year 2013
Collections and Source	Net Proceeds from Sales	\$60,319,567	\$55,213,167
	Excise Tax	\$11,965,220	\$11,674,915
	Permit Filing Fees	\$72,850	\$69,385
	Permit License Fees	\$5,638,775	\$5,631,495
	Alcohol Abuse Tax	\$6,691,056	\$6,442,912
	Sales Tax	\$21,756,871	\$20,908,166
	Interest Earned	\$4	
	Miscellaneous	\$5	\$1,609
	Permit Fines	\$11,750	\$3,500
	Total Collections	\$106,456,098	\$99,945,149
Transfers			
	Profit	\$56,593,732.00	\$55,431,269.00
	Excise Tax	\$11,974,808.00	\$11,652,033.00
	Permit Fees	\$2,944,890.00	\$2,927,385.00
	Interest	\$4.00	
	Miscellaneous	\$5.00	\$1,609.00
	Permit Fines	\$11,500.00	\$4,500.00
	Transferred to General Fund	\$71,524,939.00	\$70,016,796.00
	Cities and Counties (Permit Fees)	\$2,793,425.00	\$2,777,120.00
	Dept. of Mental Health (Alcohol Abuse)	\$6,695,602.00	\$6,418,168.00
	Department of Revenue (Sales Tax)	\$21,773,457.00	\$20,830,264.00
	Total Transfers	\$102,787,423.00	\$100,042,348.00

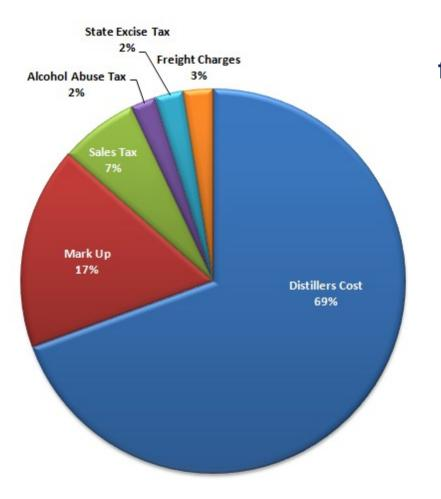
Collections are transferred the month following collection. June 2013 collections were transferred in July 2013, which is the first month of Fiscal Year 2014.

[&]quot;...It shall specifically be the duty of the Commissioner of Revenue, and he shall have power and authority...to administer and enforce the "Local Option Alcoholic Beverage Control Law," being Section 67-1-1 et seq..." MCA § 27-3-31

Statement of Operations for FY 2014 Compared with Prior Year

	Fiscal Yea	r 2014	Fiscal Yea	r 2013
Sales of Alcoholic Beverages		\$292,878,741		\$282,183,226
Cost of Goods Sold				
Beginning Inventory	\$956,080		\$869,287	
Purchases	\$219,040,095		\$213,762,755	
Freight In	\$156,535		\$160,858	
Cost of Goods Available for Sale	\$220,152,710		\$214,792,900	
Less: Ending Inventory	-\$841,006		\$956,080	
Cost of Goods Sold		\$219,311,704		\$213,836,820
Gross Profit from Sales		\$73,567,037		\$68,346,406
Less: Freight Out		\$13,247,470		\$13,133,239
Net Profit from Sales		\$60,319,567		\$55,213,167
Non Operating Income				
Miscellaneous	\$5		\$1,609	
Permit Fines	\$11,750		\$3,500	
Total Non-operating Income		\$11,755		\$5,109

\$60,331,322



Net Profit

Average Cost for a 750 ml bottle of distilled spirits

\$20.44

Distillers Cost	\$14.19
Mark Up	\$3.48
Sales Tax	\$1.34
Alcohol Abuse Tax	\$0.43
State Excise Tax	\$0.49
Freight Charges	\$0.51
Average Cost	\$20.44

\$55,218,276

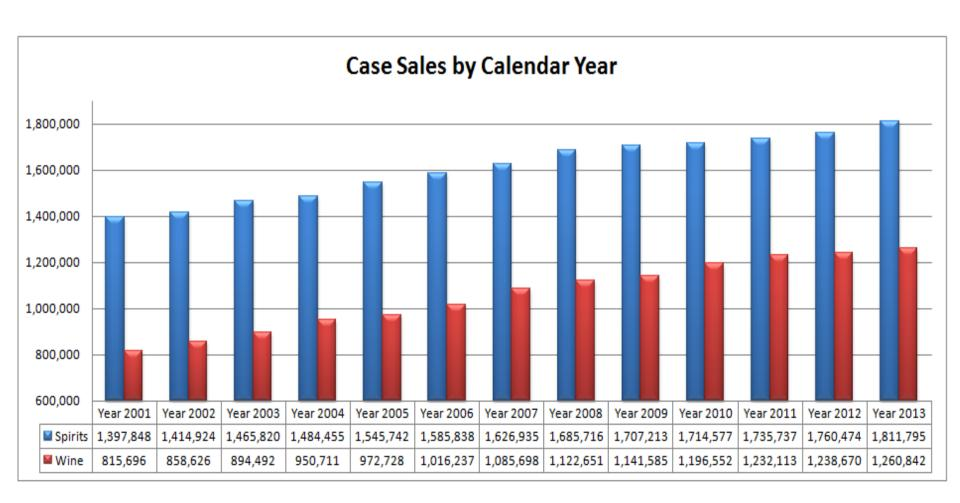
ABC Product Sales and Tax Collections by County

Taxes collected by ABC from the Sale of Product

County	Number of Permits	ABC Gross Sales	7% Sales Tax	Excise Tax	Alcohol Abuse Tax	Total Sales and Tax Collections	Retail Cost of Product
Adams	53	\$3,439,403	\$256,505	\$146,470	\$78,524	\$3,920,902	\$3,664,397
Alcorn	20	\$3,476,208	\$259,899	\$157,363	\$79,280	\$3,972,750	\$3,712,851
Amite	2	\$281,521	\$21,103	\$13,491	\$6,449	\$322,564	\$301,461
Bolivar	25	\$4,238,203	\$316,350	\$183,993	\$97,083	\$4,835,629	\$4,519,279
Carroll	3	\$477,662	\$35,889	\$24,133	\$10,911	\$548,595	\$512,706
Chickasaw	3	\$948,627	\$71,691	\$53,948	\$21,585	\$1,095,851	\$1,024,160
Claiborne	6	\$660,315	\$49,609	\$33,311	\$15,080	\$758,315	\$708,706
Clay	11	\$1,879,161	\$140,103	\$79,315	\$42,994	\$2,141,573	\$2,001,470
Coahoma	22	\$3,203,391	\$240,435	\$158,357	\$73,061	\$3,675,244	\$3,434,809
Copiah	11	\$2,827,306	\$212,163	\$139,112	\$64,476	\$3,243,057	\$3,030,894
Desoto	103	\$21,460,694	\$1,597,230	\$867,768	\$489,184	\$24,414,876	\$22,817,646
Forrest	81	\$10,492,732	\$779,707	\$431,280	\$239,885	\$11,943,604	\$11,163,897
Grenada	14	\$2,459,521	\$184,320	\$117,550	\$56,104	\$2,817,495	\$2,633,175
Hancock	54	\$5,161,399	\$373,703	\$205,862	\$117,084	\$5,858,048	\$5,484,345
Harrison	261	\$32,538,448	\$2,355,577	\$1,182,094	\$744,311	\$36,820,430	\$34,464,853
Hinds	175	\$45,538,199	\$3,421,214	\$1,720,439	\$1,042,479	\$51,722,331	\$48,301,117
Holmes	9	\$1,834,703	\$138,240	\$98,366	\$41,795	\$2,113,104	\$1,974,864
Humphreys	8	\$606,719	\$45,631	\$31,320	\$13,829	\$697,499	\$651,868
Issaquena	1	\$2,754	\$206	\$118	\$64	\$3,142	\$2,936
Jackson	124	\$14,816,482	\$1,102,926	\$601,411	\$338,293	\$16,859,112	\$15,756,186
Jasper	2	\$380,593	\$28,689	\$20,544	\$8,708	\$438,534	\$409,845
Jefferson	3	\$551,257	\$41,559	\$29,860	\$12,574	\$635,250	\$593,691
Jefferson Davis	4	\$1,247,959	\$93,955	\$65,775	\$28,475	\$1,436,164	\$1,342,209
Jones	22	\$5,733,602	\$429,892	\$277,027	\$130,670	\$6,571,191	\$6,141,299
Kemper	2	\$459,804	\$34,619	\$24,210	\$10,533	\$529,166	\$494,547
Lafayette	78	\$10,747,977	\$795,659	\$372,783	\$246,010	\$12,162,429	\$11,366,770
Lamar	42	\$5,277,605	\$390,427	\$179,468	\$120,549	\$5,968,049	\$5,577,622
Lauderdale	54	\$9,814,650	\$725,367	\$427,693	\$224,158	\$11,191,868	\$10,466,501
Lee	87	\$12,963,238	\$966,954	\$555,050	\$295,426	\$14,780,668	\$13,813,714
Leflore	20	\$3,603,442	\$269,797	\$168,600	\$82,230	\$4,124,069	\$3,854,272
Lincoln	9	\$1,832,195	\$136,726	\$79,161	\$41,874	\$2,089,956	\$1,953,230
Lowndes	44	\$5,641,258	\$409,019	\$239,202	\$128,604	\$6,418,083	\$6,009,064
Madison	117	\$23,210,657	\$1,713,181	\$732,532	\$531,117	\$26,187,487	\$24,474,306
Marion	10	\$1,714,346	\$128,447	\$81,544	\$39,071	\$1,963,408	\$1,834,961
Marshall	13	\$2,032,562	\$153,121	\$108,656	\$46,236	\$2,340,575	\$2,187,454
Monroe	4	\$1,200,200	\$90,323	\$62,860	\$27,263	\$1,380,646	\$1,290,323
Montgomery	4	\$661,550	\$49,690	\$33,222	\$15,101	\$759,563	\$709,873
Neshoba	10	\$2,874,634	\$214,847	\$128,666	\$65,928	\$3,284,075	\$3,069,228

ABC Product Sales and Tax Collections by County

			Taxes collected by	ABC from the S	ale of Product		
County	Number of Permits	ABC Gross Sales	7% Sales Tax	Excise Tax	Alcohol Abuse Tax	Total Sales and Tax Collections	Retail Cost of Product
Noxubee	6	\$924,103	\$69,410	\$46,322	\$21,116	\$1,060,951	\$991,541
Oktibbeha	40	\$6,641,411	\$495,271	\$282,359	\$151,612	\$7,570,653	\$7,075,382
Panola	18	\$3,206,550	\$240,953	\$162,599	\$73,067	\$3,683,169	\$3,442,216
Pearl River	8	\$75,947	\$5,648	\$2,998	\$1,739	\$86,332	\$80,684
Perry	3	\$350,713	\$26,354	\$17,770	\$8,001	\$402,838	\$376,484
Pike	31	\$3,839,286	\$286,786	\$169,930	\$87,769	\$4,383,771	\$4,096,985
Quitman	4	\$446,429	\$33,619	\$23,632	\$10,218	\$513,898	\$480,279
Rankin	39	\$561,278	\$38,824	\$17,490	\$12,839	\$630,431	\$591,607
Sharkey	2	\$522,646	\$39,266	\$26,344	\$11,963	\$600,219	\$560,953
Sunflower	21	\$2,449,683	\$183,767	\$119,605	\$55,971	\$2,809,026	\$2,625,259
Tallahatchie	6	\$687,976	\$51,774	\$35,946	\$15,699	\$791,395	\$739,621
Tate	7	\$1,469,454	\$110,165	\$70,937	\$33,404	\$1,683,960	\$1,573,795
Tippah	4	\$719,627	\$54,022	\$35,719	\$16,407	\$825,775	\$771,753
Tishomingo	2	\$397,673	\$29,933	\$20,862	\$9,076	\$457,544	\$427,611
Tunica	26	\$4,871,519	\$362,833	\$200,130	\$111,699	\$5,546,181	\$5,183,348
Union	4	\$1,312,145	\$98,441	\$64,240	\$29,912	\$1,504,738	\$1,406,297
Warren	46	\$5,674,831	\$423,014	\$238,601	\$129,646	\$6,466,092	\$6,043,078
Washington	38	\$6,731,380	\$502,942	\$299,687	\$153,833	\$7,687,842	\$7,184,900
Wayne	4	\$923,448	\$69,233	\$44,472	\$21,120	\$1,058,273	\$989,040
Wilkinson	5	\$431,480	\$32,302	\$20,073	\$9,899	\$493,754	\$461,452
Winston	11	\$1,445,374	\$108,829	\$76,399	\$32,935	\$1,663,537	\$1,554,708
Yalobusha	6	\$669,106	\$50,446	\$36,360	\$15,188	\$771,100	\$720,654
Yazoo	12	\$2,235,705	\$168,266	\$117,138	\$50,945	\$2,572,054	\$2,403,788
Common Carriers and Native Wineries				\$3,053		\$3,053	
Total	1,854	\$292,878,741	\$21,756,871	\$11,965,220	\$6,691,056	\$333,291,888	\$311,531,964



ABC Permit Fees Distributed to Counties and Municipalities

Counti	es ı			Municipa	alities		
Adams	\$3,825						
Alcorn	\$0	Abbeville	\$900	Guntown	\$2,700		
Amite	\$0	Aberdeen				Pope	\$900
Bolivar	\$450		\$3,375	Hattiesburg	\$147,000	Port Gibson3150	\$3,150
Carroll	\$0	Alligator	\$900	Hazlehurst	\$4,725	Potts Camp	\$900
Chickasaw	\$450	Baldwyn	\$4,725	Heidelberg	\$900	Prentiss	\$1,800
Claiborne	\$225	Bassfield	\$1,800	Hernando	\$16,650	Richton	\$1,350
Clay	\$1,350	Batesville	\$9,225	Hollandale	\$1,800	Ridgeland	\$128,400
Coahoma	\$10,275	Bay St. Louis	\$38,850	Holly Springs	\$7,425	Ripley	\$3,150
Copiah	\$225	Beaumont	\$900	Horn Lake	\$13,050	Rolling Fork	\$1,350
Desoto	\$2,475	Belzon	\$3,825	Indianola	\$9,000	Rosedale	\$900
Forrest	\$3,150	Bentonia	\$900	Isola	\$900	Ruleville	\$2,250
Grenada Hancock	\$0 \$33,810	Biloxi	\$458,475	Itta Bena	\$900	Saltillo	\$3,600
Harrison	\$14,850	Boyle	\$900	luka	\$900	Sardis	\$1,350
Hinds	\$14,630	Brandon	\$2,025	Jackson	\$269,250	Schlater	\$900
Holmes	\$1,123	Brookhaven	\$6,525	Jonestown	\$900		
Humphreys	\$450	Brooksville	\$1,800	Lambert	\$900	Senatobia	\$6,750
Issaquena	\$450	Burnsville	\$900	Laurel	\$18,450	Shannon	\$1,800
Jackson	\$12,600	Byhalia	\$2,250	Leland	\$5,850	Shaw	\$1,800
Jasper	\$900	Byram	\$7,875	Lexington	\$2,400	Shelby	\$1,800
Jefferson	\$900	_		•		Shuqualak	\$900
Jefferson Davis	\$0	Caledonia	\$900	Liberty	\$1,800	Silver City	\$225
Jones	\$450	Canton	\$10,350	Long Beach	\$14,850	Soso	\$2,700
Kemper	\$0	Carrollton	\$900	Louisville	\$6,135	Southaven	\$58,575
Lafayette	\$4,050	Centreville	\$900	Lula	\$900	Starkville	\$53,088
Lamar	\$3,150	Charleston	\$2,475	Maben	\$900	Stugis	\$900
Lauderdale	\$0	Clarksdale	\$14,850	Macon	\$2,700	Summit	\$2,700
Lee	\$3,150	Cleveland	\$11,700	Madison	\$32,925	Sumner	\$900
Leflore	\$1,125						
Lincoln	\$0						
Lowndes	\$1,125	Clinton	\$11,250	Magnolia	\$1,800	Sunflower	\$1,800
Madison	\$15,900	Coffeeville	\$900	Marion	\$1,350	Tchula	\$900
Marion	\$225	Columbia	\$6,525	Marks	\$2,250	Terry	\$900
Marshall	\$0	Columbus	\$39,825	McComb	\$27,450	Tunica	\$2,475
Monroe	\$0 \$0	Como	\$4,500	Meridian	\$56,025	Tupelo	\$78,300
Montgomery Neshoba	\$0 \$0	Corinth	\$17,025		,	Tutwiler	\$900
Noxubee	\$0 \$0	Crawford	\$900	Merigold	\$1,575		•
Oktibbeha	\$4,725	Crenshaw	\$900	Moorehead	\$900	Vaiden	\$1,800
Panola	\$0	Crystal Springs	\$2,250	Moss Point	\$15,525	Verona	\$900
Pearl River	\$0	Dekalb	\$1,800	Natchez	\$54,385	Vicksburg	\$55,500
Perry	\$U	Diamondhead	\$450	Nettleton	\$2,250	Water Valley	\$2,475
Pike	\$4,275	Diberville	\$33,300	New Albany	\$5,325	Waveland	\$6,525
Quitman	\$0	Drew	\$1,800	Noxpater	\$900	Waynesboro	\$2,250
Rankin	\$450	Durant	\$1,800	Oakland	\$900	Wesson	\$900
Sharkey	\$0	Fayette	\$2,700	Ocean Springs	\$57,600	West	\$900
Sunflower	\$900	Flora	\$2,760	Okolona	\$1,800	West Point	\$13,275
Tallahatchie	\$450	Flowood	\$41,400	Olive Branch	• •	Winona	\$2,700
Tate	\$0	Friars Point	\$900		\$25,425	Woodville	
Tippah	\$0 \$0	Gautier	\$12,600	Oxford	\$138,600		\$1,800
Tishomingo	\$0	Georgetown	\$900	Pascagoula	\$24,000	Yazoo City	\$8,550
Tunica Union	\$183,600 \$0	Gloster	\$900	Pass Chrisian	\$11,250		
Warren	\$225	Goodman	\$900	Pearl	\$7,875		
Washington	\$8,100	Greenville	\$29,400	Petal	\$5,850		
Washington	\$0,100	Greenwood	\$18,945	Philadelphia	\$4,275		
Wilkinson	\$900	Grenada	\$13,725	Picayune	\$6,525		
Winston	\$0	Gulfport	\$153,188	Pickens	\$900	Total Municipalities	\$2,472,890
Yalobusha	\$225	Jaciport	Ç.55,100		7700	•	
Yazoo	\$0						
Total Counties	\$320,535						
		-					

ABC Gross Revenue Collections and Volume Sales since 1967

Number of Cases Sold	759,373	898,832	1,061,396	1,191,768	1,313,110	1,534,748	1,627,104	1,640,151	1,781,558	1,955,566	1,954,092	2,059,957	2,104,817	2,185,019	2,188,206	2,193,343	2,184,785	2,125,978	2,113,954	2,015,335	1,935,543	1,864,543	1,855,216	1,823,924	1,797,456	1,840,891	1,813,367	1,846,528	1,859,154	1,875,436	1,924,249	1,948,881	2,003,085	2,056,408	2,039,630	2,099,398	2,187,477	2,267,301	2,328,683	2,430,038	2,519,164	2,620,971	2,698,421	2,743,597	2,815,972	2,847,005	2,888,914	2,961,424	96,781,768
Total Revenue	\$11,246,363	\$12,946,045	\$15,857,762	\$17,550,516	\$19,009,747	\$21,273,091	\$22,625,192	\$23,410,667	\$25,704,367	\$27,191,987	\$28,351,476	\$31,948,166	\$35,671,618	\$36,367,165	\$38,447,070	\$40,373,228	\$40,646,750	\$40,280,420	\$41,380,801	\$46,277,591	\$44,980,671	\$43,896,003	\$43,641,618	\$43,213,944	\$43,974,921	\$45,644,551	\$47,582,371	\$49,989,473	\$50,665,256	\$51,305,558	\$54,142,440	\$56,027,628	\$58,896,903	\$60,176,879	\$62,078,085	\$64,038,045	\$66,740,536	\$69,191,419	\$72,626,526	\$78,358,913	\$82,853,009	\$87,999,416	\$91,658,411	\$91,358,833	\$92,448,229	\$95,362,438	\$99,945,149	\$106,456,098	\$2,431,813,344
Refund of Prior Warrant																																												\$1,119	\$	\$	\$0	\$0	\$1,119
Permit Fines																																									\$5,600	\$4,000	\$5,656	\$5,500	\$4,000	\$7,500	\$3,500	\$11,750	\$47,506
Misc.																																									\$3,744	\$697	\$944	\$338	\$0	\$426	\$1,609	\$5	\$7,823
Interest Earned																	\$11,074	\$58,887	\$53,089	\$54,316	\$21,660	\$31,807	\$29,250	\$48,702	\$35						\$87	\$102	\$2	\$1	£	\$88	33	\$48	\$365	\$531	\$1,684	\$139	\$2	\$	\$78	\$0	\$0	\$	\$311,963
Permit ID Fees																													\$68,424	\$33,469	\$32,091	\$32,886	\$26,660																\$193,530
Warehouse Surcharge															\$177,378	\$1,224,341	\$1,239,211	\$1,210,797	\$1,216,727	\$1,252,836	\$1,221,726	\$723,144																											\$8,266,160
Alcohol Abuse Tax												\$1,947,635	\$2,348,279	\$2,451,836	\$2,564,859	\$2,672,414	\$2,704,710	\$2,642,476	\$2,637,088	\$2,636,743	\$2,570,149	\$2,540,811	\$2,567,762	\$2,585,537	\$2,693,982	\$2,876,451	\$2,905,543	\$3,030,606	\$3,075,087	\$3,151,923	\$3,342,457	\$3,485,748	\$3,676,579	\$3,884,495	\$4,042,894	\$4,038,797	\$4,308,763	\$4,521,670	\$4,707,201	\$5,130,088	\$5,440,523	\$5,728,320	\$5,895,659	\$5,889,787	\$6,031,743	\$6,194,862	\$6,442,912	\$6,691,056	\$140,057,446
Sales Tax	\$1,147,824	\$1,417,298	\$2,320,442	\$2,620,758	\$2,854,554	53,193,897	\$3,401,796	\$3,505,894	\$3,836,778	\$4,153,929	\$4,303,337	\$4,758,703	\$5,117,451	\$5,550,878	\$5,883,819	\$6,120,166	\$6,194,795	\$6,716,105	\$7,297,796	\$7,514,385	\$7,327,801	\$7,264,074	\$7,328,730	\$7,352,475	\$7,580,569	\$8,105,931	\$9,416,045	\$9,822,289	\$9,965,060	\$10,170,602	\$10,736,535	\$11,177,977	\$11,754,810	\$12,342,673	\$12,643,686	\$13,178,532	\$13,762,978	\$14,420,033	\$15,078,043	\$16,441,442	\$17,473,136	\$18,524,541	\$19,095,037	\$19,101,630	\$19,552,571	\$20,119,713	\$20,908,166	\$21,756,871	\$460,312,553
Excise Tax	\$4,087,917	\$4,830,794	\$5,633,854	\$6,191,212	\$6,668,581	\$7,347,164	\$7,763,130	\$7,954,870	\$8,561,649	\$9,134,882	\$9,610,716	\$9,826,062	\$10,083,470	\$10,459,404	\$10,467,578	\$10,329,876	\$10,226,646	\$9,882,331	\$9,695,175	\$9,097,333	\$8,704,561	\$8,540,257	\$8,468,491	\$8,305,621	\$8,252,943	\$8,415,656	\$8,425,356	\$8,656,031	\$8,683,665	\$8,551,722	\$8,693,618	\$8,740,911	\$8,885,494	\$9,053,704	\$8,925,690	\$9,052,179	\$9,330,042	59,596,379	\$9,812,682	\$10,242,680	\$10,418,795	\$10,797,084	\$11,179,710	\$11,273,564	\$11,393,527	\$11,502,405	\$11,674,915	\$11,965,220	\$435,395,547
Permit Fees	\$1,181,755	\$1,130,530	\$1,221,605	\$1,218,174	\$1,333,466	\$1,464,780	\$1,540,525	\$1,526,625	\$1,626,550	\$1,742,350	\$1,817,905	\$1,936,290	\$2,061,910	\$2,184,465	\$2,388,305	\$2,486,980	\$2,557,675	\$2,575,197	\$2,528,245	\$2,518,270	\$2,401,495	\$2,293,890	\$2,335,140	\$2,296,915	\$2,304,200	\$2,284,835	\$2,515,710	\$3,075,220	\$3,103,240	\$3,121,990	\$3,290,370	\$3,443,800	\$3,786,555	53,996,505	\$4,246,400	54,272,785	\$4,326,205	\$4,580,100	\$4,731,015	\$4,673,904	\$5,404,315	\$5,696,650	\$5,446,140	\$5,453,000	\$5,492,395	\$5,645,335	\$5,700,880	\$5,711,625	\$148,672,216
Net Proceeds from Sales	\$4,828,867	\$5,567,423	\$6,681,861	\$7,520,372	\$8,153,146	59,767,750	\$9,919,741	\$10,423,278	\$11,679,390	\$12,160,826	\$12,619,518	\$13,479,476	\$16,060,508	\$15,720,582	\$16,965,131	\$17,539,451	\$17,712,639	\$17,194,627	\$17,952,681	\$23,203,708	\$22,733,279	\$22,502,020	\$22,912,245	\$22,624,694	\$23,143,192	\$23,961,678	\$24,319,717	\$25,405,327	\$25,769,780	\$26,275,852	\$28,047,282	\$29,146,204	\$30,766,800	\$30,899,501	\$32,219,412	\$33,495,664	\$35,012,545	\$36,073,189	\$38,297,220	\$41,870,269	\$44,105,211	\$47,247,985	\$50,035,263	\$49,633,831	\$49,973,915	\$51,892,197	\$55,213,167	\$60,319,567	\$1,238,547,481
Fiscal Year	1967	1968	1969	1970	1971	1972	1973	1974	1975	1976	1977	1978	1979	1980	1981	1982	1983	1984	1985	1986	1987	1988	1989	1990	1991	1992	1993	1994	1995	1996	1997	1998	1999	2000	2001	2002	2003	2004	2002	2006	2007	2008	2009	2010	2011	2012	2013	2014	Totals

Sales Tax rate was 5% 1967 through November, 1983; 6% December, 1983 through May, 1992; and 7% June 1992 to present date. Warehouse Surcharge was repealed February 1, 1988 when the loan for construction of the Liquor Distribution Center was paid in full. Beginning March 3, 1999, ABC no longer required employee ID cards and discontinued permittee ID fees. Prior to FY 2007, Miscellaneous and Permit Fines are included in the Net Proceeds of Sales.

Wet Dry Map for Alcoholic Beverages

Wet Counties: Dry Counties: Adams Alcorn **Amite** Attala **Bolivar Benton** BENTON **ALCORN** DESOTO Carroll Calhoun TISHO-MINGO C MARSHALL Claiborne Choctaw TIPPAH Clay Clarke R **PRENTISS** Coahoma TATE Franklin TUNICA Copiah George **DeSoto** UNION Greene **ITAWAMBA Forrest** NA Lamar LAFAYETTE **PANOLA** Grenada Leak Hancock Lincoln **PONTOTOC** LEE COAHOMA QUITMAN Harrison Monroe Holmes Neshoba YALOBUSHA Humphreys Newton **TALLAHATCHIE** Issaguena Pearl River CALHOUN MONROE **Jackson CHICKASAW Pontotoc** A **Jefferson Prentiss BOLIVAR GRENADA** Jefferson Davis Rankin Kemper Scott WEBSTER CLAY Lafayette Simpson Lauderdale MONT-LEFLORE SUN-Smith Lee **OKTIBBEHA** LOWNDES **GOMERY** Tate **FLOWER** Leflore **Tishomingo** CARROLL CHOCTAW Lowndes Wayne Madison Webster WASHINGTON HUMPHREYS Marion HOLMES **ATTALA** WINSTON NOXUBEE Marshall Montgomery Noxubee Ph Oktibbeha YAZ00 LEAKE **NESHOBA KEMPER** Panola SHARKEY Perry CIR Pike ISSAQUENA **MADISON** Quitman DRY Sharkey SCOTT NEWTON LAUDERDALE Sunflower **Tallahatchie** Br Tunica RANKIN WARREN HINDS Warren WET × SDP Washington CLARKE **JASPER** Wilkinson **SMITH** CLAIBORNE Yalobusha COPIAH SIMPSON Yazoo **JEFFERSON** JEFF, COVINGTON WAYNE JONES-LINCOLN DAVIS W 4 **ADAMS** BRH LAWRENCE FRANKLIN Wet Areas in Dry Counties: FORREST GREENE MARION WILKINSON PIKE AMITE PERRY LAMAR Choctaw Reservation (Neshoba Co.) WALTHALL Canebrake Country Club (Lamar Co.) Long Leaf Plantation (Lamar Co.) Castlewoods County Club (Rankin Co.) GEORGE P Wet Municipalities in Jackson International Airport (Rankin Co.) STONE **Dry Counties: PEARL RIVER** McClain Lodge (Rankin Co.) Pearl River Valley Water Supply (Rankin Co.) Corinth (Alcorn Co.) Pine Belt Airport (Jones Co.) **JACKSON** Harrisburg (Lamar Co.) **HARRISON** Brookhaven (Lincoln Co.) HANCOCK Aberdeen (Monroe Co.) Philadelphia (Neshoba Co.) **Counties with 2 Judicial Districts** Picayune (Pearl River Co) Wet Districts include: Brandon (Rankin Co.) Flowood (Rankin Co.) Chickasaw 2nd Judicial District Pearl, Special District (Rankin Co.) Hinds 1st Judicial District Senatobia (Tate Co.) Ripley (Tippah Co.) Jones 2nd Judicial District Waynesboro (Wayne Co.) Jasper 1st Judicial District




Petroleum Taxes

Collections and Transfers page 129

Distributions to Counties page 130

Quantities and Collections by Fuel Type page 132





Petroleum Tax Collections and Transfers

Collections

Gasoline Tax	\$284,801,869	
Special Fuel Tax	\$113,147,510	includes diesel, fuel oil, kerosene, jet fuel
Interstate Fuel	-\$6,000,000	payments to IFTA
Fuel Tax Collected at Scales	\$11,100	
Compressed Gas I, II, III	\$166,888	
Aviation Gasoline	\$119,178	
Contractors Direct Pay Permits	\$797,665	
Less Non-Highway Refunds	-\$7,078	
Sub-Total	\$393,037,132	
Environmental Protection	\$1,656,365	Groundwater Trust Fund
Penalty Dyed-Diesel Fuel	\$12,280	
Compressed Gas 1/4 Cent	\$319,124	Fire Marshal Fund
Compressed Gas 1/10 Cent	\$127,650	Propane Education
Lubricating Oil	\$907,873	State Highway, 4-lane project
Natural Gas	\$696,021	General Fund
Locomotive Fuel Railroad Revitalization Fund	\$191,781	Railroad Revitalization Fund
Seawall Tax-Coast Counties	\$5,697,689	Seawall Maintenance and Support
Total Receipts	\$402,645,915	

Transfers

Mississippi Department of Transportation (MDOT) State Aid Road Program		\$285,247,108 \$52,623,704	
Harrison County Road Protection Hancock County Road Protection	\$1,616,463 \$390,266		
Jackson County Road Protection	\$1,001,658		
Total Coastal Road Protection	\$1,001,030	\$3,008,387	
Total Coustal Road Protection		\$3,000,307	
Municipal Aid, MDOT Contribution	\$1,000,000		
Municipal Aid, County Contribution	\$581,287		
Total Municipal Aid	,	\$1,581,287	
County Distribution 5/14ths - Motor Fuel Tax		\$41,037,651	
Harrison County Seawall	\$3,062,408		
Hancock County Seawall	\$738,954		
Jackson County Seawall	\$1,896,327		
Total Seawall		\$5,697,689	§65-33-47
Mississippi Aeronautics Commission		\$1,646,869	§27-5-101(d)
Department of Marine Resources		\$3,050,000	Amount appropriated by Legislature annually
Department of Environmental Quality		\$1,656,365	§49-17-407(2)
MS Propane Education		\$123,182	§75-57-119
Penalty Dyed-Diesel Fuel		\$12,280	
Fire Marshall's Office		\$319,124	§27-59-49
General Fund (Natural Gas)		\$696,020	§27-59-307
Collection Fees Compressed Gas		\$4,468	§75-57-119
Department of Wildlife, Fisheries and Parks		\$5,750,000	Amount appropriated by Legislature annually
Locomotive Fuel Railroad Revitalization Fund		\$191,781	§27-5-307 & 321
Total Transfers		\$402,645,915	

Collections are transferred the month following collection. June 2013 collections were transferred in July 2013, which is the first month of Fiscal Year 2014.

Petroleum Tax Distributions to Counties

		F	iscal Year 201	4		F	Fiscal Year 201	3
County	Municipal Share	County Share	Surplus	Total	Municipal Share	County Share	Surplus	Total
Adams	\$6,909	\$183,091	\$288,179	\$478,179	\$6,909	\$183,091	\$285,483	\$475,483
Alcorn	\$8,848		\$290,972	\$480,972	\$8,848		\$288,250	\$478,250
Amite	\$1,135		\$281,900	\$471,900	\$1,135		\$279,263	\$469,263
Attala	\$4,044		\$301,922	\$491,922	\$4,044		\$299,098	\$489,098
Benton	\$838		\$208,597	\$398,597	\$838		\$206,646	\$396,646
Bolivar	\$9,017		\$371,327	\$561,327	\$9,017		\$367,854	\$557,854
Calhoun	\$3,260	\$186,740	\$260,581	\$450,581	\$3,260	\$186,740	\$258,144	\$448,144
Carroll	\$786	\$189,214	\$255,387	\$445,387	\$786	\$189,214	\$252,998	\$442,998
Chickasaw	\$3,975		\$251,881	\$441,881	\$3,975		\$249,525	\$439,525
Choctaw	\$1,237	\$188,763	\$210,357	\$400,357	\$1,237	\$188,763	\$208,389	\$398,389
Claiborne	\$881	\$189,119	\$226,122	\$416,122	\$881	\$189,119	\$224,007	\$414,007
Clarke	\$2,609	\$187,391	\$285,361	\$475,361	\$2,609	\$187,391	\$282,692	\$472,692
Clay	\$6,360	\$183,640	\$244,085	\$434,085	\$6,360	\$183,640	\$241,802	\$431,802
Coahoma	\$9,400	\$180,600	\$287,568	\$477,568	\$9,400	\$180,600	\$284,878	\$474,878
Copiah	\$5,058	\$184,942	\$338,860	\$528,860	\$5,058	\$184,942	\$335,691	\$525,691
Covington	\$2,184	\$187,816	\$241,909	\$431,909	\$2,184	\$187,816	\$239,646	\$429,646
Desoto	\$61,906	\$128,094	\$672,308	\$862,308	\$61,906	\$128,094	\$666,020	\$856,020
Forrest	\$19,295	\$170,705	\$415,269	\$605,269	\$19,295	\$170,705	\$411,385	\$601,385
Franklin	\$1,130	\$188,870	\$236,264	\$426,264	\$1,130	\$188,870	\$234,054	\$424,054
George	\$1,644	\$188,356	\$262,843	\$452,843	\$1,644	\$188,356	\$260,384	\$450,384
Greene	\$924	\$189,076	\$282,509	\$472,509	\$924	\$189,076	\$279,867	\$469,867
Grenada	\$7,364	\$182,636	\$250,325	\$440,325	\$7,364	\$182,636	\$247,984	\$437,984
Hancock	\$8,828	\$181,172	\$325,625	\$515,625	\$8,828	\$181,172	\$322,579	\$512,579
Harrison	\$28,687	\$161,313	\$767,825	\$957,825	\$28,687	\$161,313	\$760,643	\$950,643
Hinds	\$26,888	\$163,112	\$993,457	\$1,183,457	\$26,888	\$163,112	\$984,165	\$1,174,165
Holmes	\$4,807	\$185,193	\$304,745	\$494,745	\$4,807	\$185,193	\$301,894	\$491,894
Humphreys	\$1,960	\$188,040	\$212,615	\$402,615	\$1,960	\$188,040	\$210,626	\$400,626
Issaquena	\$308	\$189,692	\$188,132	\$378,132	\$308	\$189,692	\$186,373	\$376,373
Itawamba	\$2,803	\$187,197	\$275,377	\$465,377	\$2,803	\$187,197	\$272,801	\$462,801
Jackson	\$27,041	\$162,959	\$654,949	\$844,949	\$27,041	\$162,959	\$648,823	\$838,823
Jasper	\$1,620	\$188,380	\$283,478	\$473,478	\$1,620	\$188,380	\$280,827	\$470,827
Jefferson	\$908	\$189,092	\$226,665	\$416,665	\$908	\$189,092	\$224,545	\$414,545
Jefferson Davis	\$751	\$189,249	\$219,992	\$409,992	\$751	\$189,249	\$217,935	\$407,935
Jones	\$7,540	\$182,460	\$436,521	\$626,521	\$7,540	\$182,460	\$432,438	\$622,438
Kemper	\$948	\$189,052	\$280,818	\$470,818	\$948	\$189,052	\$278,191	\$468,191
Lafayette	\$11,057	\$178,943	\$364,546	\$554,546	\$11,057	\$178,943	\$361,136	\$551,136
Lamar	\$5,987	\$184,013	\$364,086	\$554,086	\$5,987	\$184,013	\$360,680	\$550,680
Lauderdale	\$13,321		\$475,242	\$665,242	\$13,321		\$470,796	\$660,796
Lawrence	\$1,253		\$225,443	\$415,443	\$1,253		\$223,335	\$413,335
Leake	\$3,567		\$285,964	\$475,964	\$3,567		\$283,289	\$473,289
Lee	\$21,672		\$435,645	\$625,645	\$21,672		\$431,570	\$621,570
Leflore	\$8,019		\$312,834	\$502,834	\$8,019		\$309,908	\$499,908
Lincoln	\$6,270		\$319,211	\$509,211	\$6,270		\$316,226	\$506,226
Lowndes	\$11,091		\$377,169	\$567,169	\$11,091	\$178,909	\$373,641	\$563,641
Madison	\$27,953		\$522,256	\$712,256	\$27,953		\$517,371	\$707,371
Marion	\$3,702		\$288,131	\$478,131	\$3,702		\$285,436	\$475,436
Marshall	\$5,357		\$348,452	\$538,452	\$5,357		\$345,193	\$535,193
Monroe	\$6,820		\$358,789	\$548,789	\$6,820		\$355,433	\$545,433
Montgomery	\$3,642		\$215,100	\$405,100	\$3,642		\$213,088	\$403,088
Neshoba	\$4,496		\$300,927	\$490,927	\$4,496		\$298,112	\$488,112
Newton	\$4,250		\$278,948	\$468,948	\$4,250		\$276,339	\$466,339
Noxubee	\$2,246		\$270,718	\$460,718	\$2,246		\$268,185	\$458,185
Oktibbeha	\$12,766		\$333,107	\$523,107	\$12,766		\$329,991	\$519,991
Panola Poarl Bivor	\$6,075		\$337,129	\$527,129	\$6,075		\$333,976	\$523,976
Pearl River	\$6,900 \$1,408		\$423,267	\$613,267	\$6,900		\$419,308	\$609,308
Perry Pike	\$1,498 \$8,549		\$263,891 \$302,517	\$453,891 \$492,517	\$1,498 \$8,549		\$261,423 \$299,687	\$451,423 \$489,687
FINC	30,5 4 9	3101, 4 31	با ر,20دډ	۶ 4 72,317	30,349	Ş101, 4 31	7477,001	/00,007

Petroleum Tax Distributions to Counties

			Fiscal Year 20)14			Fiscal Year 20)13
County	Municipal Share	County Share	Surplus	Total	Municipal Share	County Share	Surplus	Total
Pontotoc	\$4,236	\$185,764	\$288,198	\$478,198	\$4,236	\$185,764	\$285,502	\$475,502
Prentiss	\$6,407	\$183,593	\$258,987	\$448,987	\$6,407	\$183,593	\$256,565	\$446,565
Quitman	\$2,352	\$187,648	\$206,748	\$396,748	\$2,352	\$187,648	\$204,814	\$394,814
Rankin	\$29,454	\$160,546	\$669,669	\$859,669	\$29,454	\$160,546	\$663,405	\$853,405
Scott	\$5,473	\$184,527	\$304,060	\$494,060	\$5,473	\$184,527	\$301,216	\$491,216
Sharkey	\$1,790	\$188,210	\$201,242	\$391,242	\$1,790	\$188,210	\$199,359	\$389,359
Simpson	\$4,245	\$185,755	\$298,022	\$488,022	\$4,245	\$185,755	\$295,234	\$485,234
Smith	\$2,050	\$187,950	\$274,303	\$464,303	\$2,050	\$187,950	\$271,737	\$461,737
Stone	\$2,469	\$187,531	\$242,549	\$432,549	\$2,469	\$187,531	\$240,280	\$430,280
Sunflower	\$8,883	\$181,117	\$323,381	\$513,381	\$8,883	\$181,117	\$320,356	\$510,356
Tallahatchie	\$3,388	\$186,612	\$272,529	\$462,529	\$3,388	\$186,612	\$269,980	\$459,980
Tate	\$5,536	\$184,464	\$267,686	\$457,686	\$5,536	\$184,464	\$265,182	\$455,182
Tippah	\$4,539	\$185,461	\$258,011	\$448,011	\$4,539	\$185,461	\$255,598	\$445,598
Tishomingo	\$3,730	\$186,270	\$243,925	\$433,925	\$3,730	\$186,270	\$241,644	\$431,644
Tunica	\$579	\$189,421	\$223,612	\$413,612	\$579	\$189,421	\$221,520	\$411,520
Union	\$4,460	\$185,540	\$264,567	\$454,567	\$4,460	\$185,540	\$262,092	\$452,092
Walthall	\$905	\$189,095	\$227,861	\$417,861	\$905	\$189,095	\$225,730	\$415,730
Warren	\$10,437	\$179,563	\$360,434	\$550,434	\$10,437	\$179,563	\$357,063	\$547,063
Washington	\$13,441	\$176,559	\$393,057	\$583,057	\$13,441	\$176,559	\$389,380	\$579,380
Wayne	\$2,984	\$187,016	\$319,459	\$509,459	\$2,984	\$187,016	\$316,471	\$506,471
Webster	\$1,975	\$188,025	\$216,085	\$406,085	\$1,975	\$188,025	\$214,064	\$404,064
Wilkinson	\$1,557	\$188,443	\$262,415	\$452,415	\$1,557	\$188,443	\$259,961	\$449,961
Winston	\$3,995	\$186,005	\$276,899	\$466,899	\$3,995	\$186,005	\$274,309	\$464,309
Yalobusha	\$2,765	\$187,235	\$231,538	\$421,538	\$2,765	\$187,235	\$229,372	\$419,372
Yazoo	\$5,250	\$184,750	\$361,462	\$551,462	\$5,250	\$184,750	\$358,081	\$548,081
TOTAL	\$581,284	\$14,998,716	\$26,284,796	\$41,864,796	 \$581,284	\$14,998,716	\$26,038,937	\$41,618,937

This schedule is based on month of diversion, not the month of collection

Section 27-5-101 sets forth the distribution of the taxes to the counties from gasoline and special fuels. The counties share is derived from the "base" rate of tax. For gasoline, the base tax is the first 7 cents per gallon, and for un-dyed diesel, the base rate is the first 10 cents per gallon. After specified transfers are made from the base tax collections, 5/14ths of the remainder is distributed to the counties. The law provides that a portion of the counties share is shared with the municipalities within that county.

The following is the distribution of 5/14ths between the counties:

- 1. Pay each county \$190,000 annually. The municipalities share is paid from the \$190,000.
- 2. Annually, the remainder is divided according to the following formula (This split is listed as "surplus" in the above chart):
 - 1/3 share split evenly among all the counties;
 - 1/3 share split based upon the population of each county;
 - 1/3 share split based on the square miles of each county.

The 9/14ths share provides a monthly transfer of \$83,333.33 to the Municipal Aid Fund; 50% of the tax on gasoline collected in the three coastal counties is returned to those counties for Road Protection; amounts specified to retire the bond sinking funds; and the remainder for the benefit of the State Highway Fund.

The additional tax **is 11 cents** a gallon on gas and **the 8 cents a gallon** on diesel. The amount of tax collections from the first 2 cents per gallon of the additional tax is used exclusively for the construction, reconstruction and maintenance of highways or the payment of interest and principal on bonds. Of the remaining additional tax:

- 23 1/4% is for the **State Aid Road Fund**
- The remainder to the State Highway Fund



All motor fuels including gasoline, diesel, kerosene, fuel oil, compressed gas, natural gas and lubricating oil, are subject to Petroleum Excise Taxes. These taxes are collected from petroleum product distributors, interstate motor carriers, and persons using petroleum products.

Automotive Gasoline

5,691,218
\$4,820,429
\$1,840,112
\$28,274
92,323,485
,

Special Fuels

	Gallons	Tax	
Dyed Diesel & Kerosene	128,497,429	\$7,388,604	5.75 cents
Fuel Oil	1,239	\$71	5.75 cents
Un Dyed Diesel	585,484,727	\$105,387,260	18 cents (road use)
Jet Fuel	27,974,886	\$1,468,682	5.25 cents
Dyed Diesel Fuel	962,228	\$99,736	12.25 cents
Penalty		\$4,554	
Subtotal		\$114,348,907	
Government Exemptions		-\$1,247,473	
Authorized Credits		-\$439,493	
Total Collections		\$112,661,940	

Special Fuel Contractor's Direct Pay Permits

	Gallons	Tax	
Dyed Diesel & Kerosene	2,473,776	\$142,242	5.75 cents
Fuel Oil	186,878	\$10,746	5.75 cents
Un Dyed Diesel	1,185,615	\$213,411	18 cents (road use)
Dyed Diesel Fuel	3,676,503	\$450,372	12.25 cents
Penalty		\$79,596	
Subtotal		\$896,367	
Credit Un Dyed Diesel		-\$98,359	
Authorized Credits		-\$2,313	
Total Collections		\$795,694	

Aviation Gasoline

Gross Gallons Exempt Sales 2% Allowance	4,570,078 3,014,530 31,107
Net Taxable Gallons	1,525,694

Tax	\$97,564
Penalty	\$86
Government Exemption	-\$2,537
Credits	-\$985
Total Collections	\$94,129

Environmental Protection Fee

Type of Fuel	Gallons	Fees	
Automotive Gasoline	136,363,911	\$545,455	Section 49-17-4407 (2a) & (2b) imposes an additional fee of 4/10ths of
Aviation Gasoline	167,049	\$668	1 cent on gasoline and special fuel for the support of the Groundwater
Diesel & Kerosene	18,144,159	\$72,577	Trust Fund. The law provides that when the balance in the Trust Fund exceeds \$10 million, then the imposition of the fee is suspended until
Fuel Oil	75,285	\$301	the balance falls below \$6 million.
Un Dyed Diesel	48,380,371	\$193,521	
Jet Fuel	2,984,301	\$11,937	Because the balance of the Trust Fund exceeded \$10 million, collection
Total Fees		\$824,460	of the fee was suspended July 1, 2013. The fee was not reinstated until
Penalty		\$591	August 1, 2014. Therefore, the only collections made in FY 2014 for
Credit		-\$330	the fund were the June 2013 transactions which were reported to the
Total Collections		\$824,721	DOR in July 2013, the first month of Fiscal Year 2014.

Compressed Gas

	Gallons	Tax	
Compressed Gas	126,761,169	\$443,664	.35 cents
Highway Use Compressed Gas	88,054	\$14,749	16.75 cents
Natural Gas	716,307	\$128,935	18 cents (road use)
Penalty		\$1,417	
Subtotal		\$588,765	
Government Exemptions		-\$29	
Authorized Credits		-\$204	
Total Collections		\$588,531	
Compressed Gas Decal Fees		\$45,913	

Natural Gas, Compressed Gas & Locomotive Fuel Collections

	Quantity	Tax	
Natural Gas	38,257,355	\$528,264	3 cents per MCF
Natural Gas	1,252,373	\$150,284	12 cents per MCF
Compressed Gas	182,974	\$900	1/2 cent per MCF
Compressed Gas	275,165	\$5,503	2 cents per MCF
Locomotive Fuel	26,915,673	\$201,867	3/4 cent per gallon
Penalty		\$1,472	
Credit		-\$146	
Total Collections		\$888,145	

Crankcase Lubricating Oil (Motor Oil)

	Net Taxable Gallons	11,218,677
The tax on lubricating oil is 2 cents per quart, or 8 cents		
per gallon. The revenue is designated for the State	Tax	\$897,494
Highway Fund to construct or reconstruct highways under	Penalty	\$178
the Four Lane Highway Program Section 27-57-1 & 37	Credits	-\$423
	Total Collections	\$897,249

Seawall Tax Collections

Section 65-33-47 imposes an additional tax on gasoline in Harrison, Hancock and Jackson Counties for the support and maintenance of the Seawall. The tax is 3 cents per gallon and is only imposed on gasoline.

	Gallons	Tax
Harrison County	102,529,909	\$3,077,249
Jackson County	63,052,865	\$1,890,984
Hancock County	24,621,942	\$738,674

International Fuel Tax Agreement (IFTA)

Fuel Type	Gallons	Tax
Diesel	-31,754,907	-\$5,772,354
Gasoline	228	\$41
CNG	3,177	\$724
Penalty		\$48,231
Credits		-\$91,115
Audits		\$201
Total		-\$5,814,272



IFTA is a compact of the 48 contiguous States, the IRS, the 10 Canadian provinces, and the federal government of Canada.

A motor carrier licensed under IFTA reports to its home state all miles traveled in all jurisdictions, total fuel consumed, and the total fuel purchased. IFTA apportions tax collections among the states based on miles traveled and the fuel used by carriers within each state according to each state's tax rates.


THE DOR collects the taxes from Mississippi based licensees on behalf of all member jurisdictions and makes a payment to IFTA for taxes collected for those jurisdictions. Likewise, the DOR receives payments from other states who collect Mississippi taxes from their licensees.

Mississippi is a payout state. That means carriers purchase more fuel in the State than they consume and why the amount "collected" is a negative.



Privilege Taxes and Titles

Privilege Tax Receipts and Disbursements	page 139
Registrations Issued the Counties	page 140
Vehicle Fees and Tax Receipts	page 141
Vehicle Registrations by County	page 142
Titles	page 143





Privilege Tax Receipts and Disbursements

Receipts and Collections		Disbursements	
Interstate Vehicles (Apportioned)	\$60,488,141	Department of Transportation	\$52,825,084
		Four Lane Highway Project	\$15,405,329
		Counties	\$26,613,594
Intrastate Vehicles		General Fund	\$9,758,927
Trucks, Trailers, & Buses (100% MS)	\$18,887,850	License Tag Acquistion Fund	\$3,059,976
Government and Sheriff Offices	\$41,896	MS Department of Revenue	\$103,006
Dealers	\$897,766	MS Burn Center	\$311,405
Regular Tags	\$34,992,870	MS Department of Archives and Histo	\$516,421
Special Fee Tags	\$10,144,118	MS Trauma Care Fund	\$11,313,480
		Organizations for Specialty Plates	\$5,113,035
Total Intrastate Vehicles	\$64,964,500	Mailing Expense	\$432,384
Total Receipts	\$125,452,641	Total Disbursements	\$125,452,641

Organizations Receiving Payments from Specialty License Plates Total: \$5,113,035

4-H Club Foundation, Inc.	\$4,944	MS Blood Services, Inc.	\$4,704
Adult Education Rankin County	\$32,912	MS Children's Museum	\$11,528
Afghanistan Veterans	\$13,680	MS Commission Volunteer Service	\$11,328
Afterschool Alliance of MS	\$1,080		\$2,100
Alpha Kappa Alpha Sorority	\$33,840	MS Department of Education MS Donate Life	\$10,272
Animal Care Fund	\$64,325		
Alpha Phi Alpha Fraternity	\$8,568	MS Forestry Association	\$20,112
Autism Awareness in MS	\$29,112	MS Law Enforcement Assn Retired	\$14,880
Bayou Bengal Booster Club of MS	\$100,672	MS Loggers Association, Inc.	\$12,216
Bicycle Advocacy Group of MS	\$17,040	MS Nurses Foundation	\$224,376
Big Red Athletic Foundation	\$10,392	MS State Equine Association	\$21,408
Blair E. Batson Children's Hospital	\$271,012	MS Tennis Association	\$11,664
Board of Contractors	\$5,688	MS Troopers Assn Inc.	\$6,960
Blues Heritage Fund	\$15,168	MS Youth Soccer Association	\$6,288
Boy Scouts of America	\$6,480	M W Stringer GL, F & A Mason, Prince I	\$24,192
Breast Cancer Awareness	\$105,672	NASCAR	\$10,828
Catch A Dream	\$103,072	National Rifle Association	\$11,568
Cattleman's Association	\$44,935	Navy Marine Corp Relief Society	\$2,496
Choose Life	\$185,064	New Orleans Saints	\$214,016
Civil Air Patrol	\$1,536	Oak Grove High School	\$9,720
Conservation Education	\$10,325	Ocean Springs Athletic Foundation Tag	\$20,208
Delta Sigma Theta	\$42,480	Olive Branch High School	\$4,128
Delta Waterfowl Foundation	\$17,568	Omega Psi Phi Fraternity	\$14,904
Dental Hygienist Assn	\$8,016	Pearl Public School District	\$8,688
Down Syndrome Society	\$6,216	Petal Education Foundation	\$15,144
Diabetic Foundation of MS	\$7,272	Phi Beta Sigma	\$8,160
Ducks Unlimited	\$83,304	Profession of Pharmacy	\$7,728
Dyslexia Awareness	\$7,464	Professional Fire Fighters of Ms	\$15,624
Electric Power Associations	\$45,936	Professional Hair Designers Inc.	\$21,504
Emergency Management Systems	\$7,272	Race Plates	\$77,153
Farm Families	\$29,208	Rankin County School District	\$5,760
Fire Fighters Association	\$58,165	Ridgeland High School Athletic	\$3,700
Friends of the Med Coahoma County	\$38,103	Seafood Fund	\$3,040
Gold Star	\$1,248	Sons of Confederate Veterans	\$14,616
Grand Lodge	\$1,246	South Panola	
Gulfport Police PAL	\$1,176		\$6,384
Habitat for Humanity	\$1,170	St. Jude Children's Research Hospital	\$62,424
Heroines Of Jericho	\$7,968	Sunflower School	\$37,632
Honoring Veterans	\$18,600	Tupelo Elvis Presley Fan Club	\$32,760
Institute for Marine Mammal Studies	\$18,000	Tupelo Public School District	\$7,584
		Universities & Colleges	\$1,693,001
Kappa Alpha Psi	\$11,136	Veterans Nursing Home Fund	\$292,320
Knights of Columbus of MS	\$5,112 \$7,224	Vietnam Veteran	\$28,860
Lanier High School Natl Alumni Assoc	\$7,224	West Jones	\$2,112
LeBonheur Hospital	\$10,464	Wildlife Federation	\$14,112
Madison Central Jaguars Booster Club	\$9,120 \$4,044	Wildlife Heritage	\$544,320
MS Athletic Commission	\$4,944 \$7,949	Wildlife Turkey Federation	\$9,264
MS Academy of Family Physicians	\$7,848	Zeta Phi Beta, Inc	\$17,064

Registrations (License Plates and/or Decals) Issued by Mississippi Counties

Motorcycles	48,149
Regular Passenger	1,305,647
Pickups	511,155
Trailers	200,814
Specialty Plates	683,550
Total County Issued Tags	2,749,315

Specialty, Military, University or Personalized Plates Issued Total: 683,550

•		•		·	
Active Forces Reserves	1,216	Lanier High School	386	Retired Law Enforcement	407
Afghanistan Veteran	533	Law Enforcement:		Retired Troopers	269
Afterschool Alliance of MS	22	Police	755	Ridgeland HS	126
Air Medal	234	Sheriff	621	School Bus	1,510
AKA	1,350	State	318	Silver Star	34
Alpha Phi Alpha	338	LeBonheur Hospital	320	Soccer Association	245
Amateur Radio	888	Legislative:		Soil Conservation	373
Ambulance	402	House of Representatives-MS	37	South Panola School District	242
American Legion	2	House of Representatives-US	5	St. Jude Children's Research Hospital	2,425
Antique	165,849	Senate-US	0	Street Rod	960
Autism Awareness	1,131	License Board of Contractors	219	Sunflower Schools	1,457
Bicycle Advocacy	670	Living Healthy	321	Support Teachers	1,341
Biloxi Indians	434	Madison Jaguars	334	Supporter of Marine Corps	105
Blair E. Batson Children's Hospital	4,121	Marine Mammal	1,458	Taxi	434
Boy Scouts	246	M W Stringer Lodge	975	Tupelo School District	171
Breast Cancer Awareness	4,184	Medal of Honor	2	Universities and Colleges: In State	171
Bronze Star	783	MS Blood Services	174	Alcorn State University	1 744
Catch A Dream	171	MS Blues Foundation	621	-	1,744
Cattleman's Foundation	2,196	MS Children's Museum	235	Belhaven College	169
Choose Life	7,126	MS Law Enforcement Officers Assn	86	Delta State University	698
Church Bus	5,972	MS Loggers Association	473	Jackson State University	3,284
Civil Air Patrol	44	MS Nurses Foundation	8,566	Millsaps College	269
Confederate Veteran	574	MS State Equine Assn	825	Mississippi College	382
Delta Sigma Theta	1,653	MS Tennis Assn	444	MS State University	18,367
Delta Waterfowl	668	NASCAR:		MS University for Women	233
Dental Hygenist	306	Generic	830	MS Valley State University	929
Diabetics Foundation	1,308	Drivers	8,209	Rust College	173
Disabled		Robert Burroughs	67	Tougaloo College	659
	100,698	National Guard	5,420	University of Mississippi	15,596
Disabled Veteran	7,305	National Rifle	434	University of Southern MS	5,986
Dsylexia Awareness	296	Navy Marine Corp	52	William Carey College	285
Distinguished Flying Cross	83	Oak Grove	372	Universities and Colleges: Out of State	
Down Syndrome Awareness	249	Ocean Springs Atheletic Assoc	792	Auburn University	698
Ducks Unlimited	3,138	Olive Branch School	144	Louisiana State University	2,303
Electric Power Assoc	1,821	Omega Psi Phi	588	University of Alabama	3,426
Elvis Fan Club	1,292	Organ Donor	400	University of Memphis	700
4-H Club Foundation	193	Pearl Harbor	6	New Orleans Saints	4,597
Farm Families	1,166	Pearl School District	342	Vanity or Personalized Plates	78,714
Farm Property Carrier	10,832	Petal School District	583	Veteran	7,331
Fire Fighter	2,499	Phi Beta Sigma	311	Veteran of Foreign Wars	1
Fleet	2,426	Prisoner of War (EX)	295	Vietnam Veteran	898
Forestry Association	771	Profession of Pharmacy	294	Volunteer	81
Friends of the Med	345	Professional Hair Designers, Inc.	836	West Jones	186
Gold Star	96	Professional Fire Fighters	810	Wildlife:	
Governor/LT Governor/Ex	0	Property Carriers 10,000 LBS	77,394	Bass	2,598
Grand Lodge	1,250	Purple Heart	4,309	Butterfly	3,908
Gulfport Police	44	Rankin School Dist	223	Deer	7,337
Hearing Impaired	49	Realtor's Association	936	Eagle	383
Hearse	486	Rental	9,594	Hummingbird	3,905
Heroines of Jericho	326	Retired Armed Forces:	, , , ,	Lab	•
Historical	741	Air Force	6,989		1,777
Honoring Veterans	706	Army	7,064	Mallard	1,737
I Care for Animals	2,384	Coast Guard	327	Rabbit	954
Iraq Veteran	1,333	Marine	972	Speckled Trout	1,086
Kappa Alpha Psi	442	Merchant Marine	8	Turkey	2,613
Kickboxing	179	Navy	4,894	Wild Turkey Federation	354
Killed in Action Surving Spouse	20	National Guard	2,972	Wildlife Federation	547
Knights of Columbus MS	207	Retired Armed Forces Reserve	419	Zeta Phi Beta	684
-		verilled Alliled Folces Keselve	417		

Vehicle Fees and Tax Receipts Collected by Department of Revenue

Interstate Vehicle Fee and Tax Receipts for Apportioned Trucks, Trailers and Buses

Number of

	Classification	Decals and Plates	Decal and Plate Fees	Privilege Tax	Total Collections
Carriers based in M	S				
	Privilege Tax			\$11,027,303	\$11,027,303
	Additional Privilege			\$4,573,470	\$4,573,470
	Penalties			\$32,854	\$32,854
	Trauma Care Fund	24.442	\$134,984		\$134,984
	Decal and Plate Fees	34,460	\$338,029		\$338,029
	Cab Cards Mailing Fees	6,410	\$24,038 \$103,290		\$24,038 \$103,290
	Maiting rees		3103,290		\$103,290
	Total Carriers in MS	40,870	\$600,341	\$15,633,627	\$16,233,968
Carriers based outsi	ide MS				
	Privilege Tax			\$30,977,921	\$30,977,921
	Additional Privilege			\$13,276,252	\$13,276,252
	Total Carriers outside MS			\$44,254,173	\$44,254,173
Total Interstate		40,870	\$600,341	\$59,887,800	\$60,488,141
	Intras	state Vehicle Fe	ee and Tax Receip	ts	
	Classification	Number of Decals and Plates	Decal and Plate Fees	Privilege Tax	Total Collections
State Issued Tags	Privilege Tax	64,175	\$610,938	\$13,480,944	\$14,091,882
	Additional Privilege			\$4,200,562	\$4,200,562
	Trauma Care Fund		\$264,812		\$264,812
	Mailing Fees		\$329,094		\$329,094
	Miscellaneous Expense		\$1,499 		\$1,499 ————
	Sub Total	64,175	\$1,206,343	\$17,681,507	\$18,887,850
	Government Tags	3,933	\$38,331		\$38,331
	Sheriff Office Tags	388	\$3,565		\$3,565
	Dealer Tags	7,641	\$69,384	\$282,647	\$352,031
	Dealer Permits	3,803		\$376,425	\$376,425
	Temporary Tags	32,558		\$162,790	\$162,790
	In Transit Tags	3,260		\$6,520	\$6,520
	Sub Total	51,583	\$111,281	\$828,382	\$939,662
	Total State Issued Plates	115,758	\$1,317,624	\$18,509,889	\$19,827,512
County Issued Tags	Regular Tags	2,065,765	\$34,992,870		\$34,992,870
, ,	Special Fee Tags	683,550	\$10,144,118		\$10,144,118
	Total County Issued Plates	2,749,315	\$45,136,988		\$45,136,988
Total Intrastate		2,865,073	\$46,454,612	\$18,509,889	\$64,964,500

Motor Vehicle Registrations by County

County	Number	County	Number	County	Number	County	Number
Adams	29,725	Grenada	21,254	Leflore	22,607	Scott	26,407
Alcorn	33,605	Hancock	44,982	Lincoln	35,915	Sharkey	3,760
Amite	16,224	Harrison	180,914	Lowndes	55,351	Simpson	26,692
Attala	19,186	Hinds	193,718	Madison	99,504	Smith	16,872
Benton	8,361	Holmes	15,360	Marion	25,141	Stone	17,840
Bolivar	26,777	Humphreys	6,617	Marshall	39,863	Sunflower	18,808
Calhoun	16,945	Issaguena	1,587	Monroe	34,594	Tallahatchie	10,578
Carroll	12,065	Itawamba	22,893	Montgomery	10,642	Tate	25,662
Chickasaw	16,326	Jackson	134,596	Neshoba	26,917	Tippah	21,889
Choctaw	8,903	Jasper	17,681	Newton	20,733	Tishomingo	21,626
Claiborne	8,389	Jefferson Davis	7,447	Noxubee	9,150	Tunica	9,059
Clarke	17,975	Jefferson	12,958	Oktibbeha	32,770	Union	25,754
Clay	18,362	Jones	64,877	Panola	30,834	Walthall	15,254
Coahoma	17,507	Kemper	9,257	Pearl River	55,097	Warren	45,005
Copiah	28,313	Lafayette	38,251	Perry	13,282	Washington	37,879
Covington	20,650	Lamar	53,125	Pike	38,317	Wayne	21,692
DeSoto	168,974	Lauderdale	67,425	Pontotoc	29,754	Webster	10,420
Forrest	58,345		•	Prentiss	22,231	Wilkinson	8,875
Franklin	9,039	Lawrence	13,887	Quitman	6,051	Winston	17,939
George	23,119	Leake	19,073	Rankin	151,751	Yalobusha	12,427
Greene	11,259	Lee	76,868	Natikiti	131,731	Yazoo	21,554

Total: 2, 749,315

Additional Privilege Tax Collected on Vehicles in Excess of 10,000 Pounds

Transfers by County

Total: \$26,613,587

Titles

Receipts and Transfers with Comparison to Prior Year

	Fiscal Year 2014	Fiscal Year 2013
Title Fees	\$7,886,130	\$8,369,591
Fast Track Title Fees	\$2,151,399	\$1,696,149
Total Receipts	\$10,037,529	\$10,065,740
Transferred to DOR Special Funds	\$10,037,529	\$10,065,740

Fiscal Year 2014: Issued 915,404 Motor Vehicle Titles



[&]quot;...The Department of Revenue shall have charge of all the affairs of administering the laws of the state relative to vehicle registration and titling and manufactured housing titling..." MCA §63-21-3



Property Tax

Homestead Exemption

Applications by County & School Districts	page 147
Reimbursements by County & School Districts	page 148
Exempt Assessed Value by County & School Districts	page 149
Tax Loss County & Municipal Schools	page 150
Tax Loss Municipalities	page 15

In Lieu

TVA Diversions to Counties & Municipalities	page 15.
TVA Diversions to School Districts	page 15.
Rail Car In Lieu Distributions by County	page 15
Grand Gulf Nuclear In Lieu Distributions	page 15.

Ad Valorem Assessments

2013 Ad Valorem Assessments, Total Mississippi	page 156
Public Utilities Assessments by Class	page 157
Assessment of Personal Property by Category	page 158
Assessment of Real Property by Category	page 160
Ad Valorem Assessments, All Counties	page 162
Public Service and Transportation Assessments	page 164
Total All Counties 2005 through 2013	page 168





Homestead Exemption Applications

Number of applications filed for regular Homestead Exemption and the number of applications filed for those over 65 and/or disabled. Elderly and Disabled are NOT included in the Totals for Regular Applicants

By County

By Separate School District

			-			
County	Regular	Elderly & Disabled	County	Regular	Elderly & Disabled	
Adams	3,797	3,539	Lincoln	4,649	3,662	
Alcorn	4,649	4,439	Lowndes	7,616	5,317	
Amite	1,773	1,579	Madison	17,956	6,028	
Attala	2,501	2,467	Marion	3,260	3,039	
Benton	1,054	1,158	Marshall	4,940	3,746	
Bolivar	3,692	2,910	Monroe	5,120	4,472	
Calhoun	1,919	1,894	Montgomery	1,421	1,457	
Carroll	1,601	1,388	Neshoba	3,411	2,885	
Chickasaw	2,160	2,028	Newton	2,951	2,482	
Choctaw	1,092	1,118	Noxubee	1,112	1,280	
Claiborne	982	869	Oktibbeha	4,966	2,954	
Clarke	2,311	2,089	Panola	4,052	3,707	
Clay	2,320	2,190	Pearl River	7,234	6,268	
Coahoma	2,460	2,012	Perry	1,543	1,310	
Copiah	3,634	3,107	Pike	4,466	4,257	
Covington	2,666	1,946	Pontotoc	4,420	3,095	
Desoto	27,562	11,816	Prentiss	3,451	3,186	
Forrest	8,375	6,105	Quitman	793	978	
Franklin	1,061	1,025	Rankin	25,144	11,537	
George	3,211	2,378	Scott	3,260	2,380	
Greene	1,652	1,315	Sharkey	431	428	
Grenada	2,742	2,554	Simpson	3,490	2,709	
Hancock	6,295	4,760	Smith	2,261	1,901	
Harrison	22,623	15,181	Stone	2,377	1,703	
Hinds	33,544	13,971	Sunflower	2,448	2,096	
Holmes	1,646	1,891	Tallahatchie	1,175	1,370	
Humphreys	867	905	Tate	3,789	2,800	
Issaquena	120	135	Tippah	2,982	2,788	
Itawamba	3,395	2,869	Tishomingo	2,853	2,834	
Jackson	11,035	20,991	Tunica	772	464	
Jasper	2,295	2,095	Union	3,798	3,004	
Jefferson	840	864	Walthall	1,887	1,994	
Jefferson Davis	1,575	1,646	Warren	6,672	4,138	
Jones	7,648	7,025	Washington	5,073	4,648	
Kemper	1,097	1,180	Wayne	2,683	2,095	
Lafayette	5,999	3,200	Webster	1,441	1,296	
Lamar	8,505	3,968	Wilkinson	956	907	
Lauderdale	9,967	7,003	Winston	2,433	2,390	
Lawrence	1,796	1,628	Yalobusha	1,685	1,863	
Leake	2,581	2,251	Yazoo	2,572	2,396	
Lee	12,665	7,359		,	,	
Leflore	2,869	2,376	Total	384,119	279,088	

Calendar Year 2013

By Separat	te School	District
Separate School District	Regular Applicants	Elderly & Disabled
Aberdeen	1,047	1,119
Amory	1,358	1,240
Baldwyn	692	623
Bay St Louis	1,956	1,457
Biloxi	3,109	2,694
Booneville	619	641
Brookhaven	2,298	1,996
Canton	1,880	1,418
Clarksdale	1,340	1,249
Clinton	5,338	2,202
Columbia	1,172	1,156
Columbus	3,011	2,772
Corinth	1,526	1,652
Durant	200	264
Forest	828	679
Greenville	2,646	2,701
Greenwood	1,630	1,320
Grenada	2,742	2,554
Gulfport	3,494	3,181
Hattiesburg	2,737	2,428
Hazlehurst	1,256	1,144
Holly Spring	1,295	1,103
Houston	1,270	1,196
Indianola	1,207	954
Jackson	19,237	8,577
Kosciusko	1,510	1,360
Laurel	1,362	1,667
Long Beach	2,231	1,566
Louisville	2,367	2,445
McComb	1,635	1,773
Meridian	4,011	3,392
Moss Point	2,332	2,828
New Albany	1,339	1,182
Ocean Spring	2,244	5,039
Okolona	565	640
Oxford	3,370	1,589
Pascagoula	2,875	5,129
Pass Christian	1,574	1,165
Pearl	2,825	1,917
Petal	3,250	1,851
Philadelphia	784	773
Picayune	2,689	2,537
Pontotoc	1,709	1,260
Richton	492	408
Senatobia	1,189	713
Starkville	3,452	1,862
Tupelo	5,846	3,517
West Point	2,013	1,874
Winona	611	607
Yazoo City	967	1,069
Totals	117,130	94,483
rotats	117,130	94,463

Homestead Exemption Reimbursements

By County

By Separate School District

County	County Reimbursement	Municpality Reimbursement	County	County Reimbursement	Municpality Reimbursement
Adams	\$696,037	\$286,988	Lincoln	\$585,490	\$204,847
Alcorn	\$711,859	\$275,317	Lowndes	\$953,115	\$355,829
Amite	\$318,057	\$33,226	Madison	\$2,116,039	\$175,625
Attala	\$335,563	\$125,127	Marion	\$489,496	\$71,568
Benton	\$210,048	\$19,186	Marshall	\$710,636	\$99,251
Bolivar	\$626,305	\$349,383	Monroe	\$679,705	\$277,775
Calhoun	\$361,760	\$89,123	Montgomery	\$215,374	\$121,645
Carroll	\$283,992	\$25,188	Neshoba	\$523,519	\$52,367
Chickasaw	\$235,973	\$121,027	Newton	\$514,869	\$110,409
Choctaw	\$217,143	\$42,003	Noxubee	\$226,923	\$79,541
Claiborne	\$175,634	\$18,817	Oktibbeha	\$499,410	\$176,144
Clarke	\$417,515	\$86,382	Panola	\$736,196	\$191,380
Clay	\$243,473	\$143,555	Pearl River	\$1,039,080	\$197,128
Coahoma	\$348,210	\$272,292	Perry	\$228,324	\$26,925
Copiah	\$527,714	\$170,467	Pike	\$666,236	\$259,577
Covington	\$437,996	\$38,403	Pontotoc	\$572,927	\$15,890
Desoto	\$3,737,712	\$260,015	Prentiss	\$538,010	\$182,143
Forrest	\$901,146	\$577,191	Quitman	\$169,207	\$64,284
Franklin	\$197,828	\$27,165	Rankin	\$3,256,287	\$310,743
George	\$532,692	\$25,547	Scott	\$464,359	\$66,371
Greene	\$281,673	\$20,330	Sharkey	\$81,504	\$47,680
Grenada	\$251,253	\$154,531	Simpson	\$588,267	\$85,511
Hancock	\$888,651	\$384,287	Smith	\$395,250	\$37,177
Harrison	\$2,686,446	\$1,891,055	Stone	\$388,274	\$29,897
Hinds	\$2,831,356	\$2,390,268	Sunflower	\$329,214	\$279,901
Holmes	\$314,246	\$105,563	Tallahatchie	\$241,630	\$70,474
Humphreys	\$168,107	\$56,637	Tate	\$534,824	\$68,478
Issaquena	\$24,192	\$1,931	Tippah	\$547,583	\$38,050
Itawamba	\$594,327	\$57,044	Tishomingo	\$539,417	\$49,133
Jackson	\$2,068,827	\$864,832	Tunica	\$117,252	\$0
Jasper	\$416,521	\$31,459	Union	\$526,290	\$29,703
Jefferson	\$161,624	\$20,175	Walthall	\$368,258	\$41,726
Jefferson Davis	\$305,637	\$18,714	Warren	\$1,099,570	\$304,307
Jones	\$1,248,724	\$331,947	Washington	\$668,748	\$607,439
Kemper	\$215,924	\$19,972	Wayne	\$453,348	\$54,295
Lafayette	\$638,129	\$162,678	Webster	\$253,770	\$45,179
Lamar	\$1,170,776	\$111,136	Wilkinson	\$176,742	\$45,179
Lauderdale	\$1,259,457	\$578,985			
Lawrence	\$324,743	\$38,575	Winston	\$228,118	\$81,281
Leake	\$457,900	\$54,648	Yalobusha	\$336,750	\$85,682
Lee	\$1,426,933	\$549,748	Yazoo	\$374,717	\$161,794
Leflore	\$377,550	\$229,074	Total	\$53,064,376	\$16,242,872

•	
Aberdeen School District	\$102,604
Amory School District	\$122,921
Baldwyn School District	\$62,044
Bay St Louis School District	\$159,444
Biloxi School District	\$299,759
Booneville School District	\$65,399
Brookhaven School District	\$229,213
Canton School District	\$156,746
Clarksdale School District	\$160,457
Clinton School District	\$357,743
Columbia School District	\$110,103
Columbus School District	\$338,064
Corinth School District	\$150,428
Durant School District	\$22,004
Forest School District	\$80,899
Greenville School District	\$320,943
Greenwood School District	\$186,411
Grenada School District	\$251,253
Gulfport School District	\$389,159
Hattiesburg School District	\$286,903
Hazlehurst School District	\$113,289
Holly Springs School District	\$113,527
Houston School District	\$116,640
Indianola School District	\$102,499
Jackson School District	\$2,110,888
Kosciusko School District	\$136,137
Laurel School District	\$191,639
Long Beach School District	\$215,707
Louisville School District	\$228,668
McComb School District	\$199,945
Meridian School District	\$460,757
Moss Point School District	\$328,316
New Albany School District	\$119,015
Ocean Springs School District	\$345,509
Okolona School District	\$56,865
Oxford School District	\$235,032
Pascagoula School District	\$462,033
Pass Christian School District	\$129,713
Pearl School District	\$251,817
Petal School District	\$241,916
Philadelphia School District	\$73,903
Picayune School District	\$247,405
Pontotoc City School District	\$140,085
Richton School District	\$42,363
Senatobia School District	\$90,209
Starkville School District	\$251,991
Tupelo School District	\$443,886
West Point School District	\$184,373
Winona School District	\$60,967
Yazoo City School District	\$96,489
Total	\$11 6AA 001

Calendar Year 2013

\$11,644,081

Total

Exempt Assessed Values Homestead Exemption

By County

By Separate School District

County	Exempt Assessed Value	County	Exempt Assessed Value
Adams	\$38,729,805	Lincoln	\$48,287,800
Alcorn	\$48,859,963	Lowndes	\$79,096,083
Amite	\$19,055,049	Madison	\$167,693,776
Attala	\$27,317,174	Marion	\$34,853,469
Benton	\$10,053,396	Marshall	\$51,343,692
Bolivar	\$37,892,812	Monroe	\$52,466,996
Calhoun	\$20,139,122	Montgomery	\$14,730,473
Carroll	\$16,388,108	Neshoba	\$36,807,503
Chickasaw	\$20,933,645	Newton	\$29,037,285
Choctaw	\$12,339,768	Noxubee	\$11,424,880
Claiborne	\$8,473,922	Oktibbeha	\$51,320,471
Clarke	\$23,508,332	Panola	\$41,702,659
Clay	\$27,124,374	Pearl River	\$82,071,083
Coahoma	\$22,651,098	Perry	\$15,742,133
Copiah	\$35,418,109	Pike	\$48,036,576
Covington	\$25,584,123	Pontotoc	\$42,464,758
Desoto	\$282,672,211	Prentiss	\$33,346,863
Forrest	\$88,442,338	Quitman	\$7,088,131
Franklin	\$11,057,654	Rankin	\$250,675,102
George	\$33,224,020	Scott	\$28,628,220
Greene	\$16,436,498	Sharkey	\$4,320,310
Grenada	\$31,461,745	Simpson	\$33,331,290
Hancock	\$76,431,449	Smith	\$23,795,701
Harrison	\$255,497,293	Stone	\$23,029,117
Hinds	\$293,117,180	Sunflower	\$23,029,117
Holmes	\$14,373,618	Tallahatchie	
Humphreys	\$8,769,593		\$12,003,955
Issaquena	\$1,292,712	Tate	\$40,669,236
Itawamba 	\$30,894,258	Tippah	\$29,265,369
Jackson	\$205,417,487	Tishomingo	\$31,478,512
Jasper	\$24,934,351	Tunica	\$6,156,908
Jefferson	\$7,360,453	Union	\$36,903,612
Jefferson Davis	\$16,920,137	Walthall	\$21,539,436
Jones	\$87,205,778	Warren	\$68,174,476
Kemper	\$11,802,706	Washington	\$49,729,926
Lafayette	\$60,464,513	Wayne	\$28,268,509
Lamar	\$82,827,285	Webster	\$15,929,372
Lauderdale	\$102,918,949	Wilkinson	\$8,804,743
Lawrence	\$20,410,271	Winston	\$26,834,638
Leake	\$26,927,500	Yalobusha	\$17,216,799
Lee	\$130,803,876	Yazoo	\$26,549,451
Leflore	\$29,366,866	Total	\$3,999,282,246

by separate seriour bistrict				
Separate School District	Exempt Assessed Value			
Aberdeen School District	\$11,212,647			
Amory School District	\$14,795,647			
Baldwyn School District	\$7,182,964			
Bay St Louis School District	\$23,850,057			
Biloxi School District	\$40,422,867			
Booneville School District	\$6,488,250			
Brookhaven School District	\$25,501,400			
Canton School District	\$19,049,132			
Clarksdale School District	\$12,509,882			
Clinton School District	\$52,891,759			
Columbia School District	\$13,575,312			
Columbus School District	\$33,892,988			
Corinth School District	\$17,926,530			
Durant School District	\$1,796,489			
Forest School District	\$7,949,938			
Greenville School District	\$26,328,742			
Greenwood School District	\$16,980,539			
Grenada School District	\$31,461,745			
Gulfport School District	\$43,716,702			
Hattiesburg School District	\$30,135,989			
Hazlehurst School District	\$11,922,561			
Holly Springs School District	\$13,991,827			
Houston School District	\$12,791,827			
Indianola School District	\$11,486,083			
Jackson School District	\$161,570,224			
Kosciusko School District	\$16,717,162			
Laurel School District	\$17,310,820			
Long Beach School District	\$26,416,427			
Louisville School District	\$26,834,638			
McComb School District	\$18,980,950			
Meridian School District	\$42,084,967			
Moss Point School District	\$28,376,557			
New Albany School District	\$14,153,604			
Ocean Springs School District	\$50,863,281			
Okolona School District	\$5,740,259			
Oxford School District	\$34,768,018			
Pascagoula School District	\$50,461,882			
Pass Christian School District	\$18,570,767			
Pearl School District	\$30,361,335			
Petal School District	\$32,972,302			
Philadelphia School District	\$9,480,426			
Picayune School District	\$31,403,136			
Pontotoc City School District	\$17,354,671			
Richton School District	\$5,083,649			
Senatobia School District	\$13,294,355			
Starkville School District	\$36,630,945			
Tupelo School District	\$65,413,811			
West Point School District	\$23,656,320			
Winona School District	\$6,360,248			
Yazoo City School District	\$10,153,638			
Total	\$1,282,876,269			

Calendar Year 2013

Homestead Exemption Actual Tax Loss Combined County and Municipal School Districts

County	Regular	Elderly and Disabled	County	Regular	Elderly and Disabled
Adams	\$823,574	\$2,031,030	Lincoln	\$1,112,092	\$2,233,499
Alcorn	\$1,051,468	\$2,467,736	Lowndes	\$1,934,894	\$2,934,415
Amite	\$408,392	\$713,806	Madison	\$5,140,204	\$3,606,701
Attala	\$566,940	\$1,388,749	Marion	\$753,141	\$1,871,740
Benton	\$197,226	\$615,587	Marshall	\$1,204,307	\$2,754,914
Bolivar	\$885,284	\$1,868,666	Monroe	\$1,169,569	\$2,492,449
Calhoun	\$419,118	\$1,114,937	Montgomery	\$301,764	\$928,151
Carroll	\$363,348	\$754,628	Neshoba	\$816,824	\$1,759,511
Chickasaw	\$449,197	\$1,261,721	Newton	\$648,708	\$1,521,440
Choctaw	\$250,446	\$485,443	Noxubee	\$227,639	\$781,330
Claiborne	\$182,941	\$425,151	Oktibbeha	\$1,327,213	\$2,133,503
Clarke	\$509,811	\$1,011,602	Panola	\$904,824	\$2,418,788
Clay	\$574,470	\$1,378,092	Pearl River	\$1,813,687	\$4,350,436
Coahoma	\$522,960	\$1,083,362	Perry	\$352,229	\$737,695
Copiah	\$785,896	\$1,777,985	Pike	\$1,027,376	\$1,715,117
Covington	\$602,334	\$766,828	Pontotoc	\$1,030,641	\$2,055,239
Desoto	\$7,987,458	\$7,882,960	Prentiss	\$719,542	\$1,839,321
Forrest	\$2,124,650	\$4,436,072	Quitman	\$127,686	\$490,201
Franklin	\$229,671	\$552,141	Rankin	\$7,019,046	\$6,994,952
George	\$781,170	\$1,602,943	Scott	\$670,953	\$1,310,737
Greene	\$381,336	\$835,715	Sharkey	\$90,600	\$238,041
Grenada	\$689,933	\$1,414,118	Simpson	\$773,377	\$1,325,426
Hancock	\$1,757,118	\$2,774,722	Smith	\$526,655	\$1,059,153
Harrison	\$6,214,763	\$9,309,520	Stone	\$557,937	\$1,202,097
Hinds	\$7,597,200	\$11,076,939	Sunflower	\$515,874	\$1,199,361
Holmes	\$274,440	\$964,264	Tallahatchie	\$228,798	\$1,199,301
Humphreys	\$176,869	\$717,350			
Issaquena	\$24,671	\$64,363	Tate	\$963,126	\$2,522,604
Itawamba	\$692,867	\$1,742,580	Tippah	\$626,670	\$1,429,610
Jackson	\$4,981,488	\$7,622,208	Tishomingo	\$649,951	\$1,371,367
Jasper	\$533,350	\$1,141,176	Tunica	\$159,006	\$143,779
Jefferson	\$153,916	\$512,101	Union	\$859,185	\$1,799,081
Jefferson Davis	\$330,823	\$1,094,319	Walthall	\$423,416	\$1,210,962
Jones	\$1,886,470	\$4,811,242	Warren	\$1,728,440	\$3,421,879
Kemper	\$230,641	\$579,994	Washington	\$1,111,848	\$2,646,022
Lafayette	\$1,622,577	\$1,884,267	Wayne	\$644,759	\$1,029,143
Lamar	\$2,319,257	\$4,662,791	Webster	\$339,120	\$853,153
Lauderdale	\$2,498,276	\$4,825,371	Wilkinson	\$186,297	\$470,274
Lawrence	\$435,421	\$1,048,547	Winston	\$557,136	\$1,282,658
Leake	\$590,138	\$1,271,352	Yalobusha	\$331,962	\$1,148,914
Lee	\$3,398,271	\$4,572,504	Yazoo	\$569,678	\$1,453,266
Leflore	\$672,468	\$1,377,109			
			Total	\$97,324,821	\$169,349,260

Homestead Exemption Actual Tax Loss Municipalities: \$28,958,257

City	Amount	City	Amount	City	Amount	City	Amount
Abbeville	\$1,947	Duncan	\$7,200	Macon	\$88,044	Saltillo	\$61,852
Aberdeen	\$192,821	Durant	\$48,854	Magee	\$43,266	Sandersville	\$12,784
Ackerman	\$54,369	Ecru	\$14,202	Magnolia	\$39,821	Sardis	\$46,753
Alligator	\$533	Eden	\$0 \$40,733	Mantachie	\$0 \$0	Sartartia Schlater	\$0 \$0
Amory	\$188,804 \$19,157	Edwards	\$18,623	Mantee	\$0	Scooba	\$6,960
Anguilla Arcola	\$7,659	Ellisville Enterprise	\$73,792 \$18,498	Marietta Marion	\$2,388 \$15,851	Sebastapol	\$1,977
Artesia	\$4,591	Ethel	\$5,930	Marks	\$42,053	Seminary	\$3,556
Ashland	\$9,055	Eupora	\$35,625	Mathiston	\$1,091	Senatobia	\$98,315
Baldwyn	\$31,781	Falcon	\$769	Mathiston	\$6,889	Shannon	\$16,486
Baldwyn	\$29,765	Farmington	\$44,483	Mayersville	\$6,508	Shaw	\$60,736
Bassfield	\$1,602	Faulkner	\$0	Mccomb	\$247,878	Shaw	\$1,562
Batesville	\$131,498	Fayette	\$32,124	Mccool	\$1,074	Shelby	\$53,942
Bay Springs	\$27,316	Flora	\$23,406	Mclain	\$7,554	Sherman Sherman	\$0 \$7,794
Bay St Louis Beaumont	\$121,578 \$13,275	Florence Flowood	\$39,562 \$55,880	Meadville	\$9,256 \$46,281	Sherman	\$2,278
Beauregard	\$1,290	Forest	\$28,017	Mendenhall Merigold	\$27,497	Shubuta	\$11,327
Belmont	\$31,618	Friars Point	\$28,281	Metcalfe	\$10,048	Shuqulak	\$16,244
Belzoni	\$95,731	Fulton	\$64,407	Mize	\$4,793	Sidon	\$0
Benoit	\$7,082	Gattman	\$598	Monticello	\$55,534	Silver Creek	\$3,127
Bentonia	\$2,955	Gautier	\$337,253	Montrose	\$1,031	Silvercity	\$2,246
Beulah	\$5,331	Georgetown	\$6,116	Moorehead	\$54,405	Slate Springs	\$853
Big Creek	\$1,547	Glen	\$0	Morgan City	\$0	Sledge	\$13,671
Biloxi	\$657,321	Glendora	\$1,727	Morton	\$44,985	Smithville	\$19,155
Blue Mountain	\$6,526	Gloster	\$22,224	Moss Point	\$493,717	Snow Lake Shores	\$7,573
Blue Springs Bolton	\$2,042 \$7,344	Golden	\$3,202	Mound Bayou	\$42,488	Soso Southaven	\$0 \$1,064,622
Booneville	\$176,219	Goodman Greenville	\$6,613 \$850,385	Mt. Olive Myrtle	\$19,292 \$9,433	Starkville	\$1,004,022
Boyle	\$6,902	Greenwood	\$326,732	N Carrollton	\$9,265	State line	\$3,375
Brandon	\$430,918	Grenada	\$409,440	Natchez	\$410,039	State line	\$3,247
Braxton	\$1,141	Gulfport	\$1,211,974	Nettleton	\$20,292	Stonewall	\$25,086
Brookhaven	\$267,501	Gunnison	\$11,364	Nettleton	\$21,148	Sturgis	\$7,366
Brooksville	\$36,253	Guntown	\$20,131	New Albany	\$24,841	Summit	\$42,424
Bruce	\$27,511	Hatley	\$12,060	New Augusta	\$10,848	Sumner	\$18,195
Bude	\$15,354	Hattiesburg	\$740,876	New Hebron	\$7,995	Sumrall	\$25,325
Burnsville	\$11,283	Hattiesburg	\$62,516	Newton	\$66,461	Sunflower	\$24,308
Byhalia	\$16,664 \$161,875	Hazlehurst	\$92,405	Noxapater	\$7,797 \$7,204	Sylvarena Taylor	\$0 \$2,041
Byram Caledonia	\$3,320	Heidelberg Hernando	\$7,495 \$261,500	Oakland Ocean Springs	\$7,294 \$275,434	Taylorsville	\$37,687
Calhoun City	\$38,726	Hickory	\$3,194	Okolona	\$73,630	Tchula	\$17,186
Canton	\$238,092	Hickory Flat	\$4,536	Olive Branch	\$645,929	Terry	\$12,147
Carrollton	\$8,209	Hollandale	\$70,502	Osyka	\$10,327	Thaxton	\$0
Carthage	\$55,008	Holly Springs	\$136,116	Oxford	\$171,199	TIF - Madison	\$354,978
Cary	\$6,050	Horn Lake	\$398,218	Pace	\$11,765	TIF - Meridian	\$933,838
Centreville	\$2,710	Houlka	\$7,912	Pachuta	\$6,632	TIF - Philidelphia	\$95,203
Centreville	\$20,742	Houston	\$76,005	Paden	\$689	Tishomingo	\$5,957
Charleston Chunky	\$71,712 \$3,223	Indianola	\$196,988	Pascagoula	\$466,467	Toccopola Tremont	\$0 \$0
Clarksdale	\$491,571	Inverness Isola	\$38,469 \$18,436	Pass Christian Paulding	\$206,704 \$0	Tunica	\$0 \$0
Cleveland	\$253,704	Itta Bena	\$31,847	Pearl	\$297,082	Tupelo	\$717,408
Clinton	\$603,407	luka	\$30,129	Pelahatchie	\$18,211	Tutwiler	\$19,605
Coahoma	\$3,081	Jackson	\$3,952,286	Petal	\$287,788	Tylertown	\$60,319
Coffeeville	\$25,920	Jackson	\$969	Picayune	\$276,271	Union	\$8,484
Coldwater	\$26,840	Jonestown	\$28,805	Pickens	\$14,583	Union	\$29,245
Collins	\$18,828	Jumpertown	\$3,842	Pittsboro	\$1,719	Union	\$0
Columbia Columbus	\$84,370 \$481,145	Kilmichael	\$27,125	Plantersville	\$19,660	Utica Vaiden	\$7,024 \$15,760
Como	\$28,173	Kosciusko Kossuth	\$135,090	Polkville	\$0 \$0	vaiden Vardaman	\$15,769 \$19,865
Corinth	\$311,311	Lake	\$0 \$553	Pontotoc	\$0 \$1,386	Verona	\$17,003
Courtland	\$2,364	Lake	\$2,666	Pope Poplarville	\$1,386 \$70,588	Vicksburg	\$394,401
Crawford	\$4,927	Lambert	\$47,960	Port Gibson	\$27,467	Walls	\$7,713
Crenshaw	\$9,449	Laurel	\$349,018	Potts Camp	\$12,221	Walnut	\$2,764
Crenshaw	\$2,155	Leakesville	\$14,716	Prentiss	\$36,623	Walnut Grove	\$2,936
Crosby	\$2,123	Learned	\$1,032	Puckett	\$0	Walthall	\$743
Crosby	\$3,385	Leland	\$87,768	Purvis	\$53,185	Water Valley	\$76,839
Crowder	\$5,361	Lena	\$1,164	Quitman	\$60,893	Waveland	\$119,395
Crowder Cruger	\$9,030 \$4,343	Lexington	\$46,485	Raleigh	\$16,966	Waynesboro	\$77,337
Crystal Springs	\$117,416	Liberty	\$13,605 \$502,681	Raymond	\$15,132	Webb Weir	\$11,922 \$5,926
D Lo	\$4,100	Long Beach Louin	\$502,681 \$1,156	Renova Richland	\$14,710 \$56,502	Wesson	\$3,926 \$25,869
Decatur	\$29,452	Louise	\$6,026	Richton	\$56,502 \$26,212	Wesson	\$699
Dekalb	\$18,895	Louisville	\$96,408	Ridgeland	\$152,650	West	\$3,337
Derma	\$16,097	Lucedale	\$27,998	Rienzi	\$12,255	West Point	\$255,494
Diamondhead	\$346,984	Lula	\$4,361	Ripley	\$31,341	Wiggins	\$39,907
D'Iberville	\$130,232	Lumberton	\$47,920	Rolling Fork	\$64,929	Winona	\$115,079
Doddsville	\$4,191	Lumberton	\$0	Rosedale	\$61,632	Winstonville	\$11,724
Drew Duck Hill	\$53,189 \$27,866	Lyon	\$10,114	Roxie	\$4,937	Woodland	\$0 \$14.374
Duck Hill Dumas	\$27,866 \$0	Maben Maben	\$11,616 \$5,242	Ruleville	\$84,178	Woodville	\$14,371 \$324,010
	40	Maben	\$5,242	Sallis	\$1,028	Yazoo	33 <u>4</u> 4,010

Tennessee Valley Authority Payments to Counties and Municipalities

December 2013 payments were made for TVA receipts between April 2013 and September 2013

June 2014 payments were made for TVA receipts between October 2013 and March 2014

County	December 201	3 June 2014	Municipality	December 2013	June 2014	Municipality	December 201	3 June 2014
Alcorn	\$223,313	\$149,049	Abbeville	\$2,148	\$1,531	Maben	\$3,422	\$2,393
Attala	\$11,641	\$8,349	Aberdeen	\$100,031	\$71,664	Macon	\$20,769	\$12,627
Benton	\$0	\$0	Ackerman	\$8,410	\$5,503	Mantachie	\$6,413	\$4,199
Calhoun	\$39,692	\$26,852	Algoma	\$3,283	\$2,310	Mantee	\$797	\$532
Chickasaw	\$53,664	\$35,633	Amory	\$82,085	\$53,411	Marietta	\$3,094	\$2,139
			Artesia	\$1,819	\$1,242	Mathiston	\$3,891	\$2,467
Choctaw	\$50,443	\$33,444	Ashland	\$8,317	\$5,487	Myrtle	\$2,444	\$1,671
Clay	\$69,323	\$46,103	Baldwyn	\$29,683	\$21,744	Nettleton	\$10,965	\$7,523
Desoto	\$0	\$0	Batesville	\$146,269	\$100,961	New Albany	\$72,497	\$47,572
Grenada	\$444,920	\$290,884	Belmont	\$13,674	\$9,786	Noxapater	\$5,256	\$2,185
Itawamba	\$79,208	\$57,370	Big Creek	\$612	\$416	Oakland	\$256	\$171
Kemper	\$61,268	\$44,417	Blue Mountain	\$5,664	\$3,827	Okolona	\$17,070	\$11,292
Lafayette	\$225,131	\$152,341	Blue Springs	\$0	\$0	Olive Branch	\$354,207	\$245,565
Leake	\$125,298	\$77,372	Booneville	\$96,315	\$63,520	Oxford	\$156,825	\$104,753
			Brooksville	\$3,953	\$2,587	Paden	\$457	\$340
Lee	\$267,491	\$169,771	Bruce	\$29,991	\$20,111	Philadelphia	\$90,170	\$61,457
Lowndes	\$1,673,359	\$1,155,541	Burnsville	\$4,998	\$4,998	Pittsboro	\$1,206	\$822
Marshall	\$127,479	\$86,772	Byhalia	\$17,008	\$13,804	Plantersville	\$5,044	\$3,356
Monroe	\$663,049	\$440,041	Calledonia	\$6,298	\$4,624	Pontotoc	\$59,139	\$38,588
Neshoba	\$143,784	\$96,241	Calhoun City	\$11,702	\$7,460	Potts Camp	\$3,927	\$2,597
Newton	\$22,928	\$17,411	Carthage Coffeeville	\$1,734 \$4,712	\$951	Rienzi	\$1,559	\$1,072
Noxubee	\$62,708	\$43,928	Columbus	\$4,713 \$246,089	\$3,241 \$162,332	Ripley	\$41,502	\$28,796
Oktibbeha	\$97,728	\$66,250	Corinth	\$118,338	\$78,878	Saltillo	\$32,349	\$21,323
			Crawford	\$1,439	\$956	Scooba	\$3,259	\$3,350
Panola	\$89,188	\$59,710	Crowder	\$2,664	\$1,778	Sebastopol	\$3,209	\$2,249
Pontotoc	\$95,510	\$65,742	Dekalb	\$8,604	\$5,648	Shannon	\$10,269	\$6,904
Prentiss	\$58,679	\$40,055	Derma	\$3,342	\$2,212	Sherman	\$4,266	\$2,736
Quitman	\$1,675	\$1,190	Dumas	\$1,767	\$1,178	Shuqualak	\$1,752	\$1,201
Rankin	\$95,501	\$63,034	Ecru	\$17,834	\$11,626	Slate Springs	\$505	\$356
Scott	\$62,437	\$41,005	Eupora	\$21,968	\$13,974	Smithville	\$3,349	\$2,726
Tallahatchie	\$22,333	\$14,913	Falkner	\$1,741	\$1,164	Snow Lake	\$1,521	\$1,003
Tate	\$35,577	\$24,494	Farmington	\$9,016	\$6,150	Southhaven	\$6,645	\$5,780
Tippah	\$96,771	\$64,373	Flowood	\$4,497	\$2,944	Starkville	\$237,481	\$155,703
			Forest	\$4,980	\$3,163	Sturgis	\$1,596	\$1,101
Tishomingo -	\$1,459,937	\$984,706	French Camp	\$1,777	\$1,163	Taylor	\$1,618	\$1,091
Tunica	\$153	\$98	Fulton	\$61,615	\$40,416	Thaxton	\$2,552	\$1,724
Union	\$132,644	\$95,357	Gattman	\$415	\$289	Tishomingo	\$2,619	\$1,782
Webster	\$30,779	\$20,748	Glenn	\$1,881	\$1,275	Toccopala	\$764	\$529
Winston	\$53,598	\$36,170	Golden	\$2,467	\$1,662	Tremont	\$2,626	\$1,726
Yalobusha	\$48,041	\$33,012	Grenada	\$4,797	\$3,978	Tupelo	\$466,391	\$309,966
			Guntown	\$11,286	\$7,932	Union	\$200	\$116
Total	\$6,725,249	\$4.542.377	Hatley	\$2,479	\$1,670	Vardaman	\$8,255	\$5,326
	4 0,120,210	4 1,0 12,077	Hickory Flat	\$3,217	\$2,214	Verona	\$13,324	\$8,601
			Holly Spring	\$70,895	\$46,776	Walnut	\$7,843	\$5,121
			Houlka	\$4,277	\$2,932	Walnut Grove	\$4,796	\$3,182
			Houston	\$38,609	\$25,884	Walthall	\$741	\$497
			luka	\$25,811	\$18,000	Water Valley	\$36,930	\$23,731
			Jumpertown	\$2,218	\$1,473	Weir	\$1,672	\$1,089
			Kosciusko	\$306	\$195	West Point	\$70,178	\$46,524
			Kossuth	\$2,035	\$1,373	Woodland	\$946	\$634
			Lake	\$59	\$40			
			Louisville	\$57,060	\$33,138	Total	\$3,100,757	\$2,079,777

Tennessee Valley Authority Payments to School Districts

December 2013 payments were made for TVA receipts between April 2013 and September 2013 June 2014 payments were made for TVA receipts between October 2013 and March 2014

	December 201	3 June 2014		December 2013	June 2014
Alcorn CSD	\$75,293	\$49,073	Aberdeen SSD	\$69,365	\$44,431
Attalla CSD	\$1,327	\$949	Amory SSD	\$80,873	\$56,523
Benton CSD	\$4,351	\$2,901	Baldwyn SSD	\$7,080	\$4,449
Calhoun CSD	\$31,769	\$21,185	Baldwyn SSD	\$6,682	\$4,393
Chickasaw CSD	\$6,540	\$4,569	Booneville SSD	\$17,580	\$11,972
Choctaw CSD	\$22,075	\$14,607	Coffeeville SPD	\$10,832	\$7,064
Clay CSD	\$2,733	\$1,678	Columbus SSD	\$336,904	\$222,336
Desoto CSD	\$120,284	\$83,782	Corinth SSD	\$44,121	\$30,893
Itawamba AHS	\$0	\$0	Forest SSD	\$6,689	\$4,208
Itawamba CSD	\$49,981	\$34,597	Grenada SSD	\$149,906	\$98,287
Kemper CSD	\$24,377	\$17,805	Holly Springs SSD	\$25,343	\$16,660
Lafayette CSD	\$55,171	\$35,626	Houston SSD	\$22,947	\$15,703
Leake CSD	\$43,943	\$27,168	Kosciusko SSD	\$2,656	\$1,899
Lee CSD	\$123,180	\$82,061	Louisville SSD	\$38,882	\$24,075
Lowndes CSD	\$315,080	\$228,212	Nettleton Line SPD	\$14,218	\$9,887
Marshall CSD	\$47,760	\$33,323	Nettleton Line SPD	\$25,889	\$14,595
Monroe CSD	\$110,421	\$74,134	New Albany SSD	\$32,625	\$22,458
Neshoba CSD	\$51,896	\$35,600	Newton SPD	\$2,518	\$1,890
Newton CSD	\$4,009	\$2,995	Okolona SSD (Chickasaw)	\$8,937	\$5,421
Noxubee CSD	\$29,810	\$20,197	Okolona SSD (Monroe)	\$0	\$2,225
Oktibbeha CSD	\$22,533	\$14,187	Oxford SSD	\$73,403	\$50,946
Pontotoc CSD	\$36,670	\$24,763	Panola North SPD	\$23,099	\$15,786
Prentiss CSD	\$36,036	\$24,507	Panola South SPD	\$55,636	\$37,936
Quitman CSD	\$1,197	\$824	Pearl SSD	\$5,537	\$3,724
Rankin CSD	\$27,796	\$18,268	Philadelphia SSD	\$20,285	\$12,777
Scott CSD	\$16,858	\$11,268	Pontotoc SSD	\$23,720	\$15,857
Tate CSD	\$7,020	\$4,797	Senatobia SSD	\$4,839	\$3,368
Tishomingo CSD	\$503,732	\$340,835	Starkville SSD	\$91,059	\$61,230
Tunica CSD	\$51	\$33	Tallahatchie East SPD	\$4,440	\$2,950
Union CSD	\$37,330	\$26,241	Tallahatchie West SPD	\$3,004	\$2,021
Webster CSD	\$18,564	\$12,260	Tippah North SPD	\$17,706	\$11,483
Winston	\$0	\$0	Tippah South SPD	\$34,129	\$23,408
Yalobusha	\$0	\$0	Tupelo SSD	\$129,488	\$83,497
			Union SPD	\$5,971	\$4,357
Total	\$1,827,787	\$1,248,445	Union SPD	\$1,197	\$968
			Water Valley SPD	\$19,147	\$12,988
			West Point SSD	\$44,427	\$29,858
	CSD - County School District				
	SSD - Separate School District		Total	\$1,461,133	\$972,523
	SPD- Special School District				

Rail Car In Lieu Distributions to Counties

County	Distribution	County	Distribution
Adams	\$33,954	Leflore	\$89,395
Alcorn	\$95,944	Lincoln	\$82,394
Amite	\$14,552	Lowndes	\$147,133
Attala	\$32,547	Madison	\$42,394
Benton	\$29,718	Marion	\$65,078
Bolivar	\$73,809	Marshall	\$91,400
Calhoun	\$16,977	Monroe	\$181,911
Carroll	\$53,404	Montgomery	\$66,760
Chickasaw	\$38,206	Neshoba	\$73,696
Choctaw	\$31,528	Newton	\$86,841
Claiborne	\$0	Noxubee	\$41,828
Clarke	\$80,810	Oktibbeha	\$54,973
Clay	\$82,524	Panola	\$56,169
Coahoma	\$62,232	Pearl River	\$71,497
Copiah	\$43,089	Perry	\$32,579
Covington	\$46,840	Pike	\$97,431
Desoto	\$75,296	Pontotoc	\$45,530
Forrest	\$113,874	Prentiss	\$33,614
Franklin	\$69,136	Quitman	\$45,708
George	\$61,860	Rankin	\$104,852
Greene	\$20,275	Scott	\$54,536
Grenada	\$57,624	Sharkey	, × × × × × × × × × × × × × × × × × × ×
Hancock	\$49,621	Simpson	\$51,626
Harrison	\$81,392	Smith	\$26,791
Hinds	\$258,889	Stone	\$27,777
Holmes	\$128,911	Sunflower	\$31,124
Humphreys	\$0	Tallahatchie	\$70,106
Issaquena	\$ 0	Tate	\$28,796
Itawamba	\$21,003	Tippah	\$49,977
Jackson	\$92,888	Tishomingo	\$88,215
Jasper	\$52,774	Tunica	\$25,870
Jefferson	\$0	Union	\$66,646
Jeff Davis	\$0	Walthall	\$0
Jones	\$87,035	Warren	\$66,000
Kemper	\$49,589	Washington	\$94,165
Lafayette	\$25,061	Wayne	\$53,065
Lamar	\$72,952	Webster	\$33,954
Lauderdale	\$268,445	Wilkinson	\$12,935
Lawrence	\$71,788	Winston	\$51,108
Leake	\$3,444	Yalobusha	\$52,370
Lee	\$83,704	Yazoo	\$71,562

Total County Disbursements \$4,949,502

3% Administration Fee \$153,077

Total Collections \$5,102,579

Grand Gulf Nuclear In Lieu Disbursements

		Gla	illa Guti	Nuclear III Lie	a pispui sei	Hellics	
C	ounty	Amount		Municipality	Amount	Municipality	Amount
Ad	lams	\$79,593		Alligator	\$1,174	Lyon	\$165
	nite	\$31,882		Anguilla	\$4,618	Madison	\$253,856
	tala	\$80,127		Arcola	\$3,161	Magee	\$42,491
	livar	\$100,041		Beauregard	\$1,871	Magnolia	\$62,956
	llhoun	\$89		Belzoni	\$21,574	Marks	\$15,075
	rroll	\$7,483		Benoit	\$3,183	McComb	\$155,595
	octaw	\$799		Bentonia	\$2,509	McCool	\$729
	aiborne	\$7,877,864		Beulah Bolton	\$1,713 \$5,736	Meadville	\$8,308
	ahoma	\$22,542		Boyle	\$4,829	Mendenhall	\$25,400
	piah	\$117,297		Brandon	\$155,842	Merigold Metcalfe	\$5,025 \$918
		\$117,297		Braxton	\$1,061	Mize	\$3,306
	vington			Brookhaven	\$156,534	Monticello	\$17,503
	esoto	\$231,411		Byram	\$75,591	Moorhead	\$16,039
	anklin	\$14,825		Bude	\$13,524	Morgan City	\$1,024
	enada	\$71,061		Canton	\$46,298	Morton	\$57,647
	nds	\$258,392		Carrollton Carthage	\$2,250 \$43,615	Mound Bayou	\$10,670
	olmes	\$29,322		Cary	\$3,416	Mt. Olive	\$7,450
	ımphreys	\$18,799		Centreville	\$16,102	Natchez	\$189,468
	aquena	\$20,735		Charleston	\$21,589	New Hebron	\$3,952
	fferson	\$6,729		Clarksdale	\$16,111	North Carrollton	\$4,801
	fferson Davis	\$317		Cleveland	\$126,910	Oakland	\$2,686
	wrence	\$5,078		Clinton	\$182,649	Osyka Pace	\$4,383 \$2,405
	ake	\$9,296		Coahoma	\$1,712	Pace Pearl	\$2,405 \$197,850
Le	flore	\$18,378		Coldwater Como	\$13,867 \$9,478	Pelahatchie	\$177,030
Lir	ncoln	\$149,077		Courtland	\$2,468	Pickens	\$21,594
Ma	adison	\$541,331		Crenshaw	\$6,061	Pope	\$2,189
Mo	ontgomery	\$14,080		Crosby	\$2,008	Port Gibson	\$177,976
Pa	nola	\$51,658		Cruger	\$2,072	Prentiss	\$15,339
Pik	ke	\$147,086		Crystal Springs	\$44,574	Raleigh	\$12,436
Qu	ıitman	\$25,270		D'Lo	\$2,796	Raymond	\$16,784
Ra	nkin	\$402,037		Doddsville	\$943	Renova	\$3,214
Sco	ott	\$5,554		Drew Duck Hill	\$13,018 \$4,125	Richland	\$120,038
Sha	arkey	\$6,311		Duck Hill Duncan	\$4,125 \$2,641	Ridgeland	\$354,104
Sin	npson	\$42,061		Durant	\$2,024	Rolling Fork Rosedale	\$20,595 \$13,215
Sm	nith	\$5,164		Eden	\$651	Roxie	\$13,215
Sui	nflower	\$66,364		Edwards	\$4,820	Ruleville	\$23,026
Ta	llahatchie	\$32,622		Ethel	\$2,406	Sallis	\$2,049
Ta		\$91,308		Falcon	\$557	Sardis	\$16,183
	ınica	\$256,725		Fayette	\$15,118	Schlater	\$1,861
	althall	\$9,953		Flora	\$15,281	Sentobia	\$116,887
	arren	\$225,238		Florence Flowood	\$23,500 \$432,544	Shaw	\$10,081
	ashington	\$73,537		Friars Point	\$8,847	Shelby	\$13,860
	ebster	\$3,017		Georgetown	\$2,673	Sidon	\$2,211
	ilkinson	\$23,380		Glendora	\$1,123	Silver City	\$1,660
	lobusha	\$4,606		Gloster	\$11,755	Silver Creek	\$1,553
				Goodman	\$9,223	Sledge	\$3,371
r a:	Z00	\$16,547		Greenville	\$363,526	Southhaven Summit	\$538,923 \$18,815
- -	otal Counties	\$11,196,450		Greenwood	\$3,149 \$167,447	Sumner	\$10,015
10	otal Counties	\$11,196,450		Grenada Gunnison	\$167,447 \$3,389	Sunflower	\$4,707
				Hazlehurst	\$61,702	Tchula	\$11,383
				Hernando	\$116,292	Terry	\$7,713
				Hollandale	\$12,221	Tunica	\$14,977
Total Paymer	nts To Cou	nties	\$11,196,4	Horn Lake	\$176,851	Tutwiler	\$6,422
•			\$11,170,4	Indianola	\$91,338	Tylertown	\$20,953
Total Paymer	nts To Mun	icipalities	\$7,603,5		\$7,151	Utica	\$4,510
Total Paymer	nts To Gen	eral Fund	\$1,200,0	00 Isola	\$4,370	Vaiden	\$4,853
				Jackson	\$1,624,874	Vicksburg	\$545,394
Total Disburs	sements		\$20,000,0	OO Jonestown Kilmichael	\$21,831 \$5,261	Walls	\$7,383
				Kilmichael Kosciusko	\$5,261 \$9,041	Webb	\$4,722 \$17,553
				Lambert	\$6,834	Wesson West	\$17,553 \$1,902
				Learned	\$759	Winona	\$1,902 \$32,424
				Leland	\$1,300	Winstonville	\$1,686
				Lexington	\$19,230	Woodville	\$13,679
				Liberty	\$9,390	Yazoo City	\$14,525
				Louise	\$2,074		
				Lula	\$2,160	Total Municipalities	\$7,603,550

Ad Valorem Assessment Calendar Year 2013

Personal Property					
Species	Assessed Value	Percent of Assessed Value	Assessed Valuation Sub- ject Only to §27-65-13 & School Tax	Percent of Assessed Value	Sum of Valuations Including §27-65-13 & School Tax
A. Automobiles	\$3,379,050,998	46.47%			
B. Mobile Homes	\$129,982,986	1.79%			
1. Furniture & Fixtures	\$836,580,272	11.51%			
2. Machinery & Equipment	\$1,205,289,054	16.58%			
3. Leased Equipment	\$183,556,930	2.52%			
4. Inventories	\$967,143,975	13.30%			
5. Banks	\$1,614,215	0.02%			
6. In Lieu	\$458,006,818	6.30%			
7. Miscellaneous	\$110,156,638	1.51%			
C. Total Value	\$7,271,381,886	100.00%	\$813,799,681	11.19%	\$8,085,181,567
D. Personal Property Valuation	n as a Percentage of Tot	al Assessment:		27.83%	

Real Property Species As	ssessed Value	Percent of Assessed Va		Assessed Valuation Subject Only to §27-65-13	Percent of Assessed Value	Sum of Valuations Including §27-65-13
1. Class I Lands	\$1,200,661,	607	7.69%	& School Tax		& School Tax
2. Class I Improvements	\$5,580,335,	550	35.75%			
3. Cultivatable Land (excluding improvements)	\$921,653,	549	5.91%			
4. Buildings & Improvements County Land	s \$1,571,732,	213	10.07%			
5. Uncultivatable Lands (excluding improvements & timber)	\$465,065,	041	2.98%			
6. Real Estate in Cities, Towns & Villages	\$1,570,978,	549	10.07%			
7. Buildings & Improvements thereon	\$3,973,395,	478	25.46%			
8. In Lieu (§ 27-31-104)	\$323,663,	368	2.07%			
A. Total	\$15,607,485,	355	100.00%	\$299,326,154	1.92%	\$15,906,811,509
B. Real Property Valuation as a Percent	age of Total Asses	sment:			59.73%	

Public Utilities Species	Assessed Value	Perce Assessed	nt of	Assessed Valuation Sub- ject Only to §27-65-13 & School Tax	Percent of Assessed Value	Sum of Valuations Including §27-65-13 & School Tax
1. Electric*	\$1,530,81	3,200	47.10%			
2. Oil and Gas	\$1,207,639	9,900	37.16%			
3. Telephone	\$292,06	0,000	8.99%			
4. Transportation*	\$219,330	5,648	6.75%			
5. Total	\$3,249,854	,748	100.00%			\$3,249,854,748
6. Public Utility Valuation as a Po	ercentage of Total Asse	ssment:			12.44%	

Summary		
	1. Total Assessment (Excluding § 27-39-329 & School Tax)	\$26,128,721,989
	2. Total Assessment Subject to § 27-39-329 & School Tax Only	\$1,113,125,835
	3. Grand Total Assessment (Sum of Valuations Subject to all Taxes)	\$27,241,847,824

^{*} Includes \$0 Assessed Value Subject to In Lieu Tax Only

Assessment of Public Utilities by Class Calendar Year 2013

A33C33111	cite of a dotte	Othleics by	Class	calcindal ical	2013
County	Electric	Oil & Gas	Telephone	Transportation	Total
Adams	\$9,570,505	\$2,613,868	\$3,221,186	\$137,149	\$15,542,708
	\$7,570,505				
Alcorn		\$4,251,082	\$3,476,657	\$3,333,836	\$11,061,575
Amite	\$3,344,024	\$5,161,703	\$1,206,479	-	\$9,712,206
Attala	\$35,591,791	\$35,172,809	\$1,811,209	-	\$72,575,809
Benton	- · · · · ·	\$2,709,836	\$868,225	\$964,468	\$4,542,529
Bolivar	¢15 425 402			φ/ο i, i.σο	
	\$15,635,493	\$10,583,463	\$2,533,475	-	\$28,752,431
Calhoun	\$9,123	\$2,583,471	\$30	-	\$2,592,624
Carroll	\$862,813	\$1,397,114	\$1,099,158	\$324,377	\$3,683,462
Chickasaw	-	\$1,172,563	\$1,173,512	\$494,323	\$2,840,398
	¢4 904 049				
Choctaw	\$1,801,018	\$3,135,325	\$919,869	\$677,820	\$6,534,032
Claiborne	\$5,925,160	\$12,759,930	\$1,346,327	-	\$20,031,417
Clarke	\$5,375,955	\$69,036,025	\$1,687,603	\$2,500,808	\$78,600,391
Clay	\$852	\$5,876,832	\$1,682,978	\$940,300	\$8,500,962
				\$740,300	
Coahoma	\$3,229,270	\$24,846,218	\$2,384,696	-	\$30,460,184
Copiah	\$4,658,277	\$43,143,732	\$2,631,027	\$5,331,888	\$55,764,924
Covington	\$2,425,334	\$78,236,589	\$1,621,941	\$3,244,860	\$85,528,724
	\$25,394,466				
Desoto		\$9,836,260	\$2,761,744	\$1,938,957	\$39,931,427
Forrest	\$19,555,580	\$30,069,278	\$9,519,068	\$4,618,613	\$63,762,539
Franklin	\$7,043,036	\$3,258,868	\$1,989,754	\$271,236	\$12,562,894
George	\$2,578,511	\$34,133,766	\$2,718,248	\$3,097,095	\$42,527,620
Greene	\$1,322,368	\$23,082,767	\$270,955	\$1,083,909	\$25,759,999
Grenada	\$8,311,803	\$3,199,946	\$2,281,544	\$235,135	\$14,028,428
Hancock	\$9,349,130	\$20,807,152	\$5,274,087	\$1,984,136	\$37,414,505
Harrison	\$143,000,697	\$8,605,932	\$25,470,967	\$7,272,274	\$184,349,870
Hinds	\$116,865,837	\$72,609,274	\$50,328,379	\$9,300,588	\$249,104,078
Holmes	\$5,819,186	\$18,241,212	\$2,202,517	\$5,602,751	\$31,865,666
Humphreys	\$1,602,085	\$25,155,816	\$945,675	-	\$27,703,576
	\$146,567	\$5,260,344	\$184,797		
Issaquena	\$146,567			-	\$5,591,708
Itawamba	-	\$4,153,990	\$128,596	-	\$4,282,586
Jackson	\$226,258,346	\$40,436,449	\$11,290,203	\$5,374,195	\$283,359,193
Jasper	\$5,740,243	\$60,734,893	\$522,640	\$2,168,271	\$69,166,047
				72,100,271	
Jefferson	\$2,048,226	\$1,799,213	\$642,874	- -	\$4,490,313
Jefferson Davis	\$1,078,254	\$36,069,658	\$74,616	\$10,702	\$37,233,230
Jones	\$13,316,348	\$30,814,285	\$4,751,205	\$4,449,752	\$53,331,590
Kemper	\$85,836,425	\$4,105,192	\$1,264,320	\$941,500	\$92,147,437
•	303,030,423				
Lafayette	-	\$3,741,728	\$3,920,141	\$45,810	\$7,707,679
Lamar	\$6,863,627	\$9,690,383	\$3,107,268	\$2,682,757	\$22,344,035
Lauderdale	\$30,356,010	\$18,505,985	\$9,399,835	\$7,657,388	\$65,919,218
Lawrence	\$1,575,910	\$12,900,213	\$1,324,672	\$672,220	\$16,473,015
Leake	\$1,720,276	\$2,066,590	\$2,026,111	\$900	\$5,813,877
Lee	-	\$4,834,536	\$8,685,965	\$3,808,941	\$17,329,442
Leflore	\$2,744,237	\$5,316,555	\$5,609,882	\$7,543,309	\$21,213,983
Lincoln		\$2,499,907	\$3,380,072	\$5,653,422	
	\$8,013,336				\$19,546,737
Lowndes	-	\$12,949,589	\$7,103,146	\$4,783,390	\$24,836,125
Madison	\$26,050,930	\$9,304,162	\$8,160,726	\$2,365,372	\$45,881,190
Marion	\$2,147,194	\$5,791,920	\$2,389,402	\$335,466	\$10,663,982
	~ _,,				
Marshall	-	\$5,167,289	\$2,169,777	\$3,238,925	\$10,575,991
Monroe	-	\$30,617,326	\$3,489,335	\$5,432,142	\$39,538,803
Montgomery	\$2,148,696	\$373,364	\$1,515,596	\$441,922	\$4,479,578
Neshoba	\$192,892	\$235,589	\$2,399,671	\$1,307,000	\$4,135,152
Newton	\$4,660,120	\$280,580	\$1,794,096	\$1,983,454	\$8,718,250
Noxubee	-	\$8,602,722	\$1,073,131	\$928,812	\$10,604,665
Oktibbeha	-	\$2,688,575	\$4,312,615	\$1,003,653	\$8,004,843
Panola	\$4,381,484	\$14,484,938	\$2,822,847	\$1,445,649	\$23,134,918
Pearl River	\$7,681,906	\$10,953,479	\$5,194,495	\$4,707,989	\$28,537,869
Perry	\$2,385,258	\$27,589,159	\$1,538,019	\$918,280	\$32,430,716
Pike	\$6,801,645	\$9,256,900	\$3,938,678	\$5,331,162	\$25,328,385
	40,001,010				
Pontotoc	-	\$684,203	\$1,943,494	\$206,683	\$2,834,380
Prentiss	-	\$218,390	\$1,892,218	\$639,951	\$2,750,559
Quitman	\$1,646,541	\$20,340,345	\$697,938	\$5,653,120	\$28,337,944
Rankin	\$21,525,105	\$29,742,472	\$12,066,468	\$13,071,397	\$76,405,442
Scott	\$4,999,773	\$397,615	\$2,194,970	\$1,040,469	\$8,632,827
				۶۱, ۵۹ 0, 4 0۶	
Sharkey	\$1,727,908	\$6,697,591	\$532,735	-	\$8,958,234
Simpson	\$3,689,004	\$53,208,938	\$2,486,514	\$3,214,266	\$62,598,722
Smith	\$1,634,226	\$29,894,027	\$733,887	\$141,519	\$32,403,659
Stone	\$3,907,240	\$1,497,315	\$2,412,928	\$599,248	
					\$8,416,731
Sunflower	\$7,055,897	\$7,439,478	\$1,825,567	\$536,948	\$16,857,890
Tallahatchie	\$2,558,702	\$5,632,800	\$1,028,891	\$4,470,090	\$13,690,483
Tate	\$3,924,567	\$4,070,304	\$2,063,835	\$1,259,579	\$11,318,285
	+5,7=1,507				
Tippah	-	\$1,475,869	\$2,049,403	\$47,619	\$3,572,891
Tishomingo	-	\$68,033	\$1,640,712	\$2,043,191	\$3,751,936
Tunica	\$5,594,549	\$3,179,529	\$1,318,031	\$3,406,508	\$13,498,617
Union	- · · · · · · · · · · · · · · · · · · ·	\$2,410,115	\$1,788,418	\$2,582,358	\$6,780,891
	62 242 407			<i>42,302,330</i>	
Walthall	\$3,343,487	\$16,895,591	\$1,391,208	-	\$21,630,286
Warren	\$69,165,835	\$24,497,149	\$5,444,778	\$1,921,484	\$101,029,246
Washington	\$47,909,540	\$34,229,425	\$4,671,424	\$944,045	\$87,754,434
Wayne	\$2,637,777	\$6,475,190	\$1,529,140	\$23,649	\$10,665,756
Webster	\$131,093	\$625,664	\$932,518	\$275,588	\$1,964,863
Wilkinson	\$1,582,284	\$1,418,100	\$907,687	-	\$3,908,071
Winston	-	\$9,526,563	\$1,418,551	\$864,902	\$11,810,016
	\$2 OOF 492				
Yalobusha	\$2,005,482	\$2,394,342	\$981,458	\$164,368	\$5,545,650
Yazoo	\$3,358,946	\$11,714,508	\$2,465,186	\$6,955,282	\$24,493,922
Subject to In Lieu Tax *	\$471,000,000			\$40,687,478	\$511,687,478
Jab Jeec to III Lieu Tax *	J 17 1,000,000			¥ 10,007, T70	7311,007,470
	A4 maa a4	4 007 100 555	6000 645 555	An	60.040.55
Total	\$1,530,818,200 \$	1,207,639,900	\$292,060,000	\$219,336,648	\$3,249,854,748
*	il Can Assass				
* Grand Gulf and Private Ra	n cui Assessinents				

^{*} Grand Gulf and Private Rail Car Assessments

Assessment of Personal Property by Category Calendar Year 2013 Mobile Furniture & Machinery & Leased

		Mobile	Furniture &	Machinery &	Leased			
County	Automobiles	Homes	Fixtures	Equipment	Equipment	Inventories	Banks	In Lieu
Adams	\$35,830,717 \$33,232,256	\$1,445,567 \$674,167	\$8,639,042 \$6,586,564	\$7,056,168 \$10,459,135	\$5,209,589 \$1,185,076	\$9,060,285 \$14,938,074	\$0 \$0	\$0 \$0
Alcorn Amite	\$18,815,127	\$1,752,066	\$1,376,357	\$2,061,525	\$1,185,076	\$14,938,074	\$0 \$0	\$0 \$0
Attala	\$22,194,213	\$864,000	\$3,902,443	\$2,775,586	\$394,606	\$4,311,122	\$0 \$0	\$0
Benton	\$6,975,084	\$357,880	\$767,939	\$258,612	\$53,126	\$617,536	\$0	\$0
Bolivar	\$36,906,851	\$447,953	\$8,821,804	\$4,548,392	\$1,348,029	\$8,802,821	\$191,424	\$0
Calhoun	\$14,826,440	\$583,951	\$1,608,092	\$3,687,698	\$310,164	\$3,530,733	\$0	\$0
Carroll	\$16,994,981	\$546,291	\$968,276	\$746,888	\$192,735	\$531,239	\$70,597	\$0
Chickasaw	\$15,736,778	\$1,111,985	\$1,584,592	\$2,346,798	\$1,066,402	\$7,897,594	\$0	\$0
Choctaw	\$9,720,754	\$677,102	\$366,270	\$71,917,871	\$729,888	\$4,052,457	\$0	\$0 \$0
Clarko	\$8,756,688	\$1,149,616	\$694,724	\$1,221,114	\$416,784	\$12,054,992	\$1,260	\$0 \$0
Clarke Clay	\$21,762,793 \$20,974,697	\$1,972,274 \$1,180,888	\$491,672 \$3,788,773	\$4,817,661 \$2,901,245	\$411,367 \$450,323	\$1,758,321 \$4,978,790	\$0 \$0	\$0 \$0
Coahoma	\$25,448,245	\$571,771	\$10,779,902	\$1,677,767	\$2,886,916	\$9,336,619	\$0 \$0	\$0 \$0
Copiah	\$30,172,343	\$2,888,701	\$5,690,677	\$7,160,930	\$417,278	\$4,815,934	\$0	\$0
Covington	\$24,644,770	\$1,944,954	\$5,435,435	\$15,715,427	\$1,387,035	\$15,255,313	\$0	\$0
Desoto	\$221,919,383	\$1,027,512	\$61,650,093	\$86,318,892	\$0	\$49,640,197	\$4	\$6,407,186
Forrest	\$67,833,417	\$2,816,954	\$28,965,117	\$13,507,637	\$5,666,381	\$43,939,721	\$14,041	\$0
Franklin	\$10,341,831	\$910,070	\$1,999,668	\$2,358,049	\$291,540	\$432,389	\$0	\$0
George	\$28,180,972	\$1,686,789	\$2,710,459	\$344,801	\$517,389	\$3,231,241	\$0	\$0
Greene	\$14,301,272	\$1,169,315	\$1,472,940	\$5,256,630	\$218,580	\$781,080	\$0	\$0
Grenada	\$25,384,265	\$573,344	\$3,892,067	\$12,095,999	\$2,461,367	\$5,495,692	\$0 \$0	\$0 \$0
Hancock	\$56,880,232	\$1,740,219	\$17,636,941	\$29,138,383	\$670,183	\$5,587,726	\$0 \$0	\$0 \$0
Harrison Hinds	\$211,763,221 \$228,716,340	\$6,732,405 \$3,149,106	\$110,478,603 \$73,227,011	\$51,794,299 \$51,436,675	\$17,008,385 \$22,181,366	\$53,233,072 \$71,445,938	\$0 \$0	\$0 \$0
Holmes	\$15,633,836	\$1,743,057	\$2,780,429	\$495,841	\$1,531,689	\$2,788,458	\$636	\$0 \$0
Humphreys	\$8,540,111	\$288,852	\$1,455,983	\$752,914	\$178,143	\$1,060,161	\$0	\$0
Issaquena	\$2,234,911	\$168,188	\$27,095	\$824,763	\$92,840	\$4,488	\$0	\$0
Itawamba	\$24,769,827	\$727,188	\$1,662,645	\$6,165,635	\$159,212	\$3,469,180	\$0	\$0
Jackson	\$123,252,171	\$2,880,000	\$13,799,482	\$148,025,323	\$9,569,859	\$55,086,570	\$0	\$154,328
Jasper	\$20,800,534	\$2,197,446	\$2,605,024	\$18,609,964	\$7,858,584	\$2,619,535	\$0	\$0
Jefferson	\$4,493,971	\$849,035	\$400,810	\$699,000	\$154,540	\$293,500	\$561,170	\$0
Jefferson Davis	\$14,390,000	\$1,056,977	\$1,849,567	\$488,575	\$205,496	\$631,641	\$0	\$462
Jones	\$84,594,445	\$6,449,030	\$13,670,240	\$22,332,280	\$3,139,120	\$30,642,370	\$10,460	\$0 \$0
Kemper Lafayette	\$5,562,489 \$57,724,596	\$87,690 \$1,537,827	\$668,538 \$8,781,317	\$2,316,395 \$10,240,744	\$961,631 \$4,443,477	\$1,362,851 \$10,614,074	\$0 \$0	\$0 \$0
Lanayette	\$81,744,667	\$3,029,437	\$22,248,406	\$739,095	\$3,003,963	\$16,824,386	\$0 \$0	\$0 \$0
Lauderdale	\$79,526,976	\$3,543,183	\$29,787,577	\$3,127,669	\$3,718,447	\$28,902,228	\$0	\$0 \$0
Lawrence	\$17,814,769	\$908,866	\$1,004,618	\$35,494,143	\$1,327,099	\$3,074,608	\$0	\$0
Leake	\$23,541,478	\$1,252,378	\$2,533,037	\$3,927,291	\$2,447,345	\$2,550,719	\$0	\$0
Lee	\$97,004,302	\$2,568,249	\$23,435,979	\$38,549,863	\$10,014,755	\$50,718,447	\$81,848	\$6,336,596
Leflore	\$30,198,456	\$537,737	\$7,531,959	\$7,905,756	\$1,390,325	\$14,555,991	\$0	\$0
Lincoln	\$51,052,683	\$2,965,003	\$22,990,457	\$2,564,910	\$1,801,981	\$5,572,387	\$0	\$0
Lowndes	\$74,640,022	\$2,324,839	\$17,441,168	\$204,007,512	\$3,112,113	\$46,783,880	\$0	\$251,073,557
Madison	\$193,064,887	\$1,569,575	\$47,190,460	\$15,016,690	\$3,727,740	\$40,817,170	\$0	\$70,031,410
Marion	\$29,976,236	\$2,413,470	\$5,022,783	\$2,607,392	\$1,313,442	\$6,005,894	\$0 \$13.375	\$0 \$0
Marshall Monroe	\$30,348,631 \$38,189,476	\$1,953,954 \$2,209,531	\$4,455,834 \$4,279,373	\$8,110,935 \$26,953,484	\$535,183 \$3,375,025	\$4,464,830 \$27,778,656	\$13,275 \$0	\$0 \$10,301,002
Montgomery	\$11,652,215	\$304,495	\$1,001,195	\$694,196	\$3,375,025	\$1,541,282	\$0 \$0	\$10,301,002
Neshoba	\$29,816,000	\$1,633,950	\$4,937,746	\$4,405,373	\$1,139,564	\$6,536,091	\$0	\$0
Newton	\$19,998,630	\$1,319,223	\$1,894,696	\$4,735,107	\$596,959	\$3,753,980	\$0	\$923,848
Noxubee	\$8,868,165	\$898,933	\$646,171	\$2,902,371	\$296,703	\$2,158,704	\$0	\$0
Oktibbeha	\$43,817,905	\$2,030,793	\$8,294,477	\$6,554,286	\$4,279,813	\$10,964,468	\$0	\$0
Panola	\$34,893,257	\$1,152,093	\$6,083,805	\$14,210,909	\$2,006,622	\$9,923,176	\$0	\$0
Pearl River	\$75,515,103	\$4,032,050	\$7,152,636	\$4,308,425	\$1,151,383	\$8,749,656	\$0	\$0
Perry	\$14,811,683	\$1,489,726	\$1,714,320	\$14,922,110	\$360,090	\$1,417,450	\$0	\$0
Pike	\$45,695,181	\$3,368,825	\$10,500,551	\$12,164,219	\$3,546,630	\$10,482,624	\$6,860	\$197
Pontotoc	\$30,441,378	\$1,689,366	\$2,026,339	\$3,358,917	\$1,570,193	\$10,393,588	\$0 50	\$0 \$0
Prentiss	\$19,053,685	\$1,126,805	\$3,526,448	\$6,039,883	\$1,114,626	\$11,474,348	\$0 \$105,638	\$0 \$0
Quitman Rankin	\$6,045,713 \$239,372,367	\$132,396 \$5,478,791	\$531,973 \$38,683,555	\$712,636 \$33,909,768	\$338,247 \$11,992,681	\$692,497 \$59,956,803	\$105,638 \$0	\$0 \$0
Scott	\$26,843,047	\$2,576,117	\$6,232,870	\$8,503,750	\$2,360,230	\$4,894,020	\$0	\$0
Sharkey	\$5,279,356	\$364,411	\$750,569	\$104,285	\$136,024	\$1,639,306	\$0	\$0
Simpson	\$28,698,675	\$2,311,139	\$5,344,011	\$27,080	\$1,079,768	\$6,727,455	\$0	\$21,648,024
Smith	\$19,892,934	\$1,203,032	\$1,358,160	\$10,132,540	\$310,460	\$4,257,950	\$0	\$5,298,630
Stone	\$18,601,312	\$840,309	\$3,280,406	\$5,839,348	\$900,005	\$3,071,130	\$0	\$0
Sunflower	\$25,244,490	\$299,153	\$2,865,563	\$4,896,128	\$2,088,013	\$6,749,430	\$0	\$0
Tallahatchie	\$12,637,801	\$625,097	\$1,152,417	\$1,068,482	\$689,287	\$1,412,412	\$140,152	\$0
Tate	\$26,800,643	\$460,003	\$2,430,175	\$4,923,953	\$466,193	\$4,360,160	\$0 \$0	\$0 \$10
Tippah	\$19,785,595	\$817,095	\$4,449,503 \$1,776,721	\$3,895,762	\$550,800	\$4,512,458	\$0 \$230,315	\$19 \$0
Tishomingo Tunica	\$21,193,443 \$13,441,838	\$498,329 \$602,012	\$1,776,721 \$58,906,149	\$5,653,103 \$3,077,696	\$1,029,260 \$1,234,669	\$8,804,721 \$11,696,777	\$230,315 \$176,443	\$0 \$15,225,078
Union	\$13,441,636	\$1,665,696	\$4,773,840	\$3,555,438	\$1,737,936	\$9,084,189	\$176,443	\$15,225,078
Walthall	\$17,267,440	\$1,304,163	\$2,106,173	\$3,555,438	\$54,833	\$1,634,681	\$0 \$0	\$38,733,799
Warren	\$59,974,975	\$1,967,723	\$33,986,815	\$47,157,862	\$4,876,354	\$23,004,166	\$0 \$0	\$11,850,682
Washington	\$45,525,198	\$1,054,485	\$6,182,586	\$14,773,089	\$2,781,550	\$20,816,293	\$0	\$0
Wayne	\$31,485,708	\$2,660,265	\$1,688,556	\$9,161,568	\$743,326	\$5,099,656	\$9,044	\$0
Webster	\$12,402,310	\$497,740	\$1,329,549	\$642,777	\$337,716	\$1,009,033	\$0	\$0
Wilkinson	\$10,411,815	\$1,883,051	\$1,352,430	\$1,041,093	\$448,591	\$1,045,076	\$0	\$0
Winston	\$22,342,324	\$998,364	\$2,210,571	\$4,057,322	\$639,119	\$7,566,842	\$0	\$0
Yalobusha	\$11,758,780	\$287,348	\$651,973	\$4,166,866	\$58,099	\$3,031,052	\$0	\$0 \$0
Yazoo	\$25,660,630	\$1,173,616	\$7,599,081	\$11,667,158	\$2,532,062	\$5,425,919	\$1,048	\$0
Total	\$3,379,050,998	\$129,982,986	\$836,580,272	\$1,205,289,054	\$183,556,930	\$967,143,975	\$1,614,215	\$458,006,818

Assessment of Personal Property by Category Calendar Year 2013

	§27-39-329 &	Total Assessed		Number			
Miscellaneous	School Tax	Value	Total True Value	of Parcels	Mobile Home	Parcel	County
\$1,018,100 \$128,883	\$3,067,889 \$23,504,905	\$71,327,357 \$90,709,060	\$356,079,985 \$493,952,634	\$1,391 \$1,060	\$8,639,042 \$33,297,732	\$6,211 \$31,413	Adams Alcorn
\$120,003	\$1,118,786	\$26,265,046	\$112,383,152	\$1,000	\$4,579,067	\$13,273	Amite
\$55,488	\$755,204	\$35,252,662	\$161,037,034	\$655	\$11,439,245	\$17,464	Attala
\$0 \$28,558,997	\$593,822 \$13,035,398	\$9,623,999 \$102,661,669	\$40,909,446 \$466,191,408	\$200	\$1,697,213	\$8,486 \$34,075	Benton Bolivar
\$28,558,997 \$173,841	\$15,055,398	\$24,879,540	\$116,441,936	\$1,534 \$577	\$52,271,467 \$9,310,528	\$16,136	Calhoun
\$26,592	\$409,015	\$20,486,614	\$79,925,648	\$285	\$2,536,327	\$8,899	Carroll
\$0	\$2,603,638	\$32,347,787	\$163,195,926	\$907	\$12,895,386	\$14,218	Chickasaw
\$128,963 \$0	\$0 \$0	\$87,593,305 \$24,295,178	\$551,551,180 \$132,778,787	\$286 \$394	\$77,195,449 \$14,388,874	\$269,914 \$36,520	Choctaw Claiborne
\$45,614	\$9,453,979	\$40,713,681	\$198,881,780	\$733	\$7,524,635	\$10,266	Clarke
\$114,285	\$673,059	\$35,062,060	\$163,827,874	\$635	\$12,233,416	\$19,265	Clay
\$389,632	\$1,941,607	\$53,032,459	\$268,721,902	\$982	\$25,070,836	\$25,530	Coahoma
\$0 \$25	\$5,704,150 \$605,093	\$56,850,013 \$64,988,052	\$280,585,504 \$351,104,447	\$881 \$735	\$18,084,819 \$37,793,235	\$20,528 \$51,419	Copiah Covington
\$13,136,593	\$31,107,911	\$471,207,771	\$2,401,625,614	\$4,584	\$217,152,965	\$47,372	Desoto
\$30,954	\$51,046,742	\$213,820,964	\$1,199,361,703	\$2,443	\$92,123,851	\$37,709	Forrest
\$3,024	\$75,416	\$16,411,987 \$24,471,451	\$74,940,041	\$288 \$624	\$5,084,670	\$17,655	Franklin
\$0 \$0	\$0 \$12,716,370	\$36,671,651 \$35,916,187	\$150,040,895 \$191,768,281	\$300	\$6,803,890 \$7,729,230	\$10,904 \$25,764	George Greene
\$12,552,297	\$24,916,187	\$87,371,218	\$456,019,399	\$1,009	\$36,497,422	\$36,172	Grenada
\$833,322	\$24,810,345	\$137,297,351	\$725,708,510	\$984	\$53,866,555	\$54,742	Hancock
\$0 \$5,789,729	\$11,405,741 \$1,662,929	\$462,415,726 \$457,609,094	\$2,376,894,103 \$2,289,250,590	\$6,320 \$7,628	\$232,514,359 \$224,080,719	\$36,790 \$29,376	Harrison Hinds
\$219,249	\$456,500	\$25,649,695	\$118,881,963	\$540	\$7,816,302	\$14,475	Holmes
\$0	\$615,753	\$12,891,917	\$57,479,098	\$256	\$3,447,201	\$13,466	Humphreys
\$0	\$0	\$3,352,285	\$14,898,831	\$89	\$949,186	\$10,665	Issaquena
\$1,248,565 \$549,344	\$11,781,540 \$242,307,811	\$49,983,792 \$595,624,888	\$246,497,060 \$3,559,992,019	\$626 \$3,597	\$12,705,237 \$227,184,906	\$20,296 \$63,160	Itawamba Jackson
\$0	\$3,029,705	\$57,720,792	\$315,470,030	\$590	\$31,693,107	\$53,717	Jasper
\$4,510,360	\$0	\$11,962,386	\$49,733,372	\$265	\$6,619,380	\$24,979	Jefferson
\$66,686	\$54,792	\$18,744,196	\$76,994,655	\$399	\$3,242,427	\$8,126	Jefferson Davis
\$705,730 \$0	\$22,808,890 \$0	\$184,352,565 \$10,959,594	\$947,022,540 \$54,522,250	\$2,421 \$298	\$70,500,200 \$5,309,415	\$29,120 \$17,817	Jones Kemper
\$0	\$11,898,349	\$105,240,384	\$509,187,120	\$1,474	\$34,079,612	\$23,120	Lafayette
\$24,920,560	\$191,446	\$152,701,960	\$662,460,948	\$2,189	\$67,736,410	\$30,944	Lamar
\$0 \$428	\$6,932,350 \$82,305	\$155,538,430 \$59,706,836	\$771,832,947 \$338,662,892	\$3,753 \$488	\$65,535,921 \$40,900,896	\$17,462 \$83,813	Lauderdale Lawrence
\$428 \$0	\$16,324	\$36,268,572	\$163,318,795	\$638	\$11,458,392	\$17,960	Leake
\$0	\$41,849,315	\$270,559,354	\$1,480,380,788	\$3,926	\$129,137,488	\$32,893	Lee
\$304,780	\$8,130,689	\$70,555,693	\$369,709,566	\$1,215	\$31,688,811	\$26,081	Leflore
\$0 \$4,483,102	\$18,288,882 \$24,178,577	\$105,236,303 \$628,044,770	\$531,399,752 \$3,938,165,060	\$1,216 \$2,151	\$32,929,735 \$526,901,332	\$27,080 \$244,956	Lincoln Lowndes
\$4,483,102	\$17,742,130	\$389,191,422	\$1,951,036,840	\$4,227	\$176,814,830	\$41,830	Madison
\$2,095	\$48,445	\$47,389,757	\$215,996,962	\$865	\$14,951,606	\$17,285	Marion
\$1,767	\$8,373,649	\$58,258,058	\$287,224,941	\$920	\$17,581,824	\$19,111	Marshall
\$0 \$46,494	\$22,662,493 \$0	\$135,749,040 \$15,576,970	\$777,694,912 \$65,003,712	\$1,728 \$412	\$72,687,540 \$3,620,260	\$42,065 \$8,787	Monroe Montgomery
\$5,992	\$345,319	\$48,820,035	\$226,080,202	\$859	\$17,024,766	\$19,819	Neshoba
\$96,519	\$0	\$33,318,962	\$155,401,918	\$639	\$12,001,109	\$18,781	Newton
\$4,139 \$0	\$1,527,308 \$482,057	\$17,302,494 \$76,423,799	\$85,789,350 \$363,431,896	\$557 \$1,647	\$6,008,088 \$30,093,044	\$10,787 \$18,271	Noxubee Oktibbeha
\$191,889	\$12,652,037	\$81,113,788	\$424,441,917	\$1,047	\$30,093,044	\$30,099	Panola
\$56,512	\$37,751	\$101,003,516	\$421,639,481	\$1,252	\$21,418,612	\$17,108	Pearl River
\$62,140	\$0	\$34,777,519	\$182,475,495	\$381	\$18,476,110	\$48,494	Perry
\$0 \$3,750	\$326,856 \$6,322,298	\$86,091,943 \$55,805,829	\$421,628,749 \$270,567,479	\$1,657 \$798	\$36,701,081 \$17,352,787	\$22,149 \$21,745	Pike Pontotoc
\$3,750 \$2,607,142	\$3,693,214	\$48,636,151	\$270,367,479	\$796 \$938	\$17,352,767 \$24,762,447	\$26,399	Prentiss
\$52,302	\$136,169	\$8,747,571	\$38,163,445	\$287	\$2,433,293	\$8,478	Quitman
\$0 \$0	\$25,700,862	\$415,094,827	\$1,974,618,143	\$5,060 \$4,004	\$144,542,807	\$28,566	Rankin
\$0 \$363,874	\$16,206,700 \$0	\$67,616,734 \$8,637,825	\$361,295,768 \$39,987,615	\$1,001 \$257	\$21,990,870 \$2,994,058	\$21,969 \$11,650	Scott Sharkey
\$11,677	\$1,924,501	\$67,772,330	\$356,153,136	\$749	\$34,838,015	\$46,513	Simpson
\$0	\$275,150	\$42,728,856	\$218,547,037	\$429	\$21,357,740	\$49,785	Smith
\$2,705 \$635,348	\$2,377,913 \$6,228,943	\$34,913,128 \$49,007,068	\$170,749,748 \$242,561,811	\$580 \$989	\$13,093,594 \$17,234,482	\$22,575 \$17,426	Stone Sunflower
\$129,331	\$0,228,943	\$17,854,979	\$76,906,997	\$461	\$4,592,081	\$9,961	Tallahatchie
\$137,364	\$1,364,746	\$40,943,237	\$183,614,622	\$573	\$12,317,845	\$21,497	Tate
\$103,635	\$9,509,436	\$43,624,303	\$223,876,479	\$1,033	\$13,512,177	\$13,081	Tippah
\$0 \$199,670	\$8,739,263 \$0	\$47,925,155 \$104,560,332	\$248,856,149 \$652,261,046	\$586 \$509	\$17,494,120 \$90,516,482	\$29,853 \$177,832	Tishomingo Tunica
\$199,670	\$7,810,041	\$104,360,332	\$571,448,044	\$924	\$77,907,202	\$84,315	Union
\$0	\$0	\$22,832,488	\$94,824,070	\$409	\$4,260,885	\$10,418	Walthall
\$1,790,918	\$0 \$14,405,380	\$184,609,495	\$1,030,813,289	\$1,501 \$2,217	\$122,666,797	\$81,723	Washington
\$3,444,232 \$53,575	\$14,405,280 \$7,006,600	\$108,982,713 \$57,908,298	\$574,800,595 \$281,102,711	\$2,217 \$1,048	\$47,997,750 \$16,755,725	\$21,650 \$15,988	Washington Wayne
\$21,861	\$1,793,840	\$18,034,826	\$78,889,276	\$344	\$3,340,936	\$9,712	Webster
\$13	\$0	\$16,182,069	\$73,174,268	\$2,533	\$3,887,203	\$1,535	Wilkinson
\$104,178 \$1,013	\$2,456,160 \$10,737,890	\$40,374,880	\$194,691,219 \$165,421,765	\$586 \$410	\$14,578,032	\$24,877 \$18.876	Winston
\$1,013 \$0	\$10,737,890 \$8,922,595	\$30,693,021 \$62,982,109	\$165,421,765 \$334,345,293	\$419 \$774	\$7,909,003 \$27,225,268	\$18,876 \$35,175	Yalobusha Yazoo
\$110,156,638	\$813,799,681	\$8,085,181,567	\$42,297,343,153		\$3,740,003,760	\$36,262	Total

Assessment on Real Property by Category Calendar Year 2013

	Assessmei	nt on Real	Property L	by Category	Calendar	rear 2013	
			C 111	Building &		5 .	
County	Class 1 Land	Class 1	Cultivatable	Improvements	Uncultivatable	Urban Real	Urban
County	Class 1 Land \$8,778,199	Improvement \$52,691,353	Land \$7,139,732	on County Lands \$30,356,815	Lands**	Estate \$11,676,876	Improvements \$43,364,964
Adams Alcorn	\$4,829,271	\$59,421,846	\$3,027,813	\$11,325,378	\$4,575,216 \$3,093,836	\$7,802,563	\$28,663,027
Amite	\$2,350,405	\$23,224,118	\$4,496,817	\$13,122,551	\$9,519,179	\$814,980	\$4,960,443
Attala	\$4,526,258	\$32,575,523	\$3,609,427	\$8,352,832	\$8,340,621	\$4,460,106	\$15,273,448
Benton	\$975,545	\$10,366,064	\$2,909,793	\$4,347,559	\$2,928,061	\$835,917	\$2,641,393
Bolivar	\$10,025,718	\$50,731,907	\$45,454,528	\$21,122,378	\$2,267,187	\$17,130,437	\$42,048,400
Calhoun	\$2,060,902	\$22,845,768	\$2,751,069	\$8,658,024	\$6,481,470	\$1,998,145	\$10,938,040
Carroll	\$2,737,954	\$20,495,346	\$8,776,302	\$8,627,961	\$6,601,706	\$384,066	\$2,113,450
Chickasaw	\$2,455,012	\$23,493,328	\$4,936,341	\$6,567,960	\$3,247,464	\$2,448,902	\$13,558,541
Choctaw	\$1,769,609	\$13,240,162	\$2,011,829	\$5,570,538	\$4,970,572	\$868,566	\$3,115,607
Claiborne	\$1,203,901	\$8,515,223	\$2,981,978	\$5,620,309	\$6,538,932	\$532,217	\$2,457,180
Clarke	\$3,529,605	\$26,631,814	\$3,416,681	\$8,659,699	\$8,250,941	\$2,471,647	\$8,218,366
Clay	\$6,284,598	\$33,486,736	\$5,448,650	\$9,446,746	\$2,996,221	\$9,776,734	\$27,388,662
Coahoma	\$4,573,948	\$27,256,748	\$31,142,192	\$15,700,501	\$2,075,513	\$8,166,250	\$32,352,456
Copiah	\$5,461,853	\$39,831,386	\$4,323,237	\$15,287,707	\$9,493,892	\$3,837,741	\$16,803,267
Covington	\$3,177,865	\$31,997,829	\$3,370,687	\$13,324,788	\$4,789,289	\$1,484,547	\$11,186,359
Desoto	\$127,894,945	\$489,745,051	\$23,322,611	\$12,873,115	\$1,171,883	\$123,267,015	\$252,036,899
Forrest	\$26,084,161	\$115,771,029	\$7,516,956	\$21,887,966	\$4,939,857	\$47,060,777	\$124,755,211
Franklin	\$1,243,674	\$11,679,486	\$1,882,472	\$5,562,128	\$5,565,088	\$605,950	\$3,027,183
George Greene	\$5,046,444 \$1,961,532	\$41,450,011 \$18,283,727	\$4,514,521 \$1,691,497	\$15,562,071 \$8,504,337	\$5,280,556 \$9,485,002	\$1,938,376 \$491,396	\$7,806,660 \$2,843,446
Greene	\$7,792,654	\$42,670,006	\$5,619,788	\$9,967,512	\$2,677,136	\$8,930,626	\$35,582,713
Hancock	\$28,967,172	\$113,999,641	\$13,922,601	\$38,665,434	\$16,085,469	\$63,249,070	\$79,375,945
Harrison	\$113,289,955	\$371,924,978	\$42,563,466	\$58,492,757	\$2,583,425	\$235,067,938	\$534,254,280
Hinds	\$125,424,117	\$366,133,074	\$17,162,257	\$27,042,068	\$11,492,934	\$187,360,703	\$448,476,211
Holmes	\$1,780,537	\$14,190,743	\$16,802,150	\$8,690,611	\$6,641,444	\$1,844,980	\$8,712,102
Humphreys	\$1,285,497	\$9,717,291	\$12,966,778	\$8,299,579	\$480,479	\$1,066,005	\$4,349,072
Issaquena	\$162,438	\$1,328,796	\$7,899,140	\$3,497,321	\$2,527,455	\$95,365	\$335,194
Itawamba	\$3,804,179	\$33,210,378	\$4,489,398	\$8,567,521	\$4,444,522	\$2,164,593	\$14,485,489
Jackson	\$69,376,526	\$275,673,440	\$31,069,774	\$90,834,986	\$38,810,966	\$84,165,658	\$183,804,496
Jasper	\$2,786,746	\$29,551,255	\$4,109,131	\$15,673,358	\$7,940,705	\$1,783,824	\$9,562,245
Jefferson	\$821,225	\$7,619,177	\$2,865,643	\$5,645,528	\$7,226,527	\$431,909	\$2,378,152
Jefferson Davis	\$1,687,991	\$17,837,658	\$2,670,633	\$8,106,892	\$6,309,071	\$998,785	\$3,965,268
Jones	\$13,832,957	\$115,577,291	\$8,364,388	\$39,444,372	\$7,597,829	\$16,699,421	\$65,704,724
Kemper	\$750,048	\$11,786,659	\$2,111,080	\$5,894,643	\$8,060,847	\$320,186	\$2,299,295
Lafayette	\$33,421,666	\$113,763,062	\$16,897,594	\$42,902,250	\$8,582,311	\$65,715,984	\$129,097,998
Lamar	\$25,434,643	\$156,668,559	\$17,525,904	\$48,605,068	\$5,437,942	\$21,086,372	\$71,982,057
Lauderdale	\$28,998,434	\$149,530,948	\$14,109,510	\$29,520,364	\$6,035,635	\$35,540,216	\$113,517,105
Lawrence	\$1,846,007	\$23,418,799	\$3,093,595	\$14,965,927	\$5,389,566	\$946,337	\$4,822,569
Leake	\$4,214,147	\$30,504,135	\$4,287,357	\$15,654,274	\$6,185,167	\$4,356,430	\$12,200,262
Lee	\$50,034,731 \$7,832,705	\$189,131,246	\$11,155,717	\$39,434,692	\$4,552,910	\$74,012,931	\$168,335,435
Leflore Lincoln	\$7,832,795 \$9,277,049	\$38,479,729 \$59,764,154	\$32,754,884 \$5,376,831	\$21,051,680 \$16,450,223	\$2,424,617 \$6,447,185	\$11,208,602 \$13,292,555	\$38,811,611 \$34,771,735
Lowndes	\$20,646,778	\$114,766,437	\$14,706,240	\$63,174,429	\$2,906,163	\$25,766,404	\$66,299,214
Madison	\$101,326,984	\$372,855,027	\$47,783,578	\$54,914,635	\$7,170,134	\$106,338,139	\$250,581,941
Marion	\$4,670,556	\$43,225,999	\$4,533,269	\$14,565,618	\$6,382,809	\$6,823,359	\$19,191,829
Marshall	\$11,784,204	\$64,874,315	\$18,752,412	\$22,733,237	\$4,123,506	\$6,188,304	\$26,514,463
Monroe	\$10,140,765	\$62,862,114	\$7,175,245	\$13,661,096	\$6,720,436	\$7,392,246	\$29,830,329
Montgomery	\$1,706,039	\$16,901,014	\$5,052,910	\$4,091,358	\$3,482,141	\$2,388,534	\$8,820,687
Neshoba	\$5,794,305	\$48,095,216	\$3,545,108	\$15,973,474	\$5,249,003	\$7,284,997	\$23,966,411
Newton	\$3,407,079	\$33,642,317	\$3,218,253	\$9,188,192	\$5,344,174	\$2,540,992	\$13,223,747
Noxubee	\$1,370,429	\$11,759,093	\$5,287,327	\$7,935,279	\$5,543,444	\$1,335,628	\$4,756,042
Oktibbeha	\$20,828,612	\$81,972,029	\$10,886,914	\$32,950,349	\$3,418,668	\$29,383,231	\$77,949,176
Panola	\$11,234,735	\$52,129,265	\$16,252,044	\$14,562,479	\$4,317,815	\$9,419,479	\$35,186,123
Pearl River	\$18,540,005	\$102,695,862	\$17,755,979	\$38,808,454	\$8,939,852	\$12,658,483	\$37,010,519
Perry	\$2,067,736	\$17,878,906	\$1,897,967	\$5,623,252	\$4,871,509	\$1,258,051	\$3,643,369
Pike	\$14,313,093	\$56,411,573	\$5,349,129	\$25,216,786	\$11,114,550	\$17,555,966	\$44,086,122
Prontics	\$8,974,118	\$46,762,388	\$7,065,576	\$16,436,606	\$3,187,168	\$4,563,999	\$18,905,254
Prentiss Quitman	\$3,631,319 \$1,035,953	\$36,058,845 \$6,931,624	\$3,091,463 \$16,215,141	\$5,096,323 \$3,512,490	\$3,819,923 \$1,058,819	\$4,687,976 \$996,989	\$23,385,258 \$3,476,764
Rankin	\$99,982,708	\$392,605,245	\$42,956,049	\$68,471,465	\$5,958,295	\$136,011,012	\$242,152,843
Scott	\$3,265,509	\$34,128,051	\$3,783,083	\$14,169,418	\$4,230,249	\$5,577,744	\$24,172,480
Sharkey	\$606,502	\$4,722,970	\$12,128,925	\$3,357,142	\$792,343	\$770,962	\$3,950,198
Simpson	\$4,983,201	\$38,101,752	\$4,427,445	\$14,826,832	\$7,017,070	\$6,003,467	\$18,284,416
Smith	\$3,109,789	\$28,255,279	\$2,819,894	\$15,008,855	\$6,177,780	\$1,261,988	\$5,596,180
Stone	\$4,142,994	\$27,844,680	\$3,680,955	\$9,821,374	\$4,357,977	\$4,425,289	\$12,814,456
Sunflower	\$3,249,500	\$26,855,648	\$34,337,633	\$9,646,686	\$1,101,545	\$5,348,961	\$29,760,460
Tallahatchie	\$1,431,955	\$12,755,443	\$28,510,392	\$7,959,542	\$2,923,190	\$1,200,814	\$21,660,479
Tate	\$16,217,691	\$55,173,265	\$10,909,136	\$5,200,712	\$2,060,039	\$5,631,151	\$18,021,443
Tippah	\$3,358,832	\$32,212,064	\$3,214,970	\$10,837,660	\$4,053,561	\$3,227,601	\$12,931,035
Tishomingo	\$5,249,642	\$37,199,858	\$12,711,361	\$24,520,821	\$2,863,072	\$2,632,944	\$13,156,032
Tunica	\$1,747,474	\$9,691,862	\$30,711,192	\$90,181,534	\$1,066,680	\$518,808	\$2,481,027
Union	\$3,634,985	\$47,274,298	\$3,766,034	\$16,082,684	\$3,922,224	\$4,416,320	\$23,976,269
Walthall	\$2,890,606	\$23,630,666	\$3,542,369	\$11,291,982	\$3,949,761	\$1,057,577	\$4,517,037
Warren	\$17,279,147	\$101,644,035	\$14,882,025	\$42,269,730	\$6,867,773	\$33,173,642	\$98,114,286
Washington	\$8,838,545	\$66,959,764	\$27,892,049	\$18,883,510	\$1,429,527	\$15,428,102	\$70,797,651
Wayne	\$3,715,723	\$35,428,887	\$3,251,106	\$12,700,535	\$8,343,148	\$5,847,376	\$15,037,365
Webster	\$1,941,923	\$18,565,957	\$2,577,047	\$5,149,277	\$4,473,285	\$1,289,092	\$7,886,784
Wilkinson	\$1,335,641 \$3,639,618	\$9,695,736 \$32,523,674	\$3,659,639	\$8,498,639 \$9,444,781	\$8,466,657 \$5,614,169	\$1,071,947 \$3,775,812	\$3,788,312 \$13,653,655
Winston Yalobusha	\$3,639,618 \$2,724,275	\$32,523,674 \$18,698,213	\$2,838,189 \$3,199,781	\$9,444,781 \$4,972,971	\$5,614,169 \$3,577,535	\$3,775,812 \$1,281,620	\$13,653,655 \$5,134,852
Yazoo	\$2,724,275 \$6,049,724	\$30,330,705	\$3,199,761	\$12,103,583	\$3,577,535 \$7,622,419	\$6,051,845	\$16,304,010
Total	\$1,200,661,607	\$5,580,335,550	\$921,653,549	\$1,571,732,213	\$465,065,041	\$1,570,978,549	\$3,973,395,478
	Ţ., <u>_</u> ,	+=,555,555,550	+,=1,000,0 1 7	+·,5/1,/52,213	+ .05,005,0 -1 1	Ţ.,J.J,,,,,,,,,,,,,,,,,,,,,,,,,,,,,,,,,	+=,,,,,,,,,,,,,,,,,,,,,,,,,,,,,,,,,,,,

Assessment on Real Property by Category Calendar Year 2013

					Total Acreage	
In Lieu	§27-39-329 & School Tax	Total Assessed Value of Realty	True Value	Number of Parcels	Subject to Taxation	County
\$1,507,027	\$522,053	\$160,612,235	\$1,275,646,714	17,737	233,580.77	Adams
\$0	\$4,366,456	\$122,530,190	\$1,031,004,740	21,289	237,302.56	Alcorn
\$0	\$36,852	\$58,525,345	\$475,379,810	15,937	419,477.32	Amite
\$0	\$979,333	\$78,117,548	\$644,457,942	16,606	449,008.21	Attala
\$31,811,481 \$0	\$0 \$1,077,617	\$56,815,813 \$189,858,172	\$416,560,933 \$1,468,214,726	8,517 23,616	200,832.04 514,912.18	Benton Bolivar
\$0 \$0	\$1,077,817	\$55,733,418	\$454,572,845	13,446	351,307.35	Calhoun
\$0	\$225,218	\$49,962,003	\$410,520,074	10,338	395,000.00	Carroll
\$0	\$1,006,026	\$57,713,574	\$471,231,290	13,129	281,046.60	Chickasaw
\$132,260,105 \$0	\$0 \$0	\$163,806,988 \$27,849,740	\$1,142,074,262 \$218,046,595	9,073 8,060	240,855.00 298,516.67	Choctaw Claiborne
\$0 \$0	\$3,055,871	\$64,234,624	\$528,737,635	16,196	415,639.41	Clarke
\$0	\$392,921	\$95,221,268	\$767,373,231	12,833	252,299.00	Clay
\$333,083	\$904,491	\$122,505,182	\$922,803,533	15,946	325,848.33	Coahoma
\$0 \$0	\$383,654	\$95,422,737	\$787,151,960	21,041	463,852.29	Copiah
\$6,184,348	\$2,257,508 \$95,870,617	\$71,588,872 \$1,132,366,484	\$594,511,458 \$9,607,882,756	15,965 70,307	254,464.43 258,400.64	Covington Desoto
\$0	\$12,175,151	\$360,191,108	\$2,874,124,686	40,429	205,164.16	Forrest
\$0	\$0	\$29,565,981	\$240,162,450	9,182	262,587.00	Franklin
\$0	\$0	\$81,598,639	\$698,945,620	17,657	263,253.34	George
\$0 \$0	\$861,808 \$1,690,000	\$44,122,745 \$114,930,435	\$361,610,533 \$934,404,938	12,371 15,627	407,535.24 205,989.28	Greene Grenada
\$0 \$0	\$11,365,926	\$365,631,258	\$2,914,077,679	51,812	233,415.00	Hancock
\$0	\$10,077,899	\$1,368,254,698	\$10,739,081,097	104,241	217,158.00	Harrison
\$0	\$1,184,615	\$1,184,275,979	\$9,533,588,619	114,998	526,606.00	Hinds
\$0 \$0	\$424,550	\$59,087,117	\$447,142,779	15,323	448,620.22	Holmes
\$0 \$0	\$134,454 \$0	\$38,299,155 \$15,845,709	\$291,993,577 \$110,604,430	8,812 2,885	260,822.83 242,870.44	Humphreys Issaquena
\$0	\$4,423,466	\$75,589,546	\$627,283,535	16,190	309,547.91	Itawamba
\$134,165	\$4,442,339	\$778,312,350	\$6,338,885,555	79,302	309,616.00	Jackson
\$0 \$0	\$348,891	\$71,756,155	\$586,127,105	18,660	401,324.00	Jasper
\$0 \$0	\$0 \$0	\$26,988,161 \$41,576,298	\$208,037,830 \$342,232,110	8,046 13,778	319,019.00 253,997.85	Jefferson Jefferson Davis
\$0 \$0	\$12,262,071	\$279,483,053	\$2,294,511,200	39,109	378,018.96	Jones
\$0	\$169,249	\$31,392,007	\$251,063,429	11,759	467,102.17	Kemper
\$0	\$1,869,767	\$412,250,632	\$3,238,919,220	27,224	309,177.55	Lafayette
\$0 \$0	\$171,160 \$12,088,016	\$346,911,705 \$389,340,228	\$2,919,706,010 \$3,190,699,461	31,665 45,406	289,661.89 394,477.66	Lamar Lauderdale
\$0 \$0	\$350,631	\$54,833,431	\$449,764,965	12,478	271,728.24	Lawrence
\$0	\$10,020	\$77,411,792	\$631,773,083	15,937	352,791.72	Leake
\$5,342,522	\$4,455,457	\$546,455,641	\$4,440,217,617	41,066	249,139.57	Lee
\$0 \$0	\$3,942,290	\$156,506,208	\$1,197,740,762	16,827	360,248.00 352,377.97	Leflore
\$34,004,047	\$1,775,836 \$14,382,783	\$147,155,568 \$356,652,495	\$1,197,559,719 \$2,829,060,685	24,744 30,452	279,988.00	Lincoln Lowndes
\$48,573,417	\$15,770,697	\$1,005,314,552	\$8,282,653,646	50,191	409,043.89	Madison
\$0	\$135,638	\$99,529,077	\$823,182,350	19,542	325,566.27	Marion
\$0 \$705_405	\$13,160,290	\$168,130,731	\$1,376,399,930	24,665	392,800.00	Marshall
\$795,495 \$0	\$1,424,260 \$20,301	\$140,001,986 \$42,462,984	\$1,176,654,055 \$345,105,048	27,549 10,390	433,935.98 251,258.90	Monroe Montgomery
\$0	\$1,299,356	\$111,207,870	\$920,977,961	18,808	319,315.06	Neshoba
\$2,837,547	\$0	\$73,402,301	\$612,814,446	16,786	345,613.96	Newton
\$0	\$942,786	\$38,930,028	\$303,276,500	9,811	420,089.00	Noxubee
\$0 \$0	\$650,989 \$4,250,135	\$258,039,968 \$147,352,075	\$2,062,908,260 \$1,193,545,629	22,048 23,633	240,127.16 398,220.18	Oktibbeha Panola
\$0 \$0	\$155,488	\$236,564,642	\$1,981,132,108	43,417	469,505.14	Pearl River
\$0	\$0	\$37,240,790	\$314,736,700	10,671	233,450.00	Perry
\$0	\$493,782	\$174,541,001	\$1,399,327,531	26,218	241,840.77	Pike
\$0 \$0	\$5,711,525 \$648,550	\$111,606,634 \$80,419,657	\$929,812,457 \$668,402,310	18,823 17,126	302,738.00 250,005.00	Pontotoc Prentiss
\$0 \$0	\$30,470	\$33,258,250	\$248,277,391	8,238	241,026.22	Quitman
\$0	\$10,568,281	\$998,705,898	\$8,299,999,163	73,378	429,879.35	Rankin
\$0	\$10,826,578	\$100,153,112	\$792,291,859	20,189	280,682.00	Scott
\$0 \$14,489,649	\$188,061 \$1,503,024	\$26,517,103 \$109,636,856	\$194,538,723 \$874,489,020	4,818 20,445	201,296.00 351,243.00	Sharkey Simpson
\$14,487,047	\$218,322	\$62,448,087	\$520,834,191	15,847	326,324.00	Smith
\$0	\$749,894	\$67,837,619	\$558,870,538	13,000	209,944.00	Stone
\$0	\$345,130	\$110,645,563	\$837,981,030	16,273	421,404.25	Sunflower
\$0 \$0	\$57,482	\$76,499,297	\$557,282,240	11,004	394,250.00	Tallahatchie
\$0 \$0	\$1,561,827 \$2,848,924	\$114,775,264 \$72,684,647	\$1,003,130,584 \$603,096,733	16,408 16,686	234,387.85 272,440.26	Tate Tippah
\$0	\$3,133,709	\$101,467,439	\$817,929,610	16,502	231,514.49	Tishomingo
\$1,410,000	\$0	\$137,808,577	\$956,851,816	6,320	273,307.00	Tunica
\$43,980,482	\$5,502,486	\$152,555,782	\$1,186,102,685	18,337	245,117.05	Union
\$0 \$0	\$0 \$0	\$50,879,998 \$314,230,638	\$427,565,972 \$2,491,281,517	13,784 26,251	249,677.48 341,485.59	Walthall Warren
\$0 \$0	\$2,369,732	\$212,598,880	\$1,649,942,295	30,823	404,297.00	Washington
\$0	\$222,799	\$84,546,939	\$694,085,480	16,200	413,628.56	Wayne
\$0 \$0	\$520,391	\$42,403,756	\$351,047,121	9,591	270,429.00	Webster
\$0 \$0	\$0 \$1,224,910	\$36,516,571 \$72,714,808	\$280,391,910 \$605,275,958	10,303 15,529	407,158.28 324,873.62	Wilkinson Winston
\$0 \$0	\$3,037,146	\$42,626,393	\$355,579,616	12,311	231,181.55	Yalobusha
\$0	\$68,195	\$103,273,449	\$809,757,756	19,543	515,082.70	Yazoo
\$323,663,368	\$299,326,154	\$15,906,811,509	\$128,613,021,337	1,887,474	26,468,719.36	Total

			A	d	Vā	alc	ore	en	n <i>i</i>	Δs	se	255	sm	ne	nt	:S	fo	r	Αl	l	Co	ur	nti	ie	S	C	al	eı	nd	laı	- Y	'e	ar	2	20	13	3					
Total Assessment	\$247,482,300	\$224,300,825	\$94,502,597	\$185,946,019	\$70,982,341	\$321,272,272	\$83,205,582	\$74,132,079	\$92,901,759	\$257,934,325	\$72,176,335	\$183,548,696	\$138,784,290	\$205,997,825	\$208,037,674	\$222,105,648	\$1,643,505,682	\$637,774,611	\$58,540,862	\$160,797,910	\$105,798,931	\$216,330,081	\$540,343,114	\$2,015,020,294	\$1,890,989,151	\$116,602,478	\$78,894,648	\$24,789,702	\$129,855,924	\$1,657,296,431	\$198,642,994	\$43,440,860	\$97,553,724	\$517,167,208	\$134,499,038	\$525,198,695	\$521,957,700	\$610,797,876	\$131,013,282	\$119,494,241	\$834,344,437	\$248,275,884
Total \$27-39-329 & School Tax	\$3,589,942	\$27,871,361	\$1,155,638	\$1,734,537	\$593,822	\$14,113,015	\$158,621	\$634,233	\$3,609,664	\$0	\$0	\$12,509,850	\$1,065,980	\$2,846,098	\$6,087,804	\$2,862,601	\$126,978,528	\$63,221,893	\$75,416	\$0	\$13,578,178	\$26,606,187	\$36,176,271	\$21,483,640	\$2,847,544	\$881,050	\$750,207	\$0	\$16,205,006	\$246,750,150	\$3,378,596	\$0	\$54,792	\$35,070,961	\$169,249	\$13,768,116	\$362,606	\$19,020,366	\$432,936	\$26,344	\$46,304,772	\$12,072,979
Total Excluding \$27-39-329 & School Tax	\$243,892,358	\$196,429,464	\$93,346,959	\$184,211,482	\$70,388,519	\$307,159,257	\$83,046,961	\$73,497,846	\$89,292,095	\$257,934,325	\$72,176,335	\$171,038,846	\$137,718,310	\$203,151,727	\$201,949,870	\$219,243,047	\$1,516,527,154	\$574,552,718	\$58,465,446	\$160,797,910	\$92,220,753	\$189,723,894	\$504,166,843	\$1,993,536,654	\$1,888,141,607	\$115,721,428	\$78,144,441	\$24,789,702	\$113,650,918	\$1,410,546,281	\$195,264,398	\$43,440,860	\$97,498,932	\$482,096,247	\$134,329,789	\$511,430,579	\$521,595,094	\$591,777,510	\$130,580,346	\$119,467,897	\$788,039,665	\$236,202,905
Public Service - Class 4	\$15,542,708	\$11,061,575	\$9,712,206	\$72,575,809	\$4,542,529	\$28,752,431	\$2,592,624	\$3,683,462	\$2,840,398	\$6,534,032	\$20,031,417	\$78,600,391	\$8,500,962	\$30,460,184	\$55,764,924	\$85,528,724	\$39,931,427	\$63,762,539	\$12,562,894	\$42,527,620	\$25,759,999	\$14,028,428	\$37,414,505	\$184,349,870	\$249,104,078	\$31,865,666	\$27,703,576	\$5,591,708	\$4,282,586	\$283,359,193	\$69,166,047	\$4,490,313	\$37,233,230	\$53,331,590	\$92,147,437	\$7,707,679	\$22,344,035	\$65,919,218	\$16,473,015	\$5,813,877	\$17,329,442	\$21,213,983
Real Property \$27-39-329 & School Tax	\$522,053	\$4,366,456	\$36,852	\$979,333	0\$	\$1,077,617	\$0	\$225,218	\$1,006,026	0\$	\$0	\$3,055,871	\$392,921	\$904,491	\$383,654	\$2,257,508	\$95,870,617	\$12,175,151	\$0	0\$	\$861,808	\$1,690,000	\$11,365,926	\$10,077,899	\$1,184,615	\$424,550	\$134,454	\$0	\$4,423,466	\$4,442,339	\$348,891	\$0	0\$	\$12,262,071	\$169,249	\$1,869,767	\$171,160	\$12,088,016	\$350,631	\$10,020	\$4,455,457	\$3,942,290
Real Property - Class 2	\$98,620,630	\$53,912,617	\$32,913,970	\$40,036,434	\$45,474,204	\$128,022,930	\$30,826,748	\$26,503,485	\$30,759,208	\$148,797,217	\$18,130,616	\$31,017,334	\$55,057,013	\$89,769,995	\$49,745,844	\$34,155,670	\$418,855,871	\$206,160,767	\$16,642,821	\$35,102,184	\$23,015,678	\$62,777,775	\$211,298,519	\$872,961,866	\$691,534,173	\$42,691,287	\$27,161,913	\$14,354,475	\$34,151,523	\$428,820,045	\$39,069,263	\$18,547,759	\$22,050,649	\$137,810,734	\$18,686,051	\$263,196,137	\$164,637,343	\$198,722,830	\$29,217,994	\$42,683,490	\$302,834,207	\$106,251,394
Real Property - Class I	\$61,469,552	\$64,251,117	\$25,574,523	\$37,101,781	\$11,341,609	\$60,757,625	\$24,906,670	\$23,233,300	\$25,948,340	\$15,009,771	\$9,719,124	\$30,161,419	\$39,771,334	\$31,830,696	\$45,293,239	\$35,175,694	\$617,639,996	\$141,855,190	\$12,923,160	\$46,496,455	\$20,245,259	\$50,462,660	\$142,966,813	\$485,214,933	\$491,557,191	\$15,971,280	\$11,002,788	\$1,491,234	\$37,014,557	\$345,049,966	\$32,338,001	\$8,440,402	\$19,525,649	\$129,410,248	\$12,536,707	\$147,184,728	\$182,103,202	\$178,529,382	\$25,264,806	\$34,718,282	\$239,165,977	\$46,312,524
Personal Property \$27-39-329 & School Tax	\$3,067,889	\$23,504,905	\$1,118,786	\$755,204	\$593,822	\$13,035,398	\$158,621	\$409,015	\$2,603,638	\$0	\$0	\$9,453,979	\$673,059	\$1,941,607	\$5,704,150	\$605,093	\$31,107,911	\$51,046,742	\$75,416	\$0	\$12,716,370	\$24,916,187	\$24,810,345	\$11,405,741	\$1,662,929	\$456,500	\$615,753	0\$	\$11,781,540	\$242,307,811	\$3,029,705	\$0	\$54,792	\$22,808,890	\$0	\$11,898,349	\$191,446	\$6,932,350	\$82,305	\$16,324	\$41,849,315	\$8,130,689
Personal - Class 3	\$68,259,468	\$67,204,155	\$25,146,260	\$34,497,458	\$9,030,177	\$89,626,271	\$24,720,919	\$20,077,599	\$29,744,149	\$87,593,305	\$24,295,178	\$31,259,702	\$34,389,001	\$51,090,852	\$51,145,863	\$64,382,959	\$440,099,860	\$162,774,222	\$16,336,571	\$36,671,651	\$23,199,817	\$62,455,031	\$112,487,006	\$451,009,985	\$455,946,165	\$25,193,195	\$12,276,164	\$3,352,285	\$38,202,252	\$353,317,077	\$54,691,087	\$11,962,386	\$18,689,404	\$161,543,675	\$10,959,594	\$93,342,035	\$152,510,514	\$148,606,080	\$59,624,531	\$36,252,248	\$228,710,039	\$62,425,004
County	Adams	Alcorn	Amite	Attala	Benton	Bolivar	Calhoun	Carroll	Chickasaw	Choctaw	Claiborne	Clarke	Clay	Coahoma	Copiah	Covington	Desoto	Forrest	Franklin	George	Greene	Grenada	Hancock	Harrison	Hinds	Holmes	Humphreys	Issaquena	Itawamba	Jackson	Jasper	Jefferson	Jefferson Dav	Jones	Kemper	Lafayette	Lamar	Lauderdale	Lawrence	Leake	Lee	Leflore

			A	' b	Va	lo	re	m	ı A	\SS	se	SS	m	er	nts	s f	or	- Δ	ll	C	οι	ın	ti	es		Ca	ale	en	da	ar	Y	ea	r	20)1	3					
Total Assessment	\$271,938,608	\$1,009,533,390	\$1,440,387,164	\$157,582,816	\$236,964,780	\$315,289,829	\$62,519,532	\$164,163,057	\$115,439,513	\$66,837,187	\$342,468,610	\$251,600,781	\$366,106,027	\$104,449,025	\$285,961,329	\$170,246,843	\$131,806,367	\$70,343,765	\$1,490,206,167	\$176,402,673	\$44,113,162	\$240,007,908	\$137,580,602	\$111,167,478	\$176,510,521	\$108,044,759	\$167,036,786	\$119,881,841	\$153,144,530	\$255,867,526	\$273,127,870	\$95,342,772	\$599,869,379	\$409,336,027	\$153,120,993	\$62,403,445	\$56,606,711	\$124,899,704	\$78,865,064	\$190,749,480	\$26,730,160,346
Total \$27-39-329 & School Tax	\$20,064,718	\$38,561,360	\$33,512,827	\$184,083	\$21,533,939	\$24,086,753	\$20,301	\$1,644,675	\$0	\$2,470,094	\$1,133,046	\$16,902,172	\$193,239	\$0	\$820,638	\$12,033,823	\$4,341,764	\$166,639	\$36,269,143	\$27,033,278	\$188,061	\$3,427,525	\$493,472	\$3,127,807	\$6,574,073	\$57,482	\$2,926,573	\$12,358,360	\$11,872,972	\$0	\$13,312,527	0\$	0\$	\$16,775,012	\$7,229,399	\$2,314,231	0\$	\$3,681,070	\$13,775,036	\$8,990,790	\$1,113,125,835
Total Excluding \$27-39-329 & School Tax	\$251,873,890	\$970,972,030	\$1,406,874,337	\$157,398,733	\$215,430,841	\$291,203,076	\$62,499,231	\$162,518,382	\$115,439,513	\$64,367,093	\$341,335,564	\$234,698,609	\$365,912,788	\$104,449,025	\$285,140,691	\$158,213,020	\$127,464,603	\$70,177,126	\$1,453,937,024	\$149,369,395	\$43,925,101	\$236,580,383	\$137,087,130	\$108,039,671	\$169,936,448	\$107,987,277	\$164,110,213	\$107,523,481	\$141,271,558	\$255,867,526	\$259,815,343	\$95,342,772	\$599,869,379	\$392,561,015	\$145,891,594	\$60,089,214	\$56,606,711	\$121,218,634	\$65,090,028	\$181,758,690	\$25,617,034,511
Public Service - Class 4	\$19,546,737	\$24,836,125	\$45,881,190	\$10,663,982	\$10,575,991	\$39,538,803	\$4,479,578	\$4,135,152	\$8,718,250	\$10,604,665	\$8,004,843	\$23,134,918	\$28,537,869	\$32,430,716	\$25,328,385	\$2,834,380	\$2,750,559	\$28,337,944	\$76,405,442	\$8,632,827	\$8,958,234	\$62,598,722	\$32,403,659	\$8,416,731	\$16,857,890	\$13,690,483	\$11,318,285	\$3,572,891	\$3,751,936	\$13,498,617	\$6,780,891	\$21,630,286	\$101,029,246	\$87,754,434	\$10,665,756	\$1,964,863	\$3,908,071	\$11,810,016	\$5,545,650	\$24,493,922	\$2,738,167,270
Real Property \$27-39-329 & School Tax	\$1,775,836	\$14,382,783	\$15,770,697	\$135,638	\$13,160,290	\$1,424,260	\$20,301	\$1,299,356	\$0	\$942,786	\$650,989	\$4,250,135	\$155,488	\$0	\$493,782	\$5,711,525	\$648,550	\$30,470	\$10,568,281	\$10,826,578	\$188,061	\$1,503,024	\$218,322	\$749,894	\$345,130	\$57,482	\$1,561,827	\$2,848,924	\$3,133,709	\$0	\$5,502,486	\$0	\$0	\$2,369,732	\$222,799	\$520,391	\$0	\$1,224,910	\$3,037,146	\$68,195	\$299,326,154
Real Property - Class 2	\$76,338,529	\$206,856,497	\$515,361,844	\$51,496,884	\$78,311,922	\$65,574,847	\$23,835,630	\$56,018,993	\$36,352,905	\$24,857,720	\$154,588,338	\$79,737,940	\$115,173,287	\$17,294,148	\$103,322,553	\$50,158,603	\$40,080,943	\$25,260,203	\$495,549,664	\$51,932,974	\$20,999,570	\$65,048,879	\$30,864,697	\$35,100,051	\$80,195,285	\$62,254,417	\$41,822,481	\$34,264,827	\$55,884,230	\$126,369,241	\$96,144,013	\$24,358,726	\$195,307,456	\$134,430,839	\$45,179,530	\$21,375,485	\$25,485,194	\$35,326,606	\$18,166,759	\$66,824,825	\$8,826,488,198
Real Property - Class I	\$69,041,203	\$135,413,215	\$474,182,011	\$47,896,555	\$76,658,519	\$73,002,879	\$18,607,053	\$53,889,521	\$37,049,396	\$13,129,522	\$102,800,641	\$63,364,000	\$121,235,867	\$19,946,642	\$70,724,666	\$55,736,506	\$39,690,164	\$7,967,577	\$492,587,953	\$37,393,560	\$5,329,472	\$43,084,953	\$31,365,068	\$31,987,674	\$30,105,148	\$14,187,398	\$71,390,956	\$35,570,896	\$42,449,500	\$11,439,336	\$50,909,283	\$26,521,272	\$118,923,182	\$75,798,309	\$39,144,610	\$20,507,880	\$11,031,377	\$36,163,292	\$21,422,488	\$36,380,429	\$6,780,997,157
Personal Property \$27-39-329 & School Tax	\$18,288,882	\$24,178,577	\$17,742,130	\$48,445	\$8,373,649	\$22,662,493	\$0	\$345,319	\$0	\$1,527,308	\$482,057	\$12,652,037	\$37,751	\$0	\$326,856	\$6,322,298	\$3,693,214	\$136,169	\$25,700,862	\$16,206,700	\$0	\$1,924,501	\$275,150	\$2,377,913	\$6,228,943	\$0	\$1,364,746	\$9,509,436	\$8,739,263	\$0	\$7,810,041	\$0	0\$	\$14,405,280	\$7,006,600	\$1,793,840	\$0	\$2,456,160	\$10,737,890	\$8,922,595	\$813,799,681
Personal - Class 3	\$86,947,421	\$603,866,193	\$371,449,292	\$47,341,312	\$49,884,409	\$113,086,547	\$15,576,970	\$48,474,716	\$33,318,962	\$15,775,186	\$75,941,742	\$68,461,751	\$100,965,765	\$34,777,519	\$85,765,087	\$49,483,531	\$44,942,937	\$8,611,402	\$389,393,965	\$51,410,034	\$8,637,825	\$65,847,829	\$42,453,706	\$32,535,215	\$42,778,125	\$17,854,979	\$39,578,491	\$34,114,867	\$39,185,892	\$104,560,332	\$105,981,156	\$22,832,488	\$184,609,495	\$94,577,433	\$50,901,698	\$16,240,986	\$16,182,069	\$37,918,720	\$19,955,131	\$54,059,514	\$7,271,381,886
County	Lincoln	Lowndes	Madison	Marion	Marshall	Monroe	Montgomery	Neshoba	Newton	Noxubee	Oktibbeha	Panola	, Pearl River	Perry	Pike	Pontotoc	Prentiss	Quitman	Rankin	Scott	Sharkey	Simpson	Smith	Stone	Sunflower	Tallahatchie	Tate	Tippah	Tishomingo	Tunica	Union	Walthall	Warren	Washington	Wayne	Webster	Wilkinson	Winston	Yalobusha	Yazoo 1	E9 Total

2012 2013	. \$5,600,000 \$5,400,000	\$282,000,000 \$267,000,000	\$610,000 \$640,000 \$1,520,000 \$1,500,000	\$4,900,000 \$5,000,000 \$4,200,000 \$4,100,000	\$2,800,000 \$2,500,000	\$390,000 \$370,000 \$1,260,000 \$1,240,000	\$2,200,000 \$2,200,000		\$610,000 \$1,610,000	2012 2013	\$435,800,000 \$479,000,000 \$46,800,000 \$54,400,000 \$450,124,378 \$526,418,200	\$449,000,000 \$471,000,000	
2011	. 55,900,000 \$5,6	\$296,600,000 \$282,0	\$550,000 \$6 \$1,700,000 \$1,5	- \$4,900,000 \$4,000,000 \$4,2	\$3,600,000 \$2,8	\$180,000 \$3 \$540,000 \$1,2	\$2,600,000 \$2,2		\$610,000 \$320,570,000 \$306,090,000	2011 2	\$407,800,000 \$435,8 \$40,500,000 \$46,8 \$414,988,688 \$450,1	\$460,000,000 \$449,0	
2010	\$6,700,000	\$308,700,000 \$29	\$530,000 \$2,080,000	\$5,500,000 \$	\$3,900,000 \$	\$150,000 \$500,000	\$2,400,000 \$	•	5334,720,000 \$320	2010	\$375,600,000 \$40 \$40,400,000 \$4 \$397,100,000 \$41	\$470,000,000 \$46	
2009	\$7,000,000	\$322,100,000	\$480,000 \$2,800,000	\$7,000,000 \$4,950,000	\$3,600,000	\$170,000 \$540,000	\$2,500,000	•	\$351,140,000	2009	\$359,500,000 \$41,600,000 \$391,300,000	\$490,000,000	
2008	\$8,100,000	\$325,800,000	\$280,000	\$7,900,000	\$3,800,000	\$210,000	\$2,600,000		\$357,880,000	2008	\$365,600,000 \$39,900,000 \$378,400,000	\$510,000,000	
2007	. \$8,800,000	\$315,300,000	\$230,000 \$3,050,000	- \$8,000,000 \$6,430,000	\$2,000,000	\$350,000	\$2,900,000		\$347,830,000	2007	\$351,600,000 \$39,900,000 \$367,800,000	\$540,000,000	
2006	. \$11,400,000	\$324,000,000	\$270,000 \$3,160,000	\$7,600,000 \$5,820,000	\$2,530,000	\$950,000	\$2,000,000		\$358,110,000	2006	\$325,600,000 \$37,500,000 \$361,500,000	\$560,000,000	
2002	\$212,000 \$12,800,000	\$334,000,000	- \$3,000,000	\$54,000 \$7,100,000 \$4,200,000	\$3,460,000	\$320,000	\$2,000,000	\$4,100,000 -	\$372,146,000	2005	\$324,800,000 \$36,300,000 \$363,000,000	\$580,000,000	
es 2004	\$330,000	\$344,000,000	\$3,000,000	\$150,000 \$6,500,000 \$4,700,000	\$2,750,000	\$1,240,000 \$380,000	\$3,500,000	\$5,100,000	\$392,870,000	2004	\$304,000,000 \$36,000,000 \$359,000,000	\$590,000,000	
Telephone Companies	360 Networks (USA) Inc. AT&T Communications	bettsouth retecommunications inc.	Centurytel Fiber Company II, LLC Delta Telephone Company	France Telecom Long Distance USA, LLC Franklin Telephone Company Level 3 Communications, Inc. MCI Metro Access Transmission Services, LLC	MCI Worldcom Network Services, Inc. McLeod USA Network Services	Network Telephone Corporation Qwest Communications, Inc.	Sprint Communications Company Wiltel Communications (Williams	Network)	Windstream-Kentucky Data Link Total Telephone	Electric Companies	Entergy Mississippi, Inc. (MP&L) Gulf Power Company Mississippi Power Company	System Erier By Resources (Grand	Total Flortric

2013	\$9,400,000	\$10,400,000	\$61,450,000	\$11,900,000 \$2,900,000	\$460,000 \$72,700,000	\$16,700,000 \$30,605,000	\$2,500,000	\$11,700,000	\$32,800,000	\$24,000,000	\$3,400,000	\$154,700,000	\$13,100,000		\$540,000 \$7,700,000	\$170,000	\$209,000 \$209,000 \$25,900,000	\$5,700,000	\$18,800,000	\$45,900 \$179,500,000	\$127,800,000	\$67,800,000	\$44,400,000	\$101.200.000	\$46,700,000	\$16,100,000	\$3,240,000	\$1,207,639,900
2012	\$10,500,000	\$11,100,000	\$58,590,000	\$15,300,000 \$3,500,000	\$470,000	\$15,800,000 \$38,500,000	\$3,300,000	\$11,600,000	\$29,600,000	\$24,600,000	\$3,100,000	\$153,200,000	\$12,800,000		\$540,000 \$7,600,000	\$169,000	\$238,000 \$238,000 \$26,400,000	\$5,300,000	\$16,900,000	\$48,300 \$172,700,000	\$121,400,000	\$62,500,000	\$43,800,000	\$100,500,000	\$48,400,000	\$20,500,000	\$3,160,000	
2011	\$11,000,000	\$11,200,000	\$54,010,000	\$15,300,000 \$4,100,000	\$440,000	\$14,600,000 \$39,500,000	\$3,700,000	\$11,200,000	\$27,100,000	\$22,500,000	\$3,000,000	\$158,500,000	\$12,500,000		\$540,000 \$4,600,000	\$169,000	\$275,000	\$5,200,000	\$15,000,000	\$47,100 \$164,300,000	\$97,300,000	\$56,600,000	\$44,000,000	\$102,300,000	\$43,200,000	\$14,500,000	\$3,080,000	\$1,140,961,100
2010	\$11,000,000	\$11,000,000	\$51,360,000	\$16,100,000 \$4,800,000	\$440,000	\$15,300,000	\$3,600,000	\$10,900,000	•	\$24,600,000	\$3,200,000	\$154,800,000	\$12,000,000		\$540,000 \$3,800,000	\$174,000	\$262,000 \$262,000 \$24,300,000	\$4,700,000	\$14,200,000	\$41,000	\$87,600,000	\$51,400,000	\$41,800,000	\$98,300,000	\$43,500,000	\$7,800,000	\$2,960,000	\$1,074,277,000
2009	\$10,900,000	\$11,300,000	\$50,660,000	\$16,300,000 \$5,300,000 -	\$440,000	\$16,400,000 \$39,400,000	\$3,600,000	\$11,400,000		\$25,200,000	\$2,900,000	\$140,000,000	\$12,000,000		\$590,000 \$3,700,000	\$180,000	\$279,000	\$4,500,000	\$14,800,000	\$31,200 \$126,900,000	\$79,000,000	\$49,400,000	\$40,000,000	\$76,800,000	\$40,600,000	\$7,400,000	\$2,970,000	\$888,450,200
2008	\$9,900,000	\$11,800,000	\$47,500,000	\$16,700,000 \$5,400,000 -	\$430,000	\$14,400,000 \$39,400,000	\$3,800,000	\$11,080,000		\$25,500,000	\$2,850,000	\$51,000,000	\$12,000,000		\$580,000	\$180,000	\$297,000	\$4,400,000	\$14,500,000	\$30,800 \$24,400,000	\$79,000,000	\$53,000,000	\$41,400,000	\$25,500,000	\$39,600,000	\$7,500,000 \$8.200,000	\$2,840,000	\$640,187,800
2007	\$8,500,000	\$12,000,000	\$44,700,000	\$18,000,000 \$5,400,000	\$440,000	\$13,000,000 \$41,200,000	\$4,100,000	\$10,800,000		\$26,000,000	\$2,200,000	\$26,000,000	\$11,400,000		\$590,000 \$3,300,000	\$200,000	\$280,000	\$4,600,000	\$13,800,000	\$27,000	\$77,700,000	\$51,700,000	\$40,200,000	\$23,500,000	\$40,800,000	\$7,500,000 \$7.500.000	\$3,050,000	\$579,887,000
2006	\$8,000,000	\$10,800,000	\$44,100,000	\$18,800,000 \$5,600,000 -	\$420,000 \$58,200,000	\$13,400,000 \$42,700,000	\$4,000,000	\$11,100,000		\$26,000,000	\$1,610,000	\$16,800,000	\$9,700,000		\$660,000	\$200,000	\$316,000	\$5,500,000	514,250,000	\$22,500	\$82,600,000	\$47,600,000	\$40,000,000	\$23,200,000	\$42,200,000	\$7,600,000 \$6,700,000	\$3,200,000	\$569,178,500
2002	\$7,300,000	\$10,400,000	\$42,600,000	\$14,700,000 \$5,400,000 -	\$420,000 \$58,000,000	\$13,700,000	\$4,300,000	\$10,900,000		\$25,600,000	\$1,250,000	\$14,000,000	\$7,900,000		\$490,000 \$3,400,000	\$210,000	\$290,000	\$5,700,000	514,900,000	\$18,000	\$82,000,000	\$44,000,000	\$37,700,000	\$24,100,000	\$38,700,000	\$7,700,000 \$6,900,000	\$3,300,000	\$548,908,000
2004	\$7,500,000	\$610,000 - \$11,300,000	\$40,300,000	\$14,100,000 \$5,300,000 \$900,000 -	\$420,000	\$14,100,000 \$43,100,000	\$4,400,000	\$10,400,000	- 59,500,000 -	\$21,900,000	\$690,000	\$9,300,000	\$6,900,000		\$3,400,000	\$170,000	\$350,000 \$24,700,000	4 4 9 9 9 9 9 9 9 9 9 9 9 9 9 9 9 9 9 9	414, 100,000	\$14,400	\$77,700,000	\$41,700,000	\$33,400,000	\$24,000,000	\$37,700,000	\$7,700,000 \$6,700,000	\$3,400,000	\$534,744,400
Oil & Gas Companies	Southcross Energy (Crosstex Energy) (Aim Pipeline) (Mississippi Fuel) All American Pipeline LP	(Scurlock Permian) ANR Pipeline Company	Gas Co)	Captine system Centennial Pipeline LLC Chevron Pipeline Company	Chunchula Pipeline Company LLC Colonial Pipeline Company	Company Destin Pipeline Company	Dixie Pipeline Company Centernoint Energy Entex	(Reliant Energy Entex) Eott Energy Pipeline (Hess	Pipeline) Fayetteville Express Pipeline Florida Gas Transmission	Company Genesis Crude Oil IP (Exxon	Pipeline) Gulf South Pipeline Company	(Koch Gateway)	Gulfstream Natural Gas System Enbridge Pipelines (MS) (Magnolia Resources)	Enbridge Pipelines (Midla) (Mid	Louisiana Gas) Mid Valley Pipeline Company Enbridge Pipelines (Alatenn)	(Midcoast Transmission) Midcontinent Express Pipeline	Mississippi River Gas, LLC Petal Gas Storage, LLC	Plains Pipeline (All American / Link Energy)	Centerpoint Energy Transmission (Reliant Energy Transmission)	(Arkla) Southeast Supply Header	Southern Natural Gas Company	Tennessee Gas Pipeline Company Texas Eastern Transmission	Corporation Texas Gas Transmission	Corporation	Corporation	In-states Ngl Pipeline, LLC Trunkline Gas Company	Willmut Gas & Oil Company	Total Oil and Gas

Transportation Companies	s 2004	2005	2006	2007	2008	5000	2010	2011	2012	2013
Air Wisconsin Airlines	•	٠		\$602,830	\$196,320 -		\$730 -			\$364,030
ABX Air, Inc. (Airborne Express) Airtran Airways	\$69,200 \$257,050	\$69,530 \$526,460	\$102,600 \$423,250	\$87,910 \$786,340	\$107,230 \$185,500	\$35,850 - \$187,830	\$20,300	\$64,670 -		
Alabama & Gulf Coast Railroad Alabama Southern Railroad Allegiant Air LLC	\$380,000	\$488,000	\$485,000	\$430,000	\$430,000 \$37,400 \$8,350	\$430,000 \$36,000 \$363,660	\$450,000 \$39,000 \$202,370	\$450,000 \$44,000 \$194,740	\$450,000 \$46,000 \$170,720	\$460,000 \$46,000 \$128,500
American Eagle (American Airlines)	\$409,050	\$549,760	\$617,840	\$851,950	\$1,684,190	\$1,400,510	\$1,309,510	\$1,159,980	\$1,044,520	\$1,031,980
Atlantic Southeast Airline, Inc.	\$2,331,130	\$1,868,360	\$2,767,740	\$2,760,030	\$2,765,620	\$2,246,770	\$2,250,500	\$2,967,940	\$3,597,650 -	
burlington Northern Santa Fe Railroad	\$6,400,000	\$6,300,000	\$6,600,000	\$7,500,000	\$8,500,000	\$8,800,000	\$10,400,000	\$11,900,000	\$12,700,000	\$15,500,000
Columbus & Greenville Railway Chautauqua Airlines	\$540,000	\$540,000 \$4,130	\$550,000	\$550,000 \$186,000 -	\$600,000	\$970,000	\$1,540,000	\$1,950,000	\$3,150,000	\$4,500,000 \$21,500
Colgan Air Inc Comair	\$743,380	\$502,460	\$341,770	\$400,190	\$262,460	\$293,550	\$274,290	\$415,480	\$526,180 - \$101,650 -	
Continental Airlines Express Jet Airlines (Continental	\$537,470	\$490,310	\$499,150	\$401,160 -	•		1	•		
Express)	\$748,930	\$779,960	\$884,150	\$1,119,330	\$1,548,820	\$1,788,260	\$2,148,520	\$1,727,670	\$1,083,340	\$3,298,310
Csx Transportation, Inc.	\$4,980,000	\$4,910,000	\$4,900,000	\$5,380,000	\$5,700,000	\$6,200,000	\$6,600,000	\$7,900,000	\$8,500,000	\$8,400,000 \$1.134.420
Endeavor Air Inc. (Fka Pinnacle Airlines ,Northwest Airlink / Express Airlines I)	\$1.726.440	\$1,712,840	\$768,280	\$1,699,300	\$2,388,400	\$2,683,510	\$2,572,570	\$1,650,320	\$797,710	\$906,400
Federal Express Corporation	\$2,020	029\$	\$2,510	\$800	\$2,900	\$4,590 -		\$8,690	\$150	\$160
Gloster Southern Kailroad Company	\$84,000	\$23,000	\$23,000	\$23,000	\$23,000	\$23,000	\$75,000	\$136,000	\$108,000 -	7 7 7 000
Grenada Kaılway, LLC Illinois Central - Gulf R.R. Kansas City Southern Railway	\$32,940,000	\$35,140,000	\$37,330,000	\$39,530,000	\$41,725,000	\$63,100,000	\$1,000,000	\$1,000,000	\$72,500,000	\$77,700,000
	\$12,600,000	\$13,900,000	\$12,350,000	\$14,100,000	\$15,700,000	\$17,100,000	\$17,400,000	\$20,900,000	\$23,200,000	\$26,500,000
Martinaire, Inc.	\$55,720	\$70,640	\$45,510	\$86,820	\$110,560	\$48,830 -	•			
Meridian & Bigbee Railroad	\$730,000	\$560,000	\$570,000	\$670,000	\$650,000	\$600,000	\$640,000	\$620,000	\$710,000	\$710,000
Meridian Southern Kailroad	\$135,000	\$120,000	\$100,000	000,06\$	000,684	\$100,000	000,101¢	000,18¢	000,101¢	000,101¢
Mesa Airlines (U.S. Air Express)	\$646,760	\$624,440	\$532,100	\$240,960	\$423,620	\$1,570 -		•	1	

2013	\$170,000	\$95,000	\$99,000 \$620,000 \$26,300,000	\$1,269,090 \$40,687,478	\$40,000 \$484,490 \$94,750	\$2,209,170	\$2,119,770 \$75,600		\$219,336,648	\$3,249,854,748
2012	\$1,374,430 - \$184,000 \$2,900,000	\$107,000	\$105,000 \$680,000 \$24,700,000	\$1,300,140 \$33,084,222	\$50,000	- \$1,528,190	\$2,008,600 \$67,500	•	\$199,362,852	\$3,081,742,530
2011	\$1,011,510 \$190,000 \$2,900,000	\$19,000 -	\$90,000 \$810,000 \$23,900,000	\$1,376,900 \$33,439,667	\$50,000	\$1,395,880	\$2,019,650	•	\$191,822,577	\$2,976,642,365
2010	\$667,160 \$203,000 \$3,050,000	\$63,000	\$92,000 \$810,000 \$22,800,000	\$1,287,100 \$36,775,214	, ,	\$2,525,490	\$1,960,210	•	\$183,415,884	\$2,875,512,884
2009	\$914,110 \$219,000 \$2,920,000	\$65,000	\$94,000	\$3,610 - \$740,190 \$36,574,142		\$1,609,310	\$1,972,880 \$71,000	\$3,510 -	\$174,369,312	\$2,696,359,512
2008	\$908,850 \$227,000 \$2,840,000	\$68,000	\$124,000	\$5,310 \$295,570 \$37,282,022	- 009 05\$	\$2,131,530	\$1,923,820 \$84,000		\$150,909,082	\$2,442,876,882
2007	\$915,380 \$198,000 \$2,340,000	\$110,000 \$420,000	\$154,000	\$595,530 \$33,332,485	\$83,000 -	\$2,030,050	\$1,422,600 \$69,000	•	\$139,160,225	\$2,366,177,225
2006	\$1,137,130 \$135,000 \$2,050,000	\$115,000 \$57,000	\$174,000	\$576,780 - \$30,860,945	'	\$1,359,750	\$1,056,760	•	\$125,424,995	\$2,337,313,495
2005	\$2,128,900 \$128,000 \$1,800,000	\$114,000	\$210,000	\$264,730 - \$29,836,568	' '	\$1,329,950	\$718,950	1	\$122,236,528	\$2,347,390,528
nies 2004	\$1,906,350 \$127,000 \$1,600,000	\$114,063	\$310,000	\$84,040 - \$30,261,164	' '	\$119,430 - \$1,390,030	\$1,320,150	•	\$118,114,227	\$2,334,728,627
Transportation Companies	Mesaba Airlines Mississippi Central Railroad Mississippi Export Railroad Mississippi & Skuna Valley	Mississippi Southern Railroad Ripley & New Albany Railroad (Eka Mississippi & Tennessee	Railnet) Natchez Railway, LLC Norfolk Southern Corporation	Northwest Airlines, Inc. PSA Airlines Private Car Lines	Redmont Railway Company, Inc. Republic Airline, Inc. Shuttle America Corporation Silver Airways	Skywest, Inc. Southwest Airlines Company	United Parcel Service Company Vicksburg Southern Railroad	XTra Airways (Tem Enterprises)	Total Transportation	Total Public Service & Transportation

Total Assessments for all Counties Calendar Years 2005 through 2013

			IC	LC	11 /	H3	26	:55		וכו	I L	3 I	UI	C	111		UL	ш	LIC	22	•	aı	וכו	IU	aı		C	גוג) 4	10	U	, (U	ug		7	JI	J			
2013	\$247,482,300	\$224,300,825	\$94,502,597	\$185,946,019	\$70,982,341	\$321,272,272	\$83,205,582	\$74,132,079	\$92,901,759	\$257,934,325	\$72,176,335	\$183,548,696	\$138,784,290	\$205,997,825	\$208,037,674	\$222,105,648	\$1,643,505,682	\$637,774,611	\$58,540,862	\$160,797,910	\$105,798,931	\$216,330,081	\$540,343,114	\$2,015,020,294	\$1,890,989,151	\$116,602,478	\$78,894,648	\$24,789,702	\$129,855,924	\$1,657,296,431	\$198,642,994	\$43,440,860	\$97,553,724	\$517,167,208	\$134,499,038	\$525,198,695	\$521,957,700	\$610,797,876	\$131,013,282	\$119,494,241	\$834,344,437	\$248,275,884
2012	\$242,865,663	\$225,265,829	\$95,205,172	\$214,274,672	\$68,740,747	\$291,846,870	\$81,426,931	\$74,296,780	\$90,966,661	\$232,914,681	\$66,877,049	\$183,532,400	\$138,198,138	\$197,021,253	\$206,287,440	\$215,997,645	\$1,602,315,603	\$610,939,796	\$58,859,006	\$159,033,503	\$101,473,879	\$192,192,675	\$543,397,059	\$2,001,953,709	\$1,870,995,448	\$114,029,133	\$77,623,287	\$23,191,637	\$131,797,079	\$1,708,892,493	\$193,481,566	\$38,629,381	\$94,787,149	\$513,368,584	\$77,127,904	\$498,127,114	\$490,972,891	\$591,468,749	\$125,647,383	\$118,688,944	\$849,109,078	\$238,576,629
2011	\$238,784,898	\$228,848,088	\$94,516,398	\$187,347,689	\$68,001,690	\$313,352,976	\$82,114,511	\$73,119,988	\$90,077,134	\$231,320,750	\$68,618,894	\$174,600,554	\$138,766,938	\$195,603,947	\$205,529,437	\$206,282,658	\$1,573,224,279	\$598,725,597	\$58,535,057	\$156,131,859	\$99,887,380	\$181,755,567	\$549,041,797	\$2,006,691,249	\$1,862,955,957	\$113,636,190	\$74,731,662	\$21,365,392	\$124,327,682	\$1,582,995,965	\$162,832,653	\$38,593,365	\$92,101,608	\$503,059,809	\$52,370,106	\$479,719,098	\$484,719,265	\$599,939,516	\$124,271,562	\$118,738,978	\$815,449,838	\$235,306,750
2010	\$241,512,367	\$230,815,110	\$97,485,497	\$175,490,603	\$68,021,978	\$281,765,264	\$79,855,876	\$73,351,838	\$91,134,277	\$226,089,772	\$67,655,312	\$173,881,167	\$140,335,263	\$181,417,110	\$204,759,199	\$205,118,837	\$1,553,344,200	\$636,375,500	\$59,837,426	\$156,731,301	\$96,552,359	\$180,303,025	\$560,155,065	\$2,002,889,027	\$1,883,977,608	\$118,354,471	\$74,506,625	\$21,029,039	\$128,915,535	\$1,663,061,627	\$165,607,124	\$41,657,619	\$92,648,144	\$507,716,885	\$53,484,357	\$476,357,659	\$480,386,840	\$605,087,555	\$124,488,139	\$117,286,358	\$810,909,139	\$233,876,795
2009	\$243,320,620	\$239,374,981	\$99,361,166	\$176,588,678	\$69,083,976	\$273,035,748	\$78,569,641	\$74,687,566	\$89,460,124	\$210,425,338	\$66,499,450	\$157,372,406	\$140,255,782	\$179,568,235	\$201,603,552	\$199,811,087	\$1,572,474,660	\$625,551,991	\$61,831,703	\$152,790,353	\$139,416,099	\$181,547,645	\$528,654,186	\$1,988,959,815	\$1,861,137,822	\$121,800,309	\$68,900,176	\$21,081,435	\$123,973,439	\$1,648,881,049	\$159,115,884	\$43,584,241	\$90,851,479	\$479,790,534	\$47,360,468	\$473,231,269	\$478,391,088	\$606,163,460	\$130,249,642	\$116,457,700	\$811,198,404	\$236,352,646
2008	\$207,697,237	\$231,903,486	\$98,868,157	\$164,525,205	\$70,341,377	\$273,674,833	\$78,106,407	\$76,590,745	\$90,217,804	\$203,010,823	\$59,334,487	\$139,279,562	\$143,619,307	\$174,853,545	\$174,332,306	\$179,825,212	\$1,537,222,675	\$543,891,315	\$63,093,177	\$128,904,621	\$79,674,374	\$176,504,075	\$500,457,420	\$1,945,757,400	\$1,865,928,469	\$106,278,217	\$55,963,763	\$21,673,660	\$121,454,620	\$1,663,341,716	\$165,923,872	\$44,205,368	\$80,597,246	\$457,668,608	\$52,389,869	\$439,946,583	\$465,313,036	\$596,179,798	\$126,989,004	\$115,602,919	\$809,057,732	\$226,554,551
2007	\$198,927,206	\$208,938,419	\$97,458,886	\$156,123,356	\$67,578,234	\$274,764,857	\$79,543,565	\$77,154,452	\$91,729,157	\$186,062,953	\$58,088,166	\$141,807,658	\$140,948,189	\$176,985,862	\$167,669,119	\$169,213,874	\$1,439,994,930	\$526,557,707	\$62,252,210	\$118,318,771	\$72,811,280	\$180,019,958	\$450,611,059	\$1,624,257,727	\$1,670,723,220	\$107,580,309	\$54,475,951	\$21,721,746	\$122,502,755	\$1,421,518,512	\$119,547,124	\$52,940,376	\$78,555,472	\$442,884,029	\$52,952,873	\$416,434,826	\$433,237,320	\$515,702,921	\$120,701,971	\$119,173,002	\$762,996,489	\$225,553,224
2006	\$194,955,598	\$206,934,351	\$93,800,629	\$150,319,921	\$67,090,166	\$273,794,023	\$70,319,441	\$75,220,833	\$89,934,393	\$146,653,072	\$58,232,598	\$139,296,345	\$143,901,856	\$177,707,986	\$164,753,502	\$159,074,923	\$1,345,492,086	\$502,114,014	\$59,428,735	\$112,171,122	\$72,655,907	\$176,242,194	\$398,199,048	\$1,434,667,237	\$1,659,208,917	\$103,354,017	\$55,680,570	\$21,495,141	\$121,515,533	\$1,233,639,653	\$118,918,689	\$50,982,458	\$72,796,427	\$428,407,953	\$50,810,841	\$388,385,215	\$390,888,082	\$506,985,909	\$120,053,571	\$115,748,880	\$741,681,333	\$216,908,291
2005	\$191,823,688	\$208,867,236	\$90,546,171	\$169,560,924	\$66,498,423	\$235,443,733	\$72,357,024	\$69,830,497	\$85,971,852	\$141,707,062	\$56,099,704	\$136,111,925	\$144,031,520	\$169,062,714	\$161,795,898	\$152,348,317	\$1,237,566,956	\$469,955,340	\$56,013,552	\$109,166,204	\$70,513,992	\$173,621,906	\$453,510,783	\$1,707,660,749	\$1,621,990,692	\$99,175,645	\$55,378,355	\$21,858,987	\$116,360,084	\$1,196,762,154	\$115,284,434	\$49,146,207	\$71,253,568	\$400,863,743	\$48,807,632	\$360,765,110	\$359,705,824	\$499,729,919	\$122,685,785	\$114,516,007	\$735,749,664	\$214,319,986
County	Adams	Alcorn	Amite	Attala	Benton	Bolivar	Calhoun	Carroll	Chickasaw	Choctaw	Claiborne	Clarke	Clay	Coahoma	Copiah	Covington	Desoto	Forrest	Franklin	George	Greene	Grenada	Hancock	Harrison	Hinds	Holmes	Humphreys	Issaquena	Itawamba	Jackson	Jasper	Jefferson	Jefferson Davis	Jones	Kemper	Lafayette	Lamar	Lauderdale	Lawrence	Leake	Lee	Leflore

Total Assessments for all Counties Calendar Years 2005 through 2013

\$157,582,816 \$236,964,780 \$315,289,829 \$62,519,532 \$164,163,057 \$115,439,513 \$66,837,187	\$236,964,780 \$315,289,829 \$62,519,532 \$164,163,057 \$115,439,513 \$66,837,187	\$315,289,829 \$62,519,532 \$164,163,057 \$115,439,513 \$66,837,187	\$62,519,532 \$164,163,057 \$115,439,513 \$66,837,187	\$164,163,057 \$115,439,513 \$66,837,187	\$115,439,513 \$66,837,187	\$66,837,187		\$342,468,610	\$251,600,781	\$366,106,027	\$104,449,025	\$285,961,329	\$170,246,843	\$131,806,367	\$70,343,765	\$1,490,206,167	\$176,402,673	\$44,113,162	\$240,007,908	\$137,580,602	\$111,167,478	\$176,510,521	\$108,044,759	\$167,036,786	\$119,881,841	\$153,144,530		\$273,127,870	\$95,342,772	\$599,869,379	\$409,336,027	\$153,120,993 G	\$62,403,445	\$56,606,711	\$124,899,704	\$78,865,064	\$190,749,480	\$26,730,160,346
000	\$145,3/0,408	\$232,607,024	\$313,080,224	\$61,485,907	\$162,323,517	\$111,646,853	\$64,528,143	\$336,923,746	\$322,520,685	\$352,743,797	\$106,747,220	\$278,870,851	\$175,572,974	\$131,052,016	\$67,714,269	\$1,456,507,829	\$178,223,824	\$42,065,163	\$229,579,502	\$133,330,406	\$112,578,550	\$174,607,843	\$104,437,119	\$172,872,680	\$119,053,355	\$148,419,875	\$237,754,888	\$271,943,513	\$95,326,373	\$598,170,580	\$399,175,314	\$148,152,878	\$62,084,797	\$57,769,289	\$122,214,197	\$73,937,730	\$182,283,657	\$26,215,383,640
\$1,366,262,748	\$143,627,196	\$223,455,628	\$308,518,002	\$62,103,662	\$162,145,822	\$109,757,508	\$65,004,210	\$330,275,356	\$312,958,667	\$371,178,713	\$105,711,025	\$283,343,649	\$170,281,386	\$129,064,764	\$65,264,808	\$1,439,772,130	\$174,464,846	\$40,267,304	\$228,894,710	\$126,705,362	\$109,901,493	\$172,135,194	\$102,633,373	\$167,201,266	\$117,780,469	\$145,402,677	\$242,046,533	\$205,756,808	\$93,905,053	\$613,217,085	\$387,766,336	\$148,521,680	\$63,336,043	\$60,475,772	\$117,597,633	\$71,623,875	\$180,184,249	\$25,699,535,798
\$1,368,418,768	\$142,871,063	\$224,949,716	\$307,257,606	\$57,671,701	\$160,564,843	\$111,473,897	\$63,541,129	\$327,570,689	\$272,002,719	\$374,542,204	\$107,724,311	\$284,173,285	\$168,587,046	\$132,601,702	\$46,912,096	\$1,432,119,584	\$179,273,753	\$38,854,974	\$199,342,715	\$127,361,734	\$109,888,140	\$170,705,673	\$89,344,808	\$168,255,671	\$113,398,059	\$147,380,386	\$247,809,202	\$203,457,509	\$91,730,463	\$620,305,021	\$387,106,438	\$150,702,509	\$63,086,129	\$59,853,294	\$118,229,628	\$72,556,170	\$172,898,052	\$25,667,614,569
\$1,281,011,167	\$144,763,615	\$277,435,245	\$290,521,456	\$58,290,932	\$163,128,623	\$108,637,105	\$61,990,092	\$307,232,657	\$275,487,756	\$379,184,098	\$103,324,964	\$283,803,998	\$171,619,370	\$127,735,998	\$46,819,214	\$1,410,878,351	\$169,679,072	\$39,745,967	\$191,052,668	\$93,714,727	\$109,850,361	\$167,066,598	\$109,456,074	\$168,035,256	\$117,325,202	\$150,225,308	\$254,765,814	\$159,798,972	\$87,900,609	\$602,724,336	\$391,941,717	\$150,050,017	\$61,029,503	\$58,557,112	\$121,058,955	\$74,525,392	\$170,883,025	\$24,995,123,603
\$1,323,281,755	\$142,394,604	\$236,195,729	\$286,615,187	\$59,123,505	\$168,389,155	\$108,238,263	\$64,036,570	\$298,060,500	\$264,701,052	\$374,913,524	\$93,477,349	\$281,450,065	\$170,645,490	\$124,706,675	\$50,778,711	\$1,406,319,162	\$169,492,088	\$39,547,776	\$159,751,885	\$103,445,218	\$100,712,019	\$169,790,118	\$89,489,208	\$162,126,340	\$120,453,110	\$141,566,885	\$260,010,701	\$158,975,306	\$87,722,731	\$556,283,044	\$369,252,882	\$139,198,039	\$61,781,778	\$58,352,945	\$119,292,264	\$70,701,930	\$168,834,882	\$24,511,868,543
\$1,217,740,692	\$141,550,015	\$194,796,715	\$280,906,990	\$58,877,919	\$152,744,685	\$107,978,153	\$63,905,684	\$297,314,217	\$263,192,055	\$318,955,067	\$94,562,724	\$245,840,091	\$160,716,010	\$126,205,107	\$52,143,092	\$1,215,738,409	\$162,574,842	\$40,085,113	\$150,135,071	\$99,803,232	\$97,954,007	\$167,542,272	\$85,351,884	\$159,017,170	\$118,849,280	\$136,984,373	\$264,732,788	\$157,786,967	\$86,917,492	\$555,970,671	\$364,866,604	\$133,871,395	\$62,942,969	\$58,068,374	\$104,052,453	\$69,769,719	\$157,292,575	\$22,534,224,825
\$1,208,165,385	\$138,433,023	\$183,711,320	\$279,730,761	\$57,113,873	\$146,259,282	\$106,524,451	\$63,539,510	\$286,532,422	\$249,665,923	\$318,465,428	\$87,941,343	\$238,848,255	\$163,424,081	\$124,538,174	\$52,086,171	\$1,137,682,005	\$154,226,047	\$39,491,436	\$147,532,673	\$97,558,673	\$93,828,120	\$164,304,532	\$81,543,291	\$154,547,955	\$109,153,574	\$131,778,206	\$260,135,166	\$154,346,369	\$85,225,761	\$523,461,322	\$365,408,915	\$126,459,199	\$62,503,682	\$57,418,943	\$120,392,002	\$62,221,233	\$160,203,424	\$21,448,949,584
\$1,134,330,087	\$128,039,771	\$173,768,111	\$266,083,480	\$56,353,168	\$141,637,496	\$100,280,380	\$62,639,745	\$263,237,814	\$246,262,250	\$286,211,936	\$79,181,700	\$229,545,412	\$161,672,092	\$122,762,022	\$49,997,956	\$1,056,824,097	\$148,260,126	\$39,256,769	\$144,014,250	\$94,436,384	\$87,737,739	\$155,716,743	\$82,455,178	\$150,834,550	\$106,693,712	\$125,789,506	\$257,251,890	\$156,990,171	\$81,958,116	\$508,971,934	\$368,981,952	\$123,684,094	\$60,736,670	\$55,476,172	\$117,344,951	\$61,523,050	\$158,412,003	\$21,006,354,925
Lowndes Madison	Marion	Marshall	Monroe	Montgomery	Neshoba	Newton	Noxubee	Oktibbeha	Panola	Pearl River	Perry	Pike	Pontotoc	Prentiss	Quitman	Rankin	Scott	Sharkey	Simpson	Smith	Stone	Sunflower	Tallahatchie	Tate	Tippah	Tishomingo	Tunica	Union	Walthall	Warren	Washington	Wayne	Webster	Wilkinson	Winston	Yalobusha	Yazoo	Grand Totals

We Moved!!

The Department of Revenue's annual report for 2014 would be incomplete if we didn't mention moving our primary location. After 17 years and 7 months in what was

supposed to be a "temporary" location, the agency finally moved to our permanent home: South Pointe in Clinton, Mississippi.

it was in 1996 when the State Tax Commission moved from its headquarters in the Woolfolk State Office Building so that the building could be renovated. The agency moved to a warehouse located south of Clinton originally built to store materials for the building of Grand Gulf Nuclear Plant. This building was never intended to house offices: but, the agency would only need to be there for 2 –3 years before moving back to Woolfolk. Over Thanksgiving weekend 1996, the agency moved from across the street of the historic State Capitol to a warehouse located across the street from a landfill.



Woolfolk State Office Building



By July 1998, it was recognized that the renovation at Woolfolk would take longer than originally anticipated. Then, once the Woolfolk renovation was complete, the Sillers Building would be renovated. To answer the question "Where would all the agencies in Sillers go?" it was decided to keep the Tax Commission in the warehouse and allow the occupants of Sillers to move to the newly renovated Woolfolk Building during the Sillers renovation.

In April 2005, after deciding that the agency would not move back to Woolfolk, the Bureau of Buildings released an RFP for office space for the permanent head-quarters of the MSTC. The state rejected all of the proposals for both existing office space and new construction.

2008: the economy was in recession. Due to the cost of moving the agency, there would be no more talk of moving until the economy improved.

Seventeen Years and Seven Months Later ...

it is true: good things do come to those who wait! In July, 2014 the Department of Revenue moved from the warehouse to our new headquarters. We believe that our new main office is a place that appropriately represents Mississippi and is equipped to provide quality service to its citizens.



Contact and Mailing Information

Mailing Addresses

Income Tax (for refund)
P.O. Box 23058
Jackson, MS 39225-3058

Other Tax Returns
P. O. Box 23050
Jackson, MS 39225-3050

Review Board
P. O. Box 22828
Jackson MS 39225
Fax: 601-923-7844

Correspondence P.O. Box 1033

Jackson, MS 39215-1033

Motor Vehicle Licensing P.O. Box 1140 Jackson MS 39215-1140

TitlesP.O. Box 1383
Jackson, MS 39215-1383

Frequently Called Phone Numbers

Call Center	601-923-7700
Bankruptcy	601-923-7393
Income Tax Refund	601-923-7801
Liens, collections	601-923-7391
Registration	601-923-7700
Review Board	601-923-7440
Titles (Motor Vehicles)	601-923-7200

Taxpayer Service Offices

Main Office /Jackson District 500 Clinton Center Drive Clinton MS 39056 601-923-7300

Fax: 601-923-7318

Brookhaven District 1385 Johnny Johnson Drive Brookhaven MS 39601 601-833-4761 Fax: 601-833-3096

Greenwood District 117 B Grand Boulevard Greenwood MS 38940 662-453-1742 Fax: 662-453-7981

Gulf Coast District 1141 Bayview Avenue Suite 400 Biloxi MS 39530 228-436-0554 Hattiesburg District
17 JM Tatum Industrial Drive

Suite 2 Hattiesburg MS 39401

601-545-1261 Fax: 601-584-4051

Meridian District 900 Highway 19 South Meridian MS 39301 601-483-2273 Fax: 601-693-2473

Senatobia District 2778 Highway 51 South Senatobia MS 38668 662-562-4489

Fax: 662-562-7392

Tupelo District 2610 Traceland Drive Tupelo, MS 38801 662-842-4316 Fax: 662-842-5041

www.dor.ms.gov

Alcoholic Beverage Control

Physical Address 1286 Gluckstadt Road Madison, MS 39110

Phone 601-856-1301

Fax 601-856-1390

Mailing Address
P. O. Box 540

Madison, MS 39130-0540

ABC Permit Bureau

601-856-1330

Mississippi Department of Revenue P. O. Box 22828 Jackson MS 39225 500 Clinton Center Drive, Clinton MS 39056

(601)923-7700

www.dor.ms.gov